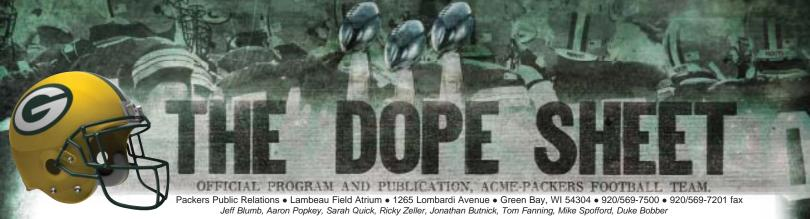


PACKERS WEEKLY MEDIA INFORMATION PACKET

WEEK 6 - GREEN BAY PACKERS VS. MIAMI DOLPHINS SUNDAY, OCTOBER 17, 2010 @ 12:00 PM CDT - LAMBEAU FIELD

With his 64-yard INT return and 52-yard punt return last Sunday at Washington, Packers CB Tramon Williams became the first player in franchise history and just the third overall player since the NFL-AFL merger in 1970 to record a 60-yard INT return and 50-yard punt return in the same game.



VOL. XII; NO. 13

GREEN BAY, OCT. 12, 2010

WEEK 6

MIAMI (2-2) AT GREEN BAY (3-2) Sunday, Oct. 17 ● Lambeau Field ● Noon CDT

PACKERS RETURN HOME TO HOST DOLPHINS

Green Bay returns home this Sunday to host the Miami Dolphins in the first matchup between the teams at Lambeau Field since 2002.

- ▶ This is only the Dolphins' fifth visit to Green Bay in their team history, with the other meetings taking place in 1975, 1985, 1997 and '02. The teams also met in Milwaukee in 1994.
- ►The most recent meeting between the teams was in Miami on Oct. 22, 2006, a 34-24 Packers' win in Mike McCarthy's first season as head coach.
- ► The Dolphins hold a 9-3 advantage in the all-time series, but Green Bay has won three of the last four matchins.
- Sunday's contest starts a stretch of three home games in four weeks for the Packers before they have their bye. Green Bay enters the game with a six-game home winning streak, which matches the longest winning streak at Lambeau (2007-08) during McCarthy's tenure. It is the longest current home streak among NFC teams, and third longest in the NFL behind New England (11) and San Diego (7).
- McCarthy, who is also the offensive play-caller, will be facing an opposing coach he worked under for the second straight week. Mike Nolan, who was the head coach of San Francisco in 2005 when McCarthy served as the offensive coordinator there, is Miami's defensive coordinator. Last Sunday, Green Bay played at Washington, where Jim Haslett is the defensive coordinator. Haslett was the head coach in New Orleans for each of McCarthy's five seasons there (2000-04) as offensive coordinator.
- ▶ Last Sunday, the Packers lost at Washington in overtime, 16-13, while Miami had its bye. Green Bay will host the division-rival Minnesota Vikings next Sunday at 7:20 p.m. (CDT) in a nationally televised contest, while the Dolphins will return home to host the Pittsburgh Steelers next Sunday at noon (CDT).

THE MEDICAL REPORT

Every team in the league has to deal with injuries at some point in the season, and the Packers have already had to deal with a season's worth in just the opening five weeks.

- ▶On Sunday at Washington, the Packers were without six players who started on opening day at Philadelphia on Sept. 12. Four of those were on the defensive side of the ball, with S Morgan Burnett (knee/IR), LB Nick Barnett (wrist), nickel LB Brandon Chillar (shoulder), and nickel CB Sam Shields (calf) sidelined against the Redskins. On offense, RB Ryan Grant (ankle/IR) and T Mark Tauscher (shoulder) were out due to injury.
- ► As if that wasn't enough, two more starters went down on the opening four plays from scrimmage at Washington. TE Jermichael Finley sustained a knee injury and DE Ryan Pickett suffered a sprained ankle that sidelined both for the remainder of the afternoon.
- ▶LB Clay Matthews, who leads the NFL in sacks, left the game in the third quarter with a hamstring injury, and QB Aaron Rodgers sustained a concussion on Green Bay's final play on offense in overtime. TE Donald Lee (chest) and S Derrick Martin (knee) also left the game with injuries that could sideline them for some time.
- ▶The status of most of the injured starters for this Sunday's game against Miami is unclear, although Finley and Barnett will not play against the Dolphins with both scheduled to undergo surgery this week.

WITH THE CALL

The Packers make their second of two appearances this season on CBS. The network will air the contest to a regional audience.

- ▶ Play-by-play man lan Eagle and color analyst Dan Fouts will have the call from the broadcast booth.
- ► In Wisconsin, CBS affiliates around the state, including WFRV (Ch. 5) in Green Bay and WDJT (Ch. 58) in Milwaukee, will carry the contest.
- ► Milwaukee's WTMJ (620 AM), airing Green Bay games since 1929, heads up the 53-station Packers Radio Network, with Wayne Larrivee (play-by-play) and two-time Packers Pro Bowler Larry McCarren (color) calling the action. The duo enters its 12th season of broadcasts together across the Packers Radio Network, which covers 43 markets in five states.
- ► Sports USA Radio will broadcast the game with Larry Kahn (play-by-play), Ross Tucker (analyst) and Troy West (sideline reporter).
- For out-of-town listeners, the broadcast is available to NFL Field Pass subscribers on www.packers.com as well as on Sirius Satellite Radio (channel 123 WTMJ feed) as part of the network's NFL Sunday Drive.
- ▶ DIRECTV subscribers can watch the game in HD on channel 704.

PRESEASON			
Date	Opponent Time	TV	
Sat., Aug. 14	CLEVELAND BROWNS (Gold Pkg.) L, 24-27 (Midwest Shrine Game)	(68,958)	
Sat., Aug. 21	at Seattle Seahawks	(65,586)	
Thu., Aug. 26	INDIANAPOLIS COLTS	(68,987)	
Thu., Sept. 2	at Kansas City Chiefs	(63,843)	

REGULAR SEASON

Opponent	Time	TV
at Philadelphia Eagles	27-20	(69,144)
BUFFALO BILLSW,	34-7	(70,741)
at Chicago Bears L,	17-20	(62,179)
DETROIT LIONS (Gold Pkg.) W, 2	28-26	(70,729)
at Washington Redskins L, 13	3-16+	(87,760)
		CBS
MINNESOTA VIKINGS 7:20) p.m.	NBC
at New York Jets	noon	FOX
DALLAS COWBOYS (Gold Pkg.) 7:20) p.m.	NBC
Open Date		
at Minnesota Vikings*12	noon	FOX
at Atlanta Falcons *12	noon	FOX
SAN FRANCISCO 49ERS *12	noon	FOX
at Detroit Lions	noon	FOX
at New England Patriots *7:20) p.m.	NBC
NEW YORK GIANTS *3:15	p.m.	FOX
CHICAGO BEARS*12	noon	FOX
	at Philadelphia Eagles W, BUFFALO BILLS W, at Chicago Bears L, DETROIT LIONS (Gold Pkg.) W, at Washington Redskins L, 1: MIAMI DOLPHINS 12 MINNESOTA VIKINGS 7:20 at New York Jets 12 DALLAS COWBOYS (Gold Pkg.) 7:20 Open Date at Minnesota Vikings *12 at Atlanta Falcons *12 SAN FRANCISCO 49ERS *12 at Detroit Lions *12 at New England Patriots *7:20 NEW YORK GIANTS *3:15	Opponent Time at Philadelphia Eagles

NFL POSTSEASON DATES

*—Start time and broadcast may shift due to NFL flexible scheduling

Jan. 8-9	AFC and NFC Wild Card Playoffs
	AFC and NFC Divisional Playoffs
Jan. 23	AFC and NFC Championship Games
Jan. 30	AFC-NFC Pro Bowl at Aloha Stadium, Honolulu
Feb. 6	Super Bowl XLV at Cowboys Stadium, Arlington, Texas



PACKERS TEAM NOTES

UNDER PRESSURE

After recording six sacks in Week 1 at Philadelphia, the most by any NFL team on opening weekend, the Packers have followed up that performance with 15 more sacks in the next four games.

▶ Green Bay's 21 sacks as a team through Week 5 rank No. 2 in the NFL behind only Tennessee (22). The Packers lead the league in sack yardage with 148 yards and have had eight different players record a sack.

▶ The Packers' 21 sacks through the first five games are the most by a Green Bay defense to start the season since the 2001 squad registered 21 in the opening five contests. It is tied for the second-best start behind only the 1978 team that posted 23 sacks in the opening five games.

►The 21 sacks are also the most in a five-game span in Head Coach Mike McCarthy's five seasons.

► Green Bay recorded five sacks at Washington on Sunday, the Packers' second five-sack game this season to match the Titans for the most in the NFL through Week 5.

▶ Of the team's Ž1 sacks, 8.5 have come courtesy of LB Clay Matthews, who leads the NFL in that category. DE Cullen Jenkins, who ranks second on the team with four sacks and tied for seventh in the NFL, posted a sack in each of the first four games. Green Bay is one of only four teams in the league to have two players with four-plus sacks (N.Y. Giants, San Diego, Tennessee).

► The Packers' six sacks in Week 1 were the most in a season opener by Green Bay since 2001, when the Packers registered seven sacks against the Lions on Sept. 9 at Lambeau Field. It was also the most in a game under McCarthy, matching the total of six vs. Detroit on Dec. 17, 2006.

► The Packers are already well ahead of their sack pace from last season, when Green Bay's 21st sack didn't come until Week 11 vs. the 49ers.

► Green Bay posted four or more sacks in a game three times already this season, which matches its 2009 total. The Packers finished with 37 for the season, which ranked tied for 11th in the league.

► The Packers' highest sack total under McCarthy came in his first season of 2006 when they recorded 46 sacks, which ranked No. 4 in the NFL.

CLAY FINDS A WAY

With three sacks against the Buffalo Bills in Week 2, second-year LB **Clay Matthews** became the first Packer to post three sacks in back-to-back games since it became an official league statistic in 1982.

▶The performance vs. Buffalo came a week after Matthews registered a career-high three sacks in the Packers' 27-20 season-opening victory at Philadelphia.

► Matthews was named NFC Defensive Player of the Week for Week 2, the second time in his career he has earned the honor. He also won the award last year for his two-sack outing vs. Baltimore in Week 13 on Monday Night Football.

► Matthews also became the first NFL player to register consecutive threesack games since Seattle's Patrick Kerney accomplished the feat (Nov. 18-25, 2007).

► Matthews' six sacks in the first two games of the season were the most ever by a Packer to start a year.

► His 33 sack yards vs. Buffalo were the most by a Packer since DE Reggie White's 35 on two sacks vs. Minnesota on Oct. 22, 1995. Matthews leads the league with 53.5 sack yards on the season.

► His six sacks over a two-game span rank second in team history behind only Bryce Paup, who recorded 6.5 sacks in Weeks 3-4 in 1991. Paup posted 4.5 sacks vs. Tampa Bay on Sept. 15, and then followed that up with two more the next week at Miami on Sept. 22.

▶ In just 21 career games played, Matthews has posted two or more sacks in a game five times. That is a franchise record for the most two-sack games over that span to start a Green Bay career, breaking White's mark of four in his first 21 games with the Packers (1993-94).

► Matthews' 18.5 sacks since 2009 lead the NFL, ahead of Denver's Elvis Dumervil and Dallas' DeMarcus Ware (17 each).

► In 2009, Matthews set a Packers rookie record with 10 sacks on his way to earning Pro Bowl honors, the first Green Bay rookie to be named to the all-star game since Hall of Fame WR James Lofton in 1978.

► Matthews' 17 sacks in his first 20 games were the most ever by any NFL player to start a career. It topped the previous mark of 16.5 set by San Diego's Leslie O'Neal (1986, 1988) and the N.Y. Jets' John Abraham (2000-01).

STARTING FAST

The opening drives of a half set the tone for a team, and Green Bay's offense is off to a productive start in that department this season.


► When QB Aaron Rodgers connected with WR Donald Driver on a 29-yard TD pass on the opening drive of the game vs. Detroit in Week 4, it was the second time in the first four games that the Packers scored a TD on their first drive. Their 17 points this season on the first drives of the game rank tied for No. 2 in the NFL behind only New Orleans' 214points. Green Bay ranked tied for No. 6 in the NFL in 2009 with 37 points on opening drives.

The Packers have also scored two TDs and one field goal on their opening drive of the second half. Those 17 points rank tied for No. 1 in the NFL with Houston, and Green Bay is already on the heels of the 2009 team that scored 20 points all season on opening second-half-drives (No. 20).

▶ Green Bay has averaged 56.2 yards on its first possession of the second half this year, and the shortest drive, a 39-yarder vs. Buffalo in Week 2, resulted in a touchdown after LB Brandon Chillar returned an interception to the Bills' 39 to set the offense up with a short field.

▶ The Packers did not score a touchdown on the first drive of the second half all of 2008, part of a 34-game span without a TD on the first possession after halftime that started late in 2007 and ran all the way until Week 16 vs. Seattle last season.

▶ Green Bay snapped that streak with a 6-yard TD run from RB Brandon Jackson against the Seahawks last season, and have now scored a TD on the opening drive of the second half in four of the past seven regular-season games. They have scored points on the first possession of the second half in five of those seven games.



STAT OF THE WEEK

▶On Sunday at Washington, the Packers posted a season-high 157 rushing yards as a team, Green Bay's finest performance on the ground since it registered 158 yards at Chicago last season in Week 14.

► What made the Packers' performance even more impressive was that the yardage came on just 17 attempts, a gaudy 9.2 average per carry.

► According to the Elias Sports Bureau, it was the **first time in franchise history** that the Packers rushed for over 150 yards on fewer than 20 attempts in a regular-season game.

The only other time in franchise annals that Green Bay accomplished the feat came on Jan. 16, 1983, when the Packers posted 158 rushing yards on 17 carries (9.3 avg.) in an NFC second-round playoff contest at Dallas

►WR James Lofton posted the big run of the day in that contest, a 71-yard run for a touchdown in the fourth quarter. Coincidentally, the Packers' long gain on Sunday against the Redskins was a career-long 71-yard pickup by RB Brandon Jackson on his first carry of the afternoon.

► It was the 14th run of 70-plus yards in franchise history, and the first since RB DeShawn Wynn scored on a 73-yard run vs. Detroit on Dec. 28, 2008.

►The Packers' rushing average of 9.2 yards per carry at Washington was the best single-game performance (min. 15 attempts) in a regularseason game in team history.



Packers vs. Miami Dolphins: All-time regular season:

3-9-0

All-time, in Green Bay: 2-2-0

Streaks: The Packers have won three of the last four meetings.

Last meeting, regular season:

Oct. 22, 2006, in Miami; Packers won, 34-24

Last meeting, regular season, at Lambeau Field:

Nov. 4, 2002; Packers won, 24-10

COACHES CAPSULES

Mike McCarthy: 42-30-0, .583, (incl. 1-2 postseason); 5th NFL season

Tony Sparano: 20-17-0, .541 (incl. 0-1 postseason); 3rd NFL season

Head to Head: Never met

vs. Opponent: McCarthy 1-0 vs. Dolphins; Sparano 0-0 vs. Packers

MIKE McCARTHY...Is in fifth year as the Packers' 14th head coach.

► Has led his team to the playoffs two of the past three years.

- ▶ One of only two coaches, along with New Orleans' Sean Payton, to have his offense ranked in the top 10 in total yardage each of the last four years.
- ► Was named Packers head coach on Jan. 12, 2006, his first head coaching job after 13 years as an NFL assistant.
- ► Honored as the 2007 Motorola NFL Coach of the Year and NFL Alumni Coach of the Year.
- ► Became the first Packers coach since Vince Lombardi to lead the team to a championship game in his second season.

TONY SPARANO...Is in third year as the Dolphins' eighth head coach.

- ► Took over a Dolphins team that had gone 1-15 in 2007 and led them to an 11-5 mark and the AFC East title in 2008, his first season as an NFL head coach.
- ►The 10-game improvement had been achieved only once previously in league history (1999, Indianapolis Colts). Only two other times had a 1-15 team posted a winning record the following year.
- ► Was named as 2008 NFL Coach of the Year by the NFL Alumni and the Pro Football Weekly/PFWA, and AFC Coach of the Year by the Kansas City 101 Committee.
- ► Was an assistant coach for the Dallas Cowboys in various offensive roles from 2003-07. Also previously served as an offensive assistant with the Cleveland Browns (1999-2000), Washington Redskins (2001) and Jacksonville Jaguars (2002).

THE PACKERS-DOLPHINS SERIES

- ▶ Beginning in 1971, the two teams have met just 12 times. The Dolphins won the first eight meetings in the series, including the first three ('71, '75, '79) by a combined 85-20 score.
- ► The Packers beat Miami for the first time in 1997, a 23-18 triumph at Lambeau Field, and have now won three of the last four meetings.
- ► Since those three initial meetings in the 1970s, all with 20-plus-point margins, only one game has been decided by more than 10 points, the Packers' 24-10 win in 2002.
- ► The Dolphins have visited Lambeau Field only four times and at one point went 12 years between visits (1985 to 1997). The teams played in Milwaukee once during that span, in 1994.

NOTABLE CONNECTIONS

Packers TE Donald Lee was a fifth-round draft choice by the Dolphins in 2003 and played two seasons in Miami (2003-04)...Packers defensive coordinator Dom Capers had defensive-coordinator responsibilities for two seasons with the Dolphins, holding the titles of special asst. to the head coach (2006) and defensive coordinator (2007) in Miami...Packers

asst. head coach/inside LBs Winston Moss is a Miami native and was a four-year letterman at the University of Miami...Miami defensive coordinator Mike Nolan was the head coach of the San Francisco 49ers when Mike McCarthy was their offensive coordinator in 2005...McCarthy and Dolphins head strength and conditioning coach Evan Marcus coached on the staff together in New Orleans from 2000-02...Packers TE coach Ben McAdoo also served on Nolan's staff in San Francisco in 2005... Packers defensive line coach Mike Trgovac and Dolphins head coach Tony Sparano served on the Redskins staff together in 2001, and Trgovac also coached with Dolphins offensive coordinator Dan Henning in Carolina...Trgovac and Dolphins LB coach Bill Sheridan were both graduate assistants at the University of Michigan in 1985...Packers president/CEO Mark Murphy played for the Redskins when Henning was on Washington's staff...Packers director of public relations Jeff Blumb worked for the Dolphins in PR from 1986-89 before coming to Green Bay...Dolphins WR coach Karl Dorrell was the head coach at UCLA for Packers LB Brandon Chillar's final collegiate season (2003)...Dolphins S Tyrone Culver was a sixth-round draft choice of the Packers in 2006... Packers CB Sam Shields was a four-year letterman at the University of Miami...Packers CB Pat Lee is a Miami-area native, along with fellow DBs Al Harris and Atari Bigby (both on PUP)...Former college teammates include Dolphins WR Roberto Wallace and Packers WR Brett Swain (San Diego State), Dolphins WR Brandon Marshall and Packers G Josh Sitton, along with Bigby (Central Florida), Dolphins S Reshad Jones and Packers DE Jarius Wynn (Georgia), Dolphins RB Ronnie Brown and Lee (Auburn), Dolphins CB Jason Allen, DE Tony McDaniel and Packers C Scott Wells (Tennessee), Dolphins LB Bobby Carpenter, WR Brian Hartline and Packers LB A.J. Hawk (Ohio State), Dolphins G Richie Incognito, T Lydon Murtha and Packers RB Brandon Jackson (Nebraska), Dolphins TE Jeron Mastrud and Packers WR Jordy Nelson (Kansas State), and Dolphins DE Jared Odrick and Packers TE Andrew Quarless (Penn State), both 2010 draft picks.

INDIVIDUALLY VS. DOLPHINS

In three career games vs. Miami, WR Donald Driver has 13 receptions for 153 yards and one TD...CB Charles Woodson has posted four passes defensed -- one shy of his career high -- in two different games against the Dolphins, one while with Oakland in 1999 and the other with Green Bay in 2006, when he also ran back an INT for a TD...Also in that 2006 game, then-rookie G Daryn Colledge made his first career start at LT as an emergency replacement for Chad Clifton, who had fallen ill the night before the game.

LAST MEETING, REGULAR SEASON

Oct. 22, 2006, in Miami: Packers won, 34-24,

- ▶ Playing with three rookies on the offensive line, the Packers limited the Dolphins to just two sacks and withstood the high 80s heat to give Mike McCarthy his second victory as head coach.
- ▶ Trailing 10-6 at halftime, the Packers took the lead for good in the third quarter when CB Charles Woodson intercepted a Joey Harrington pass and returned it 23 yards for a TD. Harrington attempted 62 passes in the game and threw for 414 yards but was picked off three times.
- ►WR Donald Driver (10 receptions, 93 yards) added a 34-yard TD reception later in the third, a spectacular diving catch in the end zone that was initially ruled incomplete but overturned by a replay challenge.
- ►RB Ahman Green posted a 70-yard TD run in the fourth quarter, the Packers' longest run of the season, on his way to 118 yards on 18 carries.

LAST MEETING, IN GREEN BAY

Nov. 4, 2002; Packers won, 24-10.

- ▶On a Monday night, RB Ahman Green scored on a 1-yard run and 23-yard pass, and S Darren Sharper returned an INT 89 yards for a TD, as the Packers jumped out to a 24-0 lead through three quarters.
- ► Green Bay's defense recorded five sacks and four turnovers in holding the Dolphins scoreless for the game's first 51 1/2 minutes.
- ► Green finished with 143 yards from scrimmage (71 rushing, 72 receiving) as the Packers improved to 7-1 at the season's midway point.

TAKEAWAY POINTS KEY FOR PACKERS

In the second year of **Dom Capers'** 3-4 scheme, the Packers are once again showing their knack for producing takeaways, which they have continued to turn into points this season.

►The Packers have registered eight takeaways in the first five games, turning five of those turnovers into touchdowns. Green Bay's 35 points off of takeaways so far this season rank No. 5 in the league.

Scoring points off of turnovers has become a trend for the Packers at Lambeau Field, as they have a current streak of 12 straight games at home with points scored that were set up by a takeaway. That streak ranks first in the NFL.

► Green Bay posted 30 interceptions and 10 fumble recoveries in 2009, which it turned into 141 points. The 40 takeaways led the NFL, and the 141 points scored off those 40 takeaways tied New Orleans for most in the league.

►The 30 interceptions led the league and was the team's highest singleseason total since 1981, when it also had 30.

► Since 2009, 12 players on defense have intercepted a pass. Only Buffalo (13) has had more players record an INT over that span.

Last season Green Bay surpassed its 2008 total of 124 points off takeaways, which led the NFL in '08. It also eclipsed its '08 total in interceptions (22) and fumble recoveries (six) while at the same time protecting the ball at a better clip. Green Bay's 16 giveaways was the lowest total in the NFL in 2009.

▶If the Packers don't commit a turnover, like they didn't against Buffalo in Week 2, they're almost guaranteed to win. They have now won 39 of 43 games playing turnover-free football, since a loss at Dallas, Nov. 18, 1996. Green Bay's only losses in such games during that stretch came three times against Minnesota, twice in Minneapolis (2005, '08) and once at home (2009), and in Week 15 last year at Pittsburgh.

► Including playoffs, the Packers have won 42 of their last 46 games when they don't turn the ball over.

PLENTY OF PRODUCTION INSIDE THE 20

Green Bay has had one of the more efficient red-zone offenses in the league over the past two seasons, finishing in the top 10 in the NFL in 2008 and 2009.

▶Through five games this season, the Packers are off to an even more productive start, having scored touchdowns on 10 of 15 trips inside the opponent's 20. That 66.7 percent touchdown rate ranks tied for No. 4 in the league.

►Green Bay's 76 points in the red zone this season (10 touchdowns, two field goals) rank tied for No. 5 in the league. The only times the Packers did not score when they got inside the opponent's 20 was at Chicago in Week 3 when **Mason Crosby's** 37-yard field goal attempt in the third quarter was blocked, in Week 4 when they drove inside Detroit's 20 on the final possession of the game but ran out the clock in the 28-26 win, and this past Sunday at Washington when they didn't convert a fourth-and-goal from the 1 in the second guarter.

▶The highest red-zone conversion mark under Head Coach Mike

McCarthy came in 2008, when the Packers ranked No. 6 in the NFL with a 60.4 percent touchdown rate. ► Much of Green Bay's success in the red zone has to be credited to the play of QB Aaron Rodgers, who has been one of the more efficient signal-callers in the league inside the 20 since taking over as the starter in 2008.

► According to STATS, Rodgers' passer rating of 122.1 this season in the red zone ranks tied for No. 3 in the league (min. 10 attempts). Rodgers has connected on 17-of-23 passes (73.9 percent) for 104 yards and six TDs with no INTs.

►Even more impressive, in 37 career starts with Green Bay, Rodgers has yet to throw a single interception in the red zone, posting a 109.4 rating on 102-of-165 passing (61.8 percent) for 642 yards and 42 touchdowns.



THE INTERCEPTORS

Leading the way when it comes to takeaways for Green Bay has been the defensive-back tandem of CB Charles Woodson and S Nick Collins.

No NFL duo has been more prolific since 2008 when it comes to taking the ball away and making plays after the interception.

► Woodson leads all NFL players since 2008 with 17 interceptions, with Collins checking in at No. 3 with 13 over that span behind only his teammate and Philadelphia CB Asante Samuel (14).

▶ Collins leads all NFL players with 405 interception return yards since '08, but Woodson inched closer with his 48-yard INT return for a TD vs. Detroit in Week 4. He has moved into the No. 2 spot in the league, checking in with 396 INT return yards over the past two-plus seasons.

► Collins has some work to do if he hopes to keep up with Woodson's pace of return TDs. Woodson leads the league since 2008 with six INT returns for touchdowns, with Collins tied for the No. 2 spot with three scores.

►The DB duo has helped put the Packers at the top of the leaderboard in all three interception categories since 2008.

all three interception categories	since 2008.
<u>Team</u> 1. Green Bay 2. Tampa Bay 3. Baltimore	Interceptions 58 50 49
Team 1. Green Bay 2. New Orleans 3. Tennessee	INT return yardage 1,310 882 849
<u>Team</u> 1. Green Bay 2t. Baltimore 2t. Tennessee	Interception TDs 10 7 7
Team 1. Green Bay 2. Kansas City 3. New Orleans	INT return average 22.6 22.3 19.6

MAKING PLAYS ANOTHER WAY

When Rodgers scrambled for a key 16-yard pickup to convert a secondand-13 in Week 4 against Detroit on the final drive of the game, it was just an another example of his ability to make plays with his feet.

► With 99 rushing yards on 19 attempts (5.2 avg.) this season, Rodgers ranks third among NFL QBs in rushing yards, behind only Philadelphia's Michael Vick (187) and Tampa Bay's Josh Freeman (112).

In 2009, Rodgers finished second among all NFL quarterbacks (David Garrard, 323) with 316 rushing yards, the most by a Green Bay QB since Don Majkowski posted 358 yards on the ground in 1989.
 ▶Rodgers also led all NFL signal-callers with five rushing touchdowns in

PROdgers also led all NFL signal-callers with five rushing touchdowns in '09, the most by a Packers QB since Majkowski's five in '89.

▶It was the second straight year Rodgers had posted four touchdowns in a season, making him just the third QB in franchise annals to accomplish that feat (Tobin Rote, 1954-56; Scott Hunter, 1971-72).

► With two rushing TDs already this season through five games, Rodgers now has his sights set on becoming the first Packers QB since Rote (1954-56) to rush for three or more TDs in three straight seasons.

▶ Of his 77 rushing attempts since 2009, nearly a quarter (19) have been for 10 or more vards.

▶ A look at where Rodgers ranks on the ground among QBs since 2009:

Quarterback1. David Garrard, JAX2. Aaron Rodgers, GB3. Vince Young, TEN	Rushing yards 417 415 369
Quarterback 1. Aaron Rodgers, GB 2. David Garrard, JAX 3. Three players	Rushing TDs 7 4 3
Quarterback 1. Aaron Rodgers, GB 2t. David Garrard, JAX 2t. Vince Young, TEN	10-yard runs 19 15 15

MIKE McCARTHY TRANSCRIPT

EXCERPTS FROM THE COACH – MONDAY, OCT. 11

▶ Jermichael had said he thought it was a hamstring tendon after the game. It's more of a knee?

It's a knee. He's going to have knee surgery in the morning, yes.

▶It's not his ACL though?

I'll have all that information in the morning.

▶Will Finley's surgery be season-ending?

I would be surprised if it's season-ending, but anytime you go in for surgery, obviously it's something you have to take the time to evaluate and once Dr. McKenzie does the surgery, we'll have more information on the time frame.

► Are you optimistic Barnett will be able to come back? Nick's operation is really about exactly, ... when you're dealing with his

particular injury, they really won't know until they get in there. That's really the fact of the matter. So we're holding out hope.

► Will you be able to hold spots on the roster for those guys?

Anytime you deal with injuries, particularly this time of year, when you get up into the 6 to 8-week mark, those are tough decisions to make. But every injury is different. The fact that individuals are having surgery, we should have a pretty clear-cut view of exactly, based on the individual, the history of the individual, how the medical staff feels and so forth. I really can't speculate if we're going to hold onto one player as opposed to another.

▶ Do you think Rodgers' concussion might have been sustained earlier?

The concussion did occur on the last play. That thing was fairly evident, just based on the communication. There was no evidence or even talk of Aaron during the course of the fourth quarter. But he took a helmetto-helmet blow there on the last play, and if you watch the tape, just the way he reacted and so forth, that's when it did occur.

► What happened that let you know that he had one? Did he say something to Tom Clements?

When he came off to the sideline, however the mechanics of the medical staff, after that series, when our defense went out on the field, I was told Aaron Rodgers just suffered a concussion and was prepared for going with Matt Flynn on the next series.

► He has to see an independent doctor then?

There's a protocol, and he'll go through it just like we've always done, and we'll definitely take the proper time and make sure he's fully recovered.

Is there a guy in town he can see for that or does he have to travel?

There's a protocol that our medical staff goes through, and yes, there's a doctor that we use.

▶Is it possible he could miss the game this week?

Definitely. It's definitely possible. I know at a minimum he'll miss some practice time.

► Will Derrick Martin's be a couple-week thing?

Well, I think it probably will be more than a couple weeks with Derrick. If you watch it on film, you can see it was a pretty significant knee sprain.

Should a penalty have been called on the Rodgers play if it was helmet-to-helmet?

I'm not going to answer those questions. I don't comment on officiating. He suffered a concussion on the last play.

► Will you send a tape to the league?

We send a tape in every week to the league, and it will have our comments, and they'll send it back to us with their comments. Normal protocol in our business.

▶This seems like an extraordinary number of injuries. Do you have to bring it up with the team?

Bring up the injuries? I don't think I need to bring it up. I think the most important thing we need to do is be on top of projection with the medical staff, and frankly that is why we started this press conference so late. The medical meeting was a lot longer today than normal. You really don't have a handle on it until probably mid-Tuesday. Once we

get all of the information in today, we'll make some projections because it is important you play particularly your younger players. You want to give them the best opportunity to prepare to play the game, and that's what everybody goes through that goes through injuries. Just looking at yesterday's game, because it changes. It changes the way you call the offense, it really affects the special teams. So we'll just gather as much information and we'll look at our projected inactive list like we do every week and we'll just train the different combinations of the players that are healthy and make sure we have a good plan for Miami.

▶ Do you think Clay Matthews and Ryan Pickett will be able to play this week?

I can't really tell you. I can't really tell you right now.

► Would you have to move Graham Harrell up from the practice squad?

I don't feel that way today, but that is definitely an option.

► Who would be your emergency quarterback?

I really wouldn't want to get into our third quarterback because I think it would be pretty clear probably on how we would go about that situation, but we do have a third-quarterback plan that we have been operating with for the last two years.

Last year when there was a problem with drops, you were able to correct it. What did you do?

We just need to catch the ball. We practice on catching the ball every single day. I know our perimeter group takes a lot of pride in their ability to catch the football and perform with yards after the catch, and we definitely did not do that to our standard yesterday. They do the ball drills every single day. Pretty much every position group has post-practice drills, and I'm sure they will emphasize it more this week and we'll spend a little more time on the things we need to correct. That is what coaching is all about; it's about fundamentals, trying to maintain the fundamentals that you feel you are on top of, and trying to improve in the areas you feel like you need to improve on. We need to catch the football better after yesterday's performance.

▶You lost the turnover battle again yesterday. What can you do to turn that around?

It's a fundamental, in our view. Fundamentals are blocking, tackling and the football, whether you are trying to take it away or protecting it, and we're not doing that to the standard that we have done it in the past. We'll continue to work on it. We have an emphasis period, it's part of our practice structure and I'm confident that we'll turn that around. But that was two turnovers in the game, the first play and the last play that definitely factored in the outcome of that game.

► Are you concerned that Greg Jennings isn't getting the ball more?

I don't look at it that way. It's one performance yesterday, I'm concerned that we weren't as efficient in the passing game in the opportunities that were made available to us. That's what we'll do today with the players. We'll correct it. We have moved Greg around; he is playing inside and outside and we'll continue to do so. These are actually good issues to have on your football team when you have a number of players that can be productive with the football. It's really the responsibility of the quarterback just to run the offense and throw it to the open guy. We'll continue to make sure that schematically we are creating enough opportunities for Greg and Donald and the rest of the perimeter.

►When you watched the film, did you think you missed a chance to do more on the ground?

I think that is convenient. My responsibility is to create opportunities. They played a lot of coverage in the game. I felt we still had good matchups. We did, like we always do, a number of run-pass options at the line of scrimmage that we probably could have taken advantage of a little more. We were very productive on offense as far as moving the ball down the field. Our biggest issues were third down and dropping the football. I think that definitely would have changed our point total if we had been more productive in those two areas.



AN EMERGING PLAYMAKER

After returning from a knee injury last season in Week 11 that had forced him to miss the better part of four games, TE **Jermichael Finley** was one of the more productive players in the league at his position down the stretch. He picked up where he left off in the first four games this season, but now will be forced to miss some time again with another knee injury.

- ▶ Despite missing almost the entire game at Washington, Finley ranks first on the team and fifth among NFL tight ends with 301 yards receiving on 21 receptions (14.3 avg.). He and San Diego's Antonio Gates as the only tight ends in the league to record two 100-yard receiving games this season.
- ► Finley's two 100-yard games in 2010 match the franchise single-season record for TEs. He joins Paul Coffman (1979, 1983) and Mark Chmura (1995) as the only TEs to post two 100-yard games in a season.
- ► With a team-high 115 receiving yards in Week 3 at Chicago, Finley became only the second TE in franchise history to post back-to-back 100-yard receiving games, joining Coffman (Oct. 21-28, 1979).
- ▶It was the third 100-yard game of Finley's career in the regular season, which moved him into the No. 2 spot in franchise annals behind Coffman (6). He had been tied with Chmura and Ed West, who each had two career 100-yard games.
- ▶In the 17 games prior to getting injured in Week 5, Finley had at least 50 yards receiving 10 times. He set a team record for TEs with eight in 2009 despite missing three games.
- ▶ Finley matched a franchise record for tight ends with nine catches at Chicago in Week 3. He also posted that total last season in Week 15 at Pittsburgh, and three other TEs in team annals have caught nine passes in a game.
- ► Finley posted three 20-yard receptions at Chicago (20, 26, 28), and has seven on the season. That ranks third in the NFL and second among TEs behind Gates' eight.
- ▶ Finley has excelled on the *Monday Night Football* stage. In three games on *MNF* over the past two seasons, he has caught 22 passes for 322 yards (14.6 avg.) and three touchdowns.
- ► His average of 25.8 yards per catch (103 yards on four receptions) vs. Buffalo in Week 2 was the second-best single-game performance in team history (min. four receptions) by a tight end. Coffman's 30.5-yard mark on four receptions at Chicago on Dec. 18, 1983, sits atop the record book.
- ▶In 2009, a season in which he set career highs in every statistical category, Finley's coming-out party came on the team's first appearance of the season on MNF at Minnesota in front of the largest television audience in cable history. That game, he set a regular-season career high and matched a team record for TEs in receiving yards (128), highlighted by his 62-yard catch-and-run TD. The catch marked the longest reception by a Green Bay tight end since Jackie Harris caught a 66-yard scoring pass against Denver on Oct. 10, 1993.
- ►If the Week 4 game last season at Minnesota served as a coming-out party, the Wild Card playoff game at Arizona showed Finley's potential to take over a game. His 159 receiving yards set a franchise postseason record and ranked second in NFL postseason history for a tight end.
- ► A look at where Finley ranked among NFL tight ends between returning from his injury in Week 11 last season through Week 4 this season:

<u>Player</u>	Receptions
1. Jason Witten, DAL	64
2. Dallas Clark, IND	60
3t. Jermichael Finley, GB	59
3t. Zach Miller, OAK	59

<u>Player</u>	Receiving yardage
1. Antonio Gates, SD	875
2. Jason Witten, DAL	726
3. Jermichael Finley, GB	717

<u>Player</u>	25-yard receptions
1. Antonio Gates, SD	11
2. Jermichael Finley, GB	8

TRAMON'S TALENTS

CB **Tramon Williams** etched his name into the team's record books with a pair of big plays on Sunday at Washington.

- ►With a 52-yard punt return in the second quarter and a 64-yard interception return in the fourth quarter, Williams became the first player in franchise history to post a 50-yard punt return and a 60-yard interception return in the same game.
- ▶ Showing just how rare the feat is, no player in team annals has ever posted both of those returns in the same season.
- ► Williams became just the third NFL player since the AFL-NFL merger in 1970 to accomplish the feat in a game, joining Dallas' Deion Sanders (Sept. 21, 1998) and the late Darrent Williams of the Denver Broncos (Nov. 13, 2005).
- ▶ Explosive plays are nothing new to the fourth-year CB who went undrafted out of Louisiana Tech in 2006. Williams recorded a 94-yard punt return for a score vs. Carolina on Nov. 18, 2007, as well as a 67-yard kickoff return vs. Chicago that season (Oct. 7). Last season he posted his career-long interception return with a 67-yarder vs. Chicago (Sept. 17).
- ▶Williams is only the third NFL player whose career began since the 1970 merger to post a 90-yard punt return and interception and kickoff returns of 65 yards in a career, joining Adam Jones and Lemar Parrish.
- ► He ranks fifth in the NFL this season with an 11.6 average on 11 punt returns after averaging 10.4 yards on 13 returns last season.
- ►Williams posted a career-high 22 passes defensed in 2009, and is tied for the team lead this season (with S Nick Collins) with seven.

PACKERS IN WEEKLY 2010 TEAM RANKINGS NFL Offense NFL Defense After Total Week. Opp. **Total** Rush **Pass** Rush **Pass** at Phi 17T 8T BUF 15T at Chi 2T DET at Was 15T MIA MIN at NYJ DAI (bye) at Min at Atl SF at Det at NE NYG CHI Packers in 2009 Packers in 2008 Packers in 2007 Packers in 2006 Packers in 2005 Packers in 2004 Packers in 2003 Packers in 2002 Packers in 2001 Packers in 2000 Packers in 1999 Packers in 1998 Packers in 1997 Packers in 1996 Packers in 1995 Packers in 1994 Packers in 1993 Packers in 1992

PACKERS TEAM NOTES

ON THE ROAD AGAIN

Green Bay finished 5-3 on the road in 2009, the third time in four seasons it had finished above .500 under Head Coach **Mike McCarthy**.

- ►The Packers have been able to stay above the .500 mark on the road during McCarthy's tenure, a notable achievement in the National Football League.
- ► Green Bay got off to a good start this year with a win at Philadelphia in the season opener. It was the fifth straight season under McCarthy that the Packers have won their first road game of the year.
- ► Since 2006, McCarthy's first season as the head coach in Green Bay, only 10 of 32 NFL teams have regular-season road records over .500.

<u>Team</u>	W	<u>L</u>	I	Pct.
Indianapolis	25	10	0	.714
New England	24	10	0	.706
New York Giants	22	12	0	.647
Dallas	21	13	0	.618
Philadelphia	21	13	1	.614
New Orleans	20	14	0	.588
Tennessee	20	14	0	.588
San Diego	20	15	0	.571
Green Bay	19	16	0	.543
N.Y. Jets	18	16	0	.529

287 AND COUNTING

Another packed house at Lambeau Field against the Lions in Week 4 brought the stadium's consecutive sellouts streak to 287 games (271 regular season, 16 playoffs).

- ►The 2009 home game against Minnesota saw the largest regular-season crowd in Lambeau Field history (71,213).
- ► The league's longest-tenured stadium, Lambeau Field is hosting its 54th season of football this year. A total of 565,666 fans made their way through the turnstiles in the eight home contests in 2009.
- ► Across American professional sports, only Boston's Fenway Park (1912) and Chicago's Wrigley Field (1914) have longer tenures.

THE LAMBEAU ADVANTAGE

The crown jewel of the National Football League, Lambeau Field has long been known as one of the tougher venues to play in, particularly during the harsh Wisconsin winter.

- ► Re-establishing home-field advantage after a 4-4 mark in 2008 was one of the goals of 2009, and with the Packers finishing at 6-2 at home, they accomplished that goal.
- ► Head Coach **Mike McCarthy** stated consistently upon his arrival in Green Bay that one of the team's goals would be to reclaim the mystique of playing at Lambeau Field. Mission accomplished. The team is 21-7 at home since 2007 including playoffs, a marked improvement over the prior three seasons (10-14 combined).
- ► Since Ron Wolf and Mike Holmgren began the revitalization of the franchise in 1992, Green Bay owns the best home record in the NFL. A look at the top regular-season home W-L records since the '92 season:

<u>Team</u>	W-L record	Pct.
Green Bay	109-37-0	.747
Pittsburgh	105-40-1	.723
Denver	104-42-0	.712
Minnesota	101-45-0	.692
New England	98-48-0	.671
Dallas	97-49-0	664

IN THE FREE AGENCY ERA

Talk of unrestricted free agency in the early '90s led many to forecast tough times for the small-town Green Bay Packers.

- ► However, Green Bay has remained among the most successful teams since the advent of free agency in 1993. The Packers have won 10 or more games 10 times since '93 and captured seven division crowns.
- ► A look at the most successful teams in the free-agency era:

<u>Team</u>	W-L since '93	Pct.	Playoff berths
New England	174-102-0	.630	11
Pittsburgh	172-103-1	.625	11
Green Bay	172-105-0	.621	12
Indianapolis	167-110-0	.603	12
Denver	164-113-0	.592	8

ELITE COMPANY

With a win at Lambeau Field in Week 2 over Buffalo, Head Coach **Mike McCarthy** became just the second coach in team history to win four consecutive home openers.

- ►McCarthy joined the legendary Curly Lambeau as the only coach in franchise annals to win four or more consecutive home openers. Lambeau accomplished the feat three times (1923-27, 1929-32, 1938-41) in his 29-year coaching career in Green Bay.
- ▶ Green Bay is one of only six NFL teams and one of just two (Washington) in the NFC to win its home opener each year from 2007-10. The others are Baltimore, Denver, New England, and Pittsburgh.

IN THE LEAGUE RANKINGS, 2010







GREEN BAY (Team)		MIAMI (Team)	
<u>Category</u> <u>NFC</u>	<u>NFL</u>	<u>Category</u> <u>AFC</u>	<u>NFL</u>
Turnover Margin (-2) 10	20T	Turnover Margin (-3) 14T	24T
Total Offense (342.4) 6	12	Total Offense (339.5) 8	17
Rushing (107.0)5	15T	Rushing (107.0)7	19
Passing (235.4) 6	10	Passing (232.5) 7	13
Total Defense (317.2) 8	13	Total Defense (299.3) 16	31
vs. Rush (104.8)7	15	vs. Rush (117.8) 6	12T
vs. Pass (212.4)8	15	vs. Pass (181.5)16	31
Third-Down Offense (39.3%) 8	17	Third-Down Offense (50.8%) 2	2
Third-Down Defense (39.7%). 10	17	Third-Down Defense (38.0%)7	15
Red-Zone Offense (66.7%)2T	4T	Red-Zone Offense (62.5%)4	7
Red-Zone Defense (38.5%) 4	8T	Red-Zone Defense (41.7%)7	15
GREEN BAY (Individual)		MIAMI (Individual)	

OKELIA BAT (III aliviada	•••		miram (marriada)		
<u>Category</u>	<u>NFC</u>	<u>NFL</u>	Category	<u>AFC</u>	<u>NFL</u>
Rushing: Jackson (252)	9	22	Rushing: R. Brown (226)	15	27
Passing: Rodgers (90.7)	5	12	Passing: Henne (86.2)	11	17
Receptions: Driver (25)	11T	24T	Receptions: Marshall (27)	11	19
Rec. Yds.: Finley (301)	. 10T	24T	Rec. Yds.: Marshall (340)	9T	14T
Sacks: Matthews (8.5)	1	1	Sacks: Wake (3.0)	. 10T	22T
Interceptions: 6 players (1)	. 17T	N/A	Interceptions: J. Allen (2)	2T	7T



TAKING HIS PLACE AMONG THE GAME'S BEST

Now firmly entrenched in his role as the face of the franchise, QB **Aaron Rodgers** has gone from solid first-year starter to one of the game's top young signal callers over the past two seasons.

- ▶ Rodgers ranked near the top of the NFL in most passing categories in 2009 and was honored as the NFC Offensive Player of the Month for October, the first such award of his career. He was the youngest of the six guarterbacks named to the Pro Bowl last season.
- ►In 2009, he engineered one of the NFL's most potent offenses, ranked No. 6 overall, and avoided costly mistakes, spearheading a team that had a league-low 16 giveaways (15 on offense).
- ► His 103.2 passer rating ranked fourth in the NFL. In addition, he was the game's top-ranked passer on third downs (133.5).
- The fourth-year pro threw for 4,434 yards, fourth most in the league.
- That total finished just shy of Lynn Dickey's franchise record (4,458, 1983) for passing yards in a single season.
- ►In addition to QB rating and passing yards, Rodgers ranked fourth in TD passes (30) and first in interception percentage (1.3).
- ► And just for good measure, he ranked second among QBs with 316 rushing yards on 58 carries (5.4 avg.), and added five rushing TDs.
- ▶Rodgers joined Steve Young (San Francisco, 1998) as the only quarterbacks in NFL history to throw for 4,000 yards and 30 TDs and rush for 300 yards and five TDs in the same season.
- ▶The Elias Sports Bureau never intended for passer rating to measure the effectiveness of a signal caller in one game, but rather over the course of a group of games or an entire season.
- ▶in 37 career starts, Rodgers has eclipsed the century mark in passer rating 20 times and recorded 10 games of 300-plus yards. He posted his 20th career 100-plus passer rating game in just his 36th career start, which ranks third among NFL QBs since 1970 behind only Kurt Warner (33) and Tony Romo (34).
- ▶ Through five games this season, Rodgers ranks tied for No. 3 in the league with nine TD passes and tied for No. 9 with 1,233 passing yards.
- ► Here is a look at where Rodgers ranks among NFL quarterbacks since he took over as the starter in 2008.

<u>Player</u>	Passing Yards
1. Drew Brees, NO	10,867
2. Peyton Manning, IND	10,111
3. Philip Rivers, SD	10,022
4. Aaron Rodgers, GB	9,705

<u>Player</u>	Passing TDs
1. Drew Brees, NO	77
2. Philip Rivers, SD	73
3. Peyton Manning, IND	71
4. Aaron Rodgers, GB	67

Player 1. Philip Rivers, SD 2. Drew Brees, NO 3. Peyton Manning, IND 4. Tom Brady, NE 5. Aaron Rodgers, GB	Passer Rating 105.0 101.3 98.3 98.2 97.5
5. Aaron Rodgers, GB	97.5

<u>Player</u>	25-yard passes		
1. Drew Brees, NO	83		
2. Aaron Rodgers, GB	81		

DEEP THREAT

Green Bay remained one of the league's most dangerous teams in yards after the catch in 2009, ranking in the top five for the fourth time in five seasons. Its consistent standing near the top of those rankings is due in large part to WRs **Greg Jennings** and **Donald Driver**.

- ▶ Jennings is one of the league's top deep threats, with his 83-yard score against Pittsburgh last season in Week 15 marking a career long for both him and QB Aaron Rodgers.
- ▶When it comes to scoring passes, Jennings has an eye-popping average during his career. Of his 31 career touchdown catches, 13 (41.9 percent) have been at least 40 yards in length. He has a staggering average of 32.7 yards per TD catch, which ranks third among current players with at least 20 career touchdown catches.
- ▶ Jennings continued his big-play ways with a 32-yard touchdown catch
 - in the season opener at Philadelphia in Week 1, part of his team-leading 82-yard day on five receptions (16.4 avg.). He is third in the NFL with 26 receptions of 25-plus yards since 2008.
 - ▶It was the second straight year that Jennings came up with a big scoring grab in the season opener. Last year vs. the division-rival Chicago Bears in Week 1, Jennings scored on a 50-yard TD with just over a minute remaining to give the Packers a 21-15 win.
 - ► Week 1 has been good to Jennings over the past three seasons as he has posted 16 receptions for 279 yards (17.4 avg.), including two 50-yard receptions, and two touchdowns.
 - ► While Jennings had six catches of 40-plus yards in 2009, Driver wasn't far behind with five. When it comes to the 40-plus yard plays, there is no doubting

the Driver-Jennings duo is the most potent deep-threat combo in the NFL.

Player 40-plus-yard catches (since 2007) 1. Greg Jennings, GB 21 19 2T. Randy Moss, MIN 2T. Terrell Owens, CIN 19 4. Steve Smith, CAR 17 5T. Donald Driver, GB 16 5T. DeSean Jackson, PHI 16 5T. Andre Johnson, HOU 16

<u>Player</u>	Yards Per TD Catch (Career)
1. Bernard Berrian, MIN	34.0
2. Santana Moss, WAS	33.0
3. Greg Jennings, GB	32.7
4. Joey Galloway, WAS	32.2
5. Steve Smith, CAR	31.0



2010 HONOR ROLL



K Mason Crosby

NFC Special Teams Player of the Week - Week 1 (at Philadelphia)

LB Clay Matthews

NFC Defensive Player of the Week - Week 2 (vs. Buffalo)

NFC Defensive Player of the Month - September

CB Charles Woodson

NFC Defensive Player of the Week - Week 4 (vs. Detroit)

ANOTHER FRANCHISE MARK

WR **Donald Driver**, now in his 12th season, established yet another team mark last year in Week 13. Last season, it seemed as though franchise records fell on a weekly basis for Driver.

- ▶ Driver became the 10th player in franchise history to reach the 50-touch-down plateau. No other NFL franchise has 10 players with 50-plus TDs.
- ► Earlier, Driver topped the 50-catch plateau for an eighth straight season (2002-09), a new franchise record.
- ▶Though he was the oldest player on the active roster at age 34, Driver showed no signs of slowing down in 2009. He led the team in catches (70), ranked second in receiving yards (1,061) and first in touchdown catches (6).
- ▶ Driver also extended his own franchise record by recording a seventh overall season and sixth straight with 1,000 yards. He is one of only
 - two players in the league (Reggie Wayne) to have a 1,000-yard season each of the past six years (2004-09).
- ▶ The most significant record still within Driver's grasp is career receiving yards. James Lofton ranks No. 1 with 9,656 yards. Driver is No. 2 with 9,326. Driver should surpass the mark sometime this season.
- ► Against Buffalo in Week 2, Driver scored on a 7-yard TD pass, the 51st receiving TD of his career. That moved him into sole possession of the No. 4 spot in team history, and he currently has 52 career TD grabs.
- ►His TD catch in Week 4 vs. Detroit was his 21st at Lambeau Field, moving him into sole possession
 - of the No. 2 spot behind only Antonio Freeman (36). Driver already holds the Lambeau records for receptions (318) and receiving yards (4,412).
- ▶ Driver has been the model of consistency for the Packers, catching at least one pass in 132 consecutive games (138 including playoffs), also a franchise record. That streak ranks third among active NFL players behind only Pittsburgh's Hines Ward (182) and Atlanta's Tony Gonzalez (152).
- ▶While his reputation is as a slot guy who will make the tough catch over the middle, Driver made his share of big plays in 2009. His five catches of 40-plus yards tied for ninth in the NFL.
- ▶ Driver leads the team this season with 25 receptions in the first five games, and is also tied for the team lead with three TD catches. His nine receptions in Week 3 at Chicago were the most he had hauled in since he caught 10 passes at Detroit on Nov. 22, 2007.
- ► Along with TE Jermichael Finley at Chicago, Driver was part of the first Packers tandem since Nov. 21, 2004, to each record nine receptions in a game. In the 16-13 win at Houston nearly six years ago, Driver posted 10 catches and Javon Walker hauled in nine.

PROTECTION THE KEY

Green Bay's offensive line didn't allow a single sack of QB **Aaron Rodgers** in Week 3 at Chicago, the second straight game that the sixth-year QB was not sacked. The Packers rank tied for No. 11 in the league with nine sacks allowed in five games this season.

- ▶ Prior to Rodgers being sacked in the second quarter vs. Detroit in Week 4, the offensive line had not allowed a sack in 11 straight quarters, the longest streak for the team since 2007.
- ▶ Over the past eight regular-season games, Rodgers has been sacked either once or not at all in four of those contests. Since Week 12 of last season, Green Bay has allowed just 17 sacks, tied for sixth fewest in the NFL over that 11-game span.
- ▶ In his two-plus years as the starting quarterback, there have been 13 games where the line has given up either one sack or no sacks of

Rodgers. The Packers have a 10-3 mark in those contests.

- ► The effect that protection has is evident in Rodgers' numbers in those games, as he has completed 291-of-427 passes (68.1 percent) for 3,462 yards and 26 TDs with just five INTs for a 108.1 passer rating.
- ► When Rodgers has been sacked four or more times in a game during his career, the Packers are 4-8.
- ▶Injuries and performance issues affected the offensive line in the first half of 2009, as Rodgers was sacked 41 times over the first nine games. Once the line regained some continuity down the stretch, it allowed just 10 sacks of Rodgers over the final seven games, a pace that would have put the Packers in the top five in terms of sacks allowed if kept up over a 16-game season.

SPREAD IT AROUND

With back-to-back 1,200-yard rusher Ryan Grant lost for the season

after sustaining an ankle injury in Week 1 at Philadelphia, the Packers have turned to a couple of backs to carry the load.

- ▶ Brandon Jackson, who excelled in his role as a third-down back in 2009, posted a career-high 115 yards on 10 carries (11.5 avg.) at Washington on Sunday, highlighted by a careerlong 71-yard run on his first carry of the game.
- ► Jackson leads the team with 252 yards on 55 carries this season (4.6 avg.).
- ▶The Packers rushed for 157 yards as a team on Sunday on just 17 carries (9.2 avg.). It was the first time in team history that the Packers rushed for 150 yards in a regular-season game on

fewer than 20 carries.

- ▶John Kuhn, who worked primarily at fullback during his first three seasons in Green Bay, has been given more opportunities to carry the ball at RB. Against Detroit in Week 4, Kuhn posted 34 of his career-high 39 rushing yards on the final series, as the Packers ran out the final 6:32 in the 28-26 win.
- ► Grant, Jackson, Kuhn and QB **Aaron Rodgers** have all posted runs of 17 yards or more this season, making Green Bay the only team in the NFC to have four players each register a run of that length.
- ► Each of the backs registered a 12-yard run in the season opener at Philadelphia, the first time since Dec. 19, 2005, that the Packers had three RBs post an explosive gain. Samkon Gado, Tony Fisher and Noah Herron each rushed for a 12-yard gain at Baltimore in 2005.
- ► Green Bay's 17 runs of 10-plus yards rank tied for No. 7 in the NFL. It is ahead of the Packers' pace from last season, when they ranked No. 23 in the league with 42 runs of 10 yards or more.

COACH LOCATIONS

- ► Coaches' Box: Dom Capers (defensive coordinator), Jerry Fontenot (asst. offensive line), Scott McCurley (defensive quality control), Curtis Fuller (administrator), Joe Philbin (offensive coordinator), John Rushing (offensive quality control), and Joe Whitt Jr. (secondary cornerbacks).
- ➤ Sideline: Edgar Bennett (running backs), James Campen (offensive line), Tom Clements (quarterbacks), Mike Eayrs (research and development), Chad Morton (special teams asst.), Kevin Greene (outside linebackers), Ben McAdoo (tight ends), Winston Moss (inside linebackers/asst. head coach), Darren Perry (secondary safeties), Jimmy Robinson (wide receivers), Shawn Slocum (special teams coordinator) and Mike Trgovac (defensive line).



DEFENSE GETTING THE JOB DONE

After finishing No. 2 in the league's final overall defensive rankings in 2009, the unit is off to another strong start this season under second-year defensive coordinator **Dom Capers**.

- ▶The Packers rank eighth in the league in points given up, allowing the opposition an average of 17.8 points per game. Green Bay's defense currently ranks No. 13 in the NFL, allowing an average of 317.2 yards per game through the first five games.
- ▶ That includes a No. 15 ranking in the league against the pass, with opponents averaging 212.4 yards through the air in the first five contests. Opposing quarterbacks have a passer rating of 74.7 against Green Bay, and the Packers rank No. 2 in the NFL with 21 sacks.
- ▶After leading the NFL in run defense for the first time in 2009 as they
- allowed a franchise-record 83.3 yards per game, the Packers haven't been quite as stingy against the run thus far this season, ranking No. 15 in the league (104.8 yards per game), but that is up nine spots from where they ranked after Week 4.
- ►A good chunk of that yardage has come from opposing quarterbacks, with signal-callers accounting for 215 yards on 25 carries (8.6 avg.). Outside of the quarterback, opposing teams have run for 309 yards on 87 carries (3.6 avg.).
- ►Green Bay's defense hasn't allowed a running back to rush for 100 yards for 18 straight games, the longest current streak in the NFL. Rams RB Steven Jackson was the last to do it, posting 117 yards on 27 carries last season in Week 3 at St. Louis.
- ►That streak is the longest in franchise annals since the Packers didn't allow a RB to post 100 yards in 18 straight games from Oct. 1, 1972-Oct. 21, 1973.
- ► Under Capers, the Packers thrived in their new 3-4 scheme in 2009. The team finished the season ranked No. 1 against the run and No. 5 against the pass.
- ►The previous top ranking in franchise history in run defense came in 1972, when the team finished No. 2.
- ▶Green Bay allowed an average of 284.4 total yards per game in '09, second behind the N.Y. Jets (252.3) and ahead of No. 3 Baltimore (300.5).
- ►In the first two years of the **Mike McCarthy** tenure, Green Bay's defense was close to being a top-10 unit, finishing at No. 12 in 2006 and No. 11 in 2007. In 2008, it slipped to No. 20 before making the jump up to No. 2 last year.
- ► A look at some of Green Bay's numbers against the run since Dom Capers took over as defensive coordinator in 2009:

<u>Team</u>	Rushing Yds. Allowed Per Game
1. Pittsburgh	84.4
2. Green Bay	88.4
3. Minnesota	90.6
<u>Team</u>	Rushing TDs Allowed

<u>Team</u>	Rushing TDs
1T. Green Bay	7
1T. Minnesota	7
1T. New England	7

Team 1. Baltimore 2. Pittsburgh	Opponent Rushing Avg. 3.59 3.61
3. N.Y. Jets	3.65
4. San Francisco	3.71
5. Green Bay	3.84

AS GOOD AS HE'S EVER BEEN

In 2009, CB **Charles Woodson** enjoyed the finest season of his career, his first year in the 3-4 scheme, and has continued his impactful ways this season.

- ► Woodson achieved the highest individual honor bestowed upon a defensive player, taking home *The Associated Press* Defensive Player of the Year award last season. He also was named an *AP* first-team All-Pro.
- ► His 48-yard interception return for a touchdown in the third quarter against Detroit this season in Week 4 was his eighth career with the Packers, which set a franchise record. He had been tied with Hall of Fame CB Herb Adderley (seven, 1961-69) for the team mark.
- ►It was also Woodson's ninth defensive TD (eight INTs, one fumble return) in a Green Bay uniform, which further extended his franchise record.
 - ► The touchdown gave Woodson 10 interception returns for touchdowns in his career (two with Oakland), which moved him up in the NFL record books as he became just the third player in league history to post 10 career interception returns for touchdowns. He now trails only Rod Woodson (12) and Darren Sharper (11).
 - ► Woodson has now posted an INT return for a touchdown in five straight seasons, all five of his years in Green Bay (2006-10), to become the first player in NFL history to record an INT return for a TD in five consecutive seasons.
 - ► The score in Week 4 was also the third straight year that Woodson has registered an INT return for a TD against Detroit. He is the first player in NFL history to post an INT return for a TD in three consecutive seasons against the same team.
 - ▶In 2009, Woodson became the fourth player in NFL history since sacks became
- an official statistic to record at least nine interceptions and two sacks in a single season. Woodson also led the Packers with four forced fumbles.
- ► Woodson is off to another fast start in the tackles category this season as he ranks No. 2 on the team with 36 stops (29 solo) in the first five games. Last season he recorded a career-high 81 tackles (63 solo).
- ►His four forced fumbles tied for second among NFL defensive backs in 2009, and he is tied for the league lead this season among defensive backs with two forced fumbles.
- ▶ There's no doubt Woodson's career has undergone a revitalization since coming to Green Bay. He now has 46 career interceptions, which is tied for third among active NFL players. Of his interceptions, 29 have come in 67 games with Green Bay. In 106 games with the Raiders, he had 17.
- ► No NFL defensive player has been more productive than Woodson when it comes to picking the ball off since 2008:

Player 1. Charles Woodson, GE 2. Asante Samuel, PHI 3. Nick Collins, GB	Interceptions 3 17 14 13
<u>Player</u> 1. Charles Woodson, GE 2T. Six players	Interception TDs 6 3
Player 1. Nick Collins, GB 2. Charles Woodson, GE 3. Darren Sharper, NO	Interception Return Yds. 405 396 388

WEEK 5 GAME REVIEW - REDSKINS 16, PACKERS 13 (OT)

PACKERS' LOSS A TOUGH ONE TO SWALLOW

The Packers came into Sunday's game without six of their opening-day starters due to injury, and lost two more in the opening four plays from scrimmage in Washington on Sunday. The offense converted just 2-of-13 third downs on the afternoon. Even with all of that, they were still in position to come away with a win in the closing seconds against the Redskins.

▶But it didn't happen. With the game tied at 13, Mason Crosby's 53-yard field goal attempt with one second remaining in the fourth quarter bounced wide left after hitting the left upright, and an Aaron Rodgers interception in overtime helped set up Graham Gano's 33-yard field goal nearly midway through the extra session to give Washington the 16-13 victory in front of a crowd of 87,760 at FedExField.

▶The loss was Green Bay's second in three weeks, with both losses having the feeling of games it could have easily won, and dropped the Packers to 3-2 on the season with back-to-back home games against

Miami and Minnesota up next. ►"Don't let opportunities slip away." wide receiver Donald Driver said. "It is like in that in life; if you let an opportunity slip away it's hard to come back from it. But one thing we know is we let this one slip away and we've got a bunch of guys in this locker room that believe that. When you have got guys that believe they let one slip away, it's easy to fight back. We know right now that is what we have got to do coming into

next week." ►After the Packers' offense and special teams put the defense in some challenging field-position situations last Sunday against Detroit, they did that again on just the second play of the game against Washington. On sec-

ond down at the Green Bay 16, Rodgers found tight end Donald Lee for a 17-vard gain, but safety LaRon Landry forced a fumble that fellow safety Kareem Moore returned to the Packers' 21.

▶But like it did last week against Detroit, the Packers defense held firm, with center Casey Rabach's snap on third down sailing over the head of quarterback Donovan McNabb, who was tackled by linebacker Clay Matthews for a 22-yard loss all the way back to the Washington 44 to force a Redskins punt.

► Taking over at its own 10-yard line, Green Bay's offense struck quickly behind the legs of running back Brandon Jackson. On first down, Jackson took a draw up the middle, made one tackler miss, and then bounced it out down the right sideline for a career-long 71 yard gain all the way to the Washington 19. Five plays later on a third down, Rodgers connected with Lee for a 5-yard score and a 7-0 lead.

▶ Just two possessions later, the Packers appeared poised to add to their lead, quickly moving the ball down the field again after starting out at their own 14. Rodgers made a nice deep throw into a tight spot to wide receiver James Jones (team-high 65 yards on four catches) down the left sideline for a 35-yard gain, and two plays later found Jones again for an 11-vard pickup to the Washington 9.

▶But after Rodgers hooked up on quick pass to wide receiver Jordy Nelson for an 8-yard gain down to the 1, the offense wasn't able to punch the ball in for points on three straight plays. Running back John **Kuhn** was stopped for no gain up the middle on second down, and then a Rodgers sneak up the middle had the same result. After a timeout, Rodgers was pressured on a pass to tight end Andrew Quarless, and the pass was bounced off the helmet of linebacker Lorenzo Alexander.

▶The special teams set up the offense on the next series, with a 52-yard punt return from Tramon Williams giving the offense the ball at the Washington 33, but a Brian Orakpo sack of Rodgers on third down forced Green Bay to settle for a 52-yard field goal from Crosby. Washington would add a field goal of its own just before the half, and the Packers took a 10-3 lead into the break.

►Green Bay quickly moved into scoring position on the first drive of the second half, but it would be the last time on the afternoon that it made it into the red zone. Jackson picked up 12 yards on a dump-off pass and 15 on a run up the middle, and Rodgers connected with Driver for a 34-yard pickup to the Washington 26. But the offense couldn't convert on third-and-2, and Green Bay was forced to settle for the 36-yard Crosby field goal and a 13-3 advantage.

►After the Packers' defense kept McNabb and the Washington offense in check for the first three quarters, allowing the Redskins to convert just on three of their first 11 third-down opportunities on the way to just three points, the veteran signal caller began to find his rhythm in the

fourth quarter.

►McNabb and his offense got a boost from special teams, with wide receiver Brandon Banks returning a Tim Masthav punt 30 vards out to the Washington 40. Two plays later, McNabb (26-of-49 for 357 yards) lofted a deep pass down the middle that receiver Anthony

Armstrong made a leaping grab of over safety Charlie Peprah for a touchdown that trimmed Green Bay's lead to 13-10 while also energizing a dormant Washington crowd.

► Washington tied the game at 13 on a 45-yard field Gano field goal with just 1:07 remaining in the contest, and Green Bay took over at its own 21 with just one timeout left. But Rodgers moved the offense down the field in a hurry, completing a pair of passes to Quarless for 9 and 21 yards respectively, with those receptions sandwiching a 14-yard run by Rodgers. After the 21-yard completion to the rookie tight end put the ball at the Redskins' 35, Rodgers rushed up to the line to spike the ball with seven seconds remaining

to give Crosby a shot to win it, but the kick that had plenty of distance hit the left upright.

▶"To not be able to capitalize there at the end was very disappointing," Crosby said. "Obviously we thought we would get it in overtime and we came in here without the win, which was our ultimate goal. I'm just sick to my stomach about missing that kick.

▶"I hit it all the way up the upright. I lined it up and thought I hit it the way I wanted to, but obviously it didn't go in. It just turned left on me

and hit the upright.'


►The Packers won the toss to start the extra period, but their first drive quickly stalled thanks to a Bryan Bulaga false-start penalty and then a sack of Rodgers by Orakpo on third down, the fourth of the afternoon for the Redskins. McNabb didn't waste any time once he took over, completing a pair of passes to wideout Santana Moss (seven catches for team-high 118 yards) to put the ball in Green Bay territory. But the Packers came through on third down with a sack of their own, with Brady Poppinga coming through untouched for a 9-yard loss that forced a Redskins punt.

▶Just two plays later, Green Bay gave the ball back, with Rodgers' throw behind **Greg Jennings** and into the arms of Landry, who after a replay review was ruled down at the Green Bay 39.

►The Redskins moved into field-goal range courtesy of a pair of penalties, the first a holding call on Poppinga to convert a third-and 1 from the 30 and the second a pass interference call on **Charles Woodson** on second-and-15. McNabb kept the ball and picked up 7 yards on the next two plays up the middle to set up Gano, whose 33-yard kick split the uprights to give Washington the 16-13 victory.

▶ "We just let an opportunity slip away," Jones said. "There is no explanation for the way we lost this game. We lost it ourselves.

▶"That's always the most frustrating part; as bad as you play, you still have a chance to win the game at the end and you still let the game slip away. It leaves a bad taste in your mouth, but at the same time you've got to put it behind you now. We are 3-2, and we've got to go get better and try and get Miami."



2010 SCHEDULE NOTES

2010 OPP(ONFNTS		
F	Record	NFL R Offense	
	at Atlanta Falcons(4-1)	7	10
	Buffalo Bills(0-5)	30	28
	Chicago Bears(4-1)	27	6
	Dallas Cowboys(1-3)	2	8
	Detroit Lions(1-4)	17	25
	Miami Dolphins(2-2)	13	7
	Minnesota Vikings(1-3)	18	5
	at New England Patriots(3-1)	11	29
TU	New York Giants(3-2)	5	1
	at New York Jets(4-1)	15T	11
	at Philadelphia Eagles(3-2)	8	15
	San Francisco 49ers(0-5)	23	17
	at Washington Redskins(3-2)	15T	32

A LOOK AT THE SCHEDULE

The Green Bay Packers' 90th NFL regular-season schedule – headlined by six nationally televised games – was released in late April.

- ► Green Bay opened the 2010 slate on the road at Philadelphia before kicking off the home schedule with the Buffalo Bills in Week 2.
- ▶ Its first prime-time appearance against the rival Bears in Chicago on *Monday Night Football* came in Week 3. The NFL's oldest rivalry was on display in prime time for a fifth straight season, with this first meeting of the year marking game No. 180 in the all-time series.
- ► 2010 marks the 18th consecutive season the Packers have appeared on *Monday Night Football*, the NFC's longest streak.
- ► Three games are slated for Sunday night on NBC, including home games against the Minnesota Vikings (Week 7) and Dallas Cowboys (Week 9). In Week 15, the Packers are scheduled to take on the Patriots on Sunday night in Foxborough, though the game is subject to the NFL's flex scheduling.
- ► The Packers will get their first look at the new stadium in New Jersey in Week 8 against the Jets, where they may experience some cool fall temperatures. While games at Lambeau Field later in the season always provide a home-field advantage for the Packers, the 2010 schedule is nearly void of cold-weather road games. After the Jets, three consecutive road contests will be played in domes (Minnesota, Atlanta, Detroit).
- ► That's good news for a Green Bay offense that seems to thrive in domes. Including playoffs, the Packers played in a dome five times last season, exceeding 400 total net yards in four of those games.
- ► A number of games on the Packers' 2010 schedule namely those on national TV are beginning to have a familiar feel. In addition to taking on the Bears for a fifth consecutive year in prime time, Green Bay will take on Minnesota in prime time for a third straight season. The Packers and Cowboys will meet on national TV for the fourth straight season.
- ► The schedule concludes with two home games for the first time since 2005. One of the NFL's best teams in regular-season games played in December and January, Green Bay may need to call upon that previous success for what could prove to be two very important contests surrounding the Christmas and New Year's holidays. Games against the Giants (Week 16) and Bears (Week 17) could determine not only the NFC North Division crown but conference playoff seeding.

2010 SCHEDULE NUGGETS

Green Bay's bye week comes in Week 10, the latest possible week for NFL teams. It marks the latest time in which the Packers have had a bye in franchise history, besting the Week 9 bye in 2004. The Packers will play nine games before the bye and seven after the open date.

- ► Three of four games before the bye come at Lambeau Field, while four of five games after the bye are road contests.
- ►Immediately following the bye comes an important division game against Minnesota, the first of three straight road games played in domes. Under McCarthy, the team has won three of four games after the bye week and 10 of its last 14 after the bye dating back further.
- ► Green Bay has always been a successful team after the bye and 2009 was no different, as the team compiled a 9-3 (.750) mark after the bye week. Since 2000, the team is 61-36 (.629) overall after the bye.
- ► Fifteen games are slated for Sunday, the most since 1993 (also 15).
- ► Seven of the final eight games are against NFC opponents.
- ▶ The Packers have six games on the schedule against 2009 playoff teams, including Week 1 at Philadelphia. Beginning in Week 7 vs. Minnesota, Green Bay has a stretch of four straight games against playoff teams from a year ago. The team will travel east to take on the Jets in Week 8 and host the Cowboys in Week 9 before the bye. The stretch concludes in Minnesota in Week 11.
- ► The NFL's oldest rivalry will see a first in 2010. For the first time in series history, Green Bay will host Chicago in the regular-season finale, set to be game No. 181 between the Packers and Bears.

STREAKS & MILESTONES

56 NICK BARNETT

- ► With 1,013 career tackles, ranks second on the franchise's all-time list, trailing only No. 1 John Anderson (1,020) for the franchise mark.
- ► Established a new career high with four sacks in 2009.
- ► Finished last season as the team's leading tackler for a franchise-record fifth time in his seven seasons.

76 CHAD CLIFTON

- ► Has played in 148 career games, including 143 starts.
- ► Has started 111 of the last 117 games since returning from a serious pelvic injury that ended his 2002 season.

36 NICK COLLINS

- ►In 2009, became the first Packers player to record an interception in four consecutive games (Weeks 11-14) since 1961 (John Symank).
- ►With 13 interceptions since 2008, is third among all NFL players behind Charles Woodson (17) and Philadelphia's Asante Samuel (14).
- Leads all NFL players with 405 interception return yards since 2008.
- ► With four interception returns for scores in his career, matches No. 5 Johnny (Blood) McNally on Green Bay's all-time career list. With another, would match No. 3 Bobby Dillon and Darren Sharper, each of whom returned five.

- ► Also is Lambeau Field's all-time leader in receptions with 318.
- ► With a TD catch vs. Detroit in Week 4, moved into sole possession of No. 2 spot with 21 TD catches at Lambeau Field. Antonio Freeman (36) ranks first in the stadium's history
- ► Has 22 career 100-yard receiving games, No. 4 in team history. Needs two more games to equal No. 3 Don Hutson (24) on the all-time list.
- ► With 52 career TD receptions, joins Hutson (99), Sharpe (65), Freeman (57) and Max McGee (50) as the only Packers with 50 career TD catches.
- ► Ranks fourth all-time in yards from scrimmage with 9,543. Driver needs 170 yards to move past No. 3 Jim Taylor (9,712).

88 JERMICHAEL FINLEY

- ► Became just the second TE in franchise history to post back-to-back 100-yard receiving games (Weeks 2-3), matching Paul Coffman (Oct. 21-28, 1979).
- ►With two 100-yard games this season, matches Coffman (1979, 1983) and Mark Chmura (1995) for the franchise single-season record for tight ends.
- ►His 55 catches in 2009 tied for the secondbest mark in team history by a tight end in a single season behind only Paul Coffman's 56 in 1979.
- ► Had career highs in catches (55), receiving yards (676) and TDs (5).
- ► Tied a franchise record for receiving yards by a tight end (Jackie Harris, 128, Oct. 10, 1993,
- vs. Denver) with 128 receiving yards in Week 4 at Minnesota in 2009.
- ► His 62-yard touchdown in Minnesota was the longest reception by a tight end since 1993 (Jackie Harris, 66t, Oct. 10, 1993).

2 MASON CROSBY

- ► Established a new NFL record for most points scored by a player in his first three seasons (397), breaking the record held by New England's Stephen Gostkowski (388, 2006-08). Crosby now has 432 career points.
- ► Set a franchise record with a 56-yard field goal in Week 1 at Philadelphia, eclipsing the mark of 54 previously held by three kickers (Chris Jacke, Ryan Longwell and Dave Rayner).
- ► For his career, has hit 62-of-69 field goals (89.9 percent) from 39 yards and closer.
- ► Has hit 20-of-30 field goals (66.7 percent) from 40-49 yards.
- ► Has hit 10-of-20 field goals (50.0 percent) from 50-plus yards.

80 DONALD DRIVER

- ► Topped the 1,000-yard receiving mark for a seventh overall season and sixth consecutive in 2009, extending his own team record in each category.
- ► Has 9,326 career receiving yards, No. 2 on the franchise's all-time list behind No. 1 James Lofton (9.656).
- ► Surpassed Sterling Sharpe (595) in 2009 to become the franchise's alltime leader in receptions. Driver has 672 career catches.
- ► Has a reception in 132 consecutive games, besting the franchise's previous long streak of Sharpe's 103 (1988-94).
 ► In 2009, had 50-plus receptions for the eighth time, a new franchise
- record. Lofton and Sharpe each had seven seasons with 50-plus catches. ►Is the all-time leading receiver at Lambeau Field, with 4,412 career receiving yards at the stadium.

50 A.J. HAWK

- ► Has played in all 69 games in his career, including 66 starts, and has posted 21 double-digit tackle games.
- ►Tied a career high with two interceptions in 2009.
- ► In 2009, was one of only 10 NFL linebackers to record at least 85 tackles, two interceptions and a sack.

85 GREG JENNINGS

- ► Led the team in receiving yards (1,113) in 2009 for the second straight season.
- ▶ Became the fifth player in team history to post back-to-back 1,000-yard receiving seasons, joining Lofton, Sharpe, Freeman and Driver.
- ► His 21 catches of 40-plus yards since 2007 leads all NFL players.
- ► Had 111 receiving yards in Week 16 last year vs. Seattle, his 14th career 100yard game.
- ►In Week 1 at Philadelphia, surpassed 4,000 career receiving yards in his 60th career game. He now has 4,140 career yards.



Two years after he co-founded the Packers with Curly Lambeau, George Calhoun began writing a piece called The Dope Sheet, which served as the official press release and game program from 1921-24.

STREAKS & MILESTONES

86 DONALD LEE

- ► With 15 career touchdown catches, is tied with Ron Kramer on the franchise's all-time tight ends list. Mark Chmura ranks No. 4 with 17.
- ► Needs five receptions to move past Rich McGeorge (175) and into the No. 5 spot on the team's all-time tight ends list.

52 CLAY MATTHEWS

- ►His 17 sacks in his first 20 games were the most by an NFL player to start his career, eclipsing the mark of 16.5 set by Leslie O'Neal (1986, 1988) and John Abraham (2000-01).
- ► Became first player in team history since sacks became an official league statistic in 1982 to post back-to-back three-sack games (Weeks 1-2, 2010).
- ► His six sacks through Week 2 were the most in franchise history by a player in the first two games of the season.
- ► Set franchise rookie record with 10 sacks in 2009.

12 AARON RODGERS

- ▶ Became the first player in NFL history to post 4,000 yards passing in each of his first two seasons as a starter (2008-09).
- ► Surpassed the 10,000-yard mark for his career this season at Washington in Week 5, becoming just the sixth QB in franchise history to top that mark.
- ► Finished the '09 season with 4,434 passing yards, No. 2 on the franchise's single-season list behind Lynn Dickey (4,458, 1983).
- ▶ Finished the '09 season fourth in the NFL in passing yards (career-high 4,434), fourth in touchdown passes (career-high 30), fourth in QB rating (103.2), ninth in completion percentage (64.7%), first in interception percentage (1.3%), tied for ninth in 20-plus yard completions (55) and tied for first in 40-plus yard passes (17).
- ► His passer rating of 103.2 was the second-best single-season mark in franchise history, behind Bart Starr's 105.0 in 1966 (min. 200 attempts).
- ► Is one of only two QBs in NFL history (Brett Favre, 2009) to post 30-plus passing TDs and seven or fewer interceptions in the same season.
- ► Joined Steve Young (San Francisco, 1998) as the only quarterbacks in NFL history to throw for 4,000 yards and 30 TDs and rush for 300 yards and five TDs in the same season.
- ► His third-down passer rating of 133.5 led the league and was the best mark in the NFL since Kurt Warner's 137.3 in 1999 with St. Louis.
- ► His 316 rushing yards ranked second among quarterbacks, and his five rushing TDs were the most by a Packers quarterback since 1989, when Don Majkowski also had five.
- ► Has 10 career 300-yard games and 10 three-TD games.
- ▶In 37 career starts, has eclipsed a 100.0-plus passer rating 20 times.
- ► His 155.4 passer rating at Cleveland in Week 7 in 2009 was the franchise's highest single-game total (min. 20 attempts), besting Brett Favre's 154.9 rating set in Oakland on Dec. 22, 2003.
- ▶ Registered a passer rating over 110.0 in four consecutive games (Weeks

- 3-7), becoming just the second quarterback in franchise history (Bart Starr, 1966) to accomplish the feat in a single season.
- ► Is the fourth player in Packers history to surpass the 4,000-yard mark in a season, joining Lynn Dickey (1), Brett Favre (5) and Don Majkowski (1).

38 TRAMON WILLIAMS

- ▶Led the team with a career-high 22 passes defensed in 2009.
- ► Starting with his first career interception in the 2007 regular-season finale, has 11 interceptions in the last 38 games.
- ►Was the only non-drafted free agent in the NFL to post four or more interceptions in both 2008 and 2009.

21 CHARLES WOODSON

- His nine defensive touchdowns with Green Bay (eight interceptions, one fumble recovery) are a team record.
- ►With eight interception returns for scores, ranks No. 1 on Green Bay's all-time list, eclipsing the previous mark set by Herb Adderley (seven, 1961-69).
- ► For his career, has 10 INT-return TDs, which ranks No. 3 in NFL history behind only Rod Woodson (12) and Darren Sharper (11).
- ► Ranks second in the league with 396 INT return yards since 2008, trailing only teammate Nick Collins (405).
- ►In 2009, established new career highs in tackles (81), interceptions (9, tied league lead), and interception returns for TDs (3, tied league lead and team record), and matched a career high with four forced fumbles.
- ► Has 46 career interceptions, 29 in 67 games since coming to Green Bay in 2006. Woodson had 17 interceptions in 106 games with Oakland.
- ►Woodson's 17 interceptions since 2008 lead all NFL players.
- ▶ Became the fourth player in NFL history since sacks became an official statistic in 1982 to record at least nine interceptions and two sacks in a single season. Is the only player in NFL history to post at least seven interceptions and two sacks in back-to-back seasons.
- ►In 2009, became the first NFC player to win the conference's Defensive Player of the Month award multiple times in one season (Sept., Nov., Dec).
- ► With nine interceptions in 2009, became only the second player in franchise history to post at least seven interceptions in three different seasons (Bobby Dillon, 1953-57).
- ►With two interceptions against Detroit on Thanksgiving in 2009, recorded the fifth multi-interception game of his career. Four of those games have come with Green Bay.
- ► His five sacks since 2008 are tied for No. 2 among defensive backs.
- ▶ Became the first NFL player since sacks became an official statistic in 1982 to record two interceptions, an interception for a touchdown, a sack and a fumble recovery in the same game when he posted all of those statistics at Detroit on Thanksgiving.

PRONUNCIATION GUIDE

PLAYERS
Atari Bigby
Bryan Bulagabuh-LAH-gah
Brandon Chillar
Brett Goode
Justin HarrellHAIR-uhl
Cullen Jenkins KULL-en
John Kuhn KOON
Tim Masthay MAS-tay
Ryan PickettPICK-ett
Brady Poppingapuh-PING-ah
Andrew QuarlessQUAR-less
B.J. Raji

Josh Sitton	
Jason Spitz	
Mark TauscherT.	
Tramon Williams trah	n-MAHN

COACHES

James Campen		ı	ú	 ı.	ċ	 ÷	 ı.	ú		ŀ	ċ	 	ı	KAMP-en
Tom Clements														
Jerry Fontenot		ı	ï			 i.		ï		ı		 	i	FON-tin-oh
Ben McAdoo .														
Shawn Slocum		ı	ï			 i.		ï		ı		 	i	SLOW-kumm
Mike Trgovac .													ı	TUR-go-vac

PACKERS STARTERS - OFFENSE

WR Greg Jennings, 5-11, 198, 5th Year, Western Michigan

- One of just five receivers in team history to post back-to-back 1,000yard seasons.
- ▶ Leads the NFL with 21 catches of 40-plus yards since 2007, and his career 32.7-yard average per TD reception ranks third among active players (min. 20 TD receptions).
- ► Has caught a pass in 63 of 64 games played for the Packers (66 of 67 including playoffs).
- ▶ Is tied for the team lead this season with three TD receptions.
- ► Was the second of two second-round draft choices by the Packers in 2006 (52nd overall), a pick obtained in a draft-day trade down of 16 spots with New England.

LT Chad Clifton, 6-5, 320, 11th Year, Tennessee

- ► Has blocked for five of the top eight single-season rushers in team history, and has helped pave the way for a 1,000-yard rusher in eight of his 10 seasons
- in Green Bay.

 ► Has started 111 of 117 games (117 of 123 including playoffs) at LT since returning to the field in 2003 from the serious pelvic injury that ended his '02 season.
- ► As an unrestricted free agent, re-signed with the team in early March for an 11th season in which he could play in his 150th regular-season game with Green Bay, a mark reached by only 18 others in team history.
- Selected in the second round (44th overall) by the Packers in 2000, the fifth OL picked.

LG Daryn Colledge, 6-4, 308, 5th Year, Boise State

- ► Has shown his durability by never missing a game in the NFL or in college, a combined total of 121 games (124 including playoffs).
- ▶ Played 97.4 percent of the offensive snaps in 2009, second on the team for any player on either side of the ball behind fellow G Josh Sitton. In 2008, joined Jason Spitz as the only offensive players to play every snap.
- Named Packers' 2009 Walter Payton Man of the Year, the only league award that recognizes player off-the-field community service as well as playing excellence.
- ► Was the first of two second-round draft picks by Green Bay in 2006 (47th overall), and was the sixth OL picked.

C Scott Wells, 6-2, 300, 7th Year, Tennessee

- ▶ Began 2009 season as backup at center but reclaimed starting role early due to injury reshuffling and didn't relinquish it.
- ► Has played in 84 games with 73 starts during his seven seasons in Green Bay, with 61 starts at center since 2006.
- ► A key blocker in Ryan Grant's back-to-back 1,200-yard rushing seasons in 2008-09, making Grant only the third running back in team history to accomplish that feat.
- ▶ Drafted by Green Bay in 2004 with a compensatory pick in the seventh round (251st overall).

RG Josh Sitton, 6-3, 318, 3rd Year, Central Florida

- ► Was the only Packers offensive lineman to open every game at one position in 2009. Also played all 1,093 snaps on offense, the only player on either side of the ball to not miss a snap with his unit.
- ► Known best for his run blocking, was a key cog in Ryan Grant's careerbest 1,253-yard season in 2009, the sixth-best single-season rushing total in franchise annals.
- ► Has started 22 straight games at RG, the longest streak by a Green Bay offensive lineman at one position.
- ► Selected by the Packers with their second fourth-round pick in 2008 (135th overall), a free agency compensatory choice.

RT Mark Tauscher, 6-3, 320, 11th Year, Wisconsin

- ► Was out of football for the first half of the 2009 season after the second season-ending knee injury of his career came in the final month of '08, but re-signed Oct. 12 and went on to start eight games in '09.
- ► Helped solidify the line during the second half of the year, as the offense

- allowed only 10 sacks over the final seven games after allowing 41 in the first nine.
- Originally a seventh-round selection by the Packers in 2000, has gone on to play in 134 games with 132 starts during his career. Missed last week's game against Washington with a shoulder injury, and his status for Sunday is uncertain.

TE Tom Crabtree, 6-4, 245, 1st Year, Miami (Ohio)

- With Jermichael Finley and Donald Lee both battling injuries, could factor in more prominently this week against the Dolphins.
- Known for his blocking ability, has one catch for 3 yards this season, while also ranking tied for second on the team with six tackles on special teams.
- ▶ Originally joined the Packers in December 2009 when he was signed to the team's practice squad. Entered the NFL as a non-drafted free agent

practice squad. Entered the NFL as a non-drafted free agent with Kansas City in May 2009, and spent time on the Chiefs' practice squad last season.

WR Donald Driver, 6-0, 194, 12th Year, Alcorn State

- ▶ Ranks first on the franchise's all-time list for receptions with 672 and ranks second in team history with 9,326 career yards, trailing only James Lofton (9,656). Leads the team this season with 25 receptions and is tied for team lead with three TD catches.
- Extended two team records in 2009 with his seventh 1,000-yard season and sixth straight. Indianapolis' Reggie Wayne was the only player in the NFL to have a 1,000-yard season each year from 2004-09.
- Has a current streak of 132 games with at least one reception (138 including postseason), the longest streak in franchise history.
- ► Was the second of two seventh-round draft choices (213th overall) by Green Bay in 1999.

QB Aaron Rodgers, 6-2, 225, 6th Year, California

- Last season, became the first quarterback in NFL history to throw for 4,000 yards in each of his first two seasons as a starter.
- ► In 2009, nearly broke the franchise's single-season record with 4,434 passing yards, falling just short of Lynn Dickey's mark of 4,458 in 1984 on the way to his first Pro Bowl selection.
- ► In 37 regular-season starts, has posted 10 300-yard passing games, 20 games without an interception and 20 with a 100-plus passer rating.
- ► Leads all NFL quarterbacks with seven rushing TDs since 2009, and ranks second in rushing yardage with 415 over that span.
- Selected by the Packers in the first round (24th overall) in 2005, the second QB taken after Alex Smith (San Francisco, No. 1 overall).

RB Brandon Jackson, 5-10, 216, 4th Year, Nebraska

- ► With starter Ryan Grant out for the season with an ankle injury, was in the starting lineup vs. Buffalo in Week 2 for the first time since Sept. 23, 2007, vs. San Diego, Jackson's rookie season.
- ▶ Leads team with 252 rushing yards on 55 carries (4.6 avg.) this season, and is coming off a career-best performance at Washington (115 yards on 10 carries).
- ► His 5.5 yards-per-carry average in 2008 tied for fifth in the NFL among players with at least 45 carries.
- ► Was drafted in the second round (63rd overall) by Green Bay in 2007.

FB Korey Hall, 6-0, 236, 4th Year, Boise State

- Converted from linebacker to fullback upon arriving in Green Bay as a sixth-round pick in 2007, playing in 39 games with 21 starts over four seasons.
- ► Helped clear the way for RB Ryan Grant to post back-to-back 1,200-yard seasons in 2008-09, making Grant just the third back in team annals to accomplish the feat.
- ▶ Posted 37 special teams tackles from 2007-09, third most on the team over that span. Leads the team this season with seven tackles on special teams
- ► The first of three consecutive sixth-round choices by Green Bay in 2007, was selected 191st overall.

PACKERS STARTERS - DEFENSE

LDE Ryan Pickett, 6-2, 340, 10th Year, Ohio State

► Has played in 139 of a possible 149 regular-season games during his nine-year career, missing just five contests due to injury.

► Key component of Packers' No. 1-ranked rushing defense in 2009 (franchise-record 83.3 yards allowed per game), the first time in team history that Green Bay led the league in that category.

▶ Tied for the lead on the defensive line this season with 17 tackles (10

► Signed with Green Bay as an unrestricted free agent in 2006 after spending his first five seasons with St. Louis, who selected him in the first round in 2001 (29th overall).

NT B.J. Raji, 6-2, 337, 2nd Year, Boston College

► His 2.5 sacks this season are a career high, and ranks tied for first on the defensive line with 17 tackles (eight solo).

► Named to the Pro Football Weekly/PFWA All-Rookie team in 2009, the first Packers defensive lineman to be selected since DE Vonnie Holliday in 1998.

- ▶ Played in 14 games with one start as a rookie in 2009, seeing most of his time at both end spots and as a down lineman in the nickel package, but is taking over starting nose tackle spot this season.
- ► Selected by the Packers with the first of two firstround picks in 2009 (9th overall)

RDE Cullen Jenkins, 6-2, 305, 7th Year, Central Michigan

Ranks second on the team and tied for seventh in the NFL with four sacks, posting one in four straight games for the first time in his career.

Started all 16 games for the first time in his career in 2009, and posted career highs in both tackles (50) and forced fumbles (three).

▶ Òné of only eight NFL defènsivé linemen to post at least 50 tackles, four sacks and three forced fumbles in 2009.

▶ Originally signed with Green Bay as a non-drafted free agent in 2003.

LOLB Clay Matthews, 6-3, 255, 2nd Year, Southern California

▶ Leads the NFL with 8.5 sacks, and his 17 sacks in his first 20 games were an NFL record to start a career.

► Set a Packers rookie record with 10 sacks in 2009 on his way to earning Pro Bowl honors, the first Green Bay rookie to be named to the all-star game since WR James Lofton in 1978.

Selected to the *Pro Football Weekly*/PFWA All-Rookie team, earned 'Pepsi NFL Rookie of the Week' honors twice (Weeks 6 and 10), and was named NFC Defensive Player of the Week once (Week 13).

► Selected by the Packers with the second of their two first-round picks in 2009 (26th overall), a choice obtained from New England in draft-day trade.

BLB A.J. Hawk, 6-1, 247, 5th Year, Ohio State

► Has either led the team or finished second in tackles each of his four seasons in Green Bay, and has posted 21 double-digit tackle games. Leads the team this season with 37 tackles (28 solo).

▶ One of only 10 NFL linebackers to record at least 85 tackles, two interceptions and a sack in 2009.

► His three interceptions over the past 10 regular-season games rank tied for first among NFL linebackers (New Orleans' Jonathan Vilma).

► Hasn't missed a game in his career, playing in all 69 games with 66 starts, with the only non-starts coming in both Minnesota games in 2009 and at Philadelphia in Week 1 this season when the Packers opened in their nickel defense.

► Selected by the Packers in the first round (No. 5 overall) in 2006.

MLB Desmond Bishop, 6-2, 238, 4th Year, California

▶ Poised to start back-to-back games for the first time in his career after starting last week at Washington in place of an injured Nick Barnett.

▶ Led the team with a career-high 22 special teams tackles in 2009, and his 49 tackles on special teams from 2007-09 led the team over that span.

Selected by Green Bay in the sixth round (192nd overall) in the 2007 NFL Draft, the second of three consecutive choices by the Packers in the

ROLB Brad Jones, 6-3, 242, 2nd Year, Colorado

- Has played in four games with three starts this season, and has posted 21 tackles (11 solo).
- ► Played in 14 games with seven starts as a rookie, taking over the starting LOLB position in Week 12 at Detroit after Aaron Kampman sustained a season-ending knee injury in the previous game.

▶ Became only the fifth Packer (since 1982) to record four sacks as a rookie, and was one of only six NFL rookies in 2009 to post four or more

Selected by Green Bay in the seventh round of the 2009 draft (218th overall).

LCB Charles Woodson, 6-1, 202, 13th Year, Michigan

► Holds the franchise record for career interception returns for TDs with

eight and defensive TDs with nine (eight INTs, one fumble return).

▶Is tied for the NFL lead among defensive backs this season with two forced fumbles and is tied for the team lead with 29 tackles (24 solo).

► With an interception return for a score vs. Detroit in Week 4, became first player in NFL history to post an INT return for a TD in five consecutive seasons (2006-2010)

Named NFL Defensive Player of the Year by The Associated Press last season, becoming only the second Packer to win the award (DE Reggie White, 1998) and the oldest defensive back to earn the honor.

► Signed with Green Bay as an unrestricted free agent in 2006 after spending his first eight seasons with Oakland, who selected him in the first round in 1998 (No. 4 overall).

RCB Tramon Williams, 5-11, 191, 4th Year, Louisiana Tech

▶Tied for the team lead (Nick Collins) with seven passes defensed this season, following up a 2009 campaign that saw him pace the team with a career-high 22 passes defensed.

► Was the only non-drafted free agent in the NFL to post four or more interceptions in both 2008 and 2009.

►At Washington in Week 5, became the first Packer in team history to post a 50-yard punt return and a 60-yard INT return in the same game.

▶ Joined the Packers in November 2006 when the team signed him to the practice squad. Originally entered the NFL as a non-drafted free agent with Houston in May 2006.

SS Charlie Peprah, 5-11, 203, 5th Year, Alabama

► A reserve safety and contributor on special teams during his first three seasons in Green Bay (2006-08), he re-signed this past offseason after spending the second half of the 2009 season with Atlanta.

► Has played in 42 career games with two starts.

Posted 19 tackles and two passes defensed along with nine tackles on special teams with the Packers in 2008.

► Claimed off waivers by the Packers in Sept. 2006 from the N.Y. Giants, who had drafted him in the fifth round (158th overall).

FS Nick Collins, 5-11, 207, 6th Year, Bethune-Cookman

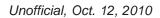
► Selected to the Pro Bowl for the second straight season in 2009, becoming the first Packers safety to earn the honor in back-to-back seasons since LeRoy Butler (1996-98)

Leads all NFL safeties with 13 interceptions since 2008, and leads the league with 405 interception return yards over that span.

▶ Returned three INTs for TDs in 2008, becoming the first NFL safety to do so since Kansas City's Lloyd Burruss in 1986. His 295 INT return yards in '08 led the NFL and broke the franchise record (Bobby Dillon, 244 in

► Chosen by the Packers as the first of two second-round picks in the 2005 NFL Draft (51st overall).





<u>OFFENSE</u>

				OII LITOL		
WR:	85	Greg Jennings	87	Jordy Nelson	16	Brett Swain
LT:	76	Chad Clifton	<u>75</u>	Bryan Bulaga	<u>74</u>	Marshall Newhouse
LG:	73	Daryn Colledge	<u>75</u>	Bryan Bulaga	<u>74</u>	Marshall Newhouse
C:	63	Scott Wells	72	Jason Spitz	<u>67</u>	Nick McDonald
RG:	71	Josh Sitton	70	T.J. Lang	<u>67</u>	Nick McDonald
RT:	65	Mark Tauscher	<u>75</u>	Bryan Bulaga	70	T.J. Lang
TE:	88	Jermichael Finley	86	Donald Lee	<u>83</u>	Tom Crabtree
					<u>81</u>	Andrew Quarless
WR:	80	Donald Driver	89	James Jones		
QB:	12	Aaron Rodgers	10	Matt Flynn		
RB:	32	Brandon Jackson	30	John Kuhn	<u>23</u>	<u>Dimitri Nance</u>
FB:	35	Korey Hall	45	Quinn Johnson	30	John Kuhn
				DEFENSE		
LDE:	79	Ryan Pickett	<u>98</u>	C.J. Wilson	94	Jarius Wynn
NT:	90	B.J. Raji	79	Ryan Pickett		
RDE:	77	Cullen Jenkins	<u>96</u>	<u>Mike Neal</u>		
LOLB:	52	Clay Matthews	51	Brady Poppinga		
BLB:	50	A.J. Hawk	55	Desmond Bishop	<u>53</u>	Maurice Simpkins
MLB:	56	Nick Barnett	54	Brandon Chillar		
ROLB:	59	Brad Jones	<u>58</u>	Frank Zombo		
LCB:	21	Charles Woodson	<u>37</u>	Sam Shields	28	Brandon Underwood
RCB:	38	Tramon Williams	22	Pat Lee	24	Jarrett Bush
SS:	26	Charlie Peprah	24	Jarrett Bush		
FS:	36	Nick Collins	29	Derrick Martin		
			<u>S</u>	PECIAL TEAMS		
K:	2	Mason Crosby	<u>8</u>	<u>Tim Masthay</u>		
P:	<u>8</u>	Tim Masthay				
H:	<u>8</u>	Tim Masthay	10	Matt Flynn		
PR:	38	Tramon Williams	85	Greg Jennings	87	Jordy Nelson
KR:	87	Jordy Nelson	22	Pat Lee	38	Tramon Williams
					<u>23</u>	<u>Dimitri Nance</u>

71

71

Rookies and first-year players are underlined

Brett Goode

Brett Goode

PC:

KC:

61

61

Josh Sitton

Josh Sitton



HOW THE PACKERS WERE BUILT

Year	Record	Draft (36)	Trades (1)	Free Agents (14)
1999	8-8-0	WR Donald Driver D7b		
2000	9-7-0	T Chad Clifton D2		
		T Mark Tauscher D7a (FA-09)		
2001	12-4-0			
2002	12-4-0			
2003	10-6-0	LB Nick Barnett D1		
2004	10-6-0	C Scott Wells D7 (FA-04)		DE Cullen Jenkins
2005	4-12-0	QB Aaron Rodgers D1		TE Donald Lee
		S Nick Collins D2a		
		LB Brady Poppinga D4b		
2006	8-8-0	LB A.J. Hawk D1		DE/NT Ryan Pickett (UFA)
		G Daryn Colledge D2a		CB Tramon Williams
		WR Greg Jennings D2b		CB Charles Woodson (UFA)
		C/G Jason Spitz D3b		
2007	13-3-0	RB Brandon Jackson D2		
		WR James Jones D3a		
		FB Korey Hall D6a		
		LB Desmond Bishop D6b		
		K Mason Crosby D6c		
2008	6-10-0	WR Jordy Nelson D2a		LB Brandon Chillar (UFA)
		CB Pat Lee D2c		LS Brett Goode
		TE Jermichael Finley D3		
		G Josh Sitton D4b		
		QB Matt Flynn D7a		
		WR Brett Swain D7b (FA-08)		
2009	11-5-0	NT B.J. Raji D1a	S Derrick Martin (Bal)	
		LB Clay Matthews D1b		
		T/G T.J. Lang D4		
		FB Quinn Johnson D5a		
		DE Jarius Wynn D6a (FA-10)		
		CB Brandon Underwood D6b		
		LB Brad Jones D7		
2010	3-2-0	T/G Bryan Bulaga D1		TE Tom Crabtree
		DE Mike Neal D2		P Tim Masthay
		S Morgan Burnett D3		G Nick McDonald
		TE Andrew Quarless D5a		RB Dimitri Nance (PS-Atl)
		G/T Marshall Newhouse D5b		S Charlie Peprah
		DE C.J. Wilson D7		CB Sam Shields
				LB Frank Zombo

Waivers (2): CB/S Jarrett Bush (from Carolina), 2006; RB John Kuhn (from Pittsburgh), 2007

Players on Reserve/PUP (3): S Atari Bigby (FA-05), CB Al Harris (T-03, Phi), RB James Starks (D6-10)

2010 REGULAR-SEASON STATISTICS

TOTAL FIRST DOWNS 94 93 RUSHING 26 24 PASSING 65 54 PENALTY 3 15 3RD DOWN: MADE/ATT 22/56 27/68 3RD DOWN PCT 39.3 39.7 4TH DOWN: MADE/ATT 0/1 0/5 4TH DOWN PCT 0.0 0.0 POSSESSION AVG 30:03 29:57 TOTAL NET YARDS 1712 1586 AVG. PER GAME 342.4 317.2 TOTAL PLAYS 290 315 AVG. PER PLAY 5.9 5.0 NET YARDS RUSHING 535 524 AVG. PER GAME 107.0 104.8 TOTAL RUSHES 113 112 NET YARDS PASSING 1177 1062 AVG. PER GAME 235.4 22.12.4 SACKED/YARDS LOST 9/56 21/14.8 GROSS YARDS 1233 1210 ATT./COMPLETIONS 168/111 182/108 COMPLETION PCT 66.1		Packers	Opponent
PASSING 65 54 PENALTY 3 15 3RD DOWN: MADE/ATT 22/56 27/68 3RD DOWN PCT 39.3 39.7 4TH DOWN: MADE/ATT 0/1 0/5 4TH DOWN PCT 0.0 0.0 4TH DOWN PCT 0.0 0.0 POSSESSION AVG. 30:03 29:57 TOTAL NET YARDS 1712 1586 AVG. PER GAME 342.4 317.2 TOTAL PLAYS 290 315 AVG. PER GAME 290 315 AVG. PER GAME 107.0 104.8 TOTAL RUSHES 113 112 NET YARDS PASSING 1177 1062 AVG. PER GAME 235.4 212.4 SACKED/YARDS LOST 9/56 21/148 GROSS YARDS 1233 1210 ATT./COMPLETIONS 168/111 182/108 COMPLETION PCT 66.1 59.3 HAD INTERCEPTED 6 6 6 PUNTS/AVERAGE	TOTAL FIRST DOWNS	94	93
PENALTY 3 15 3RD DOWN: MADE/ATT 22/56 27/68 3RD DOWN PCT 39.3 39.7 4TH DOWN: MADE/ATT 0/1 0/5 4TH DOWN PCT 0.0 0.0 4TH DOWN PCT 0.0 0.0 POSSESSION AVG 30:03 29:57 TOTAL NET YARDS 1712 1586 AVG. PER GAME 342.4 317.2 TOTAL PLAYS 290 315 AVG. PER PLAY 5.9 5.0 NET YARDS RUSHING 535 524 AVG. PER GAME 107.0 104.8 TOTAL RUSHES 113 112 NET YARDS PASSING 1177 1062 AVG. PER GAME 235.4 212.4 SACKED/YARDS LOST 9/56 21/148 GROSS YARDS 1233 1210 ATT./COMPLETIONS 168/111 182/108 COMPLETION PCT 66.1 59.3 HAD INTERCEPTED 6 6 6 NET PUNTING AVG	RUSHING	26	24
3RD DOWN: MADE/ATT. 22/56 27/68 3RD DOWN PCT. 39.3 39.7 4TH DOWN: MADE/ATT. 0/1 0/5 4TH DOWN: PCT. 0.0 0.0 POSSESSION AVG. 30:03 29:57 TOTAL NET YARDS 1712 1586 AVG. PER GAME 342.4 317.2 TOTAL PLAYS 290 315 AVG. PER PLAY 5.9 5.0 NET YARDS RUSHING 535 524 AVG. PER GAME 107.0 104.8 TOTAL RUSHES 113 112 NET YARDS PASSING 1177 1062 AVG. PER GAME 235.4 212.4 SACKED/YARDS LOST 9/56 21/148 GROSS YARDS 1233 1210 ATT./COMPLETIONS 168/111 182/108 COMPLETION PCT 66.1 59.3 HAD INTERCEPTED 6 6 PUNTS/AVERAGE 19/44.4 22/45.5 NET PUNTING AVG 19/33.4 22/38.8 PENALTIES/YARDS 38/310 36/283 FUNDLES/BALL LOST	PASSING	65	54
3RD DOWN PCT. 39.3 39.7 4TH DOWN: MADE/ATT 0/1 0/5 4TH DOWN PCT 0.0 0.0 POSSESSION AVG. 30:03 29:57 TOTAL NET YARDS 1712 342.4 317.2 TOTAL PLAYS 290 315 AVG. PER GAME 5.9 5.0 NET YARDS RUSHING 535 524 AVG. PER GAME 107.0 104.8 TOTAL RUSHES 113 112 NET YARDS PASSING 1177 1062 AVG. PER GAME 235.4 212.4 SACKED/YARDS LOST 9/56 21/148 GROSS YARDS 1233 1210 ATT./COMPLETIONS 168/11 182/108 COMPLETION PCT 66.1 6 NET PUNTING AVG 19/33.4 22/38.8 PENALTIES/YARDS 38/310 36/283 FUMBLES/BALL LOST 6/4 7/2 TOUCHDOWNS 14 8 RUSHING 4 2 PASSING 9 5	PENALTY	3	15
4TH DOWN: MADE/ATT 0/1 0/5 4TH DOWN PCT 0.0 0.0 POSSESSION AVG. 30:03 29:57 TOTAL NET YARDS 1712 1362 AVG. PER GAME 342.4 317.2 TOTAL PLAYS 290 315 AVG. PER PLAY 5.9 5.0 NET YARDS RUSHING 535 524 AVG. PER GAME 107.0 104.8 TOTAL RUSHES. 113 112 NET YARDS PASSING 1177 1062 AVG. PER GAME 235.4 212.4 SACKED/YARDS LOST. 9/56 21/148 GROSS YARDS 1233 1210 ATT./COMPLETIONS 168/11 182/108 COMPLETION PCT. 66.1 59.3 HAD INTERCEPTED 6 6 6 PUNTS/AVERAGE. 19/44.4 22/45.5 NET PUNTING AVG. 19/33.4 22/38.8 PENALTIES/YARDS 38/310 36/283 FUMBLES/BALL LOST 6/4 7/2 TOUCHDOWNS 14 8 RUSHING 9<	3RD DOWN: MADE/ATT	22/56	27/68
4TH DOWN PCT 0.0 0.0 POSSESSION AVG. 30:03 29:57 TOTAL NET YARDS 1712 1586 AVG. PER GAME 342.4 317.2 TOTAL PLAYS 290 315 AVG. PER PLAY 5.9 5.0 NET YARDS RUSHING 535 524 AVG. PER GAME 107.0 104.8 TOTAL RUSHES 113 112 NET YARDS PASSING 1177 1062 AVG. PER GAME 235.4 212.4 SACKED/YARDS LOST 9/56 21/148 GROSS YARDS 1233 1210 ATT./COMPLETIONS 168/111 182/108 COMPLETION PCT 66.1 59.3 HAD INTERCEPTED 6 6 6 PUNTS/AVERAGE 19/44.4 22/45.5 NET PUNTING AVG 19/33.4 22/38.8 PENALTIES/YARDS 38/310 36/283 FUMBLES/BALL LOST 6/4 7/2 TOUCHDOWNS 14 8 RUSHING 9 5		39.3	39.7
POSSESSION AVG. 30:03 29:57 TOTAL NET YARDS 1712 1586 AVG. PER GAME 342.4 317.2 TOTAL PLAYS 290 315 AVG. PER PLAY 5.9 5.0 NET YARDS RUSHING 535 524 AVG. PER GAME 107.0 104.8 TOTAL RUSHES 113 112 NET YARDS PASSING 1177 1062 AVG. PER GAME 235.4 212.4 SACKED/YARDS LOST 9/56 21/148 GROSS YARDS 1233 1210 ATT./COMPLETIONS 168/111 182/108 COMPLETION PCT 66.1 59.3 HAD INTERCEPTED 6 6 NET PUNTING AVG 19/33.4 22/38.8 PENALTIES/YARDS 38/310 36/283 FUMBLES/BALL LOST 6/4 7/2 TOUCHDOWNS 14 8 RUSHING 9 5	4TH DOWN: MADE/ATT	0/1	0/5
TOTAL NET YARDS 1712 1586 AVG. PER GAME 342.4 317.2 TOTAL PLAYS 290 315 AVG. PER PLAY 5.9 5.0 NET YARDS RUSHING 535 524 AVG. PER GAME 107.0 104.8 TOTAL RUSHES 113 112 NET YARDS PASSING 1177 1062 AVG. PER GAME 235.4 212.4 SACKED/YARDS LOST 9/56 21/148 GROSS YARDS 1233 1210 ATT./COMPLETIONS 168/111 182/108 COMPLETION PCT 66.1 59.3 HAD INTERCEPTED 6 6 PUNTS/AVERAGE 19/44.4 22/45.5 NET PUNTING AVG 19/33.4 22/38.8 PENALTIES/YARDS 38/310 36/283 FUMBLES/BALL LOST 6/4 7/2 TOUCHDOWNS 14 8 RUSHING 9 5	4TH DOWN PCT	0.0	0.0
AVG. PER GAME 342.4 317.2 TOTAL PLAYS 290 315 AVG. PER PLAY 5.9 5.0 NET YARDS RUSHING 535 524 AVG. PER GAME 107.0 104.8 TOTAL RUSHES 113 112 NET YARDS PASSING 1177 1062 AVG. PER GAME 235.4 212.4 SACKED/YARDS LOST 9/56 21/148 GROSS YARDS 1233 1210 ATT./COMPLETIONS 168/111 182/108 COMPLETION PCT 66.1 59.3 HAD INTERCEPTED 6 6 PUNTS/AVERAGE 19/44.4 22/45.5 NET PUNTING AVG 19/33.4 22/38.8 PENALTIES/YARDS 38/310 36/283 FUMBLES/BALL LOST 6/4 7/2 TOUCHDOWNS 14 8 RUSHING 4 2 PASSING 9 5	POSSESSION AVG	30:03	29:57
TOTAL PLAYS 290 315 AVG. PER PLAY 5.9 5.0 NET YARDS RUSHING 535 524 AVG. PER GAME 107.0 104.8 TOTAL RUSHES 113 112 NET YARDS PASSING 1177 1062 AVG. PER GAME 235.4 212.4 SACKED/YARDS LOST 9/56 21/148 GROSS YARDS 1233 1210 ATT./COMPLETIONS 168/111 182/108 COMPLETION PCT 66.1 59.3 HAD INTERCEPTED 6 6 PUNTS/AVERAGE 19/44.4 22/45.5 NET PUNTING AVG 19/33.4 22/38.8 PENALTIES/YARDS 38/310 36/283 FUMBLES/BALL LOST 6/4 7/2 TOUCHDOWNS 14 8 RUSHING 4 2 PASSING 9 5		1712	1586
AVG. PER PLAY 5.9 5.0 NET YARDS RUSHING 535 524 AVG. PER GAME 107.0 104.8 TOTAL RUSHES. 113 112 NET YARDS PASSING 1177 1062 AVG. PER GAME 235.4 212.4 SACKED/YARDS LOST. 9/56 21/148 GROSS YARDS 1233 1210 ATT./COMPLETIONS 168/11 182/108 COMPLETION PCT. 66.1 6.9 HAD INTERCEPTED 6 6 6 PUNTS/AVERAGE. 19/44.4 22/45.5 NET PUNTING AVG. 19/33.4 22/38.8 PENALTIES/YARDS 38/310 36/283 FUMBLES/BALL LOST 6/4 7/2 TOUCHDOWNS 14 8 RUSHING 4 2 PASSING 9 5	AVG. PER GAME	342.4	317.2
NET YARDS RUSHING 535 524 AVG. PER GAME 107.0 104.8 TOTAL RUSHES. 113 112 NET YARDS PASSING 1177 1062 AVG. PER GAME 235.4 212.4 SACKED/YARDS LOST. 9/56 21/148 GROSS YARDS 1233 1210 ATT./COMPLETIONS 168/111 182/108 COMPLETION PCT. 66.1 59.3 HAD INTERCEPTED 6 6 6 PUNTS/AVERAGE. 19/44.4 22/45.5 NET PUNTING AVG. 19/33.4 22/38.8 PENALTIES/YARDS 38/310 36/283 FUMBLES/BALL LOST 6/4 7/2 TOUCHDOWNS 14 8 RUSHING 4 2 PASSING 9 5	TOTAL PLAYS	290	315
AVG. PER GAME 107.0 104.8 TOTAL RUSHES. 113 112 NET YARDS PASSING 1177 1062 AVG. PER GAME 235.4 212.4 SACKED/YARDS LOST. 9/56 21/148 GROSS YARDS 1233 1210 ATT./COMPLETIONS 168/11 182/108 COMPLETION PCT. 66.1 59.3 HAD INTERCEPTED 6 6 PUNTS/AVERAGE. 19/44.4 22/45.5 NET PUNITING AVG. 19/33.4 22/38.8 PENALTIES/YARDS 38/310 36/283 FUMBLES/BALL LOST 6/4 7/2 TOUCHDOWNS 14 8 RUSHING 4 2 PASSING 9 5	AVG. PER PLAY	5.9	5.0
TOTAL RUSHES. 113 112 NET YARDS PASSING 1177 1062 AVG. PER GAME 235.4 212.4 SACKED/YARDS LOST. 9/56 21/148 GROSS YARDS 1233 1210 ATT./COMPLETIONS 168/11 182/108 COMPLETION PCT. 66.1 59.3 HAD INTERCEPTED 6 6 PUNTS/AVERAGE. 19/44.4 22/45.5 NET PUNTING AVG. 19/33.4 22/38.8 PENALTIES/YARDS 38/310 36/283 FUMBLES/BALL LOST 6/4 7/2 TOUCHDOWNS 14 8 RUSHING 4 2 PASSING 9 5	NET YARDS RUSHING	535	524
NET YARDS PASSING 1177 1062 AVG. PER GAME 235.4 212.4 SACKED/YARDS LOST 9/56 21/148 GROSS YARDS 1233 1210 ATT./COMPLETIONS 168/111 182/108 COMPLETION PCT 66.1 59.3 HAD INTERCEPTED 6 6 PUNTS/AVERAGE. 19/44.4 22/45.5 NET PUNTING AVG. 19/33.4 22/38.8 PENALTIES/YARDS 38/310 36/283 FUMBLES/BALL LOST 6/4 7/2 TOUCHDOWNS 14 8 RUSHING 4 2 PASSING 9 5	AVG. PER GAME	107.0	104.8
AVG. PER GAME 235.4 212.4 SACKED/YARDS LOST. 9/56 21/148 GROSS YARDS 1233 1210 ATT./COMPLETIONS 168/111 182/108 COMPLETION PCT. 66.1 59.3 HAD INTERCEPTED 6 6 PUNTS/AVERAGE. 19/44.4 22/45.5 NET PUNTING AVG. 19/33.4 22/38.8 PENALTIES/YARDS 38/310 36/283 FUMBLES/BALL LOST 6/4 7/2 TOUCHDOWNS 14 8 RUSHING 4 2 PASSING 9 5		113	112
SACKED/YARDS LOST. 9/56 21/148 GROSS YARDS 1233 1210 ATT./COMPLETIONS 168/111 182/108 COMPLETION PCT. 66.1 59.3 HAD INTERCEPTED 6 6 6 PUNTS/AVERAGE. 19/44.4 22/45.5 NET PUNTING AVG. 19/33.4 22/38.8 PENALTIES/YARDS 38/310 36/283 FUMBLES/BALL LOST 6/4 7/2 TOUCHDOWNS 14 8 RUSHING 4 2 PASSING 9 5	NET YARDS PASSING	1177	1062
GROSS YARDS 1233 1210 ATT./COMPLETIONS 168/111 182/108 COMPLETION PCT. 66.1 59.3 HAD INTERCEPTED 6 6 PUNTS/AVERAGE. 19/44.4 22/45.5 NET PUNTING AVG. 19/33.4 22/38.8 PENALTIES/YARDS 38/310 36/283 FUMBLES/BALL LOST 6/4 7/2 TOUCHDOWNS 14 8 RUSHING 4 2 PASSING 9 5			
ATT./COMPLETIONS 168/111 182/108 COMPLETION PCT. 66.1 59.3 HAD INTERCEPTED 6 6 PUNTS/AVERAGE. 19/44.4 22/45.5 NET PUNTING AVG. 19/33.4 22/38.8 PENALTIES/YARDS 38/310 36/283 FUMBLES/BALL LOST 6/4 7/2 TOUCHDOWNS 14 8 RUSHING 4 2 PASSING 9 5	SACKED/YARDS LOST	-,	21/148
COMPLETION PCT. 66.1 59.3 HAD INTERCEPTED 6 6 PUNTS/AVERAGE. 19/44.4 22/45.5 NET PUNTING AVG. 19/33.4 22/38.8 PENALTIES/YARDS 38/310 36/283 FUMBLES/BALL LOST 6/4 7/2 TOUCHDOWNS 14 8 RUSHING 4 2 PASSING 9 5			
HAD INTERCEPTED 6 6 PUNTS/AVERAGE. 19/44.4 22/45.5 NET PUNTING AVG. 19/33.4 22/38.8 PENALTIES/YARDS 38/310 36/283 FUMBLES/BALL LOST 6/4 7/2 TOUCHDOWNS 14 8 RUSHING 4 2 PASSING 9 5			
PUNTS/AVERAGE. 19/44.4 22/45.5 NET PUNTING AVG. 19/33.4 22/38.8 PENALTIES/YARDS 38/310 36/283 FUMBLES/BALL LOST 6/4 7/2 TOUCHDOWNS 14 8 RUSHING 4 2 PASSING 9 5		66.1	59.3
NET PUNTING AVG. 19/33.4 22/38.8 PENALTIES/YARDS 38/310 36/283 FUMBLES/BALL LOST 6/4 7/2 TOUCHDOWNS 14 8 RUSHING 4 2 PASSING 9 5		•	6
PENALTIES/YARDS 38/310 36/283 FUMBLES/BALL LOST 6/4 7/2 TOUCHDOWNS 14 8 RUSHING 4 2 PASSING 9 5			
FUMBLES/BALL LOST. 6/4 7/2 TOUCHDOWNS. 14 8 RUSHING. 4 2 PASSING. 9 5		,	,
TOUCHDOWNS 14 8 RUSHING 4 2 PASSING 9 5		38/310	36/283
RUSHING	FUMBLES/BALL LOST	6/4	7/2
PASSING		14	-
RETURNS		-	-
	RETURNS	1	1

SCORE BY PERIODS			Q1	Q2	Q3	Q4	ОТ	PTS	
PACKERS			34	33	38	14	0	119	
OPPONENTS			3	31	13	39	3	89	
SCORING	TD	-Ru	-Pa	-Rt	K-PAT	FG	s	PTS	
Mason Crosby	0	0	0	0	14/14	7/10	0	35	
Donald Driver	3	0	3	0			0	18	
Greg Jennings	3	0	3	0			0	18	
Aaron Rodgers	2	2	0	0			0	12	
Jermichael Finley	1	0	1	0			0	6	
Brandon Jackson	1	1	0	0			0	6	
James Jones	1	0	1	0			0	6	
John Kuhn	1	1	0	0			0	6	
Donald Lee	1	0	1	0			0	6	
Charles Woodson	1	0	0	1			0	6	
PACKERS	14	4	9	1	14/14	7/10	0	119	
OPPONENTS	8	2	5	1	8/8	11/14	0	89	
2-Pt Conversions: Packers 0-0, Opponents 0-0									

SACKS: Clay Matthews 8.5, Cullen Jenkins 4, B.J. Raji 2.5, Frank Zombo 2, Desmond Bishop 1, Mike Neal 1, Brady Poppinga 1, Tramon Williams 1, PACKERS 21, OPPONENTS 9

RUSHING	No	Yds	Avg	Long	TD
Brandon Jackson	55	252	4.6	71	1
John Kuhn	29	133	4.6	18	1
Aaron Rodgers	19	99	5.2	17	2
Ryan Grant	8	45	5.6	18	0
Dimitri Nance	2	6	3.0	4	0
PACKERS	113	535	4.7	71	4
OPPONENTS	112	524	4.7	40	2

AK-SLASON STATIST						
RECEIVING Donald Driver Jermichael Finley James Jones. Greg Jennings. Brandon Jackson Jordy Nelson. Andrew Quarless. Donald Lee John Kuhn Quinn Johnson Tom Crabtree PACKERS OPPONENTS. INTERCEPTIONS Tramon Williams. Charles Woodson		No 25 21 15 14 13 9 4 4 4 1 1 111 108 No 1 1	Yds 276 301 177 183 75 51 36 25 11 3 1233 1210 Yds 64 48	Avg 11.0 14.3 11.8 13.1 5.8 10.6 12.8 9.0 6.3 11.0 3.0 11.1 11.2 Avg 64.0 48.0	Long 48 34 35 32t 13 25 21 17 10 11 3 48 52 Long 64 48	TD 3 1 1 3 0 0 0 1 0 9 5 TD 0 1
Derrick Martin. A.J. Hawk Brandon Chillar Morgan Burnett. PACKERS OPPONENTS		1 1 1 1 6 6	15 12 9 0 148 29	15.0 12.0 9.0 0.0 24.7 4.8	15 12 9 0 64 17	0 0 0 0 1 0
PUNTING No Tim Masthay 19 PACKERS 19 OPPONENTS 22	Yds 844 844 1002	44.4 44.4	33.4 33.4	2 2	In 20 LG 2 58 2 58 8 58	0 0 0
PUNT RETURNS Tramon Williams. PACKERS. OPPONENTS.	Ret 11 11 10	FC 8 8 5	Yds 128 128 169	11.6 11.6	52 52	TD 0 0 1
KICKOFF RETURNS Jordy Nelson. Pat Lee Donald Driver Maurice Simpkins. PACKERS OPPONENTS.		No 20 2 1 1 24 22	Yds 473 33 0 0 506 540	Avg 23.7 16.5 0.0 0.0 21.1 24.5	51 26 0 0 51 44	TD 0 0 0 0 0
FIFLD GOALS Mason Crosby. PACKERS. OPPONENTS.	1-19 0/0 0/0 1/1	1	29 : /1 /1	2/3 2/3 2/3 2/2	40-49 2/3 2/3 3/4	50+ 2/3 2/3 1/3
: Crosby: (49G, 56G) (44G, 24G) (38G, 37	B) () (5	2G, 36G	i, 48N, 5	3N)	ICC E1N 41	-0.000

Crosby: (49G, 56G) (44G, 24G) (38G, 37B) () (52G, 36G, 48N, 53N)
Opponents: (45G, 24G) () (49N, 25G, 19G) (55N, 39G, 52G, 49G, 24G) (26G, 51N, 45G, 33G)

<u>PASSING</u>	Att	Cmp	Yds	Cmp%	Yds/Att	TD	TD%	Int	Int%	Long	Sack/Lost	Rating
Aaron Rodgers	168	111	1233	66.1	7.34	9	5.4	6	3.6	48	9/56	90.7
PACKERS	168	111	1233	66.1	7.34	9	5.4	6	3.6	48	9/56	90.7
OPPONENTS	182	108	1210	59.3	6.65	5	2.7	6	3.3	52	21/148	74.7



2010 REGULAR-SEASON DEFENSIVE STATISTICS

Official totals - based on coaches' film review, through Oct. 10 at Washington

Player	Total Tackles	Solo	Asst	Sacks/ Yards	Int/ Yards	Fum <u>Rec</u>	For Fum	Pass <u>Def</u>
A.J. Hawk	0.7	28	9	0.0/0.0	1/12	<u> </u>	<u>ruiii</u>	<u>Dei</u> 2
Charles Woodson		29	7	0.0/0.0	1/48	0	2	5
Clay Matthews		23	8	8.5/53.5	0/0	0	1	2
Nick Barnett		21	6	0.0/0.0	0/0	0	0	0
Nick Collins	. 23	20	3	0.0/0.0	0/0	0	0	7
Brad Jones	. 21	11	10	0.0/0.0	0/0	0	0	0
Tramon Williams	. 17	15	2	1.0/5.0	1/64	1	0	7
Ryan Pickett		10	7	0.0/0.0	0/0	1	0	1
B.J. Raji		8	9	2.5/21.5	0/0	0	0	0
Morgan Burnett	. 15	12	3	0.0/0.0	1/0	0	0	1
Desmond Bishop		10	4	1.0/8.0	0/0	0	0	1
Brandon Chillar		10	3	0.0/0.0	1/9	0	0	1
Cullen Jenkins	. 13	9	4	4.0/24.0	0/0	0	0	0
Frank Zombo	. 13	9	4	2.0/18.0	0/0	0	0	0
Brady Poppinga	. 11	7	4	1.0/9.0	0/0	0	0	0
Jarrett Bush		4	2	0.0/0.0	0/0	0	0	2
Sam Shields	. 6	3	3	0.0/0.0	0/0	0	0	0
Mike Neal	. 5	2	3	1.0/9.0	0/0	0	1	0
Charlie Peprah	. 5	1	4	0.0/0.0	0/0	0	0	1
Pat Lee		2	1	0.0/0.0	0/0	0	0	0
Derrick Martin		1	1	0.0/0.0	1/15	0	0	1
C.J. Wilson	. 1	1	0	0.0/0.0	0/0	0	0	0
Jarius Wynn	. 1	0	1	0.0/0.0	0/0	0	0	0
Totals	. 334	236	98	21.0/148.0	6/148	2	4	31

SPECIAL TEAMS

Diaman		ED	
<u>Player</u>	<u> </u>	<u>FR</u>	FF
Korey Hall	7	0	0
Tom Crabtree	6	0	0
Derrick Martin	6	0	0
Donald Lee		0	0
Brandon Underwood	3	0	0
Tramon Williams		0	0
Desmond Bishop	2	0	0
Brad Jones		0	0
Charlie Peprah		0	0
Mason Crosby	1	0	0
A.J. Hawk	1	0	0
Pat Lee	1	0	0
Tim Masthay	1	0	0
Dimitri Nance	1	0	0
Brady Poppinga	1	0	0
Andrew Quarless	1	0	0
Maurice Simpkins	1	0	0
Brett Swain	1	0	0
Totals	43	0	0

MISCELLANEOUS TACKLES

Player	Tackles
Greg Jennings	. 3
Donald Driver	
Bryan Bulaga	. 1
Jermichael Finley	
Brandon Jackson	
Totals	_

N-	ALPHABETICAL ROSTER	Des		144	Distributes	NFL	O-H	Wash Oak and Hamadania
<u>No</u> 56	Barnett, Nick	Pos LB	Ht 6-2	Wt 236	Birthdate 5/27/81	Exp 8	College Oregon State	High School Hometown Fontana, Calif.
55	Bishop, Desmond	LB	6-2	238	7/24/84	4	California	Fairfield, Calif.
75	Bulaga, Bryan	T.0	6-5	314	3/21/89	R	lowa	Woodstock, III.
24	Bush, Jarrett	CB/S	6-0	200	5/21/84	5	Utah State	Vacaville, Calif.
54	Chillar, Brandon	LB	6-3	237	10/21/82	7	UCLA	Carlsbad, Calif.
76	Clifton, Chad	T	6-5	320	6/26/76	11	Tennessee	Martin, Tenn.
73	Colledge, Daryn	G	6-4	308	2/11/82	5	Boise State	North Pole, Alaska
36	Collins, Nick	S	5-11	207	8/16/83	6	Bethune-Cookman	Cross City, Fla.
83	Crabtree, Tom	TE	6-4	245	11/4/85	11	Miami (Ohio)	Carroll, Ohio
2	Crosby, Mason	K	6-1	207	9/3/84	4	Colorado	Georgetown, Texas
80	Driver, Donald	WR	6-0	194	2/2/75	12	Alcorn State	Houston, Texas
88	Finley, Jermichael	TE	6-5	247	3/26/87	3	Texas	Diboll, Texas
10 61	Flynn, Matt	QB LS	6-2 6-1	225 255	6/20/85	3	Louisiana State Arkansas	Tyler, Texas
35	Hall, Korey	FB	6-0	236	11/2/84 8/5/83	4	Boise State	Fort Smith, Ark. Glenns Ferry, Idaho
50	Hawk, A.J.	LB	6-1	247	1/6/84	5	Ohio State	Centerville, Ohio
32	Jackson, Brandon	RB	5-10	216	10/2/85	4	Nebraska	Horn Lake, Miss.
77	Jenkins, Cullen	DE	6-2	305	1/20/81	7	Central Michigan	Belleville, Mich.
85	Jennings, Greg	WR	5-11	198	9/21/83	5	Western Michigan	Kalamazoo, Mich.
45	Johnson, Quinn	FB	6-1	263	9/30/86	2	Louisiana State	Edgard, La.
59	Jones, Brad	LB	6-3	242	4/1/86	2	Colorado	East Lansing, Mich.
89	Jones, James	WR	6-1	208	3/31/84	4	San Jose State	San Jose, Calif.
30	Kuhn, John	RB	6-0	250	9/9/82	5	Shippensburg	York, Pa.
70	Lang, T.J.	T/G	6-4	318	9/20/87	2	Eastern Michigan	Birmingham, Mich.
86	Lee, Donald	TE	6-4	248	8/31/80	8	Mississippi State	Maben, Miss.
22	Lee, Pat	CB	6-0	196	2/20/84	3	Auburn	Miami, Fla.
29	Martin, Derrick	S	5-10	198	5/16/85	5	Wyoming	Denver, Colo.
8	Masthay, Tim	P	6-1	200	3/16/87	1	Kentucky	Murray, Ky.
52	Matthews, Clay	LB	6-3	255	5/14/86	2	Southern California	Agoura Hills, Calif.
67 23	McDonald, Nick.	G RB	6-4	316	6/27/87	R	Grand Valley State	Sterling Heights, Mich.
96	Nance, Dimitri	DE	5-10 6-3	219 294	<u>2/18/88</u> 6/26/87	R R	Arizona State Purdue	Euless, Texas Merrillville, Ind.
87	Nelson, Jordy	WR	6-3	217	5/31/85	3	Kansas State	Riley, Kan.
74	Newhouse, Marshall	G/T	6-4	319	9/29/88	R	Texas Christian	Dallas, Texas
26	Peprah, Charlie	S	5-11	203	2/24/83	5	Alabama	Plano, Texas
79	Pickett, Ryan	DE/NT	6-2	340	10/8/79	10	Ohio State	Zephyrhills, Fla.
51	Poppinga, Brady	LB	6-3	250	9/21/79	6	Brigham Young	Evanston, Wyo.
81	Quarless, Andrew	TE	6-4	252	10/6/88	R	Penn State	Uniondale, N.Y.
90	Raji, B.J	NT	6-2	337	7/11/86	2	Boston College	Washington Township, N.J.
12	Rodgers, Aaron	QB	6-2	225	12/2/83	6	California	Chico, Calif.
37	Shields, Sam	CB	5-11	184	12/8/87	R	Miami	Sarasota, Fla.
53	Simpkins, Maurice	LB	6-0	236	4/29/83	1	Coastal Carolina	Leesville, S.C.
71	Sitton, Josh.	G	6-3	318	6/6/86	3	Central Florida	Pensacola, Fla.
72	Spitz, Jason	C/G	6-3	305	12/19/82	5	Louisville	Jacksonville, Fla.
16	Swain, Brett	WR	6-0	200	6/21/85	2	San Diego State	Carlsbad, Calif.
65	Tauscher, Mark		6-3	320	6/17/77	2	Wisconsin	Auburndale, Wis.
<u>28</u> 63	Underwood, Brandon		6-1 6-2	191 300	6/24/86 1/7/81	7	Cincinnati Tennessee	Hamilton, Ohio Brentwood, Tenn.
38	Williams, Tramon		5-11	191	3/16/83	4	Louisiana Tech	Napoleonville, La.
98	Wilson, C.J	DE	6-3	290	3/30/87	R	East Carolina	Pinetown, N.C.
21	Woodson, Charles.		6-1	202	10/7/76	13	Michigan	Fremont, Ohio
94	Wynn, Jarius.	DE	6-3	285	8/29/86	2	Georgia	Lincolnton, Ga.
58	Zombo, Frank	LB	6-3	254	3/5/87	R	Central Michigan	Sterling Heights, Mich.
Practice S	<u>Squad</u>							
69	Campbell, Chris	T	6-5	328	9/22/86	R	Eastern Illinois	Chicago, III.
49	Francois, Robert	LB	6-2	255	5/14/85	1	Boston College	Byfield, Mass.
27	Gordy, Josh	CB	5-11	195	2/9/87	R	Central Michigan	Sandersville, Ga.
6	Harrell, Graham	QB	6-2	215	5/22/85	11	Texas Tech	Ennis, Texas
39	Johnson, James	RB	5-11	207	9/6/84	11	Kansas State	Port Arthur, Texas
34	Levine, Anthony		5-11	199	3/27/87	R	Tennessee State	Winston-Salem, N.C.
11	West, Chastin	WR	6-1	216	5/1/87	R	Fresno State	Moorpark, Calif.
48	Williams, Johnny	LB	6-2	244	2/20/86	1	Kentucky	Neptune Beach, Fla.
Da "	Obvisionally Unable To Desferre							
	Physically Unable To Perform	c	E 11	010	0/10/01	5	Control Elorida	Miomi Fl-
20	Bigby, Atari	S CB	5-11 6-1	213 190	9/19/81	<u>5</u> 13	Central Florida Texas A&M-Kingsville	Miami, Fla.
<u>31</u>	Harris, Al	RB	6-2	218	12/7/74 2/25/86	13 R	Buffalo	Pompano Beach, Fla. Niagara Falls, N.Y.
74	omino, varios	ΙΙυ	U-Z	210	L1 L J1 U U		Dunaid	iviayara Falis, IV.T.
Injured R	eserve							
, 50 10	Bell, Josh	CB	5-11	177	1/8/85	3	Baylor	Aug. 12 (foot)
42	Burnett, Morgan		6-1	209	1/13/89	R	Georgia Tech	Oct. 7 (knee)
25	Grant, Ryan		6-1	222	12/9/82	4	Notre Dame	Sept. 14 (ankle)
91	Harrell, Justin	DE	6-4	315	2/14/84	4	Tennessee	Sept. 14 (knee)

emenne		管理が三		7年 被原作	No. of Lot,	NFL	The second	How	Des cocces
No	NUMERICAL ROSTER	Pos	Ht	Wt	Age	Exp	College	Acquired	Reg. season GP/GS/DNP/IA
2	Mason Crosby	K	6-1	207	26	4	Colorado	D6c-07	5/0/0/0
8	Tim Masthay		6-1	200	23	1	Kentucky	FA-10	5/0/0/0
10	Matt Flynn	QB	6-2	225	25	3	Louisiana State	D7a-08	0/0/5/0
12	Aaron Rodgers	QB	6-2	225	26	6	California	D1-05	5/5/0/0
16	Brett Swain	WR	6-0	200	25	2	San Diego State	D7b-08 (FA-08)	5/0/0/0
21	Charles Woodson	CB	6-1	202	34	13	Michigan	UFA-06 (Oak)	5/5/0/0
22	Pat Lee	CB	6-0	196	26	3	Auburn	D2c-08	4/1/0/1
23	Dimitri Nance		5-10	219	22	R	Arizona State	PS-10 (Atl)	3/0/0/1
24	Jarrett Bush	CB/S	6-0	200	26	5	Utah State	W-06 (Car)	5/1/0/0
26	Charlie Peprah	S	5-11	203	27	5	Alabama	FA-10	3/1/0/2
28	Brandon Underwood	CB	6-1	191	24	2	Cincinnati	D6b-09	3/0/0/2
29	Derrick Martin	S RB	5-10 6-0	198	25 28	<u>5</u> 5	Wyoming	T-09 (Bal)	5/0/0/0
<u>30</u>	John Kuhn	RB	5-10	250 216	25	5 4	Shippensburg Nebraska	W-07 (Pitt) D2-07	5/1/0/0 5/3/0/0
35	Korey Hall		6-0	236	27	4	Boise State	D2-07 D6a-07	4/1/0/1
36	Nick Collins.	S	5-11	207	27	6	Bethune-Cookman	D2a-05	5/5/0/0
37	Sam Shields	CB	5-11	184	22	R	Miami	FA-10	3/2/0/2
38	Tramon Williams		5-11	191	27	4	Louisiana Tech	FA-06	5/5/0/0
45	Quinn Johnson	FB	6-1	263	24	2	Louisiana State	D5a-09	2/2/0/3
50	A.J. Hawk	LB	6-1	247	26	5	Ohio State	D1-06	5/4/0/0
51	Brady Poppinga	LB	6-3	250	31	6	Brigham Young	D4b-05	5/0/0/0
52	Clay Matthews	LB	6-3	255	24	2	Southern California	D1b-09	5/5/0/0
53	Maurice Simpkins	LB	6-0	236	27	1	Coastal Carolina	FA-10	1/0/0/0
54	Brandon Chillar	LB	6-3	237	27	7	UCLA	UFA-08 (StL)	3/1/0/2
55	Desmond Bishop	LB	6-2	238	26	4	California	D6b-07	4/1/0/1
56	Nick Barnett	LB	6-2	236	29	8	Oregon State	D1-03	5/5/0/0
58	Frank Zombo	LB	6-3	254	23	R	Central Michigan	FA-10	5/2/0/0
59	Brad Jones	LB	6-3	242	24	2	Colorado	D7-09	4/3/0/1
61	Brett Goode	LS	6-1	255	25	3	Arkansas	FA-08	5/0/0/0
63	Scott Wells		6-2	300	29	7	Tennessee	D7-04 (FA-04)	5/5/0/0
65	Mark Tauscher		6-3	320	33	11	Wisconsin	D7a-00 (FA-09)	5/5/0/0
<u>67</u> 70	Nick McDonald		6-4 6-4	316	23	R 2	Grand Valley State	FA-10	0/0/0/5
71	T.J. Lang Josh Sitton	G	6-3	318	23 24	3	Eastern Michigan Central Florida	D4-09	1/0/0/4
72	Jason Spitz		6-3	318 305	27	<u>3</u>	Louisville	D4b-08 D3b-06	5/5/0/0 5/0/0/0
73	Daryn Colledge	G	6-4	308	28	5	Boise State	D2a-06	5/5/0/0
74	Marshall Newhouse		6-4	319	22		Texas Christian	D5b-10	0/0/0/5
75	Bryan Bulaga	T/G	6-5	314	21	R	lowa	D1-10	5/1/0/0
76	Chad Clifton	T	6-5	320	34	11	Tennessee	D2-00	5/5/0/0
77	Cullen Jenkins	DE	6-2	305	29	7	Central Michigan	FA-04	5/2/0/0
79	Ryan Pickett	DE/NT	6-2	340	31	10	Ohio State	UFA-06 (StL)	5/4/0/0
80	Donald Driver	WR	6-0	194	35	12	Alcorn State	D7b-99	5/5/0/0
81	Andrew Quarless	TE	6-4	252	22	R	Penn State	D5a-10	3/1/0/2
83	Tom Crabtree	тЕ	6-4	245	24	1	Miami (Ohio)	FA-09	5/0/0/0
85	Greg Jennings	WR	5-11	198	27	5	Western Michigan	D2b-06	5/5/0/0
86	Donald Lee	TE	6-4	248	30	8	Mississippi State	FA-05	5/1/0/0
87	Jordy Nelson	WR	6-3	217	25	3	Kansas State	D2a-08	5/0/0/0
88	Jermichael Finley		6-5	247	23	3	Texas	D3-08	5/5/0/0
89	James Jones	WR	6-1	208	26	4	San Jose State	D3a-07	5/0/0/0
90	B.J. Raji		6-2	337	24	2	Boston College	D1a-09	5/5/0/0
94	Jarius Wynn		6-3	285	24	2	Georgia	D6a-09 (FA-10)	2/0/0/2
96	Mike Neal	DE	6-3	294	23	R	Purdue	D2-10	2/0/0/3
98	C.J. Wilson	DE	6-3	290	23	R	East Carolina	D7-10	4/0/0/1
Dractice C	auad								
Practice S	Graham Harrell	QB	6-2	215	25	1	Texas Tech	FA-10	0/0/0/0
11	Chastin West.		6-1	216	23	R	Fresno State	FA-10	0/0/0/0
27	Josh Gordy		5-11	195	23	R	Central Michigan	FA-10	0/0/0/0
34	Anthony Levine.	S	5-11	199	23	R	Tennessee State	FA-10	0/0/0/0
39	James Johnson.		5-11	207	26	1	Kansas State	FA-10	0/0/0/0
48	Johnny Williams		6-2	244	24	1	Kentucky	FA-10	0/0/0/0
49	Robert Francois	LB	6-2	255	25	1	Boston College	FA-09	0/0/0/0
69	Chris Campbell		6-5	328	24	R	Eastern Illinois	FA-10	0/0/0/0
Reserve/P	hysically Unable To Perform								
20	Atari Bigby		5-11	213	29	5	Central Florida	FA-05	0/0/0/0
31	Al Harris	-	6-1	190	35	13	Texas A&M-Kingsville	T-03 (Phil)	0/0/0/0
44	James Starks	RB	6-2	218	24	R	Buffalo	D6-10	0/0/0/0
Injured Re		20	F 4.	4	05	•	Davidan	FA 00	A 40 %
	Josh Bell.		5-11	177	25	3	Baylor Nature Description	FA-09	Aug. 12 (foot)
25	Ryan Grant		6-1	222	27	4 P	Notre Dame	T-07 (NYG)	Sept. 14 (ankle)
<u>42</u> 91	Morgan Burnett	S DE	6-1 6-4	209	21 26	R 4	Georgia Tech	D3-10 D1-07	Oct. 7 (knee)
	Justin Harrell	DE	U=4	315	20	4	Tennessee	ו ש־ו ש	Sept. 14 (knee)

TEAM STATISTICS/STARTERS

OFF	ENS	SE						Fit	rst D	owr	s	Third	Fourth	Tot	al Off	ense	Net	Rushi	ing	Net	Pass	sing			QB	Punts	Punts	Pen	Fumbles	2-pt	
Date/C	рр		1	2	3	4	ΟТ	Tot	Ru	Pa	Pe	Downs	Downs	PI	Yds	Avg	Att	Yds	ΤĎ	Att-	Con	ı-Int	Yds	TD S	Sacked	No/Avg	NetAvg	No/Yds	No-Lost	Conv	Poss
9/12	at P	hi	0	13	14	0	0	22	8	13	1	6-14	0-0	67	299	4.5	33	132	1	32	19	2	167	2	3	4/41.5	38.0	2/15	0-0	0-0	12
9/19	В	uf 1	13	0	14	7	0	18	4	14	0	7-12	0-0	56	346	6.2	27	91	2	29	19	0	255	2	0	3/40.3	33.7	6/49	2-0	0-0	11
9/27	at C	hi	7	3	0	7	0	21	4	16	1	4-10	0-0	60	379	6.3	15	63	1	45	34	1	316	1	0	3/50.0	19.0	18/152	1-1	0-0	9
10/3	D	et	7	14	7	0	0	16	6	9	1	3-7	0-0	40	261	6.5	21	92	0	17	12	2	169	3	2	3/41.0	36.0	3/31	2-2	0-0	9
10/10	at W	/as	7	3	3	0	0	17	4	13	0	2-13	0-1	67	427	6.4	17	157	0	46	27	1	270	1	4	6/47.3	36.2	9/63	1-1	0-0	15
10/17	N	lia																													
10/24	N	lin																													
10/31	at N	YJ																													
11/7	D	al																													
11/21	at N	lin																													
11/28	at A	tl																													
12/5	S	F																													
12/12	at D	et																													
12/19	at N	Ε																													
12/26	N	YG																													
1/2	C	hi																													
SEAS	ON	3	34	33	38	14	0	94	26	65	3	22-56	0-1	290	1712	5.9	113	535	4	168	111	l 6	1177	9	9	19/44.4	33.4	38/310	6-4	0-0	56

DEF	ENSE	Ε					Fir	st D	own	S	Third	Fourth	Tota	I Offe	nse	Net	Rushi	ng	Net	Pass	sing			QB	Punts	Punts	Pen	Fumbles	2-pt	
Date/C	Орр	1	2	3	4	ОТ	Tot	Ru	Pa	Pe	Downs	Downs	PI	Yds	Avg	Att	Yds	ΤĎ	Att-	Com	ı-Int	Yds	TD S	Sacked	No/Avg	NetAvg	No/Yds	No-Lost	Conv	Poss
9/12	at Phi	3	0	7	10	0	16	7	8	1	5-13	0-1	60	320	5.3	20	149	1	34	21	0	171	1	6	5/49.8	47.6	10/80	3-1	0-0	11
9/19	Buf	0	7	0	0	0	14	9	4	1	4-12	0-2	54	186	3.4	32	124	1	18	11	2	62	0	4	5/46.4	38.0	4/35	0-0	0-0	10
9/27	at Chi	0	7	0	13	0	18	2	11	5	3-9	0-1	48	276	5.8	18	77	0	27	16	1	199	1	3	2/48.5	43.5	5/38	1-0	0-0	8
10/3	Det	0	14	6	6	0	24	3	18	3	10-17	0-0	78	431	5.5	21	123	0	54	34	2	308	2	3	2/33.5	28.0	13/102	2-1	0-0	12
10/10	at Was	0	3	0	10	3	21	3	13	5	5-17	0-1	75	373	5.0	21	51	0	49	26	1	322	1	5	8/44.6	35.3	4/28	1-0	0-0	15
10/17	Mia																													
10/24	Min																													
10/31	at NYJ																													
11/7	Dal																													
11/21	at Min																													
11/28	at Atl																													
12/5	SF																													
12/12	at Det																													
12/19	at NE																													
12/26	NYG																													
1/2	Chi																													
SEAS	SON	3	31	13	39	3	93	24	54	15	27-68	0-5	315	1586	5.0	112	524	2	182	108	3 6	1062	5	21	22/45.5	38.8	36/283	7-2	0-0	56

OFFE	NSIVE	STAR	TERS

			Split End	3rd WR IE	<u>L I</u>	<u>LG</u>	<u>C</u>	RG	<u> </u>	2nd IE	<u>Flanker</u>	<u>QB</u>	<u>RB</u>	<u>FB</u>
9/12	at	Phi	G.Jennings	J.Finley	C.Clifton	D.Colledge	S.Wells	J.Sitton	M.Tauscher		D.Driver	A.Rodgers	R.Grant	K.Hall
9/19		Buf	G.Jennings	J.Finley	C.Clifton	D.Colledge	S.Wells	J.Sitton	M.Tauscher		D.Driver	A.Rodgers	B.Jackson	Q.Johnson
9/27	at	Chi	G.Jennings	J.Finley	C.Clifton	D.Colledge	S.Wells	J.Sitton	M.Tauscher		D.Driver	A.Rodgers	J.Kuhn	Q.Johnson
10/3		Det	G.Jennings	J.Finley	C.Clifton	D.Colledge	S.Wells	J.Sitton	M.Tauscher	A.Quarless	D.Driver	A.Rodgers	B.Jackson	
10/10	at	Was	G.Jennings	J.Finley	C.Clifton	D.Colledge	S.Wells	J.Sitton	B.Bulaga	D.Lee	D.Driver	A.Rodgers	B.Jackson	
10/17		Mia												
10/24		Min												
10/31	at	NV I												

11/7 Jat Min 11/28 at Min 11/28 at Atl 12/5 SF 12/12 at Det 12/19 at NE

12/26

1/2 Chi **DEFENSIVE STARTERS**

NYG

			<u>LDE</u>	<u>NT</u>	<u>RDE</u>	<u>LOLB</u>	<u>BLB</u>	MLB	ROLB	3rd CB	<u>LCB</u>	RCB	<u>ss</u>	<u>FS</u>	5th LB
9/12	at	Phi	B.Raji		C.Jenkins	C.Matthews	B.Chillar	N.Barnett	B.Jones	S.Shields	C.Woodson	T.Williams	M.Burnett	N.Collins	
9/19		Buf	R.Pickett	B.Raji	C.Jenkins	C.Matthews	A.Hawk	N.Barnett	B.Jones		C.Woodson	T.Williams	M.Burnett	N.Collins	
9/27	at	Chi	R.Pickett	B.Raji		C.Matthews	A.Hawk	N.Barnett	F.Zombo	S.Shields	C.Woodson	T.Williams	M.Burnett	N.Collins	
10/3		Det	R.Pickett	B.Raji		C.Matthews	A.Hawk	N.Barnett	F.Zombo	J.Bush	C.Woodson	T.Williams	M.Burnett	N.Collins	
10/10	at	Was	R.Pickett	B.Raji		C.Matthews	A.Hawk	D.Bishop	B.Jones	P.Lee	C.Woodson	T.Williams	C.Peprah	N.Collins	
10/17		Mia													
10/24		Min													

11/21 at Min 11/28 at Atl 12/5 SF 12/12 at Det 12/19 at NE 12/26 NYG

1/2

10/31 at NYJ 11/7 Dal

INDIVIDUAL STATISTICS, OFFENSE

RUSHING								on		J.	.Kuh	n				A.F	Rodg	ers			D.N	Nance	•		
	No	<u>Yds</u>	Avg	Lg	TD :	No	<u>Yds</u>	Avg	Lg	TD N	<u>o Y</u>	<u>ds</u>	Avg	Lg	TD:	<u>No</u>	Yds	Avg	<u>Lg</u>	TD:	No	<u>Yds</u>	Avg	Lg	TD:
9/12 at Phi	8	45	5.6	18	0	18	63	3.5	18	0 :	2	15	7.5	12t	1 :	5	9	1.8	7	0 :		(Not v	with te	am)	:
9/19 Buf		(Injured	d Res	erve)		11	29	2.6	6	1	9	36	4.0	12	0 :	5	20	4.0	12	1 :	2	6	3.0	4	0 :
9/27 at Chi		(Injured	d Res	erve)		7	12	1.7	11	0 :	6	31	5.2	18	0 :	2	20	10.0	17	1 :		(In	active))	:
10/3 Det		(Injured	d Res	erve)		9	33	3.7	14	0 :	9	39	4.3	8	0 :	3	20	6.7	16	0 :	0	0	0.0	0	0 :
10/10 at Was		(Injured	d Res	erve)		10	115	11.5	71	0	3	12	4.0	7	0	4	30	7.5	15	0 :	0	0	0.0	0	0
10/17 Mia																									
10/24 Min																									
10/31 at NYJ										÷					:					:					:
11/7 Dal										:					:					:					:
11/21 at Min										:					:					:					:
11/28 at Atl										:					:					:					:
12/5 SF										:					:					:					:
12/12 at Det										:					:					:					:
12/19 at NE										:					:					:					:
12/26 NYG					:					:					:					:					:
1/2 Chi										:										:					
SEASON	8	45	5.6	18	0	55	252	4.6	71	1 : 2	9 1	33	4.6	18	1 :	19	99	5.2	17	2 :	2	6	3.0	4	0 :
CAREER	790	3457	4.4	66t	23	212	878	4.1	71	5:4	7 1	79	3.8	18	3 :	144	669	4.6	35	11:	2	6	3.0	4	0:

ADDITIONAL RUSHING:

PASSING	Α	.Rodge	rs								M.Flynr	1						
	<u>Att</u>	Com	Pct	Yds	Sk/Yd	TD	<u>Lg</u>	<u>Int</u>	Rtng	Att Att	Com	Pct	Yds	Sk/Yd	TD	<u>Lg</u>	<u>Int</u>	Rtng
9/12 at Phi	31	19	61.3	188	3/21	2	32	2	73.1					Did Not Play				
9/19 Buf	29	19	65.5	255	0/0	2	34	0	116.3					Did Not Play				
9/27 at Chi	45	34	75.6	316	0/0	1	28	1	92.5					Did Not Play				
10/3 Det	17	12	70.6	181	2/12	3	48	2	105.3					Did Not Play				
10/10 at Was	46	27	58.7	293	4/23	1	35	1	75.7					Did Not Play				
10/17 Mia														,				
10/24 Min																		
10/31 at NYJ																		
11/7 Dal																		
11/21 at Min																		
11/28 at Atl																		
12/5 SF																		
12/12 at Det																		
12/19 at NE																		
12/26 NYG																		
1/2 Chi																		
SEASON	168	111	66.1	1233	9/56	9	48	6	90.7	0	0	0	0	0/0	0	0	0	0.0
CAREER	1304	837	64.2		102/663	68	83t	27	96.4	17	9	52.9	64	1/6	Ō	17	1	37.4

REC	Εľ	VING	D.D	river				J.F	inley	,			G.,	Jenni	ings			J.Jo	ones	•			D.L	.ee				J.N	lelso	n		
			No	Yds	Avg	Lg	TD:	No	Yds	Avg	<u>Lg</u>	TD :	No	Yds	Avg	Lg	TD:	No	Yds	Avg	<u>Lg</u>	TD:	No	Yds	Avg	Lg	TD:	No	Yds	Avg	Lg :	TD
9/12	at	Phi	5	30	6.0	7	1 :	4	47	11.8	20	0 :	5	82	16.4	32t	1 :	2	10	5.0	7	0 :	0	0	0.0	0	0 :	1	7	7.0	7	0
9/19		Buf	4	38	9.5	13	1	4	103	25.8	34	0 :	3	36	12.0	21	0 :	3	32	10.7	30t	1:	1	-1	-1.0	-1	0 :	2	26	13.0	15	0
9/27	at	Chi	9	61	6.8	11	0 :	9	115	12.8	28	0 :	2	18	9.0	11	1:	5	55	11.0	18	0 :	0	0	0.0	0	0 :	3	20	6.7	8	0
10/3		Det	3	89	29.7	48	1 :	4	36	9.0	13t	1 :	2	25	12.5	17t	1:	1	15	15.0	15	0 :	1	15	15.0	15	0 :	0	0	0.0	0	0
10/10	at	Was	4	58	14.5	34	0 :	0	0	0.0	0	0 :	2	22	11.0	14	0 :	4	65	16.3	35	0 :	2	22	11.0	17	1 :	3	42	14.0	25	0
10/17		Mia					:					:					:					:					:					
10/24		Min					:					:					:					:					:					
10/31	at	NYJ					:					:					:										:					
11/7		Dal					:					:					:					:					:					
11/21	at	Min					:					:					:					:					:					
11/28	at	Atl										:					:					:					:					
12/5		SF					:					:					:					:					:					
12/12	at	Det										:										:					:					
12/19	at	NE					:										:					:					:					
12/26		NYG					:										:					:										
1/2		Chi					:					:					:					:					:					
SEAS	ON		25	276	11.0	48	3:	21 ′	1051	12.8	62t	7:	14	183	13.1	32t	3:	15	177	11.8	35	1:	4	36	9.0	17	1:	9	95	10.6	25	0
CARE	ER		672	9326	13.9	85t	52	82 ′	1051	12.8	62t	7	260	4140	15.9	83t	31 :	114 1	567	13.7	79t	9 :	191	1838	9.6	60t	17 :	64	781	12.2	51t	4

INDIVIDUAL STATISTICS, OFFENSE

RECEIVIN	G в.	Swai	n			B.J	acks	on			J.I	Kuhn				K.	Hall				T.C	Crabt	ree			A.Q	uarless	;	
	No	Yds	Avg	Lg	TD	No	Yds	Avg	Lg	TD	: <u>No</u>	Yds	Avg	Lg	TD:	No	Yds	Avg	<u>Lg</u>	TD:	No	Yds	Avg	Lg	TD: N	lo `	Yds Avg	Lg	TD
9/12 at Phi	0	0	0.0	0	0	2	12	6.0	13	0	: 0	0	0.0	0	0 :	0	0	0.0	0	0 :	0	0	0.0	0	0 :		(Inactive	e)	
9/19 Buf	0	0	0.0	0	0	1	10	10.0	10	0	: 0	0	0.0	0	0 :		(Ir	nactive)	:	0	0	0.0	0	0 :		(Inactive	e)	
9/27 at Chi	0	0	0.0	0	0	: 4	27	6.8	10	0	: 2	20	10.0	10	0 :	0	0	0.0	0	0 :	0	0	0.0	0	0 :	0	0.0	0	0
10/3 Det	0	0	0.0	0	0	1	1	1.0	1	0	: 0	0	0.0	0	0 :	0	0	0.0	0	0 :	0	0	0.0	0	0	0	0.0	0	0
10/10 at Was	0	0	0.0	0	0	5	25	5.0	12	0	2	5	2.5	4	0	0	0	0.0	0	0	1	3	3.0	3	0	4	51 12.8	21	0
10/17 Mia						:					:				:					:					:				
10/24 Min						:					:				:					:					:				
10/31 at NY.						:					:				:					:					:				
11/7 Dal						:					:				:					:					:				
11/21 at Min						:					:				:					:					:				
11/28 at Atl						:					:				:					:					:				
12/5 SF						:					:				:					:					:				
12/12 at Det											:														•				
12/19 at NE						:					:				:					:					:				
12/26 NY(ì					:					:				:					:					:				
1/2 Chi						:					:				:					:					:				
SEASON	0	0	0.0	0	0	: 13	75	5.8	13	0	: 4	25	6.3	10	0 :	0	0	0.0	0	0 :	1	3	3.0	3	0:	4	51 12.8	21	0
CAREER	0	0	0.0	0	0	80	577	7.2	18	1_	: 18	115	6.4	15	4	20	128	6.4	13	_1:	1	3	3.0	3	0:	4	51 12.8	21	0

RECEIVING	Q.	Johnson																											
	No	Yds Avg	Lg	TD:	No	Yds	Avg	Lg	TD :	No	Yds	Avg	Lg	<u>TD</u>	No	Yds	Avg	Lg	TD :	No	Yds	Avg	Lg	<u>TD</u>	No	Yds /	۱vg	Lg TD)
9/12 at Phi		(Inactive)		:					:																:				
9/19 Buf	1	11 11.0	11	0:																									
9/27 at Chi	0	0.0	0	0:																					:				
10/3 Det		(Inactive))	:																					:				
10/10 at Was		(Inactive))	:																					:				
10/17 Mia		` '		:															:						:				
10/24 Min				:																					:				
10/31 at NYJ				:					:																:				
11/7 Dal				:					:										:						:				
11/21 at Min				:																					:				
11/28 at Atl				:																					:				
12/5 SF																									:				
12/12 at Det				:																					:				
12/19 at NE				:																					:				
12/26 NYG				:																					:				
1/2 Chi				:					:										:						:				
SEASON	1	11 11.0	11	0:																					:				_
CAREER	3	15 5.0	11	0:					:																:				

RUSHING	B.Jacks	on							J.I	K uhr	ı								Α.	Rod	gers							
	First Hal	lf		Se	cond	d Hal	lf		Fir	st H	alf			Se	con	d Ha	lf		Fir	rst H	alf			Se	cor	d Ha	lf	
	No Yds A	vg Lg	TD	No	Yds	Avg	Lg	TD :	No	Yds	Avg	Lg	TD	No	Yds	Avg	Lg	TD:	No	Yds	Avg	Lg	TD	No	Yds	Avg	Lg :	TD
9/12 at Phi	4 9	2.3 5	0	14	54	3.9	18	0	0	0	0.0	0	0	2	15	7.5	12	1:	2	12	6.0	7	0	3	-3	-1.0	0	0
9/19 Buf	9 26	2.9 6	1	2	3	1.5	0	0	3	9	3.0	4	0	6	27	4.5	12	0 :	1	12	12.0	12	0	4	8	2.0	9t	1
9/27 at Chi	3 -3 -	1.0 2	0	4	15	3.8	11	0 :	: 4	11	2.8	7	0	2	20	10.0	18	0 :	0	0	0.0	0	0	2	20	10.0	18	1
10/3 Det	5 20	4.0 11	0	4	13	3.3	14	0	2	5	2.5	4	0	7	34	4.9	8	0 :	1	5	5.0	5	0	2	15	7.5	16	0
10/10 at Was	3 74 2	4.7 71	0	7	41	5.9	15	0	2	5	2.5	5	0	1	7	7.0	7	0 :	1	0	0.0	0	0	3	30	10.0	15	0
10/17 Mia								;	:									:										
10/24 Min									:									:										
10/31 at NYJ									:									:										
11/7 Dal									:									:										
11/21 at Min								:	:									:										
11/28 at Atl									:									:										
12/5 SF								:	:									:										
12/12 at Det									:									:										
12/19 at NE									:									:										
12/26 NYG								:	:									:										
1/2 Chi									:									:										
SEASON	24 126	5.3 71	1	31	126	4.1	18	0	11	30	2.7	7	0	18	103	5.7	18	1:	5	29	5.8	12	0	14	70	5.0	17	2

INDIVIDUAL STATISTICS, OFFENSE

PASSING	,	۹.Rodو	gers																						
9/12 at Phi 9/19 Buf 9/27 at Chi 10/3 Det 10/10 at Was 10/17 Mia 10/24 Min 10/31 at NYJ 11/7 Dal	Att 22 16 23 9 25	First H <u>Com</u> 16 8 15 8 14	Pct 72.7 50.0 65.2 88.9	Yds 129 110 172 131 152	0/0 0/0 1/7	1 0 1 3	Lg 16 34 28 48 35	Int 1 0 1 0 0	Rtng 83.3 72.4 84.0 158.3 87.4			9 13 22 8 21	2 Cond	Half Pct 33.3 84.6 86.4 50.0 61.9	<u>Yds</u> 59 145 144 50 141		0/0 0/0 0/0 0/0 1/5 3/19	TD 1 2 0 0	Lg 32t 30t 20 15 34	Int 1 0 0 2 1	54 152 93 30	1.6			
11/21 at Min 11/28 at Atl 12/5 SF 12/12 at Det 12/19 at NE 12/26 NYG 1/2 Chi SEASON PASSING	95 N	61 M.Flyn	64.2 n	694	5/32	2 6	48	2	98.3			73	50	68.5	539) 4	1/24	3	34	4	80	0.8			
9/12 at Phi 9/19 Buf 9/27 at Chi 10/3 Det 10/10 at Was 10/17 Mia 10/24 Min 10/31 at NYJ 11/7 Dal 11/21 at Min 11/28 at Atl 12/5 SF 12/12 at Det 12/19 at NE 12/26 NYG		First H])])])])	Sk/Yd Did Not P Did Not P Did Not P Did Not P	lay) lay) lay) lay)	<u>Lg</u>	Int	Rtng			S Att	econd Com	Half Pct	Yds	Sk (Did N (Did N (Did N (Did N	lot Pla lot Pla lot Pla	y) y) y)	Lg	<u>Int</u>	Rtr	ng			
1/2 (111										:															
SEASON	0	0	0.0	0	0/0	0	0	0	0.0			0	0	0.0	0		0/0	0	0	0	C	0.0			
SEASON RECEIVIN	G D.Dri	ver	0.0					0	J.Fir	-		0					G.Je	ennir	ngs	0	С		cond	∐alf	
9/12 at Phi 9/19 Buf 9/27 at Chi 10/3 Det 10/10 at Was 10/17 Mia 10/24 Min 10/31 at NYJ 11/7 Dal 11/21 at Min 11/28 at Atl 12/5 SF 12/12 at Det 12/19 at NE 12/26 NYG 1/2 Chi	G D.Dri First No Yds 4 23 3 3 23 2 77 1 14	Half S Avg 3 1 10.3 3 7.7 7 38.5 4 14.0	Lg 7 13 10 48 14	TD ! 1 0 0 1 0 1 0	Secon No Yds 1 7 6 38 1 12 3 44	Add Hall Avg 7.0 7.0 6.3 12.0 14.7	f Lg 0 7t 11 12 34	TD 0 1 0 0 0 0 0 0 0 0	J.Fir First No Yo 3 2 2 6 4 6 4 3	Half 1s Avg 27 9.0 66 33.0 88 17.0 36 9.0 0 0.0	Lg 14 34 28 13t 0	TD 0 0 0 1 0	Secon No Yds 1 20 2 33 5 44 0 0	nd Ha <u>s Avg</u> 7 18.5 7 9.4 0 0.0 0 0.0	Lg 20 22 20 0 0	TD : 0 : 0 : 0 : 0 : 0 : 0 : 0 : 0 : 0 :	G.Je Firs No Y 4 1 2 1 1	ennii t Hal (ds <u>A</u> 50 1: -2 -: 18 ! 17 1: 8 :	ngs If vg 2.5 2.0 9.0 7.0	Lg 16 -2 11 17t 8	TD 0 0 1 1 0	Sec No 1 1 2 0 1 1 1	8 8 14 14	vg <u>L</u> 2.0 3: 3.0 2 0.0 3.0 1.0 1	2t 1 21 0 0 0 8 0 4 0
9/12 at Phi 9/19 Buf 9/27 at Chi 10/3 Det 10/10 at Was 10/17 Mia 10/24 Min 10/31 at NYJ 11/7 Dal 11/21 at Min 11/28 at Atl 12/5 SF 12/12 at Det 12/19 at NE 12/26 NYG 1/2 Chi SEASON	G D.Dri First No Yds 4 23 3 3 23 2 77 1 14	Half S Avg 3 5.8 1 10.3 3 7.7 7 38.5 4 14.0	Lg 7 13 10 48	TD ! 1 0 0 1 0 1 0	Secon No Yds 1 7 1 7 6 38 1 12	Add Hall Avg 7.0 7.0 6.3 12.0 14.7	f Lg 0 7t 11 12	TD 0 1 0 0 0 0 0 0 0 0	J.Fir First No You 3 2 2 6 4 6 4 3 0	Half 1s Avg 27 9.0 66 33.0 88 17.0 86 9.0 0 0.0	14 34 28 13t	TD 0 0 0	Secon No Yds 1 20 2 33 5 44 0 0	nd Ha	Lg 20 22 20 0 0	TD : 0 : 0 : 0 : 0 : 0 : 0	G.Jd Firs No Y 4 1 2 1 1 1	ennir t Hal ds A 50 1: -2 -: 18 ! 17 1 8	ngs If vg 2.5 2.0 9.0 9.0 1.0 1.1 1.1	Lg 16 -2 11 17t 8	TD 0 0 1 1 1	Sec No 1 1 2 0 1 1 1	7ds Av 32 32 38 19 0 0 8 8	vg <u>L</u> 2.0 3: 3.0 2 0.0 3.0 1.0 1	2t 1 21 0 0 0 8 0 4 0
9/12 at Phi 9/19 Buf 9/27 at Chi 10/3 Det 10/10 at Was 10/17 Mia 10/24 Min 10/31 at NYJ 11/7 Dal 11/21 at Min 11/28 at Atl 12/5 SF 12/12 at Det 12/19 at NE 12/26 NYG 1/2 Chi	13 166 G J.Jor First 14 23 3 3 3 23 2 7 7 1 1 1 4 4 1 1 1 1 1 1 1 1 1 1 1 1 1	Wer Half S Avg 3 5.8 1 10.3 3 7.7 7 38.5 4 14.0 Mes Half S Avg 0 5.0 4 4.0 6 13.0 6 13.0 6 13.0 6 16.3	Lg 7 7 13 10 48 14	TD ! 1 0 0 0 1 0 0 0 1 0	Secon No Yds 1 7 6 38 1 12 3 44 Secon No Yds 3 29 1 15 0 0	## Avg 0.0 14.0 14.7	34 f Lg 0 7t 11 12 34 f Lg 0 30t 14 15 0	TD 0 1 0 0 0 0 0 0 0 0 0 0 0 0 0 0 0 0 0	J.Fir First No Yc 4 (4 (5 0 0 0 0 0 0 0 0 0 0 0 0 0 0 0 0 0 0	Half ds Avg 27 9.0 66 33.0 68 17.0 68 9.0 70 0.0 69 0 60 0.0 60 0.0 61 0.0 62 0.0 63 0.0 64 0.0 65 0.0 66 0.0 66 0.0 67 0.0 68 0.0 68 0.0 68 0.0 69 0.0 60 0.0	14 34 28 13t 0	TD 0 0 0 1 0 0 1 1 0	Secon No Yds 1	nd Ha 2 Avg 3 20.0 7 18.5 7 9.4 0 0.0 0 0.0 0 0.0	22 20 22 20 0 0 0	TD : 0 : 0 : 0 : 0 : 0 : 0 : 0 : 0 : 0 :	G.Jd Firs No Y 4 1 2 1 1 1 1 1 1 1 1 1 1 1 1 1 1 1 1 1	91 10 91 10 91 10 91 10	ngs if vg 2.5 2.0 9.0 7.0 1 8.0 0 0 0.0 8.5 2.5 0 9.0 7.0 1 1 1 1 1 1 1 1 1 1 1 1 1 1 1 1 1 1 1	Lg 16 -2 11 17t 8	TD 0 0 1 1 0	Sec. No. 1 1 2 0 1 1 1 1 1 1 1 1 1 1 1 1 1 1 1 1	Yes Cond C	vg L 2.0 3: 3.0 2 3.0 2 3.0 1 4.0 1 Half vg L 0.0 1 6.0 0.0 1 6.0 0.0 1	2t 1 21 0 0 0 0 8 0 4 0

INDIVIDUAL STATISTICS, DEFENSE

Name																												
STATE PART STATE	-				<u> </u>			•										. =-										
SCAT 1		5		0-0 0-0	0:	0	0	0-0	0-0		3	1 0-0	0-0	0	1	0 0	-0 0-0	0	: 6		0-0	0-0	0 :	4	0	0-0	0-0	0
103 Maria										0 :																		
1077 Miles	10/3 Det	9	3	0-0 0-0		0	1	0-0	0-0	0 :	2	1 0-0	0-0	0	3	2 0	-0 0-0	2		(1	nactive	e)		3	0	0-0	0-0	2
1931 al NVJ 177 Interest 1931 al NVJ 178 Interest 1931 al NVJ 179 Interest Inter			(Inact	ve)	:	10	3	1-8	0-0	1 :		Injured	Reserve	!)	: 0	0 0	-0 0-0) ()	:	(1	nactive	2)	:	0	3	0-0	0-0	2
1177 128 Miles 128 1															:													
11/20 11/20	11/7 Dal																											
1212 at Det					:					:					:				:				i					
1279 at Microsophy Micros										:																		
	12/19 at NE																						:					
Cartest Total To	1/2 Chi																											
C C C C C C C C C C					•					•					•				:									
VI	JANUEL II	102	011 1010 1	0010 0 111		-10						0 0 0	, , , ,					, 10		100	110 00			000	101		11 410	
919 Bul 3 2 177 0-0 0 4 5 0-0 0-0 0 (Injured Reserve)	(le lm4	pp :				lm4 F	an :				DD.			اد اما				CI.	lm4	pp :				lm4	DD.
927 at Chi 1 0 1 7 7 0 0 0		1	1 1-	0-0	0 :	4	1	0-0	0-0	0 :				0	: 0	0 0	0-0	0 0	: 0	0	0-0	0-0	0 :	0	0	0-0	0-0	0
1010 at Was 1 0 0 0 0 3 3 0 0 0 0						4				0 :									: 0				0 :					
1017 Mila Mi																												
1031 at NV3 1177 Dal 1127 at Min 1128 at Al 128 at Min 1128 at Min	10/17 Mia	•			i	Ü	Ü			Ě	,	,		,	•				: -			0 0	:					Ü
11/21 at Min	10/31 at NYJ									i					:								i					
12/2 27 28 12/2 28 18 12/2 28 18 14 24 0.0 0 11 10 0.0 0					i					i					:				:				i					
12/12 at Det 12/12 at Ne 12/12 at Ne 12/12 at Ne 12/12 at Ne 160 95 25-197 1-4 22 34 18 425 0-0 0 18 19 0-0 0-0 0 375 154 85-81 6-95 203 2 1 0-0 0-0 0 1 43 1710-53 1-15 7															:													
1226 NYG	12/12 at Det				:					i					:				:				i					
SEASON 9 4 4-24 0-0 0 11 10 0-0 0-0 0 0 18 19 0-0 0-0 0 28 9 0-0 1-12 2 2 1 0-0 0-0 0 0 1 1 1 0-0 1-15 1 CAREER 150 95 25-197 1-4 22 34 18 4-25 0-9 0 18 19 0-9 0-0 0 355-154 8-5-6 8-5 203 2 1 0-0 0-0 0 0 1 1 1 0-0 1-15 1 7 7 8 8 1 1 1 1 0-0 1-15 1 1 1 1 0-0 1 1 1 1 1 0-0 1-15 1 1 1 1 0-0 1 1 1 1 1 0-0 1 1 1 1 1 0-0 1 1 1 1	12/26 NYG														:								:					
C.Matthews		9	4 4-2	4 0-0	0:	11	10	0-0	0-0	0 :	0	0 0-0	0-0	0	: : 28	9 0	-0 1-12	2 2	: : 2	1	0-0	0-0	0:	1	1	0-0	1-15	1
No column No c	CAREER	160	95 25-19	7 1-4	22	34	18	4-25	0-0	0 :	18	19 0-0	0-0	0	375 1	54 8.5-	61 6-95	203	. 2	1	0-0	0-0	1:	43	17 10	0-63	1-15	7_
No column No c																												
9/19		C.Mat	thews			М.М	Neal				C.F	epral	1		R.Pi	ickett			B.I	Popp	oinga	l		B.R	aii			
10/3 Det 3 1 1.4 0-0 0 0 0 0 0 0 0 0 0 0 0 0 0 0 0 0 0		UT		<u>Sk</u> <u>In</u>	<u>t</u> <u>PD</u>	UT	Α	Sk	<u>Int</u> <u>F</u>	PD :		•		<u>PD</u> ∩			k In	<u>t</u> <u>PD</u>	UT	Α .	Sk	<u>Int</u>		<u>UT</u>	-	<u>Sk</u>	<u>Int</u>	<u>PD</u>
10/17 Mila 10/24 Miln 10/31 at NYJ 11/77 Dal 11/17 at Miln 11/128 at Atl 12/26 NYG	9/12 at Phi 9/19 Buf	<u>UT</u> 8 4	A 1 3 3 3	-11 0-0 -33 0-0	0 1:	<u>UT</u>	<u>A</u> (In (In	active)		<u>PD</u> :	<u>UT</u> 0	A SI 0 0-0 0 0-0	<u>Int</u> 0 0-0 0 0-0	0	<u>UT</u> 2 3	A S 2 0 2 0	6 <u>k In</u> -0 0-0 -0 0-0	0 0	UT 1	A 0 2	Sk 0-0 0-0	<u>Int</u> 0-0 0-0	0 :	UT 1 1	A 2 2	0-0	0-0	0
10/31 at NYJ 11/7 Dal 11/21 at Min 11/28 at AtI 11/21 at Det 12/5 SF 12/12 at Det 12/26 NYG 9/12 Chi SEASON 23 8 8.5-53.5 0-0 1 2 3 1-9 0-0 0 25 16 1-1 0-0 2 350 358 8.5-43.5 0-0 31 172 93 5-36 2-21 8 30 23 3.5-22.5 0-0 0 CAREER 65 24 18.5-116.5 0-0 7 2 3 1-9 0-0 0 25 16 1-1 0-0 2 350 358 8.5-43.5 0-0 31 172 93 5-36 2-21 8 30 23 3.5-22.5 0-0 0 SS.Shields B.Underwood T.Williams C.Wilson C.Woodson J.Wynn 9/12 at Phi 1 2 0-0 0-0 0 0 0 (Inactive) 4 1 0-0 0-0 0 0 5 0 0-0 0-0 0 1 1 0 0-0 0-0 0 5 0 0-0 0-0 0 1 0 0-0 0-0 0 0 0 0 0 0-0 0-	9/12 at Phi 9/19 Buf 9/27 at Chi	UT 8 4 3 3	A 3 3 2 1	-11 0-0 -33 0-0 0-0 0-0 1-4 0-0	0 1: 0 0: 0 0:	UT 0	<u>A</u> (In (In (In	active) active) 0-0	0-0	0	<u>UT</u> 0	A SI 0 0-0 0 0-0 (Inac	int 0-0 0-0 0-0 tive)	0	2 3 1 3	A 2 0. 2 0. 3 0. 1 0.	ik <u>In</u> -0 0-0 -0 0-0 -0 0-0	0 0 0 0 1	1 1 0 0	A 0 2 0 2	Sk 0-0 0-0 0-0 0-0	<u>Int</u> 0-0 0-0 0-0	0 : 0 : 0 : 0 :	UT 1 1 0 1	A 2 2 3 1	0-0 0-0 1-9	0-0 0-0 0-0	0
11/21 at Min 11/22 at Atl 12/5 SF 12/12 at Det 12/12 at Det 12/12 at Det 12/13 at NE 12/26 NYG 1/2 SEASON 23 8 8.5-53.5 0-0 1 2 3 1-9 0-0 0 25 16 1-1 0-0 2 350 358 85-13.5 0-0 31 172 93 5-36 2-21 8 30 23 35-22.5 0-0 1 S.Shields B.Underwood T.Williams C.Williams	9/12 at Phi 9/19 Buf 9/27 at Chi 10/3 Det 10/10 at Was	UT 8 4 3 3	A 3 3 2 1	-11 0-0 -33 0-0 0-0 0-0 1-4 0-0	0 1: 0 0: 0 0: 0 0:	UT 0	<u>A</u> (In (In 0	active) active) 0-0	0-0	0	UT 0 0	A SI 0 0-0 0 0-0 (Inac	int 0 0-0 0 0-0 tive)	0	2 3 1 3	A 2 0. 2 0. 3 0. 1 0.	ik <u>In</u> -0 0-0 -0 0-0 -0 0-0	0 0 0 0 0 1 0 0	1 1 0 0	A 0 2 0 2	Sk 0-0 0-0 0-0 0-0	<u>Int</u> 0-0 0-0 0-0 0-0	0 : 0 : 0 : 0 :	UT 1 1 0 1	A 2 2 3 1	0-0 0-0 1-9	0-0 0-0 0-0	0 0 0
11/28 at Alti Det 12/15 SF 12/12 at Det 12/15 at NE 12/16 NYG 1/2 Chi SCASON 23 8 8.553.5 0-0 1 2 3 1-9 0-0 0 0 2 5 16 1-1 0-0 2 350 358 8.543.5 0-0 31 172 93 5-36 2-21 8 30 23 3.522.5 0-0 1 2 5 16 1-1 0-0 0-0 3 3 1 1 1 1 0-0 0-0 0 0 1 1 1 1 1 0-0 0-0 0	9/12 at Phi 9/19 Buf 9/27 at Chi 10/3 Det 10/10 at Was 10/17 Mia 10/24 Min	UT 8 4 3 3	A 3 3 2 1	-11 0-0 -33 0-0 0-0 0-0 1-4 0-0	0 1: 0 0: 0 0: 0 0:	UT 0	<u>A</u> (In (In 0	active) active) 0-0	0-0	0	UT 0 0	A SI 0 0-0 0 0-0 (Inac	int 0 0-0 0 0-0 tive)	0	2 3 1 3	A 2 0. 2 0. 3 0. 1 0.	ik <u>In</u> -0 0-0 -0 0-0 -0 0-0	0 0 0 0 0 1 0 0	1 1 0 0	A 0 2 0 2	Sk 0-0 0-0 0-0 0-0	<u>Int</u> 0-0 0-0 0-0 0-0	0 : 0 : 0 : 0 :	UT 1 1 0 1	A 2 2 3 1	0-0 0-0 1-9	0-0 0-0 0-0	0 0 0
12/19 at NFG 12/21 12/21 12/22	9/12 at Phi 9/19 Buf 9/27 at Chi 10/3 Det 10/10 at Was 10/17 Mia 10/24 Min 10/31 at NYJ 11/7 Dal	UT 8 4 3 3	A 3 3 2 1	-11 0-0 -33 0-0 0-0 0-0 1-4 0-0	0 1: 0 0: 0 0: 0 0:	UT 0	<u>A</u> (In (In 0	active) active) 0-0	0-0	0	UT 0 0	A SI 0 0-0 0 0-0 (Inac	int 0 0-0 0 0-0 tive)	0	2 3 1 3	A 2 0. 2 0. 3 0. 1 0.	ik <u>In</u> -0 0-0 -0 0-0 -0 0-0	0 0 0 0 0 1 0 0	1 1 0 0	A 0 2 0 2	Sk 0-0 0-0 0-0 0-0	<u>Int</u> 0-0 0-0 0-0 0-0	0 : 0 : 0 : 0 :	UT 1 1 0 1	A 2 2 3 1	0-0 0-0 1-9	0-0 0-0 0-0	0 0 0
12/2	9/12 at Phi 9/19 Buf 9/27 at Chi 10/3 Det 10/10 at Was 10/17 Mia 10/24 Min 10/24 Min 11/7 Dal 11/7 Dal 11/21 at Min 11/28 at Atl	UT 8 4 3 3	A 3 3 2 1	-11 0-0 -33 0-0 0-0 0-0 1-4 0-0	0 1: 0 0: 0 0: 0 0:	UT 0	<u>A</u> (In (In 0	active) active) 0-0	0-0	0	UT 0 0	A SI 0 0-0 0 0-0 (Inac	int 0 0-0 0 0-0 tive)	0	2 3 1 3	A 2 0. 2 0. 3 0. 1 0.	ik <u>In</u> -0 0-0 -0 0-0 -0 0-0	0 0 0 0 0 1 0 0	1 1 0 0	A 0 2 0 2	Sk 0-0 0-0 0-0 0-0	<u>Int</u> 0-0 0-0 0-0 0-0	0 : 0 : 0 : 0 :	UT 1 1 0 1	A 2 2 3 1	0-0 0-0 1-9	0-0 0-0 0-0	0 0 0
1/2	9/12 at Phi 9/19 Buf 9/27 at Chi 10/3 Det 10/10 at Was 10/17 Mia 10/24 Min 10/31 at NYJ 11/7 Dal 11/21 at Min 11/28 at Atl 12/5 SF	UT 8 4 3 3	A 3 3 2 1	-11 0-0 -33 0-0 0-0 0-0 1-4 0-0	0 1: 0 0: 0 0: 0 0:	UT 0	<u>A</u> (In (In 0	active) active) 0-0	0-0	0	UT 0 0	A SI 0 0-0 0 0-0 (Inac	int 0 0-0 0 0-0 tive)	0	2 3 1 3	A 2 0. 2 0. 3 0. 1 0.	ik <u>In</u> -0 0-0 -0 0-0 -0 0-0	0 0 0 0 0 1 0 0	1 1 0 0	A 0 2 0 2	Sk 0-0 0-0 0-0 0-0	<u>Int</u> 0-0 0-0 0-0 0-0	0 : 0 : 0 : 0 :	UT 1 1 0 1	A 2 2 3 1	0-0 0-0 1-9	0-0 0-0 0-0	0 0 0
Carrier Carr	9/12 at Phi 9/19 Buf 9/27 at Chi 10/3 Det 10/10 at Was 10/17 Mia 10/24 Min 10/31 at NYJ 11/7 Dal 11/21 at Min 11/28 at Atl 12/5 SF 12/12 at Det 12/19 at NE	<u>UT</u> 8 4 3 3 5	A 3 3 2 1	-11 0-0 -33 0-0 0-0 0-0 1-4 0-0	0 1: 0 0: 0 0: 0 0:	UT 0	<u>A</u> (In (In 0	active) active) 0-0	0-0	0	UT 0 0	A SI 0 0-0 0 0-0 (Inac	int 0 0-0 0 0-0 tive)	0	2 3 1 3	A 2 0. 2 0. 3 0. 1 0.	ik <u>In</u> -0 0-0 -0 0-0 -0 0-0	0 0 0 0 0 1 0 0	1 1 0 0	A 0 2 0 2	Sk 0-0 0-0 0-0 0-0	<u>Int</u> 0-0 0-0 0-0 0-0	0 : 0 : 0 : 0 :	UT 1 1 0 1	A 2 2 3 1	0-0 0-0 1-9	0-0 0-0 0-0	0 0 0
1	9/12 at Phi 9/19 Buf 9/27 at Chi 10/3 Det 10/10 at Was 10/17 Mia 10/24 Min 10/31 at NYJ 11/7 Dal 11/21 at Min 11/28 at Atl 12/5 SF 12/12 at Det 12/19 at NE 12/26 NYG	UT 8 4 3 3 5	A 1 3 3 2 1 1 1.5-	-11 0-(-33 0-(0-0 0-(1-4 0-(5.5 0-(0 1: 0 0: 0 0: 0 0:	0 2	(In (In 0) 3	active) active) 0-0 1-9	0-0 0-0	0	<u>UT</u> 0 0 1	A SH 0 0-0 0 0-0 (Inac (Inac 4 0-0	k Int 0 0-0 0 0-0 tive) tive) 0 0-0	0 0	<u>UT</u> 2 3 1 3 0	A S 0 0 0 0 0 0 0 0 0 0 0 0 0 0 0 0 0 0	6k In: -0 0-((-0 0-(-0 0-(-0 0-((-0 0-((-0 0-((-0 0-((-0 0-(((-0 0-(((((((((((((-	0 0 0 0 1 1 0 0	<u>UT</u> 1 0 0 5	A 0 2 0 2 0 0	Sk 0-0 0-0 0-0 0-0 1-9	Int 0-0 0-0 0-0 0-0 0-0	0 0 0 0	UT 1 1 0 1 3	<u>A</u> 2 2 3 1 3	0-0 0-0 1-9 .5-3.5	0-0 0-0 0-0 0-0	0 0 0
1	9/12 at Phi 9/19 Buf 9/27 at Chi 10/3 Det 10/10 at Was 10/17 Mia 10/24 Min 10/31 at NYJ 11/7 Dal 11/21 at Min 11/28 at Atl 12/5 SF 12/12 at Det 12/19 at NE 12/26 NYG 1/2 Chi	UT 8 4 3 3 5 5	A 1 3 3 3 2 1 1 1.5-	-11 0-(-33 0-(0-0 0-(1-4 0-(5.5 0-(0 1: 0 0: 0 0: 0 0: 0 0:	0 2	(In (In 0) 3	active) active) 0-0 1-9	0-0 0-0	0 0	UT 0 0 1	A SH 0 0-0 0 0-0 (Inac (Inac 4 0-0 0 0 0 0 0 0 0 0 0 0 0 0 0 0 0 0 0	k Int 0 0-0 0 0-0 tive) tive) 0 0-0	1	<u>UT</u> 2 3 1 3 0	8 0	6k In: -0 0-((-0 0-(-0 0-((-0 0-((-0 0-((-0 0-((-0 0-(((((((((((((-	0 0 0 0 1 1 0 0 0 0	UT 1 1 0 0 5	A 0 2 0 2 0 0 4	Sk 0-0 0-0 0-0 0-0 1-9	0-0 0-0 0-0 0-0 0-0 0-0	0 0 0 0 0	UT 1 1 0 1 3	<u>A</u> 2 2 3 1 3	0-0 0-0 1-9 .5-3.5	0-0 0-0 0-0 0-0	0 0 0
9/19 Buf 2 0 0-0 0-0 0 (Inactive)	9/12 at Phi 9/19 Buf 9/27 at Chi 10/3 Det 10/10 at Was 10/17 Mia 10/24 Min 10/31 at NYJ 11/7 Dal 11/21 at Min 11/28 at Atl 12/5 SF 12/12 at Det 12/19 at NEG 12/26 NYG 1/2 Chi SEASON CAREER	UT 8 4 3 3 5 5 5	A 1 3 3 2 1 1 1.5-	-11 0-(-33 0-(0-0 0-(1-4 0-(5.5 0-(0 1: 0 0: 0 0: 0 0: 0 0:	0 2	(In	1-9 1-9	0-0 0-0	0 0	1 25	A SI 0 0-0 0 0-0 (Inac (Inac 4 0-0 0-0 0-0 0-0 0-0 0-0 0-0 0-0 0-0 0	Int 0-0 0-0 1 1 1 1 1 1 1 1 1	1	9 3350 350	A S O O O O O O O O O O O O O O O O O O	6k In: -0 0-((-0 0-(-0 0-((-0 0-((-0 0-((-0 0-((-0 0-(((((((((((((-	0 0 0 0 1 1 0 0 0 0	1 1 0 0 5 5 7 7 172	A 0 2 0 2 0 2 0 0 0	Sk 0-0 0-0 0-0 0-0 0-0 1-9	0-0 0-0 0-0 0-0 0-0 0-0 0-0	0 0 0 0 0	UT 1 1 0 1 3 3 3 3 3 3 3 3 3 5 6 6 30	A 2 2 3 1 3 3 1 23 3 5	0-0 0-0 1-9 .5-3.5 2.5-21.5 3.5-22.5	0-0 0-0 0-0 0-0	0 0 0
10/3 Det (Inactive) 0 0 0-0 0-0 0 0 2 0 0-0 0-0 3 0 0 0-0 0-0 0 0 11 3 0-0 1-48 3 (Inactive) 10/10 at Was (Inactive) 0 0 0 0-0 0-0 0 0 1 1 0-0 1-64 1 0 0 0 0-0 0-0 0 0 5 2 0-0 0-0 1 (Inactive) 10/17 Mia 10/24 Min 10/31 at NYJ 11/7 Dal 11/21 at Min 11/21 at Min 11/21 at Det 12/5 SF 12/12 at Det 12/19 at NE 12/26 NYG 1/2 Chi SEASON 3 3 0-0 0-0 0 (Inactive) 15 2 1-5 1-64 7 1 0 0-0 0-0 0 29 7 0-0 1-48 5 0 1 0-0 0-0 0 0	9/12 at Phi 9/19 Buf 9/27 at Chi 10/3 Det 10/10 at Was 10/17 Mia 10/24 Min 10/31 at NYJ 11/7 Dal 11/21 at Min 11/28 at Atl 12/5 SF 12/12 at Det 12/19 at NE 12/26 NYG 1/2 Chi SEASON CAREER	23 65 S.Shie	A 1 3 3 2 1 1 1.5-	-11 0-(- -33 0-(- 0-0 0-(- 1-4 0-(- 5.5 0-(- 53.5 0-(- 6 Int.	0 1 1 0 0 0 0 0 0 0 0 0 0 0 0 0 0 0 0 0	0 2 2 2 B.L	A (In	1-9 1-9	0-0 0-0 0-0	0 0 0	1 25 T.W	A SI 0 0-0 0 0 0 0 0 0 0 0 0 0 0 0 0 0 0 0	Int 0-0 0-0 0-0 0-0 0-0 0-0 0-0 0-0 0 0	0 0 1	9 350 350	A S O O O O O O O O O O O O O O O O O O	6k In: -0 0-(-0	0 0 0 0 1 0 0 0 0 0 0 0 0 0 0 0 0 0 0 0	UT 1 1 0 0 5 5 7 7 172 C.1	A 0 2 0 2 0 2 0 2 0 0 2 0 0 0 0 0 0 0 0	Sk 0-0 0-0 0-0 0-0 0-0 1-9	0-0 0-0 0-0 0-0 0-0 0-0 0-0 0-0	0 : 0 : 0 : 0 : 0 : 0 : 0 : 0 : 0 : 0 :	UT 1 1 0 1 3 3 3 3 J.W	11 : 23 : 2 : 2 : 2 : 2 : 2 : 2 : 2 : 2 :	0-0 0-0 1-9 .5-3.5 2.5-21.5 3.5-22.5	0-0 0-0 0-0 0-0 0-0	0 0 0 0
10/17 Mia 10/24 Min 10/31 at NYJ 11/7 Dal 11/17 Dal 11/121 at Min 11/28 at Atl 12/5 SF 12/12 at Det 12/19 at NE 12/26 NYG 1/2 Chi SEASON 3 3 0-0 0-0 0 (Inactive) 15 2 1-5 1-64 7 1 0 0-0 0-0 0 29 7 0-0 1-48 5 0 1 0-0 0-0 0	9/12 at Phi 9/19 Buf 9/27 at Chi 10/3 Det 10/10 at Was 10/17 Mia 10/24 Min 10/31 at NYJ 11/7 Dal 11/21 at Min 11/28 at Atl 12/5 SF 12/12 at Det 12/19 at NE 12/26 NYG 1/2 Chi SEASON CAREER	23 65 S.Shio	A 1 3 3 2 1 1 1.5- 8 8.5-5- 24 18.5-1 elds A 5 0 0 0-	-11 0-(- -33 0-(0-0) 0-(- 0-0) 0-(- 1-4 0-(1	PD 0 0	0 2 2 2 B.U	(In	active) 0-0 1-9 1-9 rwoo Sk active) active)	0-0 0-0 0-0 0-0 0-0	0 0 0 0	1 25 T.W UT 1 4	4 0-0 4 0-1 //illian A SH //illian A SH //illian A O-0 0 0-0 0 0-0 0 0-0	Int 0	0 0 1 1 2 PD 3 0	9 350 350 350 1	A S 0 0 0 0 0 0 0 0 0 0 0 0 0 0 0 0 0 0	ik In O-C-C-C-C-C-C-C-C-C-C-C-C-C-C-C-C-C-C-C	0 0 0 0 0 0 0 0 0 0 0 0 0 0 0 0 0 0 0	7 10 0 5 5 7 172 C.N UT 4 5	4 93 Wood 1 0	5k 0-0 0-0 0-0 0-0 0-0 1-9 5-36 dson 5k 0-0 0-0	0-0 0-0 0-0 0-0 0-0 0-0 0-0 0-0 2-21	0 0 0 0 0 0 0 0 0 0 0 0 0 0 0 0 0 0 0	0 1 3 3 J.W UT 0	11 : 3 : 1 : 23 : 1 : 23 : 1 : 23 : 1 : 23 : 1 : 24 : 24 : 24 : 24 : 24 : 24 : 24	0-0 0-0 1-9 .5-3.5	0-0 0-0 0-0 0-0 0-0 0-0	0 0 0 0 1 1
10/24 Min 10/31 at NYJ 11/7 Dal 11/21 at Min 11/28 at Atl 12/5 SF 12/12 at Det 12/19 at NE 12/26 NYG 1/2 Chi SEASON 3 3 0-0 0-0 0 (Inactive) 15 2 1-5 1-64 7 1 0 0-0 0-0 0 29 7 0-0 1-48 5 0 1 0-0 0-0 0 0	9/12 at Phi 9/27 at Chi 10/3 Det 10/10 at Was 10/17 Mia 10/24 Min 10/31 at NYJ 11/7 Dal 11/21 at Min 11/28 at Atl 12/5 SF 12/12 at Det 12/19 at NE 12/26 NYG 1/2 SEASON CAREER 9/12 at Phi 9/19 Buf 9/27 at Chi 10/3 Det	23 65 S.Shie	8 8.5-1 1 1.5- 8 8.5-1 2 1 1.5- 1 1.6- 1 0 0 0 0 0 0 0 0 0 0 0 0 0 0 0 0 0 0 0	-11 0-(-33 0-(0-0) 0-(0-0) 0-(0-0) 0-(0-0) 0-(0-0) 0-0 (0-0) (ve)	PD 0 0	2 2 2 2 B.U UT	(In	1-9 1-9 1-9 0-0 Sk active) 0-0 0-0 0-0 0-0 0-0	0-0 0-0 0-0 0-0 0-0	0 0 0 0	1 25 T.W UT 1 4 7 2	4 0-0 (Inac 4 0-0	Int 0-0 0-0 0-0 0-0 0-0	0 0 1 1 2 PD 3 0 0 0 3	9 350 33 C.Wi	A S 0 0 0 0 0 0 0 0 0 0 0 0 0 0 0 0 0 0	ik In O-(0 0 0 0 0 0 0 0 0 0 0 0 0 0 0 0 0 0 0	77 172 C.I UT 4 5 5 4 11 11	4 93 0 1 0 1 3	1-9 5-36 Sk 0-0 0-0 1-9	0-0 0-0 0-0 0-0 0-0 0-0 0-0 0-0 1-48	0 0 0 0 0 0 0 0 0 0 0 0 0 0 0 0 0 0 0	6 30 J.W UT 0	11 : 23 : 3 : 1 : 23 : 1 : 1 : 23 : 1 : 23 : 1 : 23 : 1 : 23 : 1 : 23 : 23	0-0 0-0 1-9 .5-3.5 22.5-21.5 3.5-22.5 1 Sk with te 0-0 0-0 nactive	0-0 0-0 0-0 0-0 0-0 0-0 0-0 0-0 0-0 0-0	0 0 0 0 1 1
11/7 Dal 11/21 at Min 11/28 at Atl 11/25 SF 12/12 at Det 12/12 at NE 12/12 at NF 12/12 by NF 12/12 chi SEASON 3 3 0-0 0-0 0 (Inactive) 15 2 1-5 1-64 7 1 0 0-0 0-0 0 29 7 0-0 1-48 5 0 1 0-0 0-0 0-0 0-0 0-0 0-0 0-0 0-0 0-0	9/12 at Phi 9/19 at Chi 10/3 Det 10/10 at Was 10/17 Mia 10/24 Min 10/31 at NYJ 11/7 Dal 11/21 at Min 11/28 at Atl 12/5 SF 12/12 at Det 12/19 at NE 12/26 NYG 1/2 Chi SEASON CAREER 9/12 at Phi 9/19 Buf 9/27 at Chi 10/3 Det 10/10 at Was	23 65 S.Shie	8 8.5-1 1 1.5- 8 8.5-1 2 1 1.5- 1 1.6- 1 0 0 0 0 0 0 0 0 0 0 0 0 0 0 0 0 0 0 0	-11 0-(-33 0-(0-0) 0-(0-0) 0-(0-0) 0-(0-0) 0-(0-0) 0-0 (0-0) (ve)	PD 0 0	2 2 2 2 B.U UT	(In	1-9 1-9 1-9 0-0 Sk active) 0-0 0-0 0-0 0-0 0-0	0-0 0-0 0-0 0-0 0-0	0 0 0 0	1 25 T.W UT 1 4 7 2	4 0-0 (Inac 4 0-0	Int 0-0 0-0 0-0 0-0 0-0	0 0 1 1 2 PD 3 0 0 0 3	9 350 33 C.Wi	A S 0 0 0 0 0 0 0 0 0 0 0 0 0 0 0 0 0 0	ik In O-(0 0 0 0 0 0 0 0 0 0 0 0 0 0 0 0 0 0 0	77 172 C.I UT 4 5 5 4 11 11	4 93 0 1 0 1 3	1-9 5-36 Sk 0-0 0-0 1-9	0-0 0-0 0-0 0-0 0-0 0-0 0-0 0-0 1-48	0 0 0 0 0 0 0 0 0 0 0 0 0 0 0 0 0 0 0	6 30 J.W UT 0	11 : 23 : 3 : 1 : 23 : 1 : 1 : 23 : 1 : 23 : 1 : 23 : 1 : 23 : 1 : 23 : 23	0-0 0-0 1-9 .5-3.5 22.5-21.5 3.5-22.5 1 Sk with te 0-0 0-0 nactive	0-0 0-0 0-0 0-0 0-0 0-0 0-0 0-0 0-0 0-0	0 0 0 0 1 1
11/28 at Atl 12/5 SF 12/12 at Det 12/19 at NE 12/26 NYG 1/2 Chi SEASON 3 3 0-0 0-0 0 (Inactive) 15 2 1-5 1-64 7 1 0 0-0 0-0 0 29 7 0-0 1-48 5 0 1 0-0 0-0 0	9/12 at Phi 9/27 at Chi 10/3 Det 10/10 at Was 10/17 Mia 10/24 Min 10/31 at NYJ 11/7 Dal 11/21 at Min 11/28 at Atl 12/5 SF 12/12 at Det 12/19 at NYG 1/2 Chi SEASON CAREER Phi 9/12 at Phi 9/19 Buf 9/27 at Chi 10/3 Det 10/10 at Was 10/10 Was 10/24 Min	23 65 S.Shie	8 8.5-1 1 1.5- 8 8.5-1 2 1 1.5- 1 1.6- 1 0 0 0 0 0 0 0 0 0 0 0 0 0 0 0 0 0 0 0	-11 0-(-33 0-(0-0) 0-(0-0) 0-(0-0) 0-(0-0) 0-(0-0) 0-0 (0-0) (ve)	PD 0 0	2 2 2 2 B.U UT	(In	1-9 1-9 1-9 0-0 Sk active) 0-0 0-0 0-0 0-0 0-0	0-0 0-0 0-0 0-0 0-0	0 0 0 0	1 25 T.W UT 1 4 7 2	4 0-0 (Inac 4 0-0	Int 0-0 0-0 0-0 0-0 0-0	0 0 1 1 2 PD 3 0 0 0 3	9 350 33 C.Wi	A S 0 0 0 0 0 0 0 0 0 0 0 0 0 0 0 0 0 0	ik In O-(0 0 0 0 0 0 0 0 0 0 0 0 0 0 0 0 0 0 0	77 172 C.I UT 4 5 5 4 11 11	4 93 0 1 0 1 3	1-9 5-36 Sk 0-0 0-0 1-9	0-0 0-0 0-0 0-0 0-0 0-0 0-0 0-0 1-48	0 0 0 0 0 0 0 0 0 0 0 0 0 0 0 0 0 0 0	6 30 J.W UT 0	11 : 23 : 3 : 1 : 23 : 1 : 1 : 23 : 1 : 23 : 1 : 23 : 1 : 23 : 1 : 23 : 23	0-0 0-0 1-9 .5-3.5 22.5-21.5 3.5-22.5 1 Sk with te 0-0 0-0 nactive	0-0 0-0 0-0 0-0 0-0 0-0 0-0 0-0 0-0 0-0	0 0 0 0 1 1
12/12 at Det 12/19 at NE 12/26 NYG 1/2 Chi SEASON 3 3 0-0 0-0 0 (Inactive) 15 2 1-5 1-64 7 1 0 0-0 0-0 0 29 7 0-0 1-48 5 0 1 0-0 0-0 0	9/12 at Phi 9/19 at Chi 10/3 at Chi 10/10 at Was 10/17 Mia 10/24 Min 11/21 at Min 11/28 at Att 12/5 SF 12/12 at Det 12/19 at NE 12/26 NYG 1/2 Chi SEASON CAREER 9/12 at Phi 9/19 Buf 9/19 Buf 9/19 at Chi 10/3 at Was 10/17 Mia 10/24 Min 10/31 at NYJ 11/7 Dal	23 65 S.Shie UT 1 2 0	8 8.5-1 1 1.5- 8 8.5-1 2 1 1.5- 1 1.6- 1 0 0 0 0 0 0 0 0 0 0 0 0 0 0 0 0 0 0 0	-11 0-(-33 0-(0-0) 0-(0-0) 0-(0-0) 0-(0-0) 0-(0-0) 0-0 (0-0) (ve)	PD 0 0	2 2 2 2 B.U UT	(In	1-9 1-9 1-9 0-0 Sk active) 0-0 0-0 0-0 0-0 0-0	0-0 0-0 0-0 0-0 0-0	0 0 0 0	1 25 T.W UT 1 4 7 2	4 0-0 (Inac 4 0-0	Int 0-0 0-0 0-0 0-0 0-0	0 0 1 1 2 PD 3 0 0 0 3	9 350 33 C.Wi	A S 0 0 0 0 0 0 0 0 0 0 0 0 0 0 0 0 0 0	ik In O-(0 0 0 0 0 0 0 0 0 0 0 0 0 0 0 0 0 0 0	77 172 C.I UT 4 5 5 4 11 11	4 93 0 1 0 1 3	1-9 5-36 Sk 0-0 0-0 1-9	0-0 0-0 0-0 0-0 0-0 0-0 0-0 0-0 1-48	0 0 0 0 0 0 0 0 0 0 0 0 0 0 0 0 0 0 0	6 30 J.W UT 0	11 : 23 : 1 1 1 23 1 23 1 23 1 23 1 23 1 24 24 25 25 25 25 25 25	0-0 0-0 1-9 .5-3.5 22.5-21.5 3.5-22.5 1 Sk with te 0-0 0-0 nactive	0-0 0-0 0-0 0-0 0-0 0-0 0-0 0-0 0-0 0-0	0 0 0 0 1 1
12/19 at NE 12/26 NYG 1/2 Chi SEASON 3 3 0-0 0-0 0 (Inactive) 15 2 1-5 1-64 7 1 0 0-0 0-0 0 29 7 0-0 1-48 5 0 1 0-0 0-0 0 0	9/12 at Phi 9/27 at Chi 10/3 Det 10/10 at Was 10/17 Mia 10/21 at Min 11/21 at Min 11/28 at Atl 12/5 SF 12/12 at Det 12/19 at NYG 1/2 Chi SEASON CAREER 9/12 at Phi 9/19 Buf 9/27 at Chi 10/3 Det 10/10 at Was 10/17 Mia 10/24 Min 10/31 at NYJ 11/7 Dal 11/21 at Min 11/28 at Atl	23 65 S.Shie UT 1 2 0	8 8.5-1 1 1.5- 8 8.5-1 2 1 1.5- 1 1.6- 1 0 0 0 0 0 0 0 0 0 0 0 0 0 0 0 0 0 0 0	-11 0-(-33 0-(0-0) 0-(0-0) 0-(0-0) 0-(0-0) 0-(0-0) 0-0 (0-0) (ve)	PD 0 0	2 2 2 2 B.U UT	(In	1-9 1-9 1-9 0-0 Sk active) 0-0 0-0 0-0 0-0 0-0	0-0 0-0 0-0 0-0 0-0	0 0 0 0	1 25 T.W UT 1 4 7 2	4 0-0 (Inac 4 0-0	Int 0-0 0-0 0-0 0-0 0-0	0 0 1 1 2 PD 3 0 0 0 3	9 350 33 C.Wi	A S 0 0 0 0 0 0 0 0 0 0 0 0 0 0 0 0 0 0	ik In O-(0 0 0 0 0 0 0 0 0 0 0 0 0 0 0 0 0 0 0	77 172 C.I UT 4 5 5 4 11 11	4 93 0 1 0 1 3	1-9 5-36 Sk 0-0 0-0 1-9	0-0 0-0 0-0 0-0 0-0 0-0 0-0 0-0 1-48	0 0 0 0 0 0 0 0 0 0 0 0 0 0 0 0 0 0 0	6 30 J.W UT 0	11 : 23 : 1 1 1 23 1 23 1 23 1 23 1 23 1 24 24 25 25 25 25 25 25	0-0 0-0 1-9 .5-3.5 22.5-21.5 3.5-22.5 Sk with te 0-0 0-0 nactive	0-0 0-0 0-0 0-0 0-0 0-0 0-0 0-0 0-0 0-0	0 0 0 0 1 1
1/2 Chi SEASON 3 3 0-0 0-0 0 (Inactive) 15 2 1-54 7 1 0 0-0 0-0 0 0 1-48 5 0 1 0-0 0-0	9/12 at Phi 9/27 at Chi 10/3 Det 10/10 at Was 10/17 Mia 10/24 Min 10/31 at NYJ 11/7 Dal 11/21 at Min 11/28 at Atl 12/5 SF 12/12 at Det 12/19 at NE 12/26 NYG CAREER 9/12 at Phi 9/19 Buf 9/27 at Chi 10/3 Det 10/10 at Was 10/10 at Was 10/17 Mia 10/24 Min 10/31 at NYJ 11/7 Dal 11/21 at Min 11/28 at Atl 11/21 at Min 11/28 at Atl 12/5 SF	23 65 S.Shie UT 1 2 0	8 8.5-1 1 1.5- 8 8.5-1 2 1 1.5- 1 1.6- 1 0 0 0 0 0 0 0 0 0 0 0 0 0 0 0 0 0 0 0	-11 0-(-33 0-(0-0) 0-(0-0) 0-(0-0) 0-(0-0) 0-(0-0) 0-0 (0-0) (ve)	PD 0 0	2 2 2 2 B.U UT	(In	1-9 1-9 1-9 0-0 Sk active) 0-0 0-0 0-0 0-0 0-0	0-0 0-0 0-0 0-0 0-0	0 0 0 0	1 25 T.W UT 1 4 7 2	4 0-0 (Inac 4 0-0	Int 0-0 0-0 0-0 0-0 0-0	0 0 1 1 2 PD 3 0 0 0 3	9 350 33 C.Wi	A S 0 0 0 0 0 0 0 0 0 0 0 0 0 0 0 0 0 0	ik In O-(0 0 0 0 0 0 0 0 0 0 0 0 0 0 0 0 0 0 0	77 172 C.I UT 4 5 5 4 11 11	4 93 0 1 0 1 3	1-9 5-36 Sk 0-0 0-0 1-9	0-0 0-0 0-0 0-0 0-0 0-0 0-0 0-0 1-48	0 0 0 0 0 0 0 0 0 0 0 0 0 0 0 0 0 0 0	6 30 J.W UT 0	11 : 23 : 1 1 1 23 1 23 1 23 1 23 1 23 1 24 24 25 25 25 25 25 25	0-0 0-0 1-9 .5-3.5 22.5-21.5 3.5-22.5 Sk with te 0-0 0-0 nactive	0-0 0-0 0-0 0-0 0-0 0-0 0-0 0-0 0-0 0-0	0 0 0 0 1 1
	9/12 at Phi 9/19 at Chi 10/3 Det 10/10 at Was 10/17 Mia 10/24 Min 11/28 at Att 12/5 SF 12/12 at Det 12/19 at RASAN CAREER 9/12 at Phi 9/19 Buf 10/31 at NYJ 11/7 Dal 11/17 Mia 10/10 at Was 10/17 Mia 10/24 Min 10/31 at NYJ 11/7 Dal 11/21 at Min 11/28 at Att 12/5 SF 12/12 at Det 12/19 at NE	23 65 S.Shio	8 8.5-1 1 1.5- 8 8.5-1 2 1 1.5- 1 1.6- 1 0 0 0 0 0 0 0 0 0 0 0 0 0 0 0 0 0 0 0	-11 0-(- -33 0-(0-0 0-(- 0-0 0-(- 1-4 0-(- 5.5 0-(- 5.5 0-(- 	PD 0 0	2 2 2 2 B.U UT	(In	1-9 1-9 1-9 0-0 Sk active) 0-0 0-0 0-0 0-0 0-0	0-0 0-0 0-0 0-0 0-0	0 0 0 0	1 25 T.W UT 1 4 7 2	4 0-0 (Inac 4 0-0	Int 0-0 0-0 0-0 0-0 0-0	0 0 1 1 2 PD 3 0 0 0 3	9 350 33 C.Wi	A S 0 0 0 0 0 0 0 0 0 0 0 0 0 0 0 0 0 0	ik In O-(0 0 0 0 0 0 0 0 0 0 0 0 0 0 0 0 0 0 0	77 172 C.I UT 4 5 5 4 11 11	4 93 0 1 0 1 3	1-9 5-36 Sk 0-0 0-0 1-9	0-0 0-0 0-0 0-0 0-0 0-0 0-0 0-0 1-48	0 0 0 0 0 0 0 0 0 0 0 0 0 0 0 0 0 0 0	6 30 J.W UT 0	11 : 23 : 1 1 1 23 1 23 1 23 1 23 1 23 1 24 24 25 25 25 25 25 25	0-0 0-0 1-9 .5-3.5 22.5-21.5 3.5-22.5 Sk with te 0-0 0-0 nactive	0-0 0-0 0-0 0-0 0-0 0-0 0-0 0-0 0-0 0-0	0 0 0 0 1 1
	9/12 at Phi 9/27 at Chi 10/3 Det 10/10 at Was 10/17 Mia 10/31 at NYJ 11/7 Dal 11/21 at Min 11/28 at Atl 12/5 SF 12/12 at Det 12/19 at NYG 10/31 at NYG 9/12 at Phi 9/19 Buf 9/27 at Chi 10/3 Det 10/10 at Was 10/10 at Was 10/10 at Was 10/17 Dal 11/21 at Min 11/24 Min 11/25 SF 12/12 at Det 11/21 at Min 11/24 Min 11/24 Atl 11/25 SF 12/12 at Det 12/19 at NYJ 11/7 Dal 11/21 at Min 11/28 at Atl 12/5 SF 12/12 at Det 12/19 at NYG 1/2 Chi	23 65 S.Shie UT 1 2 0	8 8.5-4 1 1.5- 8 8.5-4 24 18.5-1 elds A S C O O O (Inact (Inact (Inact)	-11 0-(-33 0-(0-0 0-(1-4 0-(5.5 0-(5.5 0-(16.5 0-(PD 0 0 0 0 0 0 0 0 0 0 0 0 0 0 0 0 0 0 0	0 2 2 2 B.LUT	(in (in 0) 3 3 3 3 3 3 3 3 3 3 3 3 3 3 3 3 3 3	1-9 1-9 1-9 1-9 1-9 1-9 1-9 1-9	0-0 0-0 0-0 0-0 d Int <u>F</u>	0 0 0 0	1 25 T.W UT 1 4 7 2 1	4 0-0 (Inac 4 0-0)	Int 0-0 0-0 1 0-0 0-0 0-0	0 0 1 1 2 PPD 3 0 0 3 1	9 3 0 0 3 0 0 350 3 550 3 0 0 0 0	A S 0 0 0 0 0 0 0 0 0 0 0 0 0 0 0 0 0 0	ik In O-(0 0 0 0 0 0 0 0 0 0 0 0 0 0 0 0 0 0 0	7 172 CC.1 115 5 4 111 5	4 93 Wood 1 1 3 2	5-k 0-0 0-0 0-0 0-0 1-9 5-36 dson Sk 0-0 0-0 0-0 0-0 0-0	0-0 0-0 0-0 0-0 0-0 0-0 0-0 0-0 2-21 Int 0-0 0-0 0-0 0-0	0 0 0 0 0 0 8	UT 1 1 1 0 0 1 3 3 3 UT 0 0 0	A 2 2 3 1 3 3 1 3 3 2 2 3 1 3 3 2 2 3 1 3 3 2 2 3 1 3 3 2 2 3 1 3 3 2 2 3 1 3 3 2 3 2	0-0 0-0 1-9 .5-3.5 2.5-21.5 3.5-22.5 Sk with te 0-0 0-0 nactive	0-0 0-0 0-0 0-0 0-0 0-0 1nt am) 0-0 0-0 0-0	0 0 0 0 1

INDIVIDUAL STATISTICS, DEFENSE

		F.Zc	mb	0											
		<u>UT</u>	<u>A</u>	<u>Sk</u>	<u>Int</u>	PD :	<u>UT</u>	<u>A</u>	<u>Sk</u>	<u>Int</u>	<u>PD</u>	<u>UT</u>	<u>A</u>	<u>Sk</u>	Int PD
9/19	Phi Buf	1	0	0-0	0-0 0-0	0									
9/27 at 10/3	Chi Det	3 5	1	1-10 0-0		0									
10/10 at 10/17 10/24	Was Mia Min	2	0	0-0	0-0	0									
10/24 10/31 at 11/7	NYJ Dal														
11/21 at 11/28 at	Min Atl														
12/5 12/12 at	SF Det														
12/19 at 12/26	NE NYG														
1/2 SEASON	Chi	11	2	2-18	0	0						<u> </u>			
CAREER		11	2	2-18	0	0						<u> </u>			

DEFENSIVE FUMBLE STATISTICS

FORCED FUMBLES (4)

C.Matthews — (1) at Philadelphia, Sept. 12 (K.Kolb) C.Woodson — (1) at Philadephia, Sept. 12 (E.Buckley) C.Woodson — (1) at Chicago, Sept. 12 (G.Olsen) M.Neal — (1) vs. Detroit, Oct. 3 (J.Best)

FUMBLE RECOVERIES (2)

T.Williams — (1) at Philadelphia, Sept. 12 (E.Buckley) R.Pickett — (1) vs. Detroit, Oct. 3 (J.Best)

ADDITIONAL DEFENSE: D.Driver 1 UT at Phi (Sept. 19), 1 UT at Chi (Sept. 27); J.Finley 1 UT at Phi (Sept. 12); G.Jennings 2 UT vs. Det. (Oct. 3), 1 UT at Wash (Oct. 10)

QUARTERBACK SACKS (21-149)

```
(6-28) C.Matthews 3-11, C.Jenkins 1-0, B.Raji 1-9, F.Zombo 1-8 (4-40) C.Matthews 3-33, C.Jenkins 1-7
9/12
                  Philadelphia:
9/19
                        Buffalo:
9/27
                                   (3-22) F.Zombo 1-10, C.Jenkins 1-7, T.Williams 1-5
        at
                       Chicago:
                                   (3-23) C.Jenkins 1-10, C.Matthews 1-4, B.Raji 1-9
10/3
                        Detroit:
                                   (5-35) C.Matthews 1.5-5.5, D.Bishop 1-8, M.Neal 1-9, B.Poppinga 1-9, B.Raji .5-3.5
10/10
                  Washington:
        at
10/17
                        Miami:
10/24
                    Minnesota:
10/31
        at
                New York Jets:
11/7
                        Dallas:
11/21
                    Minnesota:
11/28
        at
                        Atlanta:
12/5
                San Francisco;
12/12
        at
                        Detroit:
12/19
                 New England:
        at
12/26
              New York Giants:
```

<u>SEASON TOTALS</u>: (21-149) C.Matthews 8.5-53.5, C.Jenkins 4-24, B.Raji 2.5-21.5, F.Zombo 2-18, D.Bishop 1-8, M.Neal 1-9, B.Poppinga 1-9, T. Williams 1-5

QUARTERBACK HITS (58)

```
9/12
       at
                 Philadelphia:
                                 (9) C.Matthews 4, C.Jenkins 2, B.Jones 1, B.Raji 1, F.Zombo 1
                                 (13) C.Matthews 6, C.Jenkins 2, N.Barnett 1, A.Hawk 1, R.Pickett 1, C.Wilson 1, C. Woodson 1
9/19
                      Buffalo:
                                 (14) C.Matthews 5, R.Pickett 3, B.Raji 2, F.Zombo 2, C.Jenkins 1, C.Woodson 1
9/27
                     Chicago:
10/3
                      Detroit:
                                      C.Jenkins 2, A.Hawk 1, B.Raji 1
10/10
       at
                 Washington:
                                 (19) C.Matthews 6, C.Jenkins 4, B.Jones 4, D.Bishop 3, M.Neal 1, B.Poppinga 1
10/17
                       Miami:
10/24
                   Minnesota:
10/31
       at
               New York Jets:
11/7
                       Dallas:
11/21
                   Minnesota:
11/28
       at
                      Atlanta:
12/5
               San Francisco;
12/12
                      Detroit;
12/19
        at
                New England:
12/26
            New York Giants:
                     Chicago:
```

SEASON TOTALS: (58) C.Matthews 21, C.Jenkins 11, B.Jones 5, R.Pickett 4, B.Raji 4, D.Bishop 3, F.Zombo 3, A. Hawk 2, C.Woodson 2, N.Barnett 1, M.Neal 1, B.Poppinga 1, C.Wilson 1

PASSES DEFENSED (31)

```
T.Williams 3, C.Matthews 1, C.Woodson 1
M.Burnett 1, B.Chillar 1, N.Collins 1
9/12
                   Philadelphia:
        at
9/19
                        Buffalo:
9/27
        at
                       Chicago:
                                         N.Collins 2, D.Martin 1, R.Pickett 1
10/3
                        Detroit:
                                    (11) T.Williams 3, C.Woodson 3, J.Bush 2, N.Collins 2, A.Hawk 1
10/10
        at
                   Washington:
                                    (8) N.Collins 2, D.Bishop 1, A.Hawk 1, C.Matthews 1, C.Peprah 1, T.Williams 1, C.Woodson 1
10/17
                         Miami:
10/24
                    Minnesota:
10/31
                New York Jets:
11/7
                         Dallas:
11/21
                    Minnesota:
11/28
        at
                        Atlanta:
12/5
                 San Francisco;
12/12
                        Detroit;
                 New England:
12/19
        at
              New York Giants:
12/26
                       Chicago:
```

SEASON TOTALS: (31) N.Collins 7, T.Williams 7, C.Woodson 5, J.Bush 2, A.Hawk 2, C.Matthews 2, D.Bishop 1, M.Burnett 1, B.Chillar 1, D.Martin 1, C.Peprah 1, R. Pickett 1

INDIVIDUAL STATISTICS, SPECIAL TEAMS

PUN	ITIN	1G	Т	.Mast	hay					
			No	<u>Yds</u>	Avg	<u>TB</u>	<u>In20</u>	Lg	Bk !	Net
9/12	at	Phi	4	166	41.5	0	0	48	0 3	88.0
9/19		Buf	3	121	40.3	1	0	45	0 3	33.7
9/27	at	Chi	3	150	50.0	0	0	58	0 1	9.0
10/3		Det	3	123	41.0	0	1	52	0 2	26.0
10/10	at	Was	6	284	47.3	1	1	57	0 3	36.2
10/17		Mia								
10/24		Min								
10/31	at	NYJ								
11/7		Dal								
11/21	at	Min								
11/28	at	Atl								
12/5		SF								
12/12	at	Det								
12/19	at	NE								
12/26		NYG								
1/2		Chi								
SEAS	ON		19	844	44.4	2	2	58	0 3	3.4
CARE	ER		19	844	44.4	2	2	58	0 3	3.4

<u>KICI</u>	<u> </u>	G	M	.Crosby	,		(ickof	·-
						No.	lickon	TB
			FG	PAT	Pts	Ret	ТВ	Pct
9/12	at	Phi	2/2	3/3	9	4		.000
9/19		Buf	2/2	4/4	10	7	0	.000
9/27	at	Chi	1/2	2/2	5	3	0	.000
10/3		Det	0/0	4/4	4	4	1	.200
10/10	at	Was	2/4	1/1	7	4	0	.000
10/17		Mia						
10/24		Min						
10/31	at	NYJ						
11/7		Dal						
11/21	at	Min						
11/28	at	Atl						
12/5		SF						
12/12	at	Det						
12/19	at	NE						
12/26		NYG						
1/2		Chi						
SEAS CARE		9:	7/10 2/119 1	14/14 56/157	35 432	22 245	1 44	.043 .152

ONSIDE KICK RECOVERIES OWN KICKS (0/0)

Success – Failed –

OPPONENT KICKS (0/0)

Success – Failed –

KIC	KO	FF	J	.Nelso	on							
RET	UR	NS	No	Yds	Avg	Lg	<u>TD</u>	No	<u>Yds</u>	Avg	Lg	<u>TD</u>
9/12	at	Phi	5	156	31.2	51	0					
9/19		Buf	2	61	30.5	34	0					
9/27	at	Chi	4	97	24.3	40	0					
10/3		Det	7	124	17.7	24	0					
10/10	at	Was	2	35	17.5	23	0					
10/17		Mia										
10/24		Min										
10/31	at	NYJ										
11/7		Dal										
11/21	at	Min										
11/28	at	Atl										
12/5		SF										
12/12	at	Det										
12/19	at	NE										
12/26		NYG										
1/2		Chi										
SEAS			20	473	23.7	51	0					
CARE	ER		56	1316	23.5	54	0					

ADDITIONAL KICKOFF RETURNS: D.Driver 1-0 at Chi (Sept. 27); P.Lee 2-33 at Wash (Oct. 10); M. Simpkins 1-0 at Wash (Oct. 10)

PUN	Γ	T.Wi	lliam	s									
RETU	JR	NS	No	<u>Yds</u>	Avg	FC	Lg	TD: No	<u>Yds</u>	Avg	FC	Lg	TD
9/12 a	t	Phi	1	10	10.0	4	10	0 :					
9/19		Buf	3	22	7.3	1	9	0 :					
9/27	at	Chi	1	10	10.0	0	10	0 :					
10/3		Det	1	11	11.0	1	11	0 :					
10/10	at	Was	5	75	15.0	2	52	0 :					
10/17		Mia						:					
10/24		Min						:					
10/31	at	NYJ						:					
11/7		Dal						:					
11/21	at	Min						:					
11/28	at	Atl						:					
12/5		SF						:					
12/12	at	Det						:					
12/19	at	NE						:					
12/26		NYG						:					
1/2		Chi						:					
SEASO			11	128	11.6	8	52	0 :					
CAREE	R		30	381	12.7	13	94t	1:					

SPECIAL TEAMS FUMBLE STATISTICS

FORCED FUMBLES (0) FUMBLE RECOVERIES (0)

BLOCKED KICKS

BLOCKED PUNTS BLOCKED FIELD GOALS BLOCKED PATS

PACKERS (0)

DRIVE STATISTICS

PACKERS SCORING DRIVES (game-by-game)

				/3~	~ ~, 9	٠٠,		
Date	<u>Opponent</u>	Plays	Yards	Time	Result	Qtr	Scoring Play	Quarterback
9/12	at Philadelphia	10	43	5:31	FG	2	Crosby 49 field goal	Rodgers
9/12	at Philadelphia	11	76	5:33	TD	2	Rodgers 6 pass to Driver	Rodgers
9/12	at Philadelphia	7	39	0:41	FG	2	Crosby 56 field goal	Rodgers
9/12	at Philadelphia	10	62	4:53	TD	3	Kuhn 3 run	Rodgers
9/12	at Philadelphia	4	51	2:28	TD	3	Rodgers 32 pass to Jennings	Rodgers
9/19	Buffalo	8	40	3:11	FG	1	Crosby 44 field goal	Rodgers
9/19	Buffalo	6	43	1:58	FG	1	Crosby 24 field goal	Rodgers
9/19	Buffalo	11	72	5:51	TD	1	Jackson 1 run	Rodgers
9/19	Buffalo	7	39	4:17	TD	3	Rodgers 7 pass to Driver	Rodgers
9/19	Buffalo	7	64	4:24	TD	3	Rodgers 9 run	Rodgers
9/19	Buffalo	5	52	2:32	TD	4	Rodgers 30 pass to J.Jones	Rodgers
9/27	at Chicago	6	60	3:56	TD	1	Rodgers 7 pass to Jennings	Rodgers
9/27	at Chicago	14	73	7:47	FG	2	Crosby 38 field goal	Rodgers
9/27	at Chicago	12	72	7:47	TD	4	Rodgers 3 run	Rodgers
10/3	Detroit	4	55	2:20	TD	1	Rodgers 29 pass to Driver	Rodgers
10/3	Detroit	3	12	1:34	TD	2	Rodgers 13 pass to Finley	Rodgers
10/3	Detroit	4	68	1:32	TD	2	Rodgers 17 pass to Jennings	Rodgers
10/10		6	90	3:18	TD	1	Rodgers 5 pass to D.Lee	Rodgers
10/10	at Washington	4	-1	1:26	FG	2	Crosby 52 field goal	Rodgers
10/10	at Washington	9	70	4:21	FG	3	Crosby 36 field goal	Rodgers

<u>Length</u>	TD	FG	TD	<u>FG</u>
(minus)	0	1	0	0
0—9	3	0	1	0
10—19	2	0	0	0
20-29	1	1	2	3
30—39	1	1	0	1
40-49	0	2	1	3
50-59	1	0	0	2
60-69	2	0	2	1
70—79	2	2	1	1
80—89	0	0	0	0
90—99	1	0	0	0
SEASON	13	7	7	11

Possessions at a glance

		Avg.	*3-Plays	Snaps/
<u>Postseason</u>	No.	Snaps	& Out	TD
Packers	56	5.2	6	20.7
Opponent	56	5.6	12	39.4
*—less if turnove	r no first	downs or score		

Game-Opening Drives

			Packers					Opponent			
Gam	e		Pts Pts	FD	<u>Yds</u>	1	Pts	FD	<u>Yds</u>		
9/12	at	Phi	0	0	5		0	0	-8		
9/19		Buf	3	2	40		0	0	-12		
9/27	at	Chi	7	4	65		0	3	48		
10/3		Det	7	2	55		0	3	54		
10/10	at	Was	0	0	25		0	0	-23		
10/17		Mia									
10/24		Min									
10/31	at	NYJ									
11/7		Dal									
11/21	at	Min									
11/28	at	Atl									
12/5		SF									
12/12	at	Det									
12/19	at	NE									
12/26		NYG									
1/2		Chi									
SEAS	ON		17	8	190		0	6	59		

Second-Half Opening Drives

			Pacl	kers		Opp	onen	t
Game	e		Pts Pts	FD	Yds	Pts	FD	Yds
9/12	at	Phi	7	5	62	0	1	39
9/19		Buf	7	3	39	0	1	13
9/27	at	Chi	0	4	86	0	3	71
10/3		Det	0	3	49	0	1	11
10/10	at	Was	0	3	70	0	1	24
10/17		Mia						
10/24		Min						
10/31	at	NYJ						
11/7		Dal						
11/21	at	Min						
11/28	at	Atl						
12/5		SF						
12/12	at	Det						
12/19	at	NE						
12/26		NYG						
1/2		Chi						
SEAS	ON		14	18	306	0	7	158

DRIVE STATISTICS

YARDS-GAINED ANALYSIS

	1st Down		2nd	Down.		3rd D	own		4th D	own		Seas	on		By Q	uarter			By H	alf		
	<u>Att</u>	<u>Yds</u>	Avg	<u>Att</u>	<u>Yds</u>	Avg	<u>Att</u>	<u>Yds</u>	Avg	<u>Att</u>	<u>Yds</u>	Avg	<u>Att</u>	<u>Yds</u>	Avg	<u>1st</u>	2nd	3rd	<u>4th</u>	<u>1st</u>	2nd	OT
Packers	136	840	6.2	97	565	5.8	56	307	5.5	1	0	0.0	290	1712	5.9	549	346	477	359	896	816	0
Opponents	135	601	4.5	107	553	5.2	68	436	6.4	5	-4	80	315	1586	5.0	254	424	369	509	678	909	31

DRIVE ENGINEERING, REGULAR SEASON

	Drives	Drives ended by									
<u>QB</u>	Started	<u>TD</u>	FG	MFG	<u>PUNT</u>	BLK	DOWN	TO	SAF	CLK	<u>Yielded</u>
A. Rodgers	56	13	7	3	19	1	1	8	0	5	119
Packers	56	13	7	3	19	1	1	8	0	5	119
Opponents	56	7	11	3	22	0	5	7	0	1	89

RED-ZONE EFFICIENCY

	Packers	Opponent
Times Penetrated Opponent 20	15	13
Total Scores	11	11
Touchdowns	9	5
Field Goals-Attempts	2-3	6-6
Touchdown Percentage	600	.385
Scoring Percentage	733	.846
Turnovers	1	2
Downs	1	1
Missed Field Goals	1	0
Interceptions	0	1
Time Ran Out	0	0
Ended Not Trying To Score	1	0
Scores From Outside 20	9	12
Touchdowns	3	3
Field Goals	6	9

AVERAGE FIELD POSITION

AVERAGE FILED I OSITION		
Season	Packers	Opponent
Drives Started	56	56
Average Field Position	. GB30	OPP32
Drives Started in Plus Territory	3	2
Scores	3	2
Touchdowns	1	0
Field Goals	2	2
Missed Field Goals	0	0
Punts	0	0
Turnovers	0	0
Turnover on Downs	0	0
Ran Out Clock	0	0
Drives Started Inside/At Own 20	16	13

GOAL-TO-GO SITUATIONS, REGULAR SEASON

Summary								GTG Plays					
	<u>Total</u>	TD	Pct	FG	MFG	TO	CLK	DOWN	<u>Plays</u>	TD	Pct		
Packers	11	9	.818	1	0	0	0	0	30	8	.267		
Opponents	8	4	.500	3	0	0	0	1	22	2	.091		

MISCELLANEOUS

WEEKLY INACTIVES

9/12	at	Philadelphia:	Q.Johnson, T.Lang, N.McDonald, M.Neal, M.Newhouse, A.Quarless, B.Underwood, C.Wilson
9/19		Buffalo:	D.Bishop, K.Hall, T.Lang, N.McDonald, M.Neal, M.Newhouse, A. Quarless, B.Underwood
9/27	at	Chicago:	B.Jones, T.Lang, N.McDonald, D.Nance, M.Neal, M.Newhouse, P.Lee, C.Peprah
10/3		Detroit:	B.Chillar, Q.Johnson, T.Lang, N.McDonald, M.Newhouse, C.Peprah, S.Sheilds, J.Wynn
10/10	at	Washington:	N.Barnett, B.Chillar, Q.Johnson, N.McDonald, M.Newhouse, S.Shields, M.Tauscher, J.Wynn
10/17		Miami:	
10/24		Minnesota:	
10/31	at	New York Jets:	
11/7		Dallas:	
11/21	at	Minnesota:	
11/28	at	Atlanta:	
12/5		San Francisco:	
12/12	at	Detroit:	
12/19	at	New England:	
12/26	1	lew York Giants:	
1/2		Chicago:	
SEASO	N TO	TALS: N McDo	nald (5) M Newhouse (5) T Lang (4) M Neal (3) Q Johnson (3) R Chilar (2) C Pen

SEASON TOTALS: N.McDonald (5), M.Newhouse (5), T.Lang (4), M.Neal (3), Q.Johnson (3), B.Chilar (2), C.Peprah (2), S.Shields (2), A.Quarless (2), B.Underwood (2), J.Wynn (2), N.Barnett (1), D.Bishop (1), K.Hall (1), B.Jones (1), P.Lee (1), D.Nance (1), M.Tauscher (1), C.Wilson (1)

TIME SPENT IN THE LEAD

THE OF LIT		
		Packers
Opponent	<u>In Lead</u>	Trailing
9/12 at Phi	31:48	6:31
9/19 Buf	56:49	0:00
9/26 at Chi	48:13	7:43
10/3 Det	55:51	0:00
10/10 at Was	52:52	0:00
10/17 Mia		
10/24 Min		
10/31 at NYJ		
11/7 Dal		
11/21 at Min		
11/28 at Atl		
12/5 SF		
12/12 at Det		
12/19 at NE		
12/26 NYG		
1/2 Chi		
SEASON	245:33	14:14
SEASON AVG	49:07	2:51

NON-OFFENSIVE SCORES

REGULAR SEASON

Packers (1): C.Woodson 48-yard interception return vs. Det., Oct. 3

Opponent (1): D.Hester 62-yard punt return at Chi, Sept. 27

TWO-POINT CONVERSIONS

Packers (0):

Opponent (0):

PENALTIES AND REPLAY CHALLENGES

PENALTY STATISTICS

Regular Season	Packers	Opponent
Times Penalized after Offensive Gain	5	4
Gains Wiped Out, Offensive Penalties	35	22
Touchdowns Cost	1	1
Field Goals Cost	0	0
First Downs Lost	0	0
Intentional Grounding Penalties	1	1
Defensive Pass Interference, Times Flagged	5	1
Yards Given Up	73	10
Defensive 3rd/4th Down Flags (kept drive alive)	2	0
Kick/Punt Return Penalties	2	4
Return Yards Wiped Out	22	121

Touchdowns nullified — GREEN BAY (1): — OPPONENTS (1):

2010 REPLAY CHALLENGES

PACKERS (1/2)

Date, Opp.	Initial Ruling	Ruling
9/19, vs. Buf	A.Rodgers pass incomplete to J.Jones	Upheld
9/27, at Chi	A.Rodgers pass to J.Jones, fumbles, recovered by Cl	niUpheld

OPPONENTS (2/4)

Date, Opp.	Initial Ruling	Ruling
9/12, at Phi	K.Kolb pass intercepted by C.Woodson	Reversed, ruled incomplete
9/27, at Chi	J.Kuhn to Chi 25 for 15 yards	Reversed, ruled down
9/27, at Chi	J.Cutler pass to E.Bennett for 5 yards	
10/3, vs. Det	Sh.Hill pass intercepted by C.Woodson	Upheld

REPLAY ASSISTANT (0/2)

Last two minutes of the half and overtime

Date, Opp.	Initial Ruling	Ruling
9/12, at Phi	A.Rodgers pass to D.Driver for 6 yards, TD	Upheld
10/10, at Was	A.Rodgers pass intercepted by L.Landry	Upheld

2010 REGULAR-SEASON PENALTIES ACCEPTED (38)

OFFENSE (17)
Delay of Game (1) — A.Rodgers at Chi (Sept. 27)

False Start (9) — B.Bulaga vs. Buf (Sept. 19), twice at Was (Oct. 10); D.Colledge vs. Buf (Sept. 19); D.Nance vs. Buf (Sept. 19), C.Clifton twice at Chi (Sept. 27); M.Tauscher twice at Chi (Sept. 27)

Holding (4) — D.Colledge at Chi (Sept. 27); J.Sitton at Chi (Sept. 27); A.Quarless at Was (Oct. 10); M.Tauscher at Chi (Sept. 27)

Illegal Formation (1) — C.Clifton at Chi (Sept. 27)

Intentional Grounding (1) — A.Rodgers at Chi

Tripping (1) — D.Colledge at Phi (Sept. 12)

 $\frac{\text{DEFENSE}}{\text{12 Men On Field (1)}} \text{ (15)}$

Facemask (2) — C.Matthews at Chi (Sept. 27); A.Hawk vs. Det. (Oct. 3)

Holding (2) — B.Poppinga at Was (Oct. 10); C.Woodson at Phi (Sept. 12)

Illegal Contact (2) — B.Underwood at Was (Oct. 10); C.Woodson at Was (Oct. 10)

Illegal Use of Hands (1) — C.Woodson at Was

Pass Interference (5) — M.Burnett at Chi (Sept. 27); C.Woodson vs. Buf (Sept. 19), at Chi (Sept. 27), vs. Det (Oct. 3), at Was (Oct. 10)

Roughing the Passer (1) — F.Zombo at Chi

Unnecessary Roughness (1) — N.Collins at Chi (Sept. 27)

SPECIAL TEAMS (6) Chop Block (1) — D.Martin at Was (Oct. 10)

False Start (1) — T.Crabtree vs. Buf (Sept. 19)

Illegal Block (1) — D.Martin at Chi (Sept. 27)

Illegal Forward Pass (1) — D.Driver at Chi (Sept. 27)

Illegal Touch (1) — P.Lee vs. Buf (Sept. 19)

Offside (1) - D.Bishop at Chi (Sept. 27)

Pending review from NFL; penalized player not announced during game

2010 SUPERLATIVES

LONGEST RETURNS

Packers

Type	<u>Yards</u>	Opp, Date	<u>Player</u>
Interception	64	at Was, Oct. 10	T.Williams
Punt	52	at Was, Oct. 10	T.Williams
Kickoff	51	at Phi, Sept. 12	J.Nelson
Interception	48t	vs. Det, Oct. 3	C.Woodson
Kickoff	40	at Phi, Sept. 12	J.Nelson
Kickoff	40	at Chi, Sept. 27	J.Nelson

No. of ret. 20-plus yards in length: 16 (13 kickoffs, 2 interceptions, 1 punt) No. of returns 40-plus yards in length: 6 (3 kickoffs, 2 interceptions, 1 punt)

Opponent

Type	<u>Yards</u>	Opp, Date	<u>Player</u>
Punt	62t	at Chi, Sept. 27	D.Hester
Kickoff	44	at Chi, Sept. 27	D.Manning
Kickoff	41	Buf, Sept. 19	C.Spiller
Kickoff	36	Buf. Sept. 19	C.Spiller

No. of ret. 20-plus yards in length: 19 (15 kickoffs, 3 punts, 1 interception) No. of returns 40-plus yards in length: 3 (2 kickoff,1 punt)

LONGEST PLAYS FROM SCRIMMAGE

Packers

Yards Yards	Opp.	Play
48	Det	A.Rodgers to D.Driver
35	at Was	A.Rodgers to J.Jones
34	Buf	A.Rodgers to J.Finley
34	at Was	A.Rodgers to D.Driver
32t	at Phi	A.Rodgers to G.Jennings
32	Buf	A.Rodgers to J.Finley

Long run:

71 -	at Wash	B.Jackson
18	at Phi	R.Grant
18	at Phi	B.Jackson
18	at Chi	J.Kuhn
17	at Chi	A.Rodgers

No. plays 20-plus yards: 14 (13 pass, 1 run) No. plays 40-plus yards: 2 (1 pass, 1 run)

Opponent

<u>Yards</u>	Opp.	Play
52	at Was	D.McNabb to S.Moss
48t	at Was	D.McNabb to A.Armstrong
35	at Chi	J.Cutler to J.Knox
31	at Chi	J.Cutler to J.Knox

Long run:

40 °	Det	Sh.Hill
31	at Phi	M.Vick
25	at Chi	J.Cutle
23	at Phi	M.Vick
16	at Phi	M.Vick

No. plays 20-plus yards: 21 (17 pass, 4 run) No. plays 40-plus yards: 3 (2 pass, 1 run)

WEEKLY INDIVIDUAL STATISTICAL LEADERS

PACKERS WEEKLY LEADERS

									Rush				Receivi	ng				
			Scoring		Passing		Carries		Yards		Reception		Yards	•	Tackles (<u>Sacks</u>	
9/12	at	Philadelphia:	Crosby	9 :	Rodgers	188	Jackson	18	Jackson	63 :	Driver •	5 :	Jennings	82 :	Matthews	9 (8)	Matthews	3
				:		:			:	:	Jennings	5:		:			:	
9/19		Buffalo:	Crosby	10 :	Rodgers	255 :	Jackson	11	Kuhn	36 :	Driver	•	Finley	103 :	Hawk	10 (4)	Matthews	3
				_ :		:		_		_ :	Finley	4:		:				
9/27	at	Chicago:	Jennings		Rodgers	316 :	Jackson	7	Kuhn	31 :	Driver	9 :		:	Williams		: 3 tied with	1
40.0		B	Rodgers	6	Б			_			Finley		Finley		Hawk	7 (5)		
10/3		Detroit:	4 tied with	6:	Roagers		Jackson		Kuhn	39:	Finley	4:	Driver	89 :	Woodson	14 (11)	: 3 tied with	1
40/40	- 4	Markinston	0	- :	Dadaaa		Kuhn	9	•	445	la alsa a a	_ :	1.1	٠.:	Dishara	40 (40)		4.5
10/10	at	Washington:	Crosby	7 :	Rodgers	293	Jackson	10	: Jackson	115	Jackson	5 :	J.Jones	65 :	Bishop	13 (10)	: Matthews	1.5
10/17		Miami:		:					:	:		:		:			:	
10/24	a + N	Minnesota:		:		:			:	:		;		:			:	
10/31	at iv	lew York Jets:		:					:	:		:		:			:	
11/7		Dallas:		:		:			:	:		:		:			:	
11/21	at	Minnesota:				;				:		:		:			:	
11/28 12/5	at	Atlanta: San Francisco:		:		:			:	:		:		:			:	
12/3				:		:			:	:		:		:			:	
12/12	at	Detroit: New England:				:			:	:		:		:			:	
12/19		w York Giants:		:					:	:		:		:			:	
1/2	1461	Chicago		:		:			:	:		:		:			:	
1/2		Unicayu		:					:	:		:		:				

OPPONENTS WEEKLY LEADERS

			Scoring	ı	Passing	_	Carries		Rush Yards		Reception	ons	Receivi Yards	ng	Tackles	(Solo)	Sacks	
9/12	at	Philadelphia:	Akers			175	Vick	11 :	Vick	103 :			McCov	47 :	Cole	6 (6)	Parker	2
9/19		Buffalo:	Jackson				Lynch		Lynch		Spiller		Parrish	34:		8 (7)	(none)	
9/27	at	Chicago:					Forte		Cutler	37		5		94		9 (9) 9 (9)	(none)	
10/3		Detroit:	Hanson	14:	Hill	331:	Best	12	Hill	53:	Pettigrew	8:	Pettigrew	91:	Delmas	6 (5)	Delmas	1
				:		:		:		:	•	:	•	:			Suh	1
10/10	at	Washington:	Gano	10:	McNabb	357:	Torain	16:	Torain	40 :	Cooley	7:	Moss	118:	Landry	13 (10)	Orakpo	2
		-		:		:		:		:	Moss	7 :		:	-			
10/17		Miami:		:		:		:		:		:		:			<u>:</u>	
10/24		Minnesota:		:		:		:		:		:		:			:	
10/31	at N	lew York Jets:		:		:		:		:		:		:			:	
11/7		Dallas:		:		:		:		:		:		:			:	
11/21	at	Minnesota:		:		:		:		:		:		:			:	
11/28	at	Atlanta:		:		:		:				:		:			:	
12/5	(San Francisco:		:		:		:		:		:		:			:	
12/12	at	Detroit:		:		:		:		:		:		:			:	
12/19	at	New England:		:		:				:				:			•	
12/26	Ne	w York Giants:		:		:		:		:		:		:			:	
1/2		Chicago		:		:				:							•	

TURNOVER STATISTICS AND NOTES

TAI	(E	AW/	4Y <i>A</i>	\N/	ALYS	SIS				
	Р	acker	s	Р	acker	's				
		Take			Give					
	-	Aways	8	/	Aways	s			NFC	NFL
	Int	Fum	Tot	Int	Fum	Tot	Diff	Cum	Rank	Rank
Phi	0	1	1	2	0	2	-1	-1	11t	21t
BUF	2	0	2	0	0	0	+2	+1	7t	14t
Chi	1	0	1	1	1	2	-1	0	8t	14t
DET	_	1	3	2	2	4	-1	-1	9t	19t
Was	1	0	1	1	1	2	-1	-2	10	20t
MIA										
MIN										
NYJ										
DAL										
Bye	-	-	-	-	-	-	-	-	-	-
Min										
Atl										
SF										
Det										
NE										
NYG	1									
CHI Total	6	2	8	6	4	10	-2	-2	10	20t
Total	0	2	0	0	4	10	-2	-2	10	201
номе	GA	MES U	PPER	CASE	D IN B	OLD				

Regular Season Takeaw	ay Break	down
	Packers	Opponent
Total	8	10
Interceptions	6	6
Fumble Rec	2	4
Points off Turnovers	35	22
Touchdowns	5	1
Field Goals	0	5
Didn't attempt score	1	1
Time ran out	0	1
REGULAR SEASON TOUG Packers (1): C.Woodson 48- Oct. 3		
Opponent (0):		

2010 RECORD WHEN
When
Record
+4 turnover margin0-0
+3 turnover margin0-0
+2 turnover margin1-0
+1 turnover margin0-0
even turnover margin 0-0
-1 turnover margin 2-2
-2 turnover margin 0-0
-3 turnover margin 0-0
-4 turnover margin 0-0
recording 0 takeaways 0-0
recording 1 takeaway 1-2
recording 2 takeaways 1-0
recording 3 takeaways 1-0
recording 4 takeaways 0-0
recording 5 takeaways 0-0
recording 0 giveaways 1-0
recording 1 giveaway 0-0
recording 2 giveaways 1-2
recording 3 giveaways 0-0
recording 4 giveaways 1-0
recording 5 giveaways 0-0
recording 0 interceptions 1-0
recording 1 interception 0-2
recording 2 interceptions 2-0
recording 3 interceptions 0-0
recording 4 interceptions 0-0
surrendering 0 interceptions1-0
surrendering 1 interception0-2
surrendering 2 interceptions2-0
surrendering 3 interceptions 0-0
recovering 0 fumbles 1-2
recovering 1 fumble 2-0
recovering 2 fumbles 0-0
recovering 3 fumbles 0-0
losing 0 fumbles 2-0
losing 1 fumble0-2
losing 2 fumbles 1-0
losing 3 fumbles 0-0

TAKEAWAY SUMMARY (8)

at Philadelphia: T.Williams (fumble recovery) 9/12

Buffalo: M.Burnett (interception), B.Chillar (interception)

9/27 at Chicago: D.Martin (interception)

Detroit: A.Hawk (interception), R.Pickett (fumble), C.Woodson (interception) 10/3

at Washington: T.Williams (interception) 10/10

10/17 Miami:

10/24 Minnesota:

10/31 at New York Jets:

11/7 Dallas:

11/21 at Minnesota:

11/28 at Atlanta: 12/5

San Francisco: 12/12 at Detroit:

12/19 at New England:

12/26 New York Giants:

1/2 Chicago:

SEASON TOTALS: T.Williams 2 (fumble recovery, interception), M.Burnett 1 (interception), B.Chillar 1 (interception), A.Hawk 1 (interception), D.Martin 1 (interception), R.Pickett 1 (fumble), C.Woodson 1 (interception)

GIVEAWAY SUMMARY (10)

9/12 at Philadelphia: A.Rodgers 2 (two interceptions)

9/19 Buffalo: (none)

9/27 at Chicago: J.Jones (fumble), A.Rodgers (interception)

10/3 Detroit: J.Nelson 2 (two fumbles), A.Rodgers 2 (two interceptions)

at Washington: D.Lee (fumble), A.Rodgers (interception) 10/10

10/17 Miami:

10/24 Minnesota:

10/31 at New York Jets:

11/7 Dallas:

at Minnesota: 11/21

11/28 at Atlanta:

San Francisco:

12/12 at Detroit:

12/19 at New England: 12/26 New York Giants:

1/2 Chicago:

SEASON TOTALS: A.Rodgers 6 (six interceptions), J.Nelson 2 (two fumbles), D.Lee (fumble), J.Jones (fumble)

TAKEAWAY POINTS Packers (35)

<u>Date</u>	Opp.	<u>Turnover</u>	<u>Result</u>	<u>Points</u>
9/12	at Phi	Fumble	TD	7
9/19	Buf	Interception	TD	7
9/19	Buf	Interception	TD	7
10/3	Det	Interception	TD	7
10/3	Det	Fumble	TD	7

Oppopent (22)

Opponent (22)												
Date	Opp.	Turnover	Result	Points								
9/12	at Phi	Interception	TD	7								
9/12	at Phi	Interception	FG	3								
9/27	at Chi	Fumble	FG	3								
10/3	Det	Interception	FG	3								
10/3	Det	Fumble	FG	3								
10/10	at Was	Interception	FG	3								

Note: Fumbles lost are only credited. Fumbles in which the team maintained possession are not included.

PLAYER PARTICIPATION

Payor								_	_	_										_	
Barnett, Nick MLB	NFL WEEK	1	2	3	4	5	6	7	8	9	10	11	12	13	14	16	17				
Bell John R							MIA	MIN	at NYJ	DAL	at MIN	at ATL	SF	at DET	at NE	NYG	CHI				
Bigloy All Purp P																		4	4	U	1
Billion, Demond Sill MA Sill																		-	-	-	-
Sulpa,																		1	1	0	1
Burnett, Morgram SS SS SS SS SI R SUB																			1		
Bush_Americ SUB SU																			4		
Campbell, Christ R9. PS - PS																			1		
Calliar, Famondo BLB SUB SUB NA NA CALLED CONTROL C																		-	-	-	-
Gliffont, Charles LT LT LT LT LT LT LT L				SUB														3	1	0	2
Colledge, Dary Log Log Log Log Log College, Note PS FS	,																		-		
Colline Nick FS	,																				
Grotely, Misson SUB	Collins, Nick																			0	0
Drier, Donald WR	Crabtree, Tom	SUB	SUB	SUB	SUB	SUB												5	0	0	0
Finley, Jermichael TE TE TE TE TE TE TE TE TE T	Crosby, Mason	SUB	SUB	SUB	SUB	SUB												5	0	0	0
Flyan, Matt DMP	Driver, Donald	WR	WR	WR	WR	WR												5	5	0	0
Francois, Robert PS - PS PS	Finley, Jermichael																				
Giscomini, Beno PS	Flynn, Matt																	0	0	5	0
Goode, Bett SUB SU					PS	PS												-	-	-	-
Sordy, Josh - PS PS PS PS PS PS PS					-	-												-	-	-	-
Granf, Pyan	,																	5	0	0	0
Hall, Krofey																		- 1	1	0	0
Harrell, Griaham																		1	1		
Harrel, Justin SuB IR IR IR IR IR Harris, AI PUP PUP PUP PUP PUP PUP PUP PUP PUP PU																		4	1	-	U
Harris, Al																		1	0	0	0
Hanwk, A.J. SUB	. ,																	-	-	-	-
Jackson, Brandfor SUB RB SUB RB SUB																		5	4	0	0
Jenkins, Cullen																			3		
Johnson, James	Jenkins, Cullen																				
Johnson, Quinn NA FB FB NA NA NA NA NA NA NOLB NA NA NA NA NA NA NA N	Jennings, Greg	WR	WR	WR	WR	WR												5	5	0	0
Jones, Brad ROLB ROLB INA SUB	Johnson, James																	-	-	-	-
Jones, James SUB S	,																				
Kuhn, John SUB																					
Lang, T.J. INA																					
Lee, Donald SUB SUB SUB SUB SUB SUB SUB CTE																					
Lee, Pat SUB SUB INA SUB SCB PS PS PS PS PS PS PS P																			1		
Levine, Anthony PS PS PS PS PS PS PS P																			1		
Martin, Derrick SUB																			-	-	-
Masthay, Tim SUB SUB SUB SUB SUB O 0 0 Matthews, Clay LOLB LOLB LOLB LOLB LOLB LOLB LOLB LOLB 0 0 0 5 5 0 0 0 5 5 0 0 0 5 5 0 0 0 5 5 0 0 0 5 5 0 0 0 5 8 0 0 1 Nance, Dimitri Nance, Dimitri <td></td> <td>5</td> <td>0</td> <td>0</td> <td>0</td>																		5	0	0	0
McDonald, Nick INA INA INA INA INA INA INA INA INA NA SUB	Masthay, Tim	SUB	SUB	SUB	SUB	SUB												5	0	0	0
Nance, Dimitri	Matthews, Clay	LOLB	LOLB	LOLB	LOLB	LOLB												5	5	0	0
Neal, Mike INA INA SUB	McDonald, Nick	INA																			
Nelson, Jordy SUB																					
Newhouse, Marshall INA INA INA INA INA INA INA SS Pickett, Ryan SUB LDE LDE LDE LDE Poppinga, Brady SUB SUB SUB SUB SUB SUB Poppinga, Brady SUB SUB SUB SUB SUB SUB Poppinga, Brady SUB SUB SUB SUB SUB Poppinga, Brady SUB SUB SUB SUB SUB Poppinga, Brady SUB SUB SUB SUB SUB SUB SUB SUB SUB SUB SUB Raji, B.J. LDE NT																					
Peprah, Charlie SUB SUB LDE DO O<																					
Pickett, Ryan SUB LDE LDE LDE LDE SUB																			1		
Poppinga, Brady																			1		
Quarless, Andrew INA INA SUB 2TE SUB 3 1 0 2 Raji, B.J. LDE NT																					
Raji, B.J. LDE NT NT NT NT NT NT O O Rodgers, Aaron QB QB QB QB S 0 0 O																			1		
Rodgers, Aaron QB QB QB QB QB SUB	Raji, B.J.																		5		
Simpkins, Maurice PS PS PS PS SUB Sitton, Josh RG RG RG RG RG SG RG SG SG <t< td=""><td>Rodgers, Aaron</td><td>QB</td><td>QB</td><td>QB</td><td>QB</td><td></td><td></td><td></td><td></td><td></td><td></td><td></td><td></td><td></td><td></td><td></td><td></td><td>5</td><td>5</td><td>0</td><td>0</td></t<>	Rodgers, Aaron	QB	QB	QB	QB													5	5	0	0
Sitton, Josh RG RG RG RG RG RG SUB SUB<	Shields, Sam	3CB	SUB	3CB	INA	INA												3	2	0	2
Spitz, Jason SUB SUB <t< td=""><td>Simpkins, Maurice</td><td>PS</td><td>PS</td><td>PS</td><td>PS</td><td>SUB</td><td></td><td></td><td></td><td></td><td></td><td></td><td></td><td></td><td></td><td></td><td></td><td></td><td>0</td><td>0</td><td>0</td></t<>	Simpkins, Maurice	PS	PS	PS	PS	SUB													0	0	0
Starks, James PUP PUP PUP PUP PUP PUP PUP PUP PUP SUB <	Sitton, Josh																				
Swain, Brett SUB SUB <t< td=""><td></td><td></td><td></td><td></td><td></td><td></td><td></td><td></td><td></td><td></td><td></td><td></td><td></td><td></td><td></td><td></td><td></td><td>5</td><td>0</td><td>0</td><td>0</td></t<>																		5	0	0	0
Tauscher, Mark RT																		-	-	-	-
Underwood, Brandon INA SUB SUB SUB SUB 3 0 0 2 Wells, Scott C C C C C 5 5 0 0 West, Chastin PS PS PS PS -																					
Wells, Scott C C C C West, Chastin PS PS PS PS Williams, Johnny - - - - - Villiams, Tramon RCB RCB RCB RCB Wilson, C.J. INA SUB SUB SUB SUB Woodson, Charles LCB LCB LCB LCB Wynn, Jarius - SUB SUB INA INA																					
West, Chastin PS																			-	-	
Williams, Johnny -																		-	-	-	-
Williams, Tramon RCB RCB RCB RCB SUB		-	-	-	-													-	-	-	-
Wilson, C.J. INA SUB SUB SUB 4 0 0 1 Woodson, Charles LCB LCB LCB LCB 5 5 0 0 Wynn, Jarius - SUB SUB INA INA 2 0 0 2	Williams, Tramon	RCB	RCB	RCB	RCB													5	5	0	0
Wynn, Jarius - SUB SUB INA INA 2 0 0 2	Wilson, C.J.																	4			
	Woodson, Charles																				
ZOMDO, FRANK SUB SUB ROLB SUB 5 2 0 0																					
	Zombo, Frank	SUB	SUB	ROLB	ROLB	SUB												5	2	U	

STARTERS IN BOLD AT POSITION; DNP — Did not play; INA — Inactive; IR — Injured reserve; PUP — Physically unable to perform; PS — Practice squad; SUB — Substitute; 5DB — started as fifth defensive back; 5LB — started as fifth linebacker; 2TE — started as second tight end; 3WR — started as third wide receiver; 3CB — started as third cornerback

SEASON-HIGHS/W-L BREAKDOWN

INDIVIDUAL

Longest Scoring Run — 9, Aaron Rodgers, Sept. 19 vs. Buffalo
Longest Non-Scoring Run — 71, Brandon Jackson, Oct. 10 at Washington
Longest Scoring Pass — 32, Aaron Rodgers to Greg Jennings, Sept. 12 at Philadelphia
Longest Non-Scoring Pass — 48, Aaron Rodgers to Donald Driver, Oct. 3 vs. Detroit

Longest Kickoff Return — 51, Jordy Nelson, Sept. 12 at Philadelphia
Longest Punt Return — 52, Tramon Williams, Oct. 10 at Washington
Longest Interception Return — 64, Tramon Williams, Oct. 10 at Washington
Longest Punt — 58, Tim Masthay, Sept. 27 at Chicago
Longest Field Goal — 56, Mason Crosby, Sept. 12 at Philadelphia
Most Field Goals Attempted — 4, Mason Crosby, Oct. 10 at Washington
Most Field Goals Made — 2, three times, most recently Mason Crosby, Oct. 10 at Washington
Most Touchdowns — 1, three times, most recently Donald Driver, Jermichael Finley, and
Charles Woodson, Oct. 3 vs. Detroit

Most Rushing Attempts — 18, Brandon Jackson, Sept. 12 at Philadelphia Most Rushing Yards — 115, Brandon Jackson, Oct. 10 at Washington Most Passing Attempts — 46, Aaron Rodgers, Oct. 10 at Washington

Most Passing Yards — 316, Aaron Rodgers, Sept. 27 at Chicago Most Touchdown Passes — 3, Aaron Rodgers, Oct. 3 vs. Detroit

Most Receptions — 9, Donald Driver and Jermichael Finley, Sept. 27 at Chicago Most Receiving Yards — 115, Jermichael Finley, Sept. 27 at Chicago Most Total Yards from Scrimmage — 140, Brandon Jackson, Oct. 10 at Washington

Most Defensive Interceptions — 1, most recently Tramon Williams, Oct. 10 at Washington Most Tackles — 14, Charles Woodson, Oct. 3 vs. Detroit Most Solo Tackles — 12, A.J. Hawk, Oct. 3 vs. Detroit Most Sacks — 3, twice, most recently Clay Matthews, Sept. 19 vs. Buffalo Most Passes Defensed — 3, twice, most recently Tramon Williams and Charles Woodson, Oct. 3 vs. Detroit

TEAM

Offensive Most...

First Downs — 22, Sept. 12 at Philadelphia
Rushing Attempts — 33, Sept. 12 at Philadelphia
Rushing Yards — 157, Oct. 10 at Washington
Pass Attempts — 46, Oct. 10 at Washington
Completions — 34, Sept. 27 at Chicago
TDs Thrown — 3, Oct. 3 vs. Detroit
Int. Thrown — 2, twice, most recently Oct. 3 vs. Detroit
Net Passing Yards — 316, Sept. 27 at Chicago
Offensive Plays — 67, twice, most recently Oct. 10 at Washington
Total Offense — 427, Oct. 10 at Washington
Time of Possession — 35:49, Sept. 27 at Chicago
Turnovers — 4, Oct. 3 vs. Detroit
Fumbles — 2, twice, most recently Oct. 3 vs. Detroit
Fumbles Lost— 2, Oct. 3 vs. Detroit

Longest Scoring Drives
Plays — 14, Sept. 27 at Chicago
Yards — 90, Oct. 10 at Washington
Time — 7:47, twice, Sept. 27 at Chicago
Shortest Scoring Drives
Plays — 3, Oct. 3 vs. Detroit
Yards — -1, Oct. 10 at Washington
Time — 0:41, Sept. 12 at Philadelphia

Defensive Fewest...

First Downs Allowed — 14, Sept. 19 vs. Buffalo Rushing Att. Allowed — 18, Sept. 27 at Chicago Rushing Yards Allowed — 51, Oct. 10 at Washington Pass Att. Allowed — 18, Sept. 19 vs. Buffalo Pass Comp. Allowed — 11, Sept. 19 vs. Buffalo Net Passing Yards Allowed — 62, Sept. 19 vs. Buffalo Total Plays Allowed — 48, Sept. 27 at Chicago Total Yards Allowed — 186, Sept. 19 vs. Buffalo

Defensive Most...

Takeaways — 3, Oct. 3 vs. Detroit Interceptions — 2, twice, most recently Oct. 3 vs. Detroit Fumbles Forced — 3, Sept. 12 at Philadelphia Fumbles Recovered — 1, twice, most recently Oct. 3 vs. Detroit Passes Defensed — 11, Oct. 3 vs. Detroit Sacks — 6, Sept. 12 at Philadelphia

2010) regular se	ason	2009	regular se	ason	2008 r	egular sea	son	1992-pr	esent	
<u>Home</u>	Road	Overall:	<u>Home</u>	Road	<u>Overall</u>	: Home	Road	<u>Overall</u>	: Home	Road	<u>Overall</u>
Overall2-0	1-2	3-2 :	6-2	5-3	11-5	· 4-4	2-6	6-10	: 109-37	72-75	181-112
On Grass2-0	1-2	3-2 :	6-2	3-2	9-4	: 4-4	0-4	4-8	: 109-37	45-31	154-68
On Artificial Surfaces	0-0	0-0	0-0	2-1	2-1	: 0-0	2-2	2-2	: 0-0	27-44	27-44
In Open-Air Stadiums	1-2	3-2	6-2	2-2	8-4	4-4	1-4	5-8	109-37	47-47	156-84
In Indoor Stadiums0-0	0-0	0-0	0-0	3-1	3-1	0-0	1-2	1-2	0-0	25-27	25-27
vs. Division Opponents	0-1	1-1	2-1	2-1	4-2	3-0	1-2	4-2	51-13	33-32	84-45
vs. NFC	1-2	2-2	5-1	4-2	9-3	3-3	2-4	5-7	84-25	55-56	139-81
vs. AFC	0-0	1-0	1-1	1-1	2-2	1-1	0-2	1-3	25-12	17-19	42-31
When scoring first	1-2	3-2	6-1	3-1	9-2	3-0	2-3	5-3	74-14	48-30	122-44
When Opponent scored first0-0	0-0	0-0 :	0-1	2-2	2-3	: 1-4	0-3	1-7	34-23	24-45	58-68
In overtime	0-1	0-1	0-0	0-0	0-0	: 0-0	0-2	0-2	÷ 5-2	1-5	6-7
When leading after first quarter 2-0	0-2	2-2	4-1	3-1	7-2	2-0	2-1	4-1	61-10	41-20	102-30
When leading at halftime2-0	1-2	3-2	6-0	5-1	11-1	÷ 4-0	1-2	5-2	84-8	58-23	142-31
When leading after third quarter2-0	1-2	3-2	5-0	4-1	9-1	<u>:</u> 3-0	2-3	5-3	: 89-5	66-18	155-23
When trailing after first quarter	1-0	1-0	0-1	1-1	1-2	1-3	0-3	1-6	23-20	10-36	33-56
When trailing at halftime0-0	1-0	1-0	0-1	0-2	0-3	: 0-4	0-4	0-8	16-25	12-47	28-72
When trailing after third quarter 0-0	1-0	1-0 :	1-2	1-2	2-4	: 0-3	0-3	0-6	: 13-29	4-57	17-86
When tied at halftime	0-0	0-0 :	0-1	0-0	0-1	: 0-0	1-0	1-0	9-4	3-5	12-9
On Thursday	0-0	0-0 :	0-0	1-0	1-0	: 0-0	0-0	0-0	: 1-0	3-5	4-5
On Friday0-0	0-0	0-0	0-0	0-0	0-0	: 0-0	0-0	0-0	: 0-0	1-0	1-0
On Saturday	0-0	0-0 :	0-0	0-0	0-0	: 0-0	0-0	0-0	: 1-0	2-0	3-0
On Sunday/Early Games	0-1	2-1	3-1	3-1	6-2	2-3	1-4	3-7	77-22	33-38	110-60
On Sunday/Late Afternoon Games	1-0	1-0	1-1	1-1	2-2	1-0	1-0	2-0	15-8	14-17	29-25
On Sunday/Night Games0-0	0-0	0-0 :	1-0	0-0	1-0	: 0-1	0-0	0-1	: 7-2	7-1	14-3
On Monday	0-1	0-1	1-0	0-1	1-1	: 1-0	0-2	1-2	9-5	11-14	20-19
When Packers had 100-yard rusher 0-0	0-1	0-1	1-0	2-0	3-0	3-1	0-0	3-1	33-8	25-8	58-16
When Packers had 100-yard receiver1-0	0-1	1-1	4-0	2-3	6-3	1-1	1-4	2-5	47-13	27-27	74-40
When Packers had 300-yard passer0-0	0-1	0-1	2-0	1-2	3-2	1-1	1-1	2-2	22-10	19-14	41-24
When Opponent had 100-yard rusher 0-0	1-0	1-0	0-1	1-0	1-1	1-3	0-2	1-5	: 17-16	15-22	32-38
When Opponent had 100-yard receiver 0-0	0-2	0-2 :	2-0	0-1	2-1	: 1-4	1-2	2-6	: 30-12	19-29	49-41
When Opponent had 300-yard passer1-0	0-1	1-1	0-0	0-1	0-1	: 0-1	0-1	0-2	: 11-7	9-14	20-21

TRANSACTIONS BY DATE

5/20	Signed QB Graham Harrell; Waived		Harrell, TE Spencer Havner, LB
	QB Chris Pizzotti		Alex Joesph, S Anthony Levine, RB
6/15	Signed DE Johnny Jolly		Kregg Lumpkin, LB Cyril Obiozor,
6/17	Signed CB Tramon Williams		LB Maurice Simpkins, DE Ron
6/18	Waived CB Trevor Ford, S Khalil		Talley, NT Anthony Toribio, WR
	Jones, LB Tim Knicky and QB Noah		Chastin West, WR Patrick Williams,
	Shepard		DE Jarius Wynn; Placed T/G Allen
6/23	Signed G/T Marshall Newhouse, RB		Barbre (back) and S Will Blackmon
	James Starks and DE C.J. Wilson		(knee) on injured reserve
7/12	Signed TE Andrew Quarless	9/6	Signed T Chris Campbell, LB Robert
7/16	Placed DE Johnny Jolly on reserve/		Francois, T Breno Giacomini, QB
	suspended by commissioner		Graham Harrell, RB James Johnson,
7/20	Signed S Morgan Burnett		S Anthony Levine, LB Maurice
7/26	Signed DE Mike Neal		Simpkins and WR Chastin West to
7/30	Signed T/G Bryan Bulaga; Placed NT		practice squad
	Aleric Mullins on reserve/did not	9/9	Signed CB Charles Woodson to con-
	report list		tract extension through 2014
7/30	Waived LB John Russell	9/14	Placed RB Ryan Grant (ankle) and
8/5	Signed WR Jason Chery; Placed		DE Justin Harrell (knee) on injured
	WR Jeff Moturi (knee) on injured		reserve; Signed RB Dimitri Nance
	reserve		and DE Jarius Wynn
8/6	Signed WR Donald Driver to contract	9/15	Waived LB Robert Francois from
	extension through 2012		practice squad; Signed CB Josh
8/10	Signed LB Maurice Simpkins; Placed		Gordy to practice squad
	CB Josh Bell (foot) on injured	9/23	Waived T Chris Campbell from
	reserve		practice squad; Signed LB Robert
8/28	Waived WR Shawn Gore		Francois to practice squad
8/31	Placed S Atari Bigby (ankle), CB	9/28	T Breno Giacomini signed by Seattle
	Al Harris (knee), RB James Starks		Seahawks
	(hamstring), on physicall unable to	9/29	Signed T Chris Campbell to practice
	perform; Placed RB Quinn Porter		squad
	(knee) on injured reserve	10/7	Placed S Morgan Burnett on injured
9/4	Waived P Chris Bryan, T Chris		reserve (knee); Signed LB Maurice
	Campbell, WR Jason Chery, CB D.J.		Simpkins from practice squad;
	Clark, C/G Evan Dietrich-Smith, WR		Signed LB Johnny Williams to prac-
	Charles Dillon, LB Robert Francois,		tice squad

TRANSACTIONS BY PLAYER

Wilson, C.J. — DE

Woodson, Charles — CB

9/14/10 Signed to active roster

2014

Wynn, Jarius - DE

9/4/10 Waived

9/9/10 Signed contract extension through

6/23/10 Signed

```
Barbre, Allen — T/G
 9/4/10 Placed on injured reserve (back)
Bell, Josh — CB
8/10/10 Placed on injured reserve (foot)
Bigby, Atari — S
8/31/10 Placed on reserve/physcially unable
         to perform (ankle)
Blackmon, Will - S
 9/4/10 Placed on injured reserve (knee)
Bryan, Chris - P
 9/4/10 Waived
Bulaga, Bryan — T/G
7/30/10 Signed
Burnett, Morgan - S
7/20/10 Signed
10/7/10 Placed on injured reserve (knee)
Campbell, Chris — T
 9/4/10 Waived
 9/5/10 Signed to practice squad
9/23/10 Released from practice squad
9/29/10 Signed to practice squad
Chery, Jason - WR
 8/5/10 Signed
 9/4/10 Waived
Clark, D.J. — CB
 9/4/10 Waived
Dietrich-Smith, Evan - C/G
 9/4/10 Waived
Dillon, Charles - WR
 9/4/10 Waived
Driver, Donald - WR
 8/6/10 Signed contract extension through
         2012
Ford, Trevor — CB
6/18/10 Waived
Francois, Robert - LB
 9/4/10 Waived
 9/5/10 Signed to practice squad
9/15/10 Waived
9/23/10 Signed to practice squad
```

T Breno Giacomini, QB Graham

```
Giacomini, Breno — T
                                         Mullins, Aleric - NT
  9/4/10 Waived
                                          7/30/10 Placed on reserve/did not report
 9/5/10 Signed to practice squad
                                         Nance, Dimitri — RB
9/28/10 Signed by Seattle Seahawks
                                          9/14/10 Signed off of Atlanta Falcons prac-
Gordy, Josh — CB
                                                  tice squad
                                         Neal, Mike — DE
9/15/10 Signed to practice squad
Gore, Shawn - WR
                                          7/26/10 Signed
8/28/10 Waived
                                         Newhouse, Marshall — G/T
Grant, Ryan - RB
                                          6/23/10 Signed
9/14/10 Placed on injured reserve (ankle)
                                         Obiozor, Cyril - LB
Harrell, Graham - QB
                                           9/4/10 Waived
 9/4/10 Waived
                                         Quarless, Andrew — TE
 9/5/10 Signed to practice squad
                                          7/12/10 Signed
Harrell, Justin — DE
                                         Porter, Quinn — RB
9/14/10 Placed on injured reserve (knee)
                                          8/31/10 Placed on injured reserve (knee)
Harris, AI — CB
                                           9/6/10 Taken of injured reserve
8/31/10 Placed on reserve/physically unable
                                           9/6/10 Waived
        to perform (knee)
                                         Simpkins, Maurice — LB
Havner, Spencer -
                                          8/10/10 Signed
 9/4/10 Waived
                                           9/4/10 Waived
Joesph, Alex - LB
                                           9/5/10 Signed to practice squad
 9/4/10 Waived
                                          10/7/10 Signed to active roster
Johnson, James — RB
                                         Starks, James — RB
 9/6/10 Signed to practice squad
                                          6/23/10 Signed
Jolly, Johnny — DE
                                          8/31/10 Placed on reserve/physcially unable
6/15/10 Signed
                                                  to perform (hamstring)
7/16/10 Placed on reserve/suspended by Talley, Ronald — DE
                                           9/4/10 Waived
        commissioner
Jones, Khalil — S
                                         Toribio, Anthony - NT
6/18/10 Waived
                                           9/4/10 Waived
Knicky, Tim — LB
                                         West, Chastin - WR
6/18/10 Waived
                                           9/4/10 Waived
Levine, Anthony — S
                                           9/6/10 Signed to practice squad
 9/4/10 Waived
                                         Williams, Johnny — LB
  9/5/10 Signed to practice squad
                                          10/7/10 Signed to practice squad
Lumpkin, Kregg — RB
                                         Williams, Patrick - WR
 9/4/10 Waived
                                           9/4/10 Waived
Moturi, Jeff — WR
                                         Williams, Tramon — CB
 8/5/10 Placed on injured reserve (knee)
                                          6/17/10 Signed
```

THE LAST TIME

Regular-Season Games Only

RUSHING

200 Yards Rushing, Individual
BY PACKERS — Ahman Green, Dec. 28, 2003, vs. Denver (218 yards)
BY OPPONENT — Shaun Alexander, Nov. 27, 2006, at Seattle (201 yards)

100 Yards Rushing, Individual
BY PACKERS — Brandon Jackson, Oct. 10, 2010, at Washington (115 yards)
BY OPPONENT — Michael Vick, Sept. 12, 2010, at Philadelphia (103 yards)

100 Yards Rushing, Individual, One Half
BY PACKERS — Ryan Grant, Oct. 25, 2009, at Cleveland (100 yards in second half)
BY OPPONENT — Adrian Peterson, Nov. 9, 2008, at Minnesota (112 yards in

second half)

 100 Yards Rushing and Receiving, Individual
 BY PACKERS — Never
 BY OPPONENT — Darrin Nelson, Nov. 13, 1983, at Minnesota (119 yards rushing, 137 receiving)

Two 100-Yard Rushers
BY PACKERS — Ryan Grant (106 yards) and DeShawn Wynn (106), Dec. 28, 2008, vs. Detroit

BY OPPONENT — Tony Dorsett (149 yards) and Robert Newhouse (101), Nov. 12, 1978, vs. Dallas at Milw.

Two 100-Yard Rushers and Two 100-Yard Receivers
BY PACKERS — Ryan Grant (106 yards) and DeShawn Wynn (106), Dec. 28, 2008, vs. Detroit, Donald Driver (111 yards) and Greg Jennings (101 yards), Dec. 28, 2008, vs. Detroit*

BY OPPONENT — Never

*First time in NFL history

Four Touchdowns Rushing, Individual
BY PACKERS — Dorsey Levens, Jan. 2, 2000, vs. Arizona (8, 1, 5, 1 yards)
BY OPPONENT — DeAngelo Williams, Nov. 30, 2008, vs. Carolina (1, 1, 1, 1 yards)

Three Touchdowns Rushing, Individual
BY PACKERS — Ahman Green, Oct. 20, 2002, vs. Washington (24, 2, 8 yards)
BY OPPONENT — DeAngelo Williams, Nov. 30, 2008, vs. Carolina (1, 1, 1, 1 vards)

Two Touchdowns Rushing, Individual

BY PACKERS — Ryan Grant (3, 56 yards) and Brandon Jackson (6, 4), Dec. 27, 2009, vs. Seattle
BY OPPONENT — DeAngelo Williams, Nov. 30, 2008, vs. Carolina (1, 1, 1, 1

yards)

PASSING

400 Yards Passing, Individual
BY PACKERS — Brett Favre, Dec. 5, 1993 at Chicago (402 yards)
BY OPPONENT — Ben Roethlisberger, Dec. 20, 2009, at Pittsburgh (503 yards)

300 Yards Passing, Individual

BY PACKERS — Aaron Rodgers, Sept. 27, 2010, at Chicago (316 yards) BY OPPONENT — Donovan McNabb, Oct. 10, 2010 at Washington (357 yards)

Five Touchdown Passes, Individual
BY PACKERS — Brett Favre, Sept. 27, 1998, at Carolina (25, 21, 20, 4, 33 yards)
BY OPPONENT — Donovan McNabb, Dec. 5, 2004, at Philadelphia (41, 9, 41, 6, 12 yards)

Four Touchdown Passes, Individual
BY PACKERS — Brett Favre, Oct. 3, 2005, at Carolina (21, 26, 16, 4 yards)
BY OPPONENT — Brett Favre, Nov. 1, 2009, vs. Minnesota (12, 51, 2, 16 yards)

Three Touchdown Passes, Individual
BY PACKERS — Aaron Rodgers, Oct. 3, 2010, vs. Detroit (29, 13, 17 yards)
BY OPPONENT — Ben Roethlisberger, Dec. 20, 2009, at Pittsburgh (60, 10, 19 yards)

Six Interceptions Thrown, Individual
BY PACKERS — Tom O'Malley, Sept. 17, 1950, vs. Detroit
BY OPPONENT — Don Horn, Sept. 26, 1971, vs. Denver at Milw.

Five Interceptions Thrown, Individual

BY PACKERS — Brett Favre, Oct. 30, 2005, at Cincinnati BY OPPONENT — Rich Gannon, Oct. 28, 1990, vs. Minnesota at Milw.

Four Interceptions Thrown, Individual
BY PACKERS — Brett Favre, Dec. 25, 2005, vs. Chicago
BY OPPONENT — Matt Hasselbeck, Dec. 27, 2009, vs. Seattle

RECEIVING

10 or More Receptions, Individual
BY PACKERS — Donald Driver, Nov. 22, 2007, at Detroit (10 receptions)
BY OPPONENT — Tony Gonzalez, Nov. 4, 2007, at Kansas City (10 receptions)

200 Yards Receiving, IndividualBY PACKERS — Javon Walker, Sept. 26, 2004, at Indianapolis (200 yards)
BY OPPONENT — Jim Phillips, Nov. 16, 1958, vs. L.A. Rams (208 yards)

100 Yards Receiving, Individual

BY PACKERS — Jermichael Finley, Sept. 27, 2010, at Chicago (115 yards) BY OPPONENT — Santana Moss (118 yards), Oct. 10 at Washington

100 Yards Receiving, One Half, Individual BY PACKERS — Greg Jennings, Dec. 27, 2009, vs. Seattle (102 yards in first

BY OPPONENT — Hines Ward, Dec. 20, 2009, at Pittsburgh (100 yards in second half)

Two 100-Yard Receivers
BY PACKERS — Donald Driver (111 yards) and Greg Jennings (101 yards), Dec. 28, 2008, vs. Detroit

BY OPPONENT — Hines Ward (126 yards) and Heath Miller (118 yards), Dec. 20, 2009, at Pittsburgh

Four Touchdown Receptions, Individual
BY PACKERS — Sterling Sharpe, Nov. 24, 1994, at Dallas (1, 36, 30, 5 yards)
BY OPPONENT — Never

Three Touchdown Receptions, Individual BY PACKERS — Javon Walker, Sept. 26, 2004, at Indianapolis (36, 79, 12 vards)

BY OPPONENT — Brian Westbrook, Dec. 5, 2004, at Philadelphia (9, 41, 12 yards)

Two Touchdown Receptions, Individual
BY PACKERS — Jermichael Finley, Dec. 7, 2009, vs. Baltimore (2, 19 yards)
BY OPPONENT — Calvin Johnson, Oct. 3, 2010, vs Detroit (23, 21 yards)

INTERCEPTIONS

Four Interceptions, Individual
BY PACKERS — Willie Buchanon, Sept. 24, 1978, at San Diego
BY OPPONENT — Never

Three Interceptions, Individual
BY PACKERS — Tom Flynn, Oct. 28, 1984, vs. Detroit
BY OPPONENT — Vencie Glenn, Dec. 27, 1992, at Minnesota

Two Interceptions, Individual

BY PACKERS — Atari Bigby, Dec. 27, 2009, vs. Seattle BY OPPONENT — Jason David, Nov. 24, 2008, at New Orleans

Interception Returned for Touchdown
BY PACKERS — Charles Woodson, Oct. 3, 2010, vs. Detroit (48 yards)
BY OPPONENT — Tanard Jackson, Nov. 8, 2009, at Tampa Bay (35 yards)

TOUCHDOWNS

Five Touchdowns, Individual
BY PACKERS — Paul Hornung, Dec. 12, 1965, at Baltimore (2-, 9-, 3-yard runs; 50-, 65-yard receptions) BY OPPONENT — Never

Four Touchdowns, Individual BY PACKERS — Dorsey Levens, Jan. 2, 2000, vs. Arizona (8-, 1-, 5-, 1-yard runs)

BY OPPONENT — DeAngelo Williams, Nov. 30, 2008, vs. Carolina (1-, 1-, 1-, 1-yard runs)

<u>Three Touchdowns, Individual</u> BY PACKERS — Brandon Jackson, Dec. 27, 2009, vs. Seattle (6-, 4-yard runs; 13-yard reception)

BY OPPONENT — DeAngelo Williams, Nov. 30, 2008, vs. Carolina (1-, 1-, 1-, 1-yard runs)

FIELD GOALS/PATs

Five Field Goals Made, Individual

BY PACKERS — Ryan Longwell, Sept. 24, 2000, at Arizona (38, 47, 48, 37, 22

BY OPPONENT — Jason Hanson, Nov. 27, 2003, at Detroit (42, 28, 49, 46, 32

Four Field Goals Made, Individual

BY PACKERS — Mason Crosby, Oct. 18, 2009, vs. Detroit (46, 28, 31, 26) BY OPPONENT — Jason Hanson, Oct. 3, 2010, vs. Detroit (39, 52, 49, 24 yards)

THE LAST TIME

<u>50-Yard Field Goal</u>
BY PACKERS — Mason Crosby, Oct. 10, 2010, at Washington (52 yards)
BY OPPONENT — Jason Hanson, Oct. 3, 2010, vs. Detroit (52 yards)

Blocked Field-Goal Attempt

BY PACKERS — Johnny Jolly, Sept. 27, 2009, at St. Louis (48-yard Josh Brown attempt)

BY OPPONENT — Julius Peppers, Sept. 27, 2010, at Chicago (37-yard Mason Crosby attempt)

Two-Point Conversion

BY PACKERS — Brandon Jackson, Dec. 20, 2009, at Pittsburgh (pass from Aaron Rodgers)

BY OPPONENT Michael Clayton, Nov. 8, 2009, at Tampa Bay (pass from Josh) Freeman)

Point After Touchdown Missed

BY PACKERS — Mason Crosby, Sept. 27, 2009, at St. Louis BY OPPONENT — John Kasay, Oct. 3, 2005, at Carolina (blocked, second attempt)

BIOCKED Point After Touchdown
BY PACKERS — Cullen Jenkins, Oct. 3, 2005, at Carolina (John Kasay, second attempt)

BY OPPONENT — Devin Bush, Dec. 23, 2001, vs. Cleveland (Ryan Longwell, first attempt)

PUNTING

70-Yard Punt
BY PACKERS — Jon Ryan, Dec. 30, 2007, vs. Detroit (72 yards)
BY OPPONENT — Brian Moorman, Dec. 22, 2002, vs. Buffalo (84 yards)

60-Yard PuntBY PACKERS — Derrick Frost, Sept. 21, 2008, vs. Dallas (65 yards)
BY OPPONENT — Jon Ryan, Dec. 27, 2009, vs. Seattle (64 yards)

Blocked Punt

BY PACKERS — Marcus Wilkins, Sept. 29, 2003, at Chicago (Brad Maynard, punter)

BY OPPONENT — Geno Hayes, Nov. 8, 2009, at Tampa Bay (Jeremy Kapinos, punter)

10 Punts, Individual
BY PACKERS — Jon Ryan, Nov. 19, 2006, vs. New England (10 punts; 459 yards)
BY OPPONENT — Chris Kluwe, Dec. 21, 2006, vs. Minnesota (10 punts; 434 yards)

No Punts
BY PACKERS — Dec. 17, 1989, at Chicago
BY OPPONENT — Nov. 22, 1981, at Tampa Bay

OTHER SPECIAL TEAMS

Kickoff Returned for Touchdown
BY PACKERS — Allen Rossum, Nov. 19, 2000, vs. Indianapolis (92 yards)
BY OPPONENT — Jerry Azumah, Dec. 7, 2003, vs. Chicago (88 yards)

Punt Returned for Touchdown

BY PACKERS — Will Blackmon, Nov. 9, 2008, at Minnesota (65 yards) BY OPPONENT — Devin Hester, Sept. 27, 2010, at Chicago (62 yards)

Blocked (Opponent) Field Goal Returned for Touchdown

BY PACKERS — Willie Buchanon, Dec. 17, 1972, at New Orleans (57 yards) BY OPPONENT — Shawn Springs, Nov. 1, 1999, vs. Seattle (61 yards)

BIOCKED Punt Returned for Touchdown
BY PACKERS — Tiger Greene, Dec. 2, 1990, at Minnesota (36 yards; Harry Newsome, punter)

BY OPPONENT — Ronde Barber, Nov. 8, 2009, at Tampa Bay (31 yards; Jeremy Kapinos, punter)

Recovered Own Onside Kick Attempt
BY PACKERS — Tramon Williams, Sept. 20, 2009, vs. Cincinnati (Mason Crosby, kicker)

BY OPPONENT — Ahmad Merritt, Sept. 29, 2003, at Chicago (Paul Edinger, kicker)

OTHER DEFENSE

Shutout Posted
BY PACKERS — Oct. 18, 2009, vs. Detroit (26-0)
BY OPPONENT — Nov. 19, 2006, vs. New England (35-0)

Fumble Returned for Touchdown
BY PACKERS — Clay Matthews, Oct. 5, 2009, at Minnesota (42 yards)
BY OPPONENT — Jermaine Phillips, Sept. 28, 2008, at Tampa Bay (38 yards)

<u>Safety Scored</u>
BY PACKERS — Team, Jan. 3, 2010, at Arizona (Reggie Wells penalized for holding in the end zone)

BY OPPONENT — Louis Delmas, Nov. 26, 2009, at Detroit (Ryan Grant tackled)

<u>Five Sacks, Individual</u>
BY PACKERS — Vonnie Holliday, Dec. 22, 2002, vs. Buffalo
BY OPPONENT — Antwan Odom, Sept. 20, 2009, vs. Cincinnati

Four Sacks, Individual
BY PACKERS — Kabeer Gbaja-Biamila, Jan. 2, 2005, at Chicago
BY OPPONENT — Jared Allen, Oct. 5, 2009, at Minnesota

Three Sacks, Individual
BY PACKERS — Clay Matthews, Sept. 19, 2010, vs. Buffalo
BY OPPONENT — Jared Allen, Nov. 1, 2009, vs. Minnesota

MISCELLANEOUS

No Penalties
BY PACKERS — Nov. 25, 1990, vs. Tampa Bay at Milw. BY OPPONENT — Dec. 14, 1997, at Carolina

Game Without Touchdown

BY PACKERS — Dec. 21, 2006, vs. Minnesota BY OPPONENT — Oct. 18, 2009, vs. Detroit

50 Points, Game
BY PACKERS — 52, Oct. 9, 2005, vs. New Orleans
BY OPPONENT — 51, Nov. 24, 2008, at New Orleans

40 Points, Game
BY PACKERS — 48, Dec. 27, 2009, vs. Seattle
BY OPPONENT — 51, Nov. 24, 2008, at New Orleans

500 Yards Total Offense
BY PACKERS — 548, Dec. 22, 2003, at Oakland
BY OPPONENT — 537, Dec. 20, 2009, at Pittsburgh

Green Bay 17, Denver 17, Sept. 20, 1987, at Milwaukee

GAME

GREEN BAY 27, PHILADELPHIA 20

Filling in for an injured Kevin Kolb, Vick was dynamic. He couldn't lead the Philadelphia Eagles to a win against Green Bay, but his dazzling per-PHILADELPHIA (AP)—Michael Vick took off his baseball cap and dusted off that old Superman cape. formance may create a quarterback controversy just one game into the post-Donovan McNabb era.

Aaron Rodgers threw a pair of touchdown passes, Mason Crosby kicked a team-record 56-yard field goal and the Packers beat Philadelphia 27-20

The score was almost an afterthought because Kolb struggled and Vick was so impressive in his first extended action during meaningful minutes in nearly four years. With Kolb sidelined by a concussion, Vick threw for 175 yards, ran for 103 and resembled the guy who went to three Pro Bowls

in six seasons with Atlanta.

Still, Andy Reid said it's Kolb's job when he's healthy.
Vick's last NFL start came on Dec, 31, 2006, in Philadelphia. He missed the next two seasons while serving an 18-month sentence in federal prison for his role in a dogfighting operation. Vick signed a two-year contract with the Eagles last summer, and saw limited action mostly in a variation of the wildcat formation.

He finally got his chance, and made the most of it.

The Packers (1-0) were a popular preseason pick to reach the Super Bowl, and they began their quest for a 13th NFL title with a tough win in a hostile environment.

After a slow start, the Packers got going late in the second quarter and scored on three straight possessions.
Ryan Grant ran 13, 8 and 18 yards to spark an 86-yard drive. Greg Jennings kept it going with a leaping, one-handed catch for a 16-yard gain on third-and-9. Rodgers then tossed a 6-yard TD pass to Donald Driver to give the Packers a 10-3 lead.

Kolb was injured in the second quarter when he was tackled from behind by Clay Matthews. The team originally said he had a jaw injury and he

returned for a series, completing two short passes. Middle linebacker Stewart Bradley also came back in after he staggered off the field following a collision with teammate Emie Sims before he sat

OFFICIALS — Referee: John Parry (132); Umpire: Dan Ferrell (64); Head Linesman: Derick Bowers (74); Line Judge: Allen Baynes (56); Field Judge: Scott Edwards (3) Side Judge: Reith Washington (7); Back Judge: Perry Paganelli (46); Replay Official: Bob McGrath.

STARTING LINEUPS

P	Philadelphia Eagles		18 J.Maclin LDE	71 J.Peters LDT	79 T.Herremans RDT	67 J.Jackson RDE	59 N.Cole WILL	74 W.Justice MLB	TE 87 B.Celek SAM 56 A.Jordan	10 D.Jackson LCB	7 M.Vick RCB	4 K.Kolb SS	81 J.Avant FS
		Defense							21 C.Woodson				
	Green Bay Packers	Offense	LDE	RDE	LOLB	BLB	MLB	ROLB	88 J.Finley LCB	RCB	SS	FS	CB
			WR	L	ГG	ပ	RG	H	世	9	WR	OB	88

GREEN BAY SUBSTITUTIONS — K 2 M.Crosby, P 8 T.Masthay, WR 16 B.Swain, CB 22 P.Lee, CB 24 J.Bush, S 26 C.Peprah, S 29 D.Martin, RB 30 J.Kulin, RB 32 B.Lackson, LB 50 A.Hawk, LB 51 B.Poppinga, LB 55 D.Bishop, LB 56 F.Zombo, LS 61 B.Goode, GV 72 J.Spitz, 7/6 77 B.Bulaga, DE/NT 79 R.Pickett, TE 83 T.Crabtree, TE 86 D.Lee, WR 87 J.Melson, WR 89 J.Jones, DE 91 J.Harrell. <u>DID NOT PLAY</u> — QB 10 M.Flymn. IMACTIVES — CB 28 B.Underwood, FB 45 Q.Johnson, G 67 N.McDonald, T/G 70 T.Lang, G/T 74 M.Newhouse, TE 81 A.Quarless, DE 96 M.Meal, DE 98 C.Wilson.

		Total	27	20	Home	က	က	က	က	က	10	10	17	20		Int PD	0 0	0 0	0	0 0	0 0	0 0	0 0	0
		Ы	•	,	ţ	0	ო	10	3	20	20	27	27	27		Æ	0	0	-	0	0	0	0	-
		<u> </u>			Visito	:	-	-				-	-	-		H	0	0	0	0	0	0	0	7
		₹#1	0	0				-	-	:	:	:	:	:		QBH FF	0	2	0	0	0	0	-	6
				_		:	:	:	:	:	:	:	:	:		Sck	0-0	9	0-0	9	0-0	9	9	6-28
	(24)					:	i	-	-	-	-			-		F	က	2	2	-	-	-	0	57 6
	(45) (24)	က	14	7			-								_	Έ	0	0	2	0	0	-	0	9
						:	- 1	- 1	:	- :	- :	:	- 1	-	cial	۷	2	-	-	0	0	0	0	12
		7	13	0		:	- 1	33)	:	:	-	2:28)	` :	-	offi	5	-	-	-	-	-	_	0	45
FIELD GOALS (made () & missed)	D. Akers	₩.	0	က	Play Description (Extra Point) (Drive Info)	Akers 45 vd. Field Goal (8-26, 4:00)	31)	D. Driver 6 vd. pass from A. Rodgers (M. Crosby kick) (11-76, 5:33)	1)	.Kuhn 3 yd. run (M.Crosby kick) (10-62, 4:53)	McCoy 12 yd. run (D.Akers kick) (9-60, 4:12)	3.Jennings 32 vd. pass from A.Rodgers (M.Crosby kick) (4-51, 2:28)	.Maclin 17 vd. pass from M.Vick (D.Akers kick) (9-79, 3:39)		GREEN BAY DEFENSIVE STATISTICS (official)	•	1 S.Shields	0 C.Jenkins	0 T.Williams	J.Bush	1 B.Poppinga	0 F.Zombo	0 J.Harrell	0 Totals
SALS					int)	4:00)	43, 5:	ers (I	9, 0:4	(10	(Š.	3odae	, Ö	3:31)	FEN	Int PD	0	0	0	0		0	0	0
D G					a Po	8-26,	6	.Rod	1 (7-3	✓ kic	ers kic	m A.	M.Vic	9-45	DE	품		0	0	0	0	0	0	0
田田					Extr	Goal	d Goa	rom A	d Goa	Crosk	D.A	iss fro	from	Goal	ВАҮ			0	0	0	_	0	0	0
					tion	Field	l. Fiel	ass f	Fiel	n M	Ē	vd. p	pass	Field	EN	QBH FF	4	0	0	_	0	0	0	0
					scrip	.5 yd.	M.Crosby 49 vd. Field Goal (10-43, 5:31	3 vd. r	M.Crosby 56 yd. Field Goal (7-39, 0:41)	vd. r	12 yd	18 32	17 vd.	J.Akers 24 yd. Field Goal (9-45, 3:31)	GRE			0-0	오	오	2	2	0-0	9
	(49) (56)		SLS	les	v De	kers 4	rosby	river (rosby	ihn 3	COO	nning	aclin	kers 2		S	9	7	9	2	2	4	4	4
	(49)		Green Bay Packers	Philadelphia Eagles	Pla	D.A	M.C	D.D	M.C	J.K	Ľ	9	Z.	D.A		듼	2	0	_	0	0	0	0	0
			ا Bay	delph	ne	8	13:52	00	0	9	4	9	23	5:43		Α	-	-	-	-	-	0	-	2
			Gree	Phila	Qtr Time	4:2					4:24			5:4		5	œ	9	2	4	4	4	က	2
					ŏ	-	2	2	2	က	က	c	4	4										
	M. Crosby		VISITOR:	HOME:	Team	Eagles	Packers	Packers	Packers	Packers	Eagles	Packers	Eagles	Eagles			C.Matthews	B.Chillar	N.Barnett	B.Jones	C.Woodson	N.Collins	M.Burnett	R.Pickett

6-1 က 0 0

က

B.Raii

	Green Bay Packers	rs				윤	iladelp	Philadelphia Eagles	es		
.A	YDS	AVG	Pe	2	RUSHING	٩	ΨŢ		AVG	P	2
n L		3.5	<u> </u>	0 0	M. Vick		⊢ '	103	9.4	<u>ب</u>	0 1
	ξ τ	5.6	20 9	o ,	L.McCoy		. ,	32	2.0	121	- (
	د د	ر: ک د	12	- 0	J.Maclin		- ,	- 0	11.0	;;	0 0
A.Kodgers 5 Total 33	132	8. 6	~ ~	o -	L.Weaver Total		- 5	0 22	0.0	. F	o -
SING ATT CM	0,	-	Z	RT	SING	ATT CIN	CMP YDS		<u></u>	N PC	R
A.Rodgers 31 19 188	3/21	2 32t	2	73.1	M.Vick	. 54	16 175	3/11	-	27 0	101.9
Total 34 10 188	2/04	*****	c	73 4	K.Kolb	2 9	5 24	3/17	0 +	9 22	56.2
	5	ç		- F	DACC DECENSE	·	- 0	5	- 2	٠ <u>د</u>	/·/o
	2 8	9 v v	֓֞֝֞֝֓֓֞֝֓֓֓֓֓֓֓֓֓֓֓֓֓֓֓֓֓֓֓֓֓֓֓֓֓֓֓֓֓	<u> </u>	Mocov		ב ב	3 5	5 S	5 5	ם כ
	30	9.0	126		Linicoly		0 4	4 4	4.01	15	0 0
	47	1.0	20	- 0	J. Maclin		+ 4	- 00	5.0	2 ‡	- c
u	12	9	2 5	0 0	D.Jackson		4	8 8	7.5	12	- c
	4 6	0.0	2 5	0 0	B Celek		10	8 %	0.4	21	0 0
_	2	2.0	2 ~	0 0	F Buckley		1 -	3 5	10.0	12 0	0 0
				,	M.McGlvnn		-	-	1.0		0
Total 19	188	6.6	32t	2	Total		21	199	9.5	27	-
INTERCEPTIONS NO	YDS	AVG	PC	Δ	INTERCEPTIONS	SI	9	YDS	AVG	LG	2
					J.Hanson		-	17	17.0	17	0
					N.Allen		-	Ξ	11.0	Ξ	0
Total					Total		2	28	14.0	17	0
SQ V ON		NET TB	IN20	P	PUNTING	NO YE			NET TB	IN20	P
sthay 4	41.5	38.0 0	0	48	S.Rocca					0	28
Total 4 166		38.0 0	0	48	Total	5 2	249 4	49.8 4.	47.6 0	0	28
TURNS NO YE	_	5	ГG	Œ	PUNT RETURNS	ž	YDS	AVG	ပ္	ГG	2
ns 1		4	10	0	D.Jackson	2	14	7.0	2	10	0
-		4	10	0	Returns		14	7.0	2	10	0
ETURNS NO Y	_	5	P	Ð	KICK RETURNS	ON (S	YDS	AVG	5 D	P	P
J.Nelson 5 156	31.2	0	21	0	E.Hobbs	4 .	93	23.3	0	33	0 (
ц			ī	c	(out/bnds)		> 5	0.0	0 0	0 8	0 0
Returns 5 150	2.1.5	⇒ ຊື່	<u>.</u>	÷	Keturns	4 5	83	23.3	ء خ	33	÷ :
FIIMBLES Firm out Dec Vds	VAe T	Н	F 96 X	10 60	S I IMPI		0	A P	9 6	7	1004
_		<u> </u>		200		- unit Los	י בי			S C	200
0 0	0 0		0 0		D. Jackson		0 0				- c
	0 0	- c			K Kolh					0 0	
Total 0 0 0	0		0	00	Total	. w	0	0	0	0	0 2
		Visitor	١.	Home					Visitor	Home	٦
		Packers		es					Packers	_	es e
TOTAL FIRST DOWNS		22		16	FGs - PATs had blocked	d blocke			0-0		0-0
By Rushing			~	7	Net Punting Average	erage	:		38.0		47.8
By Passing			σ.	ω ·	TOTAL RETURN YARDS (not inc. kickoffs) 10	N YARD	S (not	nc. kick	offs). 1		42
By Penaity				- è	No. and Yards Punt Returns	Funt Kett	ırns		01-1		2-14
FOLIDATE POWN EFFICIENCY	;	. 0-14-45%	0.10-30%	%0	No and Varda Internation Determine	NICKUII N	eturiis .		001-0		26-4
TOTAL NET YARDS		299	5	320	PENALTIES Number and Yards	mber ar	oll held		2-15	_	07-7
Total Offensive Plays		67		09	FUMBLES Number and Lost	ber and	Lost		0-0		3-1
Average gain per offensive play.		4.5		5.3	TOUCHDOWNS					က	2
NET YARDS RUSHING		132		149	Bushing				:	_	-
Total Rushing Plays		33	~	50	Passing		:				-
Average gain per rushing play.		4.0		7.5	EXTRA POINTS Made-Attempts	Made-	\ttemp(3-3		2-2
lackles for a loss-number and yards	yards	3-6		1-1	Kicking Made-Attempts	Attempts. Mado At			E-E		2-2
Times thrown - vards lost att to pass	to pass	3-21		6-28	RED-ZONF FFFICIENCY	ICIENC.			2-2-100%	2-3-6	7.2
Gross yards passing		188		199	GOAL-TO-GO EFFICIENCY	FFICE	Ş		2-2-100%		%/
PASS ATT-COMP-INT		31-19-2	34-5	1-0	SAFETIES		:			0	0
Avg gain per pass play		- 1		4.4	FINAL SCORE				27		20
KICKOFFS Number-In EZ-Touchbacks	ouchback	(s5-1-0		5-2-0	TIME OF POSSESSION	ESSION			31:55		28:05

		0	Had Blocked0
		5-49.8	PUNTS Number and Average4-41.5
28:0	: TIME OF POSSESSION31:55	2-5-0	KICKOFFS Number-In EZ-Touchbacks5-1-0
2	FINAL SCORE	4.4	Avg gain per pass play4.9
	: SAFETIES	34-21-0	PASS ATT-COMP-INT31-19-2
2-3-67%	GOAL-TO-GO EFFICIENCY	199	Gross yards passing188
2-3-67%	: RED-ZONE EFFICIENCY 2-2-100%	6-28	Times thrown - yards lost att. to pass
2-5	FIELD GOALS Made-Attempts2-2	171	NET YARDS PASSING167
5-5	Kicking Made-Attempts3-3	1-1	Tackles for a loss-number and yards3-6
5-5	EXTRA POINTS Made-Attempts3-3	7.5	Average gain per rushing play4.0
	. Passing 2	20	Total Rushing Plays33
	: Rushing1	149	NET YARDS RUSHING132
	TOUCHDOWNS3	5.3	Average gain per offensive play 4.5
က်	: FUMBLES Number and Lost0-0	09	Total Offensive Plays67
10-8	PENALTIES Number and Yards2-15	320	TOTAL NET YARDS299
2-2	. No. and Yards Interception Returns0-0	0-1-0%	FOURTH-DOWN EFFICIENCY0-0-0-0%
4-9	: No. and Yards Kickoff Returns	5-13-38%	THIRD-DOWN EFFICIENCY 6-14-43% 5-13-38%
2-1	No. and Yards Punt Returns1-10	-	By Penalty
4	: TOTAL RETURN YARDS (not inc. kickoffs) 10	80	By Passing13
47.	Net Punting Average38.0	7	By Rushing 8
ō	: FGs - PATs had blocked	16	TOTAL FIRST DOWNS 22
Eagle	Packers	Eagles	Packers
Hom	Visitor	Home	Visitor

GREEN BAY, Wis. (AP)—Aaron Rodgers already shouldered plenty of pressure with the Green Bay Packers before losing starting running back Ryan Grant to a season-ending ankle injury last week.

GREEN BAY 34, BUFFALO 7

Rodgers is even picking up the slack in the running game, too.

Rodgers ran for a touchdown and threw for two more scores and didn't commit a turnover in Green Bay's 34-7 win over the Buffalo Bills on

Sunday.

While Rodgers scrambled for 20 of Green Bay's 91 yards rushing, the rest of the running game was quiet. Starter Brandon Jackson gained 29 yards on 11 carries with one score and fullback John Kuhn added 36 yards on nine attempts

The quarterback certainly has a lot more options by air and the Packers (2-0) appear ready to rely on that until they can figure out how to mount a significant running attack again without Grant, their back-to-back 1,200-yard runner.

Jermichael Finley and Donald Driver caught four passes each, while Greg Jennings and James Jones added three more receptions apiece. Buffalo (0-2) had 186 total yards, 20 more than in last week's loss to the Dolphins.

Edwards finished 11 of 18 for 102 yards for a passer rating that was a 37, more than two points lower than if all 18 of his passes fell incomplete. Packers linebacker Clay Matthews sacked Trent Edwards three times to give him six this season and Green Bay forced two interceptions.

Marshawn Lynch and Fred Jackson didn't run the ball well. Rookie C.J. Spiller was sharp on special teams, but not a factor on offense. The Bills' top playmaking receiver—Lee Evans—didn't catch a pass and was only targeted one time, when he drew a pass interference call for an offense that just keeps sputtering.

Buffalo didn't gain a yard in the first quarter and only looked in rhythm momentarily when Jackson scored on a 3-yard run to cap an 80-yard drive early in the second quarter to cut Green Bay's lead to 13-7.

Rodgers then threw a touchdown pass to Driver on third-and-goal from the 7 and scored again late in the third quarter with a 9-yard scramble that had his teammates laughing when he had a hard time leaping into the stands to celebrate with fans. In the second half, Edwards was picked off by Brandon Chillar in Bills' territory after receiver Steve Johnson couldn't haul in the ball.

Rodgers capped his day by hitting Jones with a 30-yard TD pass to make it 34-7.

OFFICIALS — Referee: Ron Winter (14); Umpire: Tony Michalek (115); Head Linesman: Julian Mapp (52); Line Judge: Tom Stephan (68); Field Judge: Jim Howey (37); Side Judge: Adrian Hill (29); Back Judge: Richard Reels (63); Replay Official: Ken Baker

79 R.Pickett 90 B.Raji 77 C.Jenkins 52 C.Mathews 50 A.Hawk 56 N.Barnett 59 B.Jones 21 C.Woodson 38 T.Williams 42 M.Burnett 36 N.Collins **Green Bay Packers** J.Sitton M.Tauscher J.Finley D.Driver C.Clifton D.Colledge S.Wells G.Jennings B.Jackson Q.Johnson Offense A.Rodgers 85 73 63 71 71 71 71 72 88 88 88 88 71 72 74 74 74 74 STARTING LINEUPS 99 M.Stroud 95 K.Williams 98 D.Edwards 90 C.Kelsay 54 A.Davis 56 K.Ellison 93 C.Ellis 29 D.Horence 20 D.Whitner 31 J.Byrd Defense **Buffalo Bills** 83 L.Evans 77 D.Bell 67 A.Levitre 63 G.Hangartner 70 E.Wood 74 C.Green 88 J.Stupar 11 R.Parrish 23 M.Lynch 38 C.McIntyre 5 T.Edwards Offense

GREEN BAY SUBSTITUTIONS — K 2 M.Crosby, P 8 T.Masthay, WR 16 B.Swain, CB 22 P.Lee, RB 23 D.Nance, CB 24 J.Bush, S 26 C.Paprah, S 29 D.Martin, RB 30 J.Kuhn, CB 37 S.Shields, LB 51 B.Poppinga, LB 54 B.Chillar, LB 58 F.Zombo, LS 61 B.Goode, ClG 72 J.Spitz, T/G 75 B.Bulaga, TE 83 T.Crabtree, TE 86 D.Lee, WR 87 J.Nelson, WR 89 J.Jones, DE 94 J.Mynn, DE 98 C.Wilson, <u>DID NOT PLAY</u> — 08 10 M.Flynn. <u>INACTIVES</u> — CB 28 B.Underwood, FB 35 K.Hali, LB 55 D.Bishop, G 67 N.McDonald, T/G 70 T.Lang, G/T 74 M.Newhouse, TE 81 A.Quarless, DE 96 M.Neal.

FIELD GOALS (made () & missed)

	TOTAL FIRST DOWNS	By Rushing	By Passing.	By Penalty	THIRD-DOWN EFFICIENCY 4-12-	FOURTH-DOWN EFFICIENCY	TOTAL NET YARDS	Total Offensive Plays	Average gain per offensive play	NET YARDS RUSHING	Total Rushing Plays	Average gain per rushing play	Tackles for a loss-number and yards	NET YARDS PASSING	Times thrown - vards lost att. to pass	Gross yards passing	PASS ATT-COMP-INT	Avg gain per pass play	KICKOFFS Number-In EZ-Touchbacks	PUNTS Number and Average5	Had Blocked			
		Total	7	34	Home	က	9	13	13	20	27	34			Int PD	1-0 1	1-9 1	0	0 0-	0 0-	0 0-	0	მ	
		片	,	,		0	0	0	. 7	. 7	۷.				띰	0	0	0	0	0	0	0	0	
		O			Visitor	:	:	:	-	- 1	:	-			비	0	0	0	0	0	0	0	0	
		4	0	7		:	:	:	-	:	:	-			QBH	0	0	0	0	0	-	0	13	
	·					-	-	-		:	:	-			Sck	3	3 0-0				공 _	<u>-</u>	4-40	
	(44) (24)	က	0	4											딘	7 0	0	0	0	0	0	0	7 79	
	7												is is	101	V	-	0	2	2	0	0	-	5 8	
		7	7	0					-	(32)	, office		5	с Т	က	-	-	2	-	0	23	
ממכווו מייים	M. Crosby	₹	0	13	Play Description (Extra Point) (Drive Info)	A.Crosby 44 yd. Field Goal (8-40, 3:11)	M.Crosbý 24 vd. Field Goal (6-43, 1:58)	3.Jackson 1 yd. run (M.Crosby kick) (11-72, 5:51)	Jackson 3 vd. run (R.Lindell kick) (8-80, 4:22)	Driver 7 yd. pass from A.Rodgers (M.Crosby kick) (7-39, 4:17)	A.Rodgers 9 yd. run (M.Crosby kick) (7-64, 4:24)	Jones 30 yd. pass from A.Rodgers (M.Crosby kick) (5-52, 2:32)	GREEN BAY DEFENSIVE STATISTICS (official	ENGINE OF STREET	It PD	0-0 0 M.Burnett	-0 1 B.Chillar	-0 0 B.Poppinga	-0 0 B.Raji	0	0-0 0 C.Wilson	0	0-0 0 Totals	0 0
3					a Poi	1 (8-4(1 (6-43	osby k	dell ki	.Rodg	dso.	A. Rodo	Ë	7			Ö	0	0	0	0	Ö	0	0
					(Extr	ld Goa	ld Goa	(M.C	(R.Lin	from A	(M.C	from	RΔ		Sck QBH FF FR	0	0	0	0	0	0	0	0	0
					ption	yd. Fie	yd. Fie	d. run	d. run	bass	/d. run	l. pass	Z L L		QBH	-	0	0	-	9	-	2	-	0
					Descri	sby 44	sby 24	son 1 v	son 3 v	er 7 yd	gers 9	s 30 yc	. E	5	Sck	0-0	0-0	0-0	0-0	3-33	0-0	1-7	0-0	0-0
				Green Bay Packers	Play	M.Cro	M.Cro	B.Jack	F.Jack	D.Driv	A.Rod	J.Jone			디디	0 10	9	6	~	1 7	1	5	. 5	4
			Buffalo Bills	Bay F	Э	16	ıO	_	49	2	0	#			FI ∀	9	0	2		~ დ			7	0
			Buffa	Green	Qtr Time	≑ 	1 7:35	1 0:1	2 10:	3 8:3	3 1:5	4 11:41			5	4	6	4	9	4	2	က	က	4
			VISITOR:	HOME:			Packers	Packers	Bills	Packers	Packers	Packers				A.Hawk	N.Collins	B.Jones	N.Barnett	C.Matthews	C.Woodson	C.Jenkins	R.Pickett	T.Williams

- 4
1 RT 37.0
₽°°
0 0
D
1N20 LG 1 51 1 51
E 000
LG TD 41 0 0 14 0 0 0 0 0 0 0 0 0 0 0 0 0 0 0
Out 10 Bds 0 0 0 0 0 0 0 0 0 0 0 0 0 0 0 0 0 0 0
Home 18 14 14 14 10 10 10 10 10 10 10 10 10 10 10 10 10

CHICAGO (AP)—The Chicago Bears were going nowhere and hearing it from the crowd. Good thing the Green Bay Packers were intent on giving

This one certainly wasn't pretty, even if the Bears remained unbeaten and established themselves as NFC contenders. Robbie Gould kicked a 19-yard field goal with 4 seconds left after Brian Urlacher forced a fumble in the closing minutes, and Chicago took advantage of a Green Bay team-record 18 penalties to beat the Packers 20-17 on Monday night.

Packers receiver James Jones lost a fumble on a hit by Urlacher before Green Bay's Morgan Burnett was called for pass interference on Earl

Jay Cutler threw for 221 yards for the Bears (3-0), who kept insisting they were contenders through a sloppy preseason and less-than-inspiring opening win over Detroit. Since then, they turned heads with a win at Dallas last week and opened some more eyes against Green Bay—with lots of Bennett, setting up the winning kick

help from the Packers.

Untacher jarred the ball out of Jones' hands after he caught a pass from Aaron Rodgers near midfield. Tim Jennings recovered, giving Chicago the ball on the Packers 46 with 2:18 remaining.
Soon after, another penalty cost the Packers (2-1) in a big way.
Soon after, another penalty cost the Packers (2-1) in a big way.
On second down at the 33, Cutler tried to hit Bennett deep along the right sideline and Burnett basically hammered him, wiping out an interception by Nick Collins and putting the ball at the 9. Three plays later, Chrago walked away with a wild win and the only undefeated record in the NPC.
Devin Hester delivered his first touchdown return in three years when he ran back a punt 62 yards in the fourth quarter, giving the Bears a short-

lived 14-10 lead.
Rodgers threw for 316 yards and a touchdown and scored on a 3-yard run that gave the Packers 17-14 lead in the fourth quarter. Jermichael Finley

had nine catches for 115 yards, but the sloppiness simply caught up with the Packers in the end.

Cutler completed 16 of 27 passes with a touchdown and an interception. Johnny Knox had four catches for 94 yards.

Chicago held its longtime rival to 63 yards rushing, but the Bears had only 77, turning it into an air game for much of the night.

Chicago held its longtime rival to 63 yards rushing, but the Bears had only 77, turning it into an air game for much of the night.

Hester had just put the Bears ahead in the opening seconds of the fourth quarter when the Packers responded with a 72-yard buchdown drive.

A roughing-the-passer penalty on Henry Melton gave them a first down at the 3. Rodgers, who cramped up a few plays earlier, rolled to his right and lunged into the end zone, making it 17-14.

Then the Packers basically gave it away.

Frank Zombo got called for a helmet-on-helmet hit against Cutler on the next drive that erased an interception by Nick Barnett. On second down, Collins got called for a late hit on Matt Forte after a 15-yard reception, putting the ball on the Packers 29, Gould made a 25-yard field goal to tie it at 17 with 3:59 left.

OFFICIALS — Referee: Terry McAulay (77); Umpire: Paul King (121); Head Linesman: Greg Bradley (98); Line Judge: Mark Steinkerchner (84); Field Judge: Terry Brown (43); Side Judge: Michael Banks (72); Back Judge: Gregory Steed (12); Replay Official: Earnie Frantz

Chicago Bears	Offense Defense	쁘	TO	LN	R	WLB	K.Shaffer MLB	SLB	D.Hester LCB	J.Cutler RCB	M.Forte SS	C Taylor FS
		÷	39	6	2	9	2	×	72	_	22	č
		WR	5	ΓC	O	RG	RT	WR	WR	QB	RB	RR
	nse	R.Pickett	B.Raji	C.Matthews	A.Hawk	N.Barnett	F.Zombo	C.Woodson	T.Williams	S.Shields	N.Collins	M Rurnott
s	Defe	79	90	52	20	26	28	21	38	37	36	42
ay Packer		LDE	Z	LOLB	BLB	MLB	ROLB	CCB	RCB	3CB	S	S.
Green B	Offense	85 G.Jennings	76 C.Clifton	73 D.Colledge	63 S.Wells	71 J.Sitton	65 M.Tauscher	88 J.Finley	80 D.Driver	12 A.Rodgers	30 J.Kuhn	45 O Johnson
		WR	L	F@	ပ	RG	RI	出	WR	OB	88	Œ
	Chicago	reen Bay Packers Chicago Bears Offense O	Green Bay PackersChicago BearsOffenseDefense85 G.JenningsLDE 79 R.PickettWR 13 J.KnoxLE	Green Bay Packers Chicago Bears Offense Defense Offense 85 GJannings LD 79 R.Pickett WR 13 J.Knox LE 76 C.Ciffron NT 90 B.Raji LT 68 F.Omfyale DT	Green Bay Packers Chicago Bears Offense Defense Offense 85 GJennings LD 79 R.Pickett WR 13 J.Knox LE 76 CGIffron NT 90 B.Raji LT 68 F.Omivale DT 73 D.Colledge LOLB 52 C.Marthews LG 63 R.Garza NT	Green Bay Packers Chicago Bears Offense Defense Offense 85 G.Jennings LDE 79 R.Pickett WR 13 J.Knox LE 76 C.Clifforn NT 90 B.Raji LT 68 F.Omiyale DT 73 D.Collego LDB 52 C.Matthews LG 63 R.Garza NT 63 S.Wells BLB 50 A.Hawk C 57 O.Kreutz RE	Green Bay Packers Chicago Bears Offense Chémse Offense 85 Galenings LD 79 R.Pickett WR 13 J.Knox LE 76 C.Cliffon NT 90 B.Raji LT 68 F.Omiyale DT 73 D.Colledge LOLB 52 C.Matthews LG 63 R.Garza NT 63 S.Wells BLB 50 A.Hawk C 57 O.Kreutz RF 71 J.Sitron MLB 56 N.Bannett RG 60 L.Louis WIB	Green Bay Packers Chicago Bears Offense Defense Offense Chicago Bears 85 GJennings LD R 79 R-Pickett WR 13 JKnox LE 76 C.Giffron NT 90 B-Raji LT 68 F.Omiyale DT 63 S.Wells B.Raj C 57 O.Kreutz NT 63 S.Wells B.B 50 A.Hawk C 57 O.Kreutz RE 71 J.Sitron MLB 56 N.Bament RG 60 L.Louis WLB 65 M.Tauscher ROLB 58 F.Camboo RT 78 K.Sanfler MLB	Green Bay Packers Chicago Bears Offense Defense Offense Chicago Bears 85 GJennings LD 79 R.Pigett WR 13 J.Knox LE 76 C.Giffron NT 8 R.Raj LT 68 F.Omiyale DT 73 D.Colledge LOLB 52 C.Matthews C 67 O.Kreutz RE 63 S.Wells BLB 50 A.Hawk C 57 O.Kreutz RE 71 J.Sitton MLB 56 M.Bamett RE MLB 65 M.Tauscher ROLB 8 F.Zombo RT 78 K.Shafer MLB 88 J.Finley LOB 21 C.Woodson WR 80 E.Bennett SLB	Green Bay Packers Chicago Bears Offense Defense Offense Chicago Bears 85 G.Jenings LDE 79 R.Pickett WR 13 J.Knox LE 76 C.Clifton NT 90 B.Raji LT 68 F.Omiyale DT 73 D.Colledge LOLB 52 C.Marthews LG 57 O.Kreutz RE 71 J.Sitron MLB 56 A.Hawk C 57 O.Kreutz RE 65 M.Tauscher ROLB 58 F.Zombo RR MLB 80 L.Louis WLB 88 J.Finley LCB 21 C.Woodson WR 80 E.Bennett SLB 80 D.Driver RCB 33 T.Williams WR 23 D.Hester LCB	Green Bay Packers Chicago Bears Offense Defense Offense Chicago Bears 85 GJabnings LD 79 R-Pickett WR 13 JKnox LE 76 CJiffron NT 90 B-Raji LT 68 F,0miyale DT 73 DColledge LOLB 52 C,Matthews C 57 O,Kreutz RE 63 S,Wells BLB 50 A,Hawk C 57 O,Kreutz RE 65 M.Tauscher ROLB 58 F,Zombo RR RT 78 K,Shaffer MLB 80 M.Tinley LCB 31 T,Williams WR 23 D,Hester LCB 80 D,Driver RCB 38 T,Williams WR 23 D,Hester LCB 12 A,Rodgers RCB 37 S,Shields 08 B 6 J,Cutler RCB	Chicago Bears Chicago Bears Defense Offense Include nn Defense Include Include Include nn NT 90 R-Raji NT 10 R-Raji sqe LOLB 52 C-Matthews LG 63 R-Garza NT 9 nn MB 50 A-Hawik C 57 O.Kreutz RE 9 nn MLB 56 N.Barnett RG 60 L.Louis MLB 55 scher ROLB 88 F.Samboo NR 80 E.Bennett SLB 5 yr LGB 37 S.Nimilans WR 23 D.Hester LCB 3 yr S 38 T.Williams NR 30 Hester RCB 3 3 R NR 30 Hester RCB 3 3 3 R 3 3 3

GREEN BAY SUBSTITUTIONS — K 2 M.Crosby, P 8 T.Masthay, WR 16 B.Swain, CB 24 J.Bush, CB 28 B.Underwood, S 29 D.Martin, RB 32 B.Jackson, FB 35 K.Hall, LB 51 B.Poppinga, LB 54 B.Chillar, LB 55 D.Bishop, LS 61 B.Goode, C/G 72 J.Spitz, T/G 75 B.Bulaga, DE 77 C.Jenkins, IT 81 A.Quarless, TE 83 T.Crabtree, TE 86 D.Lee, WR 87 J.Nelson, WR 89 J.Jones, DE 94 J.Wynn, DE 98 C.Wilson, <u>DID NOT PLAY</u> — GB 10 M.Flynn. INACTIVES — CB 22 P.Lee, RB 23 D.Nance, S 26 C.Peprah, LB 59 B.Jones, G 67 N.McDonald, T/G 70 T.Lang, G/T 74 M.Newhouse, DE 96 M.Neal

							쁜	Г	SOAL	S (m	FIELD GOALS (made () & missed)	issed)									
M.Crosby			(38)	(38) 37B							R.Gould	1		49W	49WR (25) (19)	(19	_				
											-		NI		က		4		О	Н	Total
VISITOR:	Green Bay Packers	Bay	Pack	ers							7		က		0		7				17
HOME:	Chicago Bears	0 B	ears								0		7		0		13			,	20
Team	Qtr Time	Ф	Pla	V De	scrip	tion	Ext	ra P	oint)	Örj	Play Description (Extra Point) (Drive Info)								Visito	ō	Home
Packers	1 4:26		G.J	ennin	gs 7 y	d.p	iss fro	m A.	Rodg	ers (N	3.Jennings 7 yd. pass from A.Rodgers (M.Crosby kick) (6-60, 3:56)	(6-60, 3:	. (99	:	:	:	:		-	7	0
Packers	2 4:41		M.	rosb	M.Crosby 38 yd. Field Goal (14-73, 7:47)	d. Fi	og pi	al (1	1-73,	7:47)			:	:	:	:	:		:	9	0
Bears	2 0:26		6.0	Isen	9 yd. r	oass	from	J.Cutl	er (R	Goulc	G.Olsen 9 yd. pass from J.Cutler (R.Gould kick) (4-44, 1:24)	1:24)	-	- 1	- 1	:	-	- 1	:	10	7
Bears	4 14:39	6	D.H	ester	62 yd	l. pur	it retu	III (B	Goul	d kick	J. Hester 62 yd. punt return (R. Gould kick)		:	:	:	1	-	:	1	우	4
Packers	4 6:52		A.R	odge	rs 3 y	d. ru	<u>M</u>	rosb	/ kick	(12-	A.Rodgers 3 yd. run (M.Crosby kick) (12-72, 7:47)		-	:	:	:	- 1	1	1	17	14
Bears	4 3:59		R.G	plno	R.Gould 25 yd. Field Goal (7-67, 2:53)	Fiel	d Goa	9-2)	7, 2:5	3			-	:	:	:	:	:	1	17	17
Bears	4 0:04		R.G	plno	19 yd	Fiel	d Goa	7-4	5, 2:1	. (4	R.Gould 19 yd. Field Goal (7-45, 2:14)		:	:	:	:	-	:	:	17	20
					GRE	Ë	BA	7	H	NSIV	GREEN BAY DEFENSIVE STATISTICS (official)	TICS (c	offic	ial)							
	5	⋖	딘		Sck O	BH	H	딾	Ħ	Ö			5	۲	딥		Sck	QBH FF		띪	Int PD
T.Williams	7	0	2	7	-5	0	0	0	0-0	0	R.Pickett		-	2	0	က	9	က	0		- 0-0
A.Hawk	2	2	0	7	0 0 0-0	0	0	0	9	0	B.Raji		0	က	0	က	9	2	0		0 0-0
C.Woodson	4	_	2	2	9	-	-	0	9	0	C.Jenkins		-	0	0	-	1-7	_	0	0	0 0-0
C.Matthews	m	2	0	2	9	2	0	0	9	0	N.Barnett		-	0	0	-	9	0	0		0-0
M.Burnett	4	0	0	4	9	0	0	0	9	0	S.Shields		0	-	0	_	9	0	0	0	0-0
N.Collins	4	0	0	4	9	0	0	0	9	2	D.Martin		0	0	0	0	9	0	0	0	-15 1
F.Zombo	ო	-	-	4	우	2	0	0	9	0	Totals		34	4	2	48 3	3-22	4	_	0	-15 4
B.Chillar	-	2	0	က	9	0	0	0	0-0	0											

	U	Green Bay Packers	y Packe	ers					Chicag	Chicago Bear	s s			
RUSHING J.Kuhn		¥ E	YDS	AVG 5.2	ဗ္ ဗ	₽°	RUSHING J.Cutler	•	۳ ۲	YDS 37	AVG 12.3	_ 6		₽ °
A.Rodgers		1 5	50	10.0	4	0	M.Forte		Έ.	29	2.6	22.0		00
D.Jackson		_	7): 	=	>	J.Knox		უ -	p 67	2.0	2 0		0
Total		12	63	4.2	9	-	Total		8	77	4.3	16		0
PASSING A.Rodgers Total	ATT C 45 45	CMP YDS 34 316 34 316	SKYD 000 000 000	10 LG 1 28 1 28	<u>z</u>	RT 92.5 92.5	PASSING A J.Cutler Total	ATT CN 27 27	CMP YDS 16 221 16 221	S SK/YD 1 3/22 1 3/22	₽	35 35 35 35	<u>z</u>	RT 82.5 82.5
PASS RECEIVING J.Finley D.Driver J.Jones B.Jackson J.Nelson J.Kulbon J.Kulbon J.Kulbon J.Kulbon	Ö	O 0 0 0 4 6 4 6 4	708 115 61 55 27 20 20 20	AVG 12.8 6.8 6.8 6.7 10.0	LG 28 1 28 2 4 4 8 4 4 4 8 4 4 4 4 4 4 4 4 4 4	P • • • • • • •	PASS RECEIVING G.Olsen J.Knox E.Bennett M.Forte D.Hester	<u> </u>	δ το 4 εν σ	YDS 64 94 21 14 16	AVG 12.8 23.5 7.0 7.0 16.0 12.0	LG 21 23 35 35 15 15 15 15 15 15 15 15 15 15 15 15 15		6 -00000
Total		34	316	9.6 0.8	- 88		Total		16	221	13.8	35		-
INTERCEPTIONS D.Martin Total	S	8	YDS 15 15	AVG 15.0	5 5 5	٥°°	INTERCEPTIONS L.Briggs Total	Ø	<u>8</u>	YDS	AVG 1.0 1.0	LG		٩٥٥
PUNTING T.Masthay Total	Q ~ ~	YDS A 150 5 150 5	AVG 50.0 50.0	NET TB 19.0 0 19.0 0	N20	LG 58 58	PUNTING B.Maynard Total	N 2 2	YDS A 4 97 4 97 4	AVG 748.5 48.5	NET T 43.5 43.5	TB IN20		LG 49 49
PUNT RETURNS T.Williams (out/bnds) Returns	S NO	YDX 00 00 00 00 00 00 00 00 00 00 00 00 00	AVG 10:0 10:0	5000	a 5 0 5	٥٥٥	PUNT RETURNS D.Hester Returns	9 ° °	YDS 93	AVG 31.0	ნ	LG 62t 62t	0 5 5	<u>6</u>
KICK RETURNS J.Nelson	S NO	YDS	AVG 19.4	D 0	LG	Q 0	KICK RETURNS J.Knox D.Manning	ž	YDS 47 44	AVG 23.5 44.0	500	_	5 52 4	٥
Returns	2	26	19.4	0	40	0	(out/bnds) Returns	- ∞	91	30.3		4	0 44	0 0
FUMBLES J.Jones C.Woodson	Fum Lost 1 1 0 0	Own Rec	Yds TD 0 0	Opp FF Rec 0 0	Υds 0	Out TDBds	FUMBLES Fi G.Olsen B.Urlacher T. Jangings	Own Fum Lost	Rec 0	Yds TD 0 0 0 0 0 0 0 0 0 0 0 0 0 0 0 0 0 0	OP 100	₽X	2000	Bds 1
Total	-	1 0	0 0	1 0	0	0 0	Total			0 0				- c
TOTAL FIRST DOWNS By Rushing By Passing By Penalty THIRD-DOWN EFFICIENCY FOUR TH-DOWN EFFICIENCY TOTAL NET YARDS TOTAL NET YA	DOWNS EFFICIENC WN EFFICIENC	IS IENCY ICIENCY ICIE	ards pass.	Visiting Vis	3-9-0 (D ±	Home 18 18 18 19 11 11 2 5 6-19-33% 0-1-0% 276 48 5.8 77 77 18 4.3 2-9 199 3-22 221 27-16-1 6 5-1-0 2-48.5	Visi FGs - PATS had blocked Net Punting Average TOTAL RETURN YARDS (not inc. kickoffs). No. and Yards Punt Returns No. and Yards Interception Returns FURBLES Number and Lost TOUCHDOWNS Rushing Passing Punt Returns Kicking Made-Attempts Kicking Made-Attempts RED-ZONE EFFICIENCY SAFETIES FINAL SCORE FINAL SCORE FINAL SCORE FINES FINAL STORE FINAL	blocke arage. Junt Rel Cickoff F Cickoff F Intercept mber a ber and Made-A Ittempts Arade-A FFICIEN FFICIEN ESSION	ed	5	Visitor Packers 1-0 1-0 1-0 1-0 1-10 1-10 1-15 1-15 1-1	for	Home Bears 0-0 43.5 94.5 94.5 94.1 1-1 1-1 2-2 2-2 2-2 2-2 2-2 2-2 2-2 2-	0 MIO 10 4 W T T 8 O N O T T N N W % % C O T

GREEN BAY 28, DETROIT 26

GREEN BAY, Wis. (AP)—As far as Aaron Rodgers is concerned, the Green Bay Packers offense is at its best when using multiple-receiver shotgun formations to spread out opposing defenses.

So when the offense went scoreless in the second half and the Packers barely held on for a 28-26 victory over Detroit on Sunday, Rodgers saw his team not playing to its main strength

It was another sign that the Packers remain unsatisfied with what they've shown the rest of the NFL so far this season. Despite their 3-1 start, Rodgers chose his words deliberately but diplomatically, making his point without directly challenging his coaches.

Rodgers threw for 181 yards and three touchdowns. But he also threw a pair of interceptions for the Packers, who were coming off a sloppy they're a team with Super Bowl aspirations that has yet to prove it can play like one of the league's elite for a full game. performance in a loss at Chicago on Monday night.

If Sunday's game didn't feel like a satisfying win for Green Bay, it also didn't feel like anything approaching a moral victory for Detroit (0-4). It was

the franchise's 20th straight loss to the Packers in Wisconsin, a streak that began in 1992 and includes a playoff loss.

The Lions showed that they're more dangerous than they have been in the recent past, but it still wasn't enough to win.

The Packers appeared ready to rout the Lions when Charles Woodson returned an interception 48 yards for a touchdown and a 28-14 lead early

in the third quarter.

But the Packers' offense went silent in the second half while the Lions rallied for four straight Jason Hanson field goals to cut the lead to two points. Had the Lions been able to finish any of those drives with a touchdown instead of a field goal, they might be celebrating a victory.

A last drive by the Packers ran out the final 6:32 of the clock as Green Bay rediscovered its running game at the best possible moment.

Detroit again was without injured quarterback Matthew Stafford, but backup Shaun Hill looked poised under center. He threw for 331 yards and two touchdowns to Calvin Johnson, helping to make the game close despite the Lions committing 13 penalties. OFFICIALS — Referee: Mike Carey (94); Umpire: Richard Hall (49); Head Linesman: Dana McKenzie (8); Line Judge: Tim Podraza (47); Field Judge: Buddy Horton (82); Side Judge: Laird Hayes (125); Back Judge: Kirk Dornan (6); Replay Official: Tommy Moore

STARTING LINEUPS

ers	Defense	79 R.Pickett	90 B.Raji	52 C.Matthews	50 A.Hawk	56 N.Barnett	58 F.Zombo	21 C.Woodson	38 T.Williams	24 J.Bush	42 M.Burnett	36 N.Collins
Bay Packers					BLB							
Green		G.Jennings	A.Quarless	C.Clifton	D.Colledge	S.Wells	J.Sitton	M.Tauscher	J.Finley	D.Driver	A.Rodgers	B.Jackson
		82	8	9/	73	63	7	65	88	8	12	32
		WR	ш	5	P P	ပ	RG	RT	世	WR	QB	RB
	inse	C.Avril	N.Suh	C.Williams	93 K.Vanden Bosch	Z.Follett	L.Johnson	J.Peterson	C.Houston	J.Wade	C.Brown	L.Delmas
	Defe	92	8	66	93	49	55	98	23	24	39	26
Detroit Lions					뿚							
Detroi	ffense	0 B.Johnson	39 W.Heller	76 J.Backus	67 R.Sims	51 D.Raiola	66 S.Peterman	77 G.Cherilus	84 B.Pettigrew	81 C.Johnson	14 Sh.Hill	44 J.Best
	0	80										

GREEN BAY SUBSTITUTIONS — K 2 M.Crosby, P 8 T.Masthay, WR 16 B.Swain, CB 22 P.Lee, RB 23 D.Nance, CB 28 B.Underwood, S 29 D.Martin, RB 30 J.Kuhn, FB 35 K.Hall, LB 51 B.Poppinga, LB 55 D.Bishop, LB 59 B.Jones, LS 61 B.Goode, C/G 72 J.Spitz, T/G 75 B.Bulaga, DE 77 C.Jenkins, TE 83 T.Crabkine, TE 86 D.Lee, WR 87 J.Nelson, WR 89 J.Jones, DE 96 M.Neal, DE 98 C.Wilson, DID NOT PLAY — 08 10 M.Flynn. INACTIVES — S 26 C.Peprah, CB 37 S.Shleids, FB 45 Q.Johnson, LB 54 B.Chillar, G 67 N.McDonald, T/G 70 T.Lang, G/T 74 M.Newhouse, DE 94 J.Wynn.

DE 94 J.WyIIII.																					
							핌	Ö	OALS	FIELD GOALS (made () & missed)	& missed)	_									
J.Hanson	25SI	E .	33) (2	2) (45	55SH (39) (52) (49) (24)	_															
											-	7		က		•	41	O	Ы	Total	
VISITOR:	Detroit Lions	Lion	SI								0	14		9			9			56	
HOME:	Green Bay Packers	3ay l	Packe	LS							7	14		7			0		,	28	
Team	Qtr Time	a	Play	, Des	cript	ion (Extr	a Po	int) (Play Description (Extra Point) (Drive Info)								Visitor		Home	
Packers	1 12:40		D.Dr.	ver 2	9 vd.	pass	from	A.Ro	daers	2. Driver 29 vd. pass from A.Rodgers (M.Crosby kick) (4-55, 2:20).	ick) (4-55, 2		:	:		- 1	- 1	-	0	7	
Lions	2 14:14	_	C.Jol	nosu	1 23 VC	d. pag	ss fro	m Sh	, <u>≡</u> .	J.Johnson 23 vd. pass from Sh.Hill (J.Hanson kick) (8-63, 4:15)	k) (8-63, 4:1	5)	- 1	:		:	:	-	7	7	
Packers			J.Fin	ley 13	3 yd. p	ass f	rom /	4.R00	gers (J.Finley 13 yd. pass from A.Rodgers (M.Crosby kick) (3-12, 1:34)	ck) (3-12, 1:	34)	:	:	:	:	:	:	7	14	
Packers	2 6:48		G.Jer	ning	s 17 y	d. pa	ss fro	m A.	Rodge	G.Jennings 17 yd. pass from A.Rodgers (M.Crosby kick) (4-68, 1:32)	y kick) (4-68	3, 1:32)	:	- 1	-	-	-	:	7	21	
Lions			C.Jol	hnson	121 yc	d. pa	ss fro	m Sh	<u>∃</u>	3.Johnson 21 yd. pass from Sh.Hill (J.Hanson kick) (13-80, 6:40)	k) (13-80, 6:	(04	:	:	:	:	:	:	4	21	
Packers		_	C.W	ospoc	n 48 y	d. in	terce	otion	return	3.Woodson 48 yd. interception return (M.Crosby kick)	kick)	:	:	:	:	1	- 1	-	4	28	
Lions			J.Hai	nosu	J.Hanson 39 yd. Field Goal (12-48, 5:08)	Field	1 Goa.	1 (12-	48, 5:	08)		:	-	:	:	:	:	:	17	58	
Lions			J.Hai	nosu	J.Hanson 52 yd. Field Goal (9-59, 4:21)	Fielc	1 Goa.	l (9-5	9, 4:2	1)		-	-	-	-	:	:	:	20	28	
Lions	4 13:35		J.Hai	uson ,	49 yd.	Field	d Goa	1 (6-2	7, 1:3	J.Hanson 49 yd. Field Goal (6-27, 1:33)		-	:	:	:	:	:	:	23	28	
Lions	4 11:51	_	J.Hai	nosu	24 yd.	. Field	d Goa	l (6-1	2, 1:3	(6		-	:	:	:	:	:	:	56	28	
				ان	3REE	N	3AY	Н	FEN	GREEN BAY DEFENSIVE STATISTICS (official	ATISTICS	(offi	cial	_							
	4 5	H	FLT	S		QBH FF		FR	Int PD	O		5	V	띹	H		QBH FF	胀	Æ	Int PD	
C.Woodson	11 3	m	0			0		_		3 M.Burneti	rnett	2	-	0	က		0	0	0	0-0-0	
A.Hawk	12 0	_	0	12 0	_ 으	0	0	0	1-12	1 T.Williams	liams	2	0	0	2	0-0	0	0	0	0-0	
N.Barnett	6	<u></u>	0		_ 으	0	0	0		0 D.Martin	rtin	-	-	0		9	0	0	0	0-0-0	
F.Zombo	4 2	O.	_		_ 으	0	0	0		0 B.Raji	_	_	-	0		6-1	-	0	0	0-0-0	
J.Bush	3	<u></u>	0		_ 으	0	0	0		2 B.Pop	B.Poppinga	0	2	0	2	9	0	0	0	0-0-0	
C.Matthews	3	_	2		4	_	0	0			hop	0	-	0	-	9	0	0	0	0-0-0	
R.Pickett	ъ Г	_	0	4	_ 으	0	0	_		0 B.Jones	es	0	-	0	-	9	0	0	0	0-0-0	
N.Collins	3 0	_	0	3	0-0	0	0	0		2 M.Neal	a	0	0	0	0	0-0	0	-	0	0-0	
C.Jenkins	3	_	-	3 1	9	2	0	0	0-0	0 Totals	<u>s</u>	22	19	4	9/	3-23	4	_	-	-60 11	

	_	0	0	0		0	⊢ ~	i wi	۵,	- +		- 0	0	0	က	0		0	_	(B O) O			0	_	0	C	_	s	0	0	0			_
	무						R 50	105.3	F							F				LG	5		_	2	_		out	TD Bds	0	0	0			0
ı	LG	œ	4	9		16	=	2 1	P C	131	o t	12	5	-	48	LG	48t	12	48t	N20 	<u>.</u>	7 =	Ξ	P	24	24		Yds TI	0	0	0			c
							LG	48												B 0 0		·	-	c	0	0	ddo		0	0	-			
s	AVG	4.3	3.7	6.7		4.4	₽ «	ာက	AVG	9.0	12.7	15.0	15.0	1.0	15.1	AVG	48.0	12.0	30.0	36.0 36.0	ī	•		Ĭ			0	FF R	0		0			
cker		_	~				SK/YD	2/12	-	0.0	ש וכ	0	0	_	_			01	0	36.0 36.0	5 0	1.0	11.0	AVG	17.7	17.7		₽	0	0	0			C
ry Pa	YDS	ĕ	33	2		92			YDS	გ მ	25.0	12	==		181	YDS	48	12	90	AVG 41.0	٩	. —	_	۷	_	_		sp,	0	0	0			C
Green Bay Packers	_	6	6	က		21	YDS		ŏ,	4 c	o د	ı —	_	-	12	9	, –	_	5	•	ď	=	Ξ	YDS	124	124		Sec.	0	0	0			C
Gree	Ę					N	CMP 1	12	Ż						_	Z				YDS 123	! '		_		_	7	Own	Fum Lost Rec Yds	7	0	0			2
							₽±	1	<u>0</u>							S)			9 ~ ~				8			0	T I	7	0	0			2
	RUSHING	J.Kuhn	B.Jackson	A.Rodgers		Total	PASSING A	Total	PASS RECEIVING	J.Finley	G.lennings	J.Jones	D.Lee	B.Jackson	Total	INTERCEPTIONS	C.Woodson	A.Hawk	Total	PUNTING T.Masthay Total	PLINTRETIENS	T.Williams	Returns	KICK RETURNS	J.Nelson	Returns		S	J.Nelson	M.Neal	K.Pickett		;	Total
	2	0	0	0	0 0	00	RT	77.0	₽°	o c	v C	0	0	00	5 0	2	0	0	0	5 43 43	=	. 0 0	00	6	00	0	Ont	TD Bds	0	0 0	00	0	0 0	0
	P _C	40	9	ω (9 0	40	≧ ^	2	9 9	<u> </u>	25 55	12	6	16	25	LG	0	0	0	N20 1 1 1		120	15	P	30	30 0		Yds T	0	0	0 0	0	4	4
							LG	25												B 0 0	ن	, - (o –	ပ္	0 0	0	ddo	Rec	0	0	0 0	0	2	7
	AVG	13.3	4.2	4.0	0.0	5.9	<u>۵</u> م	1 2	AVG	4. 0	5.5	6.8	5.5	7.7	9.7	AVG	0.0	0.0	0.0	NET 28.0 28.0				-			Ü	H	0	0 (o -		0	7
suc	'n	53	20	0.0	9 6	23	SK/YD	3/23	ω·	– u	93	0 4	2	23	N —	'n	. 0	0	0	_	5	15.0	0.0 15.0	AVG	24.5	24.5		₽	0	0	0 0	0	0	0
it Li	YDS	Ŋ	വ	_		12			YDS	n 0	о с	സ	2	Ο τ	331	YDS				AVG 33.5								Yds	0	-5	0 0	0	0	-5
Detroit Lions	E	4	12	თ ,		- 51	CMP YDS		9	o u	o 6	2	4	ကင	34 2	9	-	-	2		XDX	55.	15	YDS	86	86	Own	Rec	0	0 .	_ <	0	0	_
ľ	ΕV						CMP 34	34	z						.,	Z				YDS 67 67		, ,		9	4 -	- 4	_	FumLost Rec Yds	-	0	0 0	0	0	_
							A ∓	54	Š							S				9 8 8								Fum	_	- 0	0 0	0	0	2
	RUSHING	Sh.Hill	J.Best	K.Smith	J.Felton C Johnson	Total	PASSING A	Total	PASS RECEIVING	B.Pettigrew	T.Scheffler	J.Best	K.Smith	B.Johnson	J.retton Total	INTERCEPTIONS	C.Houston	A.Smith	Total	PUNTING N.Harris Total	PUNT RETURNS	S.Logan	(out/brids) Returns	KICK RETURNS	S.Logan	Returns		LES	J.Best	Sh.Hill	K.Smith I Ekeiinha	A.Palmer	S.Logan	Total

-	Home	Visitor	
Lions	Packers	Lions	Pac
TOTAL FIRST DOWNS 24	16	FGs - PATs had blocked	
By Rushing 3	9	Net Punting Average28.0	.0 36.0
By Passing	6	TOTAL RETURN YARDS (not inc. kickoffs) 15	
By Penalty	-	No. and Yards Punt Returns1-15	
THIRD-DOWN EFFICIENCY 10-17-59% 3-7	3-7-43%	No. and Yards Kickoff Returns4-98	,-
FOURTH-DOWN EFFICIENCY0-0-0-0-0	: %0-0-0	No. and Yards Interception Returns2-0	-0 2-60
TOTAL NET YARDS431	261	PENALTIES Number and Yards13-102	
Total Offensive Plays78	40	FUMBLES Number and Lost2-1	
Average gain per offensive play5.5	6.5	TOUCHDOWNS	2 4
NET YARDS RUSHING123	. 36	Rushing	0 0
Total Rushing Plays	21	Passing	2 3
Average gain per rushing play5.9	4.4	Interceptions	0
Tackles for a loss-number and yards1-1	2-4 :	EXTRA POINTS Made-Attempts	-2 4-4
NET YARDS PASSING308	169	Kicking Made-Attempts	-2 4-4
Times thrown - yards lost att. to pass	2-12	FIELD GOALS Made-Attempts	-5 0-0
Gross yards passing	181	RED-ZONE EFFICIENCY	% 2-3-67%
PASS ATT-COMP-INT54-34-2 17	17-12-2	GOAL-TO-GO EFFICIENCY 1-2-50%	% 1-1-100%
Avg gain per pass play5.4	8.9	SAFETIES	0 0
KICKOFFS Number-In EZ-Touchbacks 7-0-0	5-1-1	FINAL SCORE 26	16 28
r and Average 2-33.5	3-41.0	TIME OF POSSESSION37:37	37 22:23
Had Blocked 0	0		

WASHINGTON 16, GREEN BAY 13 (OT)

There's stability provided by new quarterback Donovan McNabb. There's the turnover-producing and suddenly points-stingy defense, led by safety LANDOVER, Md. (AP)—There are plenty of places to point when trying to figure out why the Washington Redskins are 3-2. -aRon Landry. There's also been help from injuries to opponents' key players.

In the home locker room after Washington's 16-13 overtime victory over the Green Bay Packers on Sunday, the Redskins uniformly pointed to one

significant explanation for their success so far in 2010: coach Mike Shanahan.

For the fourth time in five weeks, Washington's game came down to the final play. On Sunday, it was Graham Gano's 33-yard field goal 6:54 into the extra period that made the difference, set up by Landry's diving interception of Aaron Rodgers at Green Bay's 39-yard line.

Rodgers sustained a concussion, the Packers said after the game, and it appeared to happen on that last play for their offense.

sions ended in punts. Even once they made it 13-all on Gano's 45-yard kick with 1:07 left in regulation, the Redskins had to weather a Packers drive The Redskins trailed 13-3 entering the fourth quarter. They were outgained 209 yards to 24 in the first quarter. Seven of their first eight possesthat ended with Mason Crosby hitting the left upright from 53 yards with 1 second left.

Under Shanahan's predecessor as head coach—Jim Zorn—and with McNabb's predecessor at starting quarterback—Jason Campbell—the Redskins went 4-12 last season.

By game's end, linebacker Clay Matthews was on the sideline, wearing a green Packers wool cap instead of a helmet, ice strapped to his injured Two of Washington's games this season have gone to overtime—including a 30-27 loss to Houston in Week 2—and two ended on passes thrown into the end zone by the opponent on the last play of regulation—including a 17-12 victory at Philadelphia last weekend. The Packers (3-2), meanwhile, are dealing with a long list of injuries.

left hamstring. Tight end Jermichael Finley was leaning on a pair of metal crutches, keeping weight off his hurt knee. Green Bay also had tight end Donald Lee (shoulder), defensive lineman Ryan Pickett (ankle), and safety Derrick Martin (knee) leave.

The Packers stumbled on one big sequence early: Already ahead 7-0 early in the second quarter, they had second-and-goal at Washington's 1 and Later, Washington's defense—a 3-4 scheme that ranks last in the NFL in yards allowed—was stuffing the Packers repeatedly. Green Bay's last came away with nothing. Rodgers' fourth-down pass to tight end Andrew Quarless was broken up in the end zone.

seven possessions resulted in four punts, two missed field goals and Rodgers' interception.

OFFICIALS — Referee: Gene Steratore (114); Umpire: Butch Hannah (40); Head Linesman: Jerry Bergman (91);Line Judge: Ron Marinucci (107); Field Judge: Bob Waggoner (25); Side Judge: Mike Weatherford (116); Back Judge: Dino Paganelli (105); Replay Official: Paul Weidner

	Washington Redskins	Offense	JO FOE	71 T.Williams NT 96 M.Kemoeatu	RDE	LOLB	ILB	ILB	ROLB	CB	RCB	SS	
STARTING LINEUPS			WR			O							RB
	ay Packers	Defense	2	NT 90 B.Raji	2	2	2	2	Ż	ణ	2	2	FS 36 N.Collins
	Green Bay	Offense	82	76 C.Clifton	73	63	71	75	88	80	12	32	86 D.Lee
			WF	L	9	ပ	RG	FI	出	W	g	88	Щ

GREEN BAY SUBSTITUTIONS — K 2 M.Crosby, P 8 T.Masthay, WR 16 B.Swain, RB 23 D.Nance, CB 24 J.Bush, CB 28 B.Underwood, S 29 D.Martin, RB 30 J.Kuhn, FB 35 K.Hall, LB 51 B.Poppinga, LB 53 M.Simpkins, LB 36 F.Zombo, LS 61 B.Goode, T/G 70 T.Lang, C/G 72 J.Spitz, DE 77 C.Lanffix, E 81 A.Quarless, TE 83 T.Crabtree, WR 87 J.Nelson, WR 89 J.Jones, DE 96 M.Neal, DE 98 C.Wilson, DID NOT PLAY — 08 10 M.Fynn. INACTIVES — CB 37 S.Shields, FB 45 Q.Johnson, LB 54 B.Chillar, LB 56 N.Barnett, T 65 M.Tauscher, G 67 N.McDonald, G/T 74 M.Newhouse, DE 94 J.Wynn.

		Total	13	16	Home	0	0	က	က	10	13	16		Int PD	0-0	0-0	0-0	0-0	0-0	1-64	- 64 8	
		Ы	0	က	ō	7 .	10	9	5	3	5	13		H		0	0	0	0		0	
		O			Visito	- 1	:	:	:	:	-	13				0	0	0	0	0	0	
		4	_	_		1	:	-	-	- 1	-	-		QBH FF	0	0	0	0	4	0	19	
(33)	(00)	71	_	10		-	-		:		:			Sck	9	9	9	0-0	9	0-0	5-35	
(45)	(45)					:	:	-	- 1	- 1	:	-		Ħ	2	က	က	2	7	7	73 5	
(96) 51WR (45) (33)	۷ ۸	က	က	0		:	-	- 1	- 1		-	-		딤	0	0	0	0	0	0	7	
26) 5	0 (02							1	:	:	:	-	cial)	۷	4	-	က	0	-	-	56	
		7	က	က		:	:	- 1	:	0:36)	:	-	offi	5	-	2	0	2	_	-	47	
FIELD GOALS (made () & missed)	a.dallo	- -l	7	0	Play Description (Extra Point) (Drive Info)	3.18) . J.Lee 5 yd. pass from A.Rodgers (M.Crosby kick) (6-90, 3:18)	M.Crosby 52 yd. Field Goal (41, 1:26)		M.Crosby 36 yd. Field Goal (9-70, 4:21)	A.Armstrong 48 yd. pass from D.McNabb (G.Gano kick) (2-60, 0:36)			GREEN BAY DEFENSIVE STATISTICS (official)			P.Lee	N.Collins	l F.Zombo) C.Jenkins) T.Williams) Totals	
ALS					t) (E	€	1:26	3:58)	4:27	McN	:51)	3:24).	Ë	Int PD	0	0	0	0	0	0	0	0
9					Poi	dgers	(4 -1	2-78,	02-6)	om D	-53, 2	-24,	岜			0	0	0-0	0	0	0	0
Ē					Extra	A.Ro	Goal	oal (1	Goal	ass fro	oal (7	oal (6	Ā	띪	0	0	0	0	0	0	0	0
					on (from	Field	G.Gano 26 yd. Field Goal (12-78, 3:58)	Field	yd. pg	G.Gano 45 yd. Field Goal (7-53, 2:51)	G.Gano 33 yd. Field Goal (6-24, 3:24)	N B	QBH FF	0	0	0	0	0	_	0	_
=	O C				cript	. pass	52 yd.	yd. F	36 yd	ğ 48	yd. F	yd. F	RE	g		_ O	- 0	rči –	· 0	D	۔ ق	6
WR 5			S	skins	Des	5 yd	ydso	no 26	osby;	nstroi	no 45	no 33	9	Sck	9-	Ö	0 ~	61.5-5.5	0-0 9	5.5-3	÷	÷
(52) (36) 48W/B 53111	7 (00		Green Bay Packers	Washington Redskins	Play	D.Le	M.C	G.Ga	M.C.	A.Arı	G.Ga	G.Ga		믭	-	0	0	5	0	5	_	_
59) ((70		Bay	ingtor	e	_	_	~	=+	35	_	0		Η	က	_	2	-	က	က	0	က
			3reen	Nash	Time	8:56	7:30	0:1	7:3	Ξ	1:0	8:06		5	10	7	2	2	က	က	2	2
			_		ğ	-	2	2	က	4	4	2		_								
M Crochy	W.CIUSDy		VISITOR:	HOME:	Team	Packers	Packers	Redskins	Packers	Redskins	Redskins	Redskins			D.Bishop	A.Hawk	C.Woodson	C.Matthews	B.Jones	B.Raji	B.Poppinga	M.Neal

	٥	Green Ray Packers	Jav D	rkore							Washington Padskins	900	Podek	94	l	l	
ONIDOLIO	5	} }	2 2	2	, ((F	CIVIDO	•	ļ	אר ווטופּ סריא	Yensu o	2 4	-		6
DNIIL ON	•	- 5	ב ב		ָ בְּי	•	ָּי פְּ	۰ <u>د</u>	DNIII DN			2		ָ כּ	ָ נַ		٠
B.Jackson		2	115	2	5.		_	0	K. Iorain		9	7	40	2.5	œ		0
A.Rodaers		4	က	30	7.5		15	0	D.McNabb		4	,	10	2.5	Ŋ		0
lkihn		c	_	10	-		_	_	K Williams		-			-	· -		
Total		, ,	1 1 1	1 1	9 0		- 7	0 0	Total		- 5				- c		> <
וטומו		=	-	_	3.2		_	>	lolal		7	.,	_	4.7	0		>
_		_		_	ᆮ	2	Z	R	PASSING	ΑT			SK/YD	<u>ا</u>	- Pe	z	R
A.Rodgers 4	46	27 29		4/23	_	32	-	75.7	D.McNabb	49	56	357	5/35	-	2	1	75.0
			293 4	4/23	_	35	-	75.7	Total	49	56		5/35	1	2	1	75.0
DASS DECEIVING	,	9	202		0//		ď	Ė	DASS DECEIVING	CINIX	2	207		0/4	-		£
D lookoon		2) (•	ָבָ בְּ	<u> </u>	2000		1) (<u></u>		> د
D.Jacksoll		ο.	7 (וכ	0.0		7 !	> 1	0.IMI055		- 1	- '	0 :	0.0	20		0
J.Jones		4	9	65	16.3		35	0	C.Cooley		7	_	69	6.6	30		0
D.Driver		4	2	∞	14.5		34	0	R.Torain		4	. 4	27	8.9	Ξ		0
A Quarless		4	Ľ	51	12.8		21	0	A Armstrong		C.	_	84	28.0	48‡		
- Notice of the second		٠ ,	, ~					•	Since I of		0 0			9 0	5 5		- c
J.Nelson		0	4	7	5.		23	>	J.Galloway		3		20	υ 	7		>
G.Jennings		2	ťΝ	22	11:0		14	0	M.Sellers		_	- •	22	22.0	22		0
D.Lee		2	2	2	11.0		17	-	K.Williams		_		6	9.0	6		0
J.Kuhn		2		22	2.5		4	С									
T Crahtrae		۰			0		٠,	· c									
Total		- 1	c	, ,	9 6			Э т	-+- -		Č		1	1	Ĺ		,
lotal		17	293	2	9.0		35	-	lotal		50		35/	13./	25		-
INTERCEPTIONS		0	YDS		AVG	_	P	2	INTERCEPTIONS	SNC	Q		YDS	AVG	P	·	2
T Williams		-	9		0 / 9		2		, apac								
Total			9		64.0		5 4	0 0	Total					0.0	0 0		0
			,		:		-	•			•		,	9	•		•
PUNTING		YDS	AVG	_	NET	_ 四·	N20	LG	PUNTING	۶°	YDS	AVG		NET TB	NZ		5
Total	9 9	284 284	47.3		36.2			27	Total	0 00	357	44.0		35.3		0 10	52
	, ;		2					5			8	-					1
PUNT RETURNS	ž	YDS		AVG	ပ္ပ		ပ္ မ	<u>و</u> د	PUNT RETURNS	ON SNO			AVG	ნ.	9 8		و م
i.willianis (out/hnds)	n +	`	0 0	0.0	V C		25 0	0 0	(downod)		n -	, t	2.7	- <	9		>
(onugano)	-		>	5	,		>	>	(howingu)				9 0	0 0	0 0		o c
Returns	2	75	2	15.0	2	٥.	52	0	Returns	.,	- ~	47	15.7	- c	300		0
KICK RETURNS	Š	VDS		۵/۸	H		ď	F	KICK BETIIBNS	ON ON		י	0//0	Ĺ	-	·	E
.I Melson		35		17.5			2 6	· -	B Banke				2 2	•	2 5		> و
D lee	10	38	. ~		0 0		26	0 0	C Simpson		J -	200	2.0.0	0 0	270		o c
M Cimpling	۷ +	ָ כֹ	2 0	2 0	0 0		0 0	> <	O.OHIIDSOIL				0.7	> 0	7		> 0
M.SIMPRINS	— L	0 0	> 0	0.0	0 0		O 8	-	B.Westbrook			و و	0.0	0 0	9 2	۰.	o 0
SIIIIIS	0	Ó	0	0.0	ر		20	>	Sillinian			00	0.0	>			0
		Own	_ ;		ddo			Ont		o	Own			ddo			Out
3LES	m E	Fum Lost Rec Yds	yds.					Bd	FUMBLES	Fum	Fum Lost Rec Yds	sc Yds	2	FF Rec	Yds	F	g
D.Lee		1	0	0	0	0	0	0 0	D.McNabb		0	1 -22	0	0	0	0	0
									L.Landry	0 0	0 0	0 0		- 0	0 9		0 (
Total	-	-		-	0	_	_	0	K.Moore Total	> -	o c) (-	-	o +		-	o c
lotal	.	- 1	- 1	-	,	,	- 1	- 1	lorai	-		77		-	2	- 1	· [
					Visitor	itor	Home	ne						Visitor		Home	

-	VISITOR	: Packers Re	: FGs - PATs had blocked	Net Punting Average36.2	: TOTAL RETURN YARDS (not inc. kickoffs) 139	: No. and Yards Punt Returns	No. and Yards Kickoff Returns5-68	: No. and Yards Interception Returns1-64	: PENALTIES Number and Yards9-63	FUMBLES Number and Lost1-1	TOUCHDOWNS	: Rushing0	Passing	: EXTRA POINTS Made-Attempts1-1	: Kicking Made-Attempts	FIELD GOALS Made-Attempts2-4	: RED-ZONE EFFICIENCY1-3-33%	: GOAL-TO-GO EFFICIENCY1-2-50%	SAFETIES	FINAL SCORE13	: TIME OF POSSESSION32:40	•••	
	ноше	Redskins	21	က	13	2	5-17-29%	0-1-0%	373	75	2.0	51	21	2.4	3-7	322	5-35	357	49-26-1	0.9	5-2-0	8-44.6	0
27.00	VISITOR	Packers	TOTAL FIRST DOWNS17	By Rushing 4	By Passing13	By Penalty	THIRD-DOWN EFFICIENCY 2-13-15% 5-17-29%	FOURTH-DOWN EFFICIENCY0-1-0%	TOTAL NET YARDS427	Total Offensive Plays67	Average gain per offensive play 6.4	NET YARDS RUSHING157	Total Rushing Plays	Average gain per rushing play9.2	Tackles for a loss-number and yards1-4	NET YARDS PASSING270	Times thrown - yards lost att. to pass	Gross yards passing 293	PASS ATT-COMP-INT46-27-1	Avg gain per pass play5.4	KICKOFFS Number-In EZ-Touchbacks 4-0-0	PUNTS Number and Average6-47.3	Had Blocked0



2010 UPDATED BIOGRAPHIES

THROUGH WEEK FIVE

56 Nick Barnett, LB, 8th Year, Oregon State

Suffered a wrist injury vs. Detroit and did not practice the following week... Scheduled to have surgery Oct. 13 and could miss up to eight weeks... Annually ranks at or near the top of the club's tackle charts, as he had 27 tackles (21 solo) through the first four contests (inactive at Washington)... Reached 1,000 career tackles early in the season, becoming only the third defender in franchise history to surpass the milestone since the statistic was established in 1975...Has led the team in tackles five times, and the only player in club history to top the tackle chart for three straight years (2003-05)...Also has recorded 15.5 sacks, nine INTs, seven fumble recoveries and a pair of forced fumbles since arriving in 2003 as the Packers' No. 1 pick...In 2005 set the single-season club record with 194 tackles (128 solo), breaking the mark of 180 that Mike Douglass hit in 1981...In 107 career games played, has only had eight contests with less than five tackles...Has 51 career games with double-digit tackle totals, including 10 with 15 or more...In a career defined by consistent play, has been capable of spectacular bursts, including a three-game streak in 2004 where he posted 39 tackles and a sack, a similar stretch in 2005 when he had 50 stops and an INT with a 95-yard TD return, and three straight games in 2007 when he notched 43 total tackles and a pair of sacks.

- ▶at Philadelphia (9/12): Started at Mack LB and had six stops (five solo) and a tackle for a loss. Part of defensive surge that stuffed Eagles QB Michael Vick for no gain on 4th-and-1 with two minutes remaining to clinch the victory. After missing some time in the preseason as a precaution, participated in 60 plays in the contest, equaling LOLB Clay Matthews for the most action among LBs.
- ▶vs. Buffalo (9/19): With eight stops (six solo), hit 1,000 career tackles, joining team's all-time tackle leader, John Anderson (1,020) and Johnnie Gray (1,001) in achieving the feat...Also had a tackle for a loss and a QB hit in an outstanding day for the defense, holding the Bills to just seven points and 186 net yards.
- ▶at Chicago (9/27): Recorded one tackle, tying him with Gray for second alltime on the Packers' tackle charts...Had a diving INT in the fourth quarter negated by a roughing-the-passer penalty.
- ▶vs. Detroit (10/3): Had 12 tackles (three solo), giving him 1,013 for his career...Exited game briefly in the first half with a sprained wrist and went to the locker room for X-rays, but returned to the contest with a splint wrapped in tape.
- ▶at Washington (10/10): Inactive...Held out of practice during the week with the injured wrist.

Josh Bell, CB, 3rd Year, Baylor

Reserve entered training camp looking to compete for playing time in the secondary as a nickel or dime DB, but suffered a sprained right foot during the annual Family Night Scrimmage (Aug. 7) and was placed on injured reserve, Aug. 7.

20 Atari Bigby, S, 5th Year, Central Florida

Veteran S opened 2010 on reserve/PUP after reinjuring his left ankle during the pre-training camp conditioning test, July 30...Underwent surgery, Aug. 6 and placed on reserve/PUP, Aug. 31, at the first roster reduction.

55 Desmond Bishop, LB, 4th Year, California

Key reserve at LB and perennial special teams standout could see increased playing time with Nick Barnett's wrist injury...Started and responded with a solid outing at Washington in his first start since 2008...Has recorded 51 special teams stops since 2007, including a team-high 22 last season... Also a cog in various sub packages over the last two seasons, including the five-LB 'Psycho' personnel group used effectively by defensive coordinator Dom Capers...Aggressive hitter, and filling holes against the run also considered among his strengths.

▶at Philadelphia (9/12): Despite not participating in final week of training camp practice and being held out of preseason finale with an injured hamstring, was active and played on all facets of special teams, registering a tackle on coverage units, the 50th special teams stop of his career...Played

in his 25th consecutive regular-season game.

- ▶vs. Buffalo (9/19): Did not participate in practice throughout the week with an injured hamstring and was on the inactive list. Sidelined for his first game since at Tennessee, 11/2/08 (inactive hamstring).
- ▶at Chicago (9/27): Played on special teams, did not register a tackle.
- ▶vs. Detroit (10/3): Played briefly on defense and had one assisted tackle and added a tackle on special teams.
- ▶at Washington (10/10): Started at Mack LB while filling in for Nick Barnett, the second start of his career and first since vs. Houston, 12/7/08... Responded with a career-best 13 tackles (nine solo), one sack, a tackle for a loss, three QB hits and a pass defensed...Tackle total led the team... Drilled QB Donovan McNabb for an 8-yard loss on the Redskins' final drive of the second quarter, notching the second sack of his career...Hustled to break up a pass on third down across the deep middle to WR Santana Moss in the third quarter, forcing a punt...Played in the 45th game of his NFL career.

75 Bryan Bulaga, T/G, Rookie, Iowa

Started the first game of his career at RT at Washington, Oct. 10...Also during the season has served as the top reserve at LG and LT, seeing extended playing time at LT when starter Chad Clifton has gone to the sidelines periodically to nurse injuries...Competed with LG Daryn Colledge for the starting spot throughout training camp before ultimately settling into backup role...First-round pick (23rd overall) was the 2009 Big 10 Offensive Lineman of the Year.

- ►at Philadelphia (9/12): Appeared on special teams in first NFL contest, blocking on field goals and extra points.
- ▶vs. Buffalo (9/19): Saw his first regular-season playing time at LT, taking over when Clifton was slowed by knee soreness in the first half. Entered the game with just under six minutes remaining in the second quarter and played the rest of the contest...Part of an offensive line that did not allow a sack, and the Packers scored on their first three possessions of the second half.
- ►at Chicago (9/27): Played special teams and also saw action in reserve of Clifton late in the first half.
- ▶vs. Detroit (10/3): Played on special teams.
- ►at Washington (10/10): Started at RT in place of Mark Tauscher, protection and blocking helped the Packers to 427 total net yards, and a season-high 157 yards rushing on 17 carries.

42 Morgan Burnett, S, Rookie, Georgia Tech

Placed on injured reserve, Oct. 7 after suffering a torn ACL knee injury vs. Detroit, Oct. 3...Was only the second rookie S to open the season as a starter since 1988...In the first four games, recorded 15 tackles (11 solo) and an INT...Claimed the starting spot when 2009 starter Atari Bigby opened the year on reserve/PUP...Became only the second rookie to open the season at S for the Packers since Chuck Cecil in 1988, joining current FS and two-time Pro Bowl selection Nick Collins (2005) in achieving the feat.

- ▶at Philadelphia (9/12): In NFL debut, had four tackles (three solo), tied for second among DBs...Part of a defensive effort that held Eagles WRs Jeremy Maclin and DeSean Jackson to eight catches for 68 yards and a TD...Joined CB Sam Shields, who started at nickel CB, as the first Green Bay rookie twosome to open a season as starters since the AFL-NFL merger in 1970. They were the first rookie duo to both start a game in the secondary for the Packers since Collins and CB Mike Hawkins Dec. 19, 2005 at Baltimore.
- ▶vs. Buffalo (9/19): Started at SS and posted his first career INT, wrestling the ball away from WR Roscoe Parish in the fourth quarter, as both players arrived at the low pass at nearly the same time at the Green Bay 41. The turnover led to a five-play, 52-yard TD drive that put the Packers ahead, 34-7...Added four tackles (three solo) and a pass defensed...Turned in a top performance against his former college coach and current Buffalo head coach Chan Gailey.
- ▶at Chicago (9/27): Started at SS, and posted four tackles (two solo).

▶vs. Detroit (10/3): Started at SS and had three stops while playing in 23 plays, but suffered a torn ACL in his knee, ending his season...Could have played up to 10 plays with the injury.

24 Jarrett Bush, CB/S, 5th Year, Utah State

Key special teams performer throughout his career adds proven experience to the secondary and the versatility to play both S and CB...Playing time in the secondary could increase with the injuries at both positions in recent weeks...Annually ranks among the top tacklers on the coverage units, and also a willing and effective blocker for the return team...Has contributed briefly on defense in 2010 after gaining valuable experience late last season, starting three contests as a nickel CB and recording a career-best 26 stops and an INT.

- ▶at Philadelphia (9/12): Praised by special teams coaches for his blocking on kick returns, with WR Jordy Nelson posting five returns for 156 yards (31.2 avg.)...Also sparkled as outside 'gunner' on punt return coverage units, helping limit Eagles returner DeSean Jackson to two returns for 14 yards...In limited action had a tackle on defense.
- ▶vs. Buffalo (9/19): Played on special teams, registering no statistics.
- ▶at Chicago (9/27): Played on special teams.
- ▶vs. Detroit (10/3): Played extensively on defense for the first time in 2010, notching five tackles (three solo)...With CB Sam Shields on the inactive list, played nickel CB.
- ▶at Washington (10/10]: Played on special teams.

54 Brandon Chillar, LB, 7th Year, UCLA

Athletic defender gives coaching staff multiple options because of his versatility and ability to adapt to different schemes...Has been inactive for the last two games with an shoulder injury suffered at Chicago, Sept. 27... Has the speed and skill to stay on the heels of RBs and TEs in coverage, and the sudden hitting ability to fill against the run...In 29 games with the Packers, has averaged over four tackles, added three sacks, knocked away 13 passes, added an INT and recovered a fumble while ranging from sideline to sideline...In serious contention for starting ROLB spot throughout training camp, a position eventually landed by Brad Jones, before being moved back to Buck LB...Constant appearances in substitute packages makes him extremely important cog in defense...In three games, has recorded 13 stops (10 solo) and an INT...First INT of his career came against Buffalo, Sept. 19.

- ▶at Philadelphia (9/12): Started at Buck LB in nickel package, his 12th start with the Packers, and rarely left the field...Recorded seven tackles (six solo) to rank second on team to LOLB Clay Matthews. Tackle total the highest since he posted 10 at Minnesota, 10/5/09...Marked the 90th regular-season contest of his NFL career, and 27th with Green Bay.
- ▶vs. Buffalo (9/19): Played in reserve, but had the first INT of his career on the Bills' opening drive of the second half, stepping in front of a QB Trent Edwards pass that had been tipped. Added a 9-yard return, and the turnover led to a seven-play, 39-yard drive that pushed Green Bay ahead, 20-7...Also posted a pair of tackles.
- ▶at Chicago (9/27): Played in reserve on defense, and had three tackles, including a solo stop....Suffered a shoulder injury in the contest.
- ▶vs. Detroit (10/3): Inactive (shoulder).
- ▶at Washington (10/10): Inactive (shoulder).

76 Chad Clifton, T, 11th Year, Tennessee

Veteran pass protector has been the cornerstone of the offensive front since his arrival as the 44th overall pick in 2000 and a key part of a Green Bay offense that has ranked among the NFL's top 10 in seven of his 10 seasons...2009 Pro Bowl alternate has also cleared lanes for eight 1,000-yard rushers during his tenure, and five of the club's top eight single-season rushing totals...Entered unrestricted free agency in the offseason but resigned with the team in early March.

- ▶at Philadelphia (9/12): Started at LT, opening the season on the active roster for the first game for the 11th straight season.
- ▶vs. Buffalo (9/19): Started the 140th game of his career and played in 145th, but struggled performance-wise with a nagging knee injury early and was replaced by rookie Bryan Bulaga. Practice time was limited

throughout the week.

- ▶at Chicago (9/27): Started, but again was replaced briefly by Bulaga in the first half before returning to the field in the third quarter...Part of an offensive line that did not allow a sack.
- ▶vs. Detroit (10/3): Started at LT.
- ▶at Washington (10/10): Started at LT, the 111th of the last 117 regularseason games that he has started. Blocked for a rushing attack that had 157 yards, a season-high total, on 17 attempts.

Streaks & Milestones

•Marching toward the 150-game career milestone in Green Bay, having now appeared in 148 contests. Reaching the total would make him only the 19th player in club history to do so.

73 Daryn Colledge, G, 5th Year, Boise State

Including all five this season, he is the only offensive lineman to start the last 38 regular-season games, with his playing time coming primarily at LG...Pushed in the preseason by No. 1 pick Bryan Bulaga, a challenge he met by retaining his starting spot at LG...The versatile blocker slid over to LT for two games in 2009 when needed because of injuries along the offensive front...Re-signed May 10 as a restricted free agent.

- ►at Philadelphia (9/12): Started at LG, opening the season as a starter for the third consecutive year.
- ▶vs. Buffalo (9/19): Started at LG, as offensive line did not allow a sack.
- ►at Chicago (9/27): Opened at LG, as the offensive line did not allow a sack for the second straight contest.
- ▶vs. Detroit (10/3): Started at LG.
- ►at Washington (10/10): Has not missed a game in his career, a streak of 69 straight games, with 65 starts...The only offensive lineman to start the last 38 contests...Helped the offense rush for a season-high 157 yards on 17 attempts.

36 Nick Collins, S, 6th Year, Bethune-Cookman

Through the first five contests at FS, he has recorded 23 tackles – 20 solo – and five passes defensed...Now in the prime of his career, has gone from an instant starter as a rookie to one of the NFL's most decorated DBs... Two-time Pro Bowl selection is more than just a sure tackler with quick feet and the rare ability to cover any target, he is a playmaker who can convert turnovers into TDs...Has been voted to the Pro Bowl each of the last two years, the first Packers S to earn the honor consecutively since LeRoy Butler (1996-98) – and in addition earned second-team All-Pro honors from *The Associated Press* for the second straight year in 2009... In his career, has 17 INTs for 473 yards with four TDs, four forced fumbles and a fumble recovery...Of his career INTs, 10 have come in the second half, for 288 return yards and three TDs...Leads all NFL safeties with 13 INTs since the start of 2008, and his 405 return yards in that time frame lead the league.

- ▶at Philadelphia (9/12): Started at FS, posting four solo tackles. Marked the sixth straight season he opened a year in the starting lineup.
- ▶vs. Buffalo (9/19): Started at FS...Recorded nine stops, his highest regularseason tackle total since notching 11 vs. Houston, 12/7/08...Marked the 10th time in his career that he posted nine or more tackles in a contest... Also notched a pass defensed...Suffered a strained hip flexor late in the contest.
- ▶at Chicago (9/27): Collided with a teammate during a tackle on the opening drive and injured his left knee, but went to the locker room to have the joint taped and returned to action later in the first half...Recorded four tackles (two solo)...Had an INT of a deep pass with 1:51 remaining, but it was negated by a pass interference penalty on S Morgan Burnett. The penalty moved the Bears to the Green Bay 9.
- ▶vs. Detroit (10/3): Started at FS and had three stops and a pair of pass break-ups.
- ▶at Washington (10/10): Rarely left the field, starting at SS and recording three tackles and a pair of passes defensed...Made a leaping deflection of a QB Donovan McNabb pass intended for WR Joey Galloway in the fourth quarter, knocking away the pass on third down to force a field goal attempt that was missed.

Streaks & Milestones

- Has started 82 of a possible 85 regular-season games in career, missing three contests midway through the 2007 season with a knee injury.
- With four, is tied with Johnny (Blood) McNally for fifth on the Packers' all-time list for INT returns for TDs. Needs one to tie Darren Sharper and Bobby Dillon for third.

83 Tom Crabtree, TE, 1st Year, Miami (Ohio)

A rugged blocker and key performer on special teams, his contributions on offense could increase with the recent injuries at the position... Through five games is tied for second on the coverage units with six special teams tackles and had his first career catch at Washington...Earned a roster spot in what was a deep group of TEs despite playing with a sprained right wrist in a cast during training camp...Initially turned heads on the practice squad in 2009.

- ▶at Philadelphia (9/12): Participated on special teams and offense...Lauded by coaches for blocking on kick return unit, where WR Jordy Nelson averaged over 31 yards on five returns. Also added a special teams tackle.
- ▶vs. Buffalo (9/19): Posted a pair of tackles on special teams, and the coaching staff termed him one of the club's best performers over the first two weeks. Awarded game ball for special teams play, as Nelson averaged over 30 yards on a pair of kick returns.
- ▶at Chicago (9/27): After missing some time during the week with an injured arch, played on special teams and as a reserve on offense.
- ▶vs. Detroit (10/3): Played on offense and special teams, posting one assisted tackle on the coverage units.
- ▶at Washington (10/10): Credited with a tackle on kickoff coverage and saw extended duty on offense after the injuries to Jermichael Finley and Donald Lee in the first half...Hauled in the first reception of his career, a 3-yard grab early in the fourth quarter.

2 Mason Crosby, K. 4th Year, Colorado

After five games, has 35 points on 14/14 PATs and 7/10 FGs...Currently is tied for 13th in the NFL in scoring among all kickers...Of the three FGs he failed to convert this season, one was blocked and the others were from 48 and 53 yards...Put long work into increasing his strength into the offseason, and has become one of the NFL's strongest kickers, drilling a career-long - and team-record - 56-yard FG in the opener at Philadelphia... Also had a 49-yarder in the contest, which gave him 400 points in 49 career games, tied for the the second-fewest contests needed to reach the 400-point milestone in NFL history, behind Jan Stenerud (47) and tied with Gino Cappelletti (49)...Has 10 career FGs of 50 yards or more...Has scored 10 or more points in 20 career games...No current player has scored at a faster rate than Crosby since he entered the NFL in 2007...Scored 129 points in 2009, connecting on 27 of 36 field goal attempts and 48 of 49 PATs...Crosby set an NFL record for most points scored by a player in his first three seasons with 397, eclipsing New England's Stephen Gostkowski (388 points, 2006-08).

- ▶at Philadelphia (9/12): Opened the season in top form, connecting on 49- and 56-yard FGs, the latter now ranking as the longest in club record books. The kick topped the previous team record of 54 yards held by K Chris Jacke (at Det., Jan. 2, 1994), K Ryan Longwell (at Tenn., Dec. 16, 2001) and K Dave Rayner (at Phil., Oct. 2, 2006)...Both FGs came in the second quarter...The 56-yarder came as time expired in the first half, capping a quick seven-play, 39-yard drive that pushed the Green Bay lead to 13-3. It ranks No. 2 in the history of Lincoln Financial Field behind David Akers' 57-yarder vs. New England on Sept. 14, 2003, the stadium's inaugural season...Added three PATs, kicked one touchback.
- ▶vs. Buffalo (9/19): Had a pair of FGs, from 44 and 24 yards in the first quarter, and added four PATs to finish with 10 points...Also recorded a touchback on a kickoff.
- ▶at Chicago (9/27): Had a 38-yard FG and a pair of PATs, and also had a 37-yard attempt blocked in the third quarter, his first unsuccessful kick of 2010.
- ▶vs. Detroit (10/3): Had four PATs and one touchback on a kickoff.
- ▶at Washington (10/10): Had seven points in the contest, connecting on two of four FG attempts and a PAT...Split the uprights on a 52-yard FG in the second guarter, the 10th of 50 yards or more in his career...Added a

36-yarder in the third quarter...Misfired on the Packers' following drive, missing a 48-yard attempt wide right...With a chance to win the game with seven seconds remaining in regulation, his 53-yard FG attempt hit the left upright.

80 Donald Driver, WR, 12th Year, Alcorn State

The club's all-time leading receiver extends his records in every game with each reception...After five games, leads the team with 25 catches, ranks second on the club with 276 receiving yards (11.0 avg., long of 48) and is tied for the team lead with three TDs...Of his catches, a club-high 16 have gone for a first down...Opened 2010 with a running streak of six straight 1,000-yard receiving seasons and eight consecutive years with 50 or more catches...89-yard receiving day vs. Detroit was the 41st time in his career he posted 80 or more yards in a game...Three-time Pro Bowl selection underwent minor arthroscopic surgery on both knees during the offseason, but has shown no signs of slowing down and rarely misses a repetition in practice...Signed a two-year contract extension on Aug. 6 that runs through 2012 and could allow him to retire with the lone team he's played for, though he aims to play until he's 40.

- ▶at Philadelphia (9/12): Started the 125th game of his career all with the Packers and had five catches for 30 yards, including a 6-yard scoring grab with 1:48 remaining in the first half that was the 50th receiving TD of his NFL career. TD moved him into a tie with WR Max McGee for fourth in club record books in scoring receptions, and gave him 51 TDs for his career (including one rushing)....Of his five grabs, two went for a first down.
- ▶vs. Buffalo (9/19): Played in his 163rd game with Green Bay, moving into sole possession of 10th all-time for games played in team history, past C Larry McCarren and G Ron Hallstrom (162 each)...Had four grabs for 38 yards and a TD, giving him 51 receiving TDs for his career. The total moved him into sole possession of No. 4 in club record books and out of a tie with McGee...Caught a 13-yard pass on the game's opening play...Capped the Packers' first drive of the second half with a 9-yard scoring grab.
- ►at Chicago (9/27): Posted nine catches for 61 yards...Marked the 12th game of his career with nine or more catches...Reception total was his highest since hauling in 10 vs. Detroit, Nov. 22, 2007.
- ▶vs. Detroit (10/3): Had three catches for 89 yards and a TD, giving him 21 receiving TDs at Lambeau Field, breaking a tie for second with WR Sterling Sharpe on the stadium's all-time list. He now trails only WR Antonio Freeman, who had 36 TD grabs at Lambeau...Played in his 165th game, 10th most in team history...29-yard TD grab was actually intended for TE Jermichael Finley, but Driver curled underneath the TE's route and made a diving catch while Finley pulled up and out of the way...Also hauled in a 48-yard reception in the second quarter that set up a TD strike to WR Greg Jennings on the next play...Primarily worked the underneath routes, with a long catch of 11 yards, with six of his receptions coming in the second half.
- ▶at Washington (10/10): Extended streak of games with at least one catch to 132, and 138 including the postseason...Had four catches for 58 yards, including a 34-yard grab that set up a FG in the third quarter.

Streaks & Milestones

- Ranks first on the club's all-time reception list with 672.
- Has caught a pass in 132 consecutive games (138 including postseason),
 No. 1 in franchise history.
- Ranks fourth all-time in yards from scrimmage with 9,543. Needs 170 yards to move past No. 3 Jim Taylor (9,712).
- Ranks second in team history with 9,326 career receiving yards, trailing only WR James Lofton (9,656).
- Has 22 career 100-yard receiving games, ranking fourth in team history. Needs two to equal No. 3 Don Hutson (24) on the team's all-time list.
- One of only two players in the NFL (Indianapolis WR Reggie Wayne) to have 1,000 yards receiving each of the last six seasons (2004-09).
- Has caught 50 or more passes in a season a franchise-best eight times, topping Lofton and Sterling Sharpe (seven each).
- All-time leader in receptions (318) and yards (4,412) at Lambeau Field.
- Has posted four 80-catch seasons to tie Sharpe's franchise mark.

88 Jermichael Finley, TE, 3rd Year, Texas

Suffered a knee injury at Washington, Oct. 10, on the game's second play from scrimmage and did not return. It was announced the following day he would have surgery Oct. 12...Entered his third season as a central figure in the Packers offensive attack and ranked among the NFL's top TEs over the first four games...Led the team in receiving yards (301) and average (14.3) after four contests and had 21 receptions...His yardage total was tied for second in the league behind San Diego's Antonio Gates (386) among all TEs...Has reached nine catches twice in his career: late last season vs. Pittsburgh and at Chicago, Sept. 27, the highest total in club history for a TE...Has gone over 100 receiving yards twice this season, tying a club record for TEs (Paul Coffman, 1979) in a single season...Has four receptions of 25-plus yards in 2010, and seven receptions of 20 yards or more...Also concentrated in the offseason on his strength and polishing his blocking techniques.

- ▶at Philadelphia (9/12): Had four catches for 47 yards (11.8 avg.), including a long of 20. Three of his catches were for first downs.
- ▶vs. Buffalo (9/19): Started and had four receptions for 103 yards (25.8 avg.), including a long of 34...Ran down the sideline with a 34-yard grab early in the first quarter, the game's longest play from scrimmage...Had a 32-yard catch on the Packers' next possession, sprinting under a lofted pass...Moved the chains with another long reception in second half with a 22-yard grab...Average of 25.8 yards per catch was the second-best single-game performance in team history (min. four receptions) by a TE, trailing Coffman's 30.5-yard mark on four receptions at Chicago on Dec. 18, 1983.
- ▶at Chicago (9/27): Tied his career high with a team-leading nine receptions, equaling his total vs. Pittsburgh, Dec. 20, 2009, and also had 115 yards... Posted his second straight 100-yard game. Ranks as only the second TE in club history to achieve the feat, matching Coffman in 1979...Already ranks second in team record books in 100-yard performances for TEs, with three, trailing Coffman with six...Had catches of 26, 28, and 20 yards in the contest, giving him seven of 20-plus yards on the season...Departed in the final quarter due to leg cramps and went to the locker room for an IV and then returned for the final series, but did not have another catch.
- ▶vs. Detroit (10/3): Had a relatively quiet week compared to his last two games, with a team-high four catches for 36 yards, including a 13-yard TD grab that gave the Packers a 14-0 lead with 10:05 remaining in the first half.
- ►at Washington (10/10): Injured on the second play from scrimmage (knee) and did not return. Scheduled to have knee surgery Oct. 12.

10 Matt Flynn, QB, 3rd Year, Louisiana State

Reserve passer was praised by coaching staff for continued improvement in accuracy, arm strength and mastery of the offense during training camp and the preseason. Appeared in 15 games in 2009, serving as the team's primary holder through the first 13 contests, but also coming on in relief of QB Aaron Rodgers in four contests.

- ▶at Philadelphia (9/12): Active, did not play.
- ▶vs. Buffalo (9/19): Active, did not play.
- ▶at Chicago (9/27): Active, did not play.
- ▶vs. Detroit (10/3): Active, did not play.
- ▶at Washington (10/10): Active, did not play.

61 Brett Goode, LS, 3rd Year, Arkansas

Has performed flawlessly in each of the team's 37 games since being signed as an injury replacement for J.J. Jansen on the eve of the 2008 season...Has added four tackles and a fumble recovery on special teams during his career.

- ►at Philadelphia (9/12): Handled snapping duties, including a perfect delivery on K Mason Crosby's 56-yard FG in the second quarter, the longest FG in franchise history.
- ▶vs. Buffalo (9/19): Played as long-snapper.
- ▶at Chicago (9/27): Played as long-snapper.
- ightharpoonup vs. Detroit (10/3): Long snapped on punts and placements.
- ▶at Washington (10/10): Served as long-snapper.

25 Ryan Grant, RB, 4th Year, Notre Dame

Suffered a significant ankle injury in the opener at Philadelphia and was placed on injured reserve, Sept. 14....In the previous three seasons had been the workhorse of the Packers' offense...In 2009 started all 16 games and was named a Pro Bowl alternate, leading the team with a career-high 1,253 rushing yards and a career-best 11 TDs on 282 carries (4.4 avg.)... Ranked seventh in the NFL in rushing yards...Also had 25 receptions for a career-high 197 yards (7.9 avg.)...Finished ninth in the NFL in yards from scrimmage with 1.450.

▶at Philadelphia (9/12): Was off to his typically productive start, rushing for 45 yards on eight carries (5.6 avg.) before suffering a right ankle injury with 6:07 remaining in the first half after an 18-yard burst.

35 Korey Hall, FB, 4th Year, Boise State

Hard-nosed blocker with sure hands has been a key part of the Packers' offensive fortunes since his arrival in 2007...Unselfish player who has never recorded a rushing attempt since being converted to FB from college LB in 2007...Also one of the club's best special teams players, with a team-high seven tackles this season and 44 in his career...Hauled in five passes for 41 yards in 2009.

- ▶at Philadelphia (9/12): Started at FB, added two special teams tackles... Awarded a game ball by coaching staff after being credited with five knockdown blocks.
- ▶vs. Buffalo (9/19): Inactive (hip).
- ▶at Chicago (9/27): Returned to the active roster, blocking for a rushing attack that averaged 4.2 yards on 15 carries and playing special teams, notching one stop.
- ▶vs. Detroit (10/3): Did not start with the offense opening in a two-TE alignment...Delivered punishing blocks on the final drive, when the Packers ran out the final 6:32 off the clock, primarily on the yardage gained by RB John Kuhn behind the FB's blocking...Recorded one tackle on special teams.
- ▶at Washington (10/10): Did not start as the offense again opened in the two-TE formation...Blocked for a rushing attack that had a season-high 17 carries for 157 yards (9.2 avg.)...Also credited with a team-leading three tackles on special teams...Forced a fumble on the opening kickoff return of the second half, jarring the ball loose from WR Brandon Banks but the ball trickled out of bounds.

91 Justin Harrell, DE, 4th Year, Tennessee

Former first-round draft pick's injury woes continued in the opener at Philadelphia...Appeared in the 14th game of NFL career, but suffered a knee injury in second quarter and placed on injured reserve, Sept. 14.

►at Philadelphia (9/12): Suffered an ACL injury to left knee while blocking on a FG attempt with 13:57 left in second quarter.

31 Al Harris, CB, 13th Year, Texas A&M-Kingsville

Veteran CB opened the season on reserve/PUP while continuing to rehab his surgically repaired left knee that was injured in Week 11 of 2009 vs. San Francisco (Nov. 22)...Had started the first 10 games at RCB before the injury, totaling 37 tackles (28 solo), two INTs and seven passes defensed... Has played in 182 games in his career, with 123 starts, including starting all 102 contests he has appeared in since arriving in Green Bay in 2003.

Streaks & Milestones

• With an INT for a TD, will tie Charley Brock, Doug Hart, and Ken Ellis (all with three) for fifth on the Packers' all-time list. With two more INTs for TDs, would match No. 4 Johnny (Blood) McNally, and teammate S Nick Collins.

50 A.J. Hawk, LB, 5th Year, Ohio State

The 2009 Pro Bowl alternate has played in 69 games with 66 starts, bringing toughness and energy to the middle of the defense at Buck LB... Through five games, active defender has recorded 37 tackles (28 solo), an INT and two passes defensed...Second on the team in 2009 with 87 tackles (70 solo), also equaling a career high with two INTs...Was one of only 10 LBs in the NFL to post at least 85 tackles, two INTs and a sack in 2009.

***Philadelphia (9/12): Play was limited to special teams, as the defense

played almost entire game in nickel and dime formation. Appeared in the 65th game of his career.

- ▶vs. Buffalo (9/19): Started and had 10 tackles (six solo), the 20th game of his career with a double-digit tackle total...Added a QB hit...Went over 500 career tackles in the contest, and ended game with 502 stops in his five-year stint with the Packers.
- ▶at Chicago (9/27): Started at Buck LB and part of a strong defensive effort that limited the Bears to 77 yards rushing on 18 carries, with 37 coming on QB scrambles out of the pocket...Part of a defense that held RB Matt Forte, who entered the game ranked sixth in the NFL with 267 yards from scrimmage, to just 43 yards, including 29 rushing on 11 attempts...Recorded seven tackles (five solo.)
- ▶vs. Detroit (10/3): Turned in a solid performance, with 12 tackles, all solo, a QB pressure, and an INT with a 12-yard return...INT ended a Detroit scoring opportunity at the Green Bay 10 and was the sixth of his career...21st career game with double-digit tackle total.
- ▶at Washington (10/10): Rarely departed the field and ranked second on the team with eight tackles (seven solo) and added a QB pressure and a pass defensed.

32 Brandon Jackson, RB, 4th Year, Nebraska

Jackson, who has always drawn high marks for his ability to take on incoming blockers in pass protection, has taken on a bigger role in the backfield after the injury to starting RB Ryan Grant in Week 1...After five games, has a team-leading 252 rushing yards on 55 carries (4.6 avg.) and has added 13 catches for 75 yards.

- ▶at Philadelphia (9/12): Stepped up after Grant's injury in the first half with a team-high 63 yards on 18 carries, with all but five yards coming after the starter departed in the second quarter...Added a pair of catches for 12 yards...Had a long rush of 18 yards...Did the dirty work in the second half, with 14 carries for a hard-earned 54 yards. It was his first game with 50 or more rushing yards since recording 80 vs. Carolina on 11 carries (11/30/08).
- ▶vs. Buffalo (9/19): Started first game since 9/23/07 vs. San Diego the third contest of his rookie season and had 29 yards on 11 carries and a 10-yard reception...It was the fourth game he opened in his four-year career...Churned for a 1-yard TD late in the first quarter to cap an 11-play, 72-vard drive.
- ▶at Chicago (9/27): Recorded 12 yards on seven carries and added four catches for 27 yards.
- ▶vs. Detroit (10/3): Posted nine carries for 33 yards (3.7 avg.), including a long of 14, and a catch for 1 yard...Had five carries for 20 yards in the first half, and rushed for 17 yards on the Packers' TD drive on the opening possession.
- ▶at Washington (10/10): Turned in his finest performance of the season, rushing for a career-best 115 yards on 10 carries and leading the team with five catches for 25 yards...It was his first 100-yard game since rushing for 113 vs. Detroit, 12/30/07, and the second time in his career that he reached the milestone...His 140 total yards were also a career best... Shook loose for a 71-yard burst on the first play of the Packers' second possession, the longest rush of his career. Four plays later the club would take a 7-0 lead on a TD pass...Turned a short catch into 12 yards and had a 15-yard carry on the Packers' opening possession of the second half, leading to a field goal.

77 Cullen Jenkins, DE, 7th Year, Central Michigan

Strong and steady presence at RDE is one of the club's top pass rushers and a force against the run...Despite playing with a broken left hand since early in the opening contest, has four sacks, 14 stops, two tackles for a loss, 11 QB hits and four QB pressures...He recorded a sack in the first four games this season, which was a career-long streak...Emerged as an impact player last season, when he had 50 tackles, added 4.5 sacks, ranked second on the team with a career-high three forced fumbles, and recorded his first career INT.

►at Philadelphia (9/12): Turned in an inspirational performance, after breaking his left hand in the second quarter, returned with it heavily casted and

wrapped, and posted a sack and two QB hits...Impact went beyond stat line, as Jenkins battled through heavy playing time without the use of his left hand when Justin Harrell was sidelined with a season-ending knee injury.

- ▶vs. Buffalo (9/19): Started despite a broken left hand and appeared in 34 plays, tying for the lead among defensive linemen with five tackles (three solo), adding a sack, a tackle for a loss and two QB hits...Played with a black, football-sized wrap around his broken hand to protect the break...A key part of a relentless pass rush that helped hold the Bills to only 62 net yards passing...Drilled QB Trent Edwards for a 6-yard loss in the first quarter...60th start of his NFL career.
- ▶at Chicago (9/27): Recorded two tackles, a sack and a QB pressure...Sack of QB Jay Cutler marked the first time in his career he had a full sack in three straight contests...The 7-yard sack in the second quarter, the 25th of his career, moved him into 11th in club history, past Sean Jones (24.5, 1994-96)...Played in 85th game of his NFL career, all since making the Packers roster in 2004 as a free agent.
- ▶vs. Detroit (10/3): Recorded a sack for the fourth straight game, a careerlong streak...Added three tackles, a tackle for a loss and a pair of QB hits... Sacked QB Shaun Hill for a 10-yard loss late in the second quarter.
- ▶at Washington (10/10): Teamed with NT B.J. Raji and DE Mike Neal to carry the load along the defensive front after DE Ryan Pickett went down with an ankle injury on the Redskins' second play from scrimmage, with all three getting heavy playing time...Posted two tackles and four QB hits...Part of a defensive effort that allowed only 51 yards rushing on 21 carries and put heavy pressure on QB Donovan McNabb.

85 Greg Jennings, WR, 5th Year, Western Michigan

After five games, has 14 catches for 183 yards, with six of over 15 yards, and two over 20. Reception total ranks fourth on the team, yardage is third and he has three TDs, tied with WR Donald Driver for first on the club...Had 82 yards at Philadelphia in the opener, pushing him past the 4,000-yard milestone and making him only the 12th player in club history to reach the total...Started all 16 games with 13 starts in 2009 and led the team with 1,113 yards on 68 catches (16.4 avg.).

- ▶at Philadelphia (9/12): Led the team with five catches for 82 yards, including a 32-yard TD and a 16-yard, one-handed grab in the middle of the field during the second quarter that he ranked among the best of his career... Three catches were for 15 yards or more...Played in the 60th game of his career, all with the Packers.
- ▶vs. Buffalo (9/19): Started and had three catches for 36 yards, including a 21-yard grab...After a short catch that lost two yards in the first half, the big-play threat made the most of his two receptions in the final two quarters...His 17-yard catch in the third quarter set up a TD drive...Two of his catches were for 15 yards or more.
- ▶at Chicago (9/27): Hauled in two catches for 18 yards, including a 7-yard TD pass to cap the Packers' opening drive...The TD catch was the 30th of his NFL career.
- ▶vs. Detroit (10/3): Had two grabs for 25 yards, including a 17-yard TD where he beat the CB on one-on-one coverage on an outside route.
- ►at Washington (10/10): Had two catches for 22 yards, including a 14-yard grab in the third quarter that moved the chains for a first down.

Streaks & Milestones

- In 2009, became the fifth player in team history to post back-to-back 1,000-yard receiving seasons, joining James Lofton, Sterling Sharpe, Antonio Freeman, and Donald Driver.
- In the 2010 opener at Philadelphia (9/12), surpassed the 4,000-yard milestone on a 32-yard TD grab in the third quarter. He currently has 4,140 yards on 260 receptions (15.9 avg.). His yardage total ranks 12th in team record books.
- Of his 31 career TD catches, 13 have been at least 40 yards in length.

45 Quinn Johnson, FB, 2nd Year, Louisiana State

Physical blocker who started the first two games of his career in 2010 in Weeks 2-3...Brings strength in short-yardage and goal line situations... Played in nine games as a rookie in 2009, seeing time at FB and on special teams.

- ▶at Philadelphia (9/12): Inactive.
- ▶vs. Buffalo (9/19): Started the first game of his NFL career, and appeared in the 10th...Had a career-long catch for 11 yards, moving the chains for a first down on the opening drive.
- ▶at Chicago (9/27): Started at FB for the second straight game...Blocked for rushing attack that averaged 4.2 yards per attempt, and the Packers didn't allow a sack.
- ►vs. Detroit (10/3): Inactive. ►at Washington (10/10): Inactive.

59 Brad Jones, LB, 2nd Year, Colorado

A 2009 seventh-round draft pick who has been a valuable addition to the defense, both as a starter and as a top reserve...Has started 10 of 18 games of his career, including three contests this season at ROLB... Inactive in Week 3 with a knee injury...After five weeks, has posted 21 tackles (11 solo), having been inactive for one contest and playing only 16 plays on defense against Detroit after returning to action following a knee injury...Played LOLB last season but has exchanged sides with Clay Matthews...Started seven games as a rookie, posting 31 stops, four sacks and 11 QB hits...Held out of the last three preseason games because of a sprained right shoulder, and played the first few regular-season contests with a brace.

- ▶at Philadelphia (9/12): Started at ROLB, playing with a harness on his right shoulder...Still was on the field for 57 plays and notched five tackles (four solo)...Also had a QB hit and a pressure.
- ►vs. Buffalo (9/19): Started, and continued to play with a braced shoulder... Tied for second on the team with nine stops (four solo)...Injured his knee in the first half, but did return...Part of a defensive effort that held the Bills to 186 total yards.
- ▶at Chicago (9/27): Inactive (knee).
- ▶vs. Detroit (10/3): Played sparingly on defense after returning from injury, and recorded one tackle.
- ►at Washington (10/10): Started at ROLB and had six stops (three solo), four QB hits and a pressure...Stuffed RB Ryan Torain for no gain in the third quarter, and part of a defense that held the Redskins to 51 rushing yards on 21 carries.

89 James Jones, WR, 4th Year, San Jose State

Big target remains a consistent performer who is an integral part of the offensive attack...After five games, ranks third on the team with 15 catches for 177 yards (11.8 avg.)...Has four catches of 15 yards or more, including a 30-yard TD...Has two TD receptions of 70+ yards in his career: a 74-yard scoring grab last season at Tampa Bay and a 79-yard TD at Denver as a rookie...Played in all 16 games in 2009 and had 32 catches for 440 yards, with a career-best five TD grabs.

- ▶at Philadelphia (9/12): Had two catches for 10 yards, both in first half.
- ▶vs. Buffalo (9/19): Hauled in three passes for 32 yards, including a 30-yard TD that was his longest scoring grab since his 74-yarder at Tampa Bay, 11/8/09...Ran beneath a high lofted pass on the right sideline for the TD, the ninth of his career.
- ▶at Chicago (9/27): Had five catches for 55 yards...18-yard grab on the opening drive was his longest of the game and set up the Packers' first TD...A 14-yard catch for a first down in the final quarter advanced a drive that led to QB Aaron Rodgers' TD run...Picked up 12 yards on a sideline grab with just over two minutes remaining, but fumbled at the Green Bay 46.
- ▶vs. Detroit (10/3): Posted one catch for 15 yards.
- ▶at Washington (10/10): Hauled in four catches for a team-leading 65 yards...Had a 35-yard catch down the left sideline over S LaRon Landry in the first quarter.

30 John Kuhn, RB, 5th Year, Shippensburg

Versatile runner who plays both FB and RB, and now sees more action at RB with Ryan Grant out for the season with an ankle injury...Has emerged as one of the Packers' primary threats out of the backfield...After five games, ranks second on the team with 29 carries for 133 yards (4.6 avg.), including a long of 18 – all career highs...Has added four catches for 25

yards...Played in 14 games in 2009, with six starts, and recorded 11 tack-les on special teams.

- ►at Philadelphia (9/12): Had a pair of rushes for 15 yards (7.5 avg.), including a 12-yard burst while running over a pair of Eagles defenders and scored on an easy 3-yard run two plays later...First rushing TD since a 1-yard plunge at St. Louis, (9/27/09).
- ▶vs. Buffalo (9/19): Led team with 36 yards on nine carries, both career-high totals...Had a 12-yard run in the fourth quarter.
- ▶at Chicago (9/27): Started at RB for the first time in his career, and rushed for 31 yards on just six carries and caught two passes for 20 yards...Had both receptions for 20 yards and two rushes for 8 yards on the Packers' march for a field goal in the second quarter...Had a career-long 18-yard burst in the fourth quarter, setting up a TD run by QB Aaron Rodgers. His previous long with the Packers was 12, reached in each of the first two contests this season. He had a 16-yard rush on his first career carry in 2006 with the Steelers.
- ▶vs. Detroit (10/3): Rushed for 39 yards on nine carries (4.3 avg.)...Showed strong inside running on the final possession of the contest, as the Packers ran the final 6:32 off the clock. Ran for 34 yards on seven carries during the march, picking up three first downs in the process.
- ▶at Washington (10/10): Recorded three rushes for 12 yards and had a pair of receptions for 5 yards...In the first quarter, slammed into the line for 5 yards and a first down, and on the next play caught a shovel pass for a 4-yard gain to move the ball to the Redskins 1. Two downs later the Packers would score their lone TD of the game.

70 T.J. Lang, T/G, 2nd Year, Eastern Michigan

Young offensive lineman is a reserve at both RG and RT...Saw action in all 16 games as a rookie in 2009, making three starts between the two tackle positions...Underwent surgery on his wrist in April and missed most of the offseason program but participated in training camp.

- ▶at Philadelphia (9/12): Inactive.
- ▶Buffalo (9/19): Inactive.
- ►at Chicago (9/27): Inactive.
- ▶vs. Detroit (10/3): Inactive.
- ▶at Washington (10/10): Played on special teams.

86 Donald Lee, TE, 8th Year, Mississippi State

Experienced veteran suffered a chest sprain at Washington and is expected to miss a couple of weeks of action...The leader of an otherwise young TE group has also seen an increased role on special teams...After five games, has three tackles on special teams and four catches for 36 yards and a TD...Played in all 16 games with 10 starts in 2009, ranking fourth on the team with 37 receptions for 260 yards and a TD.

- ▶at Philadelphia (9/12): Served as a reserve at TE and on special teams. ▶Buffalo (9/19): Played as a reserve on offense and on special teams...Had one catch that lost a yard and a pair of tackles on coverage units.
- ▶at Chicago (9/27): Played on special teams and saw extended action on offense when starter Jermichael Finley was sidelined with muscle cramps...Played in his 80th game with the Packers.
- ▶vs. Detroit (10/3): Made a key 15-yard grab on the final drive, moving the chains at the two-minute warning...Also played on special teams, recording one tackle on the punt coverage unit.
- ▶at Washington (10/10): Started as the club opened in the two-TE formation and had two grabs for 22 yards, including a five-yard TD catch in the first quarter to give the Packers a 7-0 lead. TD grab was his last play of the game...TD was the 15th since joining the Packers in 2005 and 16th of his eight-year career...Also had a 17-yard catch on the game's second play, but fumbled and it was recovered by S Kareem Moore. He was hit while making the reception, suffering the injury that would force him from the game after making the TD grab to cap the following drive.

22 Pat Lee, CB, 3rd Year, Auburn

Young defender provides depth in the secondary and is a contributor on special teams...Has returned to regular-season action after a lengthy rehabilitation, spending all of 2009 on injured reserve from a knee injury he suffered in the preseason finale, and first enduring a knee injury Nov.

24. 2008.

- ►at Philadelphia (9/12): Saw action on special teams, and as an outside 'gunner' helped contain standout returner DeSean Jackson, holding him to 14 yards on two punt returns.
- ▶Buffalo (9/19): Played on special teams.
- ▶at Chicago (9/27): Inactive.
- ▶vs. Detroit (10/3): Played on special teams.
- ▶at Washington (10/10): With several members of the secondary injured, saw extensive action on defense, recording three tackles while participating in 57 plays...Returned a pair of kickoffs for 33 yards (16.5 avg.), with a long of 26. Took the opening kickoff 7 yards, but did not handle the return duties again until the opening kickoff of the overtime period...Also had a special teams stop on kickoff coverage.

29 Derrick Martin, S, 5th Year, Wyoming

Suffered a knee injury at Washington, Oct. 10, that was termed a significant sprain by coach Mike McCarthy...A top special teams performer when healthy who also provides depth at FS behind two-time Pro Bowl pick Nick Collins...Through the first five games, ranked among the leaders on special teams with six tackles on the coverage units and had an INT with a 15-yard return...Acquired by the Packers via trade with Baltimore in exchange for OL Tony Moll on the eve of the 2009 season...Appeared in 14 games with one start in 2009 and posted a career-high 21 special teams tackles, the second-highest total on the team.

- ►at Philadelphia (9/12): Played primarily on special teams, posting one stop. Praised by special teams coaches for his blocking on the kickoff return teams, which helped spring WR Jordy Nelson for a huge day.
- ▶Buffalo (9/19): Had one tackle on special teams.
- ▶at Chicago (9/27): Entered the game while FS Nick Collins nursed a knee injury and had an INT in the end zone in the first quarter to end a Chicago scoring opportunity....Returned it from 5 yards deep to the Green Bay 10. INT was the third of his career and first with the Packers...Added two tackles on special teams.
- ▶vs. Detroit (10/3): Saw extensive action on defense after the injury to Morgan Burnett and had two tackles (one solo)...Took over with the No. 1 defense when Burnett departed...Also had a team-high two stops on special teams.
- ▶at Washington (10/10): Played on special teams, and credited with a pair of key blocks on the punt return units...Suffered a sprained knee in the contest.

8 Tim Masthay, P, 1st Year, Kentucky

Through the first five games, has 19 punts for 844 yards, averaging 44.4, with a net of 33.4 and a long of 58...Has dropped a pair of punts inside the 20...Ranks 13th in the NFL in punting average, and 28th in net average... Originally signed with the Indianapolis Colts as an undrafted free agent but was released Aug. 11, 2009, before appearing in any preseason games... Sat out entire 2009 season but signed with Green Bay on Jan. 14, 2010, and spent full offseason with the team.

- ▶at Philadelphia (9/12): Had four punts for an average 41.5 and a net of 38.0, with a long of 48...Efforts helped contain DeSean Jackson, who had a mere 14 yards on a pair of returns.
- ▶vs. Buffalo (9/19): Averaged 40.3 yards on three punts, with a net of 33.7 and a long of 45.
- ▶at Chicago (9/27): Had three punts for an average 50.0, but day spoiled by 62-yard punt return for a TD by WR Devin Hester that contributed heavily to 19.0 net average...TD return came on a 57-yard punt...Made a tackle on a 28-yard return by Hester in the second quarter after a 35-yard punt.
- ▶vs. Detroit (10/3): Averaged 41.0 yards on three punts, with a long of 52... Recorded net average of 36.0...Dropped one punt inside the 20, a fair catch in the second guarter to the Detroit 11.
- ►at Washington (10/10): Averaged 47.3 yards on six punts, with a net of 36.2...Dropped one punt inside the 20 and had a long of 57.

52 Clay Matthews, LB, 2nd Year, Southern California

Has emerged as one of the NFL's most feared pass rushers in his second season since being moved to LOLB after playing on the opposite side as a rookie...Leads the NFL in sacks with 8.5 after five games...Honored as NFC Defensive Player of the Month for September...Over the last 16 regular-season games, has recorded 15.5 sacks, two fumble recoveries and a forced fumble...Despite missing the majority of the preseason and training camp, opened 2010 with a career-high three sacks at Philadelphia and equaled the feat the following week vs. Buffalo...Earned NFC Defensive Player of the Week for his efforts vs. the Bills...With six in the first two contests, set a team record for most sacks over the first two games of the season...In 2009, became the first Packers rookie to be named to the Pro Bowl since WR James Lofton earned the honor in 1978 after leading the club with 10 sacks – the most by a rookie in franchise history – while starting 13 of 16 games.

- ▶at Philadelphia (9/12): Led the team with a career-high three sacks and nine tackles (eight solo) and added four QB hits, a forced fumble and a pass defense in his first game at LOLB...Dropped Eagles QB Kevin Kolb for an 8-yard loss on Philadelphia's third play from scrimmage, ending the drive...Caused a fumble by Kolb at the line of scrimmage that rolled out of bounds in the second quarter, a tackle that knocked the QB out of the game and was credited as a sack...On the Eagles' final drive, during the last three plays sacked QB Michael Vick for a 3-yard loss and then caught the elusive QB by the legs as part of a swarm by the Packers defense on 4th-and-1 at the Green Bay 42, ending a potential scoring threat...Awarded a game ball by the coaching staff for his efforts...Contest was his first game action since sustaining an injury to his left hamstring in the Family Night Scrimmage (Aug. 7).
- ▶vs. Buffalo (9/19): Had another stellar performance with three sacks, nine tackles, a tackle for a loss and a QB hit and was named NFC Defensive Player of the Week...Became the first Packers player to post three sacks in back-to-back games since it became an official league statistic in 1982... According to the Elias Sports Bureau, became the first NFL defender to post consecutive three-sack performances since Seattle's Patrick Kerney in 2007 (Nov. 18-25)...Awarded a game ball for second-straight week by coaching staff...Dropped QB Trent Edwards for a 13-yard loss on third down of the Bills' opening possession...Added two more sacks in the second half, the trio totaling 33 yards in losses, the most by a Packer since DE Reggie White's 35 on two sacks vs. Minnesota on Oct. 22, 1995...Part of a withering pass rush that helped limit Buffalo to 62 net yards passing...At the 18-game point in his career, posted two or more sacks five times with the Packers, breaking DE Reggie White's former record of four.
- ▶at Chicago (9/27): Kept off the sack charts while constantly fighting through multiple blockers, but still credited with five QB hits and a pressure, and also had five tackles (three solo).
- ▶vs. Detroit (10/3): Had four tackles (two solo), a pair of tackles for a loss, a sack and a QB hit...Dumped QB Shaun Hill for a 4-yard loss in the second quarter, his seventh sack of 2010...Switched sides periodically during the game, also lining up at LOLB...Drilled WR Bryant Johnson in the fourth quarter after a screen pass, resulting in a 3-yard loss.
- ▶at Washington (10/10): Started and had six tackles (five solo), 1.5 sacks, two tackles for a loss, six QB hits and a pass defensed despite injuring his hamstring late in the third quarter and not returning...Tackled QB Donovan McNabb for a 22-yard loss after a high shotgun snap on the game's third play to move the Redskins out of FG territory. The stop thwarted a Washington scoring opportunity after a turnover at the Green Bay 21 on the Packers' opening possession...Split a 7-yard sack with NT B.J. Raji in the second quarter...Dumped McNabb for a two-yard loss at the Washington 18 on the Redskins' next possession, steaming around rookie LT Trent Williams...On the following possession minutes later, another sack was nullified by a penalty downfield.

67 Nick McDonald, G, Rookie, Grand Valley State

One of three non-drafted college free agents, joining CB Sam Shields and OLB Frank Zombo, to make the Packers' final 53-man roster...A tough, versatile player who also showed the ability to also play center during training camp...Played in 44 games with 29 starts during his college career, and was named the Great Lakes Intercollegiate Athletic Conference's Offensive Lineman of the Year following his senior season in 2009.

▶at Philadelphia (9/12): Inactive.

►vs. Buffalo (9/19): Inactive.

►at Chicago (9/27): Inactive.

►vs. Detroit (10/3): Inactive.

►at Washington (10/10): Inactive.

23 Dimitri Nance, RB, Rookie, Arizona State

Joined Packers Sept. 14 after RB Ryan Grant was placed on injured reserve with an injured ankle and has appeared in two games...Rookie signed off Atlanta Falcons practice squad...Originally joined the Falcons as a non-drafted free agent out of Arizona State...An honorable mention All-Pac-10 selection as a senior when he rushed for 795 yards and six TDs, the second straight season he led the Sun Devils in rushing.

▶vs. Buffalo (9/19): After a quick week of practice, had two rushes for 6 yards, including a long of 4.

►at Chicago (9/27): Inactive.

▶vs. Detroit (10/3): On active roster, had one tackle on kickoff coverage.

▶at Washington (10/10): Played on special teams.

96 Mike Neal, DE, Rookie, Purdue

Powerful defensive lineman seeing significant playing time as a rookie after being sidelined for the first three weeks with an abdominal strain... In his first two games, has recorded five tackles, a sack, a forced fumble, a QB hit and a pressure...Chosen with the 56th overall pick in the second round of the 2010 draft and is typically the top reserve at both end spots... Is expected to also be an inside rusher in the nickel defense...At Purdue, appeared in 46 games with 23 starts and had 99 tackles (56 solo), including 26 for loss and 13 sacks.

▶at Philadelphia (9/12): Inactive with a strained abdomen.

▶vs. Buffalo (9/19): Inactive.

▶at Chicago (9/27): Inactive.

▶vs. Detroit (10/3): Made his NFL regular-season debut, appearing in 26 plays and forcing a fumble...Hit on Lions RB Jahvid Best at the Detroit 22 jarred the ball loose after a 3-yard loss, and it was recovered by DE Ryan Pickett at the Detroit 24. The turnover led to a TD reception three plays later by TE Jermichael Finley to put the Packers ahead 14-7.

▶at Washington (10/10): Played extensively, participating in 53 plays, after Pickett suffered a sprained ankle in the first series...Distinguished himself with five tackles (two solo), a sack, a QB hit and a pressure...Registered his first career sack by dropping QB Donovan McNabb for a 9-yard loss in the third quarter...Part of a defense that only allowed 51 rushing yards on 21 carries, with a long of eight.

87 Jordy Nelson, WR, 3rd Year, Kansas State

The club's fourth WR has already surpassed several milestones as a kickoff returner in 2010, including becoming the first Packers player to record two returns of over 40 yards in the same contest since 2007....Has also posted a kick return of 45-plus yards in each of his three NFL seasons, the first Packers player to do so since Corey Harris (1992-94)...After five games, has returned 20 kickoffs for 473 yards (23.7 avg.), with a long of 50...Has added nine catches for 95 yards, with a long of 25.

▶at Philadelphia (9/12): Turned in a sparkling performance on special teams as a kick returner, with five returns for 156 yards...Had returns of 51, 40 and 28 yards in the second half and was awarded a game ball by coaching staff...Added a catch for 7 yards...Appeared in 30th game of NFL career... His 51-yard return was the second-longest return of his career behind a 54-yard pickup in Week 17 at Arizona last season, the longest return by a Packer in 2009...The performance against the Eagles was the first time in Nelson's career that he posted two kickoff returns of 40-plus yards, and he became the first Packer to accomplish the feat since WR Koren Robinson had returns of 43 and 66 yards at St. Louis on Dec. 16, 2007... His 31.2-yard average was the best by a Packer with five or more returns in a contest since WR Roell Preston's 32.0-yard average on eight returns vs. Minnesota on Oct. 5, 1998.

▶vs. Buffalo (9/19): Turned in another banner day as a kick returner, averaging 30.5 yards on two returns (61 yards)...Added a pair of receptions for 26 yards, both moving the chains for a first down.

▶at Chicago (9/27): Had three catches for 20 yards and returned five kickoffs

for 97 yards, including a long of 40...Went over 60 career grabs with the Packers.

▶vs. Detroit (10/3): Returned seven kickoffs for 124 yards (17.7 avg.), with a long of 24...Fumbled on a pair of kick returns, with the first coming late in the second quarter following a 10-yard return and the second after a 14-yard return. The fourth-quarter fumble led to a Detroit FG.

▶at Washington (10/10): Had his best receiving day of the season, hauling in three passes for 42 yards, including 25-yard grab that is his longest of 2010...Added two kickoff returns for 35 yards (17.5 avg.)...Caught the 25-yard pass in the fourth quarter down the deep middle before being tripped up by S LaRon Landry. It was his longest reception since his 51-yard catch in the 2009 finale at Arizona.

74 Marshall Newhouse, G/T, Rookie, Texas Christian

The second of the Packers' two fifth-round draft choices showed potential throughout the preseason and joined Bryan Bulaga and Nick McDonald as the three rookie offensive linemen to make the final roster...Worked at both LG and LT since arriving in Green Bay...Played in 62 games with 38 starts at TCU.

▶at Philadelphia (9/12): Inactive.

▶vs. Buffalo (9/19): Inactive.

►at Chicago (9/27): Inactive.

▶vs. Detroit (10/3): Inactive.

▶at Washington (10/10): Inactive.

26 Charlie Peprah, S, 5th Year, Alabama

Experienced defender stepped into starting role at SS vs. Washington after the loss of Morgan Burnett for the season with a knee injury...Has traditionally provided depth in the secondary and been a key contributor on special teams, where he notched 22 tackles during his first three seasons with the club...Played in the first two contests but was inactive for Weeks 3-4 with a quad injury...Spent three seasons in Green Bay from 2006-08 before sustaining a knee injury during 2009 training camp and was placed on injured reserve Sept. 6, waived/injured the following day, and spent the second half of 2009 with Atlanta...Signed as a free agent with the Packers, April 26.

▶at Philadelphia (9/12): Played on special teams, posting one tackle.

▶vs. Buffalo (9/19): Had one assisted special teams tackle.

▶at Chicago (9/27): Inactive (quad).

▶vs. Detroit (10/3): Inactive (quad).

▶at Washington (10/10): Started at SS and was on the field for 80 plays, posting five tackles (one solo) and a pass defensed.

79 Ryan Pickett, DE/NT, 10th Year, Ohio State

Sturdy, veteran anchor of the defensive front has made the transition to LDE in 2010 and has continued to be one of the defense's most consistent performers...Suffered a sprained ankle on the first series vs. Washington, Oct. 10, and did not return...A critical part of the defense with his ability to take on a pair of blockers, though his contributions don't always show up on the statistical charts...Has played in 64 games with 60 starts since joining the Packers in 2006...After the first five games, has 17 tackles (10 solo), one fumble recovery, and a pass defensed...Rewarded with long-term contract extension on March 12.

▶at Philadelphia (9/12): Had four tackles, putting in massive effort in joining DE Cullen Jenkins and NT B.J. Raji as the only three healthy defensive linemen for bulk of the game...Part of the low, underneath swarm that shoved QB Michael Vick into the backfield on a 4th-and-1 attempt on Philadelphia's last possession...60th game with the Packers.

▶vs. Buffalo (9/19): Started at LDE, posting five stops (three solo) and a QB hit...With last stop reached 700 tackles for his career.

▶at Chicago (9/27): Had four tackles (one solo), also credited with a QB hit and deflecting a pass...Part of a defensive front that helped hold the Bears to just 77 yards rushing, with the bulk coming on three long scrambles by QB Jay Cutler during passing plays.

▶vs. Detroit (10/3): Recorded four tackles and recovered a fumble...Fumble recovery in second quarter was his first since his initial season in Green Bay in 2006. DE Mike Neal swiped the ball out of the hands of RB Jahvid

Best, and the turnover led to a Packers TD three plays later.

►at Washington (10/10): Started, but suffered a sprained ankle on the Redskins' second play from scrimmage...Did not return.

51 Brady Poppinga, LB, 6th Year, Brigham Young

A steady, experienced defender who provides depth at both OLB spots and is a valuable contributor on special teams...Through five games, has recorded 11 tackles (seven solo) and also has one stop on special teams... Has played in 80 career games with 43 starts since arriving in Green Bay in 2005 as the second of two fourth-round draft picks.

- ▶at Philadelphia (9/12): Played a limited role as a reserve on defense, posting a tackle, and also contributed on special teams.
- ▶vs. Buffalo (9/19): Appeared in 17 plays as a reserve on defense, recording three tackles...Added a stop on special teams.
- ▶at Chicago (9/27): Played on special teams.
- ▶vs. Detroit (10/3): Had two assisted tackles while seeing his most extended playing time of the season on defense at LOLB.
- ▶at Washington (10/10): Saw extensive playing time in the fourth quarter and overtime after Clay Matthews departed with an injured hamstring... Extremely productive during his 24 plays, posting five tackles (all solo), a sack, a tackle for a loss and a QB hit...Drilled QB Donovan McNabb for a 9-yard loss on Washington's first possession of OT, forcing a punt...Sack was the fifth of his career.

81 Andrew Quarless, TE, Rookie, Penn State

Rookie TE has seen playing time increase in recent weeks, with the bulk of his contributions previously coming on special teams...Appearances on offense now expected to increase dramatically with injuries to Jermichael Finley and Donald Lee...Impressed as a target in first extended action on offense at Washington, and could become the position's primary pass-catching threat in coming games...The first of two fifth-round draft picks improved weekly during training camp and made the roster among what was an extremely competitive TE group...Departed Penn State as the all-time leader in catches by a TE with 87 grabs for 1,146 yards and eight TDs in 49 games.

- ▶at Philadelphia (9/12): Inactive.
- ▶vs. Buffalo (9/19): Inactive.
- ▶at Chicago (9/27): Played on special teams and on offense.
- ▶vs. Detroit (10/3): Started as the Packers opened in a two-TE set, and also played on special teams.
- ▶at Washington (10/10): Pressed into action after injuries to starter Finley and top reserve Lee on the first two drives, played extensively and had four receptions for 51 yards (21.8 avg.), with a long of 21...After moving the chains with a 13-yard grab in the first half, made the biggest impact on the final drive of regulation, catching a 9-yard pass and then turning a short completion into a 21-yard gain that set up a late field goal attempt.

90 B.J. Raji, NT, 2nd Year, Boston College

While rarely making headlines or filling the stat sheet with impressive totals, has become the focal point of the efforts on the interior of the defensive front of the 3-4 alignment...NT weekly leads the unit in participation in 2010 while taking on multiple blockers on each play and also leading the inside pass rush...Through five games, has recorded 17 tackles (eight solo), a career-high 2.5 sacks, four QB hits and five QB pressures...Played in 14 games with one start as a rookie in 2009.

- ▶at Philadelphia (9/12): Led all defensive linemen in playing time, often holding up two blockers while anchoring the middle...Had three solo stops and a sack...Came up big on back-to-back plays in the second quarter, stuffing a run by FB Leonard Weaver for no gain and then sacking QB Kevin Kolb on the next down...Raji, Cullen Jenkins and Ryan Pickett took all the defensive line work for the majority of the game as the lone healthy defensive linemen.
- ▶vs. Buffalo (9/19): Played in 16th career game, with his third NFL start, recording three tackles...Led the defensive line by seeing action in 40 plays...Kicked in the left knee in the second half but didn't miss any playing time.
- ▶at Chicago (9/27): On the field for 48 plays and posted three tackles, two

QB hits and a pressure...Helped hold the Bears to just 77 yards rushing.

▶vs. Detroit (10/3): Posted two tackles, a sack, a QB hit and a pressure...Sack came on Detroit's first play from scrimmage, as he caught QB Shaun Hill and tossed him to the turf for a 9-yard loss. It gave the second-year veteran his second sack of the season, topping the one he had as a rookie in 2009. ▶at Washington (10/10): Started at NT and again paced the defensive front by participating in 69 plays...Along with Jenkins and Neal, handled the bulk of the work up front with Pickett sidelined on the first series with a sprained ankle...Posted six tackles (three solo) and a half-sack, when he combined with OLB Clay Matthews in the second quarter to dump QB Donovan McNabb for a 7-yard loss...Part of a defensive effort that allowed only 51 rushing yards on 21 carries, an average of just 2.4 yards per attempt.

12 Aaron Rodgers, QB, 6th Year, California

In just his third year as a starter, established as one of the top passers in the NFL, with a rare blend of accuracy, mobility and poise...2009 Pro Bowl pick has completed 111 of 168 attempts (66.1 percent) for 1,233 yards, with nine TDs, six INTs, a long of 48 and a passer rating of 90.7 through five contests...In the NFL rankings, is eighth in completion percentage, tied for ninth in yards, 11th in completions, 12th in average gain (7.34), 12th in passer rating and 14th in attempts...Over his last 37 starts, has 20 games with a passer rating of 100.0 or better, and has thrown for 250 yards or more 22 times...The 20 games since 2008 with a passer rating of 100 or better only trails San Diego QB Philip Rivers (21) for the most in the NFL over that timeframe, and is tied with New Orleans QB Drew Brees...Also has tossed three or more TDs 10 times in his career.

- ▶at Philadelphia (9/12): Completed 19 of 31 passes for 188 yards with 2 TDs and a pair of INTs...Finished with a passer rating of 73.1...Also had five carries for 9 yards, and was sacked three times...TD passes included a 6-yard strike to WR Donald Driver to give the Packers a 10-3 lead and lofting a 32-yard pass to WR Greg Jennings, the 61st TD of Rodgers' brief career...The 40th game played of his career.
- ▶vs. Buffalo (9/19): After what he termed a subpar day in the opener, bounced back by completing 19 of 29 for 255 yards, with two TDs and a 116.3 passer rating...Also rushed for 20 yards on five carries, with a 9-yard TD. Rushing TD was the 10th of his career...Went over 9,000 career passing yards, finishing the game with 9,244...Completed passes to eight different targets.
- ▶at Chicago (9/27): Completed 34 of 45 passes for 316 yards with a TD and an INT, for a passer rating of 92.5...Posted the 10th game of his career with 300 passing yards or more...Also rushed for 20 yards on two carries with a TD...Only the second time in his career he had 300 yards passing, a rushing TD and a passing TD in the same game, (joining at Pittsburgh, 12/20/09)...Rushing total put him over 600 yards for his career...Lone INT came on 'Hail Mary' pass at the end of the first half...Opened game with four straight completions on first drive, punctuated with 7-yard strike to WR Greg Jennings to give Packers a 7-0 lead...During the third quarter had a streak of 11 straight completions...Capped a 12-play, 72-yard march with a 3-yard lunge into the end zone to give the Packers a 17-14 lead with 6:52 remaining in the contest.
- ▶vs. Detroit (10/3): Had a 105.3 passer rating, completing 12 of 17 for 181 yards with 3 TDs and a pair of INTs...Pass attempts limited in a victory where Packers had 40 total offensive plays and a time of possession of 22:23...Posted a perfect passer rating of 158.3 in the first half, going 8-of-9 for 131 yards and three TDs. It was the second time he achieved the feat, also had a 158.3 rating in the first half at Cleveland in 2009 (10/25/09)... Also rushed for 20 yards on three carries, including a 16-yard burst...The third straight game he reached 20 rushing yards.
- ▶at Washington (10/10): Had 293 passing yards on 27 of 46 attempts, with a TD and an INT for a passer rating of 75.7...Pass attempts were the second-most of his career, trailing only the 48 he had at Pittsburgh (12/20/09)... Also had four carries for 30 rushing yards, the eighth time in his career he has reached that total or more...Completed passes to nine different targets, and had four completions of 20 yards or more, incuding a 35-yard strike to WR James Jones...Capped the Packers' second drive with a five-yard scoring toss to TE Donald Lee...Worked a quick passing atack in the first half, completing 14 of 25 for 152 yards, with a TD...Set up a final FG attempt in

regulation with two completions to TE Andrew Quarless for 29 yards and a 14-yard scramble on a 44 yard march that took 56 seconds...Suffered a concussion on the Packers' final play from scrimmage in overtime while being hit on a throw that was intercepted by S LaRon Landry at the Green Bay 39. It led to Washington's game-winning FG.

Streaks & Milestones

- Is the first QB in NFL history to throw for 4,000 yards in the first two seasons that he started a game.
- Is the first QB in NFL history to throw 30 or more TDs, seven or fewer INTs, and rush for five TDs in the same season.
- His 4,434 passing yards last season rank No. 2 in franchise history behind only Lynn Dickey's 4,458 in 1984.
- Is only the second QB in franchise history (Brett Favre, 1998-99) to post back-to-back seasons with 4,000 yards passing.
- Is one of just three QBs in franchise annals to hit the 30-TD mark in a season (Dickey, 1983; Favre 1994-98, 2001, 2003-04).
- Has had four or more rushing TDs in back-to-back seasons to become just the third Packers QB to accomplish the feat (Tobin Rote, 1954-56; Scott Hunter, 1971-72).

37 Sam Shields, CB, Rookie, Miami

Raw talent with speed opened the season as the team's nickel CB...Has been inactive for the last two contests with a calf injury...Through the first five games, has six tackles, a recovered fumble and a QB pressure while starting two games as the third CB...Also contributes on special teams... Signed with the Packers as a non-drafted free agent on April 30, following a college career that saw him make the transition from WR to CB before his senior year.

- ▶at Philadelphia (9/12): Started first NFL game at nickel CB and appeared in 65 plays...Teamed with S Morgan Burnett to be the first Packers' rookie safety/cornerback tandem to start in the secondary since Nick Collins and CB Mike Hawkins on Dec. 19, 2005 at Baltimore, and the first duo to the open the season since the NFL/AFL merger... Had three tackles (one solo)...Praised by Head Coach Mike McCarthy following the game for a solid outing.
- ▶vs. Buffalo (9/19): Saw extensive playing time, recording a pair of solo tackles and a forced fumble.
- ▶at Chicago (9/27): Started as the nickel CB and had one tackle.
- ▶vs. Detroit (10/3): Inactive (calf).
- ▶at Washington (10/10): Inactive (calf).

53 Maurice Simpkins, LB, 1st Year, Coastal Carolina

Signed Oct. 7 from the team's practice squad, adds depth to the LB corps and also will be a cog on the special teams units...Played for the Green Bay Blizzard of the Indoor Football League in 2010, where he earned first-team All-IFL honors and was named the league's Most Improved Player.

▶at Washington (10/10): Played on special teams, posting one tackle.

71 Josh Sitton, G. 3rd Year, Central Florida

Powerful blocker has evolved into one of the top players along the offensive front...Has started all five games this season, and every game since the start of 2009...Last season participated in each of the 1,093 plays the offense ran, the only player on either side of the ball to accomplish the feat...Has helped Packers become the first team in NFL history to have a 4,000-yard passer, a 1,200-yard rusher and two 1,000-yard receivers in back-to-back seasons.

- ▶at Philadelphia (9/12): Had perhaps the most memorable block of the game, driving 300-pound DT Mike Patterson several yards back before knocking him to the turf on a 12-yard run by RB John Kuhn in the third quarter...Started at RG.
- ▶vs. Buffalo (9/19): Started at RG, helped hold Buffalo without a sack...20th start of his NFL career, all with Green Bay.
- ►at Chicago (9/27): Started at RG as the Packers posted the second straight game without allowing a sack. Played on defense in goal-line situations.
- ▶vs. Detroit (10/3): Started at RG.
- ►at Washington (10/10): Started at RG, as the Packers rushed for a season-high 157 yards on 17 carries.

72 Jason Spitz, C/G, 5th Year, Louisville

Versatile utility player who provides valuable, experienced depth to the interior of the offensive front, having started at C and both LG and RG during his career...Won starting C position in training camp in 2009 but was ultimately placed on injured reserve with a back injury on Nov. 7...Had sugery Nov. 11...Adds depth and stability to the offensive line and could contribute at any of the three positions in 2010.

- ▶at Philadelphia (9/12): Played on special teams for placements.
- ▶vs. Buffalo (9/19): Played on special teams.
- ▶at Chicago (9/27): Played on special teams.
- ▶vs. Detroit (10/3): Played on special teams.
- ▶at Washington (10/10): Played on special teams.

44 James Starks, RB, Rookie, Buffalo

Sixth-round draft pick who has not practiced with the team since OTAs... Suffered a right hamstring strain during practice May 18 and was placed on active/PUP at the start of training camp...Later transferred to reserve/PUP at the first roster reduction on Aug. 31...A very productive player during his college career before sustaining a shoulder injury that caused him to miss his senior season...Appeared in 36 games as a collegian, finishing as the all-time leading rusher in school history with 698 carries for 3,140 yards (4.5 avg.) and 34 TDs in his three seasons.

16 Brett Swain, WR, 2nd Year, San Diego State

Key contributor on special teams has one tackle on the coverage units in 2010...A seventh-round draft choice in 2008, he made the final roster as the team's No. 5 WR in 2009 but suffered a season-ending knee injury while covering a kickoff in Week 7 at Cleveland (Oct. 25) and was placed on injured reserve Oct. 27.

- ▶at Philadelphia (9/12): Contributed on special teams.
- ►vs. Buffalo (9/19): Played on special teams and credited by special teams coaches for his physical play while blocking on kickoff returns.
- ▶at Chicago (9/27): Played on special teams.
- ▶vs. Detroit (10/3): Played on special teams and had one tackle.
- ▶at Washington (10/10): Played on special teams.

65 Mark Tauscher, T, 11th Year, Wisconsin

A solid veteran who opened the season as the Packers' starter at RT for the 10th time in the last 11 years...Inactive at Washington with a shoulder injury...Started eight games at RT in 2009 after joining the team in Week 6 following rehabilitation of a season-ending knee injury that caused him to miss the final three games of 2008...In the seven-game span that ensued, he helped the line allow just 10 sacks after giving up 41 in the first nine contests.

- ▶at Philadelphia (9/12): Started at RT.
- ▶vs. Buffalo (9/19): Started the 130th game of his career...Part of an offensive line that held the Bills without a sack.
- ▶at Chicago (9/27): Started at RT.
- ▶vs. Detroit (10/3): Started at RT.
- ▶at Washington (10/10): Inactive (shoulder).

28 Brandon Underwood, CB, 2nd Year, Cincinnati

Young defender who appeared to be primed to be the team's nickel CB, but got off to a slow start because of a shoulder injury...Has seen action in the last three games...Appeared in 11 games as a rookie in 2009, mostly on special teams where he posted nine tackles...Sprained left shoulder in preseason contest against Indianapolis (Aug. 26).

- ►at Philadelphia (9/12): Inactive.
- ▶vs. Buffalo (9/19): Inactive.
- ▶at Chicago (9/27): Played for the first time this season, on special teams.
- ▶vs. Detroit (10/3): Played on special teams and had two tackles.
- ▶at Washington (10/10): Played on special teams and had a tackle.

63 Scott Wells, C, 7th Year, Tennessee

Consistent starter at C has helped the Packers only allow nine sacks through the first five games...Has opened 18 straight contests...Recently

reached the 70th start of his career.

- ▶at Philadelphia (9/12): Started at C, the 80th game of his NFL career.
- ▶vs. Buffalo (9/19): Started at C, the 70th start of his career. Part of an offensive line that did not allow a sack.
- ►at Chicago (9/27): Started at C, as the Packers did not allow a sack for the second straight week.
- ▶vs. Detroit (10/3): Opened game at C. ▶at Washington (10/10): Started at C.

38 Tramon Williams, CB, 4th Year, Louisiana Tech

Rangy CB has started every game in 2010 and through five games has 17 tackles (15 solo), an INT, four tackles for a loss, a sack, a fumble recovery and six passes defensed...Also serves as the club's punt returner, with 11 returns for 128 yards (11.6 avg.), with a long of 52...Ranks fourth in the NFL in punt return average...Has added three tackles on the special teams units...Promoted to the starting lineup in 2009 at RCB in Week 12 after Al Harris suffered a season-ending knee injury.

- ▶at Philadelphia (9/12): Had a pair of tackles for a loss and broke up three passes while the Packers held the Eagles to under 200 yards passing... Also recovered a fumble by RB Eldra Buckley in the third quarter at the Green Bay 38 that was forced by Charles Woodson...Returned one punt for 10 yards, going over 300 yards for his career...Efforts of the secondary combined to hold Eagle WR stalwarts Jeremy Maclin and DeSean Jackson to eight catches for 68 yards.
- ▶vs. Buffalo (9/19): Started at RCB, recording four tackles, and also returned three punts for 22 yards (7.3 avg.)...Appeared in the 50th NFL game of his career, all with Green Bay. Has played in every game since making the active roster in 2007 after spending the end of 2006 on the practice squad, and has opened the last 10.
- ▶at Chicago (9/27): Started and had a team-high seven stops (five solo), two tackles for a loss and a sack...Made a key hit on Bears WR Earl Bennett at the Green Bay 1 to keep the Chicago player out of the end zone on third down, and on the next play the Bears would fail to score on an incompletion, turning the ball over on downs...Recorded the second sack of his career, dumping QB Jay Cutler for a 5 yard loss in the second quarter... Also returned a punt for 10 yards.
- ightharpoonup vs. Detroit (10/3): Started at RCB, recording a pair of tackles and tying for the team lead with three passes defensed.
- ▶at Washington (10/10): Turned in a top performance in a losing effort, posting two tackles, deflecting a pass and an INT with a 64-yard return...Also had five punt returns for 75 yards, including a 52-yard burst...Became only the third player since the NFL-AFL merger in 1970 to record an INT of 60 yards or more and a punt return of 50 yards or more in the same contest, joining CB Deion Sanders (9/21/98) and CB Darrent Williams (9/13/05)... INT return came at the end of regulation, when he hauled in the final heave by QB Donovan McNabb at the Green Bay 3 and weaved through traffic before finally being tripped up at the Washington 33...Punt return was fielded at the Green Bay 15 in the second quarter, and he accelerated down the right sideline before finally being pushed out of bounds, again at the Washington 33.

98 C.J. Wilson, DE, Rookie, East Carolina

Rookie made the final roster as the sixth defensive lineman and has played primarily on special teams...A highly productive 4-3 DE in college, playing in 54 games and posting 192 tackles and 27 sacks.

- ►at Philadelphia (9/12): Inactive.
- ▶vs. Buffalo (9/19): Reserve at DE, had a tackle and a QB hit.
- ▶at Chicago (9/27): Played on defense.
- ▶vs. Detroit (10/3): Played on special teams.
- ►at Washington (10/10): Participated primarily on special teams, and saw action on four plays on defense.

21 Charles Woodson, CB, 13th Year, Michigan

This season the veteran CB has picked up where he left off in 2009, when he was voted the NFL Defensive Player of the Year...After five games, he has 36 tackles, five passes defensed, three tackles for a loss, two forced fumbles, a fumble recovery and an INT with a TD return...Had a 48-yard

INT return for a TD vs. Detroit, his eighth since arriving in Green Bay in 2006, breaking a tie with Herb Adderley (seven, 1961-69) to move into sole possession of first in club record books. It was his ninth defensive score as a Packer, which extended his team record, and the 10th INT return for a TD in his career (two with Oakland)...The 10th INT return for a score moved him into the No. 3 spot in NFL history, trailing only Rod Woodson (12) and Darren Sharper (11)...The only player in team history to score on an INT return in five straight seasons...In 2009 selected to the Pro Bowl for the sixth time and for the second straight season with a career-high nine INTs and a team-high four forced fumbles...Honored as NFC Defensive Player of the Week after his performance vs. Detroit, the fourth time he has won the award, including twice last season (Weeks 10 and 12). Also was named NFC Defensive Player of the Month three times in 2009, an unprecedented achievement.

- ▶at Philadelphia (9/12): Started at LCB and rarely exited the field, leading the secondary with five tackles, causing a fumble and notching a pass defensed...Appeared to have his first INT of 2010 early in the second quarter, but the play was reversed on an opponent's challenge...On the Eagles' first drive of the second half, forced a fumble by RB Eldra Buckley that was recovered by Tramon Williams. The turnover led to a 62-yard TD drive for the Packers...Efforts of the secondary combined to hold Eagle WR stalwarts Jeremy Maclin and DeSean Jackson to eight catches for 68 yards.
- ▶vs. Buffalo (9/19): Despite missing practice time with an injured toe, participated in nearly every play and had five stops (four solo), a tackle for a loss and a QB hit...Game was the 170th of his NFL career.
- ►at Chicago (9/27): Had five tackles (four solo), two tackles for a loss, a forced fumble and a QB hit.
- ▶vs. Detroit (10/3): Turned in a memorable performance, with a career-high 14 tackles (11 solo), three passes defensed, and an INT with a 48-yard return for a TD in the third quarter...Named NFC Defensive Player of the Week...Made the diving INT of QB Shaun Hill pass intended for WR Calvin Johnson at the Lions 48, jumped to his feet and ran down the right sideline between blockers before leaping into the end zone...Became the first player in NFL history to post an INT for a TD three straight seasons against the same team, having picked off passes for TDs each of the last two seasons against the Lions at Ford Field...Also made three crucial plays on the Lions' final drive, dropping RB Jahvid Best for a 1-yard gain, and breaking up consecutive passes to Johnson to force a punt at the Green Bay 37. The Packers were able to run out the remaining 6:32 to clinch the victory.
- ▶at Washington (10/10): Started at LCB and had seven tackles and a pass defensed...Part of a defensive effort that held Washington to just 51 yards rushing on 21 carries.

Streaks & Milestones

- Currently has 46 career INTs, more than half (29) coming in his four-plus seasons in Green Bay.
- In 2009, along with secondary mates Tramon Williams, Nick Collins and Atari Bigby, became first Packers quartet to each post four-plus INTs in a season since 1967.

94 Jarius Wynn, DE, 2nd Year, Georgia

Signed Sept. 14th after the injury to Justin Harrell...Played in 11 games in 2009 as a rookie, seeing action primarily in nickel packages as a pass rusher and on special teams...Released by Packers Sept. 4 in final roster reduction heading into 2010 season...Selected by the Packers with the first of two sixth-round picks (182nd overall) out of Georgia in 2009.

- ▶vs. Buffalo (9/19): Part of the rotation on the defensive front, notching one tackle.
- ▶at Chicago (9/27): Played on special teams.
- ▶vs. Detroit (10/3): Inactive.
- ►at Washington (10/10): Inactive.

58 Frank Zombo, LB, Rookie, Central Michigan

After making the team as a non-drafted free agent, has quickly emerged as a key contributor on the defense and has started the last two contests... Through the first five games, has recorded 13 tackles (10 solo), two sacks, two tackles for a loss and three QB hits...Former college DE who made the transition to OLB and played his way onto the roster by making opportunis-

tic plays throughout the preseason...A four-year letterman and three-year starter at Central Michigan, finished career ranked second in school history with 25½ sacks and was an All-Mid-American Conference choice in 2009.

- ▶at Philadelphia (9/12): Only appeared in four plays from scrimmage in his first NFL game, but registered his first sack, dropping QB Michael Vick for an 8-yard loss with 11 minutes remaining in the contest...Became the first Packers rookie to post a sack in his first game since DE Jamal Reynolds in 2001...Also played on special teams.
- ▶Buffalo (9/19): Played on special teams and on defense.
- ▶at Chicago (9/27): With Brad Jones on inactive list with an injured knee, started the first game of his career and had four tackles, a tackle for a loss, a sack and a QB hit...Second sack of his career came on the third play from scrimmage, when he drilled QB Jay Cutler for a 10-yard loss.
- ▶vs. Detroit (10/3): Started at ROLB and had six tackles and a tackle for a loss.
- ▶at Washington (10/10): Played in reserve after starting the previous two weeks, and had two tackles while appearing in 30 plays...Also played on special teams.