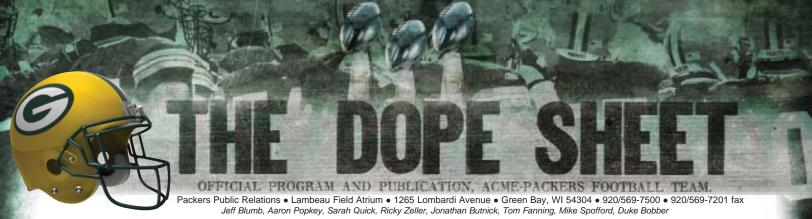


PACKERS WEEKLY MEDIA INFORMATION PACKET

WEEK 12 - GREEN BAY PACKERS AT ATLANTA FALCONS SUNDAY, NOVEMBER 28, 2010 @ 12:00 PM CST - GEORGIA DOME

Green Bay Packers QB Aaron Rodgers completed 22-of-31 attempts for 301 yards and a regular-season career-high four touchdowns in Sunday's 31-3 defeat of the division-rival Minnesota Vikings. Rodgers' 141.3 rating was the second-highest single-game mark of his career and he has now attempted 112 consecutive passes without an interception.



VOL. XII; NO. 18

GREEN BAY, NOV. 23, 2010

WEEK 12

GREEN BAY (7-3) AT ATLANTA (8-2) Sunday, Nov. 28 ● Georgia Dome ● Noon CST

PACKERS HEAD TO ATLANTA FOR NFC SHOWDOWN

In a matchup of two teams on four-game winning streaks, the Packers travel to Atlanta to face the Falcons, the top team in the NFC at 8-2.

- ► The four-game winning streaks that both teams enter Sunday's game with are the longest current ones in the NFL.
- ▶ It will be the second straight road contest for the Packers coming out of their bye after Green Bay traveled to division-rival Minnesota this past Sunday.
- ▶ The Packers beat the Vikings, 31-3, with the three points allowed matching the Green Bay franchise record for the fewest points ever given up at Minnesota in the 50-year history of the series (Nov. 14, 1971). The victory gave the Packers a season sweep of the Vikings for the first time since 2007, and improved the team's record to 4-1 under Head Coach Mike McCarthy in games immediately following the bye.
- Sunday's victory improved the Packers to 3-1 in the NFC North this season, and 20-8 (.714) in divisional games under McCarthy. That record is No. 1 among NFC North teams and No. 3 in the NFL since 2006.
- ▶ Green Bay handed the Vikings just their second home loss in their last 14 games at Mall of America Field, but the road test gets even tougher this Sunday in Atlanta.
- ► The Falcons are tied with New England for the best regular-season home record in the NFL since 2008 at 18-3 (.857), and have won six straight at the Georgia Dome. Atlanta (5-0) is the only NFC team that hasn't lost at home this season.
- ► The Packers have had some success away from Lambeau Field of late, winning six of their last nine (.667) regular-season road contests.
- Sunday's contest is the second part of a stretch where the Packers will play four road games in five weeks, the first time they have done so since 2007 (Weeks 12, 13, 15, 16).
- ➤ Sunday's contest will be just the second meeting between the teams in Atlanta in the past 18 seasons. Green Bay traveled to Atlanta in 2005, a 33-25 Packers win, but prior to that, the most recent game in Atlanta was on Oct. 4, 1992.
- ►The Packers hold a slight advantage in the all-time series, possessing a 13-12 edge, which includes two playoff meetings (1-1).

WITH THE CALL

FOX Sports, now in its 17th season as an NFL network television partner, will broadcast the game to a regional audience.

- ▶Play-by-play man Thom Brennaman and color analyst Brian Billick will have the call from the broadcast booth with Laura Okmin reporting from the sidelines
- ▶ Milwaukee's WTMJ (620 AM), airing Green Bay games since 1929, heads up the 53-station Packers Radio Network, with Wayne Larrivee (play-by-play) and two-time Packers Pro Bowler Larry McCarren (color) calling the action. The duo enters its 12th season of broadcasts together across the Packers Radio Network, which covers 43 markets in five states.
- ▶ Westwood One radio will air the game across the country. Howard David (play-by-play) and Tony Boselli (analyst) will call the action, and Scott Graham hosts pregame and halftime shows.
- ► For out-of-town listeners, the broadcast is available to NFL Field Pass subscribers on www.packers.com as well as on Sirius Satellite Radio (channel 120 WTMJ feed) as part of the network's NFL Sunday Drive.
- ▶ DIRECTV subscribers can watch the game in HD on channel 710.

STREAKING AT THE RIGHT TIME

After back-to-back overtime losses to Washington and Miami in Weeks 5-6 put them at 3-3, the Packers have responded with four straight wins, two of those coming against NFC North-rival Minnesota as well as a shutout road win at the N.Y. Jets and a 45-7 win vs. Dallas.

- ▶ It is the second straight season that the Packers have had a four-game winning streak (five games in 2009), and the fifth winning streak of four or more games in Head Coach Mike McCarthy's five-year tenure in Green Bay.
- ► The Packers have outscored their opponents 85-10 over the past three games, with the 10 points allowed being the fewest given up by Green Bay over a three-game span since Nov. 10-24, 1974, when the Packers also allowed 10 points.
- ► The last NFL team to accomplish that feat was the 2005 New England Patriots, who gave up 10 points over three games from Dec. 4-17.
- ► After leading the NFL in turnover differential last season at plus-24, the Packers have been especially prolific in that area of late.
- ▶ Over the past 14 quarters of play, Green Bay has a plus-12 turnover differential. That includes no giveaways in three straight games, the first time the Packers have done that since 1963.

	PRESEASON	
Date	Opponent Tim	ne TV
Sat., Aug. 14	CLEVELAND BROWNS (Gold Pkg.) L, 24-2 (Midwest Shrine Game)	27 (68,958)
Sat., Aug. 21	at Seattle Seahawks	24 (65,586)
Thu., Aug. 26	INDIANAPOLIS COLTS	24 (68,987)
Thu., Sept. 2	at Kansas City ChiefsL, 13-	17 (63,843)

REGULAR SEASON

Date	Opponent Ti	ime	<u>TV</u>
Sun., Sept. 12	at Philadelphia Eagles	7-20	(69,144)
Sun., Sept. 19	BUFFALO BILLSW, 3	34-7	(70,741)
Mon., Sept. 27	at Chicago Bears L, 17	7-20	(62,179)
Sun., Oct. 3	DETROIT LIONS (Gold Pkg.) W, 28	3-26	(70,729)
Sun., Oct. 10	at Washington Redskins L, 13-	16+	(87,760)
Sun., Oct. 17	MIAMI DOLPHINSL, 20-	23+	(70,815)
Sun., Oct. 24	MINNESOTA VIKINGS	3-24	(71,107)
Sun., Oct. 31	at New York Jets	9-0	(78,484)
Sun., Nov. 7	DALLAS COWBOYS (Gold Pkg.) W, 4	15-7	(70,913)
Sun., Nov. 14	Open Date		
Sun., Nov. 21	at Minnesota Vikings	31-3	(64,120)
Sun., Nov. 28	at Atlanta Falcons 12 n	oon	FOX
Sun., Dec. 5	SAN FRANCISCO 49ERS 12 n	oon	FOX
Sun., Dec. 12	at Detroit Lions *12 n	oon	FOX
Sun., Dec. 19	at New England Patriots *7:20 p	o.m.	NBC
Sun., Dec. 26	NEW YORK GIANTS 3:15 p	o.m.	FOX
Sun., Jan. 2	CHICAGO BEARS*12 n	oon	FOX

^{*—}Start time and broadcast may shift due to NFL flexible scheduling

NFL POSTSEASON DATES

Jan. 8-9	AFC and NFC Wild Card Playoffs
	AFC and NFC Divisional Playoffs
Jan. 23	AFC and NFC Championship Games
Jan. 30	AFC-NFC Pro Bowl at Aloha Stadium, Honolulu
Feb. 6	Super Bowl XLV at Cowboys Stadium, Arlington, Texas





DEFENSE GETTING IT DONE

After finishing No. 2 in the league's final overall rankings and No. 7 in points allowed in 2009, the defense is off to an even more productive start when it comes to keeping opponents off the scoreboard.

▶The Packers rank tied for No. 1 with Chicago in the league in scoring defense, allowing the opposition an average of just 14.6 points per game, an improvement over last season's mark of 18.6 per contest. Green Bay currently ranks No. 12 in the NFL in overall defense, allowing an average of 323.4 yards per game through Week 11.

▶The last time Green Bay led the league in scoring defense this late in a season was when it finished No. 1 in the league in that category at the

end of the 1996 Super Bowl season (13.1 per game).

▶The defense has limited opposing signal-callers to a passer rating of just 66.5, which ranks No. 2 in the NFL. The Packers have recorded 15 interceptions, which is tied for No. 2 in the league, and opposing quarterbacks have completed 55.9 percent of their passes (No. 7). Green Bay has given up only nine TD passes, which ranks tied for No. 3 in the NFL. The 66.5 rating is an improvement over what the defense allowed in 2009 when it finished No. 4 in the league rankings in that category with a 68.8 rating by opposing QBs.

►After leading the NFL in run defense for the first time in 2009 by allowing a franchise-record 83.3 yards per game, the Packers haven't been as stingy against the run thus far this season, ranking No. 18 in the league

(112.1 yards per game), but have really come on of late.

▶In the last three games, the Packers have allowed their opponents to rush for 83.7 yards per game and no rushing TDs. Green Bay has given up just four rushing TDs all year, which is tied for No. 3 in the NFL.

▶In the win over Dallas in Week 9, the Packers limited the Cowboys to just 39 rushing yards on 14 carries (2.8 avg.). That was the fewest yards given up by a Green Bay defense since Detroit was limited to 33 yards on the ground on Oct. 17, 2004.

▶At the N.Y. Jets in Week 8, the defense registered the first road shutout by the Packers since 1991 against an offense that entered the game ranked No. 2 in the league in rushing offense at 159.2 yards per game.

- ► Facing LaDainian Tomlinson and Shonn Greene, the Packers limited the tandem to just 76 yards on 22 carries (3.5 avg.), their lowest combined effort of the season.
- ►Until Vikings RB Adrian Peterson rushed for 131 yards in Week 7, Green Bay's defense hadn't allowed a running back to rush for 100 yards for 19 straight games.
- ► That streak was the second longest in in team history since the 1970 NFL-AFL merger, trailing only a 24-game game stretch from Sept. 20, 1970-Nov. 22, 1971.
- ►Under defensive coordinator **Dom Capers**, the Packers thrived in their new 3-4 scheme in 2009. The team finished the season ranked No. 1 against the run and No. 5 against the pass.
- ►The previous top ranking in franchise history in run defense came in 1972, when the team finished No. 2.
- ► Green Bay allowed an average of 284.4 total yards per game in '09, second behind the N.Y. Jets (252.3) and ahead of No. 3 Baltimore (300.5).
- ▶In the first two years of the Mike McCarthy tenure, Green Bay's defense was close to being a top-10 unit, finishing at No. 12 in 2006 and No. 11 in 2007. In 2008, it slipped to No. 20 before making the jump up to No. 2 last year.
- ► A look at some of Green Bay's defensive numbers since Capers took over as coordinator in 2009:

Team 1. Pittsburgh 2. Minnesota 3. Green Bay	Rushing Yds. Allowed Per Game 79.5 91.7 94.4
Team 1. Green Bay 2t. Minnesota 2t. Pittsburgh	Rushing TDs Allowed 9 11 11
Team 1. N.Y. Jets 2. Green Bay 3. New Orleans	Opponent Passer Rating 67.4 67.9 72.2
Team 1. Green Bay 2. Philadelphia 3. Tennessee	Interceptions 45 44 35

DOME AWAY FROM HOME

The Packers are in the midst of a stretch where they will play three of four games in domes, an environment they have had some success in during Head Coach **Mike McCarthy's** tenure.

► With the 31-3 win at Minnesota this past Sunday, the Packers improved to 10-3 (.769) in the regular season in domes since McCarthy took over as head coach in 2006. That winning percentage ranks No. 1 in the league among teams with eight or more road dome games.

► McCarthy won his first six dome games as a head coach before the Packers fell just short at Minnesota in a 28-27 loss on Nov. 9, 2008.

- ▶ Green Bay's offense has been productive indoors, averaging 375.2 yards of total offense and 31.4 points in the 13 dome games compared to averages of 355.3 yards per game and 23.9 points per game in outdoor contests over that span. In nine of the 13 dome games, the Packers posted at least 370 yards of total offense.
- ▶QB Aaron Rodgers has a 108.3 passer rating in eight career starts in domes, with 2,255 passing yards, 17 TDs and just four INTs on 172-of-261 passing (65.9 percent).
- ►Rodgers' 108.3 passer rating indoors since 2008 ranks No. 1 in the league among NFL quarterbacks over that span.
- ►The Packers' defense has done its part as well, posting 29 takeaways and six touchdowns in dome games since '06, including five contests with at least three takeaways. That has contributed to Green Bay's plus-12 turnover ratio in dome games since 2006.
- ▶What made last Sunday's win more impressive was that it came against a Vikings team that entered the game 17-3 (.850) at home over the past three seasons. The Vikings allowed just 268.2 yards per game and 16.8 points per game in those 20 contests, and the Packers posted 374 yards and 31 points.
- ► Green Bay's dome success will be put to the test this Sunday against an Atlanta team that is tied with New England for the No. 1 home record in the league since 2008 at 18-3 (.857). Falcons QB Matt Ryan has an 18-1 record as the starting quarterback at the Georgia Dome.
- ▶This season, the Falcons have a plus-6 turnover margin at home, and have outgained their opponents by nearly 77 yards a game (396.0-319.2) and outscored them by more than 10 points a contest (29.8-19.0). Atlanta's offense has also converted third downs at a 55.1 percent clip at the Georgia Dome this season.

STAT OF THE WEEK

- ► Last season, Green Bay set a franchise record with an NFL-leading 16 giveaways, but this year's team has accomplished something that even the record-setting 2009 squad wasn't able to do.
- ►In the Packers' 31-3 win at Minnesota on Sunday, the Packers did not turn the ball over, the third straight game that Green Bay didn't have a giveaway.
- ► According to the Elias Sports Bureau, the last time a Green Bay team didn't turn the ball over in three straight games came on Nov. 24-Dec. 7, 1963, behind a Bart Starr-led offense.
- ►The Packers' last turnover came on an Aaron Rodgers interception at the end of the first half vs. Minnesota in Week 7.
- ►That gives Green Bay a streak of 14 straight quarters without a giveaway entering this Sunday's contest at Atlanta.
- ►Rodgers has not thrown an interception in his last 112 passing attempts, his longest personal streak since a 159-attempt stretch from Week 16, 2008-Week 4, 2009.
- ▶Rodgers' four-TD passing game on Sunday at Minnesota was not only a regular-season career high for him, but it also placed him in some select company when combined with the zero interceptions. It was his eighth career game in which he had three-plus TD passes and no interceptions.
- According to Elias, only two other quarterbacks in NFL history have accumulated as many games of that type within three seasons of their first NFL start. New England's Tom Brady had eight from 2001 to 2003 and St. Louis' Kurt Warner had nine from 1999 to 2001.

THE DOPE ON THIS WEEK'S OPPONENT:

Packers vs. Atlanta Falcons: All-time regular season:

12-11-0

All-time, postseason: 1-1 All-time, in Atlanta: 4-7-0

Streaks: Since 1974, no team has ever won more than two in a

Last meeting, regular season:

Oct. 5, 2008, at Lambeau Field; Falcons won, 27-24

Last meeting, regular season, in Atlanta:

Nov. 13, 2005; Packers won, 33-25

COACHES CAPSULES

Mike McCarthy: 46-31-0, .597, (incl. 1-2 postseason); 5th NFL season Mike Smith: 28-15-0, .651, (incl. 0-1 postseason); 3rd NFL season Head to Head: Smith 1-0

vs. Opponent: McCarthy 0-1 vs. Falcons; Smith 1-0 vs. Packers

MIKE McCarthy...Is in fifth year as the Packers' 14th head coach.

► Has led his team to the playoffs two of the past three years.

- ▶ One of only two coaches, along with New Orleans' Sean Payton, to have his offense ranked in the top 10 in total yardage each of the last four years.
- ► Was named Packers head coach on Jan. 12, 2006, his first head coaching job after 13 years as an NFL assistant.

 ► Honored as the 2007 Motorola NFL Coach of the Year and NFL Alumni
- Coach of the Year.
- ▶ Became the first Packers coach since Vince Lombardi to lead the team to a championship game in his second season.

MIKE SMITH...Is in third year as the Falcons' 14th head coach.

- Earned Coach of the Year honors from The Associated Press and Sporting News in 2008, turning around a 4-12 team and going 11-5 to earn a playoff berth in his first season.
- Secured the first back-to-back winning seasons in franchise history with a three-game winning streak to close 2009, finishing 9-7.
- Previously served as defensive coordinator of the Jacksonville Jaguars (2003-07) and as a defensive assistant for the Baltimore Ravens 1999-2002).
- ▶ Before joining the NFL ranks, coached at San Diego State (1982-85), Morehead State (1986) and Tennessee Tech (1987-98). Played LB at East Tennessee (1977-81) and for Winnipeg of the CFL (1982).

THE PACKERS-FALCONS SERIES

For a series that began with the Packers cruising to a 56-3 victory over the then-expansion Falcons in their first meeting in 1966, it has evolved into a closely contested rivalry. The Packers hold a modest 13-12 advantage, including postseason.

Over the last decade-plus, Atlanta-Green Bay clashes have proven memorable. In 1994, the Packers defeated Atlanta in the final NFL game in Milwaukee (Dec. 18). QB Brett Favre's lunging, 9-yard TD scramble on the game's final play sealed the 21-17 victory.

A scant year later, the Packers and Falcons crossed paths in the postseason for the first time - on Dec. 31, 1995, in Lambeau Field. With RB Edgar Bennett rushing for 108 yards, the NFC Central champion Packers pulled out a 37-20 victory with the aid of a 76-yard scoring punt return by rookie Antonio Freeman.

▶In the 2002 regular season opener (Sept. 8), Favre and Michael Vick fought into overtime, with the Packers prevailing, 37-34. The Falcons, however, exacted revenge with a 27-7 win in the 2002 NFC Wild Card game. Green Bay's first playoff loss in franchise history at Lambeau Field.

NOTABLE CONNECTIONS

Packers WR coach Jimmy Robinson held the same post with the Falcons from 1990-93...Packers CB coach Joe Whitt Jr. broke into the NFL coaching ranks as a DB assistant for the Falcons in 2007...Packers S Charlie Peprah spent part of the 2009 season with Atlanta, appearing in two games for the Falcons...Peprah and Falcons G Justin Blalock were high

school teammates from 1999-2000 at Plano East (Texas) Senior High... Peprah was also college teammates with Falcons QB John Parker Wilson at Alabama in 2005... Packers RB Dimitri Nance was on Atlanta's practice squad before joining the Packers in Week 2 this season...Packers LB Clay Matthews' father, Clay Jr., played three seasons for Atlanta (1994-96)... Packers FB Quinn Johnson and Falcons WR coach Terry Robiskie are cousins...Falcons secondary coach Tim Lewis was a first-round draft pick by the Packers in 1983 and played four seasons in Green Bay before his career was cut short due to a neck injury...Packers LB Erik Walden is native to Dublin, Ga., southeast of Atlanta in the central region of the state...Packers defensive coordinator Dom Capers has familiarity with a trio of Falcons assistants, including assistant special teams coach Eric Sutulovich, who served under Capers when he was the head coach in Houston from 2002-05...Falcons LBs coach Glenn Pires was the quality control and assistant LBs coach when Capers was the defensive coordinator for the Miami Dolphins from 2006-07, and offensive coordinator Mike Mularkey served in the same capacity opposite Capers in Miami in 2006 and as the team's tight ends coach in 2007...Mularkey was the head coach in Buffalo from 2004-05 when current Packers quarterbacks coach Tom Clements served as his offensive coordinator for both seasons... The two also worked together in Pittsburgh from 2001-03 when Mularkey was the offensive coordinator and Clements the quarterbacks coach for the Steelers...Falcons TE Tony Gonzalez's first two NFL seasons were in Kansas City with McCarthy on the Chiefs' offensive coaching staff... Packers LB Matt Wilhelm and Falcons RB Michael Turner were teammates with the Chargers...Atlanta QB Matt Ryan and Green Bay NT B.J. Raji were teammates at Boston College and top-10 first-round draft picks in successive years (Ryan '08, Raji '09)...Falcons WR Michael Jenkins and Packers LBs A.J. Hawk and Matt Wilhelm were teammates on Ohio State's national championship team in 2002...Green Bay FB John Kuhn and Atlanta CB Brent Grimes both played in college at Shippensburg and were the second and third players, respectively, following retired Green Bay LS Rob Davis, to come to the NFL from that school...Other college teammates include Packers C/G Jason Spitz and Falcons WR Harry Douglas (Louisville), Packers QB Aaron Rodgers and LB Desmond Bishop and Falcons S Thomas DeCoud (California), Packers CB Sam Shields and Falcons LB Spencer Adkins (Miami), Packers LS Brett Goode and Falcons DE Jamaal Anderson (Arkansas), Packers LB Clay Matthews and Falcons T Sam Baker (USC), Packers P Tim Masthay and Falcons DT Corey Peters (Kentucky), Packers WR James Jones and Falcons CB Christopher Owens (San Jose State), and Packers S Nick Collins and Falcons WR Eric Weems (Bethune-Cookman)...Packers college scouting coordinator Danny Mock spent 17 seasons (1980-96) with the Falcons in various roles...Packers asst. director of pro personnel Eliot Wolf worked three scouting internships with the Falcons...Packers asst. director of college scouting Shaun Herock worked summers as a ball boy for the Falcons during his youth and also worked as an intern in Atlanta's scouting department for four consecutive years (1989-92) in college.

LAST MEETING, REGULAR SEASON

Oct. 5, 2008, at Lambeau Field; Falcons won, 27-24

▶QB Aaron Rodgers threw for 313 yards and three TDs on a bad shoulder he had injured the previous week at Tampa Bay, but it wasn't enough as Atlanta RB Michael Turner churned out 121 of the Falcons' 176 rushing yards.

► Rodgers' TD passes of 44 yards to WR Donald Driver and 25 yards to WR Greg Jennings tied the game at 17 early in the fourth quarter, but after the Falcons drove for a go-ahead FG, Rodgers threw an INT to LB Michael Boley and Turner's subsequent 2-yard TD run made it 27-17 with 3:35 left.

►Atlanta WR Roddy White had eight receptions for 132 yards and a TD, accounting for roughly two-thirds of QB Matt Ryan's 194 passing yards.

LAST MEETING, IN ATLANTA

Nov. 13, 2005; Packers won, 33-25

► Green Bay got its second win of the season behind 103 rushing yards and three TDs (one receiving) from rookie RB Samkon Gado, who was making his first career start on his 23rd birthday.

►The Packers sacked Atlanta QB Michael Vick three times, one each by LB Nick Barnett, DE Aaron Kampman and CB Al Harris. Barnett's recovery of a White fumble and subsequent return to the Atlanta 2-yard line set up Gado's third TD of the day and a 33-17 Green Bay lead late in the fourth quarter.

MAKING THEM PAY WITH TAKEAWAYS

After tying for the league lead in points off of takeaways last season, the Packers are once again sitting atop the NFL rankings in 2010.

- ►Green Bay leads the NFL with 87 points off of takeaways, 12 points ahead of No. 2 Pittsburgh. The Packers are No. 5 in the NFL with a plus-8 turnover ratio, and have a plus-9 mark in just the last three games. Starting with the second half of the Week 7 Minnesota contest, the Packers have a plus-12 margin.
- ▶Of the Packers' 21 takeaways this season, 12 of them have been converted into TDs. That 57.1 TD percentage ranks No. 3 in the NFL behind only Buffalo (8-11, 72.7) and Kansas City (7-12, 58.3), and Green Bay's 12 TDs off of takeaways lead the NFL.
- ► Green Bay is tied with four other teams for the No. 2 spot in interceptions (15), and the Packers are tied with Tampa Bay and New England for the NFL lead in INTs for TDs (three).
- ►With LB Clay Matthews' INT for a TD in Week 9 vs. Dallas, the Packers have now posted at least three INTs for TDs in each of the last three seasons. That is the first time in franchise history that Green Bay has accomplished that feat. The Packers have posted at least three INTs for TDs in four of five seasons under Head Coach Mike McCarthy.
- Scoring points off of turnovers has become a trend for the Packers at Lambeau Field, as they have a current streak of 15 straight games at home with points scored that were set up by a takeaway. That home streak ranks first in the NFL.
- ►The Packers have had 10 different players post an interception this season, which is tied with Atlanta for No. 1 in the NFL, and that number is the most by the Packers in a season since 11 in 2002.
- ► Green Bay posted 30 INTs and 10 fumble recoveries in 2009, which it turned into 141 points. The 40 takeaways led the NFL, and the 141 points scored off those takeaways tied New Orleans for most in the NFL.
- ▶The 30 interceptions led the league and was the team's highest singleseason total since 1981, when it also had 30.
- ► Last season Green Bay surpassed its 2008 total of 124 points off takeaways, which led the NFL. It also eclipsed its '08 total in interceptions (22) and fumble recoveries (six) while at the same time protecting the ball at a better clip. Green Bay's 16 giveaways was the lowest total in the NFL in 2009.
- ▶If the Packers don't commit a turnover, like they didn't at Minnesota in Week 11 for the third straight week, they're almost guaranteed to win. They have now won 43 of 47 games (.915) playing turnover-free football, since a loss at Dallas, Nov. 18, 1996. Green Bay's only losses in such games during that stretch came three times against Minnesota, twice in Minneapolis (2005, '08) and once at home (2009), and in Week 15 last year at Pittsburgh. Green Bay hasn't turned the ball over in the last 14 quarters of play.
- ▶Including playoffs, the Packers have won 45 of their last 49 games when they don't turn the ball over. Under McCarthy, Green Bay is 19-3 (.864) when its turnover margin is plus-2 or better.
- ▶During McCarthy's tenure, the Packers have a 34-6 (.850) record when they come out ahead in the game in turnover ratio, and a 6-17 (.261) record when they lose the takeaway battle. The Packers rank No. 1 in the NFL with a plus-43 turnover ratio since 2006.
- Sunday's game at Atlanta should provide a good measuring stick for a Green Bay team that prides itself on taking the ball away. The Falcons rank No. 3 in the NFL with just 10 giveaways this season. QB Matt Ryan ranks third among NFL quarterbacks with a 1.3 interception percentage (five INTs on 377 attempts).
- ►Since 2008, Atlanta is 17-1 when it wins the takeaway battle, including a 7-0 mark in 2010.

PRODUCTION APLENTY INSIDE THE 20

Green Bay has had one of the more efficient red-zone offenses in the league over the past two seasons, finishing in the top 10 in the NFL in 2008 and 2009.

- ▶Through Week 11, the Packers are off to another productive start, having scored touchdowns on 20 of 30 trips inside the opponent's 20. That 66.7 percent touchdown rate ranks tied for No. 3 in the NFL, and the 20 TDs rank tied for No. 5.
- ►Green Bay's 155 points in the red zone this season (18 touchdowns, five field goals) rank No. 10 in the league. Its average of 5.17 points per red-zone trip ranks No. 5 in the NFL.
- ▶The Packers have scored touchdowns on six of their last eight trips inside the 20-yard line, including both opportunities on Sunday at
- ▶The highest red-zone conversion mark under Head Coach Mike McCarthy came in 2008, when the Packers ranked No. 6 in the NFL

with a 60.4 percent touchdown rate.

- ► Some of Green Bay's success in the red zone has to be credited to the play of QB Aaron Rodgers, who has been one of the more efficient signalcallers in the league inside the 20 since taking over as the starter in 2008.
- ►In Week 7 against Minnesota, Rodgers threw a red-zone interception for the first time in 39 career starts. Since 2008, he has registered a 107.3 rating on 116-of-189 passing (61.4 percent) for 756 yards and 49 touchdowns with one interception in
- According to STATS, Rodgers has connected on 31-of-47 passes (66.7 percent) for 218 yards and 13 TDs with one INT in the red zone in 2010 for a 107.1 passer rating.



FEWER FLAGS ON THE FIELD

One area of emphasis this offseason for the Packers this season was reducing the number of penalties, and that focus has paid dividends.

- ▶Through Week 11, Green Bay ranks tied for No. 5 in the league with 53 accepted penalties (5.3 per game), a pace that would make for a dramatic improvement from 2009. The Packers check in at No. 3 in penalty vardage with 415 yards, an average of 41.5 yards per game.
- ►The Packers led the league in penalties last season with 118 while ranking second in penalty yardage with 1,057, the third straight year that they finished among the top five most-penalized teams.
- ►With just one penalty for 5 yards this past Sunday at Minnesota, the Packers have been flagged just eight times for a total of 60 yards over their past four games. The Vikings contest was the sixth game this season, and the fourth straight, that Green Bay has been called for three or fewer penalties in a game, the best-single season mark since six games in 1974.
- ►The eight penalties over the past four games is the fewest by the Packers over a four-game span since they had eight from Nov. 19-Dec. 9, 1967.
- ▶The performance at Minnesota on Sunday was especially notable. The one penalty at the Metrodome was the fewest in 28 games at the stadium, and the last time a team posted just one penalty at Minnesota was San Diego on Nov. 28, 1999. The last time the Packers were only penalized once in a game came at Chicago on Dec. 23, 2007.
- The six games nearly match the number of combined games with three of fewer penalties in the first four seasons under Head Coach Mike McCarthy, and Green Bay didn't do it once last season. The Packers are 6-0 this season when they are penalized three or fewer times in a
- ► Green Bay recorded two games with three or fewer penalties in 2008. two in '07 to end the regular season, and three in '06.
- ►Since the Packers were flagged a franchise-record 18 times for 152 yards in the loss at Chicago in Week 3, they've committed just 27 penalties for 199 yards over their last seven games, an average of 3.9 penalties for 28.4 yards per game.

THE DOPE SHEET

PACKERS TEAM NOTES

CLAY FINDS A WAY

Football.

Despite sitting out Green Bay's Week 6 matchup vs. Miami due to a hamstring injury, the first time he missed a game in his career, LB **Clay Matthews** leads the NFL with 11.5 sacks this season.

- ► Matthews was named to the Midseason All-Pro Teams of *Pro Football Weekly* and *Sports Illustrated*, and was selected by the *Dallas Morning News* as the Midseason Defensive Player of the Year in the NFL.
- ► With a sack of QB Jon Kitna in the second quarter in Week 9 against Dallas, Matthews became the first Packer since the stat became official in 1982 to register a double-digit sack total in each of his first two seasons in the NFL.
- ► Matthews also posted his first career interception in Week 9, and returned the pick 62 yards for a TD on his way to earning NFC Defensive Player of the Week honors for the third time in his career. It was the second TD of his career, and both of his scores have come in primetime games. Matthews returned a fumble 42 yards for a TD last season in Week 4 at Minnesota on *Monday Night*
- ► According to the Elias Sports Bureau, Matthews is the first NFL player since sacks became an official statistic in 1982 to register double-digit sacks and a defensive TD in each of his first two seasons in the NFL.
- ► With three sacks against the Buffalo Bills in Week 2, Matthews became the first Packer to post three sacks in back-to-back games since it became an official league statistic in 1982.
- ►The performance vs. Buffalo came a week after Matthews registered a career-high three sacks in the Packers' 27-20 season-opening victory at Philadelphia.
- ► Matthews was named NFC Defensive Player of the Week for Week 2, and he also won the award last season for his two-sack outing vs. Baltimore in Week 13 on MNF.
- ► Matthews' six sacks in the first two games of the season were the most ever by a Packer to start a year.
- ► His 33 sack yards vs. Buffalo were the most by a Packer since DE Reggie White's 35 on two sacks vs. Minnesota on Oct. 22, 1995. Matthews leads the league with 68.5 sack yards on the season. Aaron Kampman (108 in 2006) holds the single-season team record for sack yardage.
- ► His six sacks over a two-game span rank second in team history behind only Bryce Paup, who recorded 6.5 sacks in Weeks 3-4 in 1991. Paup posted 4.5 sacks vs. Tampa Bay on Sept. 15, and then followed that up with two more the next week at Miami on Sept. 22.
- ▶ In just 25 career games played, Matthews has posted two or more sacks in a game five times. Those five set a franchise record for the most two-sack games over the first 18 games in a Packers uniform, breaking White's mark of four in his first 18 games with Green Bay (1993-94).
- ► Matthews' 21.5 sacks since 2009 rank No. 1 in the NFL.
- ► Matthews' 17 sacks in his first 20 games were the most ever by any NFL player to start a career. It topped the previous mark of 16.5 set by San Diego's Leslie O'Neal (1986, 1988) and the N.Y. Jets' John Abraham (2000-01).
- ▶ In 2009, Matthews set a Packers rookie record with 10 sacks on his way to earning Pro Bowl honors, the first Green Bay rookie to be named to the all-star game since Hall of Fame WR James Lofton in 1978.

UNDER PRESSURE

After recording six sacks in Week 1 at Philadelphia, the most by any NFL team on opening weekend, the Packers have followed that debut up with 23 more sacks in the next nine games.

- ► Green Bay's 29 sacks as a team through Week 11 are tied for No. 4 in the NFL behind only San Diego (32) and Pittsburgh and Tennessee (30 each). The Packers rank No. 6 in sack yardage with 187, and have had 12 different players record a sack this season.
- ► Green Bay was shut out in the sack column for the first time this season in Week 6 against Miami, a game LB Clay Matthews missed due to injury. The Packers have failed to register a sack only two times in the

- past 18 regular-season games.
- ▶The Packers' 21 sacks in the first five games this year were the most in a five-game span in Head Coach **Mike McCarthy's** five seasons.
- ▶Green Bay recorded five sacks at Washington in Week 5, the Packers' second five-sack game this season. Green Bay is one of only three teams in the league (Detroit, Tennessee) to post two five-sack games in 2010.
- ▶Of the team's 29 sacks, 11.5 have come courtesy of Matthews, who leads the NFL in that category. DE Cullen Jenkins, who ranks second on the team with four sacks, posted a sack in each of the first four games.
- ►The Packers are already well ahead of their sack pace from last season, when Green Bay's 29th sack didn't come until Week 14 at Chicago.
- ► Green Bay has posted four or more sacks in a game four times already this season, which already eclipses the 2009 total of three. The Packers recorded 37 sacks last season, which was tied for No. 11 in the league.
- ►The Packers' best league ranking in sacks was No. 3, a spot they held on three occasions (1965, 1966, 2001).

FIGHTING THROUGH ADVERSITY

Every team in the league has to deal with injuries at some point in the year, and the Packers have already had to deal with a season's worth of significant ones in just the first half of the season.

- The Packers have lost six players who started in Week 1 for the remainder of the season due to injuries, three on each side of the ball.
- PRB Ryan Grant, coming off back-to-back 1,200-yard seasons, sustained a season-ending ankle injury in Week 1 at Philadelphia. TE Jermichael Finley, whose 301 yards receiving in the first four games was the best start ever to a season by a Green Bay tight end, was lost for the year after suffering a knee injury on the second play from scrimmage at Washington in Week 5. T Mark Tauscher, who sustained a shoulder injury in Week 4 vs. Detroit, was placed on injured

reserve on Nov. 12.

- ▶ Rookie S Morgan Burnett, who became only the second Packers rookie safety to start a season opener since 1988, sustained a season-ending knee injury against Detroit in Week 4. In the same game, LB Nick Barnett, the No. 2 tackler in franchise history, suffered a wrist injury that brought an end to his season. LB Brad Jones saw his season come to an end after sustaining a shoulder injury in Week 7 vs. Minnesota.
- ►The Packers currently have 11 players on injured reserve, and seven of those players started at least one game this season. According to the Elias Sports Bureau, no other team in the league has more than three players on injured reserve that started a game in 2010.
- Here is a look at the starters and key reserves that have missed games due to injury this season:

Opening-Day Starters	Games Missed
RB Ryan Grant (ankle/IR)	9
S Morgan Burnett (knee/IR)	7
LB Nick Barnett (wrist/IR)	6
T Mark Tauscher (shoulder/IR)	6
TE Jermichael Finley (knee/IR)	5
LB Brad Jones (shoulder/IR)	4
DE Ryan Pickett (ankle)	2
DE Cullen Jenkins (calf)	1
LB Clay Matthews (hamstring)	1
, (3,	

Key Reserves	Games Missed
DE Justin Harrell (knee/IR)	9
DE Mike Neal (shoulder/IR)	8
S Derrick Martin (knee/IR)	5
LB Brady Poppinga (knee/IR)	4
LB Brandon Chillar (shoulder)	3
CB Sam Shields (calf)	2

MIKE McCARTHY TRANSCRIPT

EXCERPTS FROM THE COACH – MONDAY, NOV. 22

► (You talked about plus-10 being a goal for turnover differential. What has been the difference in the improvement in that area in the last few games?)

As far as setting goals for turnover ratio, plus-10 is where, you want to be above that. I think history would show it's very favorable to a football team as far as accomplishing the ability to play in the playoffs and so forth. We're doing what we're supposed to be doing the last month of the season, particularly on offense, taking care of the football. We did not do that in the first month of the season. And the defense has really been consistent taking the football away. Time and time again, I've talked about it. We train it. It's important. We clearly feel it's a building block. It's part of our team identity, and we really need to continue to do that. It really factors in winning football games.

► (What has been the key to the defense's success of late?)
The defense, they're in excellent rhythm right now. Just yesterday's performance alone, if you look at the first time we played the Vikings this year, as far as our win-loss efficiency, that was probably our lowest of the year, and yesterday's performance was the highest. You want to play your best football in November and December. Our defense is in excellent rhythm as far as the communication, tackling, playing with the fundamentals, getting in and out of the personnel groups, the ability to play an approximate 40-60 pressure-coverage ratio. It gives you the ability to play fast. We're in Year 2. There's an excellent understanding. Very happy with the progress we've made with where we are on defense. We're No. 1 in the league in scoring defense, and that's exactly where we want to stay. Our defense is doing a great job.

► (How about the improved red-zone defense?)

That was one of our No. 1 priorities coming off the offseason. We spent a lot of extra time on red-zone defense throughout the offseason study, going back to March. Dom and the staff, as far as the things we did last year, we adjusted some of the things conceptually coverage-wise, and our players have really bought into it. We've actually spent more time in red zone on both sides of the ball, training against each other in the spring and in training camp, and the dividends have definitely paid off.

We're doing a great job keeping them out of the end zone, especially on the road.

▶ (How often is Aaron finding those one-on-one matchups before the snap and how many are coming after a couple of reads?)

It really depends on who you play. The Vikings, they're not a multiple-defense coverage team, but they do a very good job of disguise. I think it's like anything in this business, where are you going to spend your money, where are you going to spend your time. They do a good job of holding coverage really until you snap the ball. Aaron, particularly in his performance yesterday, did a very good job in his post-snap reads and adjustments of how they were playing us.

► (You have been the best in the league at points off of takeaways. Is there anything you do to stress the importance of

taking advantage of the turnovers?)

To me it all falls in part of the push-pull principle. That's the way I view calling plays in this game. Obviously when you take the ball away, that's a big momentum boost for your football team. It usually puts you in very good field position. How you react to that, as far as do you push the envelope as far as taking a shot or being more aggressive, or do you go in the other mindset. There's not a drill, there's not a technique, there's not a package of plays that we have called for that specific situation. It's more a reaction to the momentum that you gain and really what's gone on prior to that in how the defense has responded to your offense up until that point in the game.

► (What has happened since the 18-penalty game since you have improved so much in that area?)

Well, the 18-penalty game clearly factored in the outcome of that game. Because it was a game when you look at it, how the hell did we lose that game? That was the key in that loss, because of all the productivity and the other positive plays that went on in that game. We emphasize it every week, just like every team in this league does. We have the officials at practice. We communicate it. We do the continuing education session in our Thursday team meetings every week. It's always at the forefront of everything we do as far as playing with the discipline, staying within the rules of the game. Mike Eayrs does an excellent job. We go through the videos that the league sends us. We just emphasize it the best we can, and our players have responded.

► (What have you done to get Greg Jennings involved consistently of late?)

Just really nothing out of the norm. We are putting Greg in some inside positions, and that's really the beauty of that whole wide-receiver group. Every single receiver in the room can play all four, and sometimes we have a fifth receiver position. Greg definitely has been doing that, playing the No. 2 slot, the No. 3 slot, and just moving him around. Just being cautious and cognizant of the matchups or how people are trying to play us, but we really are just staying with our base concepts. Aaron is doing a very good job of taking what the defense is giving us and running our offense. We are not designing new plays for Greg or anything like that. Greg is an outstanding football player, he is an excellent route-runner, and Aaron and Greg have really been on the same page here of late.

► (I would assume with the injuries defenses have had to put more of a focus on him, but you haven't done much differ-

ently?)

Sometimes I think a little bit too much gets made of the X and O aspect of our game. Some defenses line up and say they are going to take away that individual player or they are going to play their scheme and maybe tilt toward that particular player. You see different things each week. The flexibility we have, we don't line up our players in the same position on every play or on certain formations. If we are in a three-by-one, Greg doesn't line up in the same spot or vice versa. It's something that we stay on top of with our self-scout and we are doing a good job right now.

► (How did Pickett come through the game?)
Pickett and Driver both came through fine. I had a chance to visit with both players on the sideline there in the fourth quarter, and Dr. McKenzie thought they both came out fine. We'll probably look at their reps as far as their practice reps during the week.

► (What did you think of Nance's performance?)

I like what Dimitri did in the game. It was good to get him started. I look forward to going forward with him and Brandon. I think that is a good 1-2 punch. He did some good things. He had a couple of tough looks there in the fourth quarter, which really has been a big part of his work up until yesterday's game. He did a nice job.

Can you talk about the season that Scott Wells has had? Scott has done a very good job. He has been so steady, and it's what you want. It's something, from an offensive philosophy focus, you want the middle of your offense to be smart, disciplined, stable, and it really starts with that center, the two guards and the quarterback. I think that group has done a very good job of that and Scott has at the point of those four people especially. He has managed the games very well from an adjustment standpoint, scheme standpoint, the direction of the huddle, the tempo. I think he is having clearly his most consistent year in our time here together. He is fighting through some bumps and bruises like a lot of offensive linemen are, but I think he has been a real steady force for us.

► (Any advantage playing in that dome atmosphere two weeks in a row?)

You have some carryover in your preparation, so if you want to put that in the advantage column, you can throw it over there. It will help us that we had a chance to work on the crowd noise inside the Hutson Center during the course of the week and to play up in the Metrodome is loud. I've been in Atlanta's dome time and time again. It's a great venue. It will be exciting. I can promise you that down there Sunday. It's a queek ware looking forward to, and it's a big-time challenge. Atlanta is playing very well. It's evident by their record. But to be able to play in those types of environments with the practice carrying over from one week to the next is a little bit of an advantage.

► (You mentioned Rodgers' improved play. Is Tom Clements more of a help to you during the game or is it during the

week as well?)

Tom Clements does an excellent job. Compared from Year 1 to Year 5, I very rarely go back to the bench during the course of the game, which was not true during prior years. So I think that just really tells you where we are as an offensive staff. Just the continuity, just the game management, the ability to make adjustments and changes, it's very seamless for us now. It really has a lot to do with the continuity of our staff. I think Joe Philbin is as fine as a football coach, as fine as a teacher, that I have been around. He is the one that coordinates all that on the offensive side. Tom is an outstanding quarterbacks coach and has coordinated in this league. He does a very good job managing the quarterback group. It's really the network of communication and the continuity that we have established as an offensive staff. We are really working five years together now.

THE DOPE SHEET

PACKERS TEAM NOTES

PROTECTION THE KEY

Green Bay's offensive line didn't allow a single sack of QB **Aaron Rodgers** against Minnesota in Week 7, the third time this year that the sixth-year QB was not sacked in a game.

- ▶ Prior to Rodgers being sacked in the second quarter vs. Detroit in Week 4, the offensive line had not allowed a sack in 11 straight quarters, the longest streak for the team since 2007.
- Over the past 13 regular-season games, Rodgers has been sacked either once or not at all in seven of those contests, including Week 9 against Dallas when the line allowed just one sack.
- ▶ In his three years as the starting quarterback, there have been 15 games where the line has given up either one sack or no sacks of Rodgers. The Packers have a 12-3 (.800) mark in those contests.
- ► The effect that protection has is evident in Rodgers' numbers in those games, as he has completed 346-of-495 passes (69.9 percent) for 4,046 yards and 31 TDs with just seven INTs for a 109.4 passer rating.
- The Packers have allowed 20 sacks this season (No. 11 in the NFL), much better than their 2009 pace when they gave up 41 sacks in the first nine contests.
- ► When Rodgers has been sacked four or more times in a game during his career, the Packers are 4-9 (.308).
- ▶ Injuries and performance issues affected the offensive line in the first half of 2009. Once the line regained some continuity down the stretch, it allowed just 10 sacks of Rodgers over the final seven games.
- ► Green Bay has had stability along the line in 2010, with four linemen, LT Chad Clifton, LG Daryn Colledge, C Scott Wells, and RG Josh Sitton starting every game, and rookie RT Bryan Bulaga opening the last six at RT with veteran Mark Tauscher sidelined due to injury. Tauscher was placed on injured reserve (shoulder) on Nov. 12.

WORKING THEIR WAY BACK UP

Green Bay's offense hasn't enjoyed quite the same level of success as it did last season on third down, but has registered strong outings in that area in each of the past two games.

- ► Entering the Week 9 contest vs. Dallas ranked No. 26 in the league with a 35.1 conversion rate on third down this season, the offense was successful on 10-of-15 third-down opportunities against the Cowboys, including 7-of-8 in the first half.
- ► That percentage of 66.7 was the best single-game performance by a Green Bay offense since the Packers were successful on 71.4 percent of their third-down opportunities (10-of-14) vs. Cleveland on Sept. 18, 2005.
- ► The Packers followed that up with an 8-of-15 outing (53.3 percent) on third down on Sunday at Minnesota, the first time this season Green Bay topped the 50-percent conversion mark in two straight games.
- ► With the strong showings the past two weeks, the Packers have moved up 16 spots in the league rankings in the category, checking in at No. 10 with a 41.1 conversion rate.
- ▶ The Packers were one of the best teams in the league on third down in 2009, as they converted at a 47.0 percent clip. That led the NFC and ranked No. 3 in the NFL.
- ▶ QB Aaron Rodgers' play on third down was a big factor in Green Bay's success as he ranked No. 1 in the NFL in passer rating on third down at 133.5. No other quarterback in the league threw for as many yards (1,710) or touchdowns (14) on third down as Rodgers, and his passer rating was the best in the NFL since Kurt Warner's 137.3 rating in 1999 with St. Louis.

SPREADING IT AROUND

With back-to-back 1,200-yard rusher **Ryan Grant** lost for the season after sustaining an ankle injury in Week 1 at Philadelphia, the Packers have turned to a couple of backs to carry the load for the offense.

- ▶Brandon Jackson, who excelled in his role as a third-down back in 2009, leads the team with a career-high 488 rushing yards on 122 carries this season (4.0 avg.), and yards from scrimmage with a career-best 719.
- ► Jackson posted a career-high 115 yards on 10 carries (11.5 avg.) at Washington in Week 5, highlighted by a career-long 71-yard run on his first carry of the game.
- ► Jackson registered one of the finest all-around performances of his career vs. Minnesota in Week 7, recording 104 yards from scrimmage (58 rushing, 46 receiving). His 36-yard pickup on a first-quarter screen

pass was his career-long reception.

- Jackson also has 29 receptions for 231 yards (8.0 avg.) this season, with the yardage total a career high. It tops his previous mark of 187 yards receiving last season.
- ▶ Jackson is the first Packers RB since Ahman Green in 2006 to register 450 rushing yards and 200 receiving yards in the same season.
- ► Against Dallas in Week 9, Jackson posted a rushing TD and a receiving TD, only the second time in his career that he scored on both in a game (vs. Seattle. Dec. 27, 2009).
- ▶The Packers rushed for 157 yards as a team at Washington in Week 5 on just 17 carries (9.2 avg.). It was the first time in team history that the Packers rushed for 150 yards in a regular-season game on fewer than 20 carries.
- ► The Packers' rushing average of 9.2 yards per carry against the Redskins was the best single-game performance (min. 15 attempts) in a regular-season game in team history.
- ▶John Kuhn, primarily at fullback during his first three seasons in Green Bay, has been given more opportunities to carry the ball at RB. Against Detroit in Week 4, Kuhn posted 34 of his 39 rushing yards on the final series, as the Packers ran out the final 6:32 in the 28-26 win. He has 175 rushing yards on 49 carries (3.6 avg.) this season.
- Kuhn recorded career highs in both carries (13) and rushing yards (50) against the Cowboys, highlighted by a 17-yard run in the second quarter to convert a third down.
- ▶ Rookie RB Dimitri Nance saw the most significant action of his career this past Sunday, posting 37 yards on 12 carries (3.1 avg.).
- ► The Packers have posted 28 runs of 10-plus yards this season, which is tied for No. 16 in the league. Last season Green Bay finished No. 23 in the NFL with 42 runs of 10 yards or more.

PACKERS IN WEEKLY 2010 TEAM RANKINGS **NFL Offense NFL Defense** After Total Week. Opp. **Total** Rush **Pass** Rush **Pass** at Phi 17T 8T BUF 15T 2T at Chi DET at Was 15T MIA MIN at NYJ DAL (bye) at Min at Atl SF at Det at NE NYG CHI Packers in 2009 Packers in 2008 Packers in 2007 Packers in 2006 Packers in 2005 Packers in 2004 Packers in 2003 Packers in 2002 Packers in 2001 Packers in 2000 Packers in 1999 Packers in 1998 Packers in 1997 Packers in 1996 Packers in 1995 Packers in 1994 Packers in 1993

Packers in 1992

ON THE ROAD AGAIN

Green Bay finished 5-3 on the road in 2009, the third time in four seasons it had finished above .500 under Head Coach **Mike McCarthy**.

- ►The Packers have been able to stay above the .500 mark on the road during McCarthy's tenure, a notable achievement in the National Football League.
- ► Green Bay got off to a good start this year with a win at Philadelphia in the season opener. It was the fifth straight season under McCarthy that the Packers have won their first road game of the year. The Packers are 2-2 away from Lambeau Field this season, with three of their next four contests coming on the road.
- ► Since 2006, McCarthy's first season as the head coach in Green Bay, only 11 of 32 NFL teams have regular-season road records over .500.

<u>Team</u>	<u>W</u>	<u>L</u>	I	Pct.
New England	26	11	0	.703
Indianapolis	26	12	0	.684
New York Giants	24	13	0	.649
New Orleans	22	14	0	.611
Philadelphia	22	14	1	.608
Dallas	22	15	0	.595
Green Bay	21	16	0	.568
N.Y. Jets	21	16	0	.568
San Diego	21	16	0	.568
Tennessee	21	16	0	.568
Pittsburgh	19	18	0	.514

290 AND COUNTING

Another packed house at Lambeau Field against the Cowboys in Week 9 brought the stadium's consecutive sellouts streak to 290 games (274 regular season, 16 playoffs).

- ►The Week 7 crowd of 71,107 vs. Minnesota was the third-largest regular-season crowd in Lambeau Field history.
- ▶The league's longest-tenured stadium, Lambeau Field is hosting its 54th season of football this year. A total of 565,666 fans made their way through the turnstiles in the eight home contests in 2009.
- ► Across American professional sports, only Boston's Fenway Park (1912) and Chicago's Wrigley Field (1914) have longer tenures.

THE LAMBEAU ADVANTAGE

The crown jewel of the National Football League, Lambeau Field has long been known as one of the tougher venues to play in, particularly during the harsh Wisconsin winter.

- ► Re-establishing home-field advantage after a 4-4 mark in 2008 was one of the goals of 2009, and with the Packers finishing 6-2 at home, they accomplished that goal.
- ► Head Coach **Mike McCarthy** stated consistently upon his arrival in Green Bay that one of the team's goals would be to reclaim the mystique of playing at Lambeau Field. Mission accomplished. The team is 24-9 at home since 2007 including playoffs, a marked improvement over the prior three seasons (10-14 combined), including a 4-1 mark this season.
- ► Since Ron Wolf and Mike Holmgren began the revitalization of the franchise in 1992, Green Bay owns the best home record in the NFL. A look at the top regular-season home W-L records since the '92 season:

<u>Team</u>	W-L record	Pct.	
Green Bay	111-38-0	.745	
Pittsburgh	107-41-1	.721	
Denver	105-44-0	.705	
Minnesota	103-46-0	.691	
New England	101-48-0	.678	
Baltimore (since '96)	77-38-1	.668	

HOME COOKING

The Packers' win over Dallas at Lambeau last November was the first step to a 7-1 finish and a playoff berth for Green Bay.

► Since that Week 10 victory over the Cowboys, the Packers have been one of the best teams in the league at home. Green Bay's lone defeat over that span came to Miami this season in Week 6 when the Packers fell to the Dolphins in overtime.

<u>Team</u>	W	<u>L</u>	I	Pct.
New England	7	0	0	1.000
Green Bay	8	1	0	.889
Three teams	7	1	0	.875

IN THE FREE-AGENCY ERA

Talk of unrestricted free agency in the early '90s led many to forecast tough times for the small-town Green Bay Packers.

- ► However, Green Bay has remained among the most successful teams since the advent of free agency in 1993. The Packers have won 10 or more games 10 times since '93 and captured seven division crowns.
- ► A look at the most successful teams in the free-agency era:

<u>Team</u>	W-L since '93	Pct.	Playoff berths
New England	179-103-0	.635	11
Pittsburgh	176-105-1	.626	11
Green Bay	176-106-0	.624	12
Indianapolis	170-112-0	.603	12
Denver	165-117-0	.585	8

IN THE LEAGUE RANKINGS, 2010







GREEN BAY (Team)			ATLANTA (Team)	
<u>Category</u> NF	C	<u>NFL</u>	<u>Category</u> <u>NFC</u>	<u>NFL</u>
Turnover Margin (+8)	. 3	5	Turnover Margin (+10) 2	2T
Total Offense (347.6)	. 6	13	Total Offense (371.4) 4	6
Rushing (100.5)	. 7	19	Rushing (129.0)3	7
Passing (247.1)	. 7	11	Passing (242.4) 8	13
Total Defense (323.4)	. 6	12	Total Defense (339.5) 11	17
vs. Rush (112.1)	10	18	vs. Rush (95.4) 3	6
vs. Pass (211.3)	. 5	11	vs. Pass (244.1)13	24
Third-Down Offense (41.1%)	. 5	10	Third-Down Offense (48.7%) 2	2
Third-Down Defense (39.7%)	12	19	Third-Down Defense (43.3%). 15	29
Red-Zone Offense (66.7%)	. 2	3T	Red-Zone Offense (54.1%)5	13
Red-Zone Defense (45.5%)	. 6	10	Red-Zone Defense (41.8%)8	14

GREEN BAY (Individual)			ATLANTA (Individual)			
	<u>Category</u>	NFC	<u>NFL</u>	<u>Category</u> <u>NFC</u>	<u>NFL</u>	
	Rushing: Jackson (488)	8	23	Rushing: Turner (864)3	6	
	Passing: Rodgers (95.7)	2	8	Passing: Ryan (92.9) 5	13	
	Receptions: Jennings (46)	17T	29T	Receptions: White (79)1	1	
	Rec. Yds.: Jennings (703) .	8	15	Rec. Yds.: White (1,017)1	2	
	Sacks: Matthews (11.5)	1	1	Sacks: Abraham (8) 3T	6T	
	Interceptions: Williams (4)	6T	6T	Interceptions: Moore (4) 6T	6T	

TAKING HIS PLACE AMONG THE GAME'S BEST

Now firmly entrenched in his role as the face of the franchise, QB **Aaron Rodgers** has gone from solid first-year starter to one of the game's top young signal-callers over the past three seasons.

- Through Week 11, Rodgers once again finds himself among the league leaders in several passing categories. He ranks No. 7 with 2.601 vards. tied for No. 5 with 19 TD passes, and tied for No. 3 in passes of 25-plus vards with 23.
- ▶In the Week 11 victory at Minnesota, Rodgers didn't throw an interception for the third straight game, and hasn't been picked off in the last 14 quarters of play, a streak of 112 attempts without an INT.

▶Rodgers threw four touchdown passes at Minnesota this past Sunday, his regular-season career high. His passer rating of 141.3 (22-of-31,

301 yards), was the second-best single game mark in his career behind only his 155.4 rating at Cleveland on Oct. 25, 2009.

- ► Rodgers joined Eagles QB Michael Vick (at Washington, Nov. 15) as the only signal-callers to post a 140-plus passer rating, 300 yards passing and four passing TDs in a game this season.
- ►The performance at Minnesota was the eighth game in which he had three-or-more touchdown passes and no interceptions. Only two other players in history have accumulated as many games of that type within three seasons of their first NFL start, Tom Brady with eight from 2001-03 and Kurt Warner with nine from 1999-2001.

►Last season, Rodgers threw for 4,434 yards as he became the first

QB in NFL history to throw for more than 4,000 yards in each of his first two seasons as a starter.

▶That yardage total finished just shy of Lynn Dickey's franchise record (4,458, 1983) for passing yards in a single season.

▶ Rodgers joined Steve Young (San Francisco, 1998) as the only quarterbacks in NFL history to throw for 4,000 yards and 30 TDs and rush for 300 yards and five TDs in the same season.

▶In 42 career starts, Rodgers has eclipsed the century mark in passer rating 22 times and recorded 12 games of 300-plus yards. He posted his 20th career 100-plus passer rating game in just his 36th career start, which ranks third among NFL QBs since 1970 behind only Warner (33) and Tony Romo (34)

▶Rodgers threw 70 TD passes in his first 40 career starts, a Packers franchise record.

▶Rodgers has started 42 straight games, which is tied for No. 5 among active NFL quarterbacks.

► Here is a look at where Rodgers ranks among NFL quarterbacks since he took over as the starter in 2008:

Passing Yards 12,426 11,561 <u>Player</u> 1. Drew Brees, NO 2. Peyton Manning, IND 3. Philip Rivers, SD 4. Aaron Rodgers, GB 11,073 Player 1. Drew Brees, NO 2. Philip Rivers, SD 3. Peyton Manning, IND 4. Aaron Rodgers, GB 90 85

1. Philip Rivers, SD 2. Drew Brees, NO 3. Aaron Rodgers, GB

Player
1. Philip Rivers, SD 2t. Aaron Rodgers, GB 2t. Drew Brees, NO

Passing TDs

Passer Rating 105.0 99.9 97.9

<u>25-yard passes</u> **93** 93

TRAMON'S TALENTS

CB Tramon Williams etched his name into the team's record books with a pair of big plays in Week 5 at Washington, and he has delivered impactful performances throughout the season.

- ►With a 52-yard punt return in the second quarter and a 64-yard interception return in the fourth quarter, Williams became the first player in franchise history to post a 50-yard punt return and a 60-yard interception return in the same game.
- Showing just how rare the feat is, no player in team annals has ever posted both of those returns in the same season.
- ► Williams became just the third NFL player since the AFL-NFL merger in 1970 to accomplish the feat in a game, joining Dallas' Deion Sanders

(Sept. 21, 1998) and the late Darrent Williams of the Denver Broncos (Nov. 13, 2005).

- Explosive plays are nothing new to the fourth-year CB who went undrafted out of Louisiana Tech in 2006. Williams recorded a 94-yard punt return for a score vs. Carolina on Nov. 18, 2007, as well as a 67-yard kickoff return vs. Chicago that season (Oct. 7). Last season, he posted his career-long INT return with a 67-yarder vs. Chicago (Sept. 13).
- ► Williams is only the third NFL player whose career began since the 1970 merger to post a 90-yard punt return and interception and kickoff returns of 65 yards in a career, joining Adam Jones and Lemar Parrish.
- ►Williams leads the team with four interceptions this season, with all of them coming in the past six games. He posted a key secondguarter INT of Vikings QB Brett Favre this past Sunday. Williams' 15 passes defensed lead the team.
- ►Williams has now posted four or more interceptions in each of the past three seasons. He is the only undrafted player in the NFL to accomplish that feat each of the last three seasons (2008-10).
- ►At New York in Week 8, Williams recorded an interception, a forced fumble and a fumble recovery, the first time in his career he posted all three in the same game. He is one of only two players in the NFL to record each of them in a game this season, joining Jacksonville S Courtney Greene (Week 2). It was the second straight season a Green Bay CB had accomplished that feat, with Charles Woodson registering all three last season at Detroit in Week 12.
- ►Williams was recently selected to the Midseason All-Pro team by the Dallas Morning News' Rick Gosselin.



2010 HONOR ROLL



K Mason Crosby

NFC Special Teams Player of the Week - Week 1 (at Philadelphia)

WR Greg Jennings

NFC Offensive Player of the Week - Week 11 (at Minnesota)

P Tim Masthay

NFC Special Teams Player of the Week - Week 8 (at N.Y. Jets)

.B Clay Matthews

NFC Defensive Player of the Week - Week 2 (vs. Buffalo) NFC Defensive Player of the Month - September NFC Defensive Player of the Week - Week 9 (vs. Dallas) Midseason All-Pro Team - Pro Football Weekly, Sports Illustrated

CB Charles Woodson

NFC Defensive Player of the Week - Week 4 (vs. Detroit)



THE INTERCEPTORS

Leading the way when it comes to takeaways for Green Bay has been the defensive-back tandem of CB Charles Woodson and S Nick Collins.

- ► Woodson ranks No. 2 among all NFL players since 2008 with 18 interceptions behind only Eagles CB Asante Samuel (20), with Collins tied for the No. 5 position with 14 over that span.
- ▶ Collins ranks No. 2 among all NFL players (Baltimore S Ed Reed, 458) with 408 interception return yards since '08, and Woodson inched closer with his 48-yard INT return for a TD vs. Detroit in Week 4. He has moved into the No. 3 spot in the league, checking in with 396 INT return yards over the past three seasons.
- ► Collins has some work to do if he hopes to keep up with Woodson's pace of return TDs. Woodson leads the league since 2008 with six INT returns for touchdowns, with Collins tied for the No. 3 spot with three scores.
- ►The Packers rank tied for No. 2 in the NFL with four other teams with 14 interceptions this season, including eight INTs in the past 14 quarters of play. Green Bay is tied for No. 2 in the league with five INT returns of 20-plus yards.
- ► Woodson and Collins have helped put the Packers at the top of the leaderboard in all three interception categories since 2008:

Team 1. Green Bay 2. Baltimore 3. Tampa Bay	Interceptions 67 58 59
Team 1. Green Bay 2. Tennessee 3. Baltimore	INT return yardage 1,428 952 933
Team 1. Green Bay 2. Baltimore 3t. Tampa Bay, Tennessee	Interception TDs 12 9 8
Team 1. Kansas City 2. Green Bay 3. New Orleans	INT return average 21.6 21.5 19.7

YOUTH IS SERVED

Whenever injuries occur, it is a chance for other players on the roster to show what they are capable of in an expanded role. For Green Bay this season, many of those opportunities have gone to younger players.

- Six Green Bay rookies have started a game in 2010, tied with Kansas City and New England for the most in the league. The last time the Packers had that many rookies start at least one game in a season came in 2007 (also six).
- ►S Morgan Burnett, a third-round pick out of Georgia Tech, became only the second Packers rookie safety to start on opening day since 1988. He opened the first four games, posting 15 tackles and an interception, before sustaining a season-ending knee injury in Week 4.
- ▶ Burnett was joined in the starting lineup in Week 1 by nickel CB Sam Shields, a non-drafted rookie out of Miami. It was the first time since the 1970 merger that the Packers started two rookie DBs on opening day. Shields has 12 tackles and an interception in eight games played with four starts as the Packers' nickel cornerback.
- ▶ T Bryan Bulaga, the team's first-round pick out of lowa who worked at LT and LG all preseason, has started each of the past six games at RT in place of injured veteran Mark Tauscher, who was placed on IR.
- ►LB Frank Zombo, a non-drafted free agent from Central Michigan, has played in every game with five starts. He leads all Green Bay rookies with 45 tackles (30 solo) and a forced fumble.
- ▶TE Andrew Quarless started his first career game vs. Detroit in Week 4 and figures to factor more prominently in the offense with starting TE Jermichael Finley (knee) lost for the season. Quarless posted 51 yards receiving at Washington in Week 5 to become the first Packers rookie TE to register a 50-yard game since Bubba Franks in 2000.

- Quarless scored his first NFL TD on a 9-yard reception in the Week 7 win vs. Minnesota.
- ▶DE C.J. Wilson, a seventh-round selection from East Carolina, started for the first time in his career in Week 6 vs. Miami in place of an injured Ryan Pickett, and posted four tackles. He has seen significant time in the past four games, recording 20 tackles (12 solo) on the season. Wilson registered his first career sack in Week 9 against Dallas, bringing down QB Jon Kitna on the final play of the game.

AS GOOD AS HE'S EVER BEEN

In 2009, CB **Charles Woodson** enjoyed the finest season of his career, his first year in the 3-4 scheme, and has continued his impactful ways this season.

- ► Woodson ranks tied for second on the team with two interceptions this season, and has been productive again in tackles as he ranks No. 2 on the team with 69 stops (54 solo). Last season he recorded a career-high 81 tackles (63 solo).
- ► Woodson leads the Packers with four forced fumbles this season, his second straight season with four. He is the only defensive back in the NFL to register four forced fumbles each of the past two seasons.
- ► Woodson is the only Packers defensive back since 1994 to record four forced fumbles in a season, and he has done it twice.
- ► Woodson achieved the highest individual honor bestowed upon a defensive player, taking home *The Associated Press* Defensive Player of the Year award last season. He also was named an *AP* first-team All-Pro.
- ► His 48-yard interception return for a touchdown in the third quarter against Detroit this season in Week 4 was his eighth career with the Packers, which set a franchise record. He had been tied with Hall of Fame CB Herb Adderley (seven, 1961-69) for the team mark.
- ►It was also Woodson's ninth defensive TD (eight INTs, one fumble return) in a Green Bay uniform, which further extended his franchise record.
- ▶The touchdown gave Woodson 10 interception returns for touchdowns in his career (two with Oakland), which moved him up in the NFL record books as he became just the third player in league history to post 10 career interception returns for touchdowns. He now trails only Rod Woodson (12) and Darren Sharper (11).
- ► Woodson has returned an INT for a touchdown in five straight seasons, all five of his years in Green Bay (2006-10), to become the first player in NFL history to return an INT for a touchdown in five consecutive seasons.
- ►The score in Week 4 was also the third straight year that Woodson has returned an INT for a TD against Detroit. He is the first player in NFL history to return an interception for a TD in three consecutive seasons against the same team.
- ►In 2009, Woodson became the fourth player in NFL history since sacks became an official statistic to record at least nine interceptions and two sacks in a single season. Woodson also led the Packers with four forced fumbles.
- ►His four forced fumbles tied for second among NFL defensive backs in 2009, and his six sacks since 2008 rank No. 2 among NFL defensive backs.
- ►There's no doubt Woodson's career has undergone a revitalization since coming to Green Bay. He now has 47 career interceptions, which is tied for third among active NFL players. Of his interceptions, 30 have come in 72 games with Green Bay. In 106 games with the Raiders, he had 17.
- ► A look at where Woodson ranks among NFL players in interceptions since 2008:

Player 1. Asante Samuel, PHI 2. Charles Woodson, GB 3. Ed Reed, BAL 4. DeAngelo Hall, WAS	Interceptions 20 18 16 15
<u>Player</u>	Interception TDs
1. Charles Woodson, GB	6

2. Jabari Greer, NO

3t. Eight players

THE DOPE SHEET

PACKERS TEAM NOTES

BISHOP AND HAWK MAKING PRESENCE FELT

With injuries to MLB **Nick Barnett** and nickel LB **Brandon Chillar**, BLB **A.J. Hawk** and MLB **Desmond Bishop** have stepped into the role of every-down linebackers the past five games, and the tandem has taken advantage of the opportunities.

- ► Hawk leads the team with 86 tackles (62 solo) through nine games, including a season-high 16 stops in Week 6 vs. Miami and a team-high 13 tackles in Week 7 against Minnesota.
- ► The 29 tackles in those two games rank second in Hawk's career for the most tackles over a two-game span, trailing only a combined 33 tackles during his rookie campaign of 2006 (Nov. 27-Dec. 3).
- ► Hawk is also tied for second on the team with two interceptions, which matches his career high set in 2006 and 2009. With the two INTs, Hawk ranks tied for No. 1 among NFL linebackers in that category this season.
- ► He is the only linebacker in the league to intercept two passes in each of the past two seasons, and Hawk's four interceptions since Week 13 of 2009 lead all NFL linebackers over that span.
- ► Hawk has been one of the most reliable Packers defenders since coming to Green Bay in the 2006 NFL Draft. He hasn't missed a game in his career, playing in all 74 contests with 71 starts. The only non-starts came in both Minnesota games in 2009 and the 2010 opener at Philadelphia when the team opened in nickel.
- ▶ Prior to this season, most of Bishop's playing time came on special teams, a role he excelled in from 2007-09 as he led the team over that span with 49 tackles.
- ► Ever since Barnett went down with a seasonending wrist injury in Week 4 vs. Detroit, Bishop has moved into the starting lineup and made his presence felt.
- ▶ In five starts, Bishop has registered 65 tackles, which more than doubles his best season total of 27 tackles in 2008. His 66 tackles on the season (45 solo) rank No. 3 on the team, and he leads
 - Green Bay's LBs with a career-best six passes defensed. Bishop has also posted a career-high two sacks.
- ▶In the Week 7 win vs. Minnesota, Bishop made one of the game's key plays when he picked off QB Brett Favre in the third quarter and returned the interception 32 yards for a touchdown. It was the first INT and TD of the fourth-year linebacker's career, and the first INT return for a TD by a Packers LB since Barnett posted a 95-yarder vs. New Orleans on Oct. 9, 2005.
- ► With Hawk adding an INT of his own against the Vikings, the duo became the first Packers LB tandem to each post an INT in the same game since Barnett and **Brady Poppinga** posted picks at Miami on Oct. 22, 2006.

CLIFFY GETS TO 150

When T **Chad Clifton** lined up as the starting left tackle in Week 7 vs. Minnesota, he became just the 19th player in Packers history to appear in 150 career games in a Green Bay uniform.

- ► Clifton is just the sixth offensive lineman in franchise annals to hit the 150-game mark, joining Forrest Gregg (187), Larry McCarren (162), Ron Hallstrom (162), Ken Ruettgers (156) and Frank Winters (156).
- ► Against the division-rival Vikings in Week 7, Clifton posted one of his finer performances in recent memory, limiting Pro Bowl DE Jared Allen to just one tackle and no sacks. The line as a whole didn't allow a sack all evening, the third time this season that QB **Aaron Rodgers** has not been sacked in a game.
- ▶ Clifton was sidelined for both games against Minnesota in 2009 because of an ankle injury, and Allen registered 7.5 sacks in those two contests.
- ▶In Week 9, Clifton was matched up for much of the evening with Pro Bowl LB DeMarcus Ware, who came into the game tied for No. 2 in the league with eight sacks. Clifton limited him to just two tackles and no sacks as the line allowed just one sack of Rodgers on the night.

JENNINGS FLASHES HOT HANDS

After getting off to a slower start this season, WR **Greg Jennings** has been one of the most productive receivers in the NFL over the past five games.

- Since he posted 14 receptions for 183 yards (13.0 avg.) and three TDs in the opening five contests, Jennings has recorded 32 catches for 520 yards (16.3 avg.) and six TDs in the past five games.
- ▶ Jennings registered a career-high three TD receptions in Green Bay's 31-3 win at Minnesota this past Sunday, becoming the first Packer since WR Javon Walker (Sept. 26, 2004) to record three TD catches in a game.
- ▶ Jennings caught seven passes for 152 yards, with the yardage total the second-best single-game mark of Jennings' five-year career behind only a 167-yard outing at Detroit on Sept. 14, 2008. The performance on Sunday earned him NFC Offensive Player of the Week honors.
- ▶ Jennings became just the third Packer in team history to post seven catches/150 yards receiving/three receiving TDs in the same game, joining Walker (Sept. 26, 2004) and WR Antonio Freeman (Dec. 20, 1998).
 - ► He is only the second NFL player this season (Tennessee's Kenny Britt, Oct. 24) to post seven catches/150 receiving yards/three TD catches in a game.
 - ► Sunday's game was Jennings' fifth straight with six or more receptions as he became the first Packer since WR Sterling Sharpe in 1993 to post six or more catches in five straight games.
 - ► With the three TD receptions at Minnesota on Sunday, Jennings now has nine TD catches on the season, which ranks tied for third in the NFL.
 - ▶It is the third time in Jennings' five-year career that he has recorded nine or more TD catches (12 in 2007, nine in 2008) in a season. He joins Freeman, Sharpe and Don Hutson as the only Packers to have three nine-TD catch seasons.
 - ▶Jennings' 86-yard score against Miami in Week 6 marked a career long for both him and QB Aaron Rodgers, and it was the longest reception by a Green Bay player since WR Robert Brooks hauled in a 99-yard

TD from QB Brett Favre at Chicago on Sept. 11, 1995, on *Monday Night Football*. WR **Donald Driver** had a 90-yard TD grab in the 2007 NFC Championship Game on Jan. 20, 2008.

- ▶ Jennings' 86-yard reception is the fourth-longest play from scrimmage in the NFL this season behind a pair of players from the NFC North, Chicago RB Matt Forté (89-yard TD reception vs. Detroit in Week 1) and Detroit WR Calvin Johnson (87-yard TD catch at the N.Y. Giants in Week 6), and Philadelphia WR DeSean Jackson (88-yard TD catch at Washington in Week 10).
- ▶It was the fourth 80-yard reception of Jennings' career, moving him into the No. 1 spot in the franchise record books ahead of teammate **Donald Driver** (3). Jennings and Buffalo WR Lee Evans are tied for the NFL lead in 80-yard catches in a career among active NFL players.
- When it comes to scoring passes, Jennings has an eye-popping average during his career. Of his 37 career touchdown catches, 15 (40.5 percent) have been at least 40 yards in length. He has a staggering average of 32.5 yards per TD catch, which ranks No. 2 among current players with at least 20 career touchdown catches.

tarus Per ID Ca
34.0
32.5
32.2
32.1
30.7

TIGHTENING UP

Green Bay's defense has been at its best this season when it has been placed in adverse situations and forced to respond.

- ► The Packers have turned the ball over 13 times in the first 10 games, but the defense has shown significant improvement from last season in not allowing those giveaways to be converted into touchdowns.
- ▶ Opponents have scored just 18 points (six field goals) following the 13 takeaways this season, an average of 1.38 points per giveaway. That average ranks No. 4 in the NFL. The Packers are one of only two teams in the NFL (Baltimore) to not allow a single touchdown after a giveaway this season.
- ►Although the Packers led the league in 2009 with 16 giveaways, a
- franchise record for fewest in a season, opponents were able to convert those turnovers into 70 points. That average of 4.38 points allowed per giveaway was the highest in the NFL.
- ► Another aspect of the defense that the Packers have made strides in this season is limiting opponents when they get inside the 20-yard line, an area of emphasis this offseason after some struggles last season.
- ▶In 2009, the Packers ranked No. 28 in the league in red-zone defense, allowing opponents to score touchdowns on 60.9 percent of trips inside the 20. Green Bay gave up an average of 4.72 points per red-zone trip by its opponents, which ranked No. 21 in the league.
- ▶ Through Week 11, the Packers rank No. 10 in the NFL in red-zone defense, allowing their opponents to get into the end zone just 45.5 percent of the time (10 TDs on 22 opportunities). Green Bay's opponents have come away with a TD or a field goal 81.8 percent of the time, which ranks No. 10 in the NFL. The Packers are giving up an average of 4.27 points per opponent red-zone trip, which ranks No. 10 in the NFL.
- ▶ The best red-zone perfomance by the defense during Head Coach **Mike McCarthy's** tenure came in 2007, when the Packers ranked No. 8 in the league by allowing opponents to score a TD on 48.8 percent of trips inside the 20.

POINT PRODUCTION

After outscoring their opponents a combined 85-10 over the past three games, the Packers find themselves atop the NFL's scoring differential column.

- ▶The Packers have outscored their opponents 252-146 this season, and that 106-point differential is the largest in the NFL through Week 11. Green Bay ranks No. 6 in the NFL among teams with five or more wins with an average margin of victory of 16.43.
- ► Last season the Packers ranked No. 3 in the league with an average margin of victory of 18.27, their highest mark since a 21.31 mark in their Super Bowl season of 1996.
- ▶In 2009, Green Bay ranked No. 2 in the league in scoring differential, with a 164-point advantage over its opponents (461-297). That was second in the league to only the Super Bowl champion New Orleans Saints' 169-point differential (510-341).
- ► The Packers have been particularly productive starting each half this season. They have outscored their opponents 54-20 in the first guarter.

- and that 34-point margin in the opening quarter ranks tied for No. 3 in the league.
- ► Green Bay has been equally productive to open the second half, outscoring its opponents 66-23 in the third quarter. That margin of 43 points ranks No. 2 in the NFL behind only San Diego (460).
- ▶The Packers rank tied for No. 1 in the league in scoring defense, allowing opponents an average of just 14.6 points per game. The last time Green Bay held its opponents to an average of under 16 points a game in a season came in the '96 campaign when the Packers led the league in scoring defense at 13.1 points per game.
- ►The Packers rank No. 8 in scoring with an average of 25.2 points per game.

VERSATILITY ON DISPLAY

When QB **Aaron Rodgers** scrambled for a season-long 27-yard gain to convert a third-and-6 against Dallas in Week 9 that set up a TD three plays later, it was just an another example of his ability to make plays with his feet.

- ►With 194 yards on 37 attempts (5.2 avg.) this season, Rodgers ranks No. 3 among NFL QBs in rushing yards.
- ▶In 2009, Rodgers finished second among all NFL quarterbacks (David Garrard, 323) with 316 rushing yards, the most by a Green Bay QB since Don Majkowski posted 358 yards on the ground in 1989.
- ► Rodgers also led all NFL signalcallers with five rushing touchdowns in '09, the most by a Packers QB

since Majkowski's five in '89.

- ► It was the second straight year Rodgers had posted four touchdowns in a season, making him just the third QB in franchise annals to accomplish that feat (Tobin Rote, 1954-56; Scott Hunter, 1971-72).
- ► With his third rushing TD of the season in Week 6 vs. Miami, Rodgers became the first Packers QB since Rote (1954-56) to rush for three or more TDs in three straight seasons.
- ▶ Of his 95 rushing attempts since 2009, nearly a quarter (24) have been for 10 or more yards. He has posted a 10-yard run in seven of 10 games this season, and in 18 of his last 26 games.
- ► Since 2009, Rodgers ranks No. 1 among QBs in rushing yards (510), rushing TDs (eight) and 10-yard runs (24).

COACH LOCATIONS

- ► Coaches' Box: Dom Capers (defensive coordinator), Jerry Fontenot (asst. offensive line), Scott McCurley (defensive quality control), Curtis Fuller (administrator), Joe Philbin (offensive coordinator), John Rushing (offensive quality control), and Joe Whitt Jr. (secondary cornerbacks).
- ▶ Sideline: Edgar Bennett (running backs), James Campen (offensive line), Tom Clements (quarterbacks), Mike Eayrs (research and development), Chad Morton (special teams asst.), Kevin Greene (outside linebackers), Ben McAdoo (tight ends), Winston Moss (inside linebackers/asst. head coach), Darren Perry (secondary safeties), Jimmy Robinson (wide receivers), Shawn Slocum (special teams coordinator) and Mike Trgovac (defensive line).



WEEK 11 GAME REVIEW - PACKERS 31, VIKINGS 3

AFTER ROCKY START, PACKERS ROLL

As Sunday's game began, the Packers' offense looked to be headed for a Metrodome disaster. Instead it turned into a demolition.

- ► The Packers shook off a sluggish if not dysfunctional beginning on offense against the Vikings and went on to throttle Minnesota, 31-3, to win their fourth straight game and remain tied for first place in the NFC North with the Chicago Bears at 7-3.
- ►In what was probably quarterback Brett Favre's final game against his former team, the Packers may have put the final nail in their division rival's coffin, dropping the Vikings to 3-7 and all but mathematically out of playoff contention.

▶If this is indeed Favre's last season, the final ledger will show him 2-2 against Green Bay. But as frustrating as it may have been to lose twice

to the Vikings last season, this year's sweep of the struggling neighbors is all that matters right now.

- ►"We definitely want to beat them while they're down," defensive end Ryan Pickett said. "We don't want to give them any life in the division. It felt good to deliver a blow like that. That was our intention."
- ▶For a moment it looked like Favre might have the last laugh. How bad was the Packers' start? Three possessions, one first down, two sacks, 14 total yards. Real bad, and the Metrodome crowd was amped up as a result.
- ▶But the Packers took a collective deep breath and, in a testament to both their skill and poise, got their act together. A juggling 47-yard catch down the right sideline by Greg

Jennings jump-started the offense on the way to four straight scores that turned an early 3-0 deficit into a 24-3 lead a few minutes into the second half, and the rest was academic.

- "We just came to the sideline and said, 'Hey we're not doing a million things wrong, we're doing one thing wrong. Let's just make the correction and get it done," left guard Daryn Colledge said of the two early sacks. "Everybody said, 'All right, let's do that,' and everybody calmed down."
- ►So did the crowd, as Jennings' big play led to a field goal that tied the score and another deep ball to James Jones for 39 yards set up an 11-yard touchdown pass to Jennings for a 10-3 lead.
- ▶Then the defense, which had kept the deficit manageable by holding the Vikings to only a field goal on their first four drives, made the play that truly turned the game around.
- ► With a first down at the Green Bay 25 and just under 2 minutes left in the half, Favre tried to hit Percy Harvin on a slant. Cornerback Tramon Williams jumped the route and intercepted the ball, and the momentum never left Green Bay's side the rest of the day.
- ►The turnover set up a 53-yard drive for another Packers TD that came on a 3-yard fade to Jones with just 5 seconds left in the half.
- ► When the Packers then took the second-half kickoff and drove 73 yards for yet another score a 46-yard catch-and-run by Jennings it was 24-3 with 12 minutes left in the third and the offense had suddenly put up 260 yards in barely more than a full quarter of play.
- "We all said, 'Hey, we got our mistakes out of the way. Let's move past it and get this thing going like we know we can,' and we did," right guard Josh Sitton said.
- ▶"For us to start slow like that and turn around and pick it up, especially that drive right before the second half, just shows the character of this team. Hopefully we can build off this momentum and keep it rolling."
- ▶They weren't done yet, either. Rodgers threw his fourth touchdown pass of the day, and third to Jennings, from 22 yards out early in the fourth

- quarter for the game's final points. That gave Jennings seven catches for 152 yards and a career-best three scores.
- ▶It also gave Rodgers 301 yards on 22-of-31 passing, his first four-TD game in the regular season, and a 141.3 rating the second-highest of his career behind a 155.4 mark last season at Cleveland. He also added 21 yards rushing on three scrambles, none bigger than the 15-yarder on the opening third down of the second half to keep Minnesota's defense frustrated.
- ▶ "When he gets in a zone like that, there is no quarterback better," Jennings said. "He is so accurate, able to extend plays with his legs, then he can run when you give him the lane. He puts a lot of pressure on the defense when you have a quarterback back there who can do everything you don't want him to be able to do. It's exciting for us."
 - ►So is the play of Green Bay's defense, which was impressive for the third straight game. After the early field goal, the Packers shut the Vikings out over the final 51 minutes and made things miserable for Favre.
 - ► He finished just 17-of-38 for 208 yards with no touchdowns and an interception for a 51.2 rating, the fourth time this season his rating has been at that level or below and second against Green Bay (50.4 rating in Week 7).
 - ▶It certainly was a far cry from his two dynamite performances against the Packers a year ago (135.3 and 128.6 ratings) when the Packers as the players have reflected upon it now put too much pressure on themselves to try to beat him.

►"I think last year we read a little too much into it," cornerback Charles

Woodson said. "We got ourselves too excited about playing against Favre and that whole dynamic. This year we came into these matchups just knowing we needed to go out and play good football, and good things would happen. We played good football for four quarters, and got a big win."

- ►The defense also continued its strong run that has seen it allow just 10 points over the past three games and one touchdown in the last 13 quarters.
- ► Green Bay's big lead forced the Vikings to abandon the run after running back Adrian Peterson had gained 51 yards on 11 carries in the first half. He finished with 72 yards on 14 rushes. The Vikings also didn't crack 300 total yards until a meaningless 12-yard completion to running back Toby Gerhart on the game's final snap.
- ►"I just told the defense when they play like that, we're not going to get beat," Rodgers said. "When they give up three points against a high-powered offense like that, there's no way with the kind of firepower we have on offense that we're going to get beat."
- ▶The win sets up what's turning into a critical NFC showdown next week in Atlanta, where the Falcons have the best record in the NFC at 8-2, one game ahead of Green Bay, Chicago, New Orleans, Philadelphia and Tampa Bay.
- ▶The Packers deserve credit for getting themselves back in the hunt as quickly as they did. At 3-3 following consecutive overtime defeats to Washington and Miami, and with so many other NFC teams starting to make their playoff push, the Packers had no time to waste, and didn't.
- "I don't think anybody had their head down after the overtime losses," Colledge said. "We knew we played close games and lost in the end because we made mistakes. It wasn't because somebody was dominating us or we were getting blown out.
- "We've overcome the injuries, we've overcome the overtime losses, and now we're rolling, and that's what we need to continue to do. We need to go down to Atlanta and continue this trend."

THE DOPE SHEET

PACKERS SCHEDULE NOTES

2010 OPP0	DNENTS		_
ES .	Recor	NFL R d Offense	
	at Atlanta Falcons(8-2)	6	17
	Buffalo Bills(2-8)	24	25
	Chicago Bears(7-3)	30	3
	Dallas Cowboys(3-7)	11	22
	Detroit Lions(2-8)	19	19
	Miami Dolphins(5-5)	21	6
	Minnesota Vikings(3-7)	18	10
	at New England Patriots(8-2)	17	30
	New York Giants(6-4)	3	2
	at New York Jets(8-2)	8	7
	at Philadelphia Eagles(7-3)	2	9
	San Francisco 49ers(3-7)	25	13
	at Washington Redskins(5-5)	15	32

A LOOK AT THE SCHEDULE

The Green Bay Packers' 90th NFL regular-season schedule – headlined by six nationally televised games – was released in late April.

- ► Green Bay opened the 2010 slate on the road at Philadelphia before kicking off the home schedule with the Buffalo Bills in Week 2.
- ▶ Its first prime-time appearance against the rival Bears in Chicago on *Monday Night Football* came in Week 3. The NFL's oldest rivalry was on display in prime time for a fifth straight season, with this first meeting of the year marking game No. 180 in the all-time series.
- ► 2010 marks the 18th consecutive season the Packers have appeared on *Monday Night Football*, the NFC's longest streak.
- ▶ Three games are slated for Sunday night on NBC, including home games in Week 7 against the Minnesota Vikings and a Week 9 contest vs. the Dallas Cowboys. It was the first time in team history that the Packers played back-to-back Sunday night games at home. In Week 15, the Packers are scheduled to take on the Patriots on Sunday night in Foxborough, though the game is subject to the NFL's flex scheduling.
- ▶ The Packers got their first look at the new stadium in New Jersey in Week 8 against the Jets, where they experienced some cool fall temperatures. While games at Lambeau Field later in the season always provide a home-field advantage for the Packers, the 2010 schedule is nearly void of cold-weather road games. Green Bay is in the midst of three road contests will be played in domes (Minnesota, Atlanta, Detroit).
- ► That's good news for a Green Bay offense that seems to thrive in domes. Including playoffs, the Packers played in a dome five times last season, exceeding 400 total net yards in four of those games.
- ► A number of games on the Packers' 2010 schedule namely those on national TV are beginning to have a familiar feel. In addition to taking on the Bears for a fifth consecutive year in prime time, Green Bay took on Minnesota in prime time for a third straight season. The Packers and Cowboys met on national TV for the fourth straight season.
- ▶ The schedule concludes with two home games for the first time since 2005. One of the NFL's best teams in regular-season games played in December and January, Green Bay may need to call upon that previous success for what could prove to be two very important contests surrounding the Christmas and New Year's holidays. Games against the Giants (Week 16) and Bears (Week 17) could determine not only the NFC North Division crown but conference playoff seeding.

2010 SCHEDULE NUGGETS

Green Bay's bye week came in Week 10, the latest possible week for NFL teams. It marked the latest time in which the Packers have had a bye in franchise history, besting the Week 9 bye in 2004. The Packers played nine games before the bye and will have seven after the open date.

- ► Three of four games before the bye came at Lambeau Field, while four of five games after the bye are road contests.
- ► Immediately following the bye came an important division game last Sunday against Minnesota, the first of three straight road games played in domes. Under McCarthy, the team has now won four of five games after the bye week and 11 of its last 15 after the bye dating back further.
- ► Green Bay has always been a successful team after the bye and 2009 was no different, as the team compiled a 9-3 (.750) mark after the bye week. Since 2000, the team is 63-36 (.636) overall after the bye.
- ► Fifteen games are slated for Sunday, the most since 1993 (also 15).
- ► Seven of the final eight games are against NFC opponents.
- ▶ The Packers have six games on the schedule against 2009 playoff teams, including Week 1 at Philadelphia. Beginning in Week 7 vs. Minnesota, Green Bay played a stretch of four straight games against playoff teams from a year ago. The team traveled east to take on the Jets in Week 8 and hosted the Cowboys in Week 9 before the bye. The stretch concluded this past Sunday at Minnesota.
- ► The NFL's oldest rivalry will see a first in 2010. For the first time in series history, Green Bay will host Chicago in the regular-season finale, set to be game No. 181 between the Packers and Bears.

STREAKS & MILESTONES

76 CHAD CLIFTON

- ► Has played in 153 career games, including 148 starts. By appearing in the Week 7 game vs. Minnesota, became the 19th player and sixth offensive lineman in team history to play 150 career games in a Green Bay uniform.
- ► Has started 116 of the last 122 games since returning from a serious pelvic injury that ended his 2002 season.

36 NICK COLLINS

- ►In 2009, became the first Packers player to record an interception in four consecutive games (Weeks 11-14) since 1961 (John Symank).
- ► With 14 interceptions since 2008, ranks No. 2 among NFL safeties (Ed Reed, 16).
- ► Ranks second (Reed, 458) among all NFL players with 408 interception return yards since 2008.
- ► With four interception returns for scores in his career, matches No. 5 Johnny (Blood) McNally on Green Bay's all-time career list. With another, would match No. 3 Bobby Dillon and Darren Sharper, each of whom returned five.

2 MASON CROSBY

- ▶ Established a new NFL record for most points scored by a player in his first three seasons (397), breaking the record held by New England's Stephen Gostkowski (388, 2006-08). Crosby now has 469 career points.
- Set a franchise record with a 56-yard field goal in Week 1 at Philadelphia, eclipsing the mark of 54 previously held by three kickers (Chris Jacke, Ryan Longwell and Dave Rayner).
- ► For his career, has hit 65-of-72 field goals (90.3 percent) from 39 yards and closer.
- ► Has hit 24-of-35 field goals (68.6 percent) from 40-49 yards.
- ► Has hit 10-of-21 field goals (47.6 percent) from 50-plus yards.

80 DONALD DRIVER

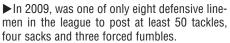
- ▶ Topped the 1,000-yard receiving mark for a seventh overall season and sixth consecutive in 2009, extending his own team record in each category.
- ► Has 9,388 career receiving yards, No. 2 on the franchise's all-time list behind No. 1 James Lofton (9,656).
- ► Surpassed Sterling Sharpe (595) in 2009 to become the franchise's alltime leader in receptions. Driver has 679 career catches.
- ► Had a reception in 133 consecutive games, besting the franchise's previous long streak of Sharpe's 103 (1988-94), before not catching a pass in Week 7 against Minnesota.
- ►In 2009, had 50-plus receptions for the eighth time, a new franchise record. Lofton and Sharpe each had seven seasons with 50-plus catches.
- ►Is the all-time leading receiver at Lambeau Field, with 4,443 career receiving yards at the stadium.
- ► Also is Lambeau Field's all-time leader in receptions with 321.
- ►With a TD catch vs. Detroit in Week 4, moved into sole possession of No. 2 spot with 21 TD catches at Lambeau Field. Antonio Freeman (36) ranks first in the stadium's history
- ► Has 22 career 100-yard receiving games, No. 4 in team history. Needs two more games to equal No. 3 Don Hutson (24) on the all-time list.
- ► With 52 career TD receptions, joins Hutson (99), Sharpe (65), Freeman (57) and Max McGee (50) as the only Packers with 50 career TD catches.
- ► Ranks fourth all-time in yards from scrimmage with 9,605. Driver needs 108 yards to move past No. 3 Jim Taylor (9,712).

50 A.J. HAWK

- ► Has played in all 74 games in his career, including 71 starts, and has posted 23 double-digit tackle games.
- ► Has matched his career high with two interceptions this season, a total that also ranks tied for No. 1 among NFL LBs.
- ►In 2009, was one of only 10 NFL linebackers to record at least 85 tackles, two interceptions and a sack.

77 CULLEN JENKINS

►Is tied with Santana Dotson for the No. 9 spot in team history with 26 career sacks.



▶ Batted down nine passes in 2007, which ranks second (Johnny Jolly, 11, 2009) on the single-season list among Packers defensive linemen since the team began recording the statistic in 1980.

85 GREG JENNINGS

- ► With nine TD receptions this season, joins Sterling Sharpe, Antonio Freeman and Don Hutson as the only Packers to post nine-plus TD catches in three seasons.
- ► Led the team in receiving yards (1,113) in 2009 for the second straight season.
- ► Became the fifth player in team history to post back-to-back 1,000-yard receiving seasons, joining Lofton, Sharpe, Freeman and Driver.
- ► His four career catches of 80-plus yards are a franchise record and tied for most among active NFL players with Buffalo WR Lee Evans.
- ► His 24 catches of 40-plus yards since 2007 lead all NFL players.
- ► Had 152 receiving yards in Week 11 at Minnesota for his 16th career 100-yard game.
- ►In Week 1 at Philadelphia, surpassed 4,000 career receiving yards in his 60th career game. He now has 4,660 career yards.

86 DONALD LEE

- ► With 15 career touchdown catches, is tied with Ron Kramer for No. 5 on the franchise's all-time tight ends list. Mark Chmura ranks No. 4 with 17.
- ► Needs one receptions to move past Rich McGeorge (175) and into the No. 5 spot on the team's all-time tight ends list.

52 CLAY MATTHEWS

- ►His 17 sacks in his first 20 games were the most by an NFL player to start his career, eclipsing the mark of 16.5 set by Leslie O'Neal (1986, 1988) and John Abraham (2000-01).
- ▶ Became first NFL player since sacks became an official stat in 1982 to post a double-digit sack total and a defensive TD in each of his first two seasons in the league.
 Program and Score Card Total Computer Computer
- First player in franchise annals to post a double-digit sack season in each of his first two years in the NFL.
- ▶ Became first player in team history since sacks became an official league statistic in 1982 to post back-to-back three-sack games (Weeks 1-2, 2010).
- ► Leads the NFL with 21.5 sacks since 2009.
- ► Set franchise rookie record with 10 sacks in 2009.



Two years after he co-founded the Packers with Curly Lambeau, George Calhoun began writing a piece called The Dope Sheet, which served as the official press release and game program from 1921-24.

STREAKS & MILESTONES

12 AARON RODGERS

- ▶ Became the first player in NFL history to post 4,000 yards passing in each of his first two seasons as a starter (2008-09).
- ► Surpassed the 10,000-yard mark for his career this season at Washington in Week 5, becoming just the sixth QB in franchise history to top that mark.
- ▶Threw 70 TD passes in his first 40 career starts, a franchise record.
- Finished the '09 season with 4,434 passing yards, No. 2 on the franchise's single-season list behind Lynn Dickey (4,458, 1983).
- ►His passer rating of 103.2 was the second-best single-season mark in franchise history, behind Bart Starr's 105.0 in 1966 (min. 200 attempts).
- ► With his 30 TDs and seven INTs in 2009, is one of only two QBs in NFL history (Brett Favre, 2009) to post 30-plus passing TDs and seven or fewer interceptions in the same season
- ► Joined Steve Young (San Francisco, 1998) as the only quarterbacks in NFL history to throw for 4,000 yards and 30 TDs and rush for 300 yards and five TDs in the same season.
- ►His third-down passer rating of 133.5 in 2009 led the league and was the best mark in the NFL since Kurt Warner's 137.3 in 1999 with St. Louis.
- ► His 316 rushing yards in 2009 ranked second among quarterbacks, and his five rushing TDs were the most by a Packers quarterback since 1989, when Don Majkowski also had five.
- ► Has 12 career 300-yard games and 12 three-TD games.
- ►In 42 career starts, has eclipsed a 100.0-plus passer rating 22 times.
- ▶His 155.4 passer rating at Cleveland in Week 7 in 2009 was the franchise's highest single-game total (min. 20 attempts), besting Brett Favre's 154.9 rating set in Oakland on Dec. 22, 2003.
- ▶ Registered a passer rating over 110.0 in four consecutive games (Weeks 3-7, 2009), becoming just the second quarterback in franchise history (Bart Starr, 1966) to accomplish the feat in a single season.
- ▶ Is the fourth player in Packers history to surpass the 4,000-yard mark in a season, joining Lynn Dickey (1), Brett Favre (5) and Don Majkowski
- ►Has posted three or more rushing TDs each of the past three seasons, becoming the first Packers QB to accomplish that feat since Tobin Rote (1954-56).
- ►His 300-yard, four-TD, zero-INT game at Minnesota in Week 11 was the eighth game in which he had three-or-more touchdown passes and no interceptions. Only two other players in history have accumulated as many games of that type within three seasons of their first NFL start, Tom Brady with eight from 2001-03 and Kurt Warner with nine from 1999-2001.
- ►Has started 42 straight games, which is tied for No. 5 among active NFL quarterbacks.

38 TRAMON WILLIAMS

- ► Led the team with a career-high 22 passes defensed in 2009.
- Starting with his first career interception in the 2007 regular-season finale, has 14 interceptions in the last 43 games.
- ►Is the only non-drafted free agent in the NFL to post four or more interceptions in each of the past three seasons.

21 CHARLES WOODSON

- His nine defensive touchdowns with Green Bay (eight interceptions, one fumble recovery) are a team record.
- ► With eight interception returns for scores, ranks No. 1 on Green Bay's all-time list, eclipsing the previous mark set by Herb Adderley (seven, 1961-69).
 - ► For his career, has 10 INT-return TDs, which ranks No. 3 in NFL history behind only Rod Woodson (12) and Darren Sharper (11).
 - ► Ranks No. 3 in the league with 396 INT return yards since 2008, trailing only Baltimore S Ed Reed (458) and teammate Nick Collins (408).
 - ▶In 2009, established new career highs in tackles (81), interceptions (9, tied league lead), and interception returns for TDs (3, tied league lead and team record), and matched a career high with four forced fumbles.
 - ► Has 47 career interceptions, 30 in 72 games since coming to Green Bay in 2006. Woodson had 17 interceptions in 106 games with Oakland.
 - ►Woodson's 18 interceptions since 2008 rank
- No. 2 among all NFL players (Philadelphia CB Asante Samuel, 20).

 ▶ Became the fourth player in NFL history since sacks became an official statistic in 1982 to record at least nine interceptions and two sacks in a single season. Is the only player in NFL history to post at least seven
- ►In 2009, became the first NFC player to win the conference's Defensive Player of the Month award multiple times in one season (Sept., Nov., Dec).

interceptions and two sacks in back-to-back seasons.

- ► With nine interceptions in 2009, became only the second player in franchise history to post at least seven interceptions in three different seasons (Bobby Dillon, 1953-57).
- ►With two interceptions against Detroit on Thanksgiving in 2009, recorded the fifth multi-interception game of his career. Four of those games have come with Green Bay.
- ► His six sacks since 2008 rank tied for No. 2 among NFL defensive backs.
- ▶ Became the first NFL player since sacks became an official statistic in 1982 to record two interceptions, an interception for a touchdown, a sack and a fumble recovery in the same game when he posted all of those statistics at Detroit on Thanksgiving.

PRONUNCIATION GUIDE

PLAYERS	
Atari Bigby	.ah-TARR-ee BIG-bee
Diyral Briggs	DIE-rell
Bryan Bulaga	
Brandon Chillar	
Brett Goode	GEWD
Justin Harrell	HAIR-uhl
Spencer Havner	HAY-vner
Cullen Jenkins	KULL-en
John Kuhn	KOON
Tim Masthay	MAS-tay
Ryan Pickett	PICK-ett
Brady Poppinga	
Andrew Quarless	QUAR-less

B.J. Raji	RAH-jee
Josh Sitton	SITT-en
Jason Spitz	SPITTS
Mark Tauscher	
Tramon Williams 1	trah-MAHN

COACHESJames Campen.KAMP-enTom ClementsKLEMM-intsJerry FontenotFON-tin-ohBen McAdooMACK-ah-dooShawn SlocumSLOW-kummMike TrgovacTUR-go-vac

THE DOPE SHEET

PACKERS STARTERS - OFFENSE

WR Greg Jennings, 5-11, 198, 5th Year, Western Michigan

- One of just five receivers in team history to post back-to-back 1,000vard seasons.
- ► Leads the NFL with 24 catches of 40-plus yards since 2007, and his career 32.5-yard average per TD reception ranks No. 2 among active players (min. 20 TD receptions).
- ► Has caught a pass in 68 of 69 games played for the Packers (71 of 72 including playoffs), including a team-high current streak of 24 contests.
- ► Leads the team this season in receiving yards (703) and receiving touchdowns (nine). The nine TD receptions rank tied for No. 3 in the NFL.
- ► Was the second of two second-round draft choices by the Packers in 2006 (52nd overall), a pick obtained in a draft-day trade down of 16 spots with New England.

LT Chad Clifton, 6-5, 320, 11th Year, Tennessee

- ► Has blocked for five of the top eight singleseason rushers in team history, and has helped pave the way for a 1,000-yard rusher in eight of his 10 seasons in Green Bay.
- ► Has started 116 of 122 games (122 of 128 including playoffs) at LT since returning to the field in 2003 from the serious pelvic injury that ended his '02 season.
- ► By appearing in the Week 7 game vs. Minnesota, became the 19th player and sixth offensive lineman in team history to play in 150 games in a Green Bay uniform.
- ► Selected in the second round (44th overall) by the Packers in 2000, the fifth OL picked.

LG Daryn Colledge, 6-4, 308, 5th Year, Boise State

- ► Has shown his durability by never missing a game in the NFL or in college, a combined total of 126 games (129 including playoffs). His streak of 74 straight games played ranks tied for No. 1 on the team with LB A.J. Hawk.
- ▶ Played 97.4 percent of the offensive snaps in 2009, second on the team for any player on either side of the ball behind fellow G Josh Sitton. In 2008, joined Jason Spitz as the only offensive players to play every snap.
- ► Named Packers' 2009 Walter Payton Man of the Year, the only league award that recognizes player off-the-field community service as well as playing excellence.
- ► Was the first of two second-round draft picks by Green Bay in 2006 (47th overall), and was the sixth OL picked.

C Scott Wells, 6-2, 300, 7th Year, Tennessee

- ▶ Began 2009 season as backup at center but reclaimed starting role early due to injury reshuffling and didn't relinquish it.
- ► Has played in 89 games with 78 starts during his seven seasons in Green Bay, with 64 starts at center since 2006, including 23 straight.
- ► A key blocker in Ryan Grant's back-to-back 1,200-yard rushing seasons in 2008-09, making Grant only the third running back in team history to accomplish that feat.
- ► Drafted by Green Bay in 2004 with a compensatory pick in the seventh round (251st overall).

RG Josh Sitton, 6-3, 318, 3rd Year, Central Florida

- ► Has started 27 straight games at RG, the longest streak by a Green Bay offensive lineman at one position.
- ► Was the only Packers offensive lineman to open every game at one position in 2009. Also played all 1,093 snaps on offense, the only player on either side of the ball to not miss a snap with his unit.
- ► Known best for his run blocking, was a key cog in Ryan Grant's careerbest 1,253-yard season in 2009, the sixth-best single-season rushing total in franchise annals.
- Selected by the Packers with their second fourth-round pick in 2008 (135th overall), a free agency compensatory choice.

RT Bryan Bulaga, 6-5, 314, Rookie, Iowa

► Has started each of the last six games at RT, taking over for injured veteran Mark Tauscher, who was placed on injured reserve on Nov. 12.

- ► Started 23 of 26 games at left tackle over his final two seasons at Iowa, missing three games as a junior in 2009 due to a thryoid condition.
- ► Selected by Green Bay in the first round (23rd overall) of the 2010 NFL Draft, the first offensive lineman to be selected in the first round by the Packers since Ross Verba in 1997.

TE Donald Lee, 6-4, 248, 8th Year, Mississippi State

- ▶ Ranks tied for No. 5 on the franchise's all-time list for tight ends with 175 receptions. Also ranks tied for No. 5 with 15 career TD receptions.
- ▶ Became first Packers TE since Paul Coffman (1983-85) to post three consecutive seasons of at least 35 receptions (2007-09).
- ▶ Originally a fifth-round draft choice (156th overall) of the Miami Dolphins in 2003, he signed with Green Bay as a free agent in September 2005.

WR Donald Driver, 6-0, 194, 12th Year, Alcorn State

- ▶ Ranks first on the franchise's all-time list for receptions with 679 and ranks second in team history with 9,388 career yards, trailing only James Lofton (9,656). Ranks second on the team this season in receptions (31) and receiving yards (307) and tied for second in receiving TDs (three).
- ► Extended two team records in 2009 with his seventh 1,000-yard season and sixth straight. Indianapolis' Reggie Wayne was the only player in the NFL to have a 1,000-yard season each year from 2004-09.

 ► Caught a pass in 133 straight games (139 including
- Caught a pass in 133 straight games (139 including postseason) before not posting a reception in Week 7 vs. Minnesota, the longest streak in franchise history.
- ► Was the second of two seventh-round draft choices (213th overall) by Green Bay in 1999.

QB Aaron Rodgers, 6-2, 225, 6th Year, California

- ► Ranks No. 7 in the NFL with 2,601 passing yards, tied for No. 5 in the league with 19 TD passes, and tied for No. 3 in passes of 25-plus yards with 23
- ► Last season, became the first quarterback in NFL history to throw for 4,000 yards in each of his first two seasons as a starter.
- ► In 2009, nearly broke the franchise's single-season record with 4,434 passing yards, falling just short of Lynn Dickey's mark of 4,458 in 1984 on the way to his first Pro Bowl selection.
- ► In 42 regular-season starts, has posted 12 300-yard passing games, 23 games without an interception and 22 with a 100-plus passer rating.
- ► Leads all NFL quarterbacks with eight rushing TDs since 2009, and ranks No. 1 among QBs in rushing yardage with 489 over that span.
- ► Selected by the Packers in the first round (24th overall) in 2005, the second QB taken after Alex Smith (San Francisco, No. 1 overall).

RB Brandon Jackson, 5-10, 216, 4th Year, Nebraska

- Leads team with a career-high 488 rushing yards on 122 carries (4.0 avg.) this season, and posted a career-best performance at Washington in Week 5 (115 yards on 10 carries), including a career-long 71-yard TD run.
- ►Also has posted a career-high 231 yards receiving this season on 29 catches (8.0 avg.).
- ► Took over as the starter in Week 2 after RB Ryan Grant was lost for the year due to an ankle injury.
- ► Was drafted in the second round (63rd overall) by Green Bay in 2007.

FB Korey Hall, 6-0, 236, 4th Year, Boise State

- Converted from linebacker to fullback upon arriving in Green Bay as a sixth-round pick in 2007, and has played in 44 games with 24 starts over four seasons.
- ► Helped clear the way for RB Ryan Grant to post back-to-back 1,200-yard seasons in 2008-09, making Grant just the third back in team annals to accomplish the feat.
- ▶ Posted 37 special teams tackles from 2007-09, third most on the team over that span. Leads the team this season with 12 tackles on special teams, just one shy of his career high (13 in 2008).
- ►The first of three consecutive sixth-round choices by Green Bay in 2007, was selected 191st overall.

PACKERS STARTERS - DEFENSE

LDE Ryan Pickett, 6-2, 340, 10th Year, Ohio State

- ► Has played in 142 of a possible 154 regular-season games during his career, missing just seven contests due to injury.
- ► Ranks third on the defensive line this season with 22 tackles (12 solo), having missed two games due to injury.
- ► Key component of Packers' No. 1-ranked rushing defense in 2009 (franchise-record 83.3 yards allowed per game), the first time in team history that Green Bay led the league in that category.
- ➤ Signed with Green Bay as an unrestricted free agent in 2006 after spending his first five seasons with St. Louis, who selected him in the first round in 2001 (29th overall).

NT B.J. Raji, 6-2, 337, 2nd Year, Boston College

- ► His 2.5 sacks this season are a career high, and he leads the defensive line with a career-best 41 tackles (22 solo). Is the only defensive lineman to have started all 10 games this season.
- Named to the Pro Football Weekly/PFWA All-Rookie team in 2009, the first Packers defensive lineman to be selected since DE Vonnie Holliday in 1998.
- ▶ Played in 14 games with one start as a rookie in 2009, seeing most of his time at both end spots and as a down lineman in the nickel package, but is taking over starting NT spot this season.
- Selected by the Packers with the first of two firstround picks in 2009 (9th overall).

RDE Cullen Jenkins, 6-2, 305, 7th Year, Central Michigan

- ▶ Ranks second on the team with four sacks, posting one in four straight games (Weeks 1-4) for the first time in his career. Ranks second on the defensive line with 23 tackles (16 solo).
- Started all 16 games for the first time in his career in 2009, and posted career highs in both tackles (50) and forced fumbles (three).
- ▶ One of only eight NFL defensive linemen to post at least 50 tackles, four sacks and three forced fumbles in 2009.
- ▶ Originally signed with Green Bay as a non-drafted free agent in 2003.

LOLB Clay Matthews, 6-3, 255, 2nd Year, Southern California

- ▶ Leads the NFL with 11.5 sacks despite missing the Week 6 contest vs. Miami due to a hamstring injury, and his 17 sacks in his first 20 games were an NFL record to start a career. Also leads the league with 21.5 sacks since 2009.
- ▶ Is fifth on the team with 52 tackles (35 solo), and has added three passes defensed and an interception.
- ➤ Set a Packers rookie record with 10 sacks in 2009 on his way to earning Pro Bowl honors, the first Green Bay rookie to be named to the all-star game since WR James Lofton in 1978.
- Drafted by the Packers with the second of two first-round picks in 2009 (26th overall), a choice obtained from New England in a draft-day trade.

BLB A.J. Hawk, 6-1, 247, 5th Year, Ohio State

- ► Has either led the team or finished second in tackles each of his four seasons in Green Bay, and has posted 23 double-digit tackle games. Leads the team this season with 86 tackles (62 solo).
- ▶ Tied for No. 2 on the team with two interceptions, which matches his career high. The two INTs also ties him for the NFL lead among LBs. His four INTs since Week 13 last season rank No. 1 among NFL LBs.
- ► Hasn't missed a game in his career, playing in all 74 games with 71 starts, with the only non-starts coming in both Minnesota games in 2009 and at Philadelphia in Week 1 this season when the Packers opened in their nickel defense.
- ➤ Selected by the Packers in the first round (No. 5 overall) in 2006.

MLB Desmond Bishop, 6-2, 238, 4th Year, California

- ► Has started the past six games, a career high, in place of an injured Nick Barnett, who was placed on season-ending injured reserve on Oct. 15.
- ▶ Ranks No. 3 on the team with a career-high 66 tackles (45 solo), high-lighted by a career-high 16-tackle performance vs. Miami in Week 6. Also has recorded a career-best two sacks.
- ▶ Leads the Packers LBs with a career-high six passes defensed.
- Led the team with a career-high 22 special teams tackles in 2009, and

- his 49 tackles on special teams paced the team from 2007-09.
- Selected by Green Bay in the sixth round (192nd overall) in the 2007 NFL Draft, the second of three straight choices by the Packers in the round.

ROLB Frank Zombo, 6-3, 254, Rookie, Central Michigan

- ► Has played in all 10 games with five starts, and his two sacks rank tied for No. 4 on the team.
- ►Ranks No. 6 on the team and No. 1 among rookies with 45 tackles (30 solo).
- ► With a sack at Philadelphia in Week 1, became the first Green Bay rookie to post a sack in his first NFL game since Jamal Reynolds in 2001.
- ►Was one of three non-drafted free agents to make Green Bay's openingday roster as he made the transition to OLB from DE in college.

LCB Charles Woodson, 6-1, 202, 13th Year, Michigan

- ► Holds the franchise record for career interception returns for TDs with eight and defensive TDs with nine (eight INTs, one fumble return).
- ► Is second among NFL defensive backs this season with a team-high four forced fumbles and ranks No. 2 on the team with 69 tackles (54 solo).
- ► With an interception return for a score vs. Detroit in Week 4, became first player in NFL history to post an INT return for a TD in five consecutive seasons (2006-2010).
- Named NFL Defensive Player of the Year by *The Associated Press* last season, becoming only the second Packer to win the award (DE Reggie White, 1998) and the oldest NFL defensive back to earn the honor.
- ► Signed with Green Bay as an unrestricted free agent in 2006 after spending his first eight seasons

with Oakland, who selected him in the first round in 1998 (No. 4 overall).

RCB Tramon Williams, 5-11, 191, 4th Year, Louisiana Tech

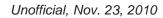
- ▶ Leads the team with four interceptions, having picked off a pass in four of the past six games. Leads the team with 15 passes defensed, following up a 2009 campaign that saw him pace the squad with a career-high 22 passes defensed.
- ▶ Is the only non-drafted free agent in the NFL to post four or more interceptions each of the past three seasons (2008-10).
- ▶At Washington in Week 5, became the first Packer in team history to post a 50-yard punt return and a 60-yard INT return in the same game.
- ▶ Joined the Packers in November 2006 when the team signed him to the practice squad. Originally entered the NFL as a non-drafted free agent with Houston in May 2006.

SS Charlie Peprah, 5-11, 203, 5th Year, Alabama

- A reserve safety and contributor on special teams during his first three seasons in Green Bay (2006-08), he re-signed with the Packers this past offseason after spending the second half of the '09 season with Atlanta.
- ► Has started a career-high six games this season and has posted a career-best 32 tackles (26 solo). Has played in 47 career games.
- ▶Posted 19 tackles and two passes defensed along with nine tackles on special teams with the Packers in 2008.
- ► Claimed off waivers by the Packers in September 2006 from the N.Y. Giants, who had drafted him in the fifth round (158th overall).

FS Nick Collins, 5-11, 207, 6th Year, Bethune-Cookman

- Selected to the Pro Bowl for the second straight season in 2009, becoming the first Packers safety to earn the honor in back-to-back seasons since LeRoy Butler (1996-98).
- ▶ Ranks No. 2 on the team with 12 passes defensed and ranks No. 4 on the team with 53 tackles (46 solo).
- ► Is No. 2 among NFL safeties with 14 interceptions since 2008 (Ed Reed, 16), and his 408 interception return yards rank No. 2 in the league over that span behind only Reed's 458.
- ▶ Returned three INTs for TDs in 2008, the first NFL safety to do so since Kansas City's Lloyd Burruss in 1986. His 295 INT return yards in '08 led the NFL and broke the franchise record (Bobby Dillon, 244 in 1956).
- ► Chosen by the Packers as the first of two second-round picks in the 2005 NFL Draft (51st overall).



OFFENSE

				OI I LIVOL		
WR:	85	Greg Jennings	87	Jordy Nelson	16	Brett Swain
LT:	76	Chad Clifton	<u>75</u>	Bryan Bulaga	<u>74</u>	Marshall Newhouse
LG:	73	Daryn Colledge	72	Jason Spitz	<u>74</u>	Marshall Newhouse
C:	63	Scott Wells	72	Jason Spitz	<u>67</u>	Nick McDonald
RG:	71	Josh Sitton	70	T.J. Lang	<u>67</u>	Nick McDonald
RT:	<u>75</u>	Bryan Bulaga	70	T.J. Lang		
TE:	86	Donald Lee	<u>81</u>	Andrew Quarless	<u>83</u>	Tom Crabtree
					41	Spencer Havner
WR:	80	Donald Driver	89	James Jones	16	Brett Swain
QB:	12	Aaron Rodgers	10	Matt Flynn		
RB:	32	Brandon Jackson	30	John Kuhn	<u>23</u>	<u>Dimitri Nance</u>
					<u>44</u>	James Starks
FB:	35	Korey Hall	45	Quinn Johnson	30	John Kuhn
				<u>DEFENSE</u>		
LDE:	79	Ryan Pickett	<u>98</u>	C.J. Wilson	94	Jarius Wynn
NT:	90	B.J. Raji	79	Ryan Pickett	95	Howard Green
RDE:	77	Cullen Jenkins	95	Howard Green		
LOLB:	52	Clay Matthews	93	Erik Walden		
BLB:	50	A.J. Hawk	57	Matt Wilhelm		
MLB:	55	Desmond Bishop	54	Brandon Chillar		
ROLB:	<u>58</u>	Frank Zombo	53	Diyral Briggs		
LCB:	21	Charles Woodson	<u>37</u>	Sam Shields	28	Brandon Underwood
RCB:	38	Tramon Williams	22	Pat Lee	24	Jarrett Bush
SS:	26	Charlie Peprah	20	Atari Bigby	24	Jarrett Bush
FS:	36	Nick Collins	27	Anthony Smith	24	Jarrett Bush
			<u>S</u>	PECIAL TEAMS		
K:	2	Mason Crosby	<u>8</u>	Tim Masthay		
P:	<u>8</u>	Tim Masthay				
H:	<u>8</u>	Tim Masthay	10	Matt Flynn		
PR:	38	Tramon Williams	85	Greg Jennings	87	Jordy Nelson
KR:	<u>37</u>	Sam Shields	87	Jordy Nelson	22	Pat Lee
PC:	61	Brett Goode	71	Josh Sitton		
KC:	61	Brett Goode	71	Josh Sitton		

Rookies and first-year players are underlined



HOW THE PACKERS WERE BUILT

Year	Record	Draft (30)	Trades (1)	Free Agents (18)
1999	8-8-0	WR Donald Driver D7b		
2000	9-7-0	T Chad Clifton D2		
2001	12-4-0			
2002	12-4-0			
2003	10-6-0			
2004	10-6-0	C Scott Wells D7 (FA-04)		DE Cullen Jenkins
2005	4-12-0	QB Aaron Rodgers D1		TE Donald Lee
		S Nick Collins D2a		S Atari Bigby
2006	8-8-0	LB A.J. Hawk D1		DE/NT Ryan Pickett (UFA)
		G Daryn Colledge D2a		CB Tramon Williams
		WR Greg Jennings D2b		CB Charles Woodson (UFA)
		C/G Jason Spitz D3b		
2007	13-3-0	RB Brandon Jackson D2		
		WR James Jones D3a		
		FB Korey Hall D6a		
		LB Desmond Bishop D6b		
		K Mason Crosby D6c		
2008	6-10-0	WR Jordy Nelson D2a		LB Brandon Chillar (UFA)
		CB Pat Lee D2c		LS Brett Goode
		G Josh Sitton D4b		
		QB Matt Flynn D7a		
		WR Brett Swain D7b (FA-08)		
2009	11-5-0	NT B.J. Raji D1a		
		LB Clay Matthews D1b		
		T/G T.J. Lang D4		
		FB Quinn Johnson D5a		
		DE Jarius Wynn D6a (FA-10)		
		CB Brandon Underwood D6b		
2010	7-3-0	T Bryan Bulaga D1	S Anthony Smith (Jax)	TE Tom Crabtree
		TE Andrew Quarless D5a		TE Spencer Havner
		G/T Marshall Newhouse D5b		P Tim Masthay
		RB James Starks D6		C/G Nick McDonald
		DE C.J. Wilson D7		RB Dimitri Nance (PS-Atl)
		-		S Charlie Peprah
				CB Sam Shields
				LB Erik Walden
				LB Matt Wilhelm
				LB Frank Zombo

Waivers (4): CB/S Jarrett Bush (from Carolina), 2006; RB John Kuhn (from Pittsburgh), 2007; LB Diyral Briggs (from Denver), 2010; NT Howard Green (from N.Y. Jets), 2010

2010 REGULAR-SEASON STATISTICS

	<u>Packers</u>	Opponent
TOTAL FIRST DOWNS	189	182
RUSHING	49	52
PASSING	131	109
PENALTY	9	21
3RD DOWN: MADE/ATT	51/124	54/136
3RD DOWN PCT	41.1	39.7
4TH DOWN: MADE/ATT	3/8	2/14
4TH DOWN PCT	37.5	14.3
POSSESSION AVG	30:24	29:36
TOTAL NET YARDS	3476	3234
AVG. PER GAME	347.6	323.4
TOTAL PLAYS	605	633
AVG. PER PLAY	5.7	5.1
NET YARDS RUSHING	1005	1121
AVG. PER GAME	100.5	112.1
TOTAL RUSHES	248	248
NET YARDS PASSING	2471	2113
AVG. PER GAME	247.1	211.3
SACKED/YARDS LOST	20/135	29/187
GROSS YARDS	2606	2300
ATT./COMPLETIONS	337/215	356/199
COMPLETION PCT	63.8	55.9
HAD INTERCEPTED	9	15
PUNTS/AVERAGE	41/43.2	44/45.7
NET PUNTING AVG	41/36.5	44/40.7
PENALTIES/YARDS	53/415	64/498
FUMBLES/BALL LOST	10/4	17/6
TOUCHDOWNS	30	14
RUSHING	7	4
PASSING	19	9
RETURNS	4	1

SCORE BY PERIODS PACKERS OPPONENTS		•	Q1 54 20	Q2 85 51	Q3 66 23	Q4 47 46	OT 0 6	PTS 252 146
SCORING Mason Crosby. Greg Jennings. Brandon Jackson Donald Driver James Jones. Aaron Rodgers Desmond Bishop	TD - 0 9 4 3 3 3 1	0 0 3 0 0 3 0	- Pa 0 9 1 3 0 0	- Rt 0 0 0 0 0 0	K-PAT 30/30	FG 14/19	\$ 0 0 0 0 0	PTS 72 54 24 18 18 18
Nick Collins. Jermichael Finley John Kuhn Donald Lee Clay Matthews Andrew Quarless. Charles Woodson PACKERS OPPONENTS. 2-Pt Conversions: Packer.	1 1 1 1 1 30 14 s 0-0.	0 0 1 0 0 0 7 4	0 1 0 1 0 1 9	1 0 0 1 0 1 4 1 ents 0-0	30/30 14/14	14/19 16/20	0 0 0 0 0 0 0	6 6 6 6 6 2 52 1 46

SACKS: Clay Matthews 11.5, Cullen Jenkins 4, B.J. Raji 2.5, Desmond Bishop 2, Frank Zombo 2, Brandon Chillar 1, Mike Neal 1, Brady Poppinga 1, Tramon Williams 1, C.J. Wilson 1, Charles Woodson 1, Jarius Wynn 1, PACKERS 28, OPPONENTS 17

RUSHING Brandon Jackson	No 122 62 37 18	Yds 488 225 194 48 45	Avg 4.0 3.6 5.2 2.7 5.6	Long 71 18 27 11 18	TD 3 1 3 0 0
Ryan Grant	8	45	5.6	18	0
	1	5	5.0	5	0
	248	1005	4.1	71	7
	248	1121	4.5	40	4

<u>:</u>						
RECEIVING		No	Yds	Avg	Long	TD
Greg Jennings		46	703	15.3	86t	9
Donald Driver		32	338	10.6	48	3
James Jones		30	458	15.3	45	3
Jordy Nelson		29	301	10.4	27	0
Brandon Jackson		29	231	8.0	36	1
Jermichael Finley		21	301	14.3	34	i
		8	104	13.0	23	i
Andrew Quarless		o 8	68	8.5	23 17	1
: Donald Lee		6	37	6.2	10	0
John Kuhn		3	40	13.3	33	0
Brett Swain		2	14	7.0	აა 12	0
Quinn Johnson		1	11	11.0	11	0
PACKERS		215	2606	12.1	86t	19
OPPONENTS		199	2300	11.6	52	9
: OFFORENTS		133	2300	11.0	JZ	9
<u>INTERCEPTIONS</u>		No	Yds	Avg	Long	TD
Tramon Williams		4	78	19.5	64	0
: Charles Woodson		2	24	48.0	48t	1
: A.J. Hawk		2	33	16.5	21	0
: Clay Matthews		1	62	62.0	62t	1
Desmond Bishop		1	32	32.0	32t	1
: Derrick Martin		1	15	15.0	15	0
: Brandon Chillar		1	9	9.0	9	0
Nick Collins		1	3	3.0	2	0
: Morgan Burnett		1	0	0.0	0	0
: Sam Shields		1	0	0.0	0	0
PACKERS		15	280	18.7	64	3
OPPONENTS		9	33	3.7	17	0
			33			
PUNTING N	o Yds	Avg	33 Net	ТВ	n 20 LG	Blk
PUNTING N Tim Masthay 4	o Yds 1 1771	Avg 43.2	33 Net 36.5	TB 3	n 20 LG 14 58	BIk 0
PUNTING N Tim Masthay 4 PACKERS 4	o Yds 1 1771 1 1771	Avg 43.2 43.2	33 Net 36.5 36.5	TB 3 3	n 20 LG 14 58 14 58	Blk 0 0
PUNTING N Tim Masthay 4	o Yds 1 1771 1 1771	Avg 43.2 43.2	33 Net 36.5 36.5	TB 3	n 20 LG 14 58	BIk 0
PUNTING N Tim Masthay 4 PACKERS 4	o Yds 1 1771 1 1771	Avg 43.2 43.2	33 Net 36.5 36.5	TB 3 3	n 20 LG 14 58 14 58	Blk 0 0
PUNTING N Tim Masthay 4 PACKERS 4 OPPONENTS 4	o Yds 1 1771 1 1771 4 2010	Avg 43.2 43.2 45.7	33 Net 36.5 36.5 40.7	TB 3 3 2	n 20 LG 14 58 14 58 14 65	Blk 0 0
PUNTING N Tim Masthay 4 PACKERS 4 OPPONENTS 4 PUNT RETURNS	o Yds 1 1771 1 1771 4 2010 Ret	Avg 43.2 43.2 45.7 FC	33 Net 36.5 36.5 40.7 Yds	TB 3 3 2 Avg	n 20 LG 14 58 14 58 14 65 Long	Blk 0 0 0
PUNTING N Tim Masthay 4 PACKERS 4 OPPONENTS 4 PUNT RETURNS Tramon Williams	o Yds 1 1771 1 1771 4 2010 Ret 23	Avg 43.2 43.2 45.7 FC	33 Net 36.5 36.5 40.7 Yds 179	TB 3 3 2 2 Avg 7.8	n 20 LG 14 58 14 58 14 65 Long	Blk 0 0 0 TD 0
PUNTING N Tim Masthay 4 PACKERS 4 OPPONENTS 4 PUNT RETURNS 4 Tramon Williams Sam Shields	o Yds 1 1771 1 1771 4 2010 Ret 23 0	Avg 43.2 43.2 45.7 FC 12 0	33 Net 36.5 36.5 40.7 Yds 179 -1	TB 3 3 2 2 Avg 7.8 0.0	n 20 LG 14 58 14 58 14 65 Long 52 -1	Blk 0 0 0 TD 0 0
PUNTING N Tim Masthay 4 PACKERS 4 OPPONENTS 4 PUNT RETURNS 4 Tramon Williams 5 Sam Shields PACKERS	o Yds 1 1771 1 1771 4 2010 Ret 23 0 23	Avg 43.2 43.2 45.7 FC 12 0 12	33 Net 36.5 36.5 40.7 Yds 179 -1 178	TB 3 3 2 2 Avg 7.8 0.0 7.7	n 20 LG 14 58 14 58 14 65 Long 52 -1 52	BIk 0 0 0 0 TD 0 0 0 0
PUNTING N Tim Masthay 4 PACKERS 4 OPPONENTS 4 PUNT RETURNS Tramon Williams Sam Shields PACKERS OPPONENTS OPPONENTS	o Yds 1 1771 1 1771 4 2010 Ret 23 0 23	Avg 43.2 43.2 45.7 FC 12 0 12 13	33 Net 36.5 36.5 40.7 Yds 179 -1 178 214	TB 3 3 2 2 Avg 7.8 0.0 7.7 12.6	n 20 LG 14 58 14 58 14 65 Long 52 -1 52 62t	Blk 0 0 0 0 0 1
PUNTING N Tim Masthay 4 PACKERS 4 OPPONENTS 4 PUNT RETURNS Tramon Williams Sam Shields PACKERS OPPONENTS KICKOFF RETURNS	No. Yds 1 1771 1 1771 4 2010 Ret 23 0 23 17	Avg 43.2 43.2 45.7 FC 12 0 12 13	33 Net 36.5 36.5 40.7 Yds 179 -1 178 214	TB 3 3 2 2 Avg 7.8 0.0 7.7 12.6	n 20 LG 14 58 14 58 14 65 Long 52 -1 52 62t	Blk 0 0 0 TD 0 0 1 TD
PUNTING N Tim Masthay 4 PACKERS 4 OPPONENTS 4 PUNT RETURNS Tramon Williams Sam Shields PACKERS OPPONENTS OPPONENTS KICKOFF RETURNS Jordy Nelson	No. Yds 1 1771 1 1771 4 2010 Ret 23 0 23 17	Avg 43.2 43.2 45.7 FC 12 0 12 13	33 Net 36.5 36.5 40.7 Yds 179 -1 178 214 Yds 496	TB 3 3 2 2 Avg 7.8 0.0 7.7 12.6 Avg 22.5	n 20 LG 14 58 14 58 14 65 Long 52 -1 52 62t Long	Blk 0 0 0 0 TD 0 0 1 TD 0 0 0 1
PUNTING N Tim Masthay 4 PACKERS 4 OPPONENTS 4 PUNT RETURNS Tramon Williams Sam Shields PACKERS OPPONENTS KICKOFF RETURNS Jordy Nelson Pat Lee	o Yds 1 1771 1 1771 4 2010 Ret 23 0 23 17	Avg 43.2 43.2 45.7 FC 12 0 12 13	33 Net 36.5 36.5 40.7 Yds 179 -1 178 214 Yds 496 218	TB 3 3 2 2 Avg 7.8 0.0 7.7 12.6 Avg 22.5 19.8	n 20 LG 14 58 14 58 14 65 Long 52 -1 52 62t Long 51 30	Blk 0 0 0 0 1 TD 0 0 1 TD 0 0 0 0 0 0 0 0 0 0 0 0 0 0 0 0 0 0
PUNTING N Tim Masthay 4 PACKERS 4 OPPONENTS 4 PUNT RETURNS Tramon Williams Sam Shields PACKERS OPPONENTS KICKOFF RETURNS Jordy Nelson Pat Lee Sam Shields Sam Shields	Net 23 0 23 17	Avg 43.2 43.2 45.7 FC 12 0 12 13 No 22 11	33 Net 36.5 36.5 40.7 Yds 179 -1 178 214 Yds 496 218 71	TB 3 3 2 2 Avg 7.8 0.0 7.7 12.6 Avg 22.5 19.8 35.5	n 20 LG 14 58 14 58 14 65 Long 52 -1 52 62t Long 51 30 49	Blk 0 0 0 0 0 0 1 TD 0 0 0 0 0 0 0 0 0 0 0 0 0 0 0 0 0 0
PUNTING N Tim Masthay 4 PACKERS 4 OPPONENTS 4 PUNT RETURNS Tramon Williams Sam Shields PACKERS OPPONENTS KICKOFF RETURNS Jordy Nelson Pat Lee Sam Shields John Kuhn	Net 23 0 23 17	Avg 43.2 43.2 45.7 FC 12 0 12 13 No 22 11 2	33 Net 36.5 36.5 40.7 Yds 179 -1 178 214 Yds 496 2118 71 8	TB 3 3 2 2 Avg 7.8 0.0 7.7 12.6 Avg 22.5 19.8 35.5 8.0	n 20 LG 14 58 14 58 14 65 Long 52 -1 52 62t Long 51 30 49 8	Blk 0 0 0 0 0 1 1 TD 0 0 0 0 0 0 0 0 0 0 0 0 0 0 0 0 0 0
PUNTING	No. Yds 1 1771 1 1771 4 2010 Ret 23 0 23 17	Avg 43.2 43.2 45.7 FC 12 0 12 13 No 22 11 2 1	33 Net 36.5 36.5 40.7 Yds 179 -1 178 214 Yds 496 218 71 8 3	7B 3 3 2 Avg 7.8 0.0 7.7 12.6 Avg 22.5 19.8 35.5 8.0 3.0	n 20 LG 14 58 14 58 14 65 Long 52 -1 52 62t Long 49 8 3	Blk 0 0 0 0 1 1 TD 0 0 0 0 0 0 0 0 0 0 0 0 0 0 0 0 0 0
PUNTING	No Yds 1 1771 1 1771 4 2010 Ret 23 0 23 17	Avg 43.2 43.2 45.7 FC 12 0 12 13 No 22 11 2 1	33 Net 36.5 36.5 40.7 Yds 179 -1 178 214 Yds 496 218 71 8 8 3 0	TB 3 3 2 Avg 7.8 0.00 7.7 12.6 Avg 22.5 19.8 35.5 8.00 3.0 0.0	14 58 14 58 14 65 Long 52 62t Long 51 30 49 8 3 0	Blk 0 0 0 0 0 0 0 0 0 0 0 0 0 0 0 0 0 0 0
PUNTING	Net 23 0 23 17	Avg 43.2 43.2 45.7 FC 12 0 12 13 No 22 11 2 1 1 1	33 Net 36.5 36.5 40.7 Yds 179 -1 178 214 Yds 496 218 71 8 3 0 0	TB 3 3 2 Avg 7.8 0.0 7.7 12.6 Avg 22.5 19.8 35.5 8.0 0.0 0.0	n 20 LG 14 58 14 58 14 65 Long 52 -1 52 62t Long 51 30 49 8 3 0 0	Blk 0 0 0 0 0 0 0 0 0 0 0 0 0 0 0 0 0 0 0
PUNTING N Tim Masthay 4 PACKERS 4 OPPONENTS 4 PUNT RETURNS Tramon Williams Sam Shields PACKERS OPPONENTS KICKOFF RETURNS Jordy Nelson Pat Lee Sam Shields John Kuhn Matt Wilhelm Donald Driver Maurice Simpkins PACKERS	Net 23 0 23 177	Avg 43.2 43.2 45.7 FC 12 0 12 13 No 22 11 2 1 1 1 1 1 1 39	33 Net 36.5 36.5 40.7 Yds 179 -1 178 214 Yds 496 218 71 8 3 0 0 796	7B 3 2 Avg 7.8 0.0 7.7 12.6 Avg 22.5 19.8 35.5 8.0 0.0 0.0 20.4	n 20 LG 14 58 14 58 14 65 Long 52 -1 52 62t Long 51 30 49 8 3 0 0 51	Blk 0 0 0 0 0 0 0 0 0 0 0 0 0 0 0 0 0 0 0
PUNTING	Net 23 0 23 177	Avg 43.2 43.2 45.7 FC 12 0 12 13 No 22 11 2 1 1 1	33 Net 36.5 36.5 40.7 Yds 179 -1 178 214 Yds 496 218 71 8 3 0 0	TB 3 3 2 Avg 7.8 0.0 7.7 12.6 Avg 22.5 19.8 35.5 8.0 0.0 0.0	n 20 LG 14 58 14 58 14 65 Long 52 -1 52 62t Long 51 30 49 8 3 0 0	Blk 0 0 0 0 0 0 0 0 0 0 0 0 0 0 0 0 0 0 0
PUNTING	Net 23 0 23 177	Avg 43.2 43.2 45.7 FC 12 0 12 13 No 22 11 2 1 1 1 1 1 1 39	33 Net 36.5 36.5 40.7 Yds 179 -1 178 214 Yds 496 218 71 8 3 0 0 796 1133	TB 3 2 Avg 7.8 0.0 7.7 12.6 Avg 22.5 19.8 35.5 8.0 0.0 0.0 20.4 22.7	n 20 LG 14 58 14 58 14 65 Long 52 -1 52 62t Long 51 30 49 8 3 0 0 51	BIK 0 0 0 0 0 0 0 0 0 0 0 0 0 0 0 0 0 0 0
PUNTING N Tim Masthay 4 PACKERS 4 OPPONENTS 4 PUNT RETURNS Tramon Williams Sam Shields PACKERS OPPONENTS KICKOFF RETURNS Jordy Nelson Pat Lee Sam Shields John Kuhn Matt Wilhelm Donald Driver Maurice Simpkins PACKERS	No Yds 1 1771 1 1771 4 2010 Ret 23 0 23 17	Avg 43.2 43.2 45.7 FC 12 0 12 13 No 22 11 2 1 1 1 1 1 1 2 2 2 1 3 9 5 0 0 0 0 0 0 0 0 0 0 0 0 0 0 0 0 0 0	33 Net 36.5 36.5 40.7 Yds 179 -1 178 214 Yds 496 218 71 8 3 0 0 796 1133	7B 3 2 Avg 7.8 0.0 7.7 12.6 Avg 22.5 19.8 35.5 8.0 0.0 0.0 20.4	n 20 LG 14 58 14 58 14 65 Long 52 -1 52 62t Long 51 30 49 8 3 0 0 51 48	Blk 0 0 0 0 0 0 0 0 0 0 0 0 0 0 0 0 0 0 0
PUNTING Tim Masthay. 4 PACKERS 4 OPPONENTS. 4 PUNT RETURNS Tramon Williams. Sam Shields PACKERS OPPONENTS. KICKOFF RETURNS Jordy Nelson. Pat Lee Sam Shields John Kuhn Matt Wilhelm Donald Driver Maurice Simpkins PACKERS OPPONENTS. FIELD GOALS Mason Crosby.	o Yds 1 1771 1 1771 4 2010 Ret 23 0 23 17	Avg 43.2 43.2 45.7 FC 12 0 12 13 No 22 11 2 1 1 1 1 1 39 50	33 Net 36.5 36.5 36.5 40.7 Yds 179 -1 178 214 Yds 496 218 71 8 8 3 0 0 796 1133 29 3	TB 3 3 2 Avg 7.8 0.00 7.7 12.6 Avg 22.5 19.8 35.5 8.00 0.0 0.0 20.4 22.7 0-39	14 58 14 58 14 65 Long 52 62t Long 51 30 49 8 3 0 0 51 48 40-49	BIK 0 0 0 0 0 0 0 0 0 0 0 0 50+
PUNTING Tim Masthay. 4 PACKERS 4 OPPONENTS. 4 PUNT RETURNS Tramon Williams. Sam Shields PACKERS OPPONENTS. KICKOFF RETURNS Jordy Nelson. Pat Lee Sam Shields John Kuhn Matt Wilhelm Donald Driver Maurice Simpkins PACKERS OPPONENTS. FIELD GOALS	Net 23 0 23 177	Avg 43.2 43.2 45.7 FC 12 0 12 13 No 22 11 2 1 1 1 1 1 39 50	33 Net 36.5 36.5 40.7 Yds 179 -1 178 214 Yds 496 218 71 8 3 0 0 796 1133 29 3	TB 3 3 2 Avg 7.8 0.0 7.7 12.6 Avg 22.5 19.8 35.5 8.0 0.0 0.0 20.4 22.7 0-39 2/3	n 20 LG 14 58 14 58 14 65 Long 52 -1 52 62t Long 51 30 49 8 3 0 0 51 48 40-49 6/8	BIK 0 0 0 0 0 0 0 0 0 0 0 0 0 0 50+ 2/4

Crosby: (49G, 56G) (44G, 24G) (38G, 37B) () (52G, 36G, 48N, 53N) (46G, 26G) () (20G,

45N, 41G, 40G) (54B, 26G) (42G)
Opponents: (45G, 24G) () (49N, 25G, 19G) (55N, 39G, 52G, 49G, 24G) (26G, 51N, 45G, 33G) (53G, 41G, 44G) (28) (37N) (24G)

PASSING	Att	Cmp	Yds	Cmp%	Yds/Att	TD	TD%	Int	Int%	Long	Sack/Lost	Rating
Aaron Rodgers	334	214	2601	64.1	7.80	19	5.7	9	2.7	86t	20/135	95.7
Matt Flynn	3	1	5	33.3	1.70	0	0.0	0	0.0	5	0/0	42.4
PACKERS	337	215	2606	63.8	7.70	19	5.6	9	2.7	86t	20/135	95.1
OPPONENTS	356	199	2300	55.9	6.50	9	2.5	15	4.2	52	29/187	66.5



2010 REGULAR-SEASON DEFENSIVE STATISTICS

Official totals - based on coaches' film review, through Nov. 21 at Minnesota

	Total			Sacks/	Int/	Fum	For	Pass
<u>Player</u>	<u>Tackles</u>	<u>Solo</u>	<u>Asst</u>	<u>Yards</u>	<u>Yards</u>	Rec	<u>Fum</u>	<u>Def</u>
A.J. Hawk		62	24	0.0/0.0	2/33	1	0	5
Charles Woodson		54	15	1.0/3.0	2/48	0	4	7
Desmond Bishop	. 66	45	21	2.0/13.0	1/32	0	1	6
Nick Collins	. 53	46	7	0.0/0.0	1/3	0	0	12
Clay Matthews	. 52	35	17	11.5/68.5	1/62	0	1	3
Frank Zombo	. 45	30	15	2.0/18.0	0/0	0	1	0
Tramon Williams	. 42	38	4	1.0/5.0	4/78	2	1	15
B.J. Raji	. 41	22	19	2.5/21.5	0/0	0	0	1
Brad Jones	. 37	20	17	0.0/0.0	0/0	0	0	0
Charlie Peprah	. 32	26	6	0.0/0.0	0/0	0	0	4
Nick Barnett		21	6	0.0/0.0	0/0	0	0	0
Cullen Jenkins	. 23	15	8	4.0/24.0	0/0	0	0	1
Ryan Pickett		11	11	0.0/0.0	0/0	1	0	1
C.J. Wilson	. 20	12	8	1.0/1.0	0/0	0	0	0
Brandon Chillar	. 18	14	4	1.0/9.0	1/9	0	0	1
Brady Poppinga	. 17	9	8	1.0/9.0	0/0	0	0	0
Morgan Burnett	. 15	12	3	0.0/0.0	1/0	0	0	1
Sam Shields		10	4	0.0/0.0	1/0	0	0	5
Jarrett Bush	. 7	5	2	0.0/0.0	0/0	0	0	2
Mike Neal	. 5	2	3	1.0/9.0	0/0	0	1	0
Jarius Wynn	. 5	2	3	1.0/6.0	0/0	0	0	0
Howard Green	. 4	0	4	0.0/0.0	0/0	0	1	0
Pat Lee	. 3	2	1	0.0/0.0	0/0	0	0	0
Atari Bigby		2	0	0.0/0.0	0/0	0	0	0
Anthony Smith		2	0	0.0/0.0	0/0	0	0	0
Derrick Martin	. 2	1	1	0.0/0.0	1/15	0	0	1
Erik Walden	. 2	1	1	0.0/0.0	0/0	0	0	0
T.J. Lang	. 1	0	1	0.0/0.0	0/0	0	0	0
Totals		499	213	29.0/187.0	15/280	4	10	65

SPECIAL TEAMS

<u>Player</u>	TT	FR	FF
Korey Hall	12	0	0
Tom Crabtree	8	0	0
Pat Lee	7	0	0
Jarrett Bush		1	1
Derrick Martin	6	0	0
Anthony Smith	5	0	0
Brett Swain	5	0	0
Brandon Underwood		0	0
Tramon Williams	5	0	0
Nick Collins		1	0
Mason Crosby	3	0	0
Brad Jones	3	0	0
Donald Lee		0	0
Erik Walden	3	0	0
Atari Bigby		0	0
Desmond Bishop	2	0	0
Robert Francois	2	0	0
Quinn Johnson	2	0	0
Dimitri Nance	2	0	0
Charlie Peprah	2	0	0
Diyral Briggs	1	0	0
Brandon Chillar	1	0	0
A.J. Hawk	1	0	0
Tim Masthay	1	0	0
Brady Poppinga		0	0
Andrew Quarless	1	0	0
Sam Shields	1	0	0
Maurice Simpkins		0	0
Totals	95	2	1

DEFENSIVE SCORING

		Int	Fum	
<u>Player</u>	TD	Ret	Ret	Safeties
Desmond Bishop	1	1	0	0
Clay Matthews	1	1	0	0
Charles Woodson	1	1	0	0
Totals	3	3	0	0

Defensive touchdowns (3):

Bishop — 32-yard interception return vs. Minnesota (10/24) Matthews — 62-yard interception return vs. Dallas (11/7) Woodson — 48-yard interception return vs. Detroit (10/3)

MISCELLANEOUS TACKLES

<u>Player</u>	<u>Tackles</u>
Greg Jennings	. 3
Donald Driver	
Bryan Bulaga	
Chad Clifton	
Jermichael Finley	
Brandon Jackson	
James Jones	
Totals	

THE DOPE SHEET TY

	AL PULA DETICAL DOCTED			CARGO III	Canal Davids	NFL		
No	ALPHABETICAL ROSTER.		Ht	Wt	Birthdate	Exp	College	High School Hometown
20	Bigby, Atari	S	5-11	213	9/19/81	5	Central Florida	Miami, Fla.
55	Bishop, Desmond		6-2	238	7/24/84	4	California	Fairfield, Calif.
53	Briggs, Diyral	LB	6-3	248	10/31/85	2	Bowling Green	Mt. Healthy, Ohio
75	Bulaga, Bryan	T	6-5	314	3/21/89	R	Iowa	Woodstock, III.
24	Bush, Jarrett	CB/S	6-0	200	5/21/84	5	Utah State	Vacaville, Calif.
54	Chillar, Brandon	LB	6-3	237	10/21/82	7	UCLA	Carlsbad, Calif.
76	Clifton, Chad	T	6-5	320	6/26/76	11	Tennessee	Martin, Tenn.
73	Colledge, Daryn	G	6-4	308	2/11/82	5	Boise State	North Pole, Alaska
36	Collins, Nick	S	5-11	207	8/16/83	6	Bethune-Cookman	Cross City, Fla.
83	Crabtree, Tom	TE	6-4	245	11/4/85	1	Miami (Ohio)	Carroll, Ohio
2	Crosby, Mason	K	6-1	207	9/3/84	4	Colorado	Georgetown, Texas
80	Driver, Donald	WR	6-0	194	2/2/75	12	Alcorn State	Houston, Texas
10	Flynn, Matt	QB	6-2	225	6/20/85	3	Louisiana State	Tyler, Texas
61	Goode, Brett	LS	6-1	255	11/2/84	3	Arkansas	Fort Smith, Ark.
95	Green, Howard	NT	6-2	340	1/12/79	6	Louisiana State	Donaldsonville, La.
35	Hall, Korey	FB	6-0	236	8/5/83	4	Boise State	Glenns Ferry, Idaho
41	Havner, Spencer	TE	6-3	250	2/2/83	2	UCLA	Grass Valley, Calif.
50	Hawk, A.J	LB	6-1	247	1/6/84	5	Ohio State	Centerville, Ohio
32	Jackson, Brandon		5-10	216	10/2/85	4	Nebraska	Horn Lake, Miss.
77	Jenkins, Cullen	DE	6-2	305	1/20/81	7	Central Michigan	Belleville, Mich.
85	Jennings, Greg		5-11	198	9/21/83	5	Western Michigan	Kalamazoo, Mich.
45	Johnson, Quinn.	FB	6-1	263	9/30/86	2	Louisiana State	Edgard, La.
89	Jones, James		6-1	208	3/31/84	4	San Jose State	San Jose, Calif.
30	Kuhn, John		6-0	250	9/9/82	5	Shippensburg	York, Pa.
70	Lang, T.J.		6-4	318	9/20/87	2	Eastern Michigan	Birmingham, Mich.
86	Lee, Donald.	TE	6-4	248	8/31/80	8	Mississippi State	Maben, Miss.
22	Lee, Pat.	CB	6-0	196		3		
8	Masthay, Tim	P	6-1		2/20/84	1	Auburn	Miami, Fla.
				200	3/16/87	2	Kentucky	Murray, Ky.
52	Matthews, Clay	LB	6-3	255	5/14/86		Southern California	Agoura Hills, Calif.
67	McDonald, Nick	C/G	6-4	316	6/27/87	R	Grand Valley State	Sterling Heights, Mich.
23	Nance, Dimitri	RB	5-10	219	2/18/88	R	Arizona State	Euless, Texas
87	Nelson, Jordy	WR	6-3	217	5/31/85	3	Kansas State	Riley, Kan.
74	Newhouse, Marshall	G/T	6-4	319	9/29/88	R	Texas Christian	Dallas, Texas
26	Peprah, Charlie	S	5-11	203	2/24/83	5	Alabama	Plano, Texas
79	Pickett, Ryan	DE/NT	6-2	340	10/8/79	10	Ohio State	Zephyrhills, Fla.
81	Quarless, Andrew	TE	6-4	252	10/6/88	R	Penn State	Uniondale, N.Y.
90	Raji, B.J	_	6-2	337	7/11/86	2	Boston College	Washin <mark>gto</mark> n Township, N.J.
12	Rodgers, Aaron	QB	6-2	225	12/2/83	6	California	Chico, Calif.
37	Shields, Sam	CB	5-11	184	12/8/87	R	Miami	Sarasota, Fla.
71	Sitton, Josh	G	6-3	318	6/6/86	3	Central Florida	Pensacola, Fla.
27	Smith, Anthony	S	6-0	200	9/20/83	5	Syracuse	Hubbard, Ohio
			6-3	305	12/19/82	5	Louisville	Jacksonville, Fla.
72	Spitz, Jason	C/G						
72 44	Spitz, Jason	RB	6-2	218	2/25/86	R	Buffalo	Niagara Falls, N.Y.
-					2/25/86 6/21/85	R 2	Buffalo San Diego State	Niagara Falls, N.Y. Carlsbad, Calif.
44	Starks, James	RB	6-2	218				•
44 16	Starks, James	RB WR	6-2 6-0	218 200	6/21/85	2	San Diego State	Carlsbad, Calif.
44 16 28	Starks, James	RB WR CB	6-2 6-0 6-1	218 200 191	6/21/85 6/24/86	2	San Diego State Cincinnati	Carlsbad, Calif. Hamilton, Ohio
44 16 28 93	Starks, James Swain, Brett Underwood, Brandon Walden, Erik	RB WR CB LB	6-2 6-0 6-1 6-2	218 200 191 250	6/21/85 6/24/86 8/21/85	2 2 3	San Diego State Cincinnati Middle Tennessee State	Carlsbad, Calif. Hamilton, Ohio Dublin, Ga.
44 16 28 93 63	Starks, James Swain, Brett Underwood, Brandon Walden, Erik Wells, Scott	RB WR CB LB C	6-2 6-0 6-1 6-2 6-2	218 200 191 250 300	6/21/85 6/24/86 8/21/85 1/7/81	2 2 3 7	San Diego State Cincinnati Middle Tennessee State Tennessee	Carlsbad, Calif. Hamilton, Ohio Dublin, Ga. Brentwood, Tenn.
44 16 28 93 63 57	Starks, James Swain, Brett Underwood, Brandon Walden, Erik Wells, Scott. Wilhelm, Matt	RB WR CB LB C	6-2 6-0 6-1 6-2 6-2 6-4	218 200 191 250 300 247	6/21/85 6/24/86 8/21/85 1/7/81 2/2/81	2 2 3 7 8	San Diego State Cincinnati Middle Tennessee State Tennessee Ohio State	Carlsbad, Calif, Hamilton, Ohio Dublin, Ga. Brentwood, Tenn. Elyria, Ohio
44 16 28 93 63 57 38	Starks, James Swain, Brett Underwood, Brandon Walden, Erik Wells, Scott. Wilhelm, Matt Williams, Tramon Wilson, C.J.	RBWRCBLBCLBCBLBCBCB	6-2 6-0 6-1 6-2 6-2 6-4 5-11	218 200 191 250 300 247 191	6/21/85 6/24/86 8/21/85 1/7/81 2/2/81 3/16/83	2 2 3 7 8 4	San Diego State Cincinnati Middle Tennessee State Tennessee Ohio State Louisiana Tech	Carlsbad, Calif, Hamilton, Ohio Dublin, Ga. Brentwood, Tenn. Elyria, Ohio Napoleonville, La.
44 16 28 93 63 57 38 98	Starks, James Swain, Brett Underwood, Brandon Walden, Erik Wells, Scott. Wilhelm, Matt Williams, Tramon	RBWRCBCGCGCGCGCBCBCBCBCB	6-2 6-0 6-1 6-2 6-2 6-4 5-11 6-3	218 200 191 250 300 247 191 290	6/21/85 6/24/86 8/21/85 1/7/81 2/2/81 3/16/83 3/30/87	2 2 3 7 8 4 R	San Diego State Cincinnati Middle Tennessee State Tennessee Ohio State Louisiana Tech East Carolina	Carlsbad, Calif. Hamilton, Ohio Dublin, Ga. Brentwood, Tenn. Elyria, Ohio Napoleonville, La. Pinetown, N.C.
44 16 28 93 63 57 38 98	Starks, James Swain, Brett Underwood, Brandon Walden, Erik Wells, Scott. Wilhelm, Matt Williams, Tramon Wilson, C.J Woodson, Charles. Wynn, Jarius.	RBWRCBCGCGCGCGCBCBCBCBCB	6-2 6-0 6-1 6-2 6-2 6-4 5-11 6-3 6-1	218 200 191 250 300 247 191 290 202	6/21/85 6/24/86 8/21/85 1/7/81 2/2/81 3/16/83 3/30/87 10/7/76	2 2 3 7 8 4 R 13	San Diego State Cincinnati Middle Tennessee State Tennessee Ohio State Louisiana Tech East Carolina Michigan	Carlsbad, Calif, Hamilton, Ohio Dublin, Ga. Brentwood, Tenn. Elyria, Ohio Napoleonville, La. Pinetown, N.C. Fremont, Ohio
44 16 28 93 63 57 38 98 21	Starks, James Swain, Brett Underwood, Brandon Walden, Erik Wells, Scott. Wilhelm, Matt Williams, Tramon Wilson, C.J Woodson, Charles		6-2 6-0 6-1 6-2 6-2 6-4 5-11 6-3 6-1 6-3	218 200 191 250 300 247 191 290 202 285	6/21/85 6/24/86 8/21/85 1/7/81 2/2/81 3/16/83 3/30/87 10/7/76 8/29/86	2 2 3 7 8 4 R 13 2	San Diego State Cincinnati Middle Tennessee State Tennessee Ohio State Louisiana Tech East Carolina Michigan Georgia	Carlsbad, Calif, Hamilton, Ohio Dublin, Ga. Brentwood, Tenn. Elyria, Ohio Napoleonville, La. Pinetown, N.C. Fremont, Ohio Lincolnton, Ga.
44 16 28 93 63 57 38 98 21	Starks, James Swain, Brett Underwood, Brandon Walden, Erik Wells, Scott. Wilhelm, Matt Williams, Tramon Wilson, C.J. Woodson, Charles. Wynn, Jarius Zombo, Frank		6-2 6-0 6-1 6-2 6-2 6-4 5-11 6-3 6-1 6-3	218 200 191 250 300 247 191 290 202 285	6/21/85 6/24/86 8/21/85 1/7/81 2/2/81 3/16/83 3/30/87 10/7/76 8/29/86	2 2 3 7 8 4 R 13 2	San Diego State Cincinnati Middle Tennessee State Tennessee Ohio State Louisiana Tech East Carolina Michigan Georgia	Carlsbad, Calif, Hamilton, Ohio Dublin, Ga. Brentwood, Tenn. Elyria, Ohio Napoleonville, La. Pinetown, N.C. Fremont, Ohio Lincolnton, Ga.
44 16 28 93 63 57 38 98 21 94	Starks, James Swain, Brett Underwood, Brandon Walden, Erik Wells, Scott. Wilhelm, Matt Williams, Tramon Wilson, C.J. Woodson, Charles. Wynn, Jarius Zombo, Frank		6-2 6-0 6-1 6-2 6-2 6-4 5-11 6-3 6-1 6-3	218 200 191 250 300 247 191 290 202 285	6/21/85 6/24/86 8/21/85 1/7/81 2/2/81 3/16/83 3/30/87 10/7/76 8/29/86	2 2 3 7 8 4 R 13 2	San Diego State Cincinnati Middle Tennessee State Tennessee Ohio State Louisiana Tech East Carolina Michigan Georgia	Carlsbad, Calif, Hamilton, Ohio Dublin, Ga. Brentwood, Tenn. Elyria, Ohio Napoleonville, La. Pinetown, N.C. Fremont, Ohio Lincolnton, Ga.
44 16 28 93 63 57 38 98 21 94 58	Starks, James Swain, Brett Underwood, Brandon Walden, Erik Wells, Scott. Wilhelm, Matt Williams, Tramon Wilson, C.J. Woodson, Charles. Wynn, Jarius. Zombo, Frank	RB WR CB LB C C CB C	6-2 6-0 6-1 6-2 6-2 6-2 6-4 5-11 6-3 6-1 6-3 6-3	218 200 191 250 300 247 191 290 202 285 254	6/21/85 6/24/86 8/21/85 1/7/81 2/2/81 3/16/83 3/30/87 10/7/76 8/29/86 3/5/87	2 2 3 7 8 4 R R 13 2 R	San Diego State Cincinnati Middle Tennessee State Tennessee Ohio State Louisiana Tech East Carolina Michigan Georgia Central Michigan	Carlsbad, Calif. Hamilton, Ohio Dublin, Ga. Brentwood, Tenn. Elyria, Ohio Napoleonville, La. Pinetown, N.C. Fremont, Ohio Lincolnton, Ga. Sterling Heights, Mich.
44 16 28 93 63 57 38 98 21 94 58 Practice S 69 49	Starks, James Swain, Brett Underwood, Brandon Walden, Erik Wells, Scott. Wilhelm, Matt Williams, Tramon Wilson, C.J. Woodson, Charles. Wynn, Jarius. Zombo, Frank Squad Campbell, Chris. Francois, Robert	RB WR CB LB C C CB CB CB CB CB CB LB CB LB CB LB CB LB CB LB	6-2 6-0 6-1 6-2 6-2 6-4 5-11 6-3 6-3 6-3	218 200 191 250 300 247 191 290 202 285 254 328 255	6/21/85 6/24/86 8/21/85 1/7/81 2/2/81 3/16/83 3/30/87 10/7/76 8/29/86 3/5/87	2 2 3 7 8 4 R 13 2 R	San Diego State Cincinnati Middle Tennessee State Tennessee Ohio State Louisiana Tech East Carolina Michigan Georgia Central Michigan Eastern Illinois Boston College	Carlsbad, Calif. Hamilton, Ohio Dublin, Ga. Brentwood, Tenn. Elyria, Ohio Napoleonville, La. Pinetown, N.C. Fremont, Ohio Lincolnton, Ga. Sterling Heights, Mich. Chicago, Ill. Byfield, Mass.
44 16 28 93 63 57 38 98 21 94 58 Practice S 69 49	Starks, James Swain, Brett Underwood, Brandon Walden, Erik Wells, Scott. Wilhelm, Matt. Williams, Tramon Wilson, C.J. Woodson, Charles. Wynn, Jarius. Zombo, Frank Squad Campbell, Chris. Francois, Robert. Gordy, Josh	RBWRCBLBCGLBCBCBCBCBCBCBCBCB	6-2 6-0 6-1 6-2 6-2 6-4 5-11 6-3 6-1 6-3 6-3 6-5 6-2 5-11	218 200 191 250 300 247 191 290 202 285 254 328 255 195	6/21/85 6/24/86 8/21/85 1/7/81 2/2/81 3/16/83 3/30/87 10/7/76 8/29/86 3/5/87	2 2 3 7 8 4 R 13 2 R	San Diego State Cincinnati Middle Tennessee State Tennessee Ohio State Louisiana Tech East Carolina Michigan Georgia Central Michigan Eastern Illinois Boston College Central Michigan	Carlsbad, Calif. Hamilton, Ohio Dublin, Ga. Brentwood, Tenn. Elyria, Ohio Napoleonville, La. Pinetown, N.C. Fremont, Ohio Lincolnton, Ga. Sterling Heights, Mich. Chicago, Ill. Byfield, Mass. Sandersville, Ga.
44 16 28 93 63 57 38 98 21 94 58 Practice S 69 49 40 6	Starks, James Swain, Brett Underwood, Brandon Walden, Erik Wells, Scott. Wilhelm, Matt Williams, Tramon Wilson, C.J. Woodson, Charles. Wynn, Jarius. Zombo, Frank Sequad Campbell, Chris. Francois, Robert. Gordy, Josh Harrell, Graham.	RB WR CB LB CC CB	6-2 6-0 6-1 6-2 6-2 6-4 5-11 6-3 6-1 6-3 6-5 6-2 5-11 6-2	218 200 191 250 300 247 191 290 202 285 254 328 255 195 215	6/21/85 6/24/86 8/21/85 1/7/81 2/2/81 3/16/83 3/30/87 10/7/76 8/29/86 3/5/87	2 2 3 7 8 4 R 13 2 R	San Diego State Cincinnati Middle Tennessee State Tennessee Ohio State Louisiana Tech East Carolina Michigan Georgia Central Michigan Eastern Illinois Boston College Central Michigan	Carlsbad, Calif. Hamilton, Ohio Dublin, Ga. Brentwood, Tenn. Elyria, Ohio Napoleonville, La. Pinetown, N.C. Fremont, Ohio Lincolnton, Ga. Sterling Heights, Mich. Chicago, III. Byfield, Mass. Sandersville, Ga. Ennis, Texas
44 16 28 93 63 57 38 98 21 94 58 Practice S 69 49 40 6	Starks, James Swain, Brett Underwood, Brandon Walden, Erik Wells, Scott. Wilhelm, Matt Williams, Tramon Wilson, C.J. Woodson, Charles. Wynn, Jarius. Zombo, Frank Squad Campbell, Chris. Francois, Robert. Gordy, Josh Harrell, Graham. Levine, Anthony	RB WR CB LB CC LB CB CB CB CB CB LB CB	6-2 6-0 6-1 6-2 6-2 6-4 5-11 6-3 6-1 6-3 6-3 6-5 6-2 5-11 6-2 5-11	218 200 191 250 300 247 191 290 202 285 254 328 255 195 215 199	6/21/85 6/24/86 8/21/85 1/7/81 2/2/81 3/16/83 3/30/87 10/7/76 8/29/86 3/5/87 9/22/86 5/14/85 2/9/87 5/22/85 3/27/87	2 2 3 7 8 4 R 13 2 R	San Diego State Cincinnati Middle Tennessee State Tennessee Ohio State Louisiana Tech East Carolina Michigan Georgia Central Michigan Eastern Illinois Boston College Central Michigan Texas Tech Tennessee State	Carlsbad, Calif. Hamilton, Ohio Dublin, Ga. Brentwood, Tenn. Elyria, Ohio Napoleonville, La. Pinetown, N.C. Fremont, Ohio Lincolnton, Ga. Sterling Heights, Mich. Chicago, Ill. Byfield, Mass. Sandersville, Ga. Ennis, Texas Winston-Salem, N.C.
44 16 28 93 63 57 38 98 21 94 58 Practice S 69 49 40 6 34 48	Starks, James Swain, Brett Underwood, Brandon Walden, Erik Wells, Scott. Wilhelm, Matt Williams, Tramon Wilson, C.J. Woodson, Charles. Wynn, Jarius Zombo, Frank Squad Campbell, Chris. Francois, Robert Gordy, Josh Harrell, Graham Levine, Anthony Rivera, Mike	RB WR CB LB CC LB CB	6-2 6-0 6-1 6-2 6-2 6-4 5-11 6-3 6-1 6-3 6-3 6-5 6-2 5-11 6-2 5-11 6-2	218 200 191 250 300 247 191 290 202 285 254 328 255 195 215 199 245	6/21/85 6/24/86 8/21/85 1/7/81 2/2/81 3/16/83 3/30/87 10/7/76 8/29/86 3/5/87 9/22/86 5/14/85 2/9/87 5/22/85 3/27/87	2 2 3 7 8 4 R 13 2 R	San Diego State Cincinnati Middle Tennessee State Tennessee Ohio State Louisiana Tech East Carolina Michigan Georgia Central Michigan Eastern Illinois Boston College Central Michigan Texas Tech Tennessee State Kansas	Carlsbad, Calif. Hamilton, Ohio Dublin, Ga. Brentwood, Tenn. Elyria, Ohio Napoleonville, La. Pinetown, N.C. Fremont, Ohio Lincolnton, Ga. Sterling Heights, Mich. Chicago, Ill. Byfield, Mass. Sandersville, Ga. Ennis, Texas Winston-Salem, N.C. Shawnee Mission, Kan.
44 16 28 93 63 57 38 98 21 94 58 Practice S 69 49 40 6 34 48 68	Starks, James Swain, Brett Underwood, Brandon Walden, Erik Wells, Scott. Wilhelm, Matt Williams, Tramon Wilson, C.J. Woodson, Charles. Wynn, Jarius Zombo, Frank Campbell, Chris. Francois, Robert Gordy, Josh Harrell, Graham Levine, Anthony Rivera, Mike Ross, Jay	RB WR CB LB CB	6-2 6-0 6-1 6-2 6-2 6-4 5-11 6-3 6-1 6-3 6-5 6-5 6-2 5-11 6-2 5-11 6-2 6-3	218 200 191 250 300 247 191 290 202 285 254 328 255 195 215 199 245 302	6/21/85 6/24/86 8/21/85 1/7/81 2/2/81 3/16/83 3/30/87 10/7/76 8/29/86 3/5/87 9/22/86 5/14/85 2/9/87 5/22/85 3/27/87 1/10/86 10/3/87	2 2 3 7 8 4 R 13 2 R	San Diego State Cincinnati Middle Tennessee State Tennessee Ohio State Louisiana Tech East Carolina Michigan Georgia Central Michigan Eastern Illinois Boston College Central Michigan Texas Tech Tennessee State Kansas East Carolina	Carlsbad, Calif. Hamilton, Ohio Dublin, Ga. Brentwood, Tenn. Elyria, Ohio Napoleonville, La. Pinetown, N.C. Fremont, Ohio Lincolnton, Ga. Sterling Heights, Mich. Chicago, Ill. Byfield, Mass. Sandersville, Ga. Ennis, Texas Winston-Salem, N.C. Shawnee Mission, Kan. Wilmington, N.C.
44 16 28 93 63 57 38 98 21 94 58 Practice S 69 49 40 6 34 48	Starks, James Swain, Brett Underwood, Brandon Walden, Erik Wells, Scott. Wilhelm, Matt Williams, Tramon Wilson, C.J. Woodson, Charles. Wynn, Jarius Zombo, Frank Squad Campbell, Chris. Francois, Robert Gordy, Josh Harrell, Graham Levine, Anthony Rivera, Mike	RB WR CB LB CB	6-2 6-0 6-1 6-2 6-2 6-4 5-11 6-3 6-1 6-3 6-3 6-5 6-2 5-11 6-2 5-11 6-2	218 200 191 250 300 247 191 290 202 285 254 328 255 195 215 199 245	6/21/85 6/24/86 8/21/85 1/7/81 2/2/81 3/16/83 3/30/87 10/7/76 8/29/86 3/5/87 9/22/86 5/14/85 2/9/87 5/22/85 3/27/87	2 2 3 7 8 4 R 13 2 R	San Diego State Cincinnati Middle Tennessee State Tennessee Ohio State Louisiana Tech East Carolina Michigan Georgia Central Michigan Eastern Illinois Boston College Central Michigan Texas Tech Tennessee State Kansas	Carlsbad, Calif. Hamilton, Ohio Dublin, Ga. Brentwood, Tenn. Elyria, Ohio Napoleonville, La. Pinetown, N.C. Fremont, Ohio Lincolnton, Ga. Sterling Heights, Mich. Chicago, Ill. Byfield, Mass. Sandersville, Ga. Ennis, Texas Winston-Salem, N.C. Shawnee Mission, Kan.
44 16 28 93 63 57 38 98 21 94 58 Practice S 69 49 40 6 34 48 68 11	Starks, James Swain, Brett Underwood, Brandon Walden, Erik Wells, Scott. Wilhelm, Matt Williams, Tramon Wilson, C.J. Woodson, Charles. Wynn, Jarius. Zombo, Frank Squad Campbell, Chris. Francois, Robert. Gordy, Josh Harrell, Graham Levine, Anthony Rivera, Mike Ross, Jay West, Chastin	RB WR CB LB CB	6-2 6-0 6-1 6-2 6-2 6-4 5-11 6-3 6-1 6-3 6-5 6-5 6-2 5-11 6-2 5-11 6-2 6-3	218 200 191 250 300 247 191 290 202 285 254 328 255 195 215 199 245 302	6/21/85 6/24/86 8/21/85 1/7/81 2/2/81 3/16/83 3/30/87 10/7/76 8/29/86 3/5/87 9/22/86 5/14/85 2/9/87 5/22/85 3/27/87 1/10/86 10/3/87	2 2 3 7 8 4 R 13 2 R	San Diego State Cincinnati Middle Tennessee State Tennessee Ohio State Louisiana Tech East Carolina Michigan Georgia Central Michigan Eastern Illinois Boston College Central Michigan Texas Tech Tennessee State Kansas East Carolina	Carlsbad, Calif. Hamilton, Ohio Dublin, Ga. Brentwood, Tenn. Elyria, Ohio Napoleonville, La. Pinetown, N.C. Fremont, Ohio Lincolnton, Ga. Sterling Heights, Mich. Chicago, Ill. Byfield, Mass. Sandersville, Ga. Ennis, Texas Winston-Salem, N.C. Shawnee Mission, Kan. Wilmington, N.C.
44 16 28 93 63 57 38 98 21 94 58 Practice S 69 49 40 6 34 48 68 11	Starks, James Swain, Brett Underwood, Brandon Walden, Erik Wells, Scott. Wilhelm, Matt Williams, Tramon Wilson, C.J. Woodson, Charles. Wynn, Jarius. Zombo, Frank Squad Campbell, Chris. Francois, Robert Gordy, Josh Harrell, Graham Levine, Anthony Rivera, Mike Ross, Jay West, Chastin	RB WR CB LB CB	6-2 6-0 6-1 6-2 6-2 6-4 5-11 6-3 6-1 6-3 6-3 6-5 6-2 5-11 6-2 5-11 6-2 6-3 6-3	218 200 191 250 300 247 191 290 202 285 254 328 255 195 215 199 245 302 216	6/21/85 6/24/86 8/21/85 1/7/81 2/2/81 3/16/83 3/30/87 10/7/76 8/29/86 3/5/87 9/22/86 5/14/85 2/9/87 5/22/85 3/27/87 1/10/86 10/3/87 5/1/87	2 2 3 7 8 4 R 13 2 R R 1 R 1 R 1 R 1 R	San Diego State Cincinnati Middle Tennessee State Tennessee Ohio State Louisiana Tech East Carolina Michigan Georgia Central Michigan Eastern Illinois Boston College Central Michigan Texas Tech Tennessee State Kansas East Carolina Fresno State	Carlsbad, Calif. Hamilton, Ohio Dublin, Ga. Brentwood, Tenn. Elyria, Ohio Napoleonville, La. Pinetown, N.C. Fremont, Ohio Lincolnton, Ga. Sterling Heights, Mich. Chicago, III. Byfield, Mass. Sandersville, Ga. Ennis, Texas Winston-Salem, N.C. Shawnee Mission, Kan. Wilmington, N.C. Moorpark, Calif.
44 16 28 93 63 57 38 98 21 94 58 Practice S 69 49 40 6 34 48 68 11	Starks, James Swain, Brett Underwood, Brandon Walden, Erik Wells, Scott. Wilhelm, Matt Williams, Tramon Wilson, C.J. Woodson, Charles. Wynn, Jarius. Zombo, Frank Squad Campbell, Chris. Francois, Robert Gordy, Josh Harrell, Graham Leviner, Mike Ross, Jay West, Chastin eserve Barnett, Nick	RB WR CB LB CB	6-2 6-0 6-1 6-2 6-2 6-2 6-4 5-11 6-3 6-3 6-3 6-5 6-5 6-2 5-11 6-2 5-11 6-2 6-3 6-1	218 200 191 250 300 247 191 290 202 285 254 328 255 195 215 199 245 302 216	6/21/85 6/24/86 8/21/85 1/7/81 2/2/81 3/16/83 3/30/87 10/7/76 8/29/86 5/14/85 2/9/87 5/22/85 3/27/87 1/10/86 10/3/87 5/1/87	2 2 3 7 8 4 R 13 2 R R 1 R 1 R 1 R 1 R	San Diego State Cincinnati Middle Tennessee State Tennessee Ohio State Louisiana Tech East Carolina Michigan Georgia Central Michigan Eastern Illinois Boston College Central Michigan Texas Tech Tennessee State Kansas East Carolina Fresno State Oregon State	Carlsbad, Calif. Hamilton, Ohio Dublin, Ga. Brentwood, Tenn. Elyria, Ohio Napoleonville, La. Pinetown, N.C. Fremont, Ohio Lincolnton, Ga. Sterling Heights, Mich. Chicago, Ill. Byfield, Mass. Sandersville, Ga. Ennis, Texas Winston-Salem, N.C. Shawnee Mission, Kan. Wilmington, N.C. Moorpark, Calif.
44 16 28 93 63 57 38 98 21 94 58 Practice S 69 49 40 6 34 48 68 11 Injured Re 56	Starks, James Swain, Brett Underwood, Brandon Walden, Erik Wells, Scott. Wilhelm, Matt Williams, Tramon Wilson, C.J. Woodson, Charles. Wynn, Jarius. Zombo, Frank Squad Campbell, Chris. Francois, Robert. Gordy, Josh Harrell, Graham. Levine, Anthony Rivera, Mike Ross, Jay West, Chastin		6-2 6-0 6-1 6-2 6-2 6-4 5-11 6-3 6-1 6-3 6-3 6-5 6-2 5-11 6-2 5-11 6-2 6-3 6-1	218 200 191 250 300 247 191 290 202 285 254 328 255 195 215 199 245 302 216	6/21/85 6/24/86 8/21/85 1/7/81 2/2/81 3/16/83 3/30/87 10/7/76 8/29/86 5/14/85 2/9/87 5/22/85 3/27/87 1/10/86 10/3/87 5/27/81	2 2 3 7 8 4 R 13 2 R R 1 R 1 R 1 R 1 R 1 R 1 R 1 R 1 R 1	San Diego State Cincinnati Middle Tennessee State Tennessee Ohio State Louisiana Tech East Carolina Michigan Georgia Central Michigan Eastern Illinois Boston College Central Michigan Texas Tech Tennessee State Kansas East Carolina Fresno State Oregon State Baylor	Carlsbad, Calif. Hamilton, Ohio Dublin, Ga. Brentwood, Tenn. Elyria, Ohio Napoleonville, La. Pinetown, N.C. Fremont, Ohio Lincolnton, Ga. Sterling Heights, Mich. Chicago, Ill. Byfield, Mass. Sandersville, Ga. Ennis, Texas Winston-Salem, N.C. Shawnee Mission, Kan. Wilmington, N.C. Moorpark, Calif. Oct. 15 (wrist) Aug. 12 (foot)
44 16 28 93 63 57 38 98 21 94 58 Practice S 69 49 40 6 34 48 68 11 Injured Re 56	Starks, James Swain, Brett Underwood, Brandon Walden, Erik Wells, Scott. Wilhelm, Matt Williams, Tramon Wilson, C.J Woodson, Charles. Wynn, Jarius. Zombo, Frank Squad Campbell, Chris. Francois, Robert. Gordy, Josh Harrell, Graham. Levine, Anthony Rivera, Mike Ross, Jay West, Chastin		6-2 6-0 6-1 6-2 6-2 6-4 5-11 6-3 6-1 6-3 6-5 6-2 5-11 6-2 5-11 6-2 5-11 6-3 6-1	218 200 191 250 300 247 191 290 202 285 254 328 255 195 215 199 245 302 216	6/21/85 6/24/86 8/21/85 1/7/81 2/2/81 3/16/83 3/30/87 10/7/76 8/29/86 3/5/87 9/22/86 5/14/85 2/9/87 5/22/85 3/27/87 1/10/86 10/3/87 5/12/85 1/13/89	2 2 3 7 8 4 R 13 2 R 1 R 1 R 1 R 1 R 1 R	San Diego State Cincinnati Middle Tennessee State Tennessee Ohio State Louisiana Tech East Carolina Michigan Georgia Central Michigan Eastern Illinois Boston College Central Michigan Texas Tech Tennessee State Kansas East Carolina Fresno State Baylor Georgia Tech	Carlsbad, Calif. Hamilton, Ohio Dublin, Ga. Brentwood, Tenn. Elyria, Ohio Napoleonville, La. Pinetown, N.C. Fremont, Ohio Lincolnton, Ga. Sterling Heights, Mich. Chicago, Ill. Byfield, Mass. Sandersville, Ga. Ennis, Texas Winston-Salem, N.C. Shawnee Mission, Kan. Wilmington, N.C. Moorpark, Calif. Oct. 15 (wrist) Aug. 12 (foot) Oct. 7 (knee)
44 16 28 93 63 57 38 98 21 94 58 Practice S 69 49 40 6 34 48 68 11 Injured Re 56	Starks, James Swain, Brett Underwood, Brandon Walden, Erik Wells, Scott. Wilhelm, Matt Williams, Tramon Wilson, C.J Woodson, Charles. Wynn, Jarius. Zombo, Frank Squad Campbell, Chris. Francois, Robert. Gordy, Josh Harrell, Graham Levine, Anthony Rivera, Mike Ross, Jay West, Chastin eserve Barnett, Nick Bell, Josh Burnett, Morgan Finley, Jermichael		6-2 6-0 6-1 6-2 6-2 6-4 5-11 6-3 6-3 6-3 6-5 6-2 5-11 6-2 5-11 6-2 5-11 6-3 6-1	218 200 191 250 300 247 191 290 202 285 254 328 255 195 215 199 245 302 216 236 177 209 247	6/21/85 6/24/86 8/21/85 1/7/81 2/2/81 3/16/83 3/30/87 10/7/76 8/29/86 3/5/87 9/22/86 5/14/85 2/9/87 5/22/85 3/27/87 1/10/86 10/3/87 5/12/87	2 2 3 7 8 4 R 13 2 R 1 R 1 R 1 R 1 R 1 R	San Diego State Cincinnati Middle Tennessee State Tennessee Ohio State Louisiana Tech East Carolina Michigan Georgia Central Michigan Eastern Illinois Boston College Central Michigan Texas Tech Tennessee State Kansas East Carolina Fresno State Dregon State Baylor Georgia Tech Texas	Carlsbad, Calif. Hamilton, Ohio Dublin, Ga. Brentwood, Tenn. Elyria, Ohio Napoleonville, La. Pinetown, N.C. Fremont, Ohio Lincolnton, Ga. Sterling Heights, Mich. Chicago, Ill. Byfield, Mass. Sandersville, Ga. Ennis, Texas Winston-Salem, N.C. Shawnee Mission, Kan. Wilmington, N.C. Moorpark, Calif. Oct. 15 (wrist) Aug. 12 (foot) Oct. 7 (knee) Oct. 18 (knee)
44 16 28 93 63 57 38 98 21 94 58 Practice S 69 49 40 6 34 48 68 11 Injured Re 56 42 88 25	Starks, James Swain, Brett Underwood, Brandon Walden, Erik Wells, Scott. Wilhelm, Matt Williams, Tramon Wilson, C.J. Woodson, Charles. Wynn, Jarius. Zombo, Frank Squad Campbell, Chris. Francois, Robert. Gordy, Josh Harrell, Graham. Levine, Anthony Rivera, Mike Ross, Jay West, Chastin eserve Barnett, Nick Bell, Josh Burnett, Morgan Finley, Jermichael Grant, Ryan.	RB WR CB LB CB CB LB CB LB CB LB CB LB LB CB LB LB CB LB CB LB CB LB NT WR LB RB CB RB NT WR RB RB	6-2 6-0 6-1 6-2 6-2 6-4 5-11 6-3 6-1 6-3 6-5 6-2 5-11 6-2 5-11 6-2 5-11 6-2 6-3 6-1	218 200 191 250 300 247 191 290 202 285 254 328 255 195 215 199 245 302 216 236 177 209 247 222	6/21/85 6/24/86 8/21/85 6/24/86 8/21/85 1/7/81 2/2/81 3/16/83 3/30/87 10/7/76 8/29/86 3/5/87 9/22/86 5/14/85 2/9/87 5/22/85 3/27/87 1/10/86 10/3/87 5/1/87 5/27/81 1/8/85 1/13/89 3/26/87 12/9/82	2 2 3 7 8 4 R 13 2 R R 1 R 1 R 1 R 1 R 1 R 1 R 1 R 1 R 1	San Diego State Cincinnati Middle Tennessee State Tennessee Ohio State Louisiana Tech East Carolina Michigan Georgia Central Michigan Eastern Illinois Boston College Central Michigan Texas Tech Tennessee State Kansas East Carolina Fresno State Baylor Georgia Tech Texas Notre Dame	Carlsbad, Calif. Hamilton, Ohio Dublin, Ga. Brentwood, Tenn. Elyria, Ohio Napoleonville, La. Pinetown, N.C. Fremont, Ohio Lincolnton, Ga. Sterling Heights, Mich. Chicago, Ill. Byfield, Mass. Sandersville, Ga. Ennis, Texas Winston-Salem, N.C. Shawnee Mission, Kan, Wilmington, N.C. Moorpark, Calif. Oct. 15 (wrist) Aug. 12 (foot) Oct. 7 (knee) Oct. 18 (knee) Sept. 14 (ankle)
44 16 28 93 63 57 38 98 21 94 58 Practice S 69 49 40 6 34 48 68 11 Injured Re 56 42 88 25 91	Starks, James Swain, Brett Underwood, Brandon Walden, Erik Wells, Scott. Wilhelm, Matt Williams, Tramon Wilson, C.J. Woodson, Charles. Wynn, Jarius. Zombo, Frank Sequad Campbell, Chris. Francois, Robert. Gordy, Josh Harrell, Graham Levine, Anthony Rivera, Mike Ross, Jay West, Chastin Burnett, Nick Bell, Josh Burnett, Morgan Finley, Jermichael Grant, Ryan. Harrell, Justin	RB WR CB LB CB CB LB CB LB CB LB CB LB CB LB CB LB CB S LB NT WR LB RB CB	6-2 6-0 6-1 6-2 6-2 6-4 5-11 6-3 6-1 6-3 6-5 6-2 5-11 6-2 5-11 6-2 5-11 6-2 6-3 6-1	218 200 191 250 300 247 191 290 202 285 254 328 255 195 215 199 245 302 216 236 177 209 247 222 315	6/21/85 6/24/86 8/21/85 6/24/86 8/21/85 1/7/81 2/2/81 3/16/83 3/30/87 10/7/76 8/29/86 3/5/87 9/22/86 5/14/85 2/9/87 5/22/85 3/27/87 1/10/86 10/3/87 5/1/87 5/27/81 1/8/85 1/13/89 3/26/87 12/9/82 2/14/84	2 2 3 7 8 4 R 13 2 R R 1 R 1 R 1 R 1 R 1 R 1 R 1 R 1 R 1	San Diego State Cincinnati Middle Tennessee State Tennessee Ohio State Louisiana Tech East Carolina Michigan Georgia Central Michigan Eastern Illinois Boston College Central Michigan Texas Tech Tennessee State Kansas East Carolina Fresno State Baylor Georgia Tech Texas Notre Dame Tennessee	Carlsbad, Calif. Hamilton, Ohio Dublin, Ga. Brentwood, Tenn. Elyria, Ohio Napoleonville, La. Pinetown, N.C. Fremont, Ohio Lincolnton, Ga. Sterling Heights, Mich. Chicago, Ill. Byfield, Mass. Sandersville, Ga. Ennis, Texas Winston-Salem, N.C. Shawnee Mission, Kan, Wilmington, N.C. Moorpark, Calif. Oct. 15 (wrist) Aug. 12 (foot) Oct. 7 (knee) Oct. 18 (knee) Sept. 14 (knee)
44 16 28 93 63 57 38 98 21 94 58 Practice S 69 49 40 6 34 48 68 11 Injured Re 56 42 88 25 91 59	Starks, James Swain, Brett Underwood, Brandon Walden, Erik Wells, Scott. Wilhelm, Matt Williams, Tramon Wisson, C.J. Woodson, Charles. Wynn, Jarius. Zombo, Frank Squad Campbell, Chris. Francois, Robert. Gordy, Josh Harrell, Graham Levine, Anthony Rivera, Mike Ross, Jay West, Chastin eserve Barnett, Nick Bell, Josh Burnett, Morgan Finley, Jermichael Grant, Ryan Harrell, Justin Jones, Brad	RB WR CB LB CC CB	6-2 6-0 6-1 6-2 6-2 6-2 6-4 5-11 6-3 6-3 6-3 6-3 6-5 6-2 5-11 6-2 6-3 6-1 6-1 6-1 6-2 6-3 6-1	218 200 191 250 300 247 191 290 202 285 254 328 255 195 215 199 245 302 216 236 1777 209 247 222 315 242	6/21/85 6/24/86 8/21/85 6/24/86 8/21/85 1/7/81 2/2/81 3/16/83 3/30/87 10/7/76 8/29/86 3/5/87 9/22/86 5/14/85 2/9/87 5/22/85 3/27/87 1/10/86 10/3/87 5/1/87 5/27/81 1/8/85 1/13/89 3/26/87 12/9/82 2/14/84 4/1/86	2 2 3 7 8 4 R 13 2 R R 1 R 1 R 1 R 1 R 1 R 1 R 1 R 1 R 1	San Diego State Cincinnati Middle Tennessee State Tennessee Ohio State Louisiana Tech East Carolina Michigan Georgia Central Michigan Eastern Illinois Boston College Central Michigan Texas Tech Tennessee State Kansas East Carolina Fresno State Baylor Georgia Tech Texas Notre Dame Tennessee Colorado	Carlsbad, Calif. Hamilton, Ohio Dublin, Ga. Brentwood, Tenn. Elyria, Ohio Napoleonville, La. Pinetown, N.C. Fremont, Ohio Lincolnton, Ga. Sterling Heights, Mich. Chicago, Ill. Byfield, Mass. Sandersville, Ga. Ennis, Texas Winston-Salem, N.C. Shawnee Mission, Kan, Wilmington, N.C. Moorpark, Calif. Oct. 15 (wrist) Aug. 12 (foot) Oct. 7 (knee) Oct. 14 (knee) Sept. 14 (knee) Oct. 27 (shoulder)
44 16 28 93 63 57 38 98 21 94 58 69 49 40 6 34 48 68 11 Injured Re 56 42 88 25 91 59 29	Starks, James Swain, Brett Underwood, Brandon Walden, Erik Wells, Scott. Wilhelm, Matt Williams, Tramon Wilson, C.J. Woodson, Charles. Wynn, Jarius. Zombo, Frank Squad Campbell, Chris. Francois, Robert. Gordy, Josh Harrell, Graham Levine, Anthony Rivera, Mike Ross, Jay West, Chastin eserve Barnett, Nick Bell, Josh Burnett, Morgan Finley, Jermichael Grant, Byan Harrell, Justin Jones, Brad. Martin, Derrick	RB WR CB LB CC LB CB	6-2 6-0 6-1 6-2 6-2 6-2 6-4 5-11 6-3 6-3 6-3 6-3 6-5 6-2 5-11 6-2 5-11 6-2 6-3 6-1	218 200 191 250 300 247 191 290 202 285 254 328 255 195 215 199 245 302 216 236 177 209 247 222 315 242	6/21/85 6/24/86 8/21/85 1/7/81 2/2/81 3/16/83 3/30/87 10/7/76 8/29/86 3/5/87 9/22/86 5/14/85 2/9/87 5/22/85 3/27/87 1/10/86 10/3/87 5/1/87 5/27/81 1/8/85 1/13/89 3/26/87 12/9/82 2/14/84 4/1/86 5/16/85	2 2 3 7 8 4 R R 13 2 R R 1 R 1 R 1 R R 1 R 1 R 1 R 1 R 1 R	San Diego State Cincinnati Middle Tennessee State Tennessee Ohio State Louisiana Tech East Carolina Michigan Georgia Central Michigan Eastern Illinois Boston College Central Michigan Texas Tech Tennessee State Kansas East Carolina Fresno State Baylor Georgia Tech Texas Notre Dame Tennessee Colorado Wyoming	Carlsbad, Calif. Hamilton, Ohio Dublin, Ga. Brentwood, Tenn. Elyria, Ohio Napoleonville, La. Pinetown, N.C. Fremont, Ohio Lincolnton, Ga. Sterling Heights, Mich. Chicago, Ill. Byfield, Mass. Sandersville, Ga. Ennis, Texas Winston-Salem, N.C. Shawnee Mission, Kan. Wilmington, N.C. Moorpark, Calif. Oct. 15 (wrist) Aug. 12 (foot) Oct. 7 (knee) Oct. 18 (knee) Sept. 14 (ankle) Sept. 14 (knee) Oct. 27 (shoulder) Oct. 13 (knee)
44 16 28 93 63 57 38 98 21 94 58 Practice S 69 49 40 6 34 48 68 11 Injured Re 56 42 88 25 91 59 29	Starks, James Swain, Brett Underwood, Brandon Walden, Erik Wells, Scott. Wilhelm, Matt Williams, Tramon Wilson, C.J. Woodson, Charles. Wynn, Jarius. Zombo, Frank Squad Campbell, Chris. Francois, Robert Gordy, Josh Harrell, Graham Levine, Anthony Rivera, Mike Ross, Jay West, Chastin eserve Barnett, Nick Bell, Josh Burnett, Morgan Finley, Jermichael Grant, Ryan Harrell, Justin Jones, Brad Martin, Derrick Neal, Mike	RB WR CB LB CB	6-2 6-0 6-1 6-2 6-2 6-2 6-4 5-11 6-3 6-3 6-3 6-5 6-2 5-11 6-2 5-11 6-2 5-11 6-2 6-3 6-1 6-1 6-5 6-1 6-5 6-1 6-5 6-1 6-3 5-10 6-3	218 200 191 250 300 247 191 290 202 285 254 328 255 195 215 199 245 302 216 236 177 209 247 222 315 242 198 294	6/21/85 6/24/86 8/21/85 1/7/81 2/2/81 3/16/83 3/30/87 10/7/76 8/29/86 3/5/87 9/22/86 5/14/85 2/9/87 5/22/85 3/27/87 1/10/86 10/3/87 5/1/87 5/27/81 1/8/85 1/13/89 3/26/87 12/9/82 2/14/84 4/1/86 5/16/85 6/26/87	2 2 3 7 8 4 R 13 2 R R 1 R 1 R 1 R 1 R 8 3 R 8 4 4 R 1 8 8 8 8 8 8 8 8 8 8 8 8 8 8 8 8 8 8	San Diego State Cincinnati Middle Tennessee State Tennessee Ohio State Louisiana Tech East Carolina Michigan Georgia Central Michigan Eastern Illinois Boston College Central Michigan Texas Tech Tennessee State Kansas East Carolina Fresno State Baylor Georgia Tech Tennessee Colorado Wyoming Purdue	Carlsbad, Calif. Hamilton, Ohio Dublin, Ga. Brentwood, Tenn. Elyria, Ohio Napoleonville, La. Pinetown, N.C. Fremont, Ohio Lincolnton, Ga. Sterling Heights, Mich. Chicago, Ill. Byfield, Mass. Sandersville, Ga. Ennis, Texas Winston-Salem, N.C. Shawnee Mission, Kan. Wilmington, N.C. Moorpark, Calif. Oct. 15 (wrist) Aug. 12 (foot) Oct. 7 (knee) Oct. 18 (knee) Sept. 14 (ankle) Sept. 14 (knee) Oct. 27 (shoulder) Oct. 13 (knee) Oct. 13 (knee)
44 16 28 93 63 57 38 98 21 94 58 Practice S 69 49 40 6 34 48 68 11 Injured Re 56 42 88 25 91 59 96 51	Starks, James Swain, Brett Underwood, Brandon Walden, Erik Wells, Scott. Wilhelm, Matt Williams, Tramon Wilson, C.J. Woodson, Charles Wynn, Jarius Zombo, Frank Squad Campbell, Chris. Francois, Robert Gordy, Josh Harrell, Graham Levine, Anthony Rivera, Mike Ross, Jay West, Chastin eserve Barnett, Nick Bell, Josh Burnett, Morgan Finley, Jermichael Grant, Ryan Harrell, Justin Jones, Brad Martin, Derrick Neal, Mike Poppinga, Brady		6-2 6-0 6-1 6-2 6-2 6-2 6-4 5-11 6-3 6-3 6-3 6-5 6-2 5-11 6-2 5-11 6-2 5-11 6-1 6-5 6-1 6-5 6-1 6-4 6-3 5-10 6-3 6-3	218 200 191 250 300 247 191 290 202 285 254 328 255 195 215 199 245 302 216 236 177 209 247 222 315 242 198 294 250	6/21/85 6/24/86 8/21/85 6/24/86 8/21/85 1/7/81 21/81 3/16/83 3/30/87 10/7/76 8/29/86 5/14/85 2/9/87 5/22/85 3/27/87 1/10/86 10/3/87 5/1/87 5/27/81 1/8/85 1/13/89 3/26/87 12/9/82 2/14/84 4/1/86 5/16/85 6/26/87 9/21/79	2 2 3 7 8 4 R 13 2 R 1 R 1 R 1 R 1 R 1 R 8 3 R 8 3 R 8 8 8 8 9 1 1 8 8 8 8 8 8 8 8 8 8 8 8 8	San Diego State Cincinnati Middle Tennessee State Tennessee Ohio State Louisiana Tech East Carolina Michigan Georgia Central Michigan Eastern Illinois Boston College Central Michigan Texas Tech Tennessee State Kansas East Carolina Fresno State Baylor Georgia Tech Texas Notre Dame Tennessee Colorado Wyoming Purdue Brigham Young	Carlsbad, Calif. Hamilton, Ohio Dublin, Ga. Brentwood, Tenn. Elyria, Ohio Napoleonville, La. Pinetown, N.C. Fremont, Ohio Lincolnton, Ga. Sterling Heights, Mich. Chicago, Ill. Byfield, Mass. Sandersville, Ga. Ennis, Texas Winston-Salem, N.C. Shawnee Mission, Kan. Wilmington, N.C. Moorpark, Calif. Oct. 15 (wrist) Aug. 12 (foot) Oct. 7 (knee) Oct. 18 (knee) Sept. 14 (ankle) Sept. 14 (ankle) Oct. 27 (shoulder) Oct. 13 (knee) Oct. 13 (knee) Oct. 13 (knee) Oct. 26 (shoulder) Oct. 26 (shoulder)
44 16 28 93 63 57 38 98 21 94 58 Practice S 69 49 40 6 34 48 68 11 Injured Re 56 42 88 25 91 59 29	Starks, James Swain, Brett Underwood, Brandon Walden, Erik Wells, Scott. Wilhelm, Matt Williams, Tramon Wilson, C.J. Woodson, Charles. Wynn, Jarius. Zombo, Frank Squad Campbell, Chris. Francois, Robert Gordy, Josh Harrell, Graham Levine, Anthony Rivera, Mike Ross, Jay West, Chastin eserve Barnett, Nick Bell, Josh Burnett, Morgan Finley, Jermichael Grant, Ryan Harrell, Justin Jones, Brad Martin, Derrick Neal, Mike		6-2 6-0 6-1 6-2 6-2 6-2 6-4 5-11 6-3 6-3 6-3 6-5 6-2 5-11 6-2 5-11 6-2 5-11 6-2 6-3 6-1 6-1 6-5 6-1 6-5 6-1 6-5 6-1 6-3 5-10 6-3	218 200 191 250 300 247 191 290 202 285 254 328 255 195 215 199 245 302 216 236 177 209 247 222 315 242 198 294	6/21/85 6/24/86 8/21/85 1/7/81 2/2/81 3/16/83 3/30/87 10/7/76 8/29/86 3/5/87 9/22/86 5/14/85 2/9/87 5/22/85 3/27/87 1/10/86 10/3/87 5/1/87 5/27/81 1/8/85 1/13/89 3/26/87 12/9/82 2/14/84 4/1/86 5/16/85 6/26/87	2 2 3 7 8 4 R 13 2 R R 1 R 1 R 1 R 1 R 8 3 R 8 4 4 R 1 8 8 8 8 8 8 8 8 8 8 8 8 8 8 8 8 8 8	San Diego State Cincinnati Middle Tennessee State Tennessee Ohio State Louisiana Tech East Carolina Michigan Georgia Central Michigan Eastern Illinois Boston College Central Michigan Texas Tech Tennessee State Kansas East Carolina Fresno State Baylor Georgia Tech Tennessee Colorado Wyoming Purdue	Carlsbad, Calif. Hamilton, Ohio Dublin, Ga. Brentwood, Tenn. Elyria, Ohio Napoleonville, La. Pinetown, N.C. Fremont, Ohio Lincolnton, Ga. Sterling Heights, Mich. Chicago, Ill. Byfield, Mass. Sandersville, Ga. Ennis, Texas Winston-Salem, N.C. Shawnee Mission, Kan. Wilmington, N.C. Moorpark, Calif. Oct. 15 (wrist) Aug. 12 (foot) Oct. 7 (knee) Oct. 18 (knee) Sept. 14 (ankle) Sept. 14 (knee) Oct. 27 (shoulder) Oct. 13 (knee) Oct. 13 (knee)

THE DOPE SHEET

		学門の		(TOTAL ST	CHOCKED.	NFL		How	Reg. season
No	NUMERICAL ROSTER	Pos	Ht	Wt	Age	Exp	College	Acquired	GP/GS/DNP/IA
2	Mason Crosby	K	6-1	207	26	4	Colorado	D6c-07	10/0/0/0
8	Tim Masthay	_	6-1	200	23	1	Kentucky	FA-10	10/0/0/0
10	Matt Flynn	QB	6-2	225	25	3	Louisiana State	D7a-08	3/0/7/0
12	Aaron Rodgers		6-2	225	26	6	California	D1-05	10/10/0/0
16	Brett Swain	WR	6-0	200	25	2	San Diego State	D7b-08 (FA-08)	10/0/0/0
20	Atari Bigby	S	5-11	213	29	5	Central Florida	FA-05	2/0/0/0
21	Charles Woodson		6-1	202	34	13	Michigan	UFA-06 (Oak)	10/10/0/0
22	Pat Lee		6-0	196	26	3	Auburn	D2c-08	8/1/0/2
23	Dimitri Nance		5-10	219	22	R	Arizona State	PS-10 (Atl)	7/0/0/2
24	Jarrett Bush	CB/S	6-0	200	26	5	Utah State	W-06 (Car)	10/1/0/0
26	Charlie Peprah	S	5-11	203	27	5	Alabama	FA-10	8/6/0/2
27	Anthony Smith		6-0	200	27	5	Syracuse	T-10 (Jac)	4/0/0/0
						2		* * *	
28	Brandon Underwood		6-1	191	24		Cincinnati	D6b-09	6/0/0/4
30	John Kuhn		6-0	250	28	5	Shippensburg	W-07 (Pitt)	10/1/0/0
32	Brandon Jackson	RB	5-10	216	25	4	Nebraska	D2-07	10/8/0/0
35	Korey Hall		6-0	236	27	4	Boise State	D6a-07	8/4/0/2
36	Nick Collins		5-11	207	27	6	Bethune-Cookman	D2a-05	10/10/0/0
37	Sam Shields		5-11	184	22	R	Miami	FA-10	8/4/0/2
38	Tramon Williams		5-11	191	27	4	Louisiana Tech	FA-06	10/10/0/0
41	Spencer Havner	TE	6-3	250	27	2	UCLA	FA-10	0/0/0/1
44	James Starks	RB	6-2	218	24	R	Buffalo	D6-10	0/0/0/1
45	Quinn Johnson	FB	6-1	263	24	2	Louisiana State	D5a-09	5/3/0/5
50	A.J. Hawk	LB	6-1	247	26	5	Ohio State	D1-06	10/9/0/0
52	Clay Matthews	LB	6-3	255	24	2	Southern California	D1b-09	9/9/0/1
53	Diyral Briggs	LB	6-3	248	25	2	Bowling Green	FA-10	1/0/0/2
54	Brandon Chillar	LB	6-3	237	28	7	UCLA	UFA-08 (StL)	7/1/0/3
55	Desmond Bishop	LB	6-2	238	26	4	California	D6b-07	9/6/0/1
57	Matt Wilhelm	LB	6-4	247	29	8	Ohio State	FA-10	3/0/0/0
58	Frank Zombo.	LB	6-3	254	23	R	Central Michigan	FA-10	10/5/0/0
61	Brett Goode.	LS	6-1	255	26	3	Arkansas	FA-08	10/0/0/0
63	Scott Wells	C	6-2	300	29	7	Tennessee	D7-04 (FA-04)	10/10/0/0
67	Nick McDonald		6-4	316	23		Grand Valley State	FA-10	0/0/0/10
70			6-4	318	23	2	•		6/0/0/4
	T.J. Lang.						Eastern Michigan	D4-09	
71	Josh Sitton	G	6-3	318	24	3	Central Florida	D4b-08	10/10/0/0
72	Jason Spitz		6-3	305	27	5	Louisville	D3b-06	10/0/0/0
73	Daryn Colledge	G	6-4	308	28	5	Boise State	D2a-06	10/10/0/0
74	Marshall Newhou <mark>se</mark>	G/T	6-4	319	22	R	Texas Christian	D5b-10	0/0/0/10
75	Bryan Bulaga	Т	6-5	314	21	R	lowa	D1-10	10/6/0/0
76	Chad Clifton		6-5	320	34	11	Tennessee	D2-00	10/10/0/0
77	Cullen Jenkins	DE	6-2	305	29	7	Central Michigan	FA-04	9/6/1/0
79	Ryan Pickett	DE/NT	6-2	340	31	10	Ohio State	UFA-06 (StL)	8/6/0/2
80	Donald Driver	WR	6-0	194	35	12	Alcorn State	D7b-99	9/9/0/1
81	Andrew Quarless	TE	6-4	252	22	R	Penn State	D5a-10	7/1/0/3
83	Tom Crabtree	ТЕ	6-4	245	25	1	Miami (Ohio)	FA-09	10/0/0/0
85	Greg Jennings	WR	5-11	198	27	5	Western Michigan	D2b-06	10/10/0/0
86	Donald Lee	ТЕ	6-4	248	30	8	Mississippi State	FA-05	10/5/0/0
87	Jordy Nelson		6-3	217	25	3	Kansas State	D2a-08	10/2/0/0
89	James Jones		6-1	208	26	4	San Jose State	D3a-07	10/1/0/0
90	B.J. Raji		6-2	337	24	2	Boston College	D1a-09	10/10/0/0
93	Erik Walden		6-2	250	25	3	Middle Tennessee State	FA-10	3/0/0/0
94	Jarius Wynn	DE	6-3	285	24	2	Georgia	D6a-09 (FA-10)	5/0/0/4
95	Howard Green		6-2	340	31	6	Louisiana State	FA-10	3/0/0/0
98	C.J. Wilson	DE	6-3	290	23	R	East Carolina	D7-10	9/2/0/1
	C.J. WIISOII	DE	0-3	290	23	n n	Edst Galolilla	D7-10	3/2/0/1
D===+' =	d								
Practice S	•	0.5	0.0	045	05	1	Taura Taul	EA 40	0.00.00.00
6	Graham Harrell	QB	6-2	215	25	•	Texas Tech	FA-10	0/0/0/0
11	Chastin West.		6-1	216	23	R	Fresno State	FA-10	0/0/0/0
34	Anthony Levine		5-11	199	23	<u>R</u>	Tennessee State	FA-10	0/0/0/0
40	Josh Gordy		5-11	195	23	R	Central Michigan	FA-10	0/0/0/0
48	Mike Rivera	LB	6-2	245	24	1	Kansas	FA-10	0/0/0/0
49	Robert François	LB	6-2	255	25	1	Boston College	FA-09	3/0/0/1
68	Jay Ross	NT	6-3	302	23	R	East Carolina	FA-10	0/0/0/0
69	Chris Campbell		6-5	328	24	R	Eastern Illinois	FA-10	0/0/0/0
Injured Re	eserve								
	Josh Bell	CB	5-11	177	25	3	Baylor	FA-09	0/0/0/0
25	Ryan Grant	RB	6-1	222	27	4	Notre Dame	T-07 (NYG)	1/1/0/0
29	Derrick Martin	S	5-10	198	25	5	Wyoming	T-09 (Bal)	5/0/0/0
42	Morgan Burnett		6-1	209	21	R	Georgia Tech	D3-10	4/4/0/0
51	Brady Poppinga	LB	6-3	250	31	6	Brigham Young	D4b-05	6/1/0/0
56	Nick Barnett	LB	6-2	236	29	8	Oregon State	D1-03	4/4/0/1
59	Brad Jones		6-3	242	24	2	Colorado	D7-09	6/5/0/1
65	Mark Tauscher	T	6-3	320	33	11	Wisconsin	D7-09 D7a-00 (FA-09)	4/4/0/5
88			6-5	247	23	3	Texas	D7a-00 (FA-09)	
	Jermichael Finley								5/5/0/1
91	Justin Harrell	DE	6-4	315	26	<u>4</u>	Tennessee	D1-07	1/0/0/0
96	Mike Neal	DE	6-3	294	23	R	Purdue	D2-10	2/0/0/5

TEAM STATISTICS/STARTERS

OFF	ENS	SE						Fi	rst D	owr	ıs	Third	Fourth	Tot	al Off	ense	Net	Rushi	na	Net	Pas	sina			QB	Punts	Punts	Pen	Fumbles	2-pt	
Date/C	рр		1	2	3	4	ΟТ	Tot	Ru	Pa	Pe			PI		Avg	Att		-			n-Int	Yds	TD S					No-Lost	Conv	Poss
9/12	at P	hi	0	13	14	0	0	22	8	13	1	6-14	0-0	67	299	4.5	33	132	1	32	19	2	167	2	3	4/41.5	38.0	2/15	0-0	0-0	12
9/19	В	uf	13	0	14	7	0	18	4	14	0	7-12	0-0	56	346	6.2	27	91	2	29	19	0	255	2	0	3/40.3	33.7	6/49	2-0	0-0	11
9/27	at C	hi	7	3	0	7	0	21	4	16	1	4-10	0-0	60	379	6.3	15	63	1	45	34	1	316	1	0	3/50.0	19.0	18/152	1-1	0-0	9
10/3	D	et	7	14	7	0	0	16	6	6	1	3-7	0-0	40	261	6.5	21	92	0	17	12	2	169	3	2	3/41.0	36.0	3/31	2-2	0-0	9
10/10	at W	/as	7	3	3	0	0	17	4	13	0	2-13	0-1	67	427	6.4	17	157	0	46	27	1	270	1	4	6/47.3	36.2	9/63	1-1	0-0	15
10/17	M	1ia	10	0	0	10	0	16	3	12	. 1	3-13	2-2	59	359	6.1	21	76	1	33	18	1	283	1	5	5/38.0	33.4	7/45	1-0	0-0	11
10/24	M	1in	7	7	14	0	0	20	5	14	- 1	6-11	1-3	58	379	6.5	84	23	1	35	21	2	295	2	0	2/45.0	38.5	2/20	1-0	0-0	10
10/31	at N	YJ	3	0	0	6	0	13	2	10	1	2-14	0-0	62	237	3.8	26	81	0	34	15	0	156	0	2	8/44.0	41.5	3/15	0-0	0-0	13
11/7	D	al	0	28	7	10	0	26	8	15	3	10-15	0-1	71	415	5.8	35	138	1	35	27	0	277	3	1	2/49.5	47.5	2/20	2-0	0-0	10
11/21	at M	1in	0	17	7	7	0	20	5	15	0	8-15	0-1	65	374	5.8	30	91	0	32	23	0	283	4	3	5/39.2	38.2	1/5	0-0	0-0	11
11/28	at A	tl																													
12/5	S	F																													
12/12	at D	et																													
12/19	at N	E																													
12/26	N	YG																													
1/2	C	hi																													
SEAS	ON		54	85	66	47	0	189	49	131	9	51-124	3-8	605	3476	5.7	248	1005	7	337	21	5 9	2471	19	20	41/43.2	36.5	53/415	10-4	0-0	111
		-																		-						-					

DEF	ENS	E						Firs	t Do	wns	;	Third	Fourth	Tota	ıl Offei	nse	Ne	t Rushi	ing	Net	Pass	ing			QB	Punts	Punts	Pen	Fumbles	2-pt	
Date/0	Орр	1	2	2 3	3 4	OT	T	ot I	Ru	Pa	Pe	Downs	Downs	PI	Yds	Avg	Att	Yds	TD	Att-	Com	-Int	Yds	TD S	Sacked	No/Avg	NetAvg	No/Yds	No-Lost	Conv	Poss
9/12	at Phi	3	3 () 7	' 10) (1	16	7	8	1	5-13	0-1	60	320	5.3	20	149	1	34	21	0	171	1	6	5/49.8	47.6	10/80	3-1	0-0	11
9/19	Buf	() [7 () () (1 1	14	9	4	1	4-12	0-2	54	186	3.4	32	124	1	18	11	2	62	0	4	5/46.4	38.0	4/35	0-0	0-0	10
9/27	at Chi	() [7 (13	3 0	1	18	2	11	5	3-9	0-1	48	276	5.8	18	77	0	27	16	1	199	1	3	2/48.5	43.5	5/38	1-0	0-0	8
10/3	Det	. () 14	1 6	6	6 0	1 2	24	3	18	3	10-17	0-0	78	431	5.5	21	123	0	54	34	2	308	2	3	2/33.5	28.0	13/102	2-1	0-0	12
10/10	at Wa	s () ;	3 () 10) 3	2	21	3	13	5	5-17	0-1	75	373	5.0	21	51	0	49	26	1	322	1	5	8/44.6	35.3	4/28	1-0	0-0	15
10/17	Mia	1 7	7 ;	3	3 7	' 3	2	26	8	15	3	6-14	0-1	78	381	4.9	39	150	0	39	23	1	231	2	0	4/41.8	40.0	4/30	0-0	0-0	12
10/24	Mir	1 7	7 10) 7	' () (1 2	21	11	9	1	6-14	2-3	66	402	6.1	36	196	2	29	16	3	206	1	1	2/50.0	45.0	6/40	1-0	0-0	11
10/31	at NY	J () () () () (1 1	15	3	11	1	7-17	0-3	69	360	5.2	29	119	0	38	16	2	241	0	2	5/43.2	43.2	7/55	3-1	0-0	13
11/7	Dal	() [7 () () (1 1	12	1	10	1	4-10	0-0	48	205	4.3	14	39	0	30	19	2	166	1	4	5/52.8	45.8	5/40	4-2	0-0	10
11/21	at Mir	1 3	3 () () () (1 1	15	5	10	0	4-13	0-2	57	300	5.3	18	93	0	38	17	1	207	0	1	5/41.6	39.4	6/50	2-1	0-0	11
11/28	at Atl																														
12/5	SF																														
12/12	at Det	:																													
12/19	at NE																														
12/26	NY																														
1/2	Chi																														
SEAS	SON	2	0 5	1 2	3 4	6 6	18	82	52 1	09	21	54-136	2-14	633	3234	5.1	248	1121	9	356	199	15	2113	9	29	44/45.7	40.7	64/498	17-6	0-0	113

OFFE	NSI	VE STA	ARTERS												
			Split End	3rd WR	<u>TE</u>	<u>LT</u>	<u>LG</u>	<u>C</u>	RG	RT	2nd TE	<u>Flanker</u>	<u>QB</u>	<u>RB</u>	<u>FB</u>
9/12	at	Phi	G.Jennings		J.Finley	C.Clifton	D.Colledge	S.Wells	J.Sitton	M.Tauscher		D.Driver	A.Rodgers	R.Grant	K.Hall
9/19		Buf	G.Jennings		J.Finley	C.Clifton	D.Colledge	S.Wells	J.Sitton	M.Tauscher		D.Driver	A.Rodgers	B.Jackson	Q.Johnson
9/27	at	Chi	G.Jennings		J.Finley	C.Clifton	D.Colledge	S.Wells	J.Sitton	M.Tauscher		D.Driver	A.Rodgers	J.Kuhn	Q.Johnson
10/3		Det	G.Jennings		J.Finley	C.Clifton	D.Colledge	S.Wells	J.Sitton	M.Tauscher	A.Quarless	D.Driver	A.Rodgers	B.Jackson	
10/10	at	Was	G.Jennings		J.Finley	C.Clifton	D.Colledge	S.Wells	J.Sitton	B.Bulaga	D.Lee	D.Driver	A.Rodgers	B.Jackson	
10/17		Mia	G.Jennings	J.Nelson		C.Clifton	D.Colledge	S.Wells	J.Sitton	B.Bulaga		D.Driver	A.Rodgers	B.Jackson	K.Hall
10/24		Min	G.Jennings		D.Lee	C.Clifton	D.Colledge	S.Wells	J.Sitton	B.Bulaga		D.Driver	A.Rodgers	B.Jackson	K.Hall
10/31	at	NYJ	G.Jennings		D.Lee	C.Clifton	D.Colledge	S.Wells	J.Sitton	B.Bulaga		D.Driver	A.Rodgers	B.Jackson	K.Hall
11/7		Dal	G.Jennings	J.Jones	D.Lee	C.Clifton	D.Colledge	S.Wells	J.Sitton	B.Bulaga		J.Nelson	A.Rodgers	B.Jackson	
11/21	at	Min	G.Jennings		D.Lee	C.Clifton	D.Colledge	S.Wells	J.Sitton	B.Bulaga		D.Driver	A.Rodgers	B.Jackson	Q.Johnson
11/28	at	Atl													
12/5		SF													
12/12	at	Det													
12/19	at	NE													

12/26

12/19	aı	IVE													
12/26		NYG													
1/2		Chi													
DEFE	NSI	/E STA	RTERS												
			LDE	<u>NT</u>	RDE	LOLB	BLB	MLB	ROLB	3rd CB	<u>LCB</u>	RCB	SS	<u>FS</u>	5th LB
9/12	at	Phi	B.Raji		C.Jenkins	C.Matthews	B.Chillar	N.Barnett	B.Jones	S.Shields	C.Woodson	T.Williams	M.Burnett	N.Collins	
9/19		Buf	R.Pickett	B.Raji	C.Jenkins	C.Matthews	A.Hawk	N.Barnett	B.Jones		C.Woodson	T.Williams	M.Burnett	N.Collins	
9/27	at	Chi	R.Pickett	B.Raji		C.Matthews	A.Hawk	N.Barnett	F.Zombo	S.Shields	C.Woodson	T.Williams	M.Burnett	N.Collins	
10/3		Det	R.Pickett	B.Raji		C.Matthews	A.Hawk	N.Barnett	F.Zombo	J.Bush	C.Woodson	T.Williams	M.Burnett	N.Collins	
10/10	at	Was	R.Pickett	B.Raji		C.Matthews	A.Hawk	D.Bishop	B.Jones	P.Lee	C.Woodson	T.Williams	C.Peprah	N.Collins	
10/17		Mia	C.Wilson	B.Raji	C.Jenkins	B.Poppinga	A.Hawk	D.Bishop	B.Jones		C.Woodson	T.Williams	C.Peprah	N.Collins	
10/24		Min	R.Pickett	B.Raji		C.Matthews	A.Hawk	D.Bishop	B.Jones	S.Shields	C.Woodson	T.Williams	C.Peprah	N.Collins	
10/31	at	NYJ	C.Wilson	B.Raji	C.Jenkins	C.Matthews	A.Hawk	D.Bishop	F.Zombo		C.Woodson	T.Williams	C.Peprah	N.Collins	
11/7		Dal	R.Pickett	B.Raji	C.Jenkins	C.Matthews	A.Hawk	D.Bishop	F.Zombo		C.Woodson	T.Williams	C.Peprah	N.Collins	
11/21	at	Min		B.Raji	C.Jenkins	C.Matthews	A.Hawk	D.Bishop	F.Zombo	S.Shields	C.Woodson	T.Williams	C.Peprah	N.Collins	
11/28	at	Atl													
12/5		SF													
12/12	at	Det													
12/19	at	NE													
12/26		NYG													

INDIVIDUAL STATISTICS, OFFENSE

RUSHING	R.G	Grant				B.J	acks	on		J.K	uhn				A.R	odg	ers			D.N	Nance	•		
	No	<u>Yds</u>	Avg	Lg	<u>TD</u>	<u>No</u>	<u>Yds</u>	Avg	Lg	TD No	<u>Yds</u>	Avg	Lg	TD:	No	<u>Yds</u>	Avg	Lg	TD:	No	<u>Yds</u>	Avg	Lg	TD:
9/12 at Phi	8	45	5.6	18	0	: 18	63	3.5	18	0 : 2	15	7.5	12	1 :	5	9	1.8	7	0 :		(Not v	with te	am)	:
9/19 Buf		(Injure	d Res	erve)		: 11	29	2.6	6	1: 9	36	4.0	12	0 :	5	20	4.0	12	1 :	2	6	3.0	4	0 :
9/27 at Chi		(Injure	d Res	erve)		. 7	12	1.7	11	0: 6	31	5.2	18	0 :	2	20	10.0	17	1 :		(In	active))	:
10/3 Det		(Injure	d Res	erve)		: 9	33	3.7	14	0: 9	39	4.3	8	0 :	3	20	6.7	16	0 :	0	0	0.0	0	0 :
10/10 at Was		(Injure	d Res	erve)		: 10	115	11.5	71	0: 3	12	4.0	7	0 :	4	30	7.5	15	0 :	0	0	0.0	0	0:
10/17 Mia		(Injure	d Res	erve)		: 12	53	4.4	14	0: 5	9	1.8	5	0 :	4	14	3.5	8	1 :	0	0	0.0	0	0:
10/24 Min		(Injure	d Res	erve)		: 13	58	4.5	14	1: 7	12	1.7	4	0 :	3	14	4.7	11	0 :	0	0	0.0	0	0:
10/31 at NYJ		(Injure	d Res	erve)		: 15	55	3.7	27	0:8	21	2.6	6	0 :	3	5	1.7	5	0 :		(Ir	nactive	e)	:
11/7 Dal		(Injure	d Res	erve)		: 13	42	3.2	14	1:13	50	3.8	17	0 :	5	41	8.2	27	0 :	4	5	1.3	5	0:
11/21 at Min		(Injure	d Res	erve)		: 14	28	2.0	6	0:0	0	0.0	0	0 :	3	21	7.0	15	0 :	12	37	3.1	11	0:
11/28 at Atl						:				:				:					:					:
12/5 SF						:				:				:					:					:
12/12 at Det						:				:				:					:					:
12/19 at NE						:				:				:					:					:
12/26 NYG						:				:				:					:					:
1/2 Chi						:																		
SEASON	8	45	5.6	18	0	122	488	4.0	71	3 62	225	3.6	18	1	37	194	5.2	27	3 :	18	48	2.7	11	0 :
CAREER	790	3457	4.4	66t	23	279	1114	4.0	71	7:80	271	3.4	18	3 :	162	764	4.7	35	12 :	18	48	2.7	11	0:

ADDITIONAL RUSHING:

PASSI	NG	Α	.Rodge	rs							N	1.Flynn							
		Att	Com	Pct	Yds	Sk/Yd	TD	Lg	<u>Int</u>	Rtng	Att	Com	Pct	Yds	Sk/Yd	TD	Lg	<u>Int</u>	Rtng
9/12 at	Phi	31	19	61.3	188	3/21	2	32t	2	73.1					Did Not Play				
9/19	Buf	29	19	65.5	255	0/0	2	34	0	116.3					Did Not Play				
9/27 at	Chi	45	34	75.6	316	0/0	1	28	1	92.5					Did Not Play				
10/3	Det	17	12	70.6	181	2/12	3	48	2	105.3					Did Not Play				
10/10 at	Was	46	27	58.7	293	4/23	1	35	1	75.7					Did Not Play				
10/17	Mia	33	18	54.5	313	5/30	1	86t	1	84.5					Did Not Play				
10/24	Min	34	21	61.8	295	0/0	2	45	2	84.8	1	0	0.0	0	0/0	0	0	0	39.6
10/31 at	NYJ	34	15	44.1	170	2/14	0	30	0	59.7					Did Not Play				
11/7	Dal	34	27	79.4	289	1/12	3	33	0	131.5	1	0	0.0	0	0/0	0	0	0	39.6
11/21 at	Min	31	22	71.0	301	3/23	4	47	0	141.3	1	1	100.0	5	0/0	0	5	0	87.5
11/28 at	Atl																		
12/5	SF																		
12/12 at	Det																		
12/19 at	NE																		
12/26	NYG																		
1/2	Chi																		
SEASON		334	214	64.1	2601	20/135	19	86t	9	95.7	3	1	33.3	5	0/0	0	5	0	42.4
CAREER		1470	940	63.9	11402	113/742	78	86t	30	96.9	20	10	50.0	69	1/6	0	17	1	37.3

REC	Εľ	VING	D.D	Driver	-			J.F	inley	,			G.	Jenn	ings			J.J	ones	;			D.L	.ee				J.N	lelso	n		
			No	Yds	Avg	<u>Lg</u>	TD:	No	Yds	Avg	<u>Lg</u>	TD	No	Yds	Avg	Lg	TD:	No	Yds	Avg	<u>Lg</u>	TD:	No	Yds	Avg	<u>Lg</u>	TD:	No	Yds	Avg	Lg '	<u>TD</u>
9/12	at	Phi	5	30	6.0	7	1 :	4	47	11.8	20	0	5	82	16.4	32t	1 :	2	10	5.0	7	0 :	0	0	0.0	0	0 :	1	7	7.0	7	0
9/19		Buf	4	38	9.5	13	1	4	103	25.8	34	0	: 3	36	12.0	21	0 :	3	32	10.7	30t	1:	1	-1	-1.0	-1	0 :	2	26	13.0	15	0
9/27	at	Chi	9	61	6.8	11	0	9	115	12.8	28	0	: 2	18	9.0	11	1	5	55	11.0	18	0 :	0	0	0.0	0	0:	3	20	6.7	8	0
10/3		Det	3	89	29.7	48	- 1 :	4	36	9.0	13t	1	: 2	25	12.5	17t	1	1	15	15.0	15	0 :	1	15	15.0	15	0 :	0	0	0.0	0	0
10/10	at	Was	4	58	14.5	34	0 :	0	0	0.0	0	0	: 2	22	11.0	14	0 :	4	65	16.3	35	0 :	2	22	11.0	17	1:	3	42	14.0	25	0
10/17		Mia	3	31	10.3	15	0 :		11)	nactive)		: 6	133	22.2	86t	1:	0	0	0.0	0	0 :	0	0	0.0	0	0 :	4	64	16.0	24	0
10/24		Min	0	0	0.0	0	0 :		(Injur	ed Res	erve)		6	74	12.3	24	1:	4	107	26.8	45	0 :	2	27	13.5	16	0 :	4	25	6.3	8	0
10/31	at	NYJ	0	0	0.0	0	0 :		(Injur	ed Res	erve)		: 6	81	13.5	30	0 :	0	0	0.0	0	0 :	1	5	5.0	5	0 :	5	55	11.0	19	0
11/7		Dal		(Ir	nactive)	:		(Injur	ed Res	erve)		: 7	80	11.4	33	1:	8	123	15.4	31	1:	0	0	0.0	0	0 :	4	42	10.5	27	0
11/21	at	Min	4	31	7.8	10	0 :		(Injur	ed Res	erve)		: 7	152	21.7	47	3 :	3	51	17.0	39	1:	1	0	0.0	0	0 :	3	20	6.7	8	0
11/28	at	Atl					:						:				:					÷					:					
12/5		SF					:						:				:					:					:					
12/12	at	Det											:				:					:					:					
12/19	at	NE											:									:					:					
12/26		NYG											:									:					:					
1/2		Chi											:									:					:					
SEAS	ON		32	338	10.6	48	3	21	301	14.3	34	1	46	703	15.3	86t	9	30	458	15.3	45	3 :	8	68	8.5	17	1	29	301	10.4	27	0
CARE	ER		679	9388	13.8	85t	52 :	82	1051	12.8	62t	7	292	4660	16.0	86t	37	129	1848	14.3	79t	11:	195	1870	9.6	60	17:	84	987	11.8	51	4

INDIVIDUAL STATISTICS, OFFENSE

RECEIVIN	G B	Swai	n			В.,	lacks	on			J.I	Kuhn				K.	Hall				T.C	Crabt	ree			Α.(Quarless		
	No	Yds	Avg	Lg	TD	No	Yds	Avg	Lg	TD	: <u>No</u>	Yds	Avg	Lg	TD:	No	Yds	Avg	<u>Lg</u>	TD:	No	Yds	Avg	Lg	TD:	No	Yds Avg	<u>Lg</u>	TD
9/12 at Phi	0	0	0.0	0	0	2	12	6.0	13	0	: 0	0	0.0	0	0 :	0	0	0.0	0	0 :	0	0	0.0	0	0		(Inactive	:)	
9/19 Buf	0	0	0.0	0	0	: 1	10	10.0	10	0	: 0	0	0.0	0	0 :		(Ir	nactive)	:	0	0	0.0	0	0:		(Inactive	:)	
9/27 at Chi	0	0	0.0	0	0	: 4	27	6.8	10	0	: 2	20	10.0	10	0 :	0	0	0.0	0	0 :	0	0	0.0	0	0:	0	0.0	0	0
10/3 Det	0	0	0.0	0	0	: 1	1	1.0	1	0	: 0	0	0.0	0	0 :	0	0	0.0	0	0:	0	0	0.0	0	0:	0	0.0	0	0
10/10 at Wa	0	0	0.0	0	0	: 5	25	5.0	12	0	: 2	5	2.5	4	0 :	0	0	0.0	0	0:	1	3	3.0	3	0:	4	51 12.8	21	0
10/17 Mia	0	0	0.0	0	0	: 3	29	9.7	19	0	: 0	0	0.0	0	0 :	0	0	0.0	0	0 :	1	33	33.0	33	0:	1	23 23.0	23	0
10/24 Min	0	0	0.0	0	0	: 3	46	15.3	36	0	: 0	0	0.0	0	0 :	0	0	0.0	0	0 :	0	0	0.0	0	0:	2	16 8.0	9t	1
10/31 at NY	1	12	12.0	12	0	2	17	8.5	13	0	: 0	0	0.0	0	0	0	0	0.0	0	0	0	0	0.0	0	0	0	0.0	0	0
11/7 Dal	1	2	2.0	2	0	4	26	6.5	9t	1	: 2	12	6.0	8	0	0	0	0.0	0	0	1	4	4.0	4	0		(Inactive)	
11/21 at Min	0	0	0.0	0	0	: 4	38	9.5	15	0	: 0	0	0.0	0	0 :		(Ir	nactive)	:	0	0	0.0	0	0:	1	14 14.0	14	0
11/28 at Atl						:					:				:					:					:				
12/5 SF						:					:				:					:					:				
12/12 at Det						:					:				:					:					:				
12/19 at NE						:					:				:					:					:				
12/26 NYO	ì					:					:				:					:					:				
1/2 Chi						:					:				:														
SEASON	2	14	7.0	12	0	29	231	8.0	36	1	: 6	37	6.2	10	0	0	0	0.0	0	0	3	40	13.3	33	0	8	104 13.0	23	1
CAREER	2	14	7.0	12	0	96	733	7.6	36	2	: 20	127	6.4	15	4	20	128	6.4	13	1:	3	40	13.3	33	0:	8	104 13.0	23	_1

RECEIVING	Q.	Johnson																										
	No	Yds Avg	Lg	TD:	No Yd	s Avg	Lg	TD:	No	<u>Yds</u>	Avg	Lg	TD:	No	<u>Yds</u>	Avg	Lg	TD :	No	Yds	Avg	Lg	<u>TD</u>	No	<u>Yds</u>	Avg	Lg T	īD
9/12 at Phi		(Inactive)		:				:					:											:				
9/19 Buf	1	11 11.0	11	0:				:					:															
9/27 at Chi	0	0 0.0	0	0:				:					:															
10/3 Det		(Inactive))	:				:					:															
10/10 at Was		(Inactive)		:				:					:											:				
10/17 Mia	0	0 0.0	0	0:				:					:											:				
10/24 Min		(Inactive))	:				:					:											:				
10/31 at NYJ		(Inactive)		:				:					:										:	:				
11/7 Dal	0	0 0.0	0	0:				:					:											:				
11/21 at Min	0	0.0	0	0:																								
11/28 at Atl				•																								
12/5 SF				:				:					:															
12/12 at Det				:				:					:															
12/19 at NE				:				:					:											:				
12/26 NYG				:				:					:											:				
1/2 Chi				:				:					:											:				
SEASON	1	11 11.0	11	0:				:					:											:				_
CAREER	3	15 5.0	11	0				:					:											:				

RUSHING	B.Jacks	son								J.K	(uhr	1								A.I	Rodge	ers							
	First Ha	alf			Se	cond	d Hal	f		Fir	st H	alf			Se	con	d Hal	lf		Fir	st Ha	lf			Se	con	d Ha	lf	
	No Yds	Avg	Lg	<u>TD</u>	No	<u>Yds</u>	Avg	Lg	TD:	No	Yds	Avg	Lg	TD	No	<u>Yds</u>	Avg	Lg	TD:	<u>No</u>	Yds A	vg	Lg	TD	No	Yds	Avg	Lg	TD
9/12 at Phi	4 9	2.3	5	0	14	54	3.9	18	0:	0	0	0.0	Ō	0	2	15	7.5	12	1:	2	12	6.0	7	0	3	-3	-1.0	0	0
9/19 Buf	9 26	2.9	6	1	2	3	1.5	0	0:	3	9	3.0	4	0	6	27	4.5	12	0 :	1	12 1	2.0	12	0	4	8	2.0	9t	1
9/27 at Chi	3 -3	-1.0	2	0	4	15	3.8	11	0 :	4	11	2.8	7	0	2	20	10.0	18	0:	0	0	0.0	0	0	2	20	10.0	17	1
10/3 Det	5 20	4.0	11	0	4	13	3.3	14	0 :	2	5	2.5	4	0	7	34	4.9	8	0 :	1	5	5.0	5	0	2	15	7.5	16	0
10/10 at Was	3 74	24.7	71	0	7	41	5.9	15	0:	2	5	2.5	5	0	1	7	7.0	7	0 :	1	0	0.0	0	0	3	30	10.0	15	0
10/17 Mia	6 32	5.3	14	0	6	21	3.5	7	0 :	2	8	4.0	5	0	3	1	0.3	1	0:	2	5	2.5	6	0	2	9	4.5	8	1
10/24 Min	7 31	4.4	14	1	6	27	4.5	11	0:	1	-1	-1.0	-1	0	6	13	2.2	4	0:	1	11 1	1.0	11	0	2	3	1.5	4	0
10/31 at NYJ	8 45	5.6	27	0	7	10	1.4	8	0:	2	7	3.5	4	0	6	14	2.3	6	0 :	1	-1 -	1.0	-1	0	2	6	3.0	5	0
11/7 Dal	8 18	2.3	7	1	5	24	4.8	14	0 :	7	33	4.7	17	0	6	17	2.8	5	0:	4	43 1	8.0	27	0	1	-2	-2.0	-2	0
11/21 at Min	6 21	3.5	6	0	8	7	0.9	4	0 :	0	0	0.0	0	0	0	0	0.0	0	0:	1	5	5.0	5	0	2	16	8.0	15	0
11/28 at Atl									:										:										
12/5 SF									:										:										
12/12 at Det									:										:										
12/19 at NE									:										:										
12/26 NYG									:										:										
1/2 Chi									:										:										
SEASON	59 273	4.6	71	3	63	215	3.4	18	0	23	77	3.3	17	0	39	148	3.8	18	1	14	92	6.6	27	0	23	102	4.4	17	3

INDIVIDUAL STATISTICS, OFFENSE

PASSING	A	A.Rodg	gers																							
		First H		Vdo	er/v4	TD	١٨	Int	Dina	. :	Δ.	Seco			Vda	Sk/Y	. T	n	۱a	Int	Din	~				
9/12 at Phi	22	<u>Com</u> 16	Pct 72.7	129	3/21	1	<u>Lg</u> 16	1	83.3	:		9	<u>3</u>	94.6	<u>Yds</u> 59	0/	0	<u>D</u>	Lg 32t	<u>Int</u>	54.	.6				
9/19 Buf 9/27 at Chi	16 23	8 15	50.0 65.2	110 172	0/0	1	34 28	0	72.4 84.0		1 2	2	11 19	84.6 86.4	145 144	0/ 0/	0	0	30t 20	0	152 93	.9				
10/3 Det 10/10 at Was	9 25	8 14	88.9 56.0	131 152	1/7 1/4	3 1	48 35	0	158.3 87.4		2	8 1	4 13	50.0 61.9	50 141	1/ 3/1		0	15 34	2 1	30. 61.					
10/17 Mia 10/24 Min	13 21	7 13	53.8 61.9	169 227	2/17 0/0	1 1	86t 45	0 2	124.7 75.0		2		11 8	55.0 61.5	144 68	3/1 0/		0 1	24 17	1	57. 100.					
10/31 at NYJ 11/7 Dal	21 18	7 16	33.3 88.9	85 174	2/14 1/12	0	30 33	0	46.7 144.0	•	1 1	3	8 11	61.5 68.8	85 115	0, 0,	0	0	19 27	0	80	.6				
11/21 at Min	22	14	63.6	188	2/15		47	0	121.0			9	8	88.9	113	1/		2	46t	0	158					
11/28 at Atl 12/5 SF																										
12/12 at Det 12/19 at NE																										
12/26 NYG 1/2 Chi																										
SEASON	190	118	62.1	1537	12/90	12	86t	4	99.8		14	4	96	66.7	1064	8/4	5	7	46t	5	90.	.2				
<u>PASSING</u>		/I.Flyn: irst H										Seco	and I	Half												
0/40 -t Db:	<u>Att</u>				Sk/Yd		<u>Lg</u>	<u>Int</u>	Rtng		At		om om	Pct	<u>Yds</u>	Sk/Y		<u>D</u>	<u>Lg</u>	<u>Int</u>	Rtn	g				
9/12 at Phi 9/19 Buf				(C	oid Not P oid Not P	lay)										(Did Not (Did Not	Play)									
9/27 at Chi 10/3 Det				,)id Not P)id Not P	,										(Did Not (Did Not										
10/10 at Was 10/17 Mia					oid Not P Oid Not P					•						(Did Not (Did Not										
10/24 Min 10/31 at NYJ	1	0	0.0	Ò	0/0 Oid Not P	0	0	0	39.6)	0	0.0	0	O/ (Did Not	0	0	0	0	0.	.0				
11/7 Dal 11/21 at Min	0	0	0.0	0	0/0 0/0	0	0	0	0.0			1	0 1	0.0	0 5	0/ 0/	0	0	0 5	0	39. 87.					
11/28 at Atl	U	O	0.0	U	0/0	U	U	U	0.0	•				100.0	3	0/	O	U	3	U	07.	.0				
12/5 SF 12/12 at Det										•																
12/19 at NE 12/26 NYG										•																
1/2 Chi SEASON	1	0	0.0	0	0/0	0	0	0	39.6			2	1	50.0	5	0/0)	0	5	0	56.	3				_
RECEIVING										inley							.Jen		_							
RECEIVING	G D.Dri First I No Yds	Half	<u>Lg</u>		Secon			TD	Fire	inley st Half Yds Avg	Lg TI			d Hal Avg			rst F	lalf		_g :	<u>TD</u> !			d Ha Avg		<u>TD</u>
9/12 at Phi	First I	Half s <u>Avg</u> 3 5.8	7	<u>TD 1</u>	No Yds 7	Avg 7.0	Lg 0	0	Firs No 3	st Half Yds Avg 27 9.0	14 (<u>No</u>	<u>Yds</u> 20	<u>Avg</u> 20.0	Lg 20	F TD : No 0 : 4	rst F Yds 50	lalf <u>Av</u> 12	g <u>l</u> .5	16	0	<u>No</u> 1	Yds 32	Avg 32.0	<u>Lg</u> 32t	1
9/12 at Phi 9/19 Buf 9/27 at Chi	First I No Yds 4 23 3 31 3 23	Half S Avg 3 5.8 1 10.3 3 7.7	7 13 10	TD 1 1 0 0	No Yds 1 7 1 7 6 38	7.0 7.0 7.0 6.3	Lg 0 7t 11	0 1 0	First No 3 2 4	st Half Yds Avg 27 9.0 66 33.0 68 17.0	14 (34 (28 (No 1 2 5	Yds 20 37 47	Avg 20.0 18.5 9.4	Lg 20 22 20	F TD : No 0 : 4 0 : 1 0 : 2	rst F Yds 50 -2 18	12. 12. -2. 9.	g <u>l</u> .5 .0 .0	16 -2 11	0 0 1	No 1 1 2 0	32 38 0	Avg 32.0 19.0 0.0	Lg 32t 21 0	1 0 0
9/12 at Phi 9/19 Buf 9/27 at Chi 10/3 Det 10/10 at Was	First I No Yds 4 23 3 31 3 23 2 77 1 14	Half Avg 5.8 1.0.3 3.7.7 7.38.5 1.14.0	7 13 10 48 14	TD ! 1 0 0 1 0	No Yds 1 7 1 7 6 38 1 12 3 44	7.0 7.0 6.3 12.0 14.7	Lg 0 7t 11 12 34	0 1 0 0 0	First No. 3 2 4 4 4 0	st Half Yds Avg 27 9.0 66 33.0	14 (34 (28 (13t 1 0 (No 1 2 5 0 0	Yds 20 37	Avg 20.0 18.5	Lg 20 22	F No 0 4 0 1 0 2 0 1 0 1 0 1	50 -2 18 17 8	12. 12. -2. 9. 17. 8.	19 <u>1</u> .5 .0 .0 .0 .0 .1 .0	16 -2 11 7t 8	0 0 1 1 0	No 1 2 0 1 1	32 38 0 8 14	Avg 32.0 19.0 0.0 8.0 14.0	Lg 32t 21 0 8 14	1 0 0 0 0
9/12 at Phi 9/19 Buf 9/27 at Chi 10/3 Det 10/10 at Was 10/17 Mia 10/24 Min	First I No Yds 4 23 3 31 3 23 2 77 1 14 1 8 0 0	Half 5 Avg 8 5.8 1 10.3 8 7.7 7 38.5 1 14.0 8 8.0 0 0.0	7 13 10 48 14 8 0	TD 1 0 0 1 0 0 0	No Yds 1 7 1 7 6 38 1 12 3 44 2 23 0 0	7.0 7.0 6.3 12.0 14.7 11.5 0.0	Lg 0 7t 11 12	0 1 0 0	First No. 3 2 4 4 4 0	st Half Yds Avg 27 9.0 66 33.0 68 17.0 36 9.0	14 (34 (28 (13t 1 0 ((In	No 1 2 5 0 0 active)	Yds 20 37 47 0 0	Avg 20.0 18.5 9.4 0.0	Lg 20 22 20 0	F TD No 0 4 0 1 0 2 0 1 0 1 0 1	745 50 -2 18 17 8 95 40	12. -2. 9. 17. 8. 47. 13.	19 1 .5 .0 .0 .0 .1 .0 .5 .8 .3 .4	16 -2 11 7t 8 6t 24	0 0 1 1 0 1	No 1 2 0 1 1 4 3	32 38 0 8 14 38 34	Avg 32.0 19.0 0.0 8.0 14.0 9.5 11.3	32t 21 0 8 14 20 15	1 0 0 0 0 0
9/12 at Phi 9/19 Buf 9/27 at Chi 10/3 Det 10/10 at Was 10/17 Mia 10/24 Min 10/31 at NYJ 11/7 Dal	First I No Yds 4 23 3 31 3 23 2 77 1 14 1 8 0 0 0 0	Half S Avg B 5.8 I 10.3 B 7.7 7 38.5 I 14.0 B 8.0 O 0.0 O 0.0	7 13 10 48 14 8 0	TD 1 0 0 1 0 0 0 0 0 0 0 0 0 (Inactir	No Yds 1 7 1 7 6 38 1 12 3 44 2 23 0 0 0 0 ve)	7.0 7.0 6.3 12.0 14.7 11.5 0.0 0.0	Lg 0 7t 11 12 34 15 0	0 1 0 0 0 0 0	First No. 3 2 4 4 4 0	st Half Yds Avg 27 9.0 66 33.0 68 17.0 36 9.0	14 (28 (28 (31)) (31) (31) (31) (31) (31) (31) (31	No 1 2 5 0 0 active) d Reser d Reser	Yds 20 37 47 0 0 ve) ve)	Avg 20.0 18.5 9.4 0.0	Lg 20 22 20 0	F TD No 0 4 0 1 0 2 0 1 0 1 0 1 3	50 -2 18 17 8 95 40 48 54	12. -2. 9. 17. 8. 47. 13. 16. 13.	g <u>l</u> .5.5 .0 .0 .0 1 .0 .5 8 .3 .4 .0 .5 .5 .5	16 -2 11 7t 8 6t 24 30	0 0 1 1 0 1 0 0	No 1 1 2 0 1 1 4 3 3	7ds 32 38 0 8 14 38 34 33 26	Avg 32.0 19.0 0.0 8.0 14.0 9.5 11.3 11.0 8.7	Lg 32t 21 0 8 14 20 15 11 13	1 0 0 0 0 0 1 0
9/12 at Phi 9/19 Buf 9/27 at Chi 10/3 Det 10/10 at Was 10/17 Mia 10/24 Min 10/31 at NYJ	First I No Yds 4 23 3 31 3 23 2 77 1 14 1 8 0 0	Half S Avg B 5.8 I 10.3 B 7.7 7 38.5 I 14.0 B 8.0 O 0.0 O 0.0	7 13 10 48 14 8 0	TD 1 1 0 0 1 0 0 0 0 0	No Yds 1 7 1 7 6 38 1 12 3 44 2 23 0 0 0 0	7.0 7.0 6.3 12.0 14.7 11.5 0.0 0.0	Lg 0 7t 11 12 34 15	0 1 0 0 0	First No. 3 2 4 4 4 0	st Half Yds Avg 27 9.0 66 33.0 68 17.0 36 9.0	14 (28 (28 (31)) (31) (31) (31) (31) (31) (31) (31	No 1 2 5 0 0 active) d Reser	Yds 20 37 47 0 0 ve) ve)	Avg 20.0 18.5 9.4 0.0	Lg 20 22 20 0	F TD No 0 4 0 1 0 2 0 1 0 1 2 3	50 -2 18 17 8 95 40 48 54	12. -2. 9. 17. 8. 47. 13.	g <u>l</u> .5.5 .0 .0 .0 1 .0 .5 8 .3 .4 .0 .5 .5 .5	16 -2 11 7t 8 6t 24	0 0 1 1 0 1 0	No 1 1 2 0 1 1 4 3 3	7ds 32 38 0 8 14 38 34 33 26	Avg 32.0 19.0 0.0 8.0 14.0 9.5 11.3 11.0	21 21 0 8 14 20 15	1 0 0 0 0 0 0
9/12 at Phi 9/19 Buf 9/27 at Chi 10/3 Det 10/10 at Was 10/17 Mia 10/24 Min 10/31 at NYJ 11/7 Dal 11/21 at Min 11/28 at Atl 12/5 SF	First I No Yds 4 23 3 31 3 23 2 77 1 14 1 8 0 0 0 0	Half S Avg B 5.8 I 10.3 B 7.7 7 38.5 I 14.0 B 8.0 O 0.0 O 0.0	7 13 10 48 14 8 0	TD 1 0 0 1 0 0 0 0 0 0 0 0 0 (Inactir	No Yds 1 7 1 7 6 38 1 12 3 44 2 23 0 0 0 0 ve)	7.0 7.0 6.3 12.0 14.7 11.5 0.0 0.0	Lg 0 7t 11 12 34 15 0	0 1 0 0 0 0 0	First No. 3 2 4 4 4 0	st Half Yds Avg 27 9.0 66 33.0 68 17.0 36 9.0	14 (28 (28 (31)) (31) (31) (31) (31) (31) (31) (31	No 1 2 5 0 0 active) d Reser d Reser	Yds 20 37 47 0 0 ve) ve)	Avg 20.0 18.5 9.4 0.0	Lg 20 22 20 0	F TD No 0 4 0 1 0 2 0 1 0 1 0 1 3	50 -2 18 17 8 95 40 48 54	12. -2. 9. 17. 8. 47. 13. 16. 13.	g <u>l</u> .5.5 .0 .0 .0 1 .0 .5 8 .3 .4 .0 .5 .5 .5	16 -2 11 7t 8 6t 24 30	0 0 1 1 0 1 0 0	No 1 1 2 0 1 1 4 3 3	7ds 32 38 0 8 14 38 34 33 26	Avg 32.0 19.0 0.0 8.0 14.0 9.5 11.3 11.0 8.7	Lg 32t 21 0 8 14 20 15 11 13	1 0 0 0 0 0 1 0
9/12 at Phi 9/19 Buf 9/27 at Chi 10/3 Dt Was 10/10 at Was 10/17 Mia 10/24 Min 10/31 at NYJ 11/7 Dal 11/21 at Min 11/28 at Atl 12/5 SF 12/12 at Det 12/19 at NE	First I No Yds 4 23 3 31 3 23 2 77 1 14 1 8 0 0 0 0	Half S Avg B 5.8 I 10.3 B 7.7 7 38.5 I 14.0 B 8.0 O 0.0 O 0.0	7 13 10 48 14 8 0	TD 1 0 0 1 0 0 0 0 0 0 0 0 0 (Inactir	No Yds 1 7 1 7 6 38 1 12 3 44 2 23 0 0 0 0 ve)	7.0 7.0 6.3 12.0 14.7 11.5 0.0 0.0	Lg 0 7t 11 12 34 15 0	0 1 0 0 0 0 0	First No. 3 2 4 4 4 0	st Half Yds Avg 27 9.0 66 33.0 68 17.0 36 9.0	14 (28 (28 (31)) (31) (31) (31) (31) (31) (31) (31	No 1 2 5 0 0 active) d Reser d Reser	Yds 20 37 47 0 0 ve) ve)	Avg 20.0 18.5 9.4 0.0	Lg 20 22 20 0	F TD No 0 4 0 1 0 2 0 1 0 1 0 1 3	50 -2 18 17 8 95 40 48 54	12. -2. 9. 17. 8. 47. 13. 16. 13.	g <u>l</u> .5.5 .0 .0 .0 1 .0 .5 8 .3 .4 .0 .5 .5 .5	16 -2 11 7t 8 6t 24 30	0 0 1 1 0 1 0 0	No 1 1 2 0 1 1 4 3 3	7ds 32 38 0 8 14 38 34 33 26	Avg 32.0 19.0 0.0 8.0 14.0 9.5 11.3 11.0 8.7	Lg 32t 21 0 8 14 20 15 11 13	1 0 0 0 0 0 1 0
9/12 at Phi 9/19 Buf 9/27 at Chi 10/3 Det 10/10 at Was 10/17 Mia 10/24 Min 10/31 at Nal 11/21 at Min 11/28 at Atl 12/5 SF 12/12 at Det 12/19 at NE 12/26 NYG 1/2 Chi	First I No Yds 4 23 3 31 3 22 7 71 1 14 1 8 0 0 0 0 3 23	Half S Avg B 5.8 I 10.3 B 7.7 7 38.5 I 14.0 D 0.0 D 7.7 B 7.7 B 7.7 B 7.7	7 13 10 48 14 8 0 0	TD 1 0 0 1 0 0 0 0 0 (Inacti	No Yds 1 7 1 7 6 38 1 12 3 44 2 23 0 0 0 0 0 ve) 1 8	7.0 7.0 6.3 12.0 14.7 11.5 0.0 0.0	Lg 0 7t 11 12 344 15 0 0	0 1 0 0 0 0 0 0	Firs No 3 2 4 4 0 0	st Half Yds Avg 27 9.0 66 33.0 68 17.0 36 9.0 0 0.0	14 (28 (28 (28 (28 (28 (28 (28 (28 (28 (28	No 1 2 5 0 0 active) d Reser d Reser d Reser	Yds 20 37 47 0 0 vve) vve) vve)	Avg 20.0 18.5 9.4 0.0 0.0	20 22 20 0 0	FTD No 4 0 4 0 1 0 2 0 1 0 1 2 3 3 3 4 4	748 F Yds 500 -22 188 177 8 8 95 400 488 544 71	122. 9. 17. 8. 47. 13. 16. 13. 23.	1 1 2 3 4 5 5 5 5 6 6 6 6 7 6 7 7 6 7 7 7 7 7 7 7 7 7 7	16 -2 11 7t 8 66t 224 330 333 47	0 0 1 1 0 1 0 0 1 1	No 1 1 2 0 1 1 4 3 3 3 4	Yds 32 38 0 8 14 38 34 33 26 81	Avg 32.0 19.0 0.0 8.0 14.0 9.5 11.3 11.0 8.7 20.3	21 0 8 14 20 15 11 13 46t	1 0 0 0 0 1 0 0 2
9/12 at Phi 9/19 Buf 9/27 at Chi 10/3 Det 10/10 at Was 10/17 Mia 10/24 Min 10/31 at NYJ 11/7 Dal 11/21 at Min 11/28 at Atl 12/5 SF 12/12 at Det 12/19 at NE 12/26 NYG	First I No Yds 4 23 3 31 3 23 2 77 1 14 1 8 0 0 0 0 3 23 17 198	Half 5 Avg 8 5.8 1 10.3 8 7.7 7 38.5 8 14.0 9 0.0 9 0.0 9 7.7	7 13 10 48 14 8 0	TD 1 0 0 1 0 0 0 0 0 (Inacti	No Yds 1 7 1 7 6 38 1 12 3 44 2 23 0 0 0 0 ve)	7.0 7.0 6.3 12.0 14.7 11.5 0.0 0.0	Lg 0 7t 11 12 344 15 0 0	0 1 0 0 0 0 0 0	First No 3 2 4 4 0 0	st Half Yds Avg 27 9.0 66 33.0 68 17.0 36 9.0	14 (28 (28 (31)) (31) (31) (31) (31) (31) (31) (31	No 1 2 5 0 0 active) d Reser d Reser d Reser	Yds 20 37 47 0 0 vve) vve) vve)	Avg 20.0 18.5 9.4 0.0	20 22 20 0 0	FTD No 0 4 0 1 1 0 2 0 1 1 0 3 3 3 3 4 4 3 3	748 F Yds 500 -22 188 177 8 8 95 400 488 544 71	122. 9. 17. 8. 47. 13. 16. 13. 23.	gg I 1.5.5	16 -2 11 7t 8 66t 224 330 333 47	0 0 1 1 0 1 0 0 1 1	No 1 1 2 0 1 1 4 3 3 3 4	Yds 32 38 0 8 14 38 34 33 26 81	Avg 32.0 19.0 0.0 8.0 14.0 9.5 11.3 11.0 8.7	21 0 8 14 20 15 11 13 46t	1 0 0 0 0 0 1 0
9/12 at Phi 9/19 Buf 9/27 at Chi 10/3 Det 10/10 at Was 10/17 Mia 10/24 Min 10/31 at NYJ 11/7 Dal 11/21 at Min 11/28 at Atl 12/5 SF 12/12 at Det 12/19 at NE 12/26 NYG 1/2 Chi	First I No Yds 4 23 3 31 33 23 2 77 1 1 1 8 0 0 0 0 0 3 23 4 1 7 1 195	Half	7 13 10 48 14 8 0 0	TD 1 1 0 0 0 1 0 0 0 0 ((Inacti	No Yds 1 7 1 7 6 38 1 12 3 44 2 23 0 0 0 0 0 ve) 1 8 Secon	7.0 7.0 6.3 12.0 14.7 11.5 0.0 0.0 8.0	Lg 0 7t 11 12 34 15 0 0 8	0 1 0 0 0 0 0 0 0 0 0 0 0 0 0 0 0 0 0 0	First No. 3 3 2 4 4 4 0 0 5 5 5 5 5 5 5 5 5 5 5 5 5 5 5	st Half Yds Avg 27 9.0 66 33.0 68 17.0 36 9.0 0 0.0	14 (28 (134 (14 (14 (14 (14 (14 (14 (14 (14 (14 (1	No No 1 2 5 5 0 0 0 0 0 1 1 Reserved 1 Reser	Yds 20 37 47 0 0 vve) vve) vve) vve)	Avg 20.0 18.5 9.4 0.0 0.0	20 22 20 0 0	FTD No 0 4 0 1 1 0 2 0 1 1 0 3 3 3 4 4 3 3 5 6 6 6 6 6 6 6 6 6 6 6 6 6 6 6 6 6	rst F Yds 50 -2 18 17 8 95 40 48 54 71 399 Jack Fried	122. 9. 17. 8. 47. 13. 16. 13. 23.	g I	16 -2 111 7t 8 66t 24 30 333 447	0 0 1 1 1 0 0 0 1 1 1	No 1 2 0 1 1 4 3 3 3 4 4 See	Yds 32 38 0 8 14 38 34 33 26 81	Avg 32.0 19.0 0.0 8.0 14.0 9.5 11.3 11.0 8.7 20.3	Lg 32t 21 0 8 14 20 15 11 13 46t	1 0 0 0 0 0 0 1 0 0 0 2 2
9/12 at Phi 9/19 Buf 9/27 at Chi 10/3 Det 10/10 at Was 10/17 Mia 10/24 Min 10/31 at NYJ 11/7 Dal 11/21 at Min 11/28 at Atl 12/5 SF 12/12 at Det 12/19 at NE 12/26 NYG 1/2 Chi SEASON RECEIVING	First I No Yds 4 23 3 31 3 23 2 71 1 14 1 8 0 0 0 3 2 3 Tr 198 G J.Jon First I No Yds 2 10 No Yds 2 10 No Yds 2 10	Half S Avg 3 5.8 1 10.3 3 5.8 1 10.3 3 7.7 7 38.5 4 14.0 3 8.0 0 0.0 0 0.0 3 7.7 Half S Avg 0 5.0	7 13 10 48 14 8 0 0 10	TD ! 1 0 0 0 0 0 0 (Inactir 0)	No Yds 1 7 1 7 6 38 1 12 3 44 2 23 0 0 0 0 0 ve) 1 8 Secon No Yds 0 0 0 0	9.3 Avg 7.0 6.3 12.0 0.0 0.0 8.0	Lg 0 7t 11 12 34 15 0 0 8 8 4 4 4 4 4 4 4 4 4 4 4 4 4 4 4 4	0 1 0 0 0 0 0 0 0 0	First No. 3	st Half Yds Avg 27 9.0 66 33.0 68 17.0 36 9.0 0 0.0 197 15.2 lelson st Half Yds Avg 7 7.0	14 (28 (28 (28 (28 (28 (28 (28 (28 (28 (28	No 1 2 5 6 6 6 6 6 6 6 6 6	Yds 20 37 47 0 0 0 vve) vve) vve) 104	Avg 20.0 18.5 9.4 0.0 0.0 13.0 4 Hall Avg 0.0	20 22 20 0 0 0	FTD No. 22 0 11 0 22 33 34 43 38 44 58 68 68 68 68 68 68 68 68 68 68 68 68 68	399 399 Jacl irst H Yds 50 -2 18 17 8 95 40 48 54 71	16. 16. 17. 18. 47. 13. 16. 13. 23. 16. 13. 23.	g !	16 -2 111 7t 8 6t 24 330 333 47	0 0 1 1 0 0 0 1 1 1	No 1 2 0 1 1 4 3 3 3 4 4 222 :	Yds 32 38 0 8 14 38 34 33 26 81	Avg 32.0 19.0 0.0 8.0 9.5 11.3 11.0 8.7 20.3 13.8 d Ha Avg 0.0	Lg 32t 21 0 8 14 20 15 11 13 46t 46t	1 0 0 0 0 0 1 0 0 0 2
9/12 at Phi 9/19 Buf 9/27 at Chi 10/3 Det 10/10 at Was 10/17 Mia 10/24 Min 10/31 at NYJ 11/7 Dal 11/21 at Min 11/28 at Atl 12/5 SF 12/12 at Det 12/19 at NE 12/26 NYG 1/2 Chi SEASON RECEIVING	First I No Yds 3 3 3 3 3 3 3 3 3 3 3 3 3 3 3 3 3 3 3	Half S Avg 3 5.8 1 10.3 3 5.8 1 10.3 3 8.0 0 0.0 0 0.0 3 7.7 Design Avg S Avg	7 13 10 48 14 8 0 0 10	TD ! 1 0 0 0 0 0 ((Inactir 0	No Yds 1 7 1 7 6 38 1 12 3 44 2 23 0 0 0 0 0 ve) 1 8 Secon No Yds 0 0 0 0	7.0 7.0 7.0 6.3 12.0 14.7 11.5 0.0 0.0 8.0 9.3 d Hal Avg 0.0 14.0	Lg 0 7t 11 12 34 15 0 0 8 8	0 1 0 0 0 0 0 0 0 0	First No. 13	st Half Yds Avg 27 9.0 66 33.0 68 17.0 36 9.0 0 0.0 197 15.2 elson st Half Yds Avg 7 7.0 0 0.0 0 0.0	14 (1) 34 (2) 28 (1) 13t 1 1 0 (1) (1) (1) (1) (1) (1) (1) (1) (1) (1)	No	Yds 20 37 47 0 0 0 vve) vve) vve) 104	20.0 18.5 9.4 0.0 0.0 0.0 13.0 d Hal Avg 0.0 13.0 6.7	20 22 20 0 0 0	FTD No 22 33 33 44 33 34 45 55 56 56 56 56 56 56 56 56 56 56 56 56	Yds Yds S Yds S Yds S Yds S Yds S Yds S Yds Yds Yds T Yds	14alf Av 12. -2. 9. 17. 8. 47. 13. 16. 13. 23. 16. 13. 23.	g ! .5.5 .0.0 .0.0 .1 .0.0 .0.0 .0 .0 .0 .0 .0 .0 .0 .0 .0 .0	16 -2 111 7t 8 6t 24 330 333 47	0 0 1 1 1 0 0 0 1 1 1	No 1 2 0 1 1 4 3 3 3 4 4 See No 1	7ds 32 38 0 8 14 38 34 33 26 81	Avg 32.0 19.0 0.0 8.0 14.0 9.5 11.3 11.0 8.7 20.3	Lg 32t 21 0 8 14 20 15 11 13 46t	1 0 0 0 0 0 1 0 0 2 2
9/12 at Phi 9/19 Buf 9/27 at Chi 10/3 Det 10/10 at Was 10/17 Mia 10/24 Min 10/31 at NYJ 11/7 Dal 11/21 at Min 11/28 at Atl 12/5 SF 12/12 at Det 12/19 at NE 12/26 NYG 1/2 Chi SEASON RECEIVING	First I No Yds 4 23 3 31 3 23 2 77 1 14 1 8 0 0 3 23 17 198 G J.Jon First I No Yds 2 10 1 4 2 26 2 26	Half S Avg 3 5.8 1 10.3 3 7.7 38.5 4 14.0 3 8.0 0 0.0 0 0.0 3 7.7 Hes Half S Avg 0 5.0 4 4.0	7 13 10 48 14 8 0 0 10	TD ! 1 0 0 0 0 0 0 0 0 0 0 0 0 0 0 0 0 0 0	No Yds 1 7 1 7 6 38 1 12 3 44 2 23 0 0 0 0 0 ve) 1 8 Secon No Yds 0 2 28 3 29	9.3 Avg 7.0 6.3 12.0 14.7 11.5 0.0 0.0 8.0 4 Hal Avg 0.0 14.0 9.4 15.0	Lg 0 7t 11 12 34 15 0 0 8 8 4 4 4 4 4 4 4 4 4 4 4 4 4 4 4 4	0 1 0 0 0 0 0 0 0 0 0 0	First No. 13 2 4 4 0 13 J.N First No. 1 0 0 0 0 0 0 0 0	st Half Yds Avg 27 9.0 66 33.0 68 17.0 36 9.0 0 0.0 197 15.2 lelson st Half Yds Avg 7 7.0 0 0.0	14 0 28 0 13t 1 0 (Injure (Injure (Injure 1 1 1 1 1 1 1 1 1 1 1 1 1 1 1 1 1 1 1	No	Yds 20 37 47 0 0 vve) vve) vve) vve) vve) 0 26 20 0	Avg 20.0 18.5 9.4 0.0 0.0 13.0	20 22 20 0 0 0	FTD No 0 2 0 1 0 2 0 3 3 3 4 4 5 6 7 7 8 8 8 7 7 7 8 7 8 8 7 8 7 8 8 8 8	399 399 Jacl irst H Yds 50 -2 18 177 8 95 40 48 54 71 399 Jacl irst H Yds 12 0 17 1	122. 9. 17. 13. 16. 13. 23. 16. 18. 6. 0. 8. 1.	g ! .5.5 .0 .0 .0 .1 .0 .5 .5 .6 8 m	166 -2 111 7t 8 6t 6t 24 33 33 347	0 0 1 1 1 0 0 0 1 1 1	No \(\) 1 2 0 1 1 4 3 3 3 4 4 \(\) 222 : See \(\) No \(\) 0 1	Yds 32 38 0 8 14 38 34 33 26 81	Avg 32.0 19.0 0.0 8.0 9.5 11.3 11.0 8.7 20.3 13.8 d Ha Avg 0.0 10.0	Lg 32t 21 0 8 14 20 15 11 13 46t 46t	1 0 0 0 0 0 1 0 0 2 2
9/12 at Phi 9/19 Buf 9/27 at Chi 10/3 Det 10/10 at Was 10/17 Mia 10/24 Min 10/31 at NJ 11/7 Dal 11/21 at Min 11/28 at Atl 12/5 SF 12/12 at Det 12/19 at NE 12/26 NYG 1/2 Chi SEASON RECEIVING 9/12 at Phi 9/19 Buf 9/27 at Chi 10/3 Det 10/10 at Was 10/17 Mia	First I No Yds 4 23 3 31 3 22 7 1 14 1 8 0 0 0 3 23 17 199 G J.Jon First I No Yds 2 10 1 4 2 26 2 26 4 65 0 0 0	Half S Avg 3 5.8 1 10.3 3 5.8 1 10.3 3 5.8 1 14.0 3 8.0 0 0.0 0 0.0 3 7.7 Hes Half S Avg 0 5.0 4 4.0 6 13.0 6 13.0 6 16.3 0 0.0	7 13 10 48 14 8 0 0 10 10 48 14 8 0 0 10	TD ! 1 0 0 0 0 0 0 0 0 0 0 0 0 0 0 0 0 0 0	No Yds 1 7 1 7 6 38 1 12 3 44 2 23 0 0 0 0 0 ve) 1 8 Secon No Yds 0 0 2 28 3 29 1 15 0 0 0 0 0 0 0	9.3 d Hal Avg 0.0 9.3 4.7 9.3 Avg 0.0 14.0 9.4 15.0 0.0 0.0	Lg 0 7t 11 12 34 15 0 0 0 88	0 1 0 0 0 0 0 0 0 0 0 0 0 0 0 0 0 0 0 0	First No. 3	st Half Yds Avg 27 9.0 66 33.0 68 17.0 36 9.0 0 0.0 197 15.2 lelson st Half Yds Avg 7 7.0 0 0.0 0 0.0 0 0.0 17 8.5 0 0.0	14 0 28 0 13t 1 0 0 (Injure (Injure (Injure 1 0 0 0 0 0 0 0 0 0 0 0 0 0 0 0 0 0 0	No 1 2 5 6 6 6 6 6 6 6 6 6	Yds 20 37 47 0 0 0 vve) vve) vve) 104 2 con Yds 26 20 0 25 64	20.0 18.5 9.4 0.0 0.0 0.0 13.0 4 Hall 20.0 13.0 6.7 0.0 25.0 16.0	22 20 22 20 0 0 0 0 15 8 0 0 25 24	FTD No 0 24 0 11 0 2 0 33 34 43 38 6 8 FTD No 0 2 0 0 2 0 1 0 1 0 2 0 2 0 2 0 1 0 2 0 2 0 2	399 Jacl irst H Yds 50 -2 188 17 8 95 40 48 54 71 399 Jacl irst H Yds 12 0 17 1 9 10	14	g ! .50 .0 .0 .1	16 -2 11 7t 8 66t 224 330 333 47	0 0 1 1 1 0 0 1 1 1 0 0 1 1 1	No 1 2 0 1 1 4 3 3 3 3 4 4 See No 1 2 0 3 1	Yds 32 38 0 8 14 38 34 33 26 81 304 Cone Yds 0 10 0 16 19	Avg 32.0 19.0 0.0 0.0 14.0 9.5 11.3 11.0 20.3 13.8 d Ha Avg 0.0 10.0 5.0 0.0 0.0 19.5	21 0 8 14 200 15 11 13 46t 46t 46t 46t 19 10 7 0 12 19	1 0 0 0 0 0 1 0 0 2 2 TD 0 0 0 0 0 0 0 0 0 0 0 0 0 0 0 0 0 0 0
9/12 at Phi 9/19 Buf 9/27 at Chi 10/3 Det 10/10 at Was 10/17 Mia 10/24 Min 10/31 at NYJ 11/7 Dal 11//21 at Min 11/28 at Atl 12/5 SF 12/12 at Det 12/19 at NE 12/26 NYG 1/2 Chi SEASON RECEIVING 9/12 at Phi 9/19 Buf 9/27 at Chi 10/3 Det 10/10 at Was 10/17 Mia 10/24 Min 10/24 Min 10/31 at NYJ	First I No Yds 4 23 3 31 32 32 32 32 32 32 32 32 32 32 32 32 32	Half S Avg 3 5.8 1 10.3 3 7.7 38.5 4 14.0 3 8.0 0 0.0 0 0.0 3 7.7 Hes Half S Avg 6 13.0 6 13.0 6 13.0 6 13.0 6 13.0 6 13.0 7 30.0 7 30.0 7 30.0 7 30.0	7 13 10 48 14 8 0 0 10 10 48 14 8 0 0 10	TD ! 1 0 0 0 0 0 0 0 0 0 0 0 0 0 0 0 0 0 0	No Yds 1 7 6 38 1 12 3 44 2 23 0 0 0 0 0 ve) 1 8 Secon No Yds 3 29 1 15 0 0 0 1 17 0 0	9.3 d Hal Avg 0.0 9.4 15.0 0.0 14.7 17.0 8.0	34 15 0 34 15 0 0 30 14 15 0 30 14 15 0 17 0	1 TD 0 0 0 0 0 0 0 0 0 0 0 0 0	First No. 3	st Half Yds Avg 27 9.0 66 33.0 68 17.0 36 9.0 0 0.0 197 15.2 elson st Half Yds Avg 7 7.0 0 0.0 0 0.0 0 0.0 17 8.5 0 0.0 17 7.0 16 16.0	14 0 28 0 131 1 1 0 0 (Injure (Injure (Injure 1 1 1 1 1 1 1 1 1 1 1 1 1 1 1 1 1 1 1	No	20 37 47 0 0 0 vve) vve) vve) 104 econ yds 0 0 0 26 64 18 39	20.0 18.5 9.4 0.0 0.0 0.0 13.0 d Hal Avg 0.0 13.0 6.7 0.0 25.0 16.0 9.8	22 20 22 20 0 0 0 0 15 8 0 0 15 8 0 25 24 8 19	FTD No 0 2 0 1 0 2 0 3 3 3 4 4 0 2 0 1 0 2 0 1 0 2 0 2 0 1 0 2 0 2 0 2 0 1	399 Jacl irst H Yds 50 -2 18 177 8 95 40 48 54 71 Jacl 12 0 17 1 9 10 47 4	16. (SO laif Av 6. 0. 8. 1. 4. 5. 23. 4.	g ! .50 .0 .0 .0 .0 .0 .0 .5 .6 .8	16 -2 11 7t 8 66t 224 330 333 47 	0 0 1 1 1 0 0 1 1 0 0 1 1 1 0 0 0 0 0 0	No 1 1 2 0 1 1 1 4 3 3 3 3 4 4 2 22 3 5 6 No 1 2 0 0 3 1 1 1 1 1	Yds 32 38 0 8 14 38 34 33 26 81 30 10 10 10 0 16 19 -1 13	Avg 32.0 19.0 0.0 0.0 14.0 9.5 11.3 11.0 8.7 20.3 4 Ha Avg 0.0 10.0 5.0 0.0 15.0 13.0	Lg 32t 21 0 8 14 20 15 11 13 46t 46t 46t 17 0 10 7 0 12 19 -1 13	1 0 0 0 0 0 1 0 0 2 2 TD 0 0 0 0 0 0 0 0 0 0 0 0 0 0 0 0 0 0 0
9/12 at Phi 9/19 Buf 9/27 at Chi 10/3 Det 10/10 at Was 10/17 Mia 10/24 Min 10/31 at NYJ 11/7 Dal 11/21 at Min 11/28 at Atl 12/5 SF 12/12 at Det 12/19 at NE 12/26 NYG 1/2 Chi SEASON RECEIVING 9/12 at Phi 9/19 Buf 9/27 at Chi 10/3 Det 10/10 at Was 10/17 Mia 10/24 Min 10/31 at NYJ 11/7 Dal 11/21 at Min	First I No Yds 4 23 3 31 3 23 2 77 1 14 1 8 0 0 0 3 2 3	Half S Avg 3 5.8 1 10.3 3 7.7 38.5 4 14.0 3 8.0 0 0.0 0 0.0 3 7.7 Half S Avg 0 5.0 4 4.0 6 13.0 6 13.0 6 13.0 6 13.0 6 13.0 7 30.0	7 13 10 48 14 8 0 0 10 10	TD ! 1 0 0 0 0 0 0 0 0 0 0 0 0 0 0 0 0 0 0	No Yds 1 7 6 38 1 12 3 44 2 23 0 0 0 0 0 ve) 1 8 Secon No Yds 3 29 1 15 0 0 0 1 17 0 0	9.3 d Hal Avg 0.0 0.0 8.0 9.3 d Hal 6.0 14.0 0.0 14.0 0.0 14.0 0.0 14.0 0.0 14.0 15.0 0.0 14.0 0.0 14.7 15.5 0.0 0.0 0.0 14.7 15.5 0.0 0.0 0.0 16.3	24 15 0 0 30t 14 15 0 0 17	0 1 0 0 0 0 0 0 0 0 0 0 0 0 0 0 0 0 0 0	First No. 3	st Half Yds Avg 27 9.0 66 33.0 68 17.0 36 9.0 0 0.0 197 15.2 lelson 57 7.0 0 0.0 0 0.0 0 0.0 17 8.5 0 0.0 7 7.0	14 0 28 0 13t 1 0 0 (Injure (Injure (Injure 1 0 0 0 0 0 0 0 0 0 0 0 0 0 0 0 0 0 0	No	20 37 47 0 0 0 vve) vve) vve) 104 econ yds 0 0 0 26 64 18 39	20.0 18.5 9.4 0.0 0.0 0.0 13.0 4 Hal Avg 0.0 13.0 6.7 0.0 25.0 6.0	22 20 22 20 0 0 0 0 15 8 0 25 24 8	FTD No 0 24 0 11 0 2 0 33 34 43 37 6 24 6 B FTD No 0 2 0 2 0 1 0 2 0 2 0 2 0 2 0 2 0 2 0 2	399 399 399 399 399 399 399 399 399 399	16. (SO laif Av 6. 0. 8. 1. 4. 4. 5. 23. 4.	10 1 10 10 10 10 10 10 	16 -2 11 7t 8 6t 224 333 47 6t _g 13 0 11 1 6 8 8 36	0 0 1 1 1 0 0 1 1 0 0 1 1 1 0 0 0 0 0 0	No 1 2 0 1 1 4 3 3 3 3 4 4 See 1 2 0 0 1 1 2 0 0 3 1 1 1	Yds 32 38 0 8 14 38 34 33 26 81 30 4 0 0 10 10 0 16 19 -1 13 6	Avg 32.0 19.0 0.0 0.0 9.5 11.3 11.0 8.7 20.3 13.8 d Ha Avg 0.0 10.0 5.0 0.0 10.0 5.3 19.0	Lg 32t 21 0 8 14 20 15 11 13 46t 46t 46t	1 0 0 0 0 0 1 0 0 2 2 TD 0 0 0 0 0 0 0 0 0 0 0 0 0 0 0 0 0 0 0
9/12 at Phi 9/19 Buf 9/27 at Chi 10/3 Det 10/10 at Was 10/17 Mia 10/24 Min 10/31 at NYJ 11/7 Dal 11/21 at Min 11/28 at Atl 12/5 SF 12/12 at Det 12/19 at NE 12/26 NYG 1/2 Chi SEASON RECEIVING 9/12 at Phi 9/19 Buf 9/27 at Chi 10/10 at Was 10/17 Mia 10/24 Min 10/31 at NYJ 11/7 Dal 11/21 at Min 11/28 at Atl 12/5 SF	First I No Yds 4 23 3 31 3 23 2 77 1 14 1 8 0 0 0 3 2 3	Half S Avg 3 5.8 1 10.3 3 5.8 1 10.3 3 5.8 1 14.0 3 8.0 0 0.0 0 0.0 3 7.7 Hes Half S Avg 0 5.0 4 4.0 6 13.0 6 13.0 6 13.0 6 13.0 6 16.3 0 0.0 0	7 13 10 48 8 0 0 10 10 48 8 0 0 10 48 14 18 18 18 18 18 18 18 19 48 19 48 19 19 19 19 19 19 19 19 19 19 19 19 19	TD 1 0 0 0 0 0 0 0 0 0	No Yds Yds 1 7 1 7 6 6 38 1 12 23 0 0 0 0 0 0 0 0 0 0 0 0 0 0 0 0 0 0	9.3 d Hal Avg 0.0 0.0 8.0 9.3 d Hal 6.0 14.0 0.0 14.0 0.0 14.0 0.0 14.0 0.0 14.0 15.0 0.0 14.0 0.0 14.7 15.5 0.0 0.0 0.0 14.7 15.5 0.0 0.0 0.0 16.3	34 15 0 8 34 15 0 0 30t 14 15 0 0 30t 14 15 0 0 16	0 1 0 0 0 0 0 0 0 0 0 0 0 0 0 0 0 0 0 0	First No. 3 2 4 4 4 4 0 0 1 13 J.N First No. 1 0 0 0 0 2 0 0 1 1 1 2 2 0 0 1 2 2 0 1 1 1 2 2 1 1 2 1 1 2 1 1 2 1 1 1 1	st Half Yds Avg 27 9.0 66 33.0 68 17.0 36 9.0 0 0.0 197 15.2 elson st Half Yds Avg 7 7.0 0 0.0 0 0.0 17 8.5 0 0.0 7 7.0 0 9 4.5	14 0 28 0 13t 1 0 (Injure (Injure (Injure 1 0 0 0 0 0 0 0 0 0 0 0 0 0 0 0 0 0 0	No	20 37 47 47 0 0 0 vve) vve) vve) vve) 104 26 64 18 39 33	20.0 18.5 9.4 0.0 0.0 0.0 13.0 4 Hal Avg 0.0 13.0 25.0 16.0 6.7 0.0 9.8 16.5	22 20 0 0 0 0 0 15 8 0 25 24 8 19 27	FTD No 0 24 0 11 0 23 33 33 34 0 24 BF TD No 0 2 0 0 0 1 0 2 0 2 0 2 0 2 0 2 0 3	399 399 399 399 399 399 399 399 399 399	122. 9. 17. 8. 47. 13. 16. 13. 23. 45. 6. 23. 4. 6.	10 1 10 10 10 10 10 10 	16 -2 11 7t 8 66t 24 330 333 447	0 0 1 1 1 0 0 1 1 1 0 0 1 1 1 0 0 0 0 0	No 1 1 2 0 1 1 1 4 3 3 3 3 4 4 2 22 : See No 1 2 0 3 1 1 1 1 1 1	Yds 32 38 0 8 14 38 34 33 26 81 30 4 0 0 10 10 0 16 19 -1 13 6	Avg 32.0 19.0 0.0 0.0 14.0 9.5 11.3 11.0 11.0 20.3 4 Ha Avg 0.0 10.0 0.0 5.3 19.0 -1.0 6.0	Lg 32t 21 0 8 14 20 15 11 13 46t 46t 46t 46t	1 0 0 0 0 0 1 0 0 0 2 2 TD 0 0 0 0 0 0 0 0 0 0 0 0 0 0 0 0 0 0 0
9/12 at Phi 9/19 Buf 9/27 at Chi 10/3 Det 10/10 at Was 10/17 Mia 10/24 Min 10/31 at NYJ 11/7 Dal 11/21 at Min 11/28 at Atl 12/5 SF 12/12 at Det 12/19 at NE 12/26 NYG 1/2 Chi SEASON RECEIVING 9/12 at Phi 9/19 Buf 9/27 at Chi 10/3 Det 10/10 at Was 10/17 Mia 10/24 Atl 12/5 SF 12/12 at Det 12/19 at NE	First I No Yds 4 23 3 31 3 23 2 77 1 14 1 8 0 0 0 3 2 3	Half S Avg 3 5.8 1 10.3 3 5.8 1 10.3 3 5.8 1 14.0 3 8.0 0 0.0 0 0.0 3 7.7 Hes Half S Avg 0 5.0 4 4.0 6 13.0 6 13.0 6 13.0 6 13.0 6 16.3 0 0.0 0	7 13 10 48 8 0 0 10 10 48 8 0 0 10 48 14 18 18 18 18 18 18 18 19 48 19 48 19 19 19 19 19 19 19 19 19 19 19 19 19	TD 1 0 0 0 0 0 0 0 0 0	No Yds Yds 1 7 1 7 6 6 38 1 12 23 0 0 0 0 0 0 0 0 0 0 0 0 0 0 0 0 0 0	9.3 d Hal Avg 0.0 0.0 8.0 9.3 d Hal 6.0 14.0 0.0 14.0 0.0 14.0 0.0 14.0 0.0 14.0 15.0 0.0 14.0 0.0 14.7 15.5 0.0 0.0 0.0 14.7 15.5 0.0 0.0 0.0 16.3	34 15 0 8 34 15 0 0 30t 14 15 0 0 30t 14 15 0 0 16	1 0 0 0 0 0 0 0 0 0 0 0 0 0 0 0 0 0 0 0	First No. 3 2 4 4 4 4 0 0 1 13 J.N First No. 1 0 0 0 0 2 0 0 1 1 1 2 2 0 0 1 2 2 0 1 1 1 2 2 1 1 2 1 1 2 1 1 2 1 1 1 1	st Half Yds Avg 27 9.0 66 33.0 68 17.0 36 9.0 0 0.0 197 15.2 elson st Half Yds Avg 7 7.0 0 0.0 0 0.0 17 8.5 0 0.0 7 7.0 0 9 4.5	14 0 28 0 13t 1 0 (Injure (Injure (Injure 1 0 0 0 0 0 0 0 0 0 0 0 0 0 0 0 0 0 0	No	20 37 47 47 0 0 0 vve) vve) vve) vve) 104 26 64 18 39 33	20.0 18.5 9.4 0.0 0.0 0.0 13.0 4 Hal Avg 0.0 13.0 25.0 16.0 6.7 0.0 9.8 16.5	22 20 0 0 0 0 0 15 8 0 25 24 8 19 27	FTD No 0 24 0 11 0 23 33 33 34 0 24 BF TD No 0 2 0 0 0 1 0 2 0 2 0 2 0 2 0 2 0 3	399 399 399 399 399 399 399 399 399 399	122. 9. 17. 8. 47. 13. 16. 13. 23. 45. 6. 23. 4. 6.	10 1 10 10 10 10 10 10 	16 -2 11 7t 8 66t 24 330 333 447	0 0 1 1 1 0 0 1 1 1 0 0 1 1 1 0 0 0 0 0	No 1 1 2 0 1 1 1 4 3 3 3 3 4 4 2 22 : See No 1 2 0 3 1 1 1 1 1 1	Yds 32 38 0 8 14 38 34 33 26 81 30 4 0 0 10 10 0 16 19 -1 13 6	Avg 32.0 19.0 0.0 0.0 14.0 9.5 11.3 11.0 11.0 20.3 4 Ha Avg 0.0 10.0 0.0 5.3 19.0 -1.0 6.0	Lg 32t 21 0 8 14 20 15 11 13 46t 46t 46t 46t	1 0 0 0 0 0 1 0 0 0 2 2 TD 0 0 0 0 0 0 0 0 0 0 0 0 0 0 0 0 0 0 0
9/12 at Phi 9/19 Buf 9/27 at Chi 10/3 Det 10/10 at Was 10/17 Mia 10/24 Min 10/31 at NYJ 11/7 Dal 11/21 at Min 11/28 at Atl 12/5 SF 12/12 at Det 12/19 at NE 12/26 NYG 1/2 Chi SEASON RECEIVING 9/12 at Phi 9/19 Buf 9/27 at Chi 10/3 Det 10/10 at Was 10/10 at Was 10/17 Mia 10/24 Min 10/31 at NYJ 11/7 Dal 11/21 at Min 11/28 at Atl	First I No Yds 4 23 3 31 3 23 2 77 1 14 1 8 0 0 0 3 2 3	Half S Avg 3 5.8 1 10.3 3 5.8 1 10.3 3 5.8 1 14.0 3 8.0 0 0.0 0 0.0 3 7.7 Hes Half S Avg 0 5.0 4 4.0 6 13.0 6 13.0 6 13.0 6 13.0 6 16.3 0 0.0 0	7 13 10 48 8 0 0 10 10 48 8 0 0 10 48 14 18 18 18 18 18 18 18 19 48 19 48 19 19 19 19 19 19 19 19 19 19 19 19 19	TD 1 0 0 0 0 0 0 0 0 0	No Yds Yds 1 7 1 7 6 6 38 1 12 23 0 0 0 0 0 0 0 0 0 0 0 0 0 0 0 0 0 0	9.3 d Hal Avg 0.0 9.3 d Hal Avg 0.0 14.0 9.4 15.0 0.0 17.0 0.0 13.3 0.0	24 15 0 0 30t 14 15 0 0 17 0 16 0 0 17 0 16 0 0 17 0 16 0 0 17 0 16 0 0 17 0 16 0 0 17 0 16 0 0 17 0 16 0 0 17 0 16 0 0 17 0 16 0 0 17 0 18 0 18 0 18 0 18 0 18 0 18 0	1 0 0 0 0 0 0 0 0 0 0 0 0 0 0 0 0 0 0 0	First No. 3	st Half Yds Avg 27 9.0 66 33.0 68 17.0 36 9.0 0 0.0 197 15.2 elson st Half Yds Avg 7 7.0 0 0.0 0 0.0 17 8.5 0 0.0 7 7.0 0 9 4.5	14 0 28 0 13t 1 0 (Injure (Injure (Injure 1 0 0 0 0 0 0 0 0 0 0 0 0 0 0 0 0 0 0	No 1 2 5 6 6 6 6 6 6 6 6 6	20 37 47 0 0 0 0 0 0 0 0 0 0 0 0 0 0 0 0 0 0	20.0 18.5 9.4 0.0 0.0 0.0 13.0 4 Hal Avg 0.0 13.0 25.0 16.0 6.7 0.0 9.8 16.5	22 20 22 20 0 0 0 0 15 8 0 25 24 8 19 27 8	FTD No 0 24 0 11 0 23 33 33 34 0 24 BF TD No 0 2 0 0 0 1 0 2 0 2 0 2 0 2 0 2 0 3	399 399 Jacl 177 199 100 47 42 20	16. (SO laif Av 6. 0. 8. 1. 4. 5. 23. 4. 6. 1. 1. 1. 1. 1. 1. 1. 1. 1. 1. 1. 1. 1.	g ! .5.5 .0.0 .0.0 .5.5 .8.3 .2.5 .5.7 .4.5 .0.0 .5.5 .0.0 .5.5 .0.0 .5.5 .0.0 .5.5 .0.0 .5.5 .0.0 .7.7 .0.0 .0.0	16 -2 11 7t 8 66t 24 330 333 447	0 0 1 1 1 0 0 1 1 1 0 0 1 1 1 1	No 1 1 2 0 1 1 1 4 3 3 3 3 4 4 2 2 2 3 1 1 1 1 2 2 2 3 1 1 1 1 2 2 2 3 1 1 1 1	Yds 32 38 0 8 14 38 34 33 26 81 304 Cond Yds 0 10 10 10 10 11 13 6 16	Avg 32.0 19.0 0.0 0.0 14.0 9.5 11.3 11.0 11.0 20.3 4 Ha Avg 0.0 10.0 0.0 5.3 19.0 -1.0 6.0	Lg 32t 21 0 8 14 20 15 11 13 46t 46t 46t 46t	1 0 0 0 0 0 1 0 0 0 2 2 TD 0 0 0 0 0 0 0 0 0 0 0 0 0 0 0 0 0 0 0

INDIVIDUAL STATISTICS, DEFENSE

N. Dawas		A Distant	D. Diele en	M Dawn att	I Desert	D Obition
10/17 Mia (Inju 10/24 Min (Inju 10/31 at NYJ (Inju 11/7 Dal (Inju	Sk Int PD 0-0 0-0 0 0 0 0 0 0 0 0 0 0 0 0 0 0 0	PUP (Ankle) PUP (Ankle)	D.Bishop UT A Sk Int O-0 0-0 0-0 0-0 0-0 0-0 0-0 0-0 0-0 0-0	M.Burnett UT A Sk Int PD 3 1 0-0 0-0 0-0 1 4 0 0-0 0-0 0-0 0 2 1 0-0 0-0 0 (Injured Reserve)	J.Bush UT A Sk Int PD 1 0 0-0 0-0 0 0 0-0 0-0 0 0 0-0 0-0 3 2 0-0 0-0 0 0 0-0 0-0 0 0 0-0 0-0 0 0 0-0 0-	6 1 0-0 0-0 0 3 0 0-0 1-9 1 1 2 0-0 0-0 0 (Inactive) (Inactive) 1 1 0-0 0-0 0 2 0 1-9 0-0 0
12/12 at Det 12/19 at NE 12/26 NYG 1/2 Chi SEASON 21 6	0-0 0-0 0 15.5-108.5 9-175 45	2 0 0-0 0-0 0 159 47 0-0 10-71 28	45 21 2-13 1-32 6 87 35 3-19 1-32 7	12 3 0-0 1-0 1 12 3 0-0 1-0 1		14 4 1-9 1-9 1 3 276 107 8.5-45.5 1-9 20
N.Collins	Sk Int PD	H.Green UT A Sk Int PD (Not with team) 0 4 0-0 0-0 0 0 0 0 0-0 0-0 0 0 0 0 0 0	J.Harrell UT A Sk Int PD 0 0-0 0-0 0 (Injured Reserve)	A.Hawk UT A Sk Int PD 0 0 0-0 0-0 0 0 0-0 0-0 0 12 0 0-0 1-12 1 7 1 0-0 0-0 1 10 3 0-0 1-21 1 5 4 0-0 0-0 1 12 1 0-0 0-0 1 15 5 1 0-0 0-0 0	C.Jenkins UT A Sk Int PD 1 1 1 -0 0-0 0 3 2 1-7 0-0 0 1 0 1-7 0-0 0 3 0 1-10 0-0 0 1 1 0-0 0-0 0 2 0 0-0 0-0 0 (Did Not Play) 2 1 0-0 0-0 0 2 2 0-0 0-0 0 0 1 0-0 0-0 0 0 1 0-0 0-0 0	4 1 0-0 0-0 0 4 5 0-0 0-0 0 (Inactive) 0 1 0-0 0-0 0 3 3 0-0 0-0 0 6 4 0-0 0-0 0 (Injured Reserve) (Injured Reserve)
12/19 at NE 12/26 NYG 1/2 Chi SEASON 46 7 CAREER 361 105	0-0 1-3 12 1-118-476 77	0 4 0-0 0-0 0 57 29 1-7 0-0 1	0 0 0-0 0-0 0 18 19 0-0 0-0 0	60 24 0-0 2-33 5 407 169 8.5-61 7-126 206	15 8 4-24 0-0 1 166 99 25-197 1-4 23	•
11/21 at Min 0 0 11/28 at Atl 12/5 SF 12/12 at Det 12/19 at NE 12/26 NYG	Sk Int PD 0-0 0-0 0 0-0 0-0 0 0-0 0-0 0 0-0 0-0 0 0-0 0-0 0 0-0 0-0 0 0-0 0-0 0 0-0 0-0 0 (Inactive) 0-0 0	0 0 0-0 0-0 0 0 0 0 0 0 0 0 0 0 0 0 0 0	C.Matthews UT A Sk Int PD 8 1 3-11 0-0 1 4 3 3-33 0-0 0 3 2 0-0 0-0 0 5 1 1.5-5.5 0-0 0 (Inactive) 1 5 0-0 0-0 0 4 1 1-6 0-0 0 3 2 1-8 1-62t 2 4 1 1-1 0-0 0	M.Neal UT A Sk Int PD (Inactive) (Inactive) 0 0 0-0 0-0 0 0 2 3 1-9 0-0 0 (Inactive) (Inactive) (Inactive) (Inactive) (Injured Reserve) (Injured Reserve) (Injured Reserve)	C.Peprah UT A Sk Int PD 0 0 0-0 0-0 0-0 0 0 0 0-0 0-0 0 1 1 4 0-0 0-0 1 10 1 0-0 0-0 1 5 0 0-0 0-0 2 2 0 0-0 0-0 0 1 0 0-0 0-0 0	2 2 0-0 0-0 0 3 2 0-0 0-0 0 1 3 0-0 0-0 1 3 1 0-0 0-0 0 0 0 0-0 0-0 0 (Inactive) 0 1 0-0 0-0 0 (Inactive) 1 1 0-0 0-0 0
1/2 Chi SEASON 2 1 CAREER 2 1	0-0 0-0 0 0-0 0-0 1			•	•	: 11 11 0-0 0-0 1 : 352 361 8.5-43.5 0-0 31
B.Poppin 9/12 at Phi 1 0 9/19 Buf 1 0 10/3 Det 0 2 10/10 at Was 5 0 10/17 Mia 2 4 10/24 Min (I 10/31 at NYJ (Injun 11/7 Dal (Injun		B.Raji UT A Sk Int PD 3 0 1-9 0-0 0 1 2 0-0 0-0 0 0 3 0-0 0-0 0 1 1 1-9 0-0 0 3 3.5-3.5 0-0 0 7 1 0-0 0-0 1 2 3 0-0 0-0 0 2 1 0-0 0-0 0 1 2 0-0 0-0 0 2 3 0-0 0-0 0 2 3 0-0 0-0 0	S.Shields	B.Underwood UT A Sk Int PD (Inactive) 0 0 0-0 0-0 0 0 0 0-0 0-0 0 0 0 0-0 0-	T.Williams	C.Wilson UT
SEASON 9 8 CAREER 174 97	1-9 0-0 0 : 5-36 2-21 8		10 4 0-0 1-0 5		38 4 1-5 4-78 15	: 12 8 1-1 0-0 0 : 12 8 1-1 0-0 0

INDIVIDUAL STATISTICS, DEFENSE

		C.V	Voo	dson			J.V	Vynr	ı			F.	Zor	nbo		
		<u>UT</u>	Α	Sk	Int	PD 3	UT	Α	Sk	Int	PD:	UT	Α	Sk	Int	PD
9/12 at	Phi	4	1	0-0	0-0	1	_	(Not	with to	eam)	— :		0	1-8	0-0	0
9/19	Buf	5	0	0-0	0-0	0 :	0	1	0-0	0-0	0:	0	0	0-0	0-0	0
9/27 at	Chi	4	1	0-0	0-0	0	0	0	0-0	0-0	0 :	3	1	1-10	0-0	0
10/3	Det	11	3	0-0	1-48t	3		(1	nactive	e)	:	4	2	0-0	0-0	0
10/10 at	Was	5	2	0-0	0-0	1		l)	nactive	e)	:	2	0	0-0	0-0	0
10/17	Mia	6	2	0-0	0-0	0	0	1`	0-0	0-0	0 :	4	3	0-0	0-0	0
10/24	Min	6	3	0-0	0-0	0	2	1	1-6	0-0	0 :	2	0	0-0	0-0	0
10/31 at	NYJ	3	1	0-0	1-0	2	0	0	0-0	0-0	0 :	5	4	0-0	0-0	0
11/7	Dal	4	1	1-3	0-0	0		(1	nactive	e)	:	4	2	0-0	0-0	0
11/21 at	Min	6	1	0-0	0-0	0		Ì	nactive	e)	:	6	2	0-0	0-0	0
11/28 at	Atl						:	,		- /	:					
12/5	SF										:					
12/12 at	Det						:				:					
12/19 at	NE										:					
12/26	NYG										:					
1/2	Chi										:					
SEASON		54	15	1-3	2-48	7	2	3	1-6	0-0	0 :	30	15	2-18	0-0	0
CAREER		681	142	12.5-88	47-833	170	5	5	1-6	0-0	0	30	15	2-18	0-0	0

ADDITIONAL DEFENSE: T.Lang 1 UT vs. Min (Oct. 24); A.Smith 2UT vs. Dal (Nov. 7);

E.Walden 1 UT, 1A vs. Dal (Nov. 7)

DEFENSIVE FUMBLE STATISTICS

FORCED FUMBLES (10)

C.Matthews — (1) at Philadelphia, Sept. 12 (K.Kolb) C.Woodson — (1) at Philadephia, Sept. 12 (E.Buckley) C.Woodson — (1) at Chicago, Sept. 12 (G.Olsen)

M.Neal — (1) vs. Detroit, Oct. 3 (J.Best)

T.Williams — (1) at N.Y. Jets, Oct. 31 (L.Tomlinson)

F.Zombo — (1) at N.Y. Jets, Oct. 31 (B.Smith) H.Green — (1) at N.Y. Jets, Oct. 31 (L.Tomlinson)

D.Bishop — (1) vs. Dallas, Nov. 7 (J.Kitna)

C.Woodson — (1) vs. Dallas, Nov. 7 (J.Kitna)

C.Woodsn — (1) at Minnesota, Nov. 21 (T.Gerhart)

FUMBLE RECOVERIES (4)

T.Williams — (1) at Philadelphia, Sept. 12 (E.Buckley) R.Pickett — (1) vs. Detroit, Oct. 3 (J.Best) T.Williams — (1) vs. N.Y. Jets, Oct. 31 (B.Smith)

A.Hawk — (1) at Minnesota, Nov. 21 (T.Gerhart)

QUARTERBACK SACKS (29-187)

```
(6-28) C.Matthews 3-11, C.Jenkins 1-0, B.Raji 1-9, F.Zombo 1-8
9/12
                Philadelphia:
9/19
                     Buffalo:
                                (4-40) C.Matthews 3-33, C.Jenkins 1-7
9/27
                                (3-22) F.Zombo 1-10, C.Jenkins 1-7, T.Williams 1-5
                    Chicago:
       at
                                (3-23) C.Jenkins 1-10, C.Matthews 1-4, B.Raji 1-9
                     Detroit:
10/3
10/10
       at
                 Washington:
                                (5-35) C.Matthews 1.5-5.5, D.Bishop 1-8, M.Neal 1-9, B.Poppinga 1-9, B.Raji .5-3.5
10/17
                      Miami:
10/24
                  Minnesota:
                                      J.Wynn 1-6
                                (1-6)
                   N.Y. Jets:
                                (2-15) B.Chillar 1-9, C.Matthews 1-6
10/31
       at
11/7
                      Dallas:
                                (4-17) D.Bishop 1-5, C.Matthews 1-8, C.Wilson 1-1, C.Woodson 1-3
11/21
       at
                  Minnesota:
                                (1-1) C.Matthews 1-1
11/28
                     Atlanta:
12/5
               San Francisco;
12/12
       at
                     Detroit:
12/19
       at
                New England:
12/26
                 N.Y. Giants:
                    Chicago:
SEASON TOTALS: (29-187) C.Matthews 11.5-68.5, C.Jenkins 4-24, B.Raji 2.5-21.5, D.Bishop 2-13; F.Zombo 2-18,
```

B.Chillar 1-9, M.Neal 1-9, B.Poppinga 1-9, T.Williams 1-5, C.Wilson 1-1, C.Woodson 1-3, J.Wynn 1-6

QUARTERBACK HITS (90)

```
(9) C.Matthews 4, C.Jenkins 2, B.Jones 1, B.Raji 1, F.Zombo 1
(13) C.Matthews 6, C.Jenkins 2, N.Barnett 1, A.Hawk 1, R.Pickett 1, C.Wilson 1, C. Woodson 1
9/12
                   Philadelphia:
9/19
                        Buffalo:
                                    (14) C.Matthews 5, R.Pickett 3, B.Raji 2, F.Zombo 2, C.Jenkins 1, C.Woodson 1
9/27
        at
                       Chicago:
                                    (4) C.Jenkins 2, C.Matthews 1, B.Raji 1
(19) C.Matthews 6, C.Jenkins 4, B.Jones 4, D.Bishop 3, M.Neal 1, B.Poppinga 1
10/3
                        Detroit:
10/10
        at
                   Washington:
10/17
                         Miami:
                                    (3) D.Bishop 1, R.Francois 1, C.Jenkins 1
10/24
                                         C.Matthews 2, B.Jones 1, C.Wilson 1, J.Wynn 1
                    Minnesota:
                                         C.Matthews 3, C.Jenkins 1, C.Wilson 1, F.Zombo 1
10/31
        at
                      N.Y. Jets:
11/7
                         Dallas:
                                         C.Matthews 3, D.Bishop 1, C.Wilson 1, C.Woodson 1, F.Zombo 1
11/21
                    Minnesota:
                                    (10) A.Hawk 2, C.Jenkins 2, C.Matthews 2, B.Raji 2, D.Bishop 1, S.Shields 1
11/28
                        Atlanta:
12/5
                 San Francisco;
12/12
                        Detroit:
        at
12/19
                 New England:
        at
12/26
                   N.Y. Giants:
                       Chicago:
SEASON TOTALS: (90) C.Matthews 32, C.Jenkins 15, D.Bishop 6, B.Jones 6, B.Raji 6, F.Zombo 5, R.Pickett 4,
```

C.Wilson 4, A.Hawk 3, C.Woodson 3, N.Barnett 1, R.Francois 1, M.Neal 1, B.Poppinga 1, S.Shields 1, J.Wynn 1

PASSES DEFENSED (65)

```
T.Williams 3, C.Matthews 1, C.Woodson 1
M.Burnett 1, B.Chillar 1, N.Collins 1
9/12
                     Philadelphia:
9/19
                           Buffalo:
9/27
          at
                          Chicago:
                                               N.Collins 2, D.Martin 1, R.Pickett 1
10/3
                            Detroit:
                                         (11) T.Williams 3, C.Woodson 3, J.Bush 2, N.Collins 2, A.Hawk 1
                                              N.Collins 2, D.Bishop 1, A.Hawk 1, C.Matthews 1, C.Peprah 1, T.Williams 1, C.Woodson 1
N.Collins 2, D.Bishop 1, B.Raji 1, S.Shields 1, T.Williams 1
10/10
                     Washington:
          at
10/17
                            Miami:
                                         (6) N.Collins 2, D.Bishop 1, A.Hawk 1, C.Peprah 1, T.Williams 1
(11) D.Bishop 2, C.Peprah 2, T.Williams 2, C.Woodson 2, N.Collins 1, A.Hawk 1, C.Jenkins 1
10/24
                       Minnesota:
10/31
          at
                         N.Y. Jets:
11/7
                             Dallas:
                                              S.Shields 2, T.Williams 2, A.Hawk 1, C.Matthews 1
11/21
                       Minnesota:
                                              S.Shields 2, T.Williams 2, D.Bishop 1
          at
11/28
          at
                           Atlanta:
                   San Francisco;
12/5
12/12
                            Detroit;
12/19
                    New England:
         at
12/26
                      N.Y. Giants:
                          Chicago
```

SEASON TOTALS: (65) T.Williams 15, N.Collins 12, C.Woodson 7, D.Bishop 6, A.Hawk 5, S.Shields 5, C.Peprah 4, C.Matthews 3, J.Bush 2, M.Burnett 1, B.Chillar 1, C.Jenkins 1, D.Martin 1, R. Pickett 1, B.Raji 1

INDIVIDUAL STATISTICS, SPECIAL TEAMS

PUN	ITIN	1G	1	.Mast	hay					
			No	Yds	Avg	<u>TB</u>	<u>In20</u>	Lg	Bk	Net
9/12	at	Phi	4	166	41.5	0	0	48	0	38.0
9/19		Buf	3	121	40.3	1	0	45	0	33.7
9/27	at	Chi	3	150	50.0	0	0	58	0	19.0
10/3		Det	3	123	41.0	0	1	52	0	26.0
10/10	at	Was	6	284	47.3	1	1	57	0	36.2
10/17		Mia	5	190	38.0	0	2	42	0	33.4
10/24		Min	2	90	45.0	0	1	51	0	38.5
10/31	at	NYJ	8	353	44.0	1	5	55	0	41.5
11/7		Dal	2	99	49.5	0	2	55	0	47.5
11/21	at	Min	5	196	39.2	0	2	47	0	38.2
11/28	at	Atl								
12/5		SF								
12/12	at	Det								
12/19	at	NE								
12/26		NYG								
1/2		Chi								
SEAS	ON		41	1771	43.2	3	14	58	0	36.5
CARE	ER		41	1771	43.2	3	14	58	0	36.5

KICI	KIN	G	M	.Crosby	,			
				-			Cickoff	
			EC	DAT	Dto	No.	ТВ	TB
9/12	at	Phi	<u>FG</u> 2/2	<u>PAT</u> 3/3	<u>Pts</u> 9	<u>Ret</u> 4	10	.000
	aı							
9/19		Buf	2/2	4/4	10	7	0	.000
9/27	at	Chi	1/2	2/2	5	3	0	.000
10/3		Det	0/0	4/4	4	4	1	.200
10/10	at	Was	2/4	1/1	7	4	0	.000
10/17		Mia	2/2	2/2	8	6	0	.000
10/24		Min	0/0	4/4	4	5	0	.000
10/31	at	NYJ	3/4	0/0	9	4	0	.000
11/7		Dal	1/2	6/6	9	7	0	.000
11/21	at	Min	1/1	4/4	7	6	0	.000
11/28	at	Atl						
12/5		SF						
12/12	at	Det						
12/19	at	NE						
12/26		NYG						
1/2		Chi						
SEAS			14/19 9/128 1	30/30 72/173	72 469	50 272	1 44	.020 .139

ONSIDE KICK RECOVERIES OWN KICKS (0/0)

Success – Failed –

OPPONENT KICKS (0/0)

Success – Failed –

KICI	KO	FF	J	.Nelso	n				P.Lee				
RET	UR	NS	No	Yds	Avg	Lg	TD	. No	Yds	Avg	<u>Lg</u>	TD	
9/12	at	Phi	5	156	31.2	51	0	(0	0.0	0	0	
9/19		Buf	2	61	30.5	34	0	: (0 0	0.0	0	0	
9/27	at	Chi	4	97	24.3	40	0	:		(Inactiv	e)		
10/3		Det	7	124	17.7	24	0	: (0 0	0.0	0	0	
10/10	at	Was	2	35	17.5	23	0	: 2	2 33	16.5	26	0	
10/17		Mia	1	18	18.0	18	0	: 4	4 81	20.3	28	0	
10/24		Min	0	0	0.0	0	0	: !	5 104	20.8	30	0	
10/31	at	NYJ	1	5	5.0	5	0	: (0 0	0.0	0	0	
11/7		Dal	0	0	0.0	0	0	:		(Inactiv	e)		
11/21	at	Min	0	0	0.0	0	0	: (0 0	0.0	0	0	
11/28	at	Atl						:					
12/5		SF					:	:					
12/12	at	Det						:					
12/19	at	NE						:					
12/26		NYG											
1/2		Chi						:					
SEAS	ON		22	496	22.5	51	0	: 1 1	1 218	19.8	30	0	
CARE	ER		58	1339	23.1	54	0	: 11	218	19.8	30	0	

ADDITIONAL KICKOFF RETURNS: D.Driver 1-0 at Chi (Sept. 27); J.Kuhn 1-8 at Min (Nov. 21); S.Shields 1-49 vs. Dal (Nov. 7); 1-22 at Min (Nov. 21); M. Simpkins 1-0 at Wash (Oct. 10); M.Wilhelm 1-3 vs. Dal (Nov. 7)

PUN	ΙT	T.Wi	Iliam	s										
RET	UR	NS.	No	Yds	Avg	FC	Lg	TD	<u>No</u>	Yds	Avg	FC	Lg	TD
9/12	at	Phi	1	10	10.0	4	10	0	:					
9/19		Buf	3	22	7.3	1	9	0	:					
9/27	at	Chi	1	10	10.0	0	10	0	:					
10/3		Det	1	11	11.0	1	11	0	:					
10/10	at	Was	5	75	15.0	2	52	0	:					
10/17		Mia	3	7	2.3	0	4	0	:					
10/24		Min	2	10	5.0	0	9	0	:					
10/31	at	NYJ	0	0	0.0	3	0	0	:					
11/7		Dal	5	22	4.4	0	8	0	:					
11/21	at	Min	2	12	6.0	1	13	0	:					
11/28	at	Atl	-		0.0			•	:					
12/5	uı	SF							:					
12/12	at	Det							:					
12/12	at	NE							:					
12/13	aı	NYG							:					
1/2									:					
		Chi		470	7.0	40		_	: -					
SEAS			23	179	7.8	12	52	0	:					
CARE	ER		42	432	10.3	17	94t	1_						

SPECIAL TEAMS FUMBLE STATISTICS

FORCED FUMBLES (1)
J.Bush — vs. Dal, Nov. 7 (B.McCann)

FUMBLE RECOVERIES (2)

N.Collins — vs. Dal, Nov. 7 (B.McCann)

J.Bush — vs. Dal, Nov. 7 (D.Bryant)

BLOCKED KICKS

BLOCKED PUNTS

BLOCKED FIELD GOALS

BLOCKED PATs

PACKERS (0)

DRIVE STATISTICS

PACKERS SCORING DRIVES (game-by-game)

PAC	PACKERS SCURING DRIVES (game-by-game)												
<u>Date</u>	<u>Opponent</u>	<u>Plays</u>	<u>Yards</u>		Result	Qtr	Scoring Play	Quarterback					
9/12	at Philadelphia	10	43	5:31	FG	2	Crosby 49 field goal	Rodgers					
9/12	at Philadelphia	11	76	5:33	TD	2	Rodgers 6 pass to Driver	Rodgers					
9/12	at Philadelphia	7	39	0:41	FG	2	Crosby 56 field goal	Rodgers					
9/12	at Philadelphia	10	62	4:53	TD	3	Kuhn 3 run	Rodgers					
9/12	at Philadelphia	4	51	2:28	TD	3	Rodgers 32 pass to Jennings	Rodgers					
9/19	Buffalo	8	40	3:11	FG	1	Crosby 44 field goal	Rodgers					
9/19	Buffalo	6	43	1:58	FG	1	Crosby 24 field goal	Rodgers					
9/19	Buffalo	11	72	5:51	TD	1	Jackson 1 run	Rodgers					
9/19	Buffalo	7	39	4:17	TD	3	Rodgers 7 pass to Driver	Rodgers					
9/19	Buffalo	7	64	4:24	TD	3	Rodgers 9 run	Rodgers					
9/19	Buffalo	5	52	2:32	TD	4	Rodgers 30 pass to J.Jones	Rodgers					
9/27	at Chicago	6	60	3:56	TD	1	Rodgers 7 pass to Jennings	Rodgers					
9/27	at Chicago	14	73	7:47	FG	2	Crosby 38 field goal	Rodgers					
9/27	at Chicago	12	72	7:47	TD	4	Rodgers 3 run	Rodgers					
10/3	Detroit	4	55	2:20	TD	1	Rodgers 29 pass to Driver	Rodgers					
10/3	Detroit	3	12	1:34	TD	2	Rodgers 13 pass to Finley	Rodgers					
10/3	Detroit	4	68	1:32	TD	2	Rodgers 17 pass to Jennings	Rodgers					
10/10	at Washington	6	90	3:18	TD	1	Rodgers 5 pass to D.Lee	Rodgers					
10/10	at Washington	4	-1	1:26	FG	2	Crosby 52 field goal	Rodgers					
10/10	at Washington	9	70	4:21	FG	3	Crosby 36 field goal	Rodgers					
10/17	Miami	7	46	3:02	FG	1	Crosby 46 field goal	Rodgers					
10/17	Miami	1	86	0:14	TD	1	Rodgers 86 pass to Jennings	Rodgers					
10/17	Miami	12	66	5:41	FG	4	Crosby 26 field goal	Rodgers					
10/17	Miami	12	69	5:07	TD	4	Rodgers 1 run	Rodgers					
10/24	Minnesota	4	76	2:28	TD	1	Jackson 1 run	Rodgers					
10/24	Minnesota	5	79	1:18	TD	2	Rodgers 9 pass to Quarless	Rodgers					
10/24	Minnesota	5	41	3:00	TD	3	Rodgers 14 pass to Jennings	Rodgers					
10/31	at N.Y. Jets	5	34	1:51	FG	1	Crosby 20 field goal	Rodgers					
	at N.Y. Jets	8	34	3:58	FG	4	Crosby 41 field goal	Rodgers					
10/31	at N.Y. Jets	4	1	2:03	FG	4	Crosby 40 field goal	Rodgers					
11/7	Dallas	8	63	3:20	TD	2	Rodgers 9 pass to Jackson	Rodgers					
11/7	Dallas	7	80	3:52	TD	2	Jackson 2 run	Rodgers					
11/7	Dallas	10	93	4:56	TD	2	Rodgers 8 pass to Jennings	Rodgers					
11/7	Dallas	8	63	3:13	TD	3	Rodgers 10 pass to J.Jones	Rodgers					
11/7	Dallas	16	80	9:13	FG	4	Crosby 26 field goal	Rodgers					
11/21	at Minnesota	7	54	2:36	FG	2	Crosby 42 field goal	Rodgers					
11/21		8	80	3:29	TD	2	Rodgers 11 pass to Jennings	Rodgers					
	at Minnesota	6	53	0:58	TD	2	Rodgers 3 pass to J.Jones	Rodgers					
	at Minnesota	6	73	2:59	TD	3	Rodgers 46 pass to Jennings	Rodgers					
11/21	at Minnesota	6	42	3:32	TD	4	Rodgers 22 pass to Jennings	Rodgers					

Scoring Drive Length, Regular Season										
	Pack	cers	Oppo	onent						
<u>Length</u>	<u>TD</u>	FG	<u>TD</u>	FG						
(minus)	0	1	0	0						
0—9	10	0	5	0						
10—19	5	0	1	0						
20—29	2	4	2	6						
30-39	1	1	0	1						
40-49	1	6	1	5						
50-59	1	0	0	3						
60-69	2	0	2	1						
70—79	2	2	1	1						
80—89	1	0	0	0						
90—99	1	0	0	0						
SEASON	26	14	12	17						

Possessions at a glance

		Avg.	*3-Plays	Snaps/
<u>Postseason</u>	No.	<u>Snaps</u>	<u>& Out</u>	TD
Packers	111	5.5	18	23.2
Opponent	113	5.6	28	48.7
* loce if turnove	r no firet	downe or coore		

Game-Opening Drives

			Pac	kers		Opp	onen	t
Gam	e		Pts Pts	FD	Yds	Pts	FD	<u>Yds</u>
9/12	at	Phi	0	0	5	0	0	-8
9/19		Buf	3	2	40	0	0	-12
9/27	at	Chi	7	4	65	0	3	48
10/3		Det	7	2	55	0	3	54
10/10	at	Was	0	0	25	0	0	-23
10/17		Mia	3	2	46	7	5	74
10/24		Min	0	3	49	0	0	4
10/31	at	NYJ	0	0	4	0	0	5
11/7		Dal	0	3	46	0	0	9
11/21	at	Min	0	0	5	0	0	-6
11/28	at	Atl						
12/5		SF						
12/12	at	Det						
12/19	at	NE						
12/26		NYG						
1/2		Chi						
SEAS	ON		20	16	340	7	11	145

Second-Half Opening Drives Packers Opening Drives

		Pac	kers		(Jpp	onen	τ
e		<u>Pts</u>	FD	Yds	<u> </u>	ots.	FD	<u>Yds</u>
at	Phi	7	5	62		0	1	39
	Buf	7	3	39		0	1	13
at	Chi	0	4	86		0	3	71
	Det	0	3	49		0	1	11
at	Was	0	3	70		0	1	24
	Mia	0	1	17		3	4	59
	Min	0	0	8		0	1	26
at	NYJ	0	3	49		0	0	3
	Dal	0	0	6		0	0	-3
at	Min	7	3	73		0	2	27
at	Atl							
	SF							
at	Det							
at	NE							
	NYG							
	Chi							
ON		21	25	459		3	14	270
	at	at Phi Buf at Chi Det at Was Mia Min at NYJ Dat at Min at Atl SF at Det at NE NYG Chi	Pts	at Phi 7 5 Buf 7 3 at Chi 0 4 Det 0 3 at Was 0 3 Mia 0 1 Min 0 1 Min 0 0 at NYJ 0 3 Dal 0 0 at Min 7 3 at Min 7 3 at Det 0 by SF at Det 0 by SF at Det 0 by SF Chi	e Pts FD Yds at Phi 7 5 62 Bh 7 3 39 at Chi 0 3 49 at Was 0 3 70 Mia 0 1 17 Min 0 0 8 at NYJ 0 3 49 Dal 0 0 6 at Min 7 3 73 at Atl SF 3 5 at Det NB 5 6 NYG Chi 6 6 6	e Pts FD Yds F at Phi 7 5 62 8 at Chi 0 4 86 9 49 486 49 486 49 48 49 48 48 49 48	Pts FD Yds Pts A FD Yds Pts FD Yds FD YD YG FD YG	Be Pts FD Yds Pts FD at Phi 7 5 62 0 1 at Chi 0 4 86 0 3 Det 0 3 49 0 1 at Was 0 3 70 0 1 Min 0 1 17 3 4 Min 0 0 8 0 1 at NYJ 0 3 49 0 0 at Min 7 3 73 0 2 at Atl SF at Det NYG NYG NYG Chi Chi 0 0 0 0 0 0 0 0

DRIVE STATISTICS

YARDS-GAINED ANALYSIS

	1st D	own		2nd	Down		3rd D	own		4th D	own		Seas	on		By Q	uarter			By H	alf	
	<u>Att</u>	<u>Yds</u>	Avg	<u>1st</u>	2nd	3rd	<u>4th</u>	<u>1st</u>	2nd	OT												
Packers	271	1637	6.0	202	1064	5.3	124	758	6.1	8	17	2.1	605	3476	5.8	1030	910	907	650	1940	1536	-8
Opponents	271	1251	4.6	212	1104	5.2	136	848	6.2	14	31	2.2	633	3234	5.1	624	867	709	976	1491	1744	39

DRIVE ENGINEERING, REGULAR SEASON

	Drives	Drives 6	ended by								Points
QB	Started	TD	FG	MFG	<u>PUNT</u>	BLK	DOWN	TO	SAF	CLK	<u>Yielded</u>
A. Rodgers	108	26	14	5	40	0	3	11	0	9	224
M.Flynn	3	0	0	0	1	0	2	0	0	0	0
Packers	111	26	14	5	41	0	5	11	0	9	224
Opponents	113	13	16	4	44	0	12	18	0	6	139

RED-ZONE EFFICIENCY

	Packers	Opponent
Times Penetrated Opponent 20	30	22
Total Scores	25	18
Touchdowns	20	10
Field Goals-Attempts	5-6	8-9
Touchdown Percentage	667	.454
Scoring Percentage	833	.818
Turnovers	1	1
Downs	2	2
Missed Field Goals	1	1
Interceptions	1	1
Time Ran Out	0	0
Ended Not Trying To Score	1	0
Scores From Outside 20	19	18
Touchdowns	6	4
Field Goals	13	14

AVERAGE FIELD POSITION

AVENAGE FILLD F OSITION		
Season	Packers	Opponent
Drives Started	111	113
Average Field Position	. GB31	OPP30
Drives Started in Plus Territory	5	3
Scores	4	3
Touchdowns	2	1
Field Goals	2	2
Missed Field Goals	0	0
Punts	0	0
Turnovers	0	0
Turnover on Downs	0	0
Ran Out Clock	0	0
Drives Started Inside/At Own 20	28	31

GOAL-TO-GO SITUATIONS, REGULAR SEASON

	Summary	y				GTG Plays						
	Total	TD	Pct	FG	MFG	TO	CLK	DOWN	Plays	TD	Pct	
Packers	19	15	.789	3	0	0	0	1	54	15	.278	
Opponents	11	7	.636	3	0	0	0	1	30	6	.200	

MISCELLANEOUS

WEEKLY INACTIVES

9/12	at	Philadelphia:	Q.Johnson, T.Lang, N.McDonald, M.Neal, M.Newhouse, A.Quarless, B.Underwood, C.Wilson
9/19		Buffalo:	D.Bishop, K.Hall, T.Lang, N.McDonald, M.Neal, M.Newhouse, A. Quarless, B.Underwood
9/27	at	Chicago:	B.Jones, T.Lang, N.McDonald, D.Nance, M.Neal, M.Newhouse, P.Lee, C.Peprah
10/3		Detroit:	B.Chillar, Q.Johnson, T.Lang, N.McDonald, M.Newhouse, C.Peprah, S.Sheilds, J.Wynn
10/10	at	Washington:	N.Barnett, B.Chillar, Q.Johnson, N.McDonald, M.Newhouse, S.Shields, M.Tauscher, J.Wynn
10/17		Miami:	B.Chillar, J.Finley, C.Matthews, N.McDonald, M.Neal, M.Newhouse, R.Pickett, M.Tauscher
10/24		Minnesota:	Q.Johnson, N.McDonald, M.Montgomery, M.Neal, M.Newhouse, B.Poppinga, M.Simpkins, M.Tauscher
10/31	at	N.Y. Jets:	D.Briggs, Q.Johnson, N.McDonald, D.Nance, M.Newhouse, R.Pickett, M.Tauscher, B.Underwood
11/7		Dallas:	D.Driver, R. Francois, P.Lee, N.McDonald, M.Newhouse, A.Quarless, M.Tauscher, J.Wynn
11/21	at	Minnesota:	D.Briggs, K.Hall, S.Havner, N.McDonald, M.Newhouse, J.Starks, B.Underwood, J.Wynn
11/28	at	Atlanta:	
12/5		San Francisco:	
12/12	at	Detroit:	
12/19	at	New England:	
12/26		N.Y. Giants:	
1/2		Chicago:	
SEASO	N TO	TALS: N.McDo	nald (10), M.Newhouse (10), Q.Johnson (5), M.Neal (5), M.Tauscher (5), T.Lang (4), B.Under

SEASON TOTALS: N.McDonald (10), M.Newhouse (10), Q.Johnson (5), M.Neal (5), M.Tauscher (5), T.Lang (4), B.Underwood (4), J.Wynn (4), B.Chillar (3), A.Quarless (3), D.Briggs (2), K.Hall (2), P.Lee (2), D.Nance (2), C.Peprah (2), R.Pickett (2), S.Shields (2), N.Barnett (1), D.Bishop (1), D.Driver (1), J.Finley (1), R.Francois (1), S.Havner (1), B.Jones (1), C.Matthews (1), M.Montgomery (1), B.Poppinga (1), M.Simpkins (1), J.Starks (1), C.Wilson (1)

NON-OFFENSIVE SCORES

REGULAR SEASON

Packers (4): C.Woodson 48-yard interception return vs. Det., Oct. 3; D.Bishop 32-yard interception return vs. Min, Oct. 24; N.Collins 26-yard fumble return vs. Dal, Nov. 7; C.Matthews 62-yard interception return vs. Dal, Nov.7

Opponent (1): D.Hester 62-yard punt return at Chi, Sept. 27

TIME SPENT IN THE

		
[F	Packers	Packers
Opponent	In Lead	Trailing
9/12 at Phi	. 31:48	6:31
9/19 Buf	. 56:49	0:00
9/26 at Chi	. 48:13	7:43
10/3 Det	. 55:51	0:00
10/10 at Was	. 52:52	0:00
10/17 Mia	5:49	22:53
10/24 Min	. 32:19	10:15
10/31 at NYJ	. 49:41	0:00
11/7 Dal	. 44:15	0:00
11/21 at Min	. 35:14	11:22
11/28 at Atl		
12/5 SF		
12/12 at Det		
12/19 at NE		
12/26 NYG		
1/2 Chi		
SEASON	412:51	58:44
SEASON AVG	.41:17	5:52

TWO-POINT CONVERSIONS

Packers (0):

Opponent (0):

PENALTIES AND REPLAY CHALLENGES

PENALTY STATISTICS

Regular Season	Packers	Opponent
Times Penalized after Offensive Gain	5	10
Gains Wiped Out, Offensive Penalties	35	55
Touchdowns Cost	1	1
Field Goals Cost	0	2
First Downs Lost	0	1
Intentional Grounding Penalties	1	1
Defensive Pass Interference, Times Flagged	5	2
Yards Given Up	73	10
Defensive 3rd/4th Down Flags (kept drive alive)	2	0
Kick/Punt Return Penalties	4	4
Return Yards Wiped Out	29	121

Touchdowns nullified — GREEN BAY (1): A.Rodgers pass to J.Finley for 15 yards at Chi (Sept. 27) — **OPPONENTS (1):** L.McCoy rushed 2 yards at Phi (Sept. 12)

2010 REPLAY CHALLENGES

PACKERS (3/5)

Date, Opp.	Initial Kuling	Ruling
9/19, vs. Buf	A.Rodgers pass incomplete to J.Jones	Upheld
9/27, at Chi	A.Rodgers pass to J.Jones, fumbles, recovered by Chi	Upheld
10/24, vs. Min	P.Harvin 13-yard run, TD	. Reversed
10/24, vs. Min	B.Favre pass to V.Shiancoe for 17 yards, TD	. Reversed
10/31, at NYJ	S.Weatherford 18-yard run	. Reversed

OPPONENTS (2/8)

Date, Opp.	Initial Ruling Ruling
9/12, at Phi	K.Kolb pass intercepted by C.WoodsonReversed, ruled incomplete
9/27, at Chi	J.Kuhn to Chi 25 for 15 yards Reversed, ruled down
9/27, at Chi	J.Cutler pass to E.Bennett for 5 yards
10/3, vs. Det	Sh.Hill pass intercepted by C.Woodson
10/17, vs. Mia	R.Brown to GB 27 for no gain
10/31, at NYJ	B.Smith to GB29 for 4 yards, fumbled recovered by T.Williams Upheld
10/31, at NYJ	M.Sanchez pass intercepted by T.Williams
11/7, vs. Dal	B.Jackson for 2 yards, TD

REPLAY ASSISTANT (2/5)

Last two minutes of the half and overtime

Date, Opp.	Initial Ruling	Ruling
9/12, at Phi	A.Rodgers pass to D.Driver for 6 yards, TD	. Upheld
10/10, at Was	A.Rodgers pass intercepted by L.Landry	. Upheld
10/17, vs. Mia	C.Henne pass to B.Marshall for 25 yards, TD	Reversed
10/24, vs. Min	B.Favre pass to P.Harvin for 35 yards, TD	Reversed
11/21, at Min	A.Rodgers pass to J.Jones for 3 yards, TD	. Upheld

2010 REGULAR-SEASON PENALTIES ACCEPTED (53)

OFFENSE (24)
Delay of Game (2) — A.Rodgers at Chi (Sept. 27), at NYJ (Oct. 31)

False Start (14) - B.Bulaga vs. Buf (Sept. 19) twice at Was (Oct. 10); C.Clifton twice at Chi (Sept. 27), at NYJ (Oct. 31); D.Colledge vs. Buf (Sept. 19), vs. Mia (Oct. 17), vs. Min (Oct. 24); D.Nance vs. Buf (Sept. 19); J.Sitton vs. Mia (Oct. 17), vs. Dal (Nov. 7); M.Tauscher twice at Chi (Sept. 27)

Holding (5) — B.Bulaga vs. Mia (Oct. 17); D.Colledge at Chi (Sept. 27); A.Quarless at Was (Oct. 10); J.Sitton at Chi (Sept. 27); M.Tauscher at Chi (Sept. 27)

Illegal Formation (1) — C.Clifton at Chi (Sept. 27)

Intentional Grounding (1) — A.Rodgers at Chi (Sept. 27)

Tripping (1) - D.Colledge at Phi (Sept. 12)

DEFENSE (21)

12 Men On Field (1) — Team vs. Det (Oct. 3)

Facemask (2) — C.Matthews at Chi (Sept. 27); A.Hawk vs. Det. (Oct. 3)

Holding (4) — B.Poppinga at Was (Oct. 10); B.Chillar at NYJ (Oct. 31); C.Woodson at Phi (Sept. 12), vs. Mia (Oct. 17)

Illegal Contact (3) — T.Williams at Was (Oct. 10); C.Woodson at Was (Oct. 10), vs. Mia (Oct. 17)

Illegal Use of Hands (1) — C.Woodson at Was

Neutral Zone Infraction (1) — F.Zombo at Min

Pass Interference (5) — M.Burnett at Chi (Sept. 27); C.Woodson vs. Buf (Sept. 19), at Chi (Sept. 27), vs. Det (Oct. 3), at Was (Oct. 10)

Roughing the Passer (1) — F.Zombo at Chi (Sept. 27)

Unnecessary Roughness (3) — N.Collins at Chi (Sept. 27), vs. Min (Oct. 24), vs. Dal (Nov. 7)

SPECIAL TEAMS (8) Chop Block (1) — D.Martin at Was (Oct. 10)

False Start (1) - T.Crabtree vs. Buf (Sept. 19)

Illegal Block (2) — K.Hall vs. Mia (Oct. 17); D.Martin at Chi (Sept. 27)

Illegal Formation (1) — Team vs. Mia (Oct. 17)

Illegal Forward Pass (1) - D.Driver at Chi (Sept. 27)

Illegal Touch (1) - P.Lee vs. Buf (Sept. 19)

Offside (1) - D.Bishop at Chi (Sept. 27)

2010 SUPERLATIVES

LONGEST RETURNS

Packers

<u>Type</u>	Yards	Opp, Date	<u>Player</u>
Interception	64	at Was, Oct. 10	T.Williams
Interception	62	vs. Dal, Nov. 7	C.Matthews
Punt	52	at Was, Oct. 10	T.Williams
Kickoff	51	at Phi, Sept. 12	J.Nelson
Kickoff	49	vs. Dal, Nov. 7	S.Shields

No. of ret. 20-plus yards in length: 26 (20 kickoffs, 5 interceptions, 1 punt) No. of returns 40-plus yards in length: 8 (4 kickoffs, 3 interceptions, 1 punt)

Opponent

Oppono	••••		
<u>Type</u>	<u>Yards</u>	Opp, Date	<u>Player</u>
Punt	62t	at Chi, Sept. 27	D.Hester
Kickoff	48	Min, Oct. 24	P.Harvin
Kickoff	47	at NYJ, Oct. 31	B.Smith
Kickoff	44	at Chi, Sept. 27	D.Manning
Kickoff	41	Buf, Sept. 19	C.Spiller

No. of ret. 20-plus yards in length: 37 (33 kickoffs, 3 punts, 1 interception) No. of returns 40-plus yards in length: 5 (4 kickoff,1 punt)

LONGEST PLAYS FROM SCRIMMAGE

No. plays 40-plus yards: 6 (5 pass, 1 run)

racker	5		Opponent								
<u>Yards</u>	Opp.	<u>Play</u>	Yards	Opp.	<u>Play</u>						
86t	Mia	A.Rodgers to G.Jennigs	52	at Was	D.McNabb to S.Moss						
48	Det	A.Rodgers to D.Driver	49	at NYJ	M.Sanchez to J.Cotchery						
47	at Min	A.Rodgers to G.Jennings	48t	at Was	D.McNabb to A.Armstrong						
46t	at Min	A.Rodgers to G.Jennings	41	Dal	J.Kitna to D.Bryant						
45	Min	A.Rodgers to J.Jones	40	at NYJ	M.Sanchez to D.Keller						
Long r	un:		Long run:								
71	at Wash	B.Jackson	40	Det	Sh.Hill						
27	at NYJ	B.Jackson	31	at Phi	M.Vick						
18	at Phi	R.Grant	25	at Chi	J.Cutler						
18	at Phi	B.Jackson	25	at Min	A.Peterson						
18	at Chi	J.Kuhn	23	at Phi	M.Vick						
No. play	s 20-plus	yards: 34 (31 pass, 3 run)	No. plays 20-plus yards: 38 (31 pass, 7 run)								

Opponent

No. plays 40-plus yards: 7 (6 pass, 1 run)

WEEKLY INDIVIDUAL STATISTICAL LEADERS

PACKERS WEEKLY LEADERS

								Rush				Receivi	ng				
9/12	at	Philadelphia:	Scoring Crosby 9	: Passing : Rodgers	188	Carries Jackson		Yards Jackson	63	Reception Driver	<u>ons</u> 5		82	Tackles (S Matthews	Solo) 9 (8)	Sacks Matthews	3
				:		:		:		Jennings	5	:				:	
9/19		Buffalo:	Crosby 10	Rodgers	255	Jackson	11	Kuhn	36		4	Finley	103	Hawk	10 (4)	Matthews	3
				<u>:</u>		:	_			Finley	4	:				:	
9/27	at	Chicago:	•	Rodgers	316	: Jackson	7	Kuhn	31 :		9	:	445	Williams	7 (7)	: 3 tied with	1
40.0		D	Rodgers 6	•	404	:		:		Finley		Finley		Hawk	7 (5)	:	
10/3		Detroit:	4 tied with 6	Rodgers		Jackson Kuhn	9	Kuhn	39	Finley	4	Driver	89	Woodson	14 (11)	3 tied with	1
10/10	at	Washington:	Crosby 7	Rodgers	293	Jackson	10	Jackson	115	Jackson	5	J.Jones	65	Bishop	13 (10)	Matthews	1.5
10/17		Miami:	Crosby 8	Rodgers	313	Jackson	12	Jackson	53	Jennings	6	Jennings	133	Hawk		(none)	
				:		:		:				:		Bishop	16 (7)	:	
10/24		Minnesota:	4 tied with 6			: Jackson		Jackson		Jennings		: J.Jones	107		13 (10)	: Wynn	1
10/31	at	N.Y. Jets:	Crosby 9	Rodgers	170	Jackson	15	Jackson	55 :	Jennings	6	Jennings	81	Bishop	13 (12)	Chillar	1
44/7		Deller	ll 40	Dadass	000		40			1.1			400	MACHERINA	0 (0)	Matthews	. 1
11/7		Dallas:	Jackson 12	Rodgers		: Jackson : Kuhn	13 13	: Kuhn	50	J.Jones	8	: J.Jones	123	Williams Zombo	6 (6) 6 (4)	Four tied with	1 1
11/21	at	Minnesota:	Jennings 18	Rodgers	301	Jackson	14	Nance	37	Jennings	7	Jennings	152	Three tied wit	h 8	Matthews	1
11/28	at	Atlanta:		:		:		:				:	:			:	
12/5		San Francisco:		:		:		:	:							:	
12/12	at	Detroit:						:				:				•	
12/19	at	New England:		:		:		:				:				:	
12/26		N.Y. Giants:		:		:		:				:				:	
1/2		Chicago		:		:		:	:			:	:	;		:	

OPPONENTS WEEKLY LEADERS

									Rush				Receivi	ng					
			Scoring	1	Passing	1 :	Carries	:	Yards	:	Reception	ons:	Yards		Tackles (Solo)	Sacks	
9/12	at	Philadelphia:	Akers	8:	Vick	175 :	Vick	11:	Vick	103:	McCoy	5:	McCoy	47 :	Cole	6	(6)	: Parker	2
9/19		Buffalo:	Jackson	6:	Edwards	102	Lynch	17	Lynch	64 :	Spiller	4 :	Parrish	34 :	Kelsay	8	(7)	: (none)	
9/27	at	Chicago:	Gould	8 :	Cutler	221	Forte	11	Cutler	37 :	Olsen	5 :	Knox	94 :	00	9	(9)	(none)	
				:				:		:		:		:	Urlacher	9	(9)	:	
10/3		Detroit:	Hanson	14:	Hill	331 :	Best	12 :	Hill	53 :	Pettigrew	8 :	Pettigrew	91 :	Delmas	6	(5)	: Delmas	1
				:								:		:				Suh	1
10/10	at	Washington:	Gano	10 :	McNabb	357	Torain	16 :	Torain		Cooley	7 :	Moss	118 :	Landry	13	(10)	Orakpo	2
				:			_	:	_		Moss	7:				_		 .	_
10/17		Miami:					Brown		Brown		Marshall		Marshall	127		5	(-)	Wake	3
10/24		Minnesota:					Peterson		Peterson		Harvin		Harvin		Greenway		(10)	(none)	
10/31	at	N.Y. Jets:	(none)	:	Sanchez	256	Tomlinson	16	Tomlinson	54 :	Tomlinson	5 :	Cotchery	89 :	Harris	9	(8)	Harris	1
44/7		Deller	D	_ :	IV:	400	Dankan	. :	1	40:	Donor	, :	D	. :	Dun alda a	40	(0)	Lowery	1
11/7		Dallas:	Bryant	٥:	Kitna	103	Barber	0:	Jones	10 :	Bryant	9:	Bryant	86	Brooking	10	(8)	Ball	0.5
11/01	o+	Minnocoto	Longwoll	2:	Fours	200	Dotoroon	44:	Dotoroon	70:	Three tied w	: :+h 2 :	Diec	EG :	Handaraan	7	(E)	Scandrick	0.5
11/21 11/28	at at	Minnesota: Atlanta:	Longwell	٥.	Favre	200	Peterson	14	Peterson	72 :	Three tied w	IIII 3 :	nice	56 :	Henderson	1	(5)	: Edwards	2
12/5		San Francisco:		:				:		:		:		:				:	
12/12	at	Detroit:		:				:		:		:		:				:	
12/12	at	New England:		:				:		:		:		:				:	
12/13	uı	N.Y. Giants:		:				:		:		:		:				:	
1/2		Chicago		:		:		:		:		:						:	
1,2		Sillougo		:				:				:		:				:	
				:		:	:	:		:		:		:				:	

TURNOVER STATISTICS AND NOTES

TAKEAWAY ANALYSIS **Packers Packers** Take Give NFC NFL Aways Aways Diff Cum Int Fum Tot Int Fum Tot Rank Rank 11t 21t BUF 2 0 0 0 2 0 +2 +1 7t 14t 2 -1 0 8t 14t DET 2 2 19t 1 3 2 -1 -1 9t Was 0 2 -1 -2 10 20t 0 -2 MIA O 0 19t 1 1 1 10t 1 MIN 3 0 3 2 0 2 +1 7t 16t 2 3 0 NY.I 0 0 +2 +3 6t 13t DAL 2 2 4 0 0 0 4t 5t +4 +6 4t Bve 3 1 2 0 0 0 +2 +8 3 5 Min Atl SF Det NF NYG CHI Total 15 6 21 9 13 3 5 HOME GAMES UPPERCASED IN BOLD

Regular Season Takeaw	ay Breakd	<u>lown</u>
_	<u>Packers</u>	Opponent
Total	21	13
Interceptions	15	9
Fumble Rec	6	4
Points off Turnovers	87	18
Touchdowns	12	0
Field Goals	1	6
Didn't attempt score	1	1
Time ran out	0	1
REGULAR SEASON TOU(Packers (4): C.Woodson 48- 3; D.Bishop 32-yard INT return 26-yard fumble return vs. Dal	yard INT retu vs. Min, Oct	rn vs. Det, Oct. . 24; N.Collins

Opponent (0):

INT return vs. Dal, Nov. 7

ZOTO INLUGIND	VVIILIV
When	_
Record	
+4 turnover margin	1-0
+3 turnover margin	0-0
+2 turnover margin	2-0
+1 turnover margin	2-0
even turnover margin	0-1
-1 turnover margin	2-2
-2 turnover margin	0-0
-3 turnover margin	0-0
-4 turnover margin	0-0
recording 0 takeaways	0-0
recording 1 takeaway	1-3
recording 2 takeaways	
recording 3 takeaways	3-0
recording 4 takeaways	
recording 5 takeaways	
recording 0 giveaways	
recording 1 giveaway	
recording 2 giveaways	
recording 3 giveaways	
recording 4 giveaways	
recording 5 giveaways	
recording 0 interceptions	
recording 1 interception .	
recording 2 interceptions	
recording 3 interceptions	
recording 4 interceptions	
surrendering 0 interceptio	
surrendering 1 interceptio	
surrendering 2 interceptio	
surrendering 3 interceptio	
recovering 0 fumbles	
recovering 1 fumble	4-0
recovering 2 fumbles	
recovering 3 fumbles	
losing 0 fumbles	
losing 1 fumble	
losing 2 fumbles	
losing 3 fumbles	U-U

2010 RFCORD WHFN...

TAKEAWAY SUMMARY (21)

9/12 at Philadelphia: T.Williams (fumble recovery)

9/19 Buffalo: M.Burnett (interception), B.Chillar (interception)

9/27 at Chicago: D.Martin (interception)

10/3 Detroit: A.Hawk (interception), R.Pickett (fumble), C.Woodson (interception)

10/10 at Washington: T.Williams (interception)

10/17 Miami: T.Williams (interception)

10/24 Minnesota: N.Collins (interception), D.Bishop (interception), A.Hawk (interception)

10/31 at N.Y. Jets: T.Williams 2 (fumble recovery, interception), C.Woodson (interception)

11/7 Dallas: J.Bush (fumble recovery), N.Collins (fumble recovery), C.Matthews (interception), S.Shields (interception)

11/21 at Minnesota: A.Hawk (fumble recovery), T.Williams (interception)

11/28 at Atlanta:

12/5 San Francisco:

12/12 at Detroit:

12/19 at New England:

12/26 N.Y. Giants:

1/2 Chicago:

SEASON TOTALS: T.Williams 6 (four interceptions, two fumble recoveries), A.Hawk 3 (two interceptions, fumble recovery), N.Collins 2 (interception, fumble recovery), C.Woodson 2 (two interceptions), D.Bishop 1 (interception), M.Burnett 1 (interception), J.Bush 1 (fumble recovery), B.Chillar 1 (interception), D.Martin 1 (interception), C.Matthews 1 (interception), R.Pickett 1 (fumble recovery), S.Shields 1 (interception)

GIVEAWAY SUMMARY (13)

9/12 at Philadelphia: A.Rodgers 2 (two interceptions)

9/19 Buffalo: (none)

9/27 at Chicago: J.Jones (fumble), A.Rodgers (interception)

10/3 Detroit: J.Nelson 2 (two fumbles), A.Rodgers 2 (two interceptions)

10/10 at Washington: D.Lee (fumble), A.Rodgers (interception)

10/17 Miami: A.Rodgers (interception)

10/24 Minnesota: A.Rodgers 2 (two interceptions)

10/31 at N.Y. Jets: (none)

11/7 Dallas: (none)

11/21 at Minnesota: (none)

11/28 at Atlanta:

12/5 San Francisco:

12/12 at Detroit:

12/19 at New England:

12/26 N.Y. Giants:

1/2 Chicago:

SEASON TOTALS: A.Rodgers 9 (nine interceptions), J.Nelson 2 (two fumbles), D.Lee (fumble), J.Jones (fumble)

Packers (87) **Date** Opp. **Turnover** Result **Points** Fumble Interception TD TD at Phi 9/19 Buf 9/19 Interception TD 10/3 Interception TD Det Mia Fumble Interception TD TD 10/3 10/17 10/24 Interception TD 10/24 Min Interception FG TD 10/31 at NYJ Interception 11/7 Dal Interception 11/7 Dal Fumble TD Interception 11/21 at Min Interception TD

TAKEAWAY POINTS

Oppo	onent (*	18)		
Date	Opp.	Turnover	Result	Points
9/12	at Phi	Interception	FG	3
9/12	at Phi	Interception	FG	3
9/27	at Chi	Fumble	FG	3
10/3	Det	Interception	FG	3
10/3	Det	Fumble	FG	3
10/10	at Was	Interception	FG	3

PLAYER PARTICIPATION

NEL WEEK 144							_			_	<u> </u>							
Servert Methods	NFL WEEK	1	2	3	4	5	6	7	8	9	10	11	12	13	14	16	17	— Season Totals —
Self-John Fig. Fi												at ATL	SF	at DET	at NE	NYG	<u>CHI</u>	
Select S																		4 4 0 1
Substance Subs																		
Briggs Payer										1								
Bullyshe		SUB	INA	SUB	SUB	MLB	MLB			1								
Burneth Monday Say		-	-	-	-		-			1								
Bunh, Jarraff Sulf Sul																		
Camposell, Children FS PS PS PS PS PS PS PS																		
Chulke, Temporo B. L.B. Sull Sull Sull Sull Sull Sull Sull Sul	,																	10 1 0 0
Clinhon, Clinhon LT																		1 1 1
Calledoge, Duryn Co Co Co Co Co Co Co C										1								
Colline, Mick FS FS FS FS FS FS FS F																		
Chatters, from Sulfe Sulf Sulf Sulf Sulf Sulf Sulf Sulf Sulf																		
Creaty, Masson SUB	,																	
Direct D	,									1								
Finis, James May Duly Duly Duly Duly Duly Duly Sulg Sulg Sulg Sulg Sulg Sulg Sulg Sulg										1								
Flynn, Mart ONP ON																		
Francois, Robert PS																		
Glacomini, Bender PS PS FS	•		DNP							1								
Goode Bert SUB	,		-					SUB										3 0 0 1
Goordy, Loads								-										
Grant, Ryan RB		SUB																10 0 0 0
Green, Findward		-																
Greco, Michael		RB	IR	IR	IR	l IR	IR	IR										
Hall Krony		-	-	-		-				1	SUB							3 0 0 0
Harrell, Griaham		-	-	-							-							
Harrell, Justin SUB R																		8 4 0 2
Harris, Al, PUP PUP PUP PUP PUP PUP PUP PUP PUP PU																		
Harmer, Spencer											IR							1 0 0 0
Hawk, A.J. SUB BLB		PUP	PUP	PUP		PUP	PUP	PUP	PUP	1 -								
Jackson, Brandon SUB RB SUB RB RB RB RB RB RB RB			-	-		-	-	-	-									
Janking, Gullen ROE ROE SUB																		
Janning, Grag WR										1								
Johnson, James	,																	
Johnson, Ouinn INA FB FB INA INA SUB INA INA SUB INA INA SUB INA INA SUB INA I										WR								10 10 0 0
Jones, Bard ROLB										-								
Jones, James																		
Kuhn, John SUB SUB RB SUB																		
Lang T.J. INA INA INA INA INA SUB																		
Le. Donald SUB										1								
Lee, Pat																		
Levine, Anthony PS PS PS PS PS PS PS P																		
Martin, Derrick SUB																		8 1 0 2
Masthay, Tim Sub Colb										1								1 1 1 1
Mathews, Clay LOLB	,																	
McDonaid, Nick INA																		
Montgomery, Michael																		
Nance, Dimífrir - SUB																		
Neal, Mike		aei -																
Nelson, Jordy SUB		-								1								
Newhouse, Marshall INA I																		
Peprain, Charrile SUB SUB INA INA INA LDE LD																		
Flokett, Ryan SUB LDE																		
Poppinga, Brady																		
Quarless, Andrew INA SUB 2TE SUB SUB SUB SUB SUB SUB NA SUB TO 1 0 3 Raji, B.J. NT 0																		
Raji, B.J. NT																		
Rivera, Mike																		
Rodgers, Aaron QB QB QB QB QB QB QB Q						IN I												10 10 0 0
Ross, Jay						- OB				1								10 10 0 0
Shields, Sam Sub S	• ,	QВ	QВ	QВ	QВ	QB	QВ											10 10 0 0
Simpkins, Maurice		200	CLID	200	INIA	1010	CLID											0 4 0 0
Sitton, Josh RG RG RG RG RG RG RG R									SUB	SUB	3CB							
Spitz, Jason SUB SUB <t< td=""><td></td><td></td><td></td><td></td><td></td><td></td><td></td><td></td><td>P.C</td><td>BC.</td><td>BC.</td><td></td><td></td><td></td><td></td><td></td><td></td><td></td></t<>									P.C	BC.	BC.							
Starks, James PUP <																		
Swain, Brett SUB SUB <t< td=""><td></td><td></td><td></td><td></td><td></td><td></td><td></td><td></td><td></td><td></td><td></td><td></td><td></td><td></td><td></td><td></td><td></td><td></td></t<>																		
Tauscher, Mark RT RT RT RT RT RT INA SUB SUB SUB INA INA INA INA INA SUB SU																		
Underwood, Brandon INA INA Valden, Frik SUB VALDEN,																		
Walden, Erik - - - - - - - SUB SUB SUB Wells, Scott C																		
Wells, Scott C <t< td=""><td></td><td>INA INA</td><td>IIVA</td><td>SOR</td><td>SOR</td><td>SOR</td><td>SOR</td><td>SOR</td><td></td><td></td><td></td><td></td><td></td><td></td><td></td><td></td><td></td><td></td></t<>		INA INA	IIVA	SOR	SOR	SOR	SOR	SOR										
West, Chastin PS DB UBB DB DB DB	,	-	-	-	-	_	-	-										
Wilhelm, Matt - - - - - - SUB SUB SUB Williams, Johnny -																		
Williams, Johnny -		PS	48	25	28	PS	PS	48										
Williams, Tramon RCB		-	-	-	-		-	-	SUB									ა U U U
Wilson, C.J. INA SUB SUB SUB LDE SUB LDE SUB SUB SUB P 2 0 1 Woodson, Charles LCB								-	-									10 10 0 0
Woodson, Charles LCB										1								
Wynn, Jarius - SUB SUB INA INA SUB SUB SUB INA INA 5 0 0 4																		
		LCB																
ZUIIIVU, ITAIIN JUD JUD NOLD NOLD JUD JUD JUD NOLD NOLD NOLD NOLD NOLD NOLD NOLD NOL		CI ID																
	ZUIIIDU, FIZIIK	OUB	OUB	KOLB	KOLB	3UB	OUB	OUB	KULB	KOLB	KULB			<u> </u>				10 0 0 0

STARTERS IN BOLD AT POSITION; DNP — Did not play; INA — Inactive; IR — Injured reserve; PUP — Physically unable to perform; PS — Practice squad; SUB — Substitute; 5DB — started as fifth defensive back; 5LB — started as fifth linebacker; 2TE — started as second tight end; 3WR — started as third wide receiver; 3CB — started as third cornerback

SEASON-HIGHS/W-L BREAKDOWN

INDIVIDUAL

Longest Scoring Run — 9, Aaron Rodgers, Sept. 19 vs. Buffalo Longest Non-Scoring Run — 71, Brandon Jackson, Oct. 10 at Washington Longest Scoring Pass — 86, Aaron Rodgers to Greg Jennings, Oct. 17 vs. Miami Longest Non-Scoring Pass — 48, Aaron Rodgers to Donald Driver, Oct. 3 vs. Detroit

Longest Kickoff Return — 51, Jordy Nelson, Sept. 12 at Philadelphia Longest Punt Return — 52, Tramon Williams, Oct. 10 at Washington Longest Interception Return — 64, Tramon Williams, Oct. 10 at Washington Longest Punt — 58, Tim Masthay, Sept. 27 at Chicago Longest Field Goal — 56, Mason Crosby, Sept. 12 at Philadelphia Most Field Goals Attempted — 4, twice, most recently Mason Crosby, Oct. 31 at N.Y. Jets Most Field Goals Made — 3, Mason Crosby, Oct. 31 at N.Y. Jets Most Touchdowns — 3, Greg Jennings, Nov. 21 at Minnestoa

Most Rushing Attempts — 18, Brandon Jackson, Sept. 12 at Philadelphia Most Rushing Yards — 115, Brandon Jackson, Oct. 10 at Washington Most Passing Attempts — 46, Aaron Rodgers, Oct. 10 at Washington

Most Passing Yards — 316, Aaron Rodgers, Sept. 27 at Chicago Most Touchdown Passes — 4, Aaron Rodgers, Nov. 21 at Minnesota

Most Receptions — 9, Donald Driver and Jermichael Finley, Sept. 27 at Chicago Most Receiving Yards — 152, Greg Jennings, Nov. 21 at Minnesota Most Total Yards from Scrimmage — 152, Greg Jennings, Nov. 21 at Minnesota

Most Defensive Interceptions — 1, eight times, most recently Tramon Williams, Nov. 21 at Minnesota

Most Tackles — 16, Desmond Bishop and A.J. Hawk, Oct. 17 vs. Miami
Most Solo Tackles — 12, twice, most recently Desmond Bishop, Oct. 31 at N.Y. Jets
Most Sacks — 3, twice, most recently Clay Matthews, Sept. 19 vs. Buffalo
Most Passes Defensed — 3, twice, most recently Tramon Williams and Charles Woodson, Oct.
3 vs. Defroit

TEAM

Offensive Most...

First Downs — 26, Nov. 7 vs. Dallas
Rushing Attempts — 35, Nov. 7 vs. Dallas
Rushing Yards — 157, Oct. 10 at Washington
Pass Attempts — 46, Oct. 10 at Washington
Completions — 34, Sept. 27 at Chicago
TDs Thrown — 4, Nov. 21 at Minnesota
Int. Thrown — 2, three times, most recently Oct. 24 vs. Minnesota
Net Passing Yards — 316, Sept. 27 at Chicago
Offensive Plays — 71, Nov. 7 vs. Dallas
Total Offense — 427, Oct. 10 at Washington
Time of Possession — 37:56, Nov. 7 vs. Dallas
Turnovers — 4, Oct. 3 vs. Detroit
Fumbles — 2, three times, most recently Nov. 7 vs. Dallas
Fumbles Lost— 2, Oct. 3 vs. Detroit

Longest Scoring Drives
Plays — 16, Nov. 7 vs. Dallas
Yards — 93, Nov. 7 vs. Dallas
Time — 9:13, Nov. 7 vs. Dallas
Shortest Scoring Drives
Plays — 1, Oct. 17 vs. Miami
Yards — -1, Oct. 10 at Washington
Time — 0:14, Oct. 17 vs. Miami

Defensive Fewest...

First Downs Allowed — 12, Nov. 7 vs. Dallas
Rushing Att. Allowed — 14, Nov. 7 vs. Dallas
Rushing Yards Allowed — 39, Nov. 7 vs. Dallas
Pass Att. Allowed — 18, Sept. 19 vs. Buffalo
Pass Comp. Allowed — 11, Sept. 19 vs. Buffalo
Net Passing Yards Allowed — 62, Sept. 19 vs. Buffalo
Total Plays Allowed — 48, twice, most recently, Nov. 7 vs. Dallas
Total Yards Allowed — 186, Sept. 19 vs. Buffalo

Defensive Most...

Takeaways — 4, Nov. 7 vs. Dallas Interceptions — 3, Oct. 24 vs. Minnesota Fumbles Forced — 3, Sept. 12 at Philadelphia Fumbles Recovered — 1, four times, most recently Nov. 21 at Minnesota Passes Defensed — 11, twice, Oct. 31 at N.Y. Jets Sacks — 6, Sept. 12 at Philadelphia

2014) rogulor or		2000	rogular co	acan		2000 -	ogular coo	con	1992-pr	ocont.	
Home	regular se Road	Overall :	Home	regular se Road	Overall		zuus i ome	egular sea Road	Overall	: Home	Road	Overall
Overall	3-2	7-3	6-2	5-3	11-5	: "	4-4	2-6	6-10	111-38	74-75	185-113
On Grass	1-2	5-3	6-2	3-2	9-4	:	4-4	0-4	4-8	: 111-38	45-31	156-69
On Artificial Surfaces	2-0	2-0	0-0	2-1	2-1	:	0-0	2-2	2-2	0-0	29-44	29-44
In Open-Air Stadiums	2-2	6-3	6-2	2-2	8-4	•	4-4	1-4	5-8	: 111-38	48-47	159-85
In Indoor Stadiums	1-0	1-0	0-0	3-1	3-1		0-0	1-2	1-2	0-0	26-27	26-27
vs. Division Opponents	1-1	3-1	2-1	2-1	4-2	:	3-0	1-2	4-2	: 52-13	34-32	86-45
vs. NFC	2-2	5-2	5-1	4-2	9-3	:	3-3	2-4	5-7	86-25	56-56	142-81
vs. AFC	1-0	2-1	1-1	1-1	2-2	:	1-1	0-2	1-3	25-13	18-19	43-32
When scoring first	2-2	6-3	6-1	3-1	9-2	:	3-0	2-3	5-3	: 76-15	49-30	125-45
When Opponent scored first0-0	1-0	1-0	0-1	2-2	2-3	:	1-4	0-3	1-7	34-23	25-45	59-68
In overtime	0-1	0-2	0-0	0-0	0-0	:	0-0	0-2	0-2	5-3	1-5	6-8
When leading after first quarter	1-2	3-3	4-1	3-1	7-2	:	2-0	2-1	4-1	61-11	42-20	103-31
When leading at halftime3-0	3-2	6-2	6-0	5-1	11-1	:	4-0	1-2	5-2	85-8	60-23	145-31
When leading after third quarter4-0	3-2	7-2	5-0	4-1	9-1	•	3-0	2-3	5-3	91-5	68-18	159-23
When trailing after first quarter0-0	2-0	2-0	0-1	1-1	1-2	•	1-3	0-3	1-6	23-20	11-36	34-56
When trailing at halftime1-0	1-0	2-0	0-1	0-2	0-3		0-4	0-4	0-8	17-25	12-47	29-72
When trailing after third quarter	1-0	1-1	1-2	1-2	2-4		0-3	0-3	0-6	13-30	4-57	17-87
When tied at halftime	0-0	0-1	0-1	0-0	0-1		0-0	1-0	1-0	9-5	3-5	12-10
On Thursday	0-0	0-0	0-0	1-0	1-0		0-0	0-0	0-0	1-0	3-5	4-5
On Friday	0-0	0-0	0-0	0-0	0-0	:	0-0	0-0	0-0	: 0-0	1-0	1-0
On Saturday	0-0	0-0	0-0	0-0	0-0	:	0-0	0-0	0-0	: 1-0	2-0	3-0
On Sunday/Early Games	2-1	4-2	3-1	3-1	6-2	:	2-3	1-4	3-7	77-23	35-38	112-61
On Sunday/Late Afternoon Games	1-0	1-0	1-1	1-1	2-2	:	1-0	1-0	2-0	15-8	14-17	29-25
On Sunday/Night Games2-0	0-0	2-0	1-0	0-0	1-0	:	0-1	0-0	0-1	9-2	7-1	16-3
On Monday	0-1	0-1	1-0	0-1	1-1	:	1-0	0-2	1-2	9-5	11-14	20-19
When Packers had 100-yard rusher	0-1	0-1	1-0	2-0	3-0	:	3-1	0-0	3-1	33-8	25-8	58-16
When Packers had 100-yard receiver	1-1	4-2	4-0	2-3	6-3	:	1-1	1-4	2-5	49-14	28-27	77-41
When Packers had 300-yard passer	1-1	1-1	2-0	1-2	3-2		1-1	1-1	2-2	22-10	20-14	42-24
When Opponent had 100-yard rusher 1-0	1-0	2-0	0-1	1-0	1-1		1-3	0-2	1-5	18-16	15-22	33-38
When Opponent had 100-yard receiver 0-1	0-2	0-3	2-0	0-1	2-1	:	1-4	1-2	2-6	: 30-13	19-29	49-42
When Opponent had 300-yard passer 1-0	0-1	1-1	0-0	0-1	0-1	:	0-1	0-1	0-2	: 11-7	9-14	20-21
		:				:				:		

TRANSACTIONS BY DATE

5/20	Signed QB Graham Harrell; Waived QB Chris Pizzotti
6/15	Signed DE Johnny Jolly
6/17	Signed CB Tramon Williams
6/18	Waived CB Trevor Ford, S Khalil Jones, LB Tim Knicky and QB Noah Shepard
6/23	Signed G/T Marshall Newhouse, RB James Starks and DE C.J. Wilson
7/12	Signed TE Andrew Quarless
7/16	Placed DE Johnny Jolly on reserve/ suspended by commissioner
7/20	Signed S Morgan Burnett
7/26	Signed DE Mike Neal
7/30	Signed T/G Bryan Bulaga; Placed NT Aleric Mullins on reserve/did not report list
7/30	Waived LB John Russell
8/5	Signed WR Jason Chery; Placed WR Jeff Moturi (knee) on injured reserve
8/6	Signed WR Donald Driver to contract extension through 2012
8/10	Signed LB Maurice Simpkins; Placed

CB Josh Bell (foot) on injured

Placed S Atari Bigby (ankle), CB

Al Harris (knee), RB James Starks

(hamstring), on physicall unable to

perform; Placed RB Quinn Porter

reserve

Waived WR Shawn Gore

(knee) on injured reserve

8/28

Waived P Chris Bryan, T Chris Campbell, WR Jason Cherv, CB D.J. Clark, C/G Evan Dietrich-Smith, WR Charles Dillon, LB Robert Francois, T Breno Giacomini, QB Graham Harrell, TE Spencer Havner, LB Alex Joesph, S Anthony Levine, RB Kregg Lumpkin, LB Cyril Obiozor, LB Maurice Simpkins, DE Ron Talley, NT Anthony Toribio, WR Chastin West, WR Patrick Williams, DE Jarius Wynn; Placed T/G Allen Barbre (back) and S Will Blackmon (knee) on injured reserve Signed T Chris Campbell, LB Robert

Francois, T Breno Giacomini, QB Graham Harrell, RB James Johnson, S Anthony Levine, LB Maurice Simpkins and WR Chastin West to practice squad

Signed CB Charles Woodson to contract extension through 2014

Placed RB Ryan Grant (ankle) and DE Justin Harrell (knee) on injured reserve; Signed RB Dimitri Nance and DE Jarius Wynn

9/15 Released LB Robert Francois from practice squad; Signed CB Josh Gordy to practice squad

Released T Chris Campbell from 9/23 practice squad; Signed LB Robert Francois to practice squad

6/15/10 Signed

7/16/10

commissioner

Placed on reserve/suspended by

T Breno Giacomini signed by Seattle Seahawks

Signed T Chris Campbell to practice 9/29 squad

10/7 Placed S Morgan Burnett on injured reserve (knee); Signed LB Maurice Simpkins from practice squad; Signed LB Johnny Williams to practice squad

10/13 Placed S Derrick Martin on injured reserve (knee); Signed LB Robert Francois to the active roster; Released LB Johnny Williams from practice squad: Signed S Michael Greco and LB Mike Rivera to practice squad

Placed LB Nick Barnett on injured reserve (wrist); Signed DE Michael Montgomery

10/18 Placed TE Jermichael Finley on injured reserve (knee); Traded conditional draft choice to Jacksonville Jaguars for S Anthony Smith

Released RB James Johnson from 10/20 practice squad; Signed DT Jay Ross to practice squad

10/26 Waived LB Maurice Simpkins; Placed DE Mike Neal (shoulder) and Brady Poppinga (knee) on injured reserve; Signed LB Matt Wilhelm; Claimed LB Diyral Briggs off waivers from **Denver Broncos**

10/27 Signed LB Erik Walden; Placed LB Brad Jones (shoulder) on injured reserve; Claimed NT Howard Green off waivers from N.Y. Jets

11/2 Waived DE Michael Montgomery Activated S Atari Bigby from physically unable to perform list

11/8 Waived CR Al Harris

Waived LB Robert Francois; Activated 11/9 RB James Starks from physically unable to perform list; Released S Michael Greco from practice squad

Placed T Mark Tauscher on injured reserve (shoulder); Signed TE Spencer Havner

Signed LB Robert Francois to practice squad

TRANSACTIONS BY PLAYER

Barbre, Allen — T/G	Francois, Robert — LB
9/4/10 Placed on injured reserve (back)	9/4/10 Waived
Barnett, Nick — LB	9/5/10 Signed to practice squad
10/15/10 Placed on injured reserve (wrist)	9/15/10 Released from practice squad
Bell, Josh — CB	9/23/10 Signed to practice squad
8/10/10 Placed on injured reserve (foot)	10/13/10 Signed to active roster
Bigby, Atari — S	11/9/10 Waived
8/31/10 Placed on reserve/physcially unable	11/15/10 Signed to practice squad
to perform list (ankle)	Giacomini, Breno — T
11/6/10 Activated from reserve/phyiscally	9/4/10 Waived
unable to perform list	9/5/10 Signed to practice squad
Blackmon, Will — S	9/28/10 Signed by Seattle Seahawks
9/4/10 Placed on injured reserve (knee)	Gordy, Josh — CB
Briggs, Diyral — LB	9/15/10 Signed to practice squad
10/26/10 Claimed off waivers from Denver	Gore, Shawn — WR
Broncos	8/28/10 Waived
Bryan, Chris — P	Grant, Ryan — RB
9/4/10 Waived	9/14/10 Placed on injured reserve (ankle
Bulaga, Bryan — T/G	Greco, Michael — S
7/30/10 Signed	10/13/10 Signed to practice squad
Burnett, Morgan — S	11/9/10 Released from practice squad
7/20/10 Signed	Green, Howard — NT
10/7/10 Placed on injured reserve (knee)	10/27/10 Claimed off waivers from N.Y. J
Campbell, Chris — T	Harrell, Graham — QB
9/4/10 Waived	9/4/10 Waived
9/5/10 Signed to practice squad	9/5/10 Signed to practice squad
9/23/10 Released from practice squad	Harrell, Justin — DE
9/29/10 Signed to practice squad	9/14/10 Placed on injured reserve (knee
Chery, Jason — WR	Harris, AI — CB
8/5/10 Signed	8/31/10 Placed on reserve/physically un
9/4/10 Waived	to perform list (knee)
Clark, D.J. — CB	11/8/10 Waived
9/4/10 Waived	Havner, Spencer — TE
Dietrich-Smith, Evan — C/G	9/4/10 Waived
9/4/10 Waived	11/12/10 Signed
Dillon, Charles — WR	Joesph, Alex — LB
9/4/10 Waived	9/4/10 Waived
Driver, Donald — WR	Johnson, James — RB
8/6/10 Signed contract extension through	9/6/10 Signed to practice squad
2012	10/20/10 Released from practice squad
Finley, Jermichael — TE	Jolly, Johnny — DE

10/18/10 Placed on injured reserve (knee)

Ford, Trevor - CB

6/18/10 Waived

OI	12 B	Y PLAYER
		Brad — LB
		Placed on injured reserve (sho
		Khalil — S
	6/18/10	Waived
		Tim — LB
	6/18/10	
		Anthony — S
	9/4/10	Waived Signed to practice squad
	9/3/10	n, Kregg — RB
		Waived
		Derrick — S
		Placed on injured reserve (kno
		nery, Michael — DE
	10/15/10	
	11/2/10	•
		Jeff — WR
e)		Placed on injured reserve (kno
-,		Aleric — NT
		Placed on reserve/did not repe
	Nance, I	Dimitri — RB
	9/14/10	Signed off Atlanta Falcons p
lets		squad
	Neal, Mi	ke — DE
	7/26/10	
		Placed on injured reserve (sho
		se, Marshall — G/T
)	6/23/10	
	Obiozor	, Cyril — LB
nable		Waived
		s, Andrew — TE
	7/12/10	•
		a, Brady — LB Placed on injured reserve (kno
		Quinn — RB
		Placed on injured reserve (kno
		Taken of injured reserve
		Waived
		Mike — LB
		Signed to practice squad
	Ross, Ja	

10/20/10 Signed to practice squad

Jones, Brad — LB	Simpkins, Maurice — LB
10/27/10 Placed on injured reserve (shoulder)	8/10/10 Signed
Jones, Khalil — S	9/4/10 Waived
6/18/10 Waived	9/5/10 Signed to practice squad
Knicky, Tim — LB	10/7/10 Signed to active roster
6/18/10 Waived	10/26/10 Waived
Levine, Anthony — S	Smith, Anthony — S
9/4/10 Waived	10/18/10 Acquired via trade from Jacksonville
9/5/10 Signed to practice squad	Jaguars
Lumpkin, Kregg — RB	Starks, James — RB
9/4/10 Waived	6/23/10 Signed
Martin, Derrick — S	8/31/10 Placed on reserve/physcially unable
10/13/10 Placed on injured reserve (knee)	to perform list (hamstring)
Montgomery, Michael — DE	11/9/10 Activated from reserve/physically
10/15/10 Signed	unable to perform list
11/2/10 Waived	Talley, Ronald — DE
Moturi, Jeff — WR	9/4/10 Waived
8/5/10 Placed on injured reserve (knee)	Tauscher, Mark — T
Mullins, Aleric — NT 7/30/10 Placed on reserve/did not report	11/12/10 Placed on injured reserve (shoulder) Toribio, Anthony — NT
Nance, Dimitri — RB	9/4/10 Waived
9/14/10 Signed off Atlanta Falcons practice	Walden, Erik — LB
squad squad	10/27/10 Signed
Neal, Mike — DE	West, Chastin — WR
7/26/10 Signed	9/4/10 Waived
10/26/10 Placed on injured reserve (shoulder)	9/6/10 Signed to practice squad
Newhouse, Marshall — G/T	Wilhelm, Matt — LB
6/23/10 Signed	10/26/10 Signed
Obiozor, Cyril — LB	Williams, Johnny — LB
9/4/10 Waived	10/7/10 Signed to practice squad
Quarless, Andrew — TE	10/13/10 Waived
7/12/10 Signed	Williams, Patrick — WR
Poppinga, Brady — LB	9/4/10 Waived
10/26/10 Placed on injured reserve (knee)	Williams, Tramon — CB
Porter, Quinn — RB	6/17/10 Signed
8/31/10 Placed on injured reserve (knee)	Wilson, C.J. — DE
9/6/10 Taken of injured reserve	6/23/10 Signed
9/6/10 Waived	Woodson, Charles — CB
Rivera, Mike — LB	9/9/10 Signed contract extension through
10/13/10 Signed to practice squad	2014

Wynn, Jarius - DE

9/14/10 Signed to active roster

9/4/10 Waived

THE LAST TIME

Regular-Season Games Only

RUSHING

200 Yards Rushing, Individual
BY PACKERS — Ahman Green, Dec. 28, 2003, vs. Denver (218 yards)
BY OPPONENT — Shaun Alexander, Nov. 27, 2006, at Seattle (201 yards)

100 Yards Rushing, Individual
BY PACKERS — Brandon Jackson, Oct. 10, 2010, at Washington (115 yards)
BY OPPONENT — Adrian Peterson, Oct. 24, 2010, vs. Minnesota (131 yards)

100 Yards Rushing, Individual, One Half
 BY PACKERS — Ryan Grant, Oct. 25, 2009, at Cleveland (100 yards in second half)
 BY OPPONENT — Adrian Peterson, Nov. 9, 2008, at Minnesota (112 yards in

second half)

 100 Yards Rushing and Receiving, Individual
 BY PACKERS — Never
 BY OPPONENT — Darrin Nelson, Nov. 13, 1983, at Minnesota (119 yards rushing, 137 receiving)

Two 100-Yard Rushers
BY PACKERS — Ryan Grant (106 yards) and DeShawn Wynn (106), Dec. 28, 2008, vs. Detroit

BY OPPONENT — Tony Dorsett (149 yards) and Robert Newhouse (101), Nov. 12, 1978, vs. Dallas at Milw.

Two 100-Yard Rushers and Two 100-Yard Receivers
BY PACKERS — Ryan Grant (106 yards) and DeShawn Wynn (106), Dec. 28, 2008, vs. Detroit, Donald Driver (111 yards) and Greg Jennings (101 yards), Dec. 28, 2008, vs. Detroit*

BY OPPONENT — Never

*First time in NFL history

Four Touchdowns Rushing, Individual
BY PACKERS — Dorsey Levens, Jan. 2, 2000, vs. Arizona (8, 1, 5, 1 yards)
BY OPPONENT — DeAngelo Williams, Nov. 30, 2008, vs. Carolina (1, 1, 1, 1 yards)

Three Touchdowns Rushing, Individual
BY PACKERS — Ahman Green, Oct. 20, 2002, vs. Washington (24, 2, 8 yards)
BY OPPONENT — DeAngelo Williams, Nov. 30, 2008, vs. Carolina (1, 1, 1, 1 vards)

Two Touchdowns Rushing, Individual

BY PACKERS — Ryan Grant (3, 56 yards) and Brandon Jackson (6, 4), Dec. 27, 2009, vs. Seattle
BY OPPONENT — DeAngelo Williams, Nov. 30, 2008, vs. Carolina (1, 1, 1, 1

yards)

PASSING

400 Yards Passing, Individual
BY PACKERS — Brett Favre, Dec. 5, 1993 at Chicago (402 yards)
BY OPPONENT — Ben Roethlisberger, Dec. 20, 2009, at Pittsburgh (503 yards)

300 Yards Passing, Individual

BY PACKERS — Aaron Rodgers, Nov. 21, 2010 at Minnesota (301 yards) BY OPPONENT — Donovan McNabb, Oct. 10, 2010 at Washington (357 yards)

Five Touchdown Passes, Individual
BY PACKERS — Brett Favre, Sept. 27, 1998, at Carolina (25, 21, 20, 4, 33 yards)
BY OPPONENT — Donovan McNabb, Dec. 5, 2004, at Philadelphia (41, 9, 41, 6, 12 yards)

Four Touchdown Passes, Individual
BY PACKERS — Aaron Rodgers, Nov. 21, 2010, at Minnesota (11, 3, 46, 22 yards)
BY OPPONENT — Brett Favre, Nov. 1, 2009, vs. Minnesota (12, 51, 2, 16 yards)

Three Touchdown Passes, Individual
BY PACKERS — Aaron Rodgers, Nov. 21, 2010, at Minnesota (11, 3, 46, 22 yards)
BY OPPONENT — Ben Roethlisberger, Dec. 20, 2009, at Pittsburgh (60, 10, 19 yards)

Six Interceptions Thrown, Individual
BY PACKERS — Tom O'Malley, Sept. 17, 1950, vs. Detroit
BY OPPONENT — Don Horn, Sept. 26, 1971, vs. Denver at Milw.

Five Interceptions Thrown, Individual

BY PACKERS — Brett Favre, Oct. 30, 2005, at Cincinnati BY OPPONENT — Rich Gannon, Oct. 28, 1990, vs. Minnesota at Milw.

Four Interceptions Thrown, Individual
BY PACKERS — Brett Favre, Dec. 25, 2005, vs. Chicago
BY OPPONENT — Matt Hasselbeck, Dec. 27, 2009, vs. Seattle

RECEIVING

10 or More Receptions, Individual
BY PACKERS — Donald Driver, Nov. 22, 2007, at Detroit (10 receptions)
BY OPPONENT — Tony Gonzalez, Nov. 4, 2007, at Kansas City (10 receptions)

200 Yards Receiving, IndividualBY PACKERS — Javon Walker, Sept. 26, 2004, at Indianapolis (200 yards)
BY OPPONENT — Jim Phillips, Nov. 16, 1958, vs. L.A. Rams (208 yards)

100 Yards Receiving, Individual
BY PACKERS — Greg Jennings, Nov. 21, 2010, at Minnesota (152 yards)
BY OPPONENT — Brandon Marshall, Oct. 17, 2010, vs. Miami (127 yards)

100 Yards Receiving, One Half, Individual BY PACKERS — Greg Jennings, Dec. 27, 2009, vs. Seattle (102 yards in first

BY OPPONENT — Brandon Marshall, Oct. 17, 2010, vs. Miami (102 yards in first half)

Two 100-Yard Receivers
BY PACKERS — Donald Driver (111 yards) and Greg Jennings (101 yards), Dec. 28, 2008, vs. Detroit

BY OPPONENT — Hines Ward (126 yards) and Heath Miller (118 yards), Dec. 20, 2009, at Pittsburgh

Four Touchdown Receptions, Individual
BY PACKERS — Sterling Sharpe, Nov. 24, 1994, at Dallas (1, 36, 30, 5 yards)
BY OPPONENT — Never

Three Touchdown Receptions, Individual
BY PACKERS — Greg Jennings, Nov. 21, 2010, at Minnesota (11, 46, 22 yards)
BY OPPONENT — Brian Westbrook, Dec. 5, 2004, at Philadelphia (9, 41, 12

Two Touchdown Receptions, Individual
BY PACKERS — Greg Jennings, Nov. 21, 2010, at Minnesota (11, 46, 22 yards)
BY OPPONENT — Calvin Johnson, Oct. 3, 2010, vs Detroit (23, 21 yards)

INTERCEPTIONS

Four Interceptions, Individual

BY PACKERS — Willie Buchanon, Sept. 24, 1978, at San Diego BY OPPONENT — Never

Three Interceptions, Individual
BY PACKERS — Tom Flynn, Oct. 28, 1984, vs. Detroit
BY OPPONENT — Vencie Glenn, Dec. 27, 1992, at Minnesota

Two Interceptions, Individual
BY PACKERS — Atari Bigby, Dec. 27, 2009, vs. Seattle
BY OPPONENT — Jason David, Nov. 24, 2008, at New Orleans

Interception Returned for Touchdown

BY PACKERS — Clay Matthews, Nov. 7, 2010, vs. Dallas (62 yards) BY OPPONENT — Tanard Jackson, Nov. 8, 2009, at Tampa Bay (35 yards)

TOUCHDOWNS

Five Touchdowns, Individual
BY PACKERS — Paul Hornung, Dec. 12, 1965, at Baltimore (2-, 9-, 3-yard runs; 50-, 65-yard receptions) BY OPPONENT — Never

Four Touchdowns, Individual BY PACKERS — Dorsey Levens, Jan. 2, 2000, vs. Arizona (8-, 1-, 5-, 1-yard runs)

BY OPPONENT — DeAngelo Williams, Nov. 30, 2008, vs. Carolina (1-, 1-, 1-, 1-yard runs)

Three Touchdowns, Individual BY PACKERS — Greg Jennings, Nov. 21, 2010, at Minnesota (11-, 46-, 22-yard receptions)

BY OPPONENT — DeAngelo Williams, Nov. 30, 2008, vs. Carolina (1-, 1-, 1-, 1-yard runs)

FIELD GOALS/PATs

Five Field Goals Made, Individual
BY PACKERS — Ryan Longwell, Sept. 24, 2000, at Arizona (38, 47, 48, 37, 22

BY OPPONENT — Jason Hanson, Nov. 27, 2003, at Detroit (42, 28, 49, 46, 32 yards)

Four Field Goals Made, Individual
BY PACKERS — Mason Crosby, Oct. 18, 2009, vs. Detroit (46, 28, 31, 26) BY OPPONENT — Jason Hanson, Oct. 3, 2010, vs. Detroit (39, 52, 49, 24 yards)

THE LAST TIME

<u>50-Yard Field Goal</u>
BY PACKERS — Mason Crosby, Oct. 10, 2010, at Washington (52 yards)
BY OPPONENT — Jason Hanson, Oct. 3, 2010, vs. Detroit (52 yards)

Blocked Field-Goal Attempt

BY PACKERS — Johnny Jolly, Sept. 27, 2009, at St. Louis (48-yard Josh Brown attempt)

BY OPPONENT — Jay Ratliff, Nov. 7, 2010, vs. Dallas (54-yard Mason Crosby attempt)

Two-Point Conversion

BY PACKERS — Brandon Jackson, Dec. 20, 2009, at Pittsburgh (pass from Aaron Rodgers)

BY OPPONENT — Michael Clayton, Nov. 8, 2009, at Tampa Bay (pass from Josh Freeman)

Point After Touchdown Missed

BY PACKERS — Mason Crosby, Sept. 27, 2009, at St. Louis BY OPPONENT — John Kasay, Oct. 3, 2005, at Carolina (blocked, second attempt)

BIOCKED Point After Touchdown
BY PACKERS — Cullen Jenkins, Oct. 3, 2005, at Carolina (John Kasay, second attempt)

BY OPPONENT — Devin Bush, Dec. 23, 2001, vs. Cleveland (Ryan Longwell, first attempt)

PUNTING

70-Yard Punt
BY PACKERS — Jon Ryan, Dec. 30, 2007, vs. Detroit (72 yards) BY OPPONENT — Brian Moorman, Dec. 22, 2002, vs. Buffalo (84 yards)

60-Yard PuntBY PACKERS — Derrick Frost, Sept. 21, 2008, vs. Dallas (65 yards)
BY OPPONENT — Mat McBriar, Nov. 7, 2010, vs. Dallas (65 yards)

Blocked Punt

BY PACKERS — Marcus Wilkins, Sept. 29, 2003, at Chicago (Brad Maynard, punter)

BY OPPONENT — Geno Hayes, Nov. 8, 2009, at Tampa Bay (Jeremy Kapinos, punter)

10 Punts, Individual
BY PACKERS — Jon Ryan, Nov. 19, 2006, vs. New England (10 punts; 459 yards)
BY OPPONENT — Chris Kluwe, Dec. 21, 2006, vs. Minnesota (10 punts; 434 yards)

No Punts
BY PACKERS — Dec. 17, 1989, at Chicago
BY OPPONENT — Nov. 22, 1981, at Tampa Bay

OTHER SPECIAL TEAMS

Kickoff Returned for Touchdown BY PACKERS — Allen Rossum, Nov. 19, 2000, vs. Indianapolis (92 yards) BY OPPONENT — Jerry Azumah, Dec. 7, 2003, vs. Chicago (88 yards)

Punt Returned for Touchdown

BY PACKERS — Will Blackmon, Nov. 9, 2008, at Minnesota (65 yards) BY OPPONENT — Devin Hester, Sept. 27, 2010, at Chicago (62 yards)

Blocked (Opponent) Field Goal Returned for Touchdown

BY PACKERS — Willie Buchanon, Dec. 17, 1972, at New Orleans (57 yards) BY OPPONENT — Shawn Springs, Nov. 1, 1999, vs. Seattle (61 yards)

BIOCKED Punt Returned for Touchdown
BY PACKERS — Tiger Greene, Dec. 2, 1990, at Minnesota (36 yards; Harry Newsome, punter)

BY OPPONENT — Ronde Barber, Nov. 8, 2009, at Tampa Bay (31 yards; Jeremy Kapinos, punter)

Recovered Own Onside Kick Attempt
BY PACKERS — Tramon Williams, Sept. 20, 2009, vs. Cincinnati (Mason Crosby, kicker)

BY OPPONENT — Ahmad Merritt, Sept. 29, 2003, at Chicago (Paul Edinger, kicker)

OTHER DEFENSE

Shutout Posted
BY PACKERS — Oct. 31, 2010, at N.Y. Jets (9-0)
BY OPPONENT — Nov. 19, 2006, vs. New England (35-0)

Fumble Returned for Touchdown
BY PACKERS — Clay Matthews, Oct. 5, 2009, at Minnesota (42 yards)
BY OPPONENT — Jermaine Phillips, Sept. 28, 2008, at Tampa Bay (38 yards)

<u>Safety Scored</u> BY PACKERS — Team, Jan. 3, 2010, at Arizona (Reggie Wells penalized for holding in the end zone)

BY OPPONENT — Louis Delmas, Nov. 26, 2009, at Detroit (Ryan Grant tackled)

Five Sacks, Individual
BY PACKERS — Vonnie Holliday, Dec. 22, 2002, vs. Buffalo
BY OPPONENT — Antwan Odom, Sept. 20, 2009, vs. Cincinnati

Four Sacks, Individual
BY PACKERS — Kabeer Gbaja-Biamila, Jan. 2, 2005, at Chicago
BY OPPONENT — Jared Allen, Oct. 5, 2009, at Minnesota

Three Sacks, IndividualBY PACKERS — Clay Matthews, Sept. 19, 2010, vs. Buffalo
BY OPPONENT — Cameron Wake, Oct. 17, 2010, vs. Miami

MISCELLANEOUS

No Penalties
BY PACKERS — Nov. 25, 1990, vs. Tampa Bay at Milw.
BY OPPONENT — Dec. 14, 1997, at Carolina

Game Without Touchdown

BY PACKERS — Oct. 31, 2010, at N.Y. Jets BY OPPONENT — Nov. 21, 2010, at Minnesota

50 Points, Game
BY PACKERS — 52, Oct. 9, 2005, vs. New Orleans
BY OPPONENT — 51, Nov. 24, 2008, at New Orleans

40 Points, Game
BY PACKERS — 45, Nov. 7, 2010, vs. Dallas
BY OPPONENT — 51, Nov. 24, 2008, at New Orleans

500 Yards Total OffenseBY PACKERS — 548, Dec. 22, 2003, at Oakland
BY OPPONENT — 537, Dec. 20, 2009, at Pittsburgh

Green Bay 17, Denver 17, Sept. 20, 1987, at Milwaukee

GAME

GREEN BAY 27, PHILADELPHIA 20

Filling in for an injured Kevin Kolb, Vick was dynamic. He couldn't lead the Philadelphia Eagles to a win against Green Bay, but his dazzling per-PHILADELPHIA (AP)—Michael Vick took off his baseball cap and dusted off that old Superman cape. formance may create a quarterback controversy just one game into the post-Donovan McNabb era.

Aaron Rodgers threw a pair of touchdown passes, Mason Crosby kicked a team-record 56-yard field goal and the Packers beat Philadelphia 27-20

The score was almost an afterthought because Kolb struggled and Vick was so impressive in his first extended action during meaningful minutes in nearly four years. With Kolb sidelined by a concussion, Vick threw for 175 yards, ran for 103 and resembled the guy who went to three Pro Bowls

in six seasons with Atlanta.

Still, Andy Reid said it's Kolb's job when he's healthy.
Vick's last NFL start came on Dec, 31, 2006, in Philadelphia. He missed the next two seasons while serving an 18-month sentence in federal prison for his role in a dogfighting operation. Vick signed a two-year contract with the Eagles last summer, and saw limited action mostly in a variation of the wildcat formation.

He finally got his chance, and made the most of it.

The Packers (1-0) were a popular preseason pick to reach the Super Bowl, and they began their quest for a 13th NFL title with a tough win in a hostile environment.

After a slow start, the Packers got going late in the second quarter and scored on three straight possessions.
Ryan Grant ran 13, 8 and 18 yards to spark an 86-yard drive. Greg Jennings kept it going with a leaping, one-handed catch for a 16-yard gain on third-and-9. Rodgers then tossed a 6-yard TD pass to Donald Driver to give the Packers a 10-3 lead.

Kolb was injured in the second quarter when he was tackled from behind by Clay Matthews. The team originally said he had a jaw injury and he

returned for a series, completing two short passes. Middle linebacker Stewart Bradley also came back in after he staggered off the field following a collision with teammate Emie Sims before he sat

OFFICIALS — Referee: John Parry (132); Umpire: Dan Ferrell (64); Head Linesman: Derick Bowers (74); Line Judge: Allen Baynes (56); Field Judge: Scott Edwards (3) Side Judge: Reith Washington (7); Back Judge: Perry Paganelli (46); Replay Official: Bob McGrath.

STARTING LINEUPS

P	Philadelphia Eagles		18 J.Maclin LDE	71 J.Peters LDT	79 T.Herremans RDT	67 J.Jackson RDE	59 N.Cole WILL	74 W.Justice MLB	TE 87 B.Celek SAM 56 A.Jordan	10 D.Jackson LCB	7 M.Vick RCB	4 K.Kolb SS	81 J.Avant FS
		Defense							21 C.Woodson				
	Green Bay Packers	Offense	LDE	RDE	LOLB	BLB	MLB	ROLB	88 J.Finley LCB	RCB	SS	FS	CB
			WR	L	ГG	ပ	RG	H	世	9	WR	OB	88

GREEN BAY SUBSTITUTIONS — K 2 M.Crosby, P 8 T.Masthay, WR 16 B.Swain, CB 22 P.Lee, CB 24 J.Bush, S 26 C.Peprah, S 29 D.Martin, RB 30 J.Kulin, RB 32 B.Lackson, LB 50 A.Hawk, LB 51 B.Poppinga, LB 55 D.Bishop, LB 56 F.Zombo, LS 61 B.Goode, GV 72 J.Spitz, 7/6 77 B.Bulaga, DE/NT 79 R.Pickett, TE 83 T.Crabtree, TE 86 D.Lee, WR 87 J.Melson, WR 89 J.Jones, DE 91 J.Harrell. <u>DID NOT PLAY</u> — QB 10 M.Flymn. IMACTIVES — CB 28 B.Underwood, FB 45 Q.Johnson, G 67 N.McDonald, T/G 70 T.Lang, G/T 74 M.Newhouse, TE 81 A.Quarless, DE 96 M.Meal, DE 98 C.Wilson.

		Total	27	20	Home	က	က	က	က	က	10	10	17	20		Int PD	0 0	0 0	0	0 0	0 0	0 0	0 0	0
		Ы	•	,	ţ	0	ო	10	3	20	20	27	27	27		Æ	0	0	-	0	0	0	0	-
		<u> </u>			Visito	:	-	-				-	-	-		H	0	0	0	0	0	0	0	7
		₹#1	0	0				-	-	:	:	:	:	:		QBH FF	0	2	0	0	0	0	-	6
				_		:	:	:	:	:	:	:	:	:		Sck	0-0	9	0-0	9	0-0	9	9	6-28
	(24)					:	i	i	-	-	-		-	i		F	က	2	2	-	-	-	0	57 6
	(45) (24)	က	14	7			-		-						_	Έ	0	0	2	0	0	-	0	9
						:	- 1	- 1	:	- :	- :	:	- 1	-	cial	۷	7	-	-	0	0	0	0	12
		7	13	0		:	- 1	33)	:	:	-	2:28)	` :	-	offi	5	-	-	-	-	-	_	0	45
FIELD GOALS (made () & missed)	D. Akers	₩.	0	က	Play Description (Extra Point) (Drive Info)	Akers 45 vd. Field Goal (8-26, 4:00)	31)	D. Driver 6 vd. pass from A. Rodgers (M. Crosby kick) (11-76, 5:33)	1)	.Kuhn 3 yd. run (M.Crosby kick) (10-62, 4:53)	McCoy 12 yd. run (D.Akers kick) (9-60, 4:12)	3.Jennings 32 vd. pass from A.Rodgers (M.Crosby kick) (4-51, 2:28)	.Maclin 17 vd. pass from M.Vick (D.Akers kick) (9-79, 3:39)		GREEN BAY DEFENSIVE STATISTICS (official)	•	1 S.Shields	0 C.Jenkins	0 T.Williams	J.Bush	1 B.Poppinga	0 F.Zombo	0 J.Harrell	0 Totals
SALS					int)	4:00)	43, 5:	ers (I	9, 0:4	(10	(Š.	3odae	, Ö	3:31)	FEN	Int PD	0	0	0	0		0	0	0
D G					a Po	8-26,	- -	.Rod	1 (7-3	✓ kic	ers kic	m A.	M.Vic	9-45	DE	품		0	0	0	0	0	0	0
田田					Extr	Goal	d Goa	rom A	d Goa	Crosk	D.A	iss fro	from	Goal	ВАҮ			0	0	0	_	0	0	0
					tion	Field	l. Fiel	ass f	Fiel	n M	Ē	vd. p	pass	Field	EN	QBH FF	4	0	0	_	0	0	0	0
					scrip	.5 yd.	M.Crosby 49 vd. Field Goal (10-43, 5:31	3 vd. r	M.Crosby 56 yd. Field Goal (7-39, 0:41)	vd. r	12 yd	18 32	17 vd.	J.Akers 24 yd. Field Goal (9-45, 3:31)	GRE			0-0	오	으	2	2	0-0	9
	(49) (56)		SLS	les	v De	kers 4	rosby	river (rosby	ihn 3	COO	nning	aclin	kers 2		S	9	7	9	2	2	4	4	4
	(49)		Green Bay Packers	Philadelphia Eagles	Pla	D.A	M.C	D.D	M.C	J.K	Ľ	9	Z.	D.A		듼	2	0	_	0	0	0	0	0
			ا Bay	delph	ne	8	13:52	00	0	9	4	9	23	5:43		Α	-	-	-	-	-	0	-	2
			Gree	Phila	Qtr Time	4:2					4:24			5:4		5	œ	9	2	4	4	4	က	2
					ŏ	-	2	2	2	က	က	c	4	4										
	M. Crosby		VISITOR:	HOME:	Team	Eagles	Packers	Packers	Packers	Packers	Eagles	Packers	Eagles	Eagles			C.Matthews	B.Chillar	N.Barnett	B.Jones	C.Woodson	N.Collins	M.Burnett	R.Pickett

1-9 က 0 0

က

B.Raii

	Green Bay Packers	rs				ͳ	iladelp	Philadelphia Eagles	es		
.A	YDS	AVG	PG	2	RUSHING	٩	ΨŢ		AVG	P	2
n L		3.5	<u> </u>	0 0	M. Vick		⊢ '	103	9.4	<u>ب</u>	0 1
	ξ τ	5.6	20 9	o ,	L.McCoy		. ,	32	2.0	121	- (
	د د	ر: ک د	12	- 0	J.Maclin		- ,	- 0	11.0	;;	0 0
A.Kodgers 5 Total 33	132	8. 6	~ ~	o -	L.Weaver Total		- 5	0 22	0.0	. F	o -
SING ATT CM	0,	-	Z	RT	SING	ATT CIN	CMP YDS		<u></u>	N PC	R
A.Rodgers 31 19 188	3/21	2 32t	2	73.1	M.Vick	. 54	16 175	3/11	-	27 0	101.9
Total 34 10 188	2/04	*****	c	73 4	K.Kolb	2 9	5 24	3/17	0 +	9 22	56.2
	5	ç		- F	DACC DECEN	·	- 0	5	- 2	٠ <u>د</u>	/·/o
	2 8	9 v v	֓֞֝֞֝֓֞֝֓֓֓֓֓֓֓֓֓֓֓֓֓֓֓֓֓֓֓֓֓֓֓֓֓֓֓֓֓֓	<u> </u>	Mocov		ב ב	3 5	5 S	5 5	ם כ
	30	9.0	126		Linicoly		0 4	4 4	4.01	15	0 0
	47	1.0	20	- 0	J. Maclin		+ 4	- 00	5.0	2 ‡	- c
u	12	9	2 5	0 0	D.Jackson		4	8 8	7.5	12	- c
	4 6	0.0	2 5	0 0	B Celek		10	8 %	0.4	21	0 0
_	2	2.0	2 ~	0 0	F Buckley		1 -	3 5	10.0	12 0	0 0
				,	M.McGlvnn		-	-	1.0		0
Total 19	188	6.6	32t	2	Total		21	199	9.5	27	-
INTERCEPTIONS NO	YDS	AVG	PC	Δ	INTERCEPTIONS	SI	9	YDS	AVG	LG	2
					J.Hanson		-	17	17.0	17	0
					N.Allen		-	Ξ	11.0	Ξ	0
Total					Total		2	28	14.0	17	0
SQ V ON		NET TB	IN20	P	PUNTING	NO YE			NET TB	IN20	P
sthay 4	41.5	38.0 0	0	48	S.Rocca					0	28
Total 4 166		38.0 0	0	48	Total	5 2	249 4	49.8 4.	47.6 0	0	28
TURNS NO YE	_	5	ГG	Œ	PUNT RETURNS	ž	YDS	AVG	ပ္	P.	2
ns 1		4	10	0	D.Jackson	2	14	7.0	2	10	0
-		4	10	0	Returns		14	7.0	2	10	0
ETURNS NO Y	_	5	ГG	Ð	KICK RETURNS	ON (S	YDS	AVG	5 D	P	P
J.Nelson 5 156	31.2	0	21	0	E.Hobbs	4 .	93	23.3	0	33	0 (
ц			ū	c	(out/bnds)		> 5	0.0	0 0	0 8	0 0
Returns 5 150	2.1.5	⇒ ຊື່	<u>.</u>	÷	Keturns	4 5	83	23.3	ء خ	33	÷ :
FIIMBLES Firm out Dec Vds	VAe T	Н	F 96 X	10 60	S I IMPI		0	A P	9 6	7	1004
_		<u> </u>		200		- unit Los	י ב			S C	
0 0	0 0		0 0		D. Jackson		0 0				- c
	0 0	- c			K Kolh					0 0	
Total 0 0 0	0		0	0	Total	. w	0	0	0	0	0 2
		Visitor	١.	Home					Visitor	Homo	٦
		Packers	ш.	es					Packers	_	es e
TOTAL FIRST DOWNS		22		16	FGs - PATs had blocked	d blocke			0-0		0-0
By Rushing			~	7	Net Punting Average	erage	:		38.0		47.8
By Passing			σ.	ω ·	TOTAL RETURN YARDS (not inc. kickoffs) 10	N YARD	S (not	nc. kick	offs). 1		42
By Penaity				- è	No. and Yards Punt Returns	Funt Kett	ırns		01-1		2-14
FOLIDATE POWN EFFICIENCY	;	. 0-14-45%	0.10-30%	%0	No and Varda Internation Determine	NICKUII N	eturiis .		001-0		28-4
TOTAL NET YARDS		299	5	320	PENALTIES Number and Yards	mber ar	oll held		2-15	_	07-7
Total Offensive Plays		67		09	FUMBLES Number and Lost	ber and	Lost		0-0		3-1
Average gain per offensive play.		4.5		5.3	TOUCHDOWNS					က	2
NET YARDS RUSHING		132		149	Bushing				:	_	-
Total Rushing Plays		33	~	50	Passing		:				-
Average gain per rushing play.		4.0		7.5	EXTRA POINTS Made-Attempts	Made-	\ttemp(3-3		2-2
lackles for a loss-number and yards	yards	3-6		1-1	Kicking Made-Attempts	Attempts. Mado At			E-E		2-2
Times thrown - vards lost att to pass	to pass	3-21		6-28	RED-ZONF FFFICIENCY	ICIENC.			2-2-100%	2-3-6	7.2
Gross yards passing		188		199	GOAL-TO-GO EFFICIENCY	FFICE	Ş		2-2-100%		%2
PASS ATT-COMP-INT		31-19-2	34-5	1-0	SAFETIES		:			0	0
Avg gain per pass play		- 1		4.4	FINAL SCORE				27		20
KICKOFFS Number-In EZ-Touchbacks	ouchback	(s5-1-0		5-2-0	TIME OF POSSESSION	ESSION			31:55		28:05

		0	Had Blocked0
		5-49.8	PUNTS Number and Average4-41.5
28:0	: TIME OF POSSESSION31:55	2-5-0	KICKOFFS Number-In EZ-Touchbacks5-1-0
2	FINAL SCORE	4.4	Avg gain per pass play4.9
	: SAFETIES	34-21-0	PASS ATT-COMP-INT31-19-2
2-3-67%	GOAL-TO-GO EFFICIENCY	199	Gross yards passing188
2-3-67%	: RED-ZONE EFFICIENCY 2-2-100%	6-28	Times thrown - yards lost att. to pass
2-5	FIELD GOALS Made-Attempts2-2	171	NET YARDS PASSING167
5-5	Kicking Made-Attempts3-3	1-1	Tackles for a loss-number and yards3-6
5-5	EXTRA POINTS Made-Attempts3-3	7.5	Average gain per rushing play4.0
	. Passing 2	20	Total Rushing Plays33
	: Rushing1	149	NET YARDS RUSHING132
	TOUCHDOWNS3	5.3	Average gain per offensive play 4.5
က်	: FUMBLES Number and Lost0-0	09	Total Offensive Plays67
10-8	PENALTIES Number and Yards2-15	320	TOTAL NET YARDS299
2-2	. No. and Yards Interception Returns0-0	0-1-0%	FOURTH-DOWN EFFICIENCY0-0-0-0%
4-9	: No. and Yards Kickoff Returns	5-13-38%	THIRD-DOWN EFFICIENCY 6-14-43% 5-13-38%
2-1	No. and Yards Punt Returns1-10	-	By Penalty
4	: TOTAL RETURN YARDS (not inc. kickoffs) 10	80	By Passing13
47.	Net Punting Average38.0	7	By Rushing 8
ō	: FGs - PATs had blocked	16	TOTAL FIRST DOWNS 22
Eagle	Packers	Eagles	Packers
Hom	Visitor	Home	Visitor

GREEN BAY, Wis. (AP)—Aaron Rodgers already shouldered plenty of pressure with the Green Bay Packers before losing starting running back Ryan Grant to a season-ending ankle injury last week.

GREEN BAY 34, BUFFALO 7

Rodgers is even picking up the slack in the running game, too.

Rodgers ran for a touchdown and threw for two more scores and didn't commit a turnover in Green Bay's 34-7 win over the Buffalo Bills on

Sunday.

While Rodgers scrambled for 20 of Green Bay's 91 yards rushing, the rest of the running game was quiet. Starter Brandon Jackson gained 29 yards on 11 carries with one score and fullback John Kuhn added 36 yards on nine attempts

The quarterback certainly has a lot more options by air and the Packers (2-0) appear ready to rely on that until they can figure out how to mount a significant running attack again without Grant, their back-to-back 1,200-yard runner.

Jermichael Finley and Donald Driver caught four passes each, while Greg Jennings and James Jones added three more receptions apiece. Buffalo (0-2) had 186 total yards, 20 more than in last week's loss to the Dolphins.

Edwards finished 11 of 18 for 102 yards for a passer rating that was a 37, more than two points lower than if all 18 of his passes fell incomplete. Packers linebacker Clay Matthews sacked Trent Edwards three times to give him six this season and Green Bay forced two interceptions.

Marshawn Lynch and Fred Jackson didn't run the ball well. Rookie C.J. Spiller was sharp on special teams, but not a factor on offense. The Bills' top playmaking receiver—Lee Evans—didn't catch a pass and was only targeted one time, when he drew a pass interference call for an offense that just keeps sputtering.

Buffalo didn't gain a yard in the first quarter and only looked in rhythm momentarily when Jackson scored on a 3-yard run to cap an 80-yard drive early in the second quarter to cut Green Bay's lead to 13-7.

Rodgers then threw a touchdown pass to Driver on third-and-goal from the 7 and scored again late in the third quarter with a 9-yard scramble that had his teammates laughing when he had a hard time leaping into the stands to celebrate with fans. In the second half, Edwards was picked off by Brandon Chillar in Bills' territory after receiver Steve Johnson couldn't haul in the ball.

Rodgers capped his day by hitting Jones with a 30-yard TD pass to make it 34-7.

OFFICIALS — Referee: Ron Winter (14); Umpire: Tony Michalek (115); Head Linesman: Julian Mapp (52); Line Judge: Tom Stephan (68); Field Judge: Jim Howey (37); Side Judge: Adrian Hill (29); Back Judge: Richard Reels (63); Replay Official: Ken Baker

79 R.Pickett 90 B.Raji 77 C.Jenkins 52 C.Mathews 50 A.Hawk 56 N.Barnett 59 B.Jones 21 C.Woodson 38 T.Williams 42 M.Burnett 36 N.Collins **Green Bay Packers** J.Sitton M.Tauscher J.Finley D.Driver C.Clifton D.Colledge S.Wells G.Jennings B.Jackson Q.Johnson Offense A.Rodgers 85 73 63 71 71 71 71 72 88 88 88 88 71 72 74 74 74 74 STARTING LINEUPS 99 M.Stroud 95 K.Williams 98 D.Edwards 90 C.Kelsay 54 A.Davis 56 K.Ellison 93 C.Ellis 29 D.Horence 20 D.Whitner 31 J.Byrd Defense **Buffalo Bills** 83 L.Evans 77 D.Bell 67 A.Levitre 63 G.Hangartner 70 E.Wood 74 C.Green 88 J.Stupar 11 R.Parrish 23 M.Lynch 38 C.McIntyre 5 T.Edwards Offense WR LG C C C C C C C C WR WR WR RB FB

GREEN BAY SUBSTITUTIONS — K 2 M.Crosby, P 8 T.Masthay, WR 16 B.Swain, CB 22 P.Lee, RB 23 D.Nance, CB 24 J.Bush, S 26 C.Paprah, S 29 D.Martin, RB 30 J.Kuhn, CB 37 S.Shields, LB 51 B.Poppinga, LB 54 B.Chillar, LB 58 F.Zombo, LS 61 B.Goode, ClG 72 J.Spitz, T/G 75 B.Bulaga, TE 83 T.Crabtree, TE 86 D.Lee, WR 87 J.Nelson, WR 89 J.Jones, DE 94 J.Mynn, DE 98 C.Wilson, <u>DID NOT PLAY</u> — 08 10 M.Flynn. <u>INACTIVES</u> — CB 28 B.Underwood, FB 35 K.Hali, LB 55 D.Bishop, G 67 N.McDonald, T/G 70 T.Lang, G/T 74 M.Newhouse, TE 81 A.Quarless, DE 96 M.Neal.

FIELD GOALS (made () & missed)

	TOTAL FIRST DOWNS	By Rushing	By Passing.	By Penalty	THIRD-DOWN EFFICIENCY 4-12-	FOURTH-DOWN EFFICIENCY	TOTAL NET YARDS	Total Offensive Plays	Average gain per offensive play	NET YARDS RUSHING	Total Rushing Plays	Average gain per rushing play	Tackles for a loss-number and yards	NET YARDS PASSING	Times thrown - vards lost att. to pass	Gross yards passing	PASS ATT-COMP-INT	Avg gain per pass play	KICKOFFS Number-In EZ-Touchbacks	PUNTS Number and Average5	Had Blocked			
		Total	7	34	Home	က	9	13	13	20	27	34			Int PD	1-0 1	1-9 1	0	0 0-	0 0-	0 0-	0	მ	
		片	,	,		0	0	0	. 7	. 7	۷.				띰	0	0	0	0	0	0	0	0	
		O			Visitor	:	:	:	-	- 1	:	-			비	0	0	0	0	0	0	0	0	
		4	0	7		:	:	:	-	:	:	-			QBH	0	0	0	0	0	-	0	13	
	·					-	-	-		:	:	-			Sck	3	3 0-0				공 _	<u>-</u>	4-40	
	(44) (24)	က	0	4											딘	7 0	0	0	0	0	0	0	7 79	
	7												is is	101	V	-	0	2	2	0	0	-	5 8	
		7	7	0					-	(32)	, office		5	с Т	က	-	-	2	-	0	23	
ממכווו מייים	M. Crosby	₹	0	13	Play Description (Extra Point) (Drive Info)	A.Crosby 44 yd. Field Goal (8-40, 3:11)	M.Crosbý 24 vd. Field Goal (6-43, 1:58)	3.Jackson 1 yd. run (M.Crosby kick) (11-72, 5:51)	Jackson 3 vd. run (R.Lindell kick) (8-80, 4:22)	Driver 7 yd. pass from A.Rodgers (M.Crosby kick) (7-39, 4:17)	A.Rodgers 9 yd. run (M.Crosby kick) (7-64, 4:24)	Jones 30 yd. pass from A.Rodgers (M.Crosby kick) (5-52, 2:32)	GREEN BAY DEFENSIVE STATISTICS (official	ENGINE OF STREET	It PD	0-0 0 M.Burnett	-0 1 B.Chillar	-0 0 B.Poppinga	-0 0 B.Raji	0	0-0 0 C.Wilson	0	0-0 0 Totals	0 0
3					a Poi	1 (8-4(1 (6-43	osby k	dell ki	.Rodg	dso.	A. Rodo	Ë	7			Ö	0	0	0	0	Ö	0	0
					(Extr	ld Goa	ld Goa	(M.C	(R.Lin	from A	(M.C	from	RΔ		Sck QBH FF FR	0	0	0	0	0	0	0	0	0
					ption	yd. Fie	yd. Fie	d. run	d. run	bass	/d. run	l. pass	Z L L		QBH	-	0	0	-	9	-	2	-	0
					Descri	sby 44	sby 24	son 1 v	son 3 v	er 7 yd	gers 9	s 30 yc	. E	5	Sck	0-0	0-0	0-0	0-0	3-33	0-0	1-7	0-0	0-0
				Green Bay Packers	Play	M.Cro	M.Cro	B.Jack	F.Jack	D.Driv	A.Rod	J.Jone			디디	0 10	9	6	~	1 7	1	5	. 5	4
			Buffalo Bills	Bay F	Э	16	ıO	_	49	2	0	#			FI ∀	9	0	2		~ დ			7	0
			Buffa	Green	Qtr Time	≑ 	1 7:35	1 0:1	2 10:	3 8:3	3 1:5	4 11:41			5	4	6	4	9	4	2	က	က	4
			VISITOR:	HOME:			Packers	Packers	Bills	Packers	Packers	Packers				A.Hawk	N.Collins	B.Jones	N.Barnett	C.Matthews	C.Woodson	C.Jenkins	R.Pickett	T.Williams

- 4
1 RT 37.0
₽°°
0 0
D
1N20 LG 1 51 1 51
E 000
LG TD 41 0 0 14 0 0 0 0 0 0 0 0 0 0 0 0 0 0 0
Out 10 Bds 0 0 0 0 0 0 0 0 0 0 0 0 0 0 0 0 0 0 0
Home 18 14 14 14 10 10 10 10 10 10 10 10 10 10 10 10 10

CHICAGO (AP)—The Chicago Bears were going nowhere and hearing it from the crowd. Good thing the Green Bay Packers were intent on giving

This one certainly wasn't pretty, even if the Bears remained unbeaten and established themselves as NFC contenders. Robbie Gould kicked a 19-yard field goal with 4 seconds left after Brian Urlacher forced a fumble in the closing minutes, and Chicago took advantage of a Green Bay team-record 18 penalties to beat the Packers 20-17 on Monday night.

Packers receiver James Jones lost a fumble on a hit by Urlacher before Green Bay's Morgan Burnett was called for pass interference on Earl

Jay Cutler threw for 221 yards for the Bears (3-0), who kept insisting they were contenders through a sloppy preseason and less-than-inspiring opening win over Detroit. Since then, they turned heads with a win at Dallas last week and opened some more eyes against Green Bay—with lots of Bennett, setting up the winning kick

help from the Packers.

Untacher jarred the ball out of Jones' hands after he caught a pass from Aaron Rodgers near midfield. Tim Jennings recovered, giving Chicago the ball on the Packers 46 with 2:18 remaining.
Soon after, another penalty cost the Packers (2-1) in a big way.
Soon after, another penalty cost the Packers (2-1) in a big way.
On second down at the 33, Cutler tried to hit Bennett deep along the right sideline and Burnett basically hammered him, wiping out an interception by Nick Collins and putting the ball at the 9. Three plays later, Chrago walked away with a wild win and the only undefeated record in the NPC.
Devin Hester delivered his first touchdown return in three years when he ran back a punt 62 yards in the fourth quarter, giving the Bears a short-

lived 14-10 lead.
Rodgers threw for 316 yards and a touchdown and scored on a 3-yard run that gave the Packers 17-14 lead in the fourth quarter. Jermichael Finley

had nine catches for 115 yards, but the sloppiness simply caught up with the Packers in the end.

Cutler completed 16 of 27 passes with a touchdown and an interception. Johnny Knox had four catches for 94 yards.

Chicago held its longtime rival to 63 yards rushing, but the Bears had only 77, turning it into an air game for much of the night.

Chicago held its longtime rival to 63 yards rushing, but the Bears had only 77, turning it into an air game for much of the night.

Hester had just put the Bears ahead in the opening seconds of the fourth quarter when the Packers responded with a 72-yard buchdown drive.

A roughing-the-passer penalty on Henry Melton gave them a first down at the 3. Rodgers, who cramped up a few plays earlier, rolled to his right and lunged into the end zone, making it 17-14.

Then the Packers basically gave it away.

Frank Zombo got called for a helmet-on-helmet hit against Cutler on the next drive that erased an interception by Nick Barnett. On second down, Collins got called for a late hit on Matt Forte after a 15-yard reception, putting the ball on the Packers 29, Gould made a 25-yard field goal to tie it at 17 with 3:59 left.

OFFICIALS — Referee: Terry McAulay (77); Umpire: Paul King (121); Head Linesman: Greg Bradley (98); Line Judge: Mark Steinkerchner (84); Field Judge: Terry Brown (43); Side Judge: Michael Banks (72); Back Judge: Gregory Steed (12); Replay Official: Earnie Frantz

Chicago Bears	Offense Defense	쁘	TO	LN	R	WLB	K.Shaffer MLB	SLB	D.Hester LCB	J.Cutler RCB	M.Forte SS	C Taylor FS
		÷	39	6	2	9	2	×	72	_	22	č
		WR	5	ΓC	O	RG	RT	WR	WR	QB	RB	RR
	nse	R.Pickett	B.Raji	C.Matthews	A.Hawk	N.Barnett	F.Zombo	C.Woodson	T.Williams	S.Shields	N.Collins	M Rurnott
s	Defe	79	90	52	20	26	28	21	38	37	36	42
ay Packer		LDE	Z	LOLB	BLB	MLB	ROLB	CCB	RCB	3CB	S	S.
Green B	Offense	85 G.Jennings	76 C.Clifton	73 D.Colledge	63 S.Wells	71 J.Sitton	65 M.Tauscher	88 J.Finley	80 D.Driver	12 A.Rodgers	30 J.Kuhn	45 O Johnson
		WR	L	F@	ပ	RG	RI	出	WR	OB	88	Œ
	Chicago	reen Bay Packers Chicago Bears Offense O	Green Bay PackersChicago BearsOffenseDefense85 G.JenningsLDE 79 R.PickettWR 13 J.KnoxLE	Green Bay Packers Chicago Bears Offense Defense Offense 85 GJannings LD 79 R.Pickett WR 13 J.Knox LE 76 C.Ciffron NT 90 B.Raji LT 68 F.Omfyale DT	Green Bay Packers Chicago Bears Offense Defense Offense 85 GJennings LD 79 R.Pickett WR 13 J.Knox LE 76 CGIffron NT 90 B.Raji LT 68 F.Omivale DT 73 D.Colledge LOLB 52 C.Marthews LG 63 R.Garza NT	Green Bay Packers Chicago Bears Offense Defense Offense 85 G.Jennings LDE 79 R.Pickett WR 13 J.Knox LE 76 C.Clifforn NT 90 B.Raji LT 68 F.Omiyale DT 73 D.Collego LDB 52 C.Matthews LG 63 R.Garza NT 63 S.Wells BLB 50 A.Hawk C 57 O.Kreutz RE	Green Bay Packers Chicago Bears Offense Chémse Offense 85 Galenings LD 79 R.Pickett WR 13 J.Knox LE 76 C.Cliffon NT 90 B.Raji LT 68 F.Omiyale DT 73 D.Colledge LOLB 52 C.Matthews LG 63 R.Garza NT 63 S.Wells BLB 50 A.Hawk C 57 O.Kreutz RF 71 J.Sitron MLB 56 N.Bannett RG 60 L.Louis WIB	Green Bay Packers Chicago Bears Offense Defense Offense Chicago Bears 85 GJennings LD R 79 R-Pickett WR 13 JKnox LE 76 C.Giffron NT 90 B-Raji LT 68 F.Omiyale DT 63 S.Wells B.Raj C 57 O.Kreutz NT 63 S.Wells B.B 50 A.Hawk C 57 O.Kreutz RE 71 J.Sitron MLB 56 N.Bament RG 60 L.Louis WLB 65 M.Tauscher ROLB 58 F.Camboo RT 78 K.Sanfler MLB	Green Bay Packers Chicago Bears Offense Defense Offense Chicago Bears 85 GJennings LD 79 R.Pigett WR 13 J.Knox LE 76 C.Giffron NT 8 R.Rai LT 68 F.Omiyale DT 73 D.Colledge LOLB 52 C.Matthews C 67 O.Kreutz RE 63 S.Wells BLB 50 A.Hawk C 57 O.Kreutz RE 71 J.Sitton MLB 56 M.Bamett RE MLB 65 M.Tauscher ROLB 8 F.Zombo RT 78 K.Shafer MLB 88 J.Finley LOB 21 C.Woodson WR 80 E.Bennett SLB	Green Bay Packers Chicago Bears Offense Defense Offense Chicago Bears 85 G.Jenings LDE 79 R.Pickett WR 13 J.Knox LE 76 C.Clifton NT 90 B.Raji LC F Chmiyale DT 73 D.Colledge LOLB 52 C.Marthews LG 57 O.Kreutz RE 63 S.Wells BLB 50 A.Hawk C 57 O.Kreutz RE 71 J.Sitron MLB 56 F.Zombo RG 60 L.Louis WLB 65 M.Tauscher RCB 21 C.Woodson RR 38 L.Finley MR 30 L.Brenett SLB 80 J.Finley RCB 32 T.Williams WR 22 D.Hester LCB 80 D.Driver RCB 38 T.Williams WR 23 D.Hester LCB	Green Bay Packers Chicago Bears Offense Defense Offense Chicago Bears 85 GJabnings LD 79 R-Pickett WR 13 JKnox LE 76 CJiffron NT 90 B-Raji LT 68 F,0miyale DT 73 DColledge LOLB 52 C,Matthews C 57 O,Kreutz RE 63 S,Wells BLB 50 A,Hawk C 57 O,Kreutz RE 65 M.Tauscher ROLB 58 F,Zombo RR RT 78 K,Shaffer MLB 80 M.Tinley LCB 31 C,Woodson WR 23 D,Hester LCB 80 D.Driver RCB 38 T,Williams WR 23 D,Hester LCB 12 A,Rodgers RCB 37 S,Shields 08 G, Southers RCB RCB	Chicago Bears Chicago Bears Defense Offense Include Offense Include Include Offense Include Include <th< th=""></th<>

GREEN BAY SUBSTITUTIONS — K 2 M.Crosby, P 8 T.Masthay, WR 16 B.Swain, CB 24 J.Bush, CB 28 B.Underwood, S 29 D.Martin, RB 32 B.Jackson, FB 35 K.Hall, LB 51 B.Poppinga, LB 54 B.Chillar, LB 55 D.Bishop, LS 61 B.Goode, C/G 72 J.Spitz, T/G 75 B.Bulaga, DE 77 C.Jenkins, IT 81 A.Quarless, TE 83 T.Crabtree, TE 86 D.Lee, WR 87 J.Nelson, WR 89 J.Jones, DE 94 J.Wynn, DE 98 C.Wilson, <u>DID NOT PLAY</u> — GB 10 M.Flynn. INACTIVES — CB 22 P.Lee, RB 23 D.Nance, S 26 C.Peprah, LB 59 B.Jones, G 67 N.McDonald, T/G 70 T.Lang, G/T 74 M.Newhouse, DE 96 M.Neal

							쁜	Г	SOAL	S (m	FIELD GOALS (made () & missed)	issed)									
M.Crosby			(38)	(38) 37B							R.Gould	1		49W	49WR (25) (19)	(19	_				
											-		NI		က		4		О	Н	Total
VISITOR:	Green Bay Packers	Bay	Pack	ers							7		က		0		7				17
HOME:	Chicago Bears	0 B	ears								0		7		0		13			,	20
Team	Qtr Time	Ф	Pla	V De	scrip	tion	Ext	ra P	oint)	Örj	Play Description (Extra Point) (Drive Info)								Visito	ō	Home
Packers	1 4:26		G.J	ennin	gs 7 y	d.p	iss fro	m A.	Rodg	ers (N	3.Jennings 7 yd. pass from A.Rodgers (M.Crosby kick) (6-60, 3:56)	(6-60, 3:	. (99	:	:	:	:		-	7	0
Packers	2 4:41		M.	rosb	M.Crosby 38 yd. Field Goal (14-73, 7:47)	d. Fi	og pi	al (1	1-73,	7:47)			:	:	:	:	:		:	9	0
Bears	2 0:26		6.0	Isen	9 yd. r	oass	from	J.Cutl	er (R	Goulc	G.Olsen 9 yd. pass from J.Cutler (R.Gould kick) (4-44, 1:24)	1:24)	-	- 1	- 1	:	-	- 1	:	10	7
Bears	4 14:39	6	D.H	ester	62 yd	l. pur	it retu	III (B	Goul	d kick	J. Hester 62 yd. punt return (R. Gould kick)		:	:	:	1	- 1	:	1	우	4
Packers	4 6:52		A.R	odge	rs 3 y	d. ru	<u>M</u>	rosb	/ kick	(12-	A.Rodgers 3 yd. run (M.Crosby kick) (12-72, 7:47)		-	:	:	:	- 1	1	1	17	14
Bears	4 3:59		R.G	plno	R.Gould 25 yd. Field Goal (7-67, 2:53)	Fiel	d Goa	9-2)	7, 2:5	3			-	:	:	:	:	:	1	17	17
Bears	4 0:04		R.G	plno	19 yd	Fiel	d Goa	7-4	5, 2:1	. (4	R.Gould 19 yd. Field Goal (7-45, 2:14)		:	:	:	:	-	:	:	17	20
					GRE	Ë	BA	7	H	NSIV	GREEN BAY DEFENSIVE STATISTICS (official)	TICS (c	offic	ial)							
	5	⋖	딘		Sck O	BH	H	딾	Ħ	Ö			5	۲	딥		Sck	QBH FF		띪	Int PD
T.Williams	7	0	2	7	-5	0	0	0	0-0	0	R.Pickett		-	2	0	က	9	က	0		- 0-0
A.Hawk	2	2	0	7	0 0 0-0	0	0	0	9	0	B.Raji		0	က	0	က	9	2	0		0 0-0
C.Woodson	4	_	2	2	9	-	-	0	9	0	C.Jenkins		-	0	0	-	1-7	_	0	0	0 0-0
C.Matthews	m	2	0	2	9	2	0	0	9	0	N.Barnett		-	0	0	-	9	0	0		0-0
M.Burnett	4	0	0	4	9	0	0	0	9	0	S.Shields		0	-	0	_	9	0	0	0	0-0
N.Collins	4	0	0	4	9	0	0	0	9	2	D.Martin		0	0	0	0	9	0	0	0	-15 1
F.Zombo	ო	-	-	4	우	2	0	0	9	0	Totals		34	4	2	48 3	3-22	4	_	0	-15 4
B.Chillar	-	2	0	က	9	0	0	0	0-0	0											

	U	Green Bay Packers	y Packe	ers					Chicag	Chicago Bear	ø			
RUSHING J.Kuhn		¥ E	YDS	AVG 5.2	ဗ္ ဗ	₽°	RUSHING J.Cutler	•	۳ ۲	YDS 37	AVG 12.3	_ 6		₽ °
A.Rodgers		1 5	50	10.0	4	0	M.Forte		Έ.	29	2.6	22.0		00
D.Jackson		_	7): 	=	>	J.Knox		უ -	p 67	2.0	2 0		0
Total		12	63	4.2	9	-	Total		8	77	4.3	16		0
PASSING A.Rodgers Total	ATT C 45 45	CMP YDS 34 316 34 316	SKYD 000 000 000	10 LG 1 28 1 28	<u>z</u>	RT 92.5 92.5	PASSING A J.Cutler Total	ATT CN 27 27	CMP YDS 16 221 16 221	SKYD 3/22	₽	35 35 35 35	<u>z</u>	RT 82.5 82.5
PASS RECEIVING J.Finley D.Driver J.Jones B.Jackson J.Nelson J.Kulbon J.Kulbon J.Kulbon J.Kulbon	Ö	O 0 0 0 4 6 4 6 4	708 115 61 55 27 20 20 20	AVG 12.8 6.8 6.8 6.7 10.0	LG 28 1 28 2 4 4 8 4 4 4 8 4 4 4 4 4 4 4 4 4 4	P • • • • • • •	PASS RECEIVING G.Olsen J.Knox E.Bennett M.Forte D.Hester	<u> </u>	δ το 4 εν σ	YDS 64 94 21 14 16	AVG 12.8 23.5 7.0 7.0 16.0 12.0	LG 21 23 35 35 15 15 15 15 15 15 15 15 15 15 15 15 15		6 -00000
Total		34	316	9.6 0.8	- 88		Total		16	221	13.8	35		-
INTERCEPTIONS D.Martin Total	S	8	YDS 15 15	AVG 15.0	5 5 5	٥°°	INTERCEPTIONS L.Briggs Total	Ø	<u>8</u>	YDS	AVG 1.0 1.0	LG		٩٥٥
PUNTING T.Masthay Total	Q ~ ~	YDS A 150 5 150 5	AVG 50.0 50.0	NET TB 19.0 0 19.0 0	N20	LG 58 58	PUNTING B.Maynard Total	N 2 2	YDS A 4 97 4 97 4	AVG 748.5 48.5	NET T 43.5 43.5	TB IN20		LG 49 49
PUNT RETURNS T.Williams (out/bnds) Returns	S NO	YDX 00 00 00 00 00 00 00 00 00 00 00 00 00	AVG 10:0 10:0	5000	a 5 0 5	٥٥٥	PUNT RETURNS D.Hester Returns	9 ° °	YDS 93	AVG 31.0	ნ	LG 62t 62t	0 5 5	<u>6</u>
KICK RETURNS J.Nelson	S NO	YDS	AVG 19.4	D 0	LG	Q 0	KICK RETURNS J.Knox D.Manning	ž	YDS 47 44	AVG 23.5 44.0	500	_	5 52 4	٥
Returns	2	26	19.4	0	40	0	(out/bnds) Returns	- ∞	91	30.3		4	0 44	0 0
FUMBLES J.Jones C.Woodson	Fum Lost 1 1 0 0	Own Rec	Yds TD 0 0	Opp FF Rec 0 0	Υds 0	Out TDBds	FUMBLES Fi G.Olsen B.Urlacher T. Jangings	Own Fum Lost	Rec 0	Yds TD 0 0 0 0 0 0 0 0 0 0 0 0 0 0 0 0 0 0	OP 1	₽X	2000	Bds 1
Total	-	1 0	0 0	1 0	0	0 0	Total			0 0				- c
TOTAL FIRST DOWNS By Rushing By Passing By Penalty THIRD-DOWN EFFICIENCY FOUR TH-DOWN EFFICIENCY TOTAL NET YARDS TOTAL NET YA	DOWNS EFFICIENC WN EFFICIENC	IS IENCY ICIENCY ICIE	ards pass.	Visiting Vis	3-9-0 (D ±	Home 18 18 18 19 11 11 2 5 6 10 7 7 18 4.3 2-9 19 3-22 221 27-16-1 6 5-1-0 2-48.5	Visi FGs - PATS had blocked Net Punting Average TOTAL RETURN YARDS (not inc. kickoffs). No. and Yards Punt Returns No. and Yards Interception Returns FURBLES Number and Lost TOUCHDOWNS Rushing Passing Punt Returns Kicking Made-Attempts Kicking Made-Attempts RED-ZONE EFFICIENCY SAFETIES FINAL SCORE FINAL SCORE FINAL SCORE FINE OF SESSION 38	blocke arage. Variable Cickoff F Cickoff F Cickoff F Maber a Maber and Made-A Made-A Made-A Cicence Cicence Made-A Cicence Made-A	ed	5	Visitor Packers 1-0 1-0 1-0 1-0 1-10 1-10 1-15 1-15 1-1	for	Home Bears 0-0 43.5 94.5 94.5 94.1 1-1 1-1 2-2 2-2 2-2 2-2 2-2 2-2 2-2 2-	0 MIO 10 4 W T T 8 O N O T T N N W % % C O T

GREEN BAY 28, DETROIT 26

GREEN BAY, Wis. (AP)—As far as Aaron Rodgers is concerned, the Green Bay Packers offense is at its best when using multiple-receiver shotgun formations to spread out opposing defenses.

So when the offense went scoreless in the second half and the Packers barely held on for a 28-26 victory over Detroit on Sunday, Rodgers saw his team not playing to its main strength

It was another sign that the Packers remain unsatisfied with what they've shown the rest of the NFL so far this season. Despite their 3-1 start, Rodgers chose his words deliberately but diplomatically, making his point without directly challenging his coaches.

Rodgers threw for 181 yards and three touchdowns. But he also threw a pair of interceptions for the Packers, who were coming off a sloppy they're a team with Super Bowl aspirations that has yet to prove it can play like one of the league's elite for a full game. performance in a loss at Chicago on Monday night.

If Sunday's game didn't feel like a satisfying win for Green Bay, it also didn't feel like anything approaching a moral victory for Detroit (0-4). It was

the franchise's 20th straight loss to the Packers in Wisconsin, a streak that began in 1992 and includes a playoff loss.

The Lions showed that they're more dangerous than they have been in the recent past, but it still wasn't enough to win.

The Packers appeared ready to rout the Lions when Charles Woodson returned an interception 48 yards for a touchdown and a 28-14 lead early

in the third quarter.

But the Packers' offense went silent in the second half while the Lions rallied for four straight Jason Hanson field goals to cut the lead to two points. Had the Lions been able to finish any of those drives with a touchdown instead of a field goal, they might be celebrating a victory.

A last drive by the Packers ran out the final 6:32 of the clock as Green Bay rediscovered its running game at the best possible moment.

Detroit again was without injured quarterback Matthew Stafford, but backup Shaun Hill looked poised under center. He threw for 331 yards and two touchdowns to Calvin Johnson, helping to make the game close despite the Lions committing 13 penalties. OFFICIALS — Referee: Mike Carey (94); Umpire: Richard Hall (49); Head Linesman: Dana McKenzie (8); Line Judge: Tim Podraza (47); Field Judge: Buddy Horton (82); Side Judge: Laird Hayes (125); Back Judge: Kirk Dornan (6); Replay Official: Tommy Moore

STARTING LINEUPS

ers	Defense	79 R.Pickett	90 B.Raji	52 C.Matthews	50 A.Hawk	56 N.Barnett	58 F.Zombo	21 C.Woodson	38 T.Williams	24 J.Bush	42 M.Burnett	36 N.Collins
Bay Packers					BLB							
Green		G.Jennings	A.Quarless	C.Clifton	D.Colledge	S.Wells	J.Sitton	M.Tauscher	J.Finley	D.Driver	A.Rodgers	B.Jackson
		82	8	9/	73	63	7	65	88	8	12	32
		WR	ш	5	P P	ပ	RG	RT	世	WR	QB	RB
	inse	C.Avril	N.Suh	C.Williams	93 K.Vanden Bosch	Z.Follett	L.Johnson	J.Peterson	C.Houston	J.Wade	C.Brown	L.Delmas
	Defe	92	8	66	93	49	55	98	23	24	39	26
Detroit Lions					뿚							
Detroi	ffense	0 B.Johnson	39 W.Heller	76 J.Backus	67 R.Sims	51 D.Raiola	66 S.Peterman	77 G.Cherilus	84 B.Pettigrew	81 C.Johnson	14 Sh.Hill	44 J.Best
	0	80										

GREEN BAY SUBSTITUTIONS — K 2 M.Crosby, P 8 T.Masthay, WR 16 B.Swain, CB 22 P.Lee, RB 23 D.Nance, CB 28 B.Underwood, S 29 D.Martin, RB 30 J.Kuhn, FB 35 K.Hall, LB 51 B.Poppinga, LB 55 D.Bishop, LB 59 B.Jones, LS 61 B.Goode, C/G 72 J.Spitz, T/G 75 B.Bulaga, DE 77 C.Jenkins, TE 83 T.Crabkine, TE 86 D.Lee, WR 87 J.Nelson, WR 89 J.Jones, DE 96 M.Neal, DE 98 C.Wilson, DID NOT PLAY — 08 10 M.Flynn. INACTIVES — S 26 C.Peprah, CB 37 S.Shleids, FB 45 Q.Johnson, LB 54 B.Chillar, G 67 N.McDonald, T/G 70 T.Lang, G/T 74 M.Newhouse, DE 94 J.Wynn.

DE 94 J.WyIIII.																					
							핌	Ö	OALS	(made ()	FIELD GOALS (made () & missed)	_									
J.Hanson	25SI	E .	33) (2	2) (45	55SH (39) (52) (49) (24)	_															
											- I	7		က		•	41	O	Ы	Total	
VISITOR:	Detroit Lions	Lion	SI								0	14		9			9			56	
HOME:	Green Bay Packers	3ay l	Packe	LS							7	14		7			0		,	28	
Team	Qtr Time	e.	Play	, Des	cript	ion (Extr	a Po	int) (Play Description (Extra Point) (Drive Info)								Visitor		Home	
Packers	1 12:40		D.Dr.	ver 2	9 vd.	pass	from	A.Ro	daers	(M.Crosby k	2. Driver 29 vd. pass from A.Rodgers (M.Crosby kick) (4-55, 2:20).		:	:		- 1	- 1	-	0	7	
Lions	2 14:14	_	C.Jol	nosu	1 23 VC	d. pag	ss fro	m Sh	, ≣	J.Hanson kic	J.Johnson 23 vd. pass from Sh.Hill (J.Hanson kick) (8-63, 4:15)	5)	-	:		:	:	-	7	7	
Packers			J.Fin	ley 13	3 yd. p	ass f	rom /	A.Roc	gers ((M.Crosby ki	J.Finley 13 yd. pass from A.Rodgers (M.Crosby kick) (3-12, 1:34)	34)	:	:	:	:	:	:	7	14	
Packers	2 6:48		G.Jer	ning	s 17 y	d. pa	ss fro	Jm A.	Rodge	ers (M.Crosb	G.Jennings 17 yd. pass from A.Rodgers (M.Crosby kick) (4-68, 1:32)	3, 1:32)	:	- 1	-	-	-	:	7	21	
Lions			C.Jol	hnson	121 yc	d. pa	ss fro	m Sh	<u></u>	J.Hanson kic	3.Johnson 21 yd. pass from Sh.Hill (J.Hanson kick) (13-80, 6:40)	(04	:	:	:	:	:	:	4	21	
Packers		_	C.Wc	ospoc	n 48 y	'd' in	terce	ption	return	3.Woodson 48 yd. interception return (M.Crosby kick)	kick)	:	-	:	:	:	:	:	4	28	
Lions			J.Hai	nosu	J.Hanson 39 yd. Field Goal (12-48, 5:08)	Field	1 Goa.	1 (12-	48, 5:	08)		:	-	:	:	:	:	:	17	58	
Lions			J.Hai	nosu	J.Hanson 52 yd. Field Goal (9-59, 4:21)	Fielc	1 Goa.	1 (9-5	9, 4:2	1)		-	-	-	-	:	:	:	20	28	
Lions	4 13:35		J.Hai	uson ,	49 yd.	Field	d Goa	1 (6-2	7, 1:3	3)	J.Hanson 49 yd. Field Goal (6-27, 1:33)	-	:	:	:	:	:	:	23	28	
Lions	4 11:51	_	J.Hai	nosu	24 yd.	. Field	d Goa	1 (6-1	2, 1:3	(6		-	:	:	:	:	:	:	56	28	
				ان	3REE	N	3AY		HEN	SIVE ST	GREEN BAY DEFENSIVE STATISTICS (official	(offi	cial	_							
	4 5	H	FLT	S		QBH FF		FR	Int PD	O		5	V	띹	H		QBH FF	胀	Æ	Int PD	
C.Woodson	11 3	~	0			0		_		3 M.Burneti	rnett	2	-	0	က		0	0	0	0-0-0	
A.Hawk	12 0		0	12 0	_ 으	0	0	0	1-12		T.Williams	2	0	0	2	0-0	0	0	0	0-0	
N.Barnett	6	~	0		_ 으	0	0	0		0 D.Martin	ırtin	-	-	0		9	0	0	0	0-0-0	
F.Zombo	4 2	ر.	_		_ 으	0	0	0		0 B.Raji	-	_	-	0		6-1	-	0	0	0-0-0	
J.Bush	3	٥.	0		_ 으	0	0	0		2 B.Pop	B.Poppinga	0	2	0	2	9	0	0	0	0-0-0	
C.Matthews	3	_	2		4	_	0	0		0 D.Bishop	hop	0	-	0	-	9	0	0	0	0-0	
R.Pickett	ъ Г	_	0	4	_ 으	0	0	_		0 B.Jones	les ser	0	-	0	-	9	0	0	0	0-0-0	
N.Collins	3 0	_	0	3	0-0	0	0	0		2 M.Neal	al	0	0	0	0	0-0	0	-	0	0-0	
C.Jenkins	3	_	-	3 1	9	2	0	0	0-0	0 Totals	ls.	22	19	4	9/	3-23	4	_	-	-60 11	

	_	0	0	0		0	⊢ დ	က	۰ ۵			0	0	0	က	٥	_	0 7	_	(B O) O			0	_	0	0	_	s c	<u> </u>				_
	무					_	RT 105.3	105	F							F				C 2 22 22 22 22 22 23 23 24 25 25 25 25 25 25 25 25 25 25 25 25 25	£		_	2	_	_	Out	TD Bds	- ·				0
	LG	œ	4	9		16	≅ [≈]	2	P F	7 8 48 51	‡ ‡	15	<u>ئ</u>	-	48	P	48t	12	181	N20 	<u>e</u>	; =	Ξ	P	24	24		Yds TI	>	o	>		C
							LG	48												E 0 0			_		0	0	ddo	Rec	-	- c	-		-
s	AVG	4.3	3.7	6.7		4.4	<u>۹</u> د	က	AVG	20.0	12.5	15.0	15.0	1.0	15.1	AVG	48.0	12.0	30.0	36.0 36.0 36.0	ĭ			Ĕ			0	표 ₍	> -	- c	•		-
cker		_		_			SK/YD 2/12	2/12	-	~ ~				_	_		~	01.0		36.0 36.0	AVG	1.0	11.0	AVG	17.7	17.7		는 [°]	-	0 0	>		0
y Pa	YDS	e	33	2		92			YDS	200	25	15	= '		181	YDS	48	12	ğ	AVG 0.14 0.17	٩	-	-	Ā	_	_		sp	0	0 0	>		С
Green Bay Packers	_	6	о	n		_			0 -	t (c	0 0	_	. ,	_	12	0	_	- -	N	~	S	=	Ξ	YDS	124	124		Şeç Ç	0	0 0	•		С
Gree	Ŧ					21	CMP 1	12	Š.						_	2				YDS 123 123					_	7	Own	Fum Lost Rec Yds	N C	0 0	•		2
								17	ō							S				9 ~ ~	2		_	8	1-	1-	0	Ĕ,	N C	0 0	>		2
	RUSHING	J.Kuhn	B.Jackson	A.Rodgers		Total	PASSING A A.Rodgers	Total	PASS RECEIVING	J.Filley D.Driver	G.Jennings	J.Jones	D.Lee	B.Jackson	Total	INTERCEPTIONS	C.Woodson	A.Hawk	lotal	PUNTING T.Masthay Total	PUNTRETURNS	T.Williams	Returns	KICK RETURNS	J.Nelson	Returns		S	J.Nelson	R Pickett			Total
	2	0	0	00	0	0	RT 77.0	77.0	e °	٥ د	10	0	0 0	o c	2 0	2	0	0	0	5 43 43 43	2	. 0 9	00	2	00	0	Ont	TD Bds			0	0	00
	P _C	40	9	∞ u	2 0	40	≅ [∞]	2	5	23‡	25	15	တေ	91	25	LG	0	0 0	0	N20 	9	12	15	P	30	300		Yds T	> C	0 0	0	0 5	1 4
							LG	25												e ° °	·	, c	o –	ပ္	0 0	0	ddo	Rec	0 0	0	0	0 0	7 2
	AVG	13.3	4.2	0.4	2.0	5.9	2 م	2	AVG:	1. 4	10.5	6.8	5.5	7.7	9.7	AVG	0.0	0.0	0.0	NET 28.0 28.0 28.0				ш			U	분	>	0	-	- -	> <
		53	20	N 4	2 0	က	SK/YD 3/23	3/23	ω·	- (4	0.0	n 0	1 —		0	0 0	>	_	8	15.0	15.0	AVG	24.5	24.5		<u>و</u> ٩	> 0	0	0	0 0	0
it Lis	YDS	Ŋ	Ö.	_ `		123			YDS	. %	63	Ċ	0 0	7 53	331	YDS	-			AVG 33.5		•						Yds) c	7 0	0	0 0	2 5
Detroit Lions	E	4	15			21	>	331	۹ و	၀ ဖ	9	2	4 (∞ c	34	9	_	- c	7	_	SO	15.	15	YDS	86	86	Own	FumLost Rec Yds	0	-	- 0	0 0	>
ľ	Η						CMP 34	34	z						.,	z				YDS 67 67		,		0	4 -	- 4	_	ost,	- <	0 0	0	0 0	>
							A ∓	24	õ							S				9 ~ ~	S			8				Im,		- 0	0	0 0	> <
	RUSHING	Sh.Hill	J.Best	K.Smith	C.Johnson	Total	SING	Total	PASS RECEIVING	C.lohnson	T.Scheffler	J.Best	K.Smith	B.Johnson J.Felton	Total	INTERCEPTIONS	C.Houston	A.Smith	lotal	PUNTING N.Harris Total	PUNT RETURNS	S.Logan	(out/bilds) Returns	KICK RETURNS	S.Logan	(t back) Returns		LES	J.Best Sh Lill	K Smith	I.Ekejiuba	A.Palmer	S.Logaii Total

-	Home	Visitor	
Lions	Packers	Lions	Pac
TOTAL FIRST DOWNS 24	16	FGs - PATs had blocked0-0	
By Rushing 3	9	Net Punting Average28.0	.0 36.0
By Passing	6	TOTAL RETURN YARDS (not inc. kickoffs) 15	
By Penalty	-	No. and Yards Punt Returns1-15	
THIRD-DOWN EFFICIENCY 10-17-59% 3-7	3-7-43%	No. and Yards Kickoff Returns4-98	,-
FOURTH-DOWN EFFICIENCY0-0-0-0-0	: %0-0-0	No. and Yards Interception Returns2-0	-0 2-60
TOTAL NET YARDS431	261	PENALTIES Number and Yards13-102	
Total Offensive Plays78	40	FUMBLES Number and Lost2-1	
Average gain per offensive play5.5	6.5	TOUCHDOWNS	2 4
NET YARDS RUSHING123	. 36	Rushing	0 0
Total Rushing Plays	21	Passing	2 3
Average gain per rushing play5.9	4.4	Interceptions	0
Tackles for a loss-number and yards1-1	2-4 :	EXTRA POINTS Made-Attempts	-2 4-4
NET YARDS PASSING308	169	Kicking Made-Attempts	-2 4-4
Times thrown - yards lost att. to pass	2-12	FIELD GOALS Made-Attempts	-5 0-0
Gross yards passing	181	RED-ZONE EFFICIENCY	% 2-3-67%
PASS ATT-COMP-INT54-34-2 17	17-12-2	GOAL-TO-GO EFFICIENCY 1-2-50%	% 1-1-100%
Avg gain per pass play5.4	8.9	SAFETIES	0 0
KICKOFFS Number-In EZ-Touchbacks 7-0-0	5-1-1	FINAL SCORE 26	16 28
r and Average 2-33.5	3-41.0	TIME OF POSSESSION37:37	37 22:23
Had Blocked 0	0		

WASHINGTON 16, GREEN BAY 13 (OT)

There's stability provided by new quarterback Donovan McNabb. There's the turnover-producing and suddenly points-stingy defense, led by safety LANDOVER, Md. (AP)—There are plenty of places to point when trying to figure out why the Washington Redskins are 3-2. -aRon Landry. There's also been help from injuries to opponents' key players.

In the home locker room after Washington's 16-13 overtime victory over the Green Bay Packers on Sunday, the Redskins uniformly pointed to one

significant explanation for their success so far in 2010: coach Mike Shanahan.

For the fourth time in five weeks, Washington's game came down to the final play. On Sunday, it was Graham Gano's 33-yard field goal 6:54 into the extra period that made the difference, set up by Landry's diving interception of Aaron Rodgers at Green Bay's 39-yard line.

Rodgers sustained a concussion, the Packers said after the game, and it appeared to happen on that last play for their offense.

sions ended in punts. Even once they made it 13-all on Gano's 45-yard kick with 1:07 left in regulation, the Redskins had to weather a Packers drive The Redskins trailed 13-3 entering the fourth quarter. They were outgained 209 yards to 24 in the first quarter. Seven of their first eight possesthat ended with Mason Crosby hitting the left upright from 53 yards with 1 second left.

Under Shanahan's predecessor as head coach—Jim Zorn—and with McNabb's predecessor at starting quarterback—Jason Campbell—the Redskins went 4-12 last season.

By game's end, linebacker Clay Matthews was on the sideline, wearing a green Packers wool cap instead of a helmet, ice strapped to his injured Two of Washington's games this season have gone to overtime—including a 30-27 loss to Houston in Week 2—and two ended on passes thrown into the end zone by the opponent on the last play of regulation—including a 17-12 victory at Philadelphia last weekend. The Packers (3-2), meanwhile, are dealing with a long list of injuries.

left hamstring. Tight end Jermichael Finley was leaning on a pair of metal crutches, keeping weight off his hurt knee. Green Bay also had tight end Donald Lee (shoulder), defensive lineman Ryan Pickett (ankle), and safety Derrick Martin (knee) leave.

The Packers stumbled on one big sequence early: Already ahead 7-0 early in the second quarter, they had second-and-goal at Washington's 1 and Later, Washington's defense—a 3-4 scheme that ranks last in the NFL in yards allowed—was stuffing the Packers repeatedly. Green Bay's last came away with nothing. Rodgers' fourth-down pass to tight end Andrew Quarless was broken up in the end zone.

seven possessions resulted in four punts, two missed field goals and Rodgers' interception.

OFFICIALS — Referee: Gene Steratore (114); Umpire: Butch Hannah (40); Head Linesman: Jerry Bergman (91);Line Judge: Ron Marinucci (107); Field Judge: Bob Waggoner (25); Side Judge: Mike Weatherford (116); Back Judge: Dino Paganelli (105); Replay Official: Paul Weidner

	Washington Redskins	Offense	JO FOE	71 T.Williams NT 96 M.Kemoeatu	RDE	LOLB	ILB	ILB	ROLB	CB	RCB	SS	
STARTING LINEUPS			WR			O							RB
	ay Packers	Defense	2	NT 90 B.Raji	2	2	2	2	Ż	ణ	23	2	FS 36 N.Collins
	Green Bay	Offense	82	76 C.Clifton	73	63	71	75	88	80	12	32	86 D.Lee
			WF	L	9	ပ	RG	FI	出	W	g	88	Щ

GREEN BAY SUBSTITUTIONS — K 2 M.Crosby, P 8 T.Masthay, WR 16 B.Swain, RB 23 D.Nance, CB 24 J.Bush, CB 28 B.Underwood, S 29 D.Martin, RB 30 J.Kuhn, FB 35 K.Hall, LB 51 B.Poppinga, LB 53 M.Simpkins, LB 36 F.Zombo, LS 61 B.Goode, T/G 70 T.Lang, C/G 72 J.Spitz, DE 77 C.Lanffix, E 81 A.Quarless, TE 83 T.Crabtree, WR 87 J.Nelson, WR 89 J.Jones, DE 96 M.Neal, DE 98 C.Wilson, DID NOT PLAY — 08 10 M.Fynn. INACTIVES — CB 37 S.Shields, FB 45 Q.Johnson, LB 54 B.Chillar, LB 56 N.Barnett, T 65 M.Tauscher, G 67 N.McDonald, G/T 74 M.Newhouse, DE 94 J.Wynn.

		Total	13	16	Home	0	0	က	က	10	13	16		Int PD	0-0	0-0	0-0	0-0	0-0	1-64	- 64 8	
		Ы	0	က	ō	7 .	10	9	5	3	5	13		H		0	0	0	0		0	
		O			Visito	1	:	:	:	:	-	13				0	0	0	0	0	0	
		41	_	_		- 1	:	-	i	- 1	- 1	i		QBH FF	0	0	0	0	4	0	19	
(33)	(00)	-	_	10		:	:	-	1	1	:	:		Sck	9	9	9	9	9	9	5-35	
(45)	(45)					:	:	-	- 1	- 1	:	-		Ħ	2	က	က	2	2	2	73 5	
(96) 51WR (45) (33)	۷ ۸	က	က	0		- :	-	- 1	- 1		-	-		딤	0	0	0	0	0	0	7	
26) 5	0 (02							-	:	:			cial)	V	4	-	က	0	-	-	56	
		7	က	က		:	:	- 1	:	0:36)	:	-	offi	5	-	2	0	2	_	_	47	
FIELD GOALS (made () & missed)	a.dallo	- -l	7	0	Play Description (Extra Point) (Drive Info)	3.Lee 5 yd. pass from A.Rodgers (M.Crosby kick) (6-90, 3:18).	M.Crosby 52 yd. Field Goal (41, 1:26)		M.Crosby 36 yd. Field Goal (9-70, 4:21)	A.Armstrong 48 yd. pass from D.McNabb (G.Gano kick) (2-60, 0:36)			GREEN BAY DEFENSIVE STATISTICS (official)			P.Lee	N.Collins	l F.Zombo) C.Jenkins) T.Williams) Totals	
ALS					t) (E	(M	1:26	3:58)	4:21	McN	:51)	:24)	Ë	Int PD	1	0	-	0	0	0	0	0
9					Poir	dgers	(4 -1,	2-78,	(9-70)	om D.	-53, 2	-24, 3	삠			0	0	0-0	ò	ò	0	ò
					Extra	A.Ro	Goal	oal (1	Goal	iss fro	oal (7) al (6	Α	H	0	0	0	0	0	0	0	0
_					on (from	Field	G.Gano 26 yd. Field Goal (12-78, 3:58)	Field	yd. pg	G.Gano 45 yd. Field Goal (7-53, 2:51)	G.Gano 33 yd. Field Goal (6-24, 3:24)	N B	QBH FF	0	0	0	0	0	0	0	0
=	oro				cripti	pass	52 yd.	yd. Fi	36 yd.	g 48	yd. Fi	yd. Fi	RE	Q		0	0	2	7	2	6	6
WR	2		s	kins	Des	5 yd	sby 5	10 <u>2</u> 6	S kdsc	ıstror	10 45	10 33	G	Sck	₩-	<u>-</u>	٥.	61.5-5.5	0-0 9	5-3	+	+
(52) (36) 48W/B 53111	6		Green Bay Packers	Washington Redskins	Play	D.Lee	M.Crc	G.Gar	M.Cro	A.Arn	G.Gar	G.Gar		H	-	ω		~	0	2	<u>.</u>	_
5) (3	(20		Bay F	ngton	Ф					2				A	က	_	~	_	e	က	0	დ
٠	۰		reen	Vashii	Time	8:59	7:30	0:13	7:34	1:3	1:07	8:06		 ⊟	0	7	2	2	က	က	2	2
			e.	>	ğ	-	2	2	က	4	4	2)								
M Crosby	Wi.Ci Usby		VISITOR:	HOME:	Team	Packers	Packers	Redskins	Packers	Redskins	Redskins	Redskins			D.Bishop	A.Hawk	C.Woodson	C.Matthews	B.Jones	B.Raji	B.Poppinga	M.Neal

	٥	Green Ray Packers	Jav D	reker							Washington Badskins	a copo	Johol	ine	ı	l	
ONIDOLIO	5	} }	2 2	200	, ((F	CMITOLIC	•	ļ	2	V.De	2 4	-	,	F
DNII CON	•	- 5	ב ב		ָ בְּי	•	ָּי פְּ	۰ <u>د</u>	DAILLO I					ָ אַ	2		٠
B.Jackson		2	115	2	5.		_	0	K.lorain		16		40	2.5	-	20	0
A.Rodgers		4	က	30	7.5		15	0	D.McNabb		4		10	2.5	-,	2	0
lkihn		c	_	10	-		_	_	K Williams		-			-			· c
Totol T		, ,	1 1 1	1 1	9 0		- 7	0 0	Total		č		- 1			- c	0 0
Iolai		=	-	_	3.2		_	>	lolal		7		- 0	4.7	•	n	>
_		_		_	ᆮ	2	Z	R	PASSING	ΑT		YDS	SK/YD	P	P.	z	R
A.Rodgers 4	46	27 29		4/23	_	32	-	75.7	D.McNabb	49	56	357	5/35	_	52	-	75.0
			293 4	4/23	_	35	-	75.7	Total	49	56		5/35	-	52	-	75.0
DASS DECEIVING	,	9	202		0//		ď	Ė	DASS DECEIVING	CINIX	2		ND N	0//	-	,	F
- Popleon		2) (•	ָבָ בְּ	<u> </u>	2000		1		3 5) (<u></u>	•	٥ د
D.Jacksoll		ο.	7 (וכ	0.0		7 !	> 1	0.IMIUSS		- 1	_	2 :	0.0	õ	7 '	>
J.Jones		4	9	65	16.3		35	0	C.Cooley		7		69	6.6	m	0	0
D.Driver		4	2	∞	14.5		34	0	R.Torain		4		27	8.9	+	_	0
A Quarless		4	Ľ	51	12.8		21	0	A Armstrong		C.		84	28.0	48	#	-
- Notes		٠ ,	, ~					0 0	600000000000000000000000000000000000000		0 0		- 6	9 0	2 7		- c
J.Nelson		0	4	7	5.		23	>	J.Galloway		3		20	υ	7	V	>
G.Jennings		2	ťΝ	22	11:0		14	0	M.Sellers		_		22	22.0	20	2	0
D.Lee		2	2	2	11.0		17	-	K.Williams		_		6	9.0		6	0
J.Kuhn		2		22	2.5		4	C									
T Crahtrae		۰			0		٠,	· c									
Total		- 1	c		9 6			Э т	- H		ć		1	1	Ĺ		7
lotal		17	293	2	9.0		35	-	lotal		20		35/	13./	S	25	-
INTERCEPTIONS		0	YDS		AVG	_	P	2	INTERCEPTIONS	SNC	Q N		YDS	AVG	Б	ď	£
T Williams		-	9		0 / 9		2		- Landay				, <			. <	
Total			9		64.0		5 4	0 0	Total		_		0	0.0			0
			,		:		-	•			•		•	5		•	•
PUNTING		YDS	AVG	_	NET	_ 四·	N20	LG	PUNTING	S °	YDS	AVG		NET TB		N20	ا ا
Total	9 9	284 284	47.3		36.2			27	Total	0 00	357	44.6		35.3		വ	25
	, ;		2					5			8	-			,)	1
PUNT RETURNS	ž	YDS		AVG	ပ္ပ		ပ္ မ	<u>و</u> د	PUNT RETURNS	SNS NO			AVG	ပ္ -	」 、	<u>ප</u> ද	<u>و</u> ۹
(out/hnde)	n -	`	0 0	0.0	V C		25 0	0 0	(downed)		უ -	, t	2.7	- c	.,	<u>ي</u> د	> <
(enugana)	-		>	5	,		>	>	(upwiled)			o c	9 0	0 0		o c	o c
Returns	2	75	2	15.0	2	٥.	52	0	Returns	.,	- ෆ	47	15.7		.,	30 0	0
KICK RETIIRNS	2	VDS		۵/۸	H		ď	F	KICK BETIIBNS	ON ON	•	S C S	0/4	Ü	-	ď	F
.I Melson		35		17.5			2 6	· -	B Banke			ខ្ល	2 2	•	1.) ≃	۰ د
D l ee	10	38	. ~		0 0		26	0 0	C Simpson		۷ -	200	0.70	0 0	•	27	o c
M Cimpling	۷ +	ָ כֹ	2 0	2 0	0 0		9 0	> <	O.OIIIIpsoii		- ,	7 0	0.7	0 0	-		0
M.SIIIpkiiis Poturos	— L	0 0	> 0	0.0	0 0		O 8	-	B.Westbrook			و و	0.0	0 0	•	٥ ر	> 0
SIIIIIS	0	Ó	0	0.0	ر		20	>	SIIIIIIBU			00	0.0	>		7	>
		Own	_ ;		ddo			Ont		o	Own			odo			Ort
3LES	m Lo	Fum Lost Rec Yds	yds.					Bd	FUMBLES	Fum	Fum Lost Rec Yds	ec Yds	2	FF Rec	λ		TD Bds
D.Lee	_	1	0	0	0	0	0	0 0	D.McNabb	-	0	1 -22	0	0	_		0
									L.Landry	0 0	0 0	0 0		- 0	_ '		0 0
Total	-	-		-	0	_	_	0	K.Moore Total	⊃ -	>	0 -	-	o -		5 5	0
lotal	-	- 1	- 1		,	,	- 1	- 1	lorai	-		77		-		- 1	
					Visitor	itor	Home	ne						Visitor	'n	Home	•

-	Visitor	: Packers Re	: FGs - PATs had blocked	Net Punting Average36.2	: TOTAL RETURN YARDS (not inc. kickoffs) 139	: No. and Yards Punt Returns	No. and Yards Kickoff Returns5-68	: No. and Yards Interception Returns1-64	: PENALTIES Number and Yards9-63	FUMBLES Number and Lost1-1	TOUCHDOWNS	: Rushing0	Passing 1	: EXTRA POINTS Made-Attempts1-1	: Kicking Made-Attempts	FIELD GOALS Made-Attempts2-4	: RED-ZONE EFFICIENCY1-3-33%	: GOAL-TO-GO EFFICIENCY1-2-50%	SAFETIES	FINAL SCORE13	: TIME OF POSSESSION32:40	•••	
	Home	Redskins	21	က	13	2	5-17-29%	0-1-0%	373	75	2.0	51	21	2.4	3-7	322	5-35	357	49-26-1	0.9	5-2-0	8-44.6	0
	Visitor	Packers	TOTAL FIRST DOWNS17	By Rushing	By Passing13	By Penalty	THIRD-DOWN EFFICIENCY	FOURTH-DOWN EFFICIENCY0-1-0%	TOTAL NET YARDS 427	Total Offensive Plays67	Average gain per offensive play 6.4	NET YARDS RUSHING157	Total Rushing Plays	Average gain per rushing play9.2	Tackles for a loss-number and yards1-4	NET YARDS PASSING270	Times thrown - yards lost att. to pass	Gross yards passing 293	PASS ATT-COMP-INT46-27-1	Avg gain per pass play5.4	KICKOFFS Number-In EZ-Touchbacks 4-0-0	PUNTS Number and Average6-47.3	Had Blocked0

MIAMI 23, GREEN BAY 20 (OT)

GREEN BAY, Wis. (AP)—The Miami Dolphins have found a key to being effective: pound the ball, keep every game close and play as far away from Sun Life Stadium as possible.

There's no South Beach-like distractions in Green Bay, and the blue collar style the Dolphins play fits this colder climate than Florida's tropical

With wins in Minnesolta and Buffalo, Miami rules the Rust Belt. The Dolphins are 3-0 on the road this season, and 0-2 at home. Miami needed to grind out another game using three field goals—including the 44-yard game winner—by Dan Carpenter and a perfect TD screen by developing quarterback Chad Henne to topple what had been considered one of

the NFL's elite teams before injuries set in.

Grean Bay (3-3) is a mass now after consecutive overtime losses.

The Packers can take solace in being just a game back in the NFC North chase despite injuries to eight starters, including five on defense. There's also the Lambeau Field showdown looming with Brett Favre and the Minnesota Vikings on Sunday night.

Henne's nifty 22-yand TD pass to Anthrony Fasano gave Miamin a 20-13 lead with 5:20 left, and Fasano ran untouched to the end zone with Long bowling over the last would-be tackler as Henne laid flat on his back.

Rodgers, who was sacked five times including three by Cameron Wake, tied it with a 1-yard TD on fourth-and-goal with 13 seconds to go, but the Dolphins had one more answer in overtime.

After the teams' exchanged punts with the Dolphins getting the better end of that deal and taking over at their own 48. Miami went to Ricky Williams and Ronnie Brown, who pounded the ball down to the Packers 26 before Carpenter hit the game winner on third down. With so many injuries, Green Bay failed to get much pressure on Henne. Linebacker Clay Matthews, who has 8 1/2 sacks, was out with a left hamstring injury and Nick Barnett (wrist) went on the injured reserve on Friday.

Henne, with all the time he needed, finished 23 of 39 for 231 yards with two touchdowns and one interception. Top receiver Brandon Marshall made 10 catches for 127 yards and just missed a 25-yard TD grab late in the first half. He said the win was all the more impressive because he believed the Dolphins left 21 points on the field.

OFFICIALS — Referee: Ed Hochuli (85); Umpire: Chad Brown (31); Head Linesman: Mark Hitner (28); Line Judge: Thomas Symonette (100); Field Judge: Craig Wrolstad (4); Side Judge: Ronald Torbert (62); Back Judge: Don Carey (126); Replay Official: Tom Sifferman

STARTING LINEUPS

	Miami E	Miami Dolphins					Green Bay Packers	ay Pack	ers	
	Offense	_	Defe	nse		J	Offense		۵	fense
	19 B.Marshall		70	70 K.Langford	WR	85 G	G.Jennings		86	98 C.Wilson
	77 J.Long		78	T.McDaniel	5	J 9/	:Clifton		90	B.Raji
	68 R.Incognito		94	R.Starks	9 1	73 D).Colledge		77	C.Jenkins
ပ	67 J.Berger	CB	22	K.Misi	ပ	63 S	:Wells	LOLB	21	B.Poppinga
	79 P.McQuistan		52	C.Crowder	RG	71	.Sitton		20	A.Hawk
	72 V.Carey		28	K.Dansby	RT	75 B	3.Bulaga		22	D.Bishop
	80 A.Fasano		91	C.Wake	WR	87 J	.Nelson		29	B.Jones
	82 B.Hartline		21	V.Davis	WR	80 D).Driver		21	C.Woodson
	7 C.Henne		32	J.Allen	0B	12 A	v.Rodgers		38	T.Williams
	23 R.Brown		37	Y.Bell	RB	32 B	3.Jackson		26	C.Peprah
	36 L.Polite		30	C.Clemons	8	35 K	Hall		36	N.Collins

GREEN BAY SUBSTITUTIONS— K 2 M.Crosby, P 8 T.Masthay, WR 16 B. Swain, CB 22 P. Lee, RB 23 D. Mance, CB/S 24 J. Bush, CB 28 B. Underwood, RB 30 J.Kuhn, CB 37 S.Shields, FB 45 Q.Johnson, LB 49 R.Francois, LB 53 M. Simpkins, LB 58 F.Zombo, LS 61 B.Goode, T/G 70 T.Lang, C/G 72 J.Spir. TE 81 A. Quarless, TE 83 T.Crabree, TE 86 D. Lee, WR 89 J.Jones, DE 94 J.Wynn, DE 99 M.Montgomeny. <u>DID NOT PLAY</u> — 08 10 M.Fynn. <u>INACTIVES</u> — LB 52 C.Matthews, LB 54 B.Chillar, T 65 M.Tauscher, G 67 N.McDonald, G/T 74 M.Newhouse, DE/NT 79 R.Pickett, TE 88 J.Finley, DE 96 M.Naal.

D.Carpenter		(53)	(53) (41) (44)	(44)		回	ELD	GOA	LS (n	FIELD GOALS (made () & missed) M.Crosby	(pa		(46) (26)	(9;					
VISITOR	Miami Dolphins	ihdo	5							1	⊘ ແ		ന ി ന		41 1		P.	ĭ	Total
HOME:	Green Bay Packers	æ Pa	ckers							10	0		0		10		0		20
Team	Qtr Time		ay [Descr	iptic	n (E	xtra	Point	(Dri	Play Description (Extra Point) (Drive Info)						>	Visito	윈	Home
Packers	1 11:58	2	Cros	by 46	yd. F	ield (oal (M.Crosby 46 yd. Field Goal (7-46, 3:02)	3:02).			:		:		:	:	_	က
Dolphins	1 6:52		Bess.	2 yd.	pass	from	C.He	nne (C	Carp.	J.Bess 2 yd. pass from C.Henne (D.Carpenter kick) (11-74, 5:06)	5:06)	:	-	- 1	-	:	:		က
Packers	1 1:03	5	Jenn.	3 sgui	36 yd.	pass	from	A.Roc	gers	3.Jennings 86 yd. pass from A.Rodgers (M.Crosby kick) (1-86, 0:14)	-86, 0:14)	:	-	:	-	:			우
Dolphins	2 0:20		.Carp	enter	53 yd	. Field	1 Goa.	1(14-5	33, 3:2	D.Carpenter 53 yd. Field Goal (14-53, 3:29)		-	-	:		:	∓ :	_	9
Dolphins	3 7:42		.Carp	enter	41 yd	I. Field	1 Goa.	D.Carpenter 41 yd. Field Goal (12-59, 7:18)	59, 7:1	8)		- 1		:		:	₩ :		9
Packers	4 10:45	2	.Cros	sby 26	yd. F	Field 6	oal (M.Crosby 26 yd. Field Goal (12-66, 5:41)	5:41)			:		:		:	¥ :		13
Dolphins	4 5:20	ď	Fasa	no 22	yd. p	ass fr	om C	.Henn	e (D.C	A.Fasano 22 yd. pass from C.Henne (D.Carpenter kick) (7-51, 2:48)	51, 2:48)	:		:	:	-		_	13
Packers	4 0:13	A	Rodg	jers 1	yd. r	un (N	Cros	by kic.	k) (12	A.Rodgers 1 yd. run (M.Crosby kick) (12-69, 5:07)		:	-	:	-	:	20	_	20
Dolphins	5 9:01		.Carp	enter	44 yo	. Fiel	d Goa	D.Carpenter 44 yd. Field Goal (7-26, 3:45)	3:45	(ı		-	-	:		1	23		20
				GF		N B/	ΥC	H	NSI	GREEN BAY DEFENSIVE STATISTICS (official)	S (offic	ia)							
	UT A	Έ	Ļ	Sck	QBI	出	Æ		입		5	۷	표	Š	Sck QE	QBH FF	出	II I	<u></u>
A.Hawk	10 6	0	16	0 0 0-0	0	0	0		0	B.Jones	က	က	2	0 9	0 0-	_	0	0-0	0
D.Bishop	7 9	0		9	-	0	0	0-0	-	B.Poppinga	2	4	0	0 9	0-0	_	0	9	0
C.Peprah	10 1	0	Ξ	9	0	0	0	0-0	0	S.Shields	က	-	0	4	0 9	_	0	2	-
B.Raji	7 1	0	œ	9	0	0	0	0-0	-	C.Wilson	2	2	0	4	0 0-	_	0	0-0	0
C.Woodson	6 2	0	œ	9	0	0	0	0-0	0	C.Jenkins	2	0	0	2	1-0-1	_	0	0-0	0
T.Williams	7 0	-	7	0-0	0	0	0	9	1-0	J.Wynn	0	-	0	-	0	_	0	9	0-0
F.Zombo	4 3	0	7	0-0	0	0	0	0-0	0	R.Francois	0	0	0	0	0-0	_	0	0-0	0
N.Collins	5 1	0	9	0-0	0	0	0	0-0	2	Totals	99	34	3 102	20	·"	~	0	,	9

	Miami Dolphins	suiddlc					Greer	Green Bay Packers	kers		
RUSHING	ATT		AVG	P	2	RUSHING	Ψ¥	YDS	AVG	P	5
R.Brown	19	73	3.8	12	0	B.Jackson	12	53	4.4	14	С
R.Williams	13	9	4.9	6	0	A.Rodaers	4		3.5	00	-
C.Henne	^	6	4.5	- 6	_	.l Kiihn	יני	6	~	100	· C
Polite	4	7	~	. 7	-		,		:	•	•
B. Hartline	+ +-	٠.	0.6	r e	0 0						
Total	- 68	150	0 00	2 8	0 0	Total	21	76	3.6	14	-
)	2	9	į	,		ī	-			-
IG ATT	CMP	S	_	Z	RT	Α	CMP	(C)	YD TD	LG IP	R
C.Henne 39		0/0	2 23	3	82.3	gers		313 5/30	- 0	86t 1	84.5
Total 39	23 231	0/0	2 23	3	82.3		33 18	313 5/30	1 0	86t 1	84.5
PASS RECEIVING	9	YDS	AVG	P	2	PASS RECEIVING	ON.	YDS	AVG	P	1
D Mozoboll	÷	127	12.7	2		000000000000000000000000000000000000000				100	
D.Malsilali	2 1	171	12.1	3 9	> ,	a.Jeillillys	٠, ر	55.		000	- •
D.Bess	c 2	3/	4.7	0	-	J.Nelson	7	64		24	0
B.Hartline	4	44	11.0	19	0	D.Driver	,	31		12	0
A.Fasano	-	22	22.0	22t	-	B.Jackson	,	29		19	0
B Brown	-	6	2.0	6	C	T Crahtree	_	33		33	0
	. ,	1 0	i	1 0	0	000000000000000000000000000000000000000	7	8 8	9 6	8 8	0
L.Follie		o .	0-0	o .	0 (A.duariess	_	23		23	>
R.Williams	, -	-	-1.0	-	0						
Total	23	231	10.0	23	2	Total	18	313	17.4	86t	-
INTERCEPTIONS	ON.	YDS	AVG	LG	Ð	INTERCEPTIONS	9 N	YDS	AVG	Pe	2
JAllen	-		0.0	C	C	T.Williams	_			C	C
Total	-	0	0.0	0	0	Total	_	0		0	0
ž	`	_	F	IN20	P P	PUNTING NO	_	AVG	NET	B IN20	_
B.Fields 4		41.8 4	40.0 0	_	20	T.Masthay	5 190	38.0	33.4	0	45
Total 4	167 41			-	20	Total	2 190	38.0	33.4	0 2	45
PUNT RETURNS N	NO YDS	AVG	5	Pe	2	PUNT RETURNS	NO	YDS AVG	G	P	2
		11.5	-	12	C	T.Williams					
(out/hnds)		0.0	· c	ic	0 0	(downed)	- c				0 0
Returns	2 23	11.5	·	12	0	Returns	- ო	7	2.3	9 4	0
	5				í			•			, 1
EIOKNS	_	A VG	٦,	<u> </u>	2	KICK KETUKNS	2		_	_	2
N.Carroll	5 130	26.0	0 (37	0 (P.Lee	4		20.3 0	58	0
L.Polite		10.0	0	9	0	J.Nelson	,	18			0
Returns	9 140	23.3	0	37	0	Returns	2		19.8 0		0
	Own		ddo		Ont		Own				Ont
FUMBLES Fum	Fum Lost Rec Yds TD	ds TD	FF Rec	Yds TDBds	D Bds	'n	Fum Lost Rec Yds		TD FF Rec	Yds	TD Bds
Total						I.WIIIIams Total		> c) C	
- 0101						- 0101	,	,	,	,	,

Visitor	Home	Visitor	Home
Dolphins Pa	Packers	Dolphins	Packers
TOTAL FIRST DOWNS	16	FGs - PATs had blocked0-0	0-0
By Rushing 8	က	Net Punting Average40.0	33.4
By Passing15	12	: TOTAL RETURN YARDS (not inc. kickoffs). 23	7
By Penalty 3	-	No. and Yards Punt Returns2-23	3-7
THIRD-DOWN EFFICIENCY6-14-43% 3-13-23%	13-23%	No. and Yards Kickoff Returns6-140	2-99
FOURTH-DOWN EFFICIENCY0-1-0% 2-2	2-2-100%	No. and Yards Interception Returns1-0	1-0
TOTAL NET YARDS381	359	: PENALTIES Number and Yards4-30	
Total Offensive Plays78	29	FUMBLES Number and Lost0-0	1-0
Average gain per offensive play4.9	6.1	TOUCHDOWNS	2
NET YARDS RUSHING150	9/	. Rushing0	-
Total Rushing Plays39	21	Passing 2	-
Average gain per rushing play3.8	3.6	EXTRA POINTS Made-Attempts2-2	2-2
Tackles for a loss-number and yards2-8	7	: Kicking Made-Attempts	2-5
NET YARDS PASSING231	283	FIELD GOALS Made-Attempts3-3	2-5
Times thrown - yards lost att. to pass	5-30	RED-ZONE EFFICIENCY	1-2-50%
Gross yards passing 231	313	: GOAL-TO-GO EFFICIENCY	1-1-100%
39-23-1	33-18-1	SAFETIES	0
Avg gain per pass play5.9	7.4	FINAL SCORE	20
KICKOFFS Number-In EZ-Touchbacks5-1-0	6-1-0	: TIME OF POSSESSION37:56	28:03
PUNTS Number and Average 4-41.8	5-38.0		
0	0		

GREEN BAY, Wis. (AP)—Brett Favre spent what seemed to be an eternity sitting at his locker, head in hands, searching for something before In the waning moments trailing by four, it looked as though Favre would accomplish what he'd done so many times before in a Green Bay Packers approaching the podium. He limped to the microphone, finally beaten by his former team for the first time.

He threw an apparent touchdown pass to Percy Harvin with 48 seconds left, and the 41-year-old quarterback—in his 291st consecutive start uniform by leading an improbable comeback as he limped down the field.

jumped into the arms of backup tight end Jeff Dugan and got a huge hug from Tarvaris Jackson

On fourth-and-15 at the 20, Favre threw incomplete trying to find Randy Moss in the back of the end zone, giving the Packers (4-3) their first win But officials reviewed a would-be Vikings touchdown for the third time in the game, and the call was again reversed by the officiating crew. over Favre in their third try. Green Bay is tied with Chicago for the NFC North lead. Minnesota (2-4) is 1 1/2 games back in third.

Favre, who finished 16 of 29 for 212 yards with a touchdown and three interceptions, hurt his surgically repaired left ankle early in the second half when Brad Jones pulled him down during his first pick. But a more costly one came when Desmond Bishop returned an ill-advised pass 32 yards for a touchdown to give the Packers a 28-17 lead midway through the third quarter while Harvin stood wide open on the other side of the field.

Vikings coach Brad Childress was upset at Favre's turnovers, but even angrier at the officiating crew's overturned call that wiped out what would've been a 17-yard TD catch by Visanthe Shiancoe near the end of the first half. Childress believed Shiancoe had made the catch, even though the ball appeared to touch the ground.

While Minnesota had points taken off the board in the first half, Rodgers also struggled with early mistakes. He was 21 of 34 for 295 yards and two touchdowns, but threw two first-half interceptions in Vikings territory.

His streak of 173 attempts without an interception in the red zone to begin his career ended when Jared Allen jumped in front of a screen. Rodgers

rebounded to throw TD passes to rookie Andrew Quarless and Greg Jennings that gave the Packers a 21-17 lead they wouldn't relinquish.

OFFICIALS — Referee: Scott Green (19); Umpire: Bruce Stritesky (102); Head Linesman: Tom Stabile (24); Line Judge: Tom Barnes (55); Field Judge: Dyrol Prioleau (109); Side Judge: Larry Rose (128); Back Judge: Scott Helverson (93); Replay Official: Carl Madsen STARTING LINEUPS

						9					
		Minnesota /	Vikings					Green Bay Packers	y Packer	ģ	
	Offe	ffense	Δ	efense	ıse		_	Offense		Defen	se
WR	84 F	3.Moss	Ш	91	R.Edwards		85 (3.Jennings		'9 R.P	ickett
느	74 B	3.McKinnie		94	P.Williams	_	92	76 C.Clifton	NT 9	90 B.R	aji
F@	S 9/	.Hutchinson		93	K.Williams		73	D.Colledge		52 C.N	atthews
ပ	65 J	.Sullivan		69	J.Allen		63	S.Wells		00 A.H	awk
RG	64 A	\.Herrera		25	C.Greenway		7	J.Sitton		55 D.B	ishop
RT	71 P	'Loadholt		26	E.Henderson		75 E	3.Bulaga		9 B.Je	sauc
WR	12 P	.Harvin		51	B.Leber		1 98).Lee		N.O 1:	,oodson
WR	17 G	:Lewis		. 92	A.Winfield		1 08	J.Driver		₩.T 88	illiams
QB	4 B	3.Favre	RCB	21	A.Allen		12	A.Rodgers		37 S.S	hields
聖	28 A	A. Peterson		52	T. Johnson		32 E	3.Jackson		6 C.P	eprah
巴	38 √	38 N.Tahi		50	20 M.Williams		35	C.Hall		36 N.C	36 N.Collins

GREEN BAY SUBSTITUTIONS — K 2 M.Crosby, P 8 T.Masthay, OB 10 M.Flynn, WR 16 B.Swain, CB 22 P.Lee, FB 23 D.Nance, CB/S.24 J.Bush, S.27 A.Smith, CB.28 B.Underwood, RB 30 J.Kuhn, LB 49 R.Francois, LB 54 B.Chillar, LB 58 F.Zombo, LS 61 B.Goode, T/G 70 T.Lang, CG/G72-J.Spitz, TE81 A.Quarless, TE83 T.Crabtree, WR 87 J.Melson, WR 893 J.Jones, DE 94 J.Wynn, DE 98 C.Wilson, DID NOT PLAY — DE 77 C.Jenkins, INACTIVES — F8 5 Q.Johnson, LB 51 B.Poppinga, LB 53 M.Simpkins, T 65 M.Tauscher, G 67 N.McDonald, G/T 74 M.Newhouse, DE 96 M.Neai, DE 99 M.Monigomeny.

	[Minnesota Vikings	ota Vi	kings						ľ	Green Bay Packers	3ay Pa	cker	,			1
RUSHING		¥	YDS		AVG	_	മ	٩	RUSHING		ΔŢ	YDS		AVG	P	_	۵
A.Peterson		28	131	-	4.7		17	_	B.Jackson		13	28	m	4.5	14		_
P.Harvin		က	4	41	13.7		171	-	A.Rodgers		က	14	-	4.7	Ξ		0
T.Gerhart		2	2	24	4.8		=	0	J.Kuhn		7	12	0	1.7	4		0
Total		36	196	9	5.4		17t	2	Total		23	84		3.7	4		-
TTA SING		SUV OND		CK/VD	-	ď	2	F	CINIONA	1	Z GMO	VDC 04	. מאאס	-	2		4
(9 9		7 (٠	100	A Dodgoro		Š		2 5	3 5	-		0 7 0
	2			2	-	ò	0	†	M Elvon	ţ -	- c						0.40
Total	00	16.0	010	9/1	-	72	c	50.4	Total	- 12				0 0		i à	0.00
	5				-			1.00	Intal	2			5				t i
PASS RECEIVING	'n	2	YDS	-	AVG	_	ဗ	P	PASS RECEIVING	VING	2	YDS		AVG	ပ	_	2
P.Harvin		2	9	65	13.0		37	0	G.Jennings		9	7	4	12.3	54		_
R.Moss		က	က	30	10.0		13	-	J.Jones		4	107	7	26.8	45		0
V.Shiancoe		c:	C.	0	10.0		14	0	. I Nelson		4	0	25	6.3	00		0
A Peterson		0	Δ	41	20.5		26	0	B.lackson		٠.	14	46	15.3	98		· c
D Dorrion		1 +			0.00		0 0	0 0	0.100		0 0	rc	1 9	5 6	9 4		o c
D.Delliall			י כ		0.00		000	0	D.Lee		V (V 1	_ (0.0	2 8		۰ د
J.Kieinsässer			_	2 6	0.0		2 '	0 (A. Quariess		7	_	٥	0.0	31		_
T.Gerhart		-		9	0.9		9	0									
Total		16	212	2	13.3		37	-	Total		21	295	2	14.0	45		2
INTERCEPTIONS		Q	YDS		AVG	_	רפ	Q.	INTERCEPTIONS	SNC	2	YDS		AVG	9	_	٩
.I Allen		-			40		4		D Bishon	!	-	35		32.0	32	•	
M.Williams		-			0.0		. 0	0	A Hawk		-	2 5	ı 	21.0	7 5		- 0
				,	3		,)	N.Collins			1	. co	3.0			0
Total		2		4	2.0		4	0	Total		က	5	26	18.7	32t		-
PUNTING	9	YDS	AVG		NET	18	IN20	Pe	PUNTING	0N	YDS	AVG	NET	T TB	IN20		PG
C.Kliiwe		100	50.0			C	С	20	T Masthay		06	45.0	38.5		•		7.2
Total	2 1	9 9	50.0		45.0	0	0	20	Total	2 1	8 6	45.0	38.5			ດນເ	51
GIACILE DO FIATIO		2		9	Ĺ		9	f			>		9	Ċ	-	ŀ	
PUNI KETUKNS	ξ.	֓֞֟֝֟֝֓֟֝֟֝֓֟֝֟֝֟֝֟ <u>֚</u>		5 c	٠,		ָב פ	<u> </u>	FUNI KETUKNS	ž	אם א א		۸ کا ای	ب د	٠ د	=	<u> </u>
G.Calliariilo Refiirns		2 5	າຕ	13.0			2 C	0 0	I.Williams Returns	N 6	2 9		0.0	00	ກ ຜ		>
	•	-		2	•		2	,			-		9	•	0		,
KICK RETURNS	<u>و</u>	YDS	•	AVG.	ပ္ပ ရ		ပ္ :	<u>۽</u>	KICK RETURNS	NS NO	YDS	•	AVG	ပ္ပ	P C	-	<u>م</u>
P.Harvin	· C	æ '		27.0	0 '		84	0	P.Lee	C)	104		20.8	0	30		0
J.Brinkley	_		2	5.0	0		2	0									
J.Kennedy	_	_	0	0.0	0		0	0									
Returns	2	83	က	16.6	0		48	0	Returns	5	104		20.8	0	30		0
		Own	_		ddO	Q		Out		Own	Ę			ddO		ont	Ħ
FUMBLES Fu	mLc	FumLost Rec Yds	Yds	욘	FF Rec		Yds TE	TD Bds	FUMBLES	FumLost Rec Yds	st Rec	Yds	2	FF Rec	Yds	TD Bds	s
J.Kennedy	-	0	0	0	0	0		0	B.Jackson	-	0	0	0	0 0	0	0	0
J.Kleinsasser	0	0	0	0	0	0	0	0 0									
C.Greenway	0	0	0	0	-	0	0	0 0									
Total	-	0	0	0	-	0	0	0 0	Total	-	0	0	0	0 0	0	0	0
																	ı
							:										Г

Visitor	Home	Visitor	Home
Vikings P	Packers	Vikings P	Packers
TOTAL FIRST DOWNS	20	FGs - PATs had blocked0-0	0-0
By Rushing	2	: Net Punting Average45.0	38.5
By Passing9	14	TOTAL RETURN YARDS (not inc. kickoffs). 17	99
By Penalty	-	No. and Yards Punt Returns1-13	2-10
THIRD-DOWN EFFICIENCY 6-14-43% 6-	6-11-55%	: No. and Yards Kickoff Returns 5-83	5-104
FOURTH-DOWN EFFICIENCY 2-3-67% 1	1-3-33%	No. and Yards Interception Returns2-4	3-56
TOTAL NET YARDS402	379	PENALTIES Number and Yards6-40	2-20
Total Offensive Plays66	28	: FUMBLES Number and Lost1-0	9
Average gain per offensive play6.1	6.5	TOUCHDOWNS	4
NET YARDS RUSHING 196	84	Rushing2	-
Total Rushing Plays36	23	: Passing 1	2
Average gain per rushing play5.4	3.7	. Interceptions0	-
Tackles for a loss-number and yards2-4	2-2	EXTRA POINTS Made-Attempts3-3	4-4
NET YARDS PASSING 206	295	: Kicking Made-Attempts3-3	4-4
Times thrown - yards lost att. to pass	0-0	: FIELD GOALS Made-Attempts1-1	0-0
Gross yards passing 212	295		3-4-75%
PASS ATT-COMP-INT29-16-3	35-21-2	: GOAL-TO-GO EFFICIENCY	1-1-100%
Avg gain per pass play6.9	8.4	: SAFETIES0	0
KICKOFFS Number-In EZ-Touchbacks5-0-0	2-0-0	FINAL SCORE 24	28
PUNTS Number and Average2-50.0	2-45.0	: TIME OF POSSESSION31:04	28:56
Had Blocked0	0		

00-0000

Green Bay Packers

New York Jets

GREEN BAY 9, N.Y. JETS 0

EAST RUTHERFORD, N.J. (AP)—It appeared Rex Ryan might have been on to something with all that Super Bowl talk.
The New York Jate came in itself of othe NRL's best record, had a five-game winning streak and were fresh off a bye week.
And then came this: one big, ugly dud.
Mason Crosby kicked three field goals for Green Bay, and that was all the Packers needed as they held the Jets off the scoreboard for a 9-0

Sure, it's only one game, but for a team with dreams of a championship parade, this was a stunner. Not so much that the Jets (5-2) lost to a good, but bragged-up Packers (5-3) team, It was the way it went down that was disturbing.

Mark Sanchez and the Jets' offense couldn't get much of anything going with some costly mistires and drops on a windy day, along with a couple of questionable calls by officials. Nick Folk missed a field goal, and punter Steve Weatherford failed to convert a fake on fourth-and-18 early in the game on a call overturned by a video replay. It help the Jets, who were shut out for the first time since a 10-0 loss to Chicago on Nov. 19, 2006, at Seven penalties and three turnovers didn't help the Jets, who were shut out for the first time since a 10-0 loss to Chicago on Nov. 19, 2006, at

The Jats had an itse drive end in the fourth quarter when Dustin Keller caught a pass, rolled and then had the ball grabbed out of his hands by Charles Woodson. The Packers cornerback jogged into the end zone while several players on both teams looked around bewildered. Woodson was ruled down by contact at the Packers 43.

Replays showed it likely should not have been an interception, but New York was out of challenges after using both in the first half.

The Packers capitalized on the tumover as Crosby gave them a 6-0 lead with a 41-yard field goal with 636 remaining.

The Jats had another promising drive short-circuited in the second quarter when Tramon Williams ripped the ball out of Jerricho Cotchery's hands for an interception while the two were on the ground. The play was challenged by Ryan, but upheld by replay review.

After turning the ball over on downs, the Jets held the Packers to a three-and-out and tried to finally get into the end zone trailing 6-0 with less than 4 minutes left.

Following a 5-yard run by LaDainian Tomlinson, Cotchery couldn't hold onto a long pass from Sanchez, who was sacked on the next play by Clay Matthews. Sanchez them threw incomplete to Braynon Edwards, and the Packers took over.
Crosby sealed if with a 40-yard field goal with 27 seconds left.
Rodgers, whom coach Mike McCarthy said sprained an ankle during the game, finished 15-of-34 for 170 yards. Sanchez was 16-of-38 for 256 yards and two interceptions and had at least four passes dropped by receivers.
Despite missing several starters and losing wide receiver Donald Driver, who reaggravated a quadriceps injury in the first half, the Packers hung in against the Jets' tough defense.

OFFICIALS — Referee: Jeff Triplette (42); Umpire: Jeff Rice (44); Head Linesman: Wayne Mackie (106); Line Judge: Jeff Bergman (32); Field Judge: Scott Steenson (88); Side Judge: David Wyant (16); Back Judge: Steve Freeman (133); Replay Official: Bob Boylston

STAPTING LINELIDS

	s	Defense	92 S.Ellis	91 S.Pouha	70 M.Devito	58 B.Thomas	57 B.Scott	52 D.Harris	97 C.Pace	24 D.Revis	31 A.Cromartie	36 J.Leonhard	22 B.Pool
	New York Jets			N									
	New	Offense	10 S.Holmes	60 D.Ferguson	68 M.Slauson	74 N.Mangold	65 B.Moore	67 D.Woody	81 D.Keller	17 B.Edwards	6 M.Sanchez	49 T.Richardson	21 L.Tomlinson
EUL S			WR	5	P	ပ	RG	RT	H	WR	QB	9	BB
STARTING LINEURS		Defense	98 C.Wilson	90 B.Raji	77 C.Jenkins	52 C.Matthews	50 A.Hawk	55 D.Bishop	58 F.Zombo	21 C.Woodson	38 T.Williams	26 C.Peprah	36 N.Collins
	/ Packers	_	LDE	N	RDE	LOLB	BLB	MLB	ROLB	LCB	RCB	SS	S
	Green Bay Packers	Offense	85 G.Jennings	76 C.Clifton	73 D.Colledge	63 S.Wells	71 J.Sitton	75 B.Bulaga	86 D.Lee	80 D.Driver	12 A.Rodgers	32 B.Jackson	35 K.Hall
			WR	L	P	ပ	RG	RT	ш	WR	QB	RB	8

GREEN BAY SUBSTITUTIONS — K 2 M.Crosby, P 8 T.Masthay, WR 16 B.Swain, CB 22 P.Lee, CB/S 24 J.Bush, S 27 A.Smith, RB 30 J.Kuhn, CB 37 S.Shields, LB 49 R.Francois, LB 54 B.Chillar, LB 57 M.Wilhelm, LS 61 B.Goode, T/G 70 T.Lang, C/G 72 J.Spitz, TE 81 A.Quarless, TE 83 T.Crabtree, WR 87 J.Nelson, WR 89 J.Jones, LB 93 E.Walden, DE 94 J.Wynn, DT 95 H.Green, DE 99 M.Montgomery. DID NOT PLAY — QB 10 M.Flynn. INACTIVES — RB 23 D.Nance, CB 28 B.Underwood, FB 45 Q.Johnson, LB 47 D.Briggs, T 65 M.Tauscher, G 67 M.McDonald, G/T 74 M.Newhouse, INACTIVES — R DE/NT 79 R.Pickett

							분	ח	GOA	LS (n	FIELD GOALS (made () & missed)	(p)									
M.Crosby		(20	(20) 45WL (41) (40)	'L (4	1) (40,	_				Ì	N.Folk	t		37WR	Ж						
											← I	7		က		-1	4		О	Total	=
VISITOR:	Gree	n Ba	Green Bay Packers	kers							က	0		0		_	9				6
HOME:	New	Yorl	New York Jets								0	0		0			0				0
Team	oft.	me		J V	escri	ption	EX	tra	Point)	Ō	Play Description (Extra Point) (Drive Info)							Vis	/isitor	Home	a)
Packers	1 4:4	4:41		Crost	M.Crosby 20 yd. Field Goal (5-34, 1:51	yd. Fie	id G	oal (E	5-34, 1	:51)			-	-	i	-	-	i	ო	_	0
Packers	4 6:3	98	_	Crost	M.Crosby 41 yd. Field Goal (8-34, 3:58)	yd. Fie	id G	oal (8	3-34, 3	3:58)			:	:	i	:	-	-	9 .	_	0
Packers	4 0:2	27	_	Cros	M.Crosby 40 yd. Field Goal (4-1, 2:03)	yd. Fie	g pe	oal (1-1, 2:	03)			:	-	:	-		i	6 :	_	0
					GR	EEN	BA	7	EFE	NSI	GREEN BAY DEFENSIVE STATISTICS	S (official	ial)								
	5	V	틴	Ħ	Sck	QBH FF		FR		2		h	UT A	틴	Ħ	Sck	QBH FF	出	胀	Int PC	٥
D.Bishop	12	-	0	13	9	0	0	0	0-0	2	H.Green	0	4	0	4		0	0		0-0	0
A.Hawk	2	4	0	6	9	0	0	0	9	-	C.Jenkins	2	-	0	က	0-0	-	0	0	0-0	_
F.Zombo	2	4	0	6	9	-	-	0	9	0	B.Raji	2	-	0		0-0	0	0		0-0	0
C.Peprah	2	0	0	2	9	0	0	0	9	2	C.Wilson	2	-	-	က	0-0	-	0	0	0-0	0
T.Williams	2	0	0	2	9	0	-	-	9	2	B.Chillar	2	0	0		1-9	0	0	0	0-0	0
C.Matthews	4	_	-	2	9	က	0	0	9	0	S.Shields	-	0	0	-	0-0	0	0	0	0-0	0
N.Collins	4	0	0	4	9	0	0	0	9	-	Totals	25	8	7	2	2-15	9	7	_	2-0 1	_
C.Woodson	က	-	0	4	9	0	0	0	우	2											

15 15 15 15 15 15 15 15	SNIHSIIA	dreen AT	bay Pad VDS	ckers	,	ď	£	UNIHOLIG	•	New I	Or R Jets	٥/٧	9	-	9
State Stat	D lookoon	(3 18	(2 5	٥ -	Tomlingen	•	- 4	3 2	2 5	e e	•	> ב
Column C	B.Jackson	Ω σ	i o		. ,	17	0 0	L. I OMIIINSON		9 9	4 6	ა 4. ს	× 0		0 0
Act	J.Kunn	× 0			0 1	ופ	0 0	S.Greene		9 0	7.7	3.7	∞ (0 (
Continue	A.Rodgers	m	43		_	2	0	M.Sanchez S Weatherford		- 2	22	11.0	20		00
Charles Char								B.Smith		· ω -	22 %	4.0	. ro «		000
STATIONS STATION STA	Total	26	8		_	27	0	Total		59	119	4.1	20		0
National State Nati	rn.	CMP 1 15			3 8 8 8	Z	RT 59.7 59.7			AP YD ; 16 25 16 25(6 0 0			3.3
1	PASS RECEIVING		YDS			LG	2	PASS RECEIVIN		_	≂	AVG	PC	_	2
The color of the	G.Jennings	0 г	£ 7.			30	0 0	L.Tomlinson		2 ~	37	7.4	12		0 0
1 1 2 10 10 10 10 10 1	B.Jackson	2 0	3.1		o 10	<u> </u>	0	S.Holmes		t დ	8 8	14.3	5 C		0
1	B.Swain	-	12		0	12	0 0	D.Keller		2 -	45	22.5	40		0
TRECEPTIONS NO VDS AVG LG TO	D.Lee	-	D		_	c C	0	B.Edwards S.Greene			2 22	32.0 10.0	25 5		0
NO VOS AVG LG TD INTERCEPTIONS NO VDS AVG LG	Total	15	170			30	0	Total		16	256	16.0	49		0
NO YDS AVG NET TB NA20 LG ES SWeatherford 5 216 432 432 0 1	INTERCEPTIONS T.Williams	8 <u>-</u>	YDS	∢	.	۰ <mark>رو</mark>	٥٥	INTERCEPTION	S	0	YDS	AVG	9	_	2
NO YDS AVG NET TB N20 LG FD NUTING NO YDS AVG NET TB N20 LG FD FD FD FD FD FD FD F	C.Woodson Total	2 -	00		00	00	00	Total		0	0	0.0	0		0
State Stat			AVG	NET	6 –	1 N20	LG	PUNTING S.Weatherford						_	ග සු
Items	Total		44.0	41.5	-	2	22	Total				43.2 0	-	_	82
Court Cour	PUNT RETURNS T.Williams		₹		ပ္ပက	0 0	P °	PUNT RETURN: J.Leonhard	ž	YDS 0	AVG	PC	LG	-	٥ ۾
Charles Char	(downed) (out/bnds)				0 0	00	0 0	K.Wilson (downed)	0 0 7	000	0.0		000		000
No. 2000	Returns	c			c	c	c	(t'back)		000	0.0		000		000
Banth 1	KICK RETURNS		٨		ာပူ	ှ ၅	٩	KICK RETURNS		YDS	AVG		° P	·	م ہ
BLES FumLost RecYds To FF Rec	J.Nelson Returns			5.0	0 0	ນ ນ	00	B.Smith Returns		121	30.3 30.3		47		00
New York		Ow nLost Re	Yds	臣,			Out	w	owi	Rec	F			TO B	t s
AL FIRST DOWNS Visitor Home Following Page Following	r.vviiilams F.Zombo			0 0	- 0			L.Tomlinson				000		000	000
Visitor Home Visitor Packers Jets FGs - PATs had blocked D-0 13 15 10 11 10 11 10 11 10 11 11 10 11 10 11 10 11 10 11 10 11 10 11 10 11 10 11 10 11 10 11 10 11 10 11 10 11 10 11 11 10 11 11 11 10 11 <td>Total</td> <td></td> <td></td> <td></td> <td>-</td> <td></td> <td>0 0</td> <td>B.Smith Total</td> <td>- ო</td> <td>7 0 0</td> <td></td> <td></td> <td></td> <td>00</td> <td>00</td>	Total				-		0 0	B.Smith Total	- ო	7 0 0				00	00
13 15 16 17 18 19 19 19 19 19 19 19				Pa <	isitor	Hor a	ne Its					Visito		ome	
TOTAL RETURN YARDS (not inc. kickoffs).	TOTAL FIRST DO	WNS	-		.: 13		15	FGs - PATs had	blocke	: : :		0	Q	0-0	
No. and Yards Punt Returns	By Passing				7 9		~ =	TOTAL RETURN	erage v YARD	S (not	inc. kick	coffs).	v. 0	43.2 0	
CY C-19-17-41 (No. and Vards) Interception Returns 1-9-9 (No. and Vards) Interception Returns 1-9-9 (No. and Vards) Interception Returns 1-9-4 (No. and Var	By Penalty	200			1 40	1	- è	No. and Yards I	Punt Reti	urns				우	
237 360 PENALTIES Number and Yards 3-15 62 69 FUNBLES Number and Lost 0-0 81 119 Rushing 0 26 29 Passing 0 2-3 4-1 EXTRA POINTS Made-Attempts 0-0 156 241 FIELD GOALS Made-Attempts 3-4 156 241 FIELD GOALS Made-Attempts 3-4 1-4 2-15 RED-ZONE EFFICIENCY 0-1-0% 1-5-0 SAFETIES 0-1-0% 0-1-0% 1-5-0 FINAL SCORE 9 1-0-0 TIME OF POSSESSION 28:37 8-440 5-430 10-0	FOURTH-DOWN I	FFICIEN	: :: : ::	0	%0-0-	0-3-(%6	No. and Yards I	ntercept.	eturiis . ion Retu	rns			20-0-0-	
TOUCHDOWNS 26 27 28 28 29 29 29 24 24 24 27 29 29 29 29 29 29 29 20 20 20 20 20 20 20 20 20 20 20 20 20	TOTAL NET YAR	DS			237	פיט	098	PENALTIES Nur	mber ar	nd Yard	: :: S	3-1	20	7-55	
119 Rushing 0 Passing 1 1 1 1 1 1 1 1 1	Average gain per	ays offensive pl	ay		3.8	/	5.2	TOUCHDOWNS	Der and	Lost		5	, o	-0	
20 Prassing 0 Prassing	NET YARDS RUS	HING			 8	_	19	Rushing					0	0	
24 0-0 Kicking Made-Attempts 0-0 156 241 FIELD GOALS Made-Attempts .3-4 2-15 RED-ZONE EFFICIENCY 0-1-0% 0-1-0% 170 2-56 GOAL-TO-GO EFFICIENCY 0-1-0% 0-0-1-0% 34-15-0 38-16-2 SAFETIES 0 0-1-0% 0-1-0% 4-10 1-0-0 FINAL SCORE 9 9 4-4-1 1-0-0 TIME OF POSSESSION 28:37 3* 8-4-1 5-43.2 8 9 8	Average gain per	ysys rushina play			3.1	7	S T	EXTRA POINTS	Made-	Attemo	· ·	-0	>	0	
156 24 FIELD GOALS Made-Attempts 3-4	Tackles for a loss	number an	d yards		2-4		유	Kicking Made-A	tempts			-0	o o	0-0	
170 256 GOAL-TO-GO EFFICIENCY 0-1-0% 34-15-0 38-16-2 SAFETIES 0-1-0% 4.3 6.0 FINAL SCORE 9 4-1-0 1-0-0 TIME OF POSSESSION 28:37 8-44-0 5-43.2 0 0 0 0	NET YARDS PAS Times thrown - vs	SING	to pass		2-14	.7 ~	15	FIELD GOALS I	//ade-A	ttempts Y		0-1-0		- 6-	
.34-15-0 35-10-2 SAFEIRES. 0 4.3 6.0 FINAL SCORE. 9 .4-1-0 1-0-0 TIME OF POSSESSION. 28:37 	Gross yards passi	ng			170	2 5	226	GOAL-TO-GO E	FFICIE	ΛCΥ		0-1-0		%0-0	
4-1-0 1-0-0 TIME OF POSSESSION 28:370 0 0	Avg gain per pass	plav		٠	4.3	38-15	2-0.9	FINAL SCORE					> ത	0	
0	KICKOFFS Number	er-In EZ-1	ouchb:	:	4-1-0	7	0-0	TIME OF POSSE	SSION			28:3		31:23	
	Had Blocked	na Avera			0.4	5	y 0								

GREEN BAY 45, DALLAS 7

GREEN BAY, Wis. (AP)—Every time it seemed as though the Dallas Cowboys hit their low point, Aaron Rodgers and the Green Bay Packers knocked them down another notch

Rodgers threw for 289 yards and three touchdowns, Brandon Jackson scored twice and Green Bay routed the free-falling Cowboys 45-7 on

It was a new nadir in a lost season for the Cowboys (1-7), who came into 2010 with Super Bowl aspirations. And it's sure to kick off a new round of specialision about the future of ocach Wader Phillips, despite recent statements from team owner Jerry Jones that a midseason firing was unlikely. James Jones caught eight passes for 123 yards and a touchdown for the Packers (6-3), who have won three straight. Packers the Packers coach Mike McCarthy said he expected his team to play well—but even he was surprised at the topsided result. Sunday night.

Green Bay's Clay Matthews added a final dose of embarrassment in the fourth quarter, picking off a pass from Jon Kitna and running it back 62 yards for a touchdown. Dallas fell behind 28-0 late in the second quarter, giving up three long touchdown drives before fumbling away a kickoff that was returned for a

TD by Nick Collins.
Return man Bryan McCann appeared to be down before he gave the ball away— but the Cowboys didn't have any timeouts left, so they weren't

able to challenge the call.

It was just another misstep in a colossal downward spiral for the Cowboys.

Meanwhile, the Packers continued to show how a team with Super Bondy and expectations is supposed to handle a disappointing start to the season. It was an impressive performance by Rodgers, who hadn't been playing up to his own high standards earlier this year. Gleee Bas has won three in a row after opening 3-3, including an emotional Sunday night home win over Brett Favre and the Vikings followed by a 9-0 road shutout of the New York Jets last week. Beating the talented but troubled Cowboys gives the Packers another boost of momentum heading into their bye week.

Roy Williams in the third quarter. Longtime Packers receiver Donald Driver sat out with a quadriceps injury, but Jones and Greg Jennings were able to pick up the slack in the passing game. Jennings had seven catches for 80 yards and a touchdown. About the only serious mistake for the Packers was a personal foul penalty on Collins, flagged for a helmet-to-helmet hit on Cowboys receiver

OFFICIALS — Referee: Walt Coleman (65); Umpire: Roy Ellison (81); Head Linesman: Ed Camp (134); Line Judge: Michael Spanier (90); Field Judge: Greg Gautreaux (80); Side Judge: Rick Patterson (15); Back Judge: Greg Yette (38); Replay Official: Terry Sullivan

STARTING LINEUPS

Green Bay Packers	Offense Defense	85 G.Jennings LDE	76 C.Clifton NT	73 D.Colledge RDE	63 S.Wells LOLB	71 J.Sitton BLB	75 B.Bulaga MLB	86 D.Lee ROLB	87 J.Nelson LCB	WR 89 J.Jones RCB 38 T.Williams	12 A.Rodgers SS	20 B Jackson EC
	efense	M.Spears	J.Ratliff	S.Bowen	A.Spencer	B.James	K.Brooking	D.Ware	T.Newman	21 M.Jenkins	A.Ball	O Soundrick
	Defe	96	8	72	93	26	21	94	4	21	20	33
owboys		Щ	F	뿚	SLB	MILB	MOLB	WLB	CB	RCB	S	g
Dallas Cowboys	Offense	11 R.Williams	68 D.Free	63 K.Kosier	65 A.Gurode	70 L.Davis	75 M.Colombo	82 J.Witten	19 M.Austin	3 J.Kitna	24 M.Barber	AA C Gronboweki
		WR	느	P.	ပ	RG	RT	世	WR	QB	RB	a

GREEN BAY SUBSTITUTIONS — K 2 M.Crosby, P 8 T.Masthay, QB 10 M.Flynn, WR 16 B.Swain, S 20 A.Bigby, RB 23 D.Nance, CB 24 J.Bush, S 27 A.Smith, CB 28 B.Underwood, RB 30 J.Kuhn, FB 35 K.Hall, CB 37 S.Shields, FB 45 Q.Johnson, LB 53 D.Briggs, LB 54 B.Chillar, LB 57 M.Wilhelm, LS 61 B.Goode, T/G 70 T.Lang, C/6 72 J.Spitz, TE 83 T.Crabtree, LB 93 E.Walden, DT 95 H.Green, DE 98 C.Wilson. INACTIVES — CB 22 P.Lee, LB 49 R.Francois, T 65 M.Tauscher, G 67 N.McDonald, GT 74 M.Newhouse, WR 80 D.Driver, TE 81 A.Quarless, DE 94 J.Wynn.

	Tota	L		í	2 -			F	G	P	2		Ž	<u> </u>	_		빌			Ā	_	ठ	2	
		Total	7	45	Home	7	14	21	28	28	32	38	45		T PD	0	0-0-0	0 0	0 0	0	0 0	0 0	0 2	62 6
						0	0	0	0	7	7	7	7									<u></u>	÷	5
		О	ľ		Visitor	:	-	:	:	1	:	:	:				0 0	0	0	0	0	0	0	0
					_	:	:	:	:	:	-	:	:		QBH FF	0	0	0	0	0	0	0	0	
		4	0	10		:	:	:	:	-	-	:	-			0-0	9	0-0	9	0-0	0-0	으	9-0	4-17
	(9;					-	-	-	-	-	:	-	-		S	က	2	2	2	2	2	-	-	55 4-
	54B (26)	က	0	7		:	:	:	:	:	:	:	:		딢	-	0	0	0	0	0	0	0	œ
						-	:	:	:	:	:	:	-	ial)	V	2	0	0	0	-	-	0	0	12
		7	7	28		:20)	:	4:56)	:	:	3 3	:	-	(offic	5	-	2	2	2	-	-	-	-	40
(made () & missed)	M.Crosby	~-	0	0	Play Description (Extra Point) (Drive Info)	B.Jackson 9 yd. pass from A.Rodgers (M.Crosby kick) (8-63, 3:20)	B.Jackson 2 yd. run (M.Crosby kick) (7-80, 3:52)	G.Jennings 8 yd. pass from A.Rodgers (M.Crosby kick) (10-93, 4:56)	N.Collins 26 yd. fumble return (M.Crosby kick)	D.Bryant 2 yd. pass from J.Kitna (D.Buehler kick) (7-60, 1:48) .	J.Jones 10 yd. pass from A.Rodgers (M.Crosby kick) (8-63, 3:13)		C.Matthews 62 yd. interception return (M.Crosby kick)	GREEN BAY DEFENSIVE STATISTICS (official)		B.Raji	A.Bigby	C.Peprah	A.Smith	R.Pickett	E.Walden	J.Bush	S.Shields	Totals
_S 					Ō	rs (M	(7-8	ers (N	rosby	.Bueh	S (M.	9:13)	<u>S</u>	NSI	O.	2	0	0	-	0	0	0	-	0
FIELD GOALS (oint	Rodge	y kick	.Rodg	_ M.C	ina (D	odger	M.Crosby 26 yd. Field Goal (16-80, 9:13)	n retu	Ш	ĭ	9	0-0	9	1-62t	9	0-0	0-0	0-0	0-0
٣					tra	m A.	Crosb	.om A	returr	n J.Ki	n A.R	oal (1	ceptio	Y D	胀	0	0	0	0	0	0	0	0	0
Ē					n Ē	ass fro	ın (M.	ass fi	mble	s fror	ss fror	ield G	. inter	N BA	QBH FF	0	0	-	0	-	0	0	0	0
					iptio	yd. pg	yd. ru	3 yd. p	yd. fu	d. pas	d. pas	yd. F	62 yd.		QB	0	-	-	က	-	0	0	0	-
					Descr	son 9	son 2	ings 8	ns 26	nt 2 y	s 10 y	sby 26	hews	9	Sck	0-0	0-0	- -3	-	1-5	0-0	0-0	0-0	-
)ys	Green Bay Packers	lay I	Jack.	3.Jack	J.Jenn	I.Colli	Bnya).	Jone.	A.Cros	:Matt		빍	9	9	2	2	4	4	4	က	က
			cowbc	ay Pa											H	0	-	2	2	_	0	-	0	0
			Dallas Cowboys	reen E	Time	14:15	8:26	2:13	2:04	0:16	8:38	13:08	11:07		⊿	9	4	4	8	8	ლ	2	2	2
			ă	Ō	ģ	2	2				က	4	4		Ö									
			VISITOR:	HOME:	Team	Packers	Packers	Packers	Packers	Cowboys	Packers	Packers	Packers			T.Williams	F.Zombo	C.Woodson	C.Matthews	D.Bishop	N.Collins	C.Jenkins	A.Hawk	C.Wilson

37:56

22:04

: TIME OF POSSESSION

0

0

	Dallas	၁						Ō	Green Bay Packers	ay Pa	acker	s			
RUSHING	F,	YDS	AVG.	_	တ္ ဇ	<u>و</u> ﴿	RUSHING		Ę,	YDS		AVG.	ე :	-	요 약
r.Jones M Parber	ດຜ	2 7	S. C.		o c	0 0	J.Kunn P. lackson		2 5	Ω <	20 64	ა ი ი	- 7		o +
M.Barber T.Choice	۰, ۵	4 0	2.3		o <	0 0	B.Jackson			4 <	7 +7	2.2 2.2	7.0		- <
220	0	0	9		٠	>	D.Nance		0 4	+	- 10	4 65	2 2		0
Total	14	39	2.8		6	0	Total		35	138		3.9	27		-
PASSING ATT	CMP 4	YDS SK/YD	σ, σ,	ے ا	Z°	RT 63.6	PASSING A Rodgers	A∏ C	CMP YI	YDS SI	SK/YD		_ ១ ខ	Z	R 5
	2			-	7	9.50	M.Flynn	ţ —			0/0	0	ç 0		39.6
Total 30	65	183 4/17	- 3	4	2	63.6	Total	35		289 1	2			0	129.3
D Bryant	2 0	3 %	5 6	-	4 أ	<u>-</u>	Linnes	5	e Z	3 5		7 P C	ב ב		⊇ -
J.Witten	ာက	8 4	14.7		30	- 0	G.Jennings		o /~	_ ∞	3 08	5 L	33 6		
M.Bennett	က	20	6.7		15	0	J.Nelson		4	4	42	10.5	27		0
M.Austin	2	16	8.0		10	0	B.Jackson		4	2	56	6.5	91		-
S.Hurd		Ξ,	11.0		Ξ,	0 0	J.Kuhn T.G		~	_	15	0.0	∞ •		0
R.WIIIIdiiis	-	٥	0.0		٥	0	I.Crabtree P.Cwain				4 c	0.6	4 C		> <
Total	19	183	9.6		41	-	Total		27	289		10.7	33 6		o ო
INTERCEPTIONS	9	YDS	AVG		Pe	Ð	INTERCEPTIONS	SNO	9	YDS	_	AVG	LG		2
							C.Matthews			9	62	62.0	62t		- -
Total	0	0	0.0		0	0	S.Sillelus Total		- 8	9	0 62	31.0	62		- c
PUNTING NO	YDS	AVG	NET	<u>B</u>	IN20	PC	PUNTING	No V	YDS	AVG		E	3 IN20		P
M.McBriar 6 Total 6	6 317 6 317	52.8 52.8	45.8 45.8		ოო	65 65	T.Masthay Total	2 2	66 66	49.5 49.5	47.5 47.5	5 5	0.0	0 0	55 55
ETURNS	NO YDS	Ā		ပ္	PC	₽	PUNT RETURNS		YDS		AVG	5	P		2
D.Bryant	2	4	2.0	0	4	0	T.Williams	ro +	22	01.0	4.0	0	∞ α		0
Returns	2	4	2.0	0	4	0	(t back) Returns	- 2	22 0	2 01	0.4	0	> ∞		0
ETURNS	NO YDS	Ā	_	ပ္ပ	PG	Ð	KICK RETURNS	Ž	YDS		AVG	5	2		<u></u>
B.McCann	5	139 27	27.8	0	34	0	S.Shields	-	49		49.0	0	49	_	0
T.Choice	. .		22.0	0 0	75	0 0	M.Wilhelm	-	.,	ω.	3.0	0	.,		0
(out/bnds)		0	0.0	. 0	- 0	0									
Returns	7 1	N	24.6	0	34	0	Returns	2	52		26.0	0	49	_	0
	Own			obb		Ont		Own	_			ddo		Ü	Out
LES Fun	Lost Rec	Yds	ዙ '	Rec	Yds TD	B	FUMBLES	FumLost	t Rec	Yds	_ 은	FF Rec	χĠ	TDB	Bds
J.Kitna	0 +	00	00	0 0	0 0	0 0	J.Jones T.Williams		0 0	0 0	0 0	00	0 0	0 0	0 +
B.McCann 1		0	00	0	0		J.Nelson	- 0	00	o m	0	0		0	- 0
	0	2 0	0 0	0	0	0	J.Bush	0	0	0	0	, -	0	0	0
B.Church (0	_	0	0	0		D.Bishop	0 0	00	0 0	0		0	0	0
							N.Collins	00	00	0	0	- 0	0	- c	0
Total 4	4 2	2 0	- 0	0	0	0 0	Total	2	0	က	0	3 2		-	-
			i,	Visitor	Home	ne						Visitor		Home	
SIMMOR TAGES IN TOT	O NA		Cowboys	Syo	Packers	Sis		1 1 1 1 1 1	3		O	Cowboys		Packers	
By Bushing	 ONN			<u> </u>		0 %	Not Bunting Average	ad blocke	: :	-	-	0-0 A5.8	0 2 2	0-0	
By Passing				. P		5	TOTAL RETURN YARDS (not inc. kickoffs)	RN YARD	S (no	t inc.	kicko	ffs)	j 4	84	
By Penalty				-:		က	No. and Yards Punt Returns .	s Punt Ret	urns	:	:		4	5-22	
THIRD-DOWN EFFICIENCY	CICIENCY		4-10-	40% 1	4-10-40% 10-15-67%	%2	No. and Yards Kickoff Returns	s Kickoff F	eturns		-	7-172	22	2-52	
FOURTH-DOWN EFFICIENCY	FFICIEN		5 ::	%0-0-0 205	0-1-0%	-0% 415	No. and Yards Interception Returns	s Intercept	ion Ke	iurns .	:	0-0	ې <u>د</u>	2-62	
Total Offensive Plays	S &			48	Г	2.2	FUMBLES Number and Lost	mber and	Lost	3		2-7 7-7	2 %	2-0	
Average gain per offensive play.	ffensive pl	ay		4.3		5.8	TOUCHDOWNS	S					. —	9	
NET YARDS RUSHING	-: SUIT			. 39	_	138	Rushing			-	-		0	_	
Total Rushing Plays.	S			4 6		32	Passing			-	-	:	. .	m ·	
Average gain per rusning play	usning pia	V		2.0		y y y	· Interceptions			:	:	:	-		
NET YARDS PASSING	ING C	u yalus .		166	, (277	EXTRA POINTS Made-Attempts	S Made-	Attem	pts		+	> -	9-9	
Times thrown - yards lost att. to pass	rds lost att	to pass.		4-17	' -	1-12	Kicking Made-Attempts	-Attempts				Ť	· -	9-9	
Gross yards passing				183	2 2	289	FIELD GOALS Made-Attempts	Made-A	ttemp	ts :		0-0		1-2	
Ava gain ner pass play	. Agu		-08	30-19-2	35-27-U	7-7	GOAL-TO-GO FFFICIENCY	FFFICENCE		:	:	1-1-100%		4-6-67% 3-4-75%	
KICKOFFS Number-In EZ-Touchbacks	r-In EZ-1	Fouchba		2-1-0	8	8-0-0	SAFETIES					3 :		20	
PUNTS Number and Average	nd Avera	ge		6-52.8	2-49.	9.5	FINAL SCORE			: :	: :		7	45	_
Had Blocked				0		0	: TIME OF POSSESSION	SESSION	_			22:04	7	37.56	-

GREEN BAY 31, MINNESOTA 3

ННН Metrodome, Sunday, Nov. 21, 2010. Attendance: 64,120. Time: 2:48. Weather: Indoors GAME*

MINNEAPOLIS (AP)—Brett Favre looked ready for retirement, with six likely meaningless games now left for Minnesota in the epilogue of his

Aaron Rodgers and Green Bay's swarming defense sure made it clear who's in charge of this Packers-Vikings rivalry right now. Rodgers went 22 for 31 for 301 yards, with three of his four touchdown passes going to Greg Jennings. He beat Favre for the second time this season and sent Green Bay to a 31-3 victory over melting-down Minnesota on Sunday.

The Packers (7-3) emerged fresh from their bye week and kept pace in the NFC North race with the Chicago Bears (7-3), ruining any realistic hope

the Vikings (3-7) had left for another shot at the Super Bowl.
Instead, this 100th meeting between these border-state rivals, likely the last for the 41-year-old Favre, was marked by costly turnovers, untimely penalties and even some sideline shouting by the frustrated Vikings.

Owner Zygi Wilf walked sternly out of a silent locker room without commenting. The Vikings also lost starting right guard Anthony Herrera to a season-ending knee injury. Childress said he didn't think the Vikings quit, but some players wondered aloud whether everyone's effort was there about the future of head coach Brad Childress.

As for Favre's future?
He insisted he's committed to the team and the rest of the season, despite failing to directly answer questions about whether he wants to finish it and vaguely saying he planned to "re-evaluate" the situation on Monday.
Trannon Williams intercepted Favre to stop a long Vikings drive, and Rodgers took the Packers the other way for a touchdown to James Jones in

the final minute of the first half to give the visitors a 17-3 lead.

Favre and close friend Darrell Bevell, the offensive coordinator, were seen on TV snapping at each other on the sideline after the interception. Favre

exceptional play.

The "Go Pack Go!" cry from the Wisconsin transplants and travelers grew louder as the game went on, with Vikings fans getting in a few "Fire said he and Bevell were "fine" and said he'd have made the same throw again, crediting Williams—who's having a Pro Bowl-caliber season—for an

Childress!" chants for good measure.

next week, McCarthy and the Packers have plenty of work in front of them. But the steam and swagger they regained in their 28-24 win over the Vikings on Oct. 24 is making them look more like the Super Bowl contender With 10 players and five starters lost for the season on injured reserve, plus a stiff second-half schedule featuring a trip to NFC-leading Atlanta

they were purported to be this summer.

LS — Referee: Clete Blakeman (34); Umpire: Garth DeFelice (53); Head Linesman: Tony Veteri (36); Line Judge: Jeff Seeman (45); Field Judge: Mike Weir (50); Side Judge: Greg Meyer (78); Back Judge: Terrence Miles (111); Replay Official: Dick Creed OFFICIALS

E.Henderson B.Leber 91 R.Edwards 94 P.Williams 93 K.Williams 69 J.Allen 52 C.Greenway 56 E.Henderson 51 B.Leber 26 A.Winfield 39 H.Adook 29 H.Adwallah 20 M.Williams Minnesota Vikings S.Hutchinson B.Berrian B.McKinnie A.Herrera P.Loadholt V.Shiancoe A.Peterson Offense J.Sullivan P.Harvin B.Favre S.Rice 87 74 76 65 64 71 81 78 4 8 8 8 STARTING LINEUPS 990 B.Raji 72 C.Jenkins 72 C.Jenkins 50 A.Hawk 55 D.Bishop 58 F.Zombo 21 C.Woodson 38 T.Williams 26 C.Peprah 36 N.Collins 37 S.Shields Defense **Green Bay Packers** BLB MLB ROLB LCB RCB SS SS FS Offense 85 G.Jennings 76 C.Cilifon 73 D.Colledge 63 S.Wells 71 J.Sitton 75 B.Bulaga 86 D.Lee 80 D.Driver 12 A.Rodgers 32 B.Jackson 45 G.Johnson

GREEN BAY SUBSTITUTIONS — K 2 M.Crosby, P 8 T.Masthay, QB 10 M.Flynn, WR 16 B.Swain, S 20 ABigby, CB 22 P.Lee, RB 23 D.Nance, CB/S 24 J.Bush, S 27 A.Smith, RB 30 J.Kuhn, LB 54 B.Chilar, LB 57 M.Wilhelm, LS 61 B.Goode, T/G 70 T.Lang, C/G 72 J.Spitz, DE/ NT 79 R.Petkett, TE 81 A.Quarless, TE 83 T.Crabtree, WR 87 J.Nelson, WR 89 J.Jones, LB 93 E.Walden, DT 95 H.Green, DE 98 C.Wilson. II.MACTIVES — CB 28 B.Underwood, FB 35 K.Hall, TE 41 S.Havner, RB 44 J.Starks, LB 53 D.Briggs, G 67 N.McDonald, G/T 74 M.Newhouse, DE 94 J.Wynn.

							正	ELD	GOA	ITS (FIELD GOALS (made () & missed)	(F)								
M.Crosby				(42)							R.Longwell	ł		(24)	_					
											← I	7		က		4		O	М	Total
VISITOR:	Gre	en Ba	ay Pe	Green Bay Packers							0	17		7		7				31
HOME:	Min	neso	ta Vi	Minnesota Vikings							က	0		0		0				က
Team	Qt.	Time		lay [Desci	riptio	in (E)	xtra	Point	() (Pr	Play Description (Extra Point) (Drive Info)							Visitor		Home
Vikings	1-	90	_	3.Long	well 2	24 yd.	Field	Goal	(10-7	7, 5:5	3.Longwell 24 yd. Field Goal (10-77, 5:51)				-		:	:	0	က
Packers	2	44	_	A.Cros	sby 42	yd. F	Field G	oal (7-54,	2:36)	M.Crosby 42 yd. Field Goal (7-54, 2:36)	8	-		-			:	က	က
Packers	2 5:	14	ن	J.Jenn	ings 1	11 yd.	pass	from	A.Ro	dgers	×	80, 3:29)	:		-	10	:	:	10	က
Packers		0:05	_	Jone.	s 3 vd	l. pass	s fron	η A.R	odger	S (M.C	J.Jones 3 vd. pass from A.Rodgers (M.Crosby kick) (6-53, 0:58)	:58)	-		-		:	:	17	က
Packers		12:01	·	J.Jenn	ings 4	46 yd.	pass	from	A.Ro	dgers	3.Jennings 46 yd. pass from A.Rodgers (M.Crosby kick) (6-73, 2:59)	73, 2:59)	:		- 1		:	1	24	က
Packers	4	9:42	ن	J.Jenn	ings 2	22 yd.	pass.	from	A.Ro	dgers	G.Jennings 22 yd. pass from A.Rodgers (M.Crosby kick) (6-42, 3:32)	42, 3:32)	:	1	-	:	:	:	31	က
					9	Œ	N B/	٩٧I	Ë	ENSI	GREEN BAY DEFENSIVE STATISTICS (official)	S (offic	cial)							
	Ь	۷	۲	H	Sck	QBI	H	띺		PD		5	۷	A TFLTT		Sck	QBH FF		FR	nt PD
D.Bishop	7	-	0	00	0-0	-	0	0		-	T.Williams	2	-	0		9	0			-14 2
A.Hawk	7	-	2	00	0-0 2 0	2	0	-	0-0	0-0-0	S.Shields	2	0	0	2	0-0	0	0	0	0-0
F.Zombo	9	2	0	00	0-0	0	0	0	0-0	0	R.Pickett	-	-	0	2	9-0	0	0	0	0 0-
N.Collins	9	_	0	7	0-0	0	0	0	9	0	B.Chillar	-	0	0	_	9	0	0	0	0 0-
C.Woodson	9	_	0	7	0-0	-	_	0	0-0	0	C.Peprah	-	0	0	_	9	0	0	0	0 0-
C.Matthews	4	_	2	5	-	2	0	0	9	0	C.Jenkins	0	-	0	_	9	2	0	0	0 0-
B.Raji	2	က	_	2	0-0	2	0	0	9	0	Totals	45 13	5	2	. 89	7	9	_	-	1-14 5

ç	2	0	0	0	0	0	F	51.2	51.2	2	0	0	0	0	0	0	0 0	00	2			9	47	2	0	0		0	<u>د</u> م	-	0	Out	sp	0	0	00	Г
·							z	-	-		_	_		_	_										വ	0		2		22	25		; TD Bds			00	Home
-	ָב	25	16	c	0	25	P.	59	29	PC	20	19	17	29	6	9	9 9	29	P			3 IN20	00	P					۰ تـ	.7	2		۶			00	١.
9	A VG	5.1	0.6	3.0	0.0	5.2	_	0	0	AVG	18.7	13.7	9.0	20.0	0.9	3.0	16.0	10.0	AVG			F		S	ကဖ	0	•	က	ပ္ ရ	0 0	0	odo	FF Rec			00	Visitor
ing		72	18	e	0	93	SK/YD	7	1,	YDS /	56	41	27	40	12	9	9 9	10 208	YDS			_	39.4 39.4	AVG	2.0	0.0		2.0	AVG		12.8		£			00	
sota V	Y C	-				0,		208	208	7								2	X			AVG	41.6		വ	0		2	•	60	0 //		c Yds	0 0	က္ ⁽	 o %	
Minne	A	4	2	_	_	48	CMP YDS	17	17	9	က	က	က	2	2	- 5		17	2			YDS	208 208	YDS					⋝			Own	ost Re	-	0	o –	
_							μ	38	38	9 S									<u>8</u>				വവ	S NO	- 1	_		-	Š,	4 c	9	Ó	FumLost Rec Yds	-	- 0	5 0	
	RUSHING	A.Peterson	P.Harvin	T.Gerhart	B.Favre	Total	5	B.Favre	Total	PASS RECEIVING	S.Rice	T.Gerhart	G.Camarillo	G.Lewis	P.Harvin	V.Shiancoe	A.Peterson	n. I ani Total	INTERCEPTIONS		Total	PUNTING	C.Kluwe Total	PUNT RETURNS	G.Camarillo	(out/puds)		Returns	KICK RETURNS	P.Harvin	J.Dugali Returns		S	T.Gerhart	J.Sullivan	B.Favre Total	
f	⊇ '	0	0	0	0	0	R	141.3	141.4	2	က	0	0	-	0	0	0	4	2	0	0	_S	47	5	0 0	00	0	0	<u>۹</u>	0	00	Ont	TD Bds	0 0	0	0 0	Home
9	ָבַּ	=	9	15	2	12	Z	00	0	PC	47	15	10	39	œ	14	0	47	٦	4	4	IN20	2 2	P	ب ع	- 0	0 9	33	9 8	77	25 25		Yds T	0	0	0	1
ç	ַפ	3.1	2.0	7.0	5.0	3.0	_	47	4	AVG	21.7	9.5	7.8	17.0	2.9	14.0	0.0	13.3	AVG	14.0	14.0	F	00	5	- (00	0	-	ပ္ ေ	-	0		FF Rec	0	-	-	Visitor
kers	∢	,	.,	,-	٠.,	.,	70 TD	4 0			2	0,	,-	₽	_	7	_	=		7	7	RET	38.2	AVG	0.9	0.0	0.0	5.5	AVG	0.0	15.0		드		0	0	
ay Pac	ב ב	37	28	21	5	91	0)	3/23		YDS	152	38	8	51	20	4	0	306	YDS	14	14	AVG	39.2 39.2		- `				1		_			0	0	0	
Green Bay Packers	- E	12	4	က	-	30	~	22 301	23 306	9	7	4	4	က	က	-	-	23	9	-	-		196 196	YDS	12	- 0	0 ;	Ξ	YDS	77	30 %	Own	Fum Lost Rec Yds	0 0	0	0 0	
ช้ ์	4						ັວ	31	32 2													_	ა ა	9	~ ~	> ←	- 0	7	8 ·		- 8		ım Los		0	0	
							ATT	.,	(F)	EIVING									SNOIL			z		URNS					URNS				_				
9	SOUTH	D.Nance	B.Jackson	A.Rodgers	M.Flynn	Total	PASSING	A.Rodgers	r.ı.ıyı Fotal	PASS RECEIVING	G.Jennings	B.Jackson	D.Driver	J.Jones	J.Nelson	A.Quarless	D.Lee	Fotal	NTERCEPTIONS	.Williams	Lotal	PUNTING	I.Masthay Total	PUNT RETURNS	.Williams	cowned)	out/bnds)	Returns	KICK RETURNS	S.Stillelus	3eturns		FUMBLES	C.Woodson	A.Hawk	Total	

: Visitor	Packers	: FGs - PATs had blocked0-0	: Net Punting Average38.2	TOTAL RETURN YARDS (not inc. kickoffs) 25	: No. and Yards Punt Returns	: No. and Yards Kickoff Returns2-30	No. and Yards Interception Returns1-14	PENALTIES Number and Yards1-5	: FUMBLES Number and Lost0-0	TOUCHDOWNS	Rushing	. Passing	EXTRA POINTS Made-Attempts4-4	Kicking Made-Attempts4-4	: FIELD GOALS Made-Attempts1-1	: RED-ZONE EFFICIENCY 2-2-100%	GOAL-TO-GO EFFICIENCY 1-1-100%	: SAFETIES	: FINAL SCORE	TIME OF POSSESSION33:16	•••	
Home	Vikings	15	2	10	0	4-13-31%	0-5-0%	300	22	5.3	93	18	5.2	2-6	207		208	38-17-1	5.3	2-0-0	5-41.6	0
Visitor	Packers	TOTAL FIRST DOWNS	By Rushing 5	By Passing	By Penalty	THIRD-DOWN EFFICIENCY 8-15-53%	FOURTH-DOWN EFFICIENCY0-1-0%	TOTAL NET YARDS374	Total Offensive Plays65	Average gain per offensive play5.8	NET YARDS RUSHING 91	Total Rushing Plays30	Average gain per rushing play3.0	Tackles for a loss-number and yards3-10	NET YARDS PASSING 283	Times thrown - yards lost att. to pass	Gross yards passing	PASS ATT-COMP-INT32-23-0	Avg gain per pass play8.1	KICKOFFS Number-In EZ-Touchbacks6-0-0	PUNTS Number and Average5-39.2	Had Blocked0



2010 UPDATED BIOGRAPHIES

THROUGH WEEK 11

56 Nick Barnett, LB, 8th Year, Oregon State

Suffered a wrist injury vs. Detroit and did not practice the following week... Had surgery, Oct. 13, and placed on injured reserve, Oct. 15...Annually ranks at or near the top of the club's tackle charts, as he had 27 tackles (21 solo) through the first four contests...Reached 1,000 career tackles early in the season, becoming only the third defender in franchise history to surpass the milestone since the statistic was established in 1975...Has led the team in tackles five times, and the only player in club history to top the tackle chart for three straight years (2003-05)...Also has recorded 15.5 sacks, nine INTs, seven fumble recoveries and a pair of forced fumbles since arriving in 2003 as the Packers' No. 1 pick...In 2005 set the club's single-season record with 194 tackles (128 solo), breaking the mark of 180 that Mike Douglass hit in 1981...In 107 career games played, has only had eight contests with less than five tackles...Has 51 career games with double-digit tackle totals, including 10 with 15 or more...In a career defined by consistent play, has been capable of spectacular bursts, including a three-game streak in 2004 where he posted 39 tackles and a sack, a similar stretch in 2005 when he had 50 stops and an INT with a 95-yard TD return, and three straight games in 2007 when he notched 43 total tackles and a pair of sacks.

- ▶at Philadelphia (9/12): Started at Mack LB and had six stops (five solo) and a tackle for a loss. Part of defensive surge that stuffed Eagles QB Michael Vick for no gain on fourth-and-1 with two minutes remaining to clinch the victory. After missing some time in the preseason as a precaution, participated in 60 plays in the contest, equaling LOLB Clay Matthews for the most action among LBs.
- ▶vs. Buffalo (9/19): With eight stops (six solo), hit 1,000 career tackles, joining team's all-time tackle leader, John Anderson (1,020) and Johnnie Gray (1,001) in achieving the feat...Also had a tackle for a loss and a QB hit in an outstanding day for the defense, holding the Bills to just seven points and 186 net yards.
- ▶at Chicago (9/27): Recorded one tackle, tying him with Gray for second alltime on the Packers' tackle charts...Had a diving INT in the fourth quarter negated by a roughing-the-passer penalty.
- ▶vs. Detroit (10/3): Had 12 tackles (three solo), giving him 1,013 for his career...Exited game briefly in the first half with a sprained wrist and went to the locker room for X-rays, but returned to the contest with the joint in a splint wrapped in tape.
- ►at Washington (10/10): Inactive...Held out of practice during the week with the injured wrist.

Josh Bell, CB, 3rd Year, Baylor

Reserve entered training camp looking to compete for playing time in the secondary as a nickel or dime DB, but suffered a sprained right foot during the annual Family Night Scrimmage (Aug. 7) and was placed on injured reserve, Aug. 7.

20 Atari Bigby, S, 5th Year, Central Florida

Activated from the reserve/PUP list, Nov. 6...Veteran S opened 2010 on reserve/PUP after re-injuring his left ankle during the pre-training camp conditioning test, July 30...Had surgery, Aug. 6, and placed on reserve/PUP, Aug. 31, at the first roster reduction...Has played in 44 games with 33 starts in his career (2005-10) with the Packers, and posted 10 interceptions from 2007-09.

- ▶vs. Dallas (11/7): Played as a reserve in his first game of 2010, appearing in 26 plays, and had a pair of tackles...Also played on special teams, with one stop.
- ▶at Minnesota (11/21): Participated in six plays on defense and also had one special teams tackle, taking down WR Percy Harvin after a 24-yard return on the opening kickoff. It was a clutch tackle, with open field behind him and the possibility of a long return...Suffered a hamstring injury and did not play in the second half.

53 Diyral Briggs, LB, 2nd Year, Bowling Green

Young LB signed Oct. 26...Entered the NFL with the San Francisco 49ers as

a non-drafted free agent in May 2009 and appeared in four games in 2009 and one this season before being released in September...Was signed to Denver's practice squad before being elevated to the active roster, and he appeared in one game.

▶at New York Jets (10/31): Inactive.

▶vs. Dallas (11/7): Played on special teams, posting one tackle, and also appeared briefly on defense.

▶at Minnesota (11/21): Inactive.

55 Desmond Bishop, LB, 4th Year, California

Once a key reserve at LB and perennial special teams standout, moved into the starting lineup after Nick Barnett's wrist injury and immediately became one of the linchpins of the defense...Has started the last six games and posted a combined 66 tackles – already a career-high total for a season – two sacks and an INT with a TD return...Has seven starts in his career, and in five games has recorded double-digit tackle totals, including 12 in 2008 in his first career start, along with over 10 in his first four starts of 2010... Recorded 51 special teams stops since 2007, including a team-high 22 in 2009...Was also a regular in various sub packages over the previous two seasons, including the five-LB 'Psycho' personnel group used effectively by defensive coordinator Dom Capers...Aggressive hitter, and filling holes against the run also considered among his strengths.

- ▶at Philadelphia (9/12): Despite not participating in final week of training camp practice and being held out of preseason finale with an injured hamstring, was active and played on all facets of special teams, registering a tackle on coverage units, the 50th special teams stop of his career...Played in his 25th consecutive regular-season game.
- ▶vs. Buffalo (9/19): Did not participate in practice throughout the week with an injured hamstring and was on the inactive list. Sidelined for his first game since inactive at Tennessee, 11/2/08 (hamstring).
- ▶at Chicago (9/27): Played on special teams, did not register a tackle.
- ▶vs. Detroit (10/3): Played briefly on defense and had one assisted tackle and added a tackle on special teams.
- ▶at Washington (10/10): Started at Mack LB while filling in for Barnett, the second start of his career and first since vs. Houston, 12/7/08...Responded with a then career-best and team-high 13 tackles (nine solo), one sack, a tackle for a loss, three QB hits and a pass defensed...Drilled QB Donovan McNabb for an 8-yard loss on the Redskins' final drive of the second quarter, the second sack of his career...Hustled to break up a pass on third down across the deep middle to WR Santana Moss in the third quarter, forcing a punt.
- ▶vs. Miami (10/17): Started at Mack LB...Recorded a career-high 16 stops (seven solo), a QB hit and a pass defensed...In the second quarter, snuffed a screen pass to RB Ricky Williams for a 1-yard loss at the Miami 27 on second down, then combined with LB Brady Poppinga on the next play to tackle WR Davone Bess after a 7-yard gain to force a punt...With 1:34 remaining in the third quarter, was part of the defensive swarm that helped push back RB Ronnie Brown on fourth-and-1 at the Green Bay 27...In the fourth quarter, lunged to break up a pass to WR Davone Bess on third-and-2 at the Green Bay 43, forcing a punt in what appeared to be one of the biggest defensive plays of the game. But an illegal formation penalty on the punt return gave the Dolphins a first down, and the Dolphins would score a TD four plays later.
- ▶vs. Minnesota (10/24): Started at Mack LB and posted 11 tackles (six solo) and an INT with a 32-yard return for a TD, the first of his career...The INT came in the third quarter, catching a pass that was thrown into his chest by QB Brett Favre and taking it to the end zone to give Green Bay a 28-17 lead. DE C.J. Wilson drilled Favre as he stepped up to throw to WR Randy Moss. INT for a TD was the reward after staying with Moss, his coverage assignment, despite Favre's pump fake...The INT came two snaps after an Aaron Rodgers to WR Greg Jennings TD pass that was set up by an INT by LB A.J. Hawk...Bishop also put a hit on Moss on the final play of the game to help break up the pass, a high heave by Favre with the Packers holding onto a 28-24 lead.
- ▶at New York Jets (10/31): Had a team-high 13 tackles (12 solo) and a pair

of passes defensed...One of the leaders in the unit's rugged efforts against the run, as the defense allowed only 119 yards on 29 carries, with 37 combined yards coming on a scramble by the QB and a 17-yard run off a fake punt. Top RB duo of LaDainian Tomlinson and Shonn Greene combined for 76 yards on 22 carries, with a long of 8...Ended the contest with an exclamation point, putting a huge hit near the sidelines on WR Jerricho Cotchery on the second-to-last play.

- ▶vs. Dallas (11/7): Had four tackles, a sack, a QB hit and a forced fumble... Put a big hit on Felix Jones in the second quarter on a quick draw out of the shotgun, dropping the RB for a 2-yard loss...Sacked QB Jon Kitna for a 9-yard loss in the third quarter, causing a fumble that was recovered by Jones. An incompletion on the next play forced a punt, and the Packers would march 80 yards for a FG on the ensuing drive.
- ▶at Minnesota (11/21): Part of a defensive effort that only surrendered a field goal, giving the Packers' defense a combined 10 points allowed over the last three games...Posted eight tackles (seven solo), a QB hit and a pass defensed...Tackle total tied for the team lead...Also played special teams after injuries to Atari Bigby and Anthony Smith...Put a loud hit on Adrian Peterson in the first quarter, stopping the RB on a draw after a 1-yard gain up the middle.

75 Bryan Bulaga, T/G, Rookie, Iowa

Has started the last six games at RT in place of Mark Tauscher (shoulder), who has since been placed on injured reserve...Also served as the top reserve at LG and LT earlier in the season, seeing extended playing time at LT when starter Chad Clifton went to the sidelines periodically to nurse injuries...Competed with LG Daryn Colledge for the starting spot throughout training camp before ultimately settling into backup role...First-round pick (23rd overall) was the 2009 Big 10 Offensive Lineman of the Year.

- ▶at Philadelphia (9/12): Appeared on special teams in first NFL contest, blocking on field goals and extra points.
- ▶vs. Buffalo (9/19): Saw his first regular-season playing time at LT, taking over when Clifton was slowed by knee soreness in the first half. Entered the game with just under six minutes remaining in the second quarter and played the rest of the contest...Part of an offensive line that did not allow a sack, and the Packers scored on their first three possessions of the second half.
- ►at Chicago (9/27): Played special teams and also saw action in reserve of Clifton late in the first half.
- ▶vs. Detroit (10/3): Played on special teams.
- ▶at Washington (10/10): Started at RT, marking the first start of his NFL career...Protection and blocking helped the Packers to 427 total net yards, and a season-high 157 yards rushing on 17 carries.
- ▶vs. Miami (10/17): Started at RT, again in place of Tauscher.
- ▶vs. Minnesota (10/24): Started at RT, and praised by coaches for his excellent play, primarily working against DE Ray Edwards, who was credited with two tackles and zero sacks...The line did not allow a sack and also gave the offense a boost with solid run blocking.
- ▶at New York Jets (10/31): Started at RT.
- ▶vs. Dallas (11/7): Again distinguished himself with solid play at RT, as the offensive line allowed only one sack...Helped offense pile up 415 net yards and average 5.8 yards per play.
- ▶at Minnesota (11/21): Started at RT...Helped offense record 374 net yards, 20 first downs and control the clock for 33:16.

42 Morgan Burnett, S, Rookie, Georgia Tech

Placed on injured reserve, Oct. 7, after suffering a torn ACL knee injury vs. Detroit, Oct. 3...Was only the second rookie S to open the season as a starter since 1988...In the first four games, recorded 15 tackles (11 solo) and an INT...Claimed starting spot when 2009 starter Atari Bigby opened the year on reserve/PUP...Became only the second rookie to open the season at S for the Packers since Chuck Cecil in 1988, joining current FS and two-time Pro Bowl selection Nick Collins (2005) in achieving the feat. ▶at Philadelphia (9/12): In NFL debut, had four tackles (three solo), tied for second among DBs...Part of a defensive effort that held Eagles WRs Jeremy Maclin and DeSean Jackson to eight catches for 68 yards and a TD...Joined CB Sam Shields, who started at nickel CB, as the first Green

Bay rookie twosome to open a season as starters since the AFL-NFL merger in 1970. They were the first rookie duo to both start a game in the secondary for the Packers since Collins and CB Mike Hawkins Dec. 19, 2005 at Baltimore.

- ▶vs. Buffalo (9/19): Started at SS and posted his first career INT, wrestling the ball away from WR Roscoe Parish in the fourth quarter, as both players arrived at the low pass at nearly the same time at the Green Bay 41. The turnover led to a five-play, 52-yard TD drive that put the Packers ahead, 34-7. The drive was capped by WR James Jones hauling in a 30-yard scoring toss from QB Aaron Rodgers...Added four tackles (three solo) including stopping RB Marshawn Lynch for no gain up the middle on the play before the INT and a pass defensed...Turned in a top performance against his former college coach and current Buffalo head coach Chan Gailey.
- ▶at Chicago (9/27): Started at SS, and posted four tackles (two solo).
- ▶vs. Detroit (10/3): Started at SS and had three stops while playing 23 plays, but suffered a torn ACL in his knee, ending his season...Could have played up to 10 plays with the injury.

24 Jarrett Bush, CB/S, 5th Year, Utah State

Key special teams performer throughout his career adds proven experience to the secondary and the versatility to play both S and CB...Annually ranks among the top tacklers on the coverage teams, and also a willing and effective blocker for the return team...Has contributed briefly on defense in 2010 after gaining valuable experience late last season, starting three contests as a nickel CB and recording a career-best 26 stops and an INT... Through 10 games, has six special teams tackles, a forced fumble and a fumble recovery.

- ▶at Philadelphia (9/12): Praised by special teams coaches for his blocking on kick returns, with WR Jordy Nelson posting five returns for 156 yards (31.2 avg.)...Also sparkled as outside 'gunner' on punt return coverage units, helping limit Eagles returner DeSean Jackson to two returns for 14 yards...In limited action had a tackle on defense.
- ▶vs. Buffalo (9/19): Played on special teams, registering no statistics.
- ▶at Chicago (9/27): Played on special teams.
- ▶vs. Detroit (10/3): Played extensively on defense for the first time in 2010, notching five tackles (three solo)...Broke-up a pass intended for TE Brandon Pettigrew with Detroit at the Green Bay 30 early in the fourth quarter on third-and-9, forcing the Lions to kick a FG...With CB Sam Shields on the inactive list, played nickel CB.
- ▶at Washington (10/10]: Played on special teams.
- ▶vs. Miami (10/17): Played on special teams, posting three tackles...Stopped KR Nathan Carroll at the Miami 26 on the first kick return.
- ►vs. Minnesota (10/24): Played on special teams, posting one tackle drilling WR Percy Harvin at the Minnesota 16 after a 13-yard return on the opening kickoff.
- ▶at New York Jets (10/31): Played on special teams.
- ▶vs. Dallas (11/7): Ripped the ball from the arms of returner Bryan McCann on a kickoff, and it was returned by S Nick Collins 26 yards for a TD with 2:04 remaining in the first half. The score on the heels of a an 8-yard TD grab by WR Greg Jennings quickly inflated Green Bay's lead to 28-0... Also recovered a muffed punt by WR Dez Bryant at the Dallas 17...Credited with one tackle on kickoff coverage...Played 12 plays on defense and had one stop.
- ►at Minnesota (11/21): Played on special teams, and briefly on defense at S in the fourth quarter...Had one tackle on kickoff coverage.

54 Brandon Chillar, LB, 7th Year, UCLA

Athletic defender gives coaching staff multiple options because of his versatility and ability to adapt to different schemes...Was inactive for a threegame stretch with a shoulder injury suffered at Chicago, Sept. 27, but returned to action vs. Minnesota, Oct. 24...Has the speed and skill to stay on the heels of RBs and TEs in coverage, and the sudden hitting ability to fill against the run...In 33 games with the Packers, has posted 129 tackles, four sacks, knocked away 16 passes, added an INT and recovered a fumble while ranging from sideline to sideline...In contention for starting ROLB spot throughout training camp, a position eventually landed by Brad Jones,

before being moved back to Buck LB...Constant appearances in substitute packages makes him extremely important cog in the defense...In the six games he has appeared in, has recorded 16 stops (13 solo), a sack and an INT...First INT of his seven-year career came against Buffalo, Sept. 19.

- ▶at Philadelphia (9/12): Started at Buck LB in nickel package, his 12th start with the Packers, and rarely left the field...Recorded seven tackles (six solo) to rank second on team to LOLB Clay Matthews. Tackle total the highest since he posted 10 at Minnesota, 10/5/09...Marked the 90th regular-season contest of his NFL career, and 27th with Green Bay.
- ▶vs. Buffalo (9/19): Played in reserve, but had the first INT of his career on the Bills' opening drive of the second half, stepping in front of a QB Trent Edwards pass at the Buffalo 48 that had been tipped. Added a 9-yard return, and the turnover led to a seven-play, 39-yard drive that pushed Green Bay ahead, 20-7. That drive was capped by a 7-yard strike from QB Aaron Rodgers to WR Donald Driver...Also posted a pair of tackles.
- ►at Chicago (9/27): Played in reserve on defense, and had three tackles, including a solo stop....Suffered a shoulder injury in the contest.
- ▶vs. Detroit (10/3) vs. Miami (10/17): Inactive (shoulder).
- ▶vs. Minnesota (10/24): Participated in 10 plays on defense, his first action since injuring his shoulder Sept. 27 at Chicago...Played with a brace on the joint and had a pair of tackles...30th game with the Packers since joining the team in 2008.
- ▶at New York Jets (10/31): Extremely productive while participating in 13 plays on defense, notching two solo stops, a sack and a pair of passes defensed...Dropped QB Mark Sanchez for a 9-yard loss with 4:53 remaining in the first quarter, running through a block by RB LaDainian Tomlinson and moving the Jets back to their own 20. On the following play, P Steve Weatherford tried to run for a first down on fourth-and-18 on a fake punt, but was shoved out of bounds after a 17-yard gain, giving Green Bay the ball at the New York 36. Five plays later, the Packers took a 3-0 lead on a 20-yard FG by Mason Crosby...Sack was his first of 2010...Also played on special teams.
- ►vs. Dallas (11/7): Played briefly on defense and also contributed on special teams.
- ▶at Minnesota (11/21): Participated on defense and special teams...Had one stop on defense while appearing in 13 plays.

76 Chad Clifton, T, 11th Year, Tennessee

Veteran pass protector has been the cornerstone of the offensive front since his arrival as the 44th overall pick in 2000 and a key part of a Green Bay offense that has ranked among the NFL's top 10 in seven of his 10 seasons...Reached the 150-game career milestone with Green Bay vs. Minnesota, Oct. 24, making him only the 19th player – and sixth offensive lineman – in club history to do so...This season has practiced sparingly during the week to rest nagging injuries sustained from the wear and tear of a long career in the NFL trenches, a regimen he has credited with keeping him in top form on game days...2009 Pro Bowl alternate has cleared lanes for eight 1,000-yard rushers during his tenure, and five of the club's top eight single-season rushing totals...Entered unrestricted free agency in the offseason but re-signed with the team in early March.

- ▶at Philadelphia (9/12): Started at LT, opening the season on the active roster for the first game for the 11th straight season.
- ▶vs. Buffalo (9/19): Started the 140th game of his career and played in 145th, but struggled performance-wise with a nagging knee injury early and was replaced by rookie Bryan Bulaga. Practice time was limited throughout the week.
- ▶at Chicago (9/27): Started, but again was replaced briefly by Bulaga in the first half before returning to the field in the third quarter...Part of an offensive line that did not allow a sack.
- ▶vs. Detroit (10/3): Started at LT.
- ►at Washington (10/10): Started at LT...Blocked for a rushing attack that had 157 yards, a season-high total, on 17 attempts.
- ▶vs. Miami (10/17): Started at LT.
- ▶vs. Minnesota (10/24): In the 150th game of his NFL career, turned in an outstanding performance against Vikings' standout Jared Allen, holding the DE to one tackle and largely out of the Green Bay backfield as the offensive line did not allow a sack...Typically left on his own to block the

annual Pro Bowl defender...The running game was also effective, taking pressure off the passing attack with 84 yards on 23 carries and a Brandon Jackson TD run.

- ▶at New York Jets (10/31): Started at LT.
- ▶vs. Dallas (11/7): Started at LT, the 115th of the last 121 regular-season games that he has opened...Matched up with Pro Bowl LB DeMarcus Ware most of the contest, and only allowed two tackles by the defender. Ware entered the game with eight sacks...Offensive line allowed just one sack, and the offense posted 415 yards on 71 plays, with 26 first downs.
- ▶at Minnesota (11/21): Started at LT...Entire offense turned in a dominating performance in 31-3 victory, with 374 net yards, 33:16 time of possession and 20 first downs.

73 Daryn Colledge, G, 5th Year, Boise State

Including all 10 this season, he is the only offensive lineman to start the last 43 regular-season games, with his playing time coming primarily at LG...Pushed in the preseason by No. 1 pick Bryan Bulaga, a challenge he met by retaining his starting spot at LG...The versatile blocker slid over to LT for two games in 2009 when needed because of injuries along the offensive front...Re-signed May 10 as a restricted free agent.

- ►at Philadelphia (9/12): Started at LG, opening the season as a starter for the fourth consecutive year.
- ▶vs. Buffalo (9/19): Started at LG, as offensive line did not allow a sack.
- ►at Chicago (9/27): Opened at LG, as the offensive line did not allow a sack for the second straight contest.
- ▶vs. Detroit (10/3): Started at LG.
- ▶at Washington (10/10): The 65th start of his career...Helped the offense rush for a season-high 157 yards on 17 attempts.
- ▶vs. Miami (10/17): Reached 70 straight games played...Started at LG.
- ▶vs. Minnesota (10/24): Part of an inspired performance by the offensive line against a Vikings' defensive front that has annually ranked among the NFL's stoutest...The offensive front did not allow a sack and also cleared holes for an effective rushing attack...Has not missed a game in his career...Started at LG.
- ▶at New York Jets (10/31): Started at LG.
- ▶vs. Dallas (11/7): Started at LG...Offensive line only allowed one sack; helped offense post 26 first downs, 415 net yards and average 5.8 yards per play.
- ▶at Minnesota (11/21): Part of a front that paved the way for a dominating performance by the offense in 31-3 victory...Started at LG, the 70th start of his career.

36 Nick Collins, S, 6th Year, Bethune-Cookman

Through 10 contests at FS, stalwart defender has recorded 53 tackles – 46 solo – one INT and 12 passes defensed...Now in the prime of his career, has gone from an instant starter as a rookie to one of the NFL's most respected DBs...Two-time Pro Bowl selection is more than just a sure tackler with quick feet and the rare ability to cover any target, he is a playmaker who can convert turnovers into TDs...Has been voted to the Pro Bowl each of the last two years, the first Packers S to earn the honor consecutively since LeRoy Butler (1996-98) – and in addition earned second-team All-Pro honors from *The Associated Press* for the second straight year in 2009...In career, has 18 INTs for 476 yards with four TDs, four forced fumbles and a fumble recovery...Of career INTs, 11 have come in the second half, for 291 return yards and three TDs...Also scored a special teams TD earlier this season, taking a fumble recovery vs. Dallas back for a score on a kickoff return. Nov. 7.

- ►at Philadelphia (9/12): Started at FS, posting four solo tackles...Marked the sixth straight season he opened a year in the starting lineup.
- ▶vs. Buffalo (9/19): Started at FS...Recorded nine stops, his highest regularseason tackle total since notching 11 vs. Houston, 12/7/08...Marked the 10th time in his career that he posted nine or more tackles in a contest... Also notched a pass defensed...Suffered a strained hip flexor late in the contest.
- ▶at Chicago (9/27): Collided with a teammate during a tackle on the opening drive and injured his left knee, but went to the locker room to have the joint taped and returned to action later in the first half...Recorded four tackles

(two solo)...Had an INT of a deep pass with 1:51 remaining, but it was negated by a pass interference penalty on S Morgan Burnett. The penalty moved the Bears to the Green Bay 9.

- ▶vs. Detroit (10/3): Started at FS and had three stops and a pair of pass break-ups.
- ▶at Washington (10/10): Rarely left the field, starting at SS and recording three tackles and two passes defensed...Made a leaping deflection of a QB Donovan McNabb pass intended for WR Joey Galloway in the fourth quarter, knocking away the pass on third down to force a FG attempt that was missed.
- ▶vs. Miami (10/17): Started at FS...Recorded six tackles (five solo), two passes defensed and a QB pressure...Broke up a long pass intended for WR Davone Bess late in the first half, a drive that would eventually lead to a Dolphins FG.
- ▶vs. Minnesota (10/24): Made the 18th INT of his career among the most memorable, leaping high and around Vikings WR Percy Harvin to snag a Brett Favre pass before falling to the turf with 9:18 remaining in the contest. An incredibly athletic play, the INT snuffed out a Minnesota drive as the Packers clinged to a 28-24 lead that would eventually hold. Green Bay took over at its own 23...Part of a defensive effort that would hold Favre to a 50.4 passer rating...Tied his season high with nine tackles, including eight solo...Participated in all 68 plays on defense.
- ►at New York Jets (10/31): Started at FS, his 45th straight start since missing three games in 2007...Played all 77 downs on defense and had four solo stops and a pass defensed...Also had a tackle on special teams, stopping WR Brad Smith at the New York 19 in the fourth quarter on a kickoff return.

 ►vs. Dallas (11/7): Participated in 33 plays, notching four tackles (three solo) and a QB pressure...Biggest play came on special teams, when catching a ball that Jarrett Bush had ripped from the arms of returner Bryan McCann. Returned it 26 yards for a TD, putting the Packers ahead, 28-0, with 2:04 remaining in the first half...TD came on the heels of an 8-yard scoring pass from QB Aaron Rodgers to WR Greg Jennings...Fifth TD of his career, but the first on special teams and also the first off a fumble return.
- ▶at Minnesota (11/21): Started at FS and had seven tackles tied for tops among the secondary and a QB pressure....Five of his stops were solo... In the first quarter, combined with CB Charles Woodson to stop WR Greg Camarillo after a 2-yard gain at the Green Bay 8 on third down, forcing a field goal. Kick would prove to be the Vikings' lone points of the contest... Participated in 59 plays on defense...With injuries to Atari Bigby and Anthony Smith, was pressed into extended duty on special teams, and recorded two tackles.

Streaks & Milestones

- Has started 87 of a possible 90 regular-season games in career, missing three contests midway through the 2007 season with a knee injury.
- With four, is tied with Johnny (Blood) McNally for fifth on the Packers' all-time list for INT returns for TDs. Needs one to tie Darren Sharper and Bobby Dillon for third.

83 Tom Crabtree, TE, 1st Year, Miami (Ohio)

A rugged blocker and key performer on special teams, has been an integral part of the rotation at TE since the loss of Jermichael Finley (knee)... Through 10 games has been among the club's best special teams performers on the coverage units with eight tackles and also has three catches for 40 yards...Also considered one of the best blockers on the return units... Earned a roster spot in what was a deep group of TEs despite playing with a sprained right wrist in a cast during most of camp...First turned heads on the practice squad in 2009.

- ►at Philadelphia (9/12): Participated on special teams and offense...Lauded by coaches for blocking on kick return unit, where WR Jordy Nelson averaged over 31 yards on five returns...Also added a special teams tackle.
- ▶vs. Buffalo (9/19): Posted a pair of tackles on special teams, and the coaching staff termed him one of the club's best performers over the first two weeks...Awarded game ball for special teams play, as Nelson averaged over 30 yards on a pair of kick returns.
- ▶at Chicago (9/27): After missing some time during the week with an injured arch, played on special teams and as a reserve on offense.
- ▶vs. Detroit (10/3): Played on offense and special teams, posting one

assisted tackle on the coverage units.

- ►at Washington (10/10): Credited with a tackle on kickoff coverage and saw extended duty on offense after the injuries to Finley and Donald Lee in the first half...Hauled in the first reception of his career, a 3-yard grab early in the fourth quarter.
- ▶vs. Miami (10/17): Had a career-long 33-yard reception, the second catch of his career...Reception came on the Packers' third play from scrimmage and first passing attempt. As he hauled in the pass he was hit by CB Benny Sapp, and the catch helped set up a FG.
- ▶vs. Minnesota (10/24): Had one tackle on special teams and played on offense
- ▶at New York Jets (10/31): Recorded one tackle on special teams, tackling WR Brad Smith after a 25-yard kickoff return late in the fourth quarter, and also played on offense.
- ▶vs. Dallas (11/7): Had one catch for 4 yards.
- ▶at Minnesota (11/21): Played on offense and special teams.

2 Mason Crosby, K, 4th Year, Colorado

After 10 games, has 72 points on 30/30 PATs and 14/19 FGs (.737)... Ranks fifth in the NFC and 12th in the NFL in scoring...Has 10 career FGs of 50 yards or more...Has 14 games with three or more FGs, including drilling three of four at New York for a 9-0 victory over the Jets in what was a defensive struggle...With nine points vs. Dallas, Nov. 7, reached 462 career points, surpassing Fred Cone (455, 1951-57) for seventh in club history in scoring...Has scored 10 or more points in 20 career games... Drilled a career-long - and team-record - 56-yard FG in the opener at Philadelphia...Also had a 49-yarder in that contest, which gave him 400 points in 49 career games...Entering the season, no current player has scored at a faster rate than Crosby since he entered the NFL in 2007... Scored 129 points in 2009, connecting on 27 of 36 field goal attempts and 48 of 49 PATs...Set an NFL record for most points scored by a player in his first three seasons with 397, eclipsing New England's Stephen Gostkowski (388 points, 2006-08)...Of the five FGs he has failed to convert this season, two were blocked and has misfired from 45, 48 and 53 yards.

- ▶at Philadelphia (9/12): Opened the season in top form, connecting on 49- and 56-yard FGs, the latter now ranking as the longest in club record books. The kick topped the previous team record of 54 yards held by K Chris Jacke (at Det., Jan. 2, 1994), K Ryan Longwell (at Tenn., Dec. 16, 2001) and K Dave Rayner (at Phil., Oct. 2, 2006)...Both FGs came in the second quarter...The 56-yarder came as time expired in the first half, capping a quick seven-play, 39-yard drive that pushed the Green Bay lead to 13-3. It ranks No. 2 in the history of Lincoln Financial Field behind David Akers' 57-yarder vs. New England on Sept. 14, 2003, the stadium's inaugural season...Added three PATs.
- ▶vs. Buffalo (9/19): Had a pair of FGs, from 44 and 24 yards in the first quarter, and added four PATs to finish with 10 points.
- ▶at Chicago (9/27): Had a 38-yard FG and a pair of PATs, and also had a 37-yard attempt blocked in the third quarter, his first unsuccessful kick of 2010.
- ▶vs. Detroit (10/3): Had four PATs and a touchback on a kickoff.
- ▶at Washington (10/10): Had seven points in the contest, connecting on two of four FG attempts and a PAT...Split the uprights on a 52-yard FG in the second quarter, the 10th of 50 yards or more in his career...Added a 36-yarder in the third quarter...Misfired on the Packers' following drive, missing a 48-yard attempt wide right...With a chance to win the game with seven seconds remaining in regulation, his 53-yard FG attempt hit the left upright.
- ▶vs. Miami (10/17): Connected on both of his FG attempts and both PATs in the loss...Capped a seven-play, 46-yard march on the opening drive with a 46-yard FG, his fourth FG of more than 45 yards in 2010...As the last line of defense, made a tackle on the left sideline after a 37-yard kickoff return by CB Nolan Carroll with open field behind him...Hit a 26-yard FG with 10:45 remaining in the game to tie the contest at 13...Tacked on a PAT to send the game into OT following a 1-yard TD run by QB Aaron Rodgers with 16 seconds remaining.
- ▶vs. Minnesota (10/24): Did not have a FG attempt for only the second game of 2010 (vs. Detroit, Oct. 3), going 4/4 on PATs.

- ▶at New York Jets (10/31): Was responsible for all the points in the game, making FGs from 20, 41 and 40 yards in swirling winds that gusted over 15 miles an hour at kickoff...First points of the game came on a 20-yard FG with 4:41 remaining in the first quarter, following a failed fake punt scramble by the Jets and a quick Packers drive. The 3-0 advantage would hold into the fourth quarter...Put the Packers ahead 6-0 with 6:36 to play with a 41-yard FG after an INT by Charles Woodson...Final FG was a 40-yard kick with 27 seconds left in the game after the Jets turned the ball over on downs, failing to convert on fourth-and-11 at their own 22...The 14th game of his career with three or more FGs.
- ▶vs. Dallas (11/7): Scored nine points, with six PATs and a 26-yard FG in the fourth quarter...A 54-yard attempt in the first quarter was blocked, the second kick of 2010 that was deflected...Moved into seventh in club history in scoring, surpassing Fred Cone.
- ▶at Minnesota (11/21): Had four PATs and a 42-yard FG...FG capped a sevenplay, 54-yard drive with 9:44 remaining in the first half and tied the game at 3...Credited by coaches with an excellent day on kickoffs, booting both long kicks and high, lofted kickoffs for coverage. The Vikings returned six for just 77 yards, a 12.8 avg...Added a tackle on kickoff coverage.

80 Donald Driver, WR, 12th Year, Alcorn State

The club's all-time leading receiver extends his records with each reception...Has reached 679 catches in the regular season for his career, for 9,388 yards...Despite being placed on the inactive list vs. Dallas, Nov. 7 and sidelined for long stretches in a pair of other games with an injured quadriceps, still ranks second on the team with 32 catches for 338 receiving yards (10.6 avg., long of 48) and three TD receptions after 10 games... Of his catches, nine have come on third down, for 107 yards and a pair of TDs...His 89-yard receiving day vs. Detroit was the 41st time in his career he posted 80 or more vards in a game...Opened 2010 with a running streak of six straight 1,000-yard receiving seasons...On pace to record his ninth consecutive season with 50 or more catches...Three-time Pro Bowl selection underwent minor arthroscopic surgery on both knees during the offseason...Has been slowed in recent weeks by quadriceps injury, forcing him to the sideline in the first half at New York without a reception, Oct. 31...Team record of 133 straight games with a catch came to a close vs. Minnesota, Oct. 24. Prior to that contest, the last time he did not catch a pass in a regular-season game was vs. Minnesota, 12/30/01. The streak started in the finale that season at the New York Jets. Former team record for consecutive games with a reception was Sterling Sharpe's 103...Signed a two-year contract extension on Aug. 6 that runs through 2012 and could allow him to retire with the lone team he's played for, though he aims to play until he's 40.

- ▶at Philadelphia (9/12): Started the 125th game of his career all with the Packers for the former 7th-round pick and had five catches for 30 yards, including a 6-yard scoring grab with 1:48 remaining in the first half that was the 50th receiving TD of his NFL career. TD moved him into a tie with WR Max McGee for fourth in club record books in scoring receptions, and gave him 51 TDs for his career (including one rushing)....0f his five grabs, two went for a first down.
- ▶vs. Buffalo (9/19): Played in his 163rd game with Green Bay, moving into sole possession of 10th all-time for games played in team history, past C Larry McCarren and G Ron Hallstrom (162 each)...Had four grabs for 38 yards and a TD, giving him 51 receiving TDs for his career. The total moved him into sole possession of No. 4 in club record books and out of a tie with McGee...Caught a 13-yard pass on the game's opening play...Capped the Packers' first drive of the second half with a 9-yard scoring grab.
- ▶at Chicago (9/27): Posted nine catches for 61 yards...Marked the 12th game of his career with nine or more catches, and gave him an even 80 receptions in 18 games vs. the Bears...Reception total was his highest since hauling in 10 vs. Detroit, Nov. 22, 2007.
- ▶vs. Detroit (10/3): Had three catches for 89 yards and a TD, giving him 21 receiving TDs at Lambeau Field, breaking a tie for second with WR Sterling Sharpe on the stadium's all-time list. He now trails only WR Antonio Freeman, who had 36 TD grabs at Lambeau...His 29-yard TD grab was actually intended for Jermichael Finley, but Driver curled underneath the TE's route and made a diving catch while Finley pulled up and out of the

- way...Also hauled in a 48-yard reception in the second quarter that set up a TD strike to WR Greg Jennings on the next play...Primarily worked the underneath routes, with a long catch of 11 yards, with six of his receptions coming in the second half.
- ►at Washington (10/10): Had four catches for 58 yards, including a 34-yard grab that set up a FG in the third quarter.
- ▶vs. Miami (10/17): Had three catches for 31 yards (10.3 avg.), including a long of 15, with two grabs moving the chains for first downs...Hauled in an 8-yard catch in the second quarter, extending his streak of games with a reception to a franchise-record 133, and 139 including the postseason... After a short grab shook loose for a 15-yard pickup before being shoved out of bounds by LB Karlos Dansby. The reception moved the chains in a drive for a FG that tied the game at 13.
- ▶vs. Minnesota (10/24): Played in his 168th regular-season contest, moving him past TE Ed West and LS Rob Davis for No. 7 on the team's all-time list...Saw franchise-record streak of games with a reception come to a close at 133, a total that extended to 139 including the playoffs.
- ►at New York Jets (10/31): Sidelined in the second quarter with what has been described by Coach Mike McCarthy as two separate injuries, both a bruised quad and a quadriceps strain...Injury had kept him off the practice field during the week prior to the game until Friday.
- ▶vs. Dallas (11/7): Inactive (quadriceps)...The first game he did not dress for since vs. Detroit, 12/30/07 (coach's decision), and the first he missed due to injury since vs. Detroit, 9/14/03 (neck).
- ▶at Minnesota (11/21): Returned to action after a one-game absence and had four catches for 31 yards (7.8 avg.)...Yardage total put him above 9,600 yards from scrimmage in his career...Had a 10-yard grab in the second quarter, moving the chains for a first down on a drive that would be capped by an 11-yard TD reception by Jennings...Worked the middle for an 8-yard catch in the final quarter, picking up a first down that would lead to a 22-yard TD grab by Jennings that put the Packers ahead, 31-3.

Streaks & Milestones

- Ranks first on the club's all-time reception list with 679.
- Had caught a pass in 133 consecutive games (139 including postseason),
 No. 1 in franchise history prior to going without a catch vs. Minnesota,
 Oct. 24
- Ranks fourth all-time in yards from scrimmage with 9,605. Needs just 108 yards to move past No. 3 Jim Taylor (9,712).
- Ranks second in team history with 9,388 career receiving yards, trailing only WR James Lofton (9,656).
- Has 22 career 100-yard receiving games, ranking fourth in team history. Needs two to equal No. 3 Don Hutson (24) on the team's all-time list.
- One of only two players in the NFL (Indianapolis WR Reggie Wayne) to have 1,000 yards receiving each of the last six seasons (2004-09).
- Has caught 50 or more passes in a season a franchise-best eight times, topping Lofton and Sterling Sharpe (seven each).
- All-time leader in receptions (321) and yards (4,443) at Lambeau Field.
- Has posted four 80-catch seasons to tie Sharpe's franchise mark.

88 Jermichael Finley, TE, 3rd Year, Texas

Suffered a knee injury at Washington, Oct. 10, on the game's second play from scrimmage and did not return. Had surgery, Oct. 12, and placed on injured reserve, Oct. 18...Entered his third season as a central figure in the Packers offensive attack and ranked among the NFL's top TEs over the first four games...Led the team in receiving yards (301) and average (14.3) after four contests and had 21 receptions...His yardage total was tied for second in the league behind San Diego's Antonio Gates (386) among all TEs after four contests...Has reached nine catches twice in his career: late last season vs. Pittsburgh and at Chicago, Sept. 27, the highest total in club history for a TE...Went over 100 receiving yards twice in 2010, tying a club record for TEs (Paul Coffman, 1979) in a single season...Had seven receptions of 20 yards or more this season, including four receptions of 25-plus yards.

- ►at Philadelphia (9/12): Had four catches for 47 yards (11.8 avg.), including a long of 20. Three of his catches were for first downs.
- ▶vs. Buffalo (9/19): Started and had four receptions for 103 yards (25.8 avg.), including a long of 34...Had two catches for 66 yards in the first

quarter...Ran down the sideline with a 34-yard grab early in the opening quarter, the game's longest play from scrimmage. The play set up a 24-yard FG four downs later for a 6-0 lead...Had a 32-yard catch on the Packers' next possession, sprinting under a lofted pass. The grab led to a one-yard scoring plunge by RB Brandon Jackson several plays later, pushing Green Bay ahead 13-0...Moved the chains with another long reception in second half with a 22-yard grab. The catch, advancing the offense from the Buffalo 42 to the 20, led to a Rodgers 9-yard TD run four plays later, giving Green Bay a 27-7 advantage...Average of 25.8 yards per catch was the second-best single-game performance in team history (min. four receptions) by a TE, trailing Coffman's 30.5-yard mark on four receptions at Chicago on Dec. 18, 1983.

- ▶at Chicago (9/27): Tied his career high with a team-leading nine receptions, equaling his total vs. Pittsburgh, 12/20/09, and also had 115 yards... Posted his second straight 100-yard game. Ranks as only the second TE in club history to achieve the feat, matching Coffman in 1979...Already ranks second in team record books in 100-yard performances for TEs, with three, trailing Coffman with six...Had catches of 28, 26, and 20 yards in the contest, giving him seven of 20-plus yards on the season...A 26-yard catch down the right sideline on the opening drive set up WR Greg Jennings' 7-yard TD grab two plays later...Departed in the final quarter due to leg cramps and went to the locker room for an IV and then returned for the final series, but did not have another catch.
- ▶vs. Detroit (10/3): Had a relatively quiet week compared to his previous two games, with a team-high four catches for 36 yards, including a 13-yard TD grab that gave the Packers a 14-0 lead with 10:05 remaining in the first half...TD was the seventh of his career, and the fifth scoring grab in his last nine regular-season contests.
- ►at Washington (10/10): Injured on the second play from scrimmage (knee) and did not return. Had knee surgery Oct. 12.
- ▶vs. Miami (10/17): Inactive (knee).

10 Matt Flynn, QB, 3rd Year, Louisiana State

Reserve passer has been praised by coaching staff for continued improvement in accuracy, arm strength and mastery of the offense throughout his career...Appeared in 15 games in 2009, serving as the team's primary holder through the first 13 contests, but also coming on in relief of QB Aaron Rodgers in four games.

- ►at Philadelphia (9/12) vs. Miami (10/17): Active for each contest, but did not appear in the game.
- ▶vs. Minnesota (10/24): Attempted a pass coming out of a fake field goal formation on fourth-and-7 from the Minnesota 37 in the second quarter. Quickly went from holder to a shotgun formation...His long pass to TE Andrew Quarless was incomplete, overthrown when the rookie stumbled while open deep...It was his first passing attempt since the 2009 finale.
- ▶at New York Jets (10/31): Active, did not play.
- ▶vs. Dallas (11/7): Entered the game with 8:41 remaining and the Packers leading, 45-7...Participated in seven plays, six handoffs, and tossed an incompletion on a deep pass to WR Brett Swain.
- ▶at Minnesota (11/21): Entered contest in relief of Rodgers with 6:37 left in the game and Green Bay ahead, 31-3...Led the Packers on a 10-play drive that eventually stalled at the Minnesota 33 with 24 seconds remaining...Completed lone attempt, a 5-yard pass to WR Jordy Nelson...Also scrambled around right end for 5 yards.

61 Brett Goode, LS, 3rd Year, Arkansas

Has performed flawlessly in each of the team's 42 games since being signed on the eve of the 2008 season...Has added four tackles and a fumble recovery on the coverage units during his career.

- ►at Philadelphia (9/12): Handled snapping duties, including a perfect delivery on K Mason Crosby's 56-yard FG in the second quarter, the longest FG in franchise history.
- ▶vs. Buffalo (9/19) vs. Minnesota (11/21): Served as long snapper on punts and placements in each contest.

25 Ryan Grant, RB, 4th Year, Notre Dame

Suffered a significant ankle injury in the opener at Philadelphia that

required surgery and was placed on injured reserve, Sept. 14...In the previous three seasons had been the workhorse of the offense...In 2009 started all 16 games and was named a Pro Bowl alternate, leading the team with a career-high 1,253 rushing yards and a career-best 11 TDs on 282 carries (4.4 avg.)...Ranked seventh in the NFL in rushing yards...Also had 25 receptions for a career-high 197 yards (7.9 avg.)...Finished ninth in the NFL in yards from scrimmage with 1,450.

▶at Philadelphia (9/12): Was off to his typically productive start, rushing for 45 yards on eight carries (5.6 avg.) before suffering a right ankle injury with 6:07 remaining in the first half after an 18-yard burst.

95 Howard Green, NT/DE, 6th Year, Louisiana State

Claimed off waivers, Oct. 27, to shore up the defensive line with a roster spot created after LB Brad Jones was placed on injured reserve (shoulder)...Has played in 54 career games...Entered the NFL as a sixth-round draft choice (190th overall) by Houston in 2002, and went on to play in one game for Baltimore in 2002, 18 games with New Orleans from 2003-04, 18 games with Seattle from 2007-08, and 14 games with the Jets over the past two years, including two contests this season...Brings size and bulk to the interior of the defensive front at 6-foot-2, 340 pounds, and bolsters run defense with ability to take on multiple blockers...Has 12 career starts, all with the Saints in 2004.

- ▶at New York Jets (10/31): Pressed into action after participating in only one full practice, but distinguished himself during his 34 plays, including posting four assisted tackles and a forced fumble...Praised by the coaching staff for his performance and quickness in learning a limited gameplan so rapidly...Early in the fourth quarter, penetrated the backfield and disrupted an exchange between RB LaDainian Tomlinson and WR Jerricho Cotchery on a reverse, resulting in an 8-yard loss. Credited with a forced fumble.
- ▶vs. Dallas (11/7): Served as a reserve at DE...Presence again proved to be valuable after injury to Ryan Pickett in the second quarter.
- ▶at Minnesota (11/21): Played in reserve role on defense.

35 Korey Hall, FB, 4th Year, Boise State

Hard-nosed blocker with sure hands has been a key part of the Packers' offensive fortunes since his arrival in 2007...Unselfish player who has never recorded a rushing attempt since being converted to FB from college LB in 2007...Also one of the club's best special teams players, with a teamhigh 12 tackles this season and 49 in his career...Hauled in five passes for 41 yards in 2009.

- ▶at Philadelphia (9/12): Started at FB, added two special teams tackles... Awarded a game ball by coaching staff after being credited with five knockdown blocks.
- ▶vs. Buffalo (9/19): Inactive (hip).
- ►at Chicago (9/27): Returned to the active roster, blocking for a rushing attack that averaged 4.2 yards on 15 carries and playing special teams, notching one stop.
- ▶vs. Detroit (10/3): Did not start with the offense opening in a two-TE alignment...Delivered punishing blocks on the final drive, when the Packers ran out the final 6:32 off the clock, primarily on the yardage gained by RB John Kuhn behind the FB's blocking...Recorded one tackle on special teams.
- ▶at Washington (10/10): Did not start as the offense again opened in the two-TE formation...Blocked for a rushing attack that had a season-high 17 carries for 157 yards (9.2 avg.)...Also credited with a team-leading three tackles on special teams...Forced a fumble on the opening kickoff return of the second half, jarring the ball loose from WR Brandon Banks but the ball trickled out of bounds.
- ▶vs. Miami (10/17): Started at FB and played on special teams, where he was credited with three tackles (two solo).
- ▶vs. Minnesota (10/24): Started at FB...Played on special teams.
- ▶at New York Jets (10/31): Started at FB and also had one assisted tackle on special teams...Though an unspectacular day for the running game, blocked for what was a solid performance for the rushing attack with 81 yards on 26 carries in a low-scoring, defense-dominated contest.
- ▶vs. Dallas (11/7): Did not start as the offense opened in three-WR formation...Did solid blocking for an rushing attack that had 138 yards on 35 carries, the club's second-highest total of 2010...Added one stop on

special teams.

▶at Minnesota (11/21): Inactive (back).

91 Justin Harrell, DE, 4th Year, Tennessee

Former first-round draft pick's injury woes continued in the opener at Philadelphia...Appeared in the 14th game of NFL career, but suffered a knee injury in second quarter and placed on injured reserve, Sept. 14.

▶at Philadelphia (9/12): Suffered an ACL injury to left knee while blocking on a FG attempt with 13:57 left in second quarter.

41 Spencer Havner, TE, 2nd Year, UCLA

Signed Nov. 12, adds depth to a TE corps that has weathered multiple injuries in 2010...Joined roster after T Mark Tauscher was placed on injured reserve...Played in 20 games with the Packers from 2008-09, including all 16 contests last season...Originally entered the NFL as a non-drafted free agent with Washington in 2006, and spent time on Green Bay's practice squad for three seasons (2006-08) before being signed to the active roster in December 2008...With the Packers during the 2010 preseason before being released in the final roster cutdown, and was claimed off waivers by Detroit...Played in five games this season for the Lions before being waived/injured on Oct. 14.

▶at Minnesota (11/21): Inactive.

50 A.J. Hawk, LB, 5th Year, Ohio State

The 2009 Pro Bowl alternate has played in 74 games with 71 starts, bringing toughness and energy to the middle of the defense at Buck LB...Has taken on a bigger role in 2010 than in past seasons in pass defense and come through with excellent play...Has a pair of INTs through 10 games, matching his career high (2006, 2009). Also leads the team in tackles with 86 (60 solo) and has three passes defensed...Has 23 games in his career with 10 or more tackles, and at four in 2010 is already approaching a career high this season for reaching the milestone — Reached double-digits in stops in three games in 2009, six in 2008, three in 2007 and a career-best seven as a rookie in 2006...Second on the team in 2009 with 87 tackles (70 solo)...Was one of only 10 LBs in the NFL to post at least 85 stops, two INTs and a sack in 2009.

- ►at Philadelphia (9/12): Play was limited to special teams, as the defense played almost entire game in nickel and dime formation. Kicked off the season by playing in the 65th game of his career.
- ▶vs. Buffalo (9/19): Started and had 10 tackles (six solo), the 20th game of his career with a double-digit tackle total...Added a QB hit...Went over 500 career tackles in the contest, and ended game with 502 stops in his five-year stint with the Packers.
- ▶at Chicago (9/27): Started at Buck LB and part of a consistent defensive swarm that limited the Bears to 77 yards rushing on 18 carries, with 37 coming on QB scrambles out of the pocket...Part of a defense that held RB Matt Forte, who entered the game ranked sixth in the NFL with 267 yards from scrimmage, to just 43 yards, including 29 rushing on 11 attempts... Recorded seven tackles (five solo.)
- ▶vs. Detroit (10/3): Turned in a solid performance, with 12 tackles, all solo, a QB pressure, and an INT with a 12-yard return...INT ended a Detroit scoring opportunity at the Green Bay 10 and was the sixth of his career.
- ►at Washington (10/10): Rarely departed the field and ranked second on the team with eight tackles (seven solo) and added a QB pressure and a pass defensed.
- ▶vs. Miami (10/17): Started at Buck LB and participated in 80 plays...With LB Desmond Bishop, tied for the team-lead in stops with 16 (10 solo)... Tackle total was a season high, and the most since notching a career-best 20 at Seattle (11/27/06) as a rookie...It was the fourth time he collected 16 or more stops in a contest...Teamed with CB Charles Woodson to stop FB Lousaka Polite for no gain on 3rd-and-1 at the Green Bay 27 with 2:18 remaining in the third quarter, then part of the swarm that denied RB Ronnie Brown on fourth down.
- ▶vs. Minnesota (10/24): Participated in 68 plays, taking every snap on defense...Biggest play came on third-and-4 at midfield with 11:56 remaining in the third quarter, when he picked off a Brett Favre pass intended for WR Bernard Berrian and returned it 21 yards to the Minnesota 41. Five

plays later, QB Aaron Rodgers would find WR Greg Jennings for a 14-yard TD pass, giving the Packers a 21-17 lead...Had a team-high 13 tackles, the 23rd game of his career with a double-digit tackle total, and fourth this season.

- ▶at New York Jets (10/31): Tied for second on the team with nine tackles (eight solo)...Added one pressure and a pass defensed...Part of a defensive unit that was sturdy against the run in a closely-fought defensive struggle, holding top RB duo of LaDainian Tomlinson and Shonn Greene to a combined 76 yards on 22 carries, with a long rush of 8.
- ▶vs. Dallas (11/7): Started the 70th game of his career, posting three tackles (two solo) and a pass defensed...Reached 78 stops after nine games, only nine less than his total for all of 2009.
- ▶at Minnesota (11/21): Turned in an excellent all-around performance, tying for the team-lead in stops with eight (seven solo), recording two tackles for a loss, notching a pair of QB hits and recovering a fumble...Dropped RB Adrian Peterson for a 2-yard loss in the first quarter in a game where the Pro Bowler was held to 72 rushing yards...Recovered a fumble by RB Toby Gerhart early in the second quarter, which was forced by CB Charles Woodson.

32 Brandon Jackson, RB, 4th Year, Nebraska

While drawing high marks throughout his career for his ability to take on incoming blockers in pass protection and weave through traffic after catching screen passes, has taken on the lead role in the backfield this season after the injury to starting RB Ryan Grant in Week 1...After 10 games, has a team-leading 488 rushing yards on 122 carries (4.0 avg.), has added 29 catches for a career-high 231 yards and has scored four TDs...Also leads the team in yards from scrimmage with 719, which ranks 16th in the NFC... Leads the team in first downs with 33 (18 rushing, 15 receiving), which is tied for 16th in the NFC...Has started eight games, entering in reserve in the opener and at Chicago, Sept. 27...Had a 71-yard burst at Washington, the longest rush of his career.

- ▶at Philadelphia (9/12): Stepped up after Grant's injury in the first half with a team-high 63 yards on 18 carries, with all but five yards coming after the starter departed in the second quarter...Added a pair of catches for 12 yards...Had a long rush of 18 yards...On the Packers' second TD drive of the third quarter, had three-straight rushes for 19 yards, setting up a 32-yard TD strike to Jennings on a four-play, 51-yard scoring drive that put Green Bay ahead, 27-10...Did the dirty work in the second half, with 14 carries for a hard-earned 54 yards. It was his first game with 50 or more rushing yards since recording 80 vs. Carolina on 11 carries (11/30/08).
- ▶vs. Buffalo (9/19): Started first game since 9/23/07 vs. San Diego the third contest of his rookie season and had 29 yards on 11 carries and a 10-yard reception...It was the fourth game he opened in his four-year career...Churned for a 1-yard TD late in the first quarter to cap an 11-play, 72-yard drive.
- ►at Chicago (9/27): Recorded 12 yards on seven carries and added four catches for 27 yards.
- ▶vs. Detroit (10/3): Posted nine carries for 33 yards (3.7 avg.), including a long of 14, and a catch for 1 yard...Had five carries for 20 yards in the first half, and rushed for 17 yards on the Packers' TD drive on the opening possession.
- ▶at Washington (10/10): Turned in his finest performance of the season in terms of statistical output, rushing for a career-best 115 yards on 10 carries and leading the team with five catches for 25 yards...It was his first 100-yard game since rushing for 113 vs. Detroit, 12/30/07, and the second time in his career that he reached the milestone...His 140 total yards were also a career best...Shook loose for a 71-yard burst on the first play of the Packers' second possession, the longest rush of his career. Four plays later the club would take a 7-0 lead on a TD pass...Turned a short catch into 12 yards and had a 15-yard carry on the Packers' opening possession of the second half, leading to a FG.
- ▶vs. Miami (10/17): Started at RB and rushed for 53 yards on 12 carries (4.4 avg.) and had 29 yards on three receptions...Put together his first back-to-back games with over 50 yards rushing of his career...Did some fine running in the first half with 32 yards on six carries. On a second-quarter march, went around left end on two sweeps for a combined total of 23

yards, and took a short pass 8 yards before being pushed out of bounds before the drive stalled several plays later...Had a 19-yard gain off a short pass in the fourth quarter before being tackled at the Miami 19, a key play on a march that set up K Mason Crosby's 26-yard FG. The kick tied the score at 13.

- ▶vs. Minnesota (10/24): Started and paced the team in rushing with 58 yards on 13 carries and added three receptions for 46 yards...Praised by Coach Mike McCarthy, calling the performance the best game he had seen the RB play...Picked up tough yards throughout the game on both handoffs and short catches, and also shook loose for his longest reception of the season off a screen pass...With 104 yards, reached triple digits in yards from scrimmage for the second time in 2010...Had his long run of the game, a 14-yard carry, on his second attempt, but the drive would be undone several plays later by an INT...Capped the next march with a 1-yard TD over right guard with 5:11 remaining in the first quarter, giving Green Bay a 7-0 lead...Had a season-long catch-and-run for 36 yards on the following drive in the first quarter, a burst down to the Minnesota 11 that set up a 9-yard TD grab by TE Andrew Quarless. The TD catch put the Packers ahead, 14-7, early in the second quarter.
- ▶at New York Jets (10/31): Provided the hard-fought yardage in a defensive struggle, rushing for 55 yards on 15 carries and catching two passes for 17 yards...Shook free for a 27-yard gain on a draw near the end of the first half, the longest run for either team of the game...On the Packers' first scoring drive of the fourth quarter, started the march with a 13-yard burst off a short screen for a first down, a drive that would eventually lead to a 41-yard FG by Crosby and a 6-0 lead.
- ▶vs. Dallas (11/7): Had another solid outing, rushing for 42 yards on 13 carries with a TD and hauling in four passes for 26 yards and another TD... Capped the first scoring drive with a 9-yard TD off a screen early in the second quarter, avoiding a tackle by LB Sean Lee with a sudden move through traffic. March was set up by an INT by rookie CB Sam Shields at the Green Bay 37...Increased the lead to 14-0 with a 2-yard TD run on the next possession, a scoring rush that was set up by a pair of long receptions by WR James Jones...Recorded three carries for 23 yards in a second-half drive that resulted in a 26-yard FG by Crosby with 13:12 remaining in the game. The FG gave Green Bay a 38-7 lead.
- ▶at Minnesota (11/21): Started at RB and had 28 yards on 14 carries and four receptions for 38 yards...On the final drive of the first half, had gains of 7 and 15 yards off short passes to help set up a 3-yard TD grab by Jones, pushing the Packers ahead, 17-3 at halftime.

77 Cullen Jenkins, DE, 7th Year, Central Michigan

Strong and steady presence at RDE is one of the club's top pass rushers and a consistent force against the run...Despite playing with a heavily wrapped broken left hand since early in the opening contest much of the season, has four sacks, 23 stops (15 solo), three tackles for a loss, 13 QB hits and four QB pressures, though he did not play because of a lower leg injury suffered in pregame warm-ups vs. Minnesota, Oct. 24...Recorded a sack in each of the first four contests, a career-long streak...Emerged as key performer on defense last season, when he had 50 tackles, added 4.5 sacks, ranked second on the team with a career-high three forced fumbles, and recorded his first career INT.

- ▶at Philadelphia (9/12): Turned in an inspired performance, after breaking his left hand in the second quarter, returned with it heavily casted and wrapped, and posted a sack and two QB hits...Impact went beyond stat line, as Jenkins battled through heavy playing time without the use of his left hand when DE Justin Harrell was sidelined with a season-ending knee injury early in the contest.
- ▶vs. Buffalo (9/19): Started despite a broken left hand and appeared in 34 plays, tying for the lead among defensive linemen with five tackles (three solo), adding a sack, a tackle for a loss and two QB hits...Played with a black, football-sized wrap around his broken hand to protect the break...A key part of a relentless pass rush that helped hold the Bills to only 62 net yards passing...Drilled QB Trent Edwards for a 7-yard loss in the first quarter. The sack pushed Buffalo back to its own 29, and a punt two plays later led to an 11-play, 72-yard TD drive for the Packers. The TD gave Green Bay a 13-0 lead...60th start of his NFL career.

- ▶at Chicago (9/27): Recorded two tackles, a sack and a QB pressure...Sack of QB Jay Cutler marked the first time in his career he had a full sack in three straight contests...The 7-yard sack in the second quarter, the 25th of his career, moved him into 11th in club history, past Sean Jones (24.5, 1994-96)...Played in 85th game of his NFL career, all since making the Packers roster in 2004 as a free agent.
- ▶vs. Detroit (10/3): Recorded a sack for the fourth straight game, a careerlong streak. It was the 26th sack of his career, tying Santana Dotson for ninth in team history...Added three tackles, a tackle for a loss and a pair of QB hits...Sacked QB Shaun Hill for a 10-yard loss late in the second quarter.
- ▶at Washington (10/10): Teamed with NT B.J. Raji and DE Mike Neal to carry the load along the defensive front after DE Ryan Pickett went down with an ankle injury on the Redskins' second play from scrimmage, with all three getting heavy playing time...Posted two tackles and four QB hits...Part of a defensive effort that allowed only 51 yards rushing on 21 carries and put heavy pressure on QB Donovan McNabb.
- ▶vs. Miami (10/17): Forced again to do yeoman's duty because of injuries across the defensive front. With Pickett and Neal inactive, participated in 69 plays and had a pair of tackles and a QB hit while often taking on Pro Bowl T Jake Long...Put a big hit on QB Chad Henne as the passer released the ball on a deep throw with 2:00 remaining in the first half, forcing an incompletion.
- ►vs. Minnesota (10/24): Suffered a lower leg injury while warming up on his own before the game...Dressed, but did not play.
- ►at New York Jets (10/31): Despite still feeling the effects of the calf injury that kept him sidelined the week before, returned to the lineup as a starter and was a consistent part of the rotation...Participated in 35 plays and had three tackles (two solo) and a QB hit.
- ▶vs. Dallas (11/7): Led the defensive front with four tackles (two solo) and added a tackle for a loss...Participated in 31 plays...Teamed with CB Charles Woodson to stuff RB Marion Barber for a 1-yard loss in the fourth quarter...Part of a defensive effort that held Dallas to just 39 rushing yards on 14 carries, with a long rush of 9 yards.
- ▶at Minnesota (11/21): Started at RDE and had one tackle.

85 Greg Jennings, WR, 5th Year, Western Michigan

After 10 contests, the polished WR has shaken off a sluggish start and now leads the team with 46 catches for 703 yards and nine TDs...Has hauled in 32 passes for 520 yards and six TDs over the last five contests...At 24, has the longest active streak for consecutive games with a reception on the club...TD total is tied for second in the NFC, and ranks eighth in yardage...Ranks first in the NFC in yards per catch (15.3) among players with 45 catches or more...Has 11 catches for 195 yards (17.7 avg.) on third down, and 32 of his grabs have gone for a first down...Six of his catches in 2010 have been of 25 yards or more, including a career-long 86-yard TD vs. Miami, Oct. 17...In 69 career regular-season games, has 46 receptions of 25 yards or more...Set a career-high with three TD receptions at Minnesota, Nov. 21...Had 82 yards at the Eagles in the opener, pushing him past the 4,000-yard milestone and making him only the 12th player in club history to reach the total...Played in all 16 games with 13 starts in 2009 and led the team with 1,113 yards on 68 catches (16.4 avg.)

- ▶at Philadelphia (9/12): Led the team with five catches for 82 yards, including a 32-yard TD and a 16-yard, one-handed grab in the middle of the field during the second quarter that he ranked among the best of his career... Three catches were for 15 yards or more...Played in the 60th game of his career, all with the Packers, and posted the 25th contest with 80 or more receiving yards.
- ▶vs. Buffalo (9/19): Started and had three catches for 36 yards, including a 21-yard grab...After a short catch that lost 2 yards in the first half, the big-play threat made the most of his two receptions in the final two quarters...His 17-yard catch in the third quarter set up a TD march...Two of his catches were for 15 yards or more.
- ►at Chicago (9/27): Hauled in two catches for 18 yards, including a 7-yard TD reception to cap the Packers' opening drive...The TD catch was the 30th of his NFL career.
- ▶vs. Detroit (10/3): Had two grabs for 25 yards, including a 17-yard TD

where he beat the CB on one-on-one coverage on an outside route.

►at Washington (10/10): Had two catches for 22 yards, including a 14-yard grab in the third quarter that moved the chains for a first down.

▶vs. Miami (10/17): Finished with six catches for 133 yards, his highest yardage total since a 167-yard day at Detroit (9/14/08). It was his 15th career 100-yard day and his first of 2010....Hauled in a career-long 86-yard TD in the first quarter, topping his previous career-long catch, an 83-yard TD last season at Pittsburgh (12/20/09). The completion was also the longest of QB Aaron Rodgers' career. The TD was set up by an INT by CB Tramon Williams at the Green Bay 14, ending a 38-yard Miami drive. The 86-yard pass was the Packers' first play following the turnover...Early in the fourth quarter, caught passes of 11, 2 and 5 yards on a 12-play, 66-yard drive that tied the game at 13 on a 26-yard FG by K Mason Crosby...Later in the quarter, had a 20-yard reception on 4th-and-7, weaving his way through traffic after a short pass to the Miami 9. It was the key play on a 12-play, 69-yard drive that led to the game-tying TD on a Rodgers sneak with 13 seconds remaining. The TD sent the game into OT at 20-20.

▶vs. Minnesota (10/24): Posted a team-high six catches for 74 yards and a TD (12.3 avg.)...Had two catches of over 15 yards in the game, including a 24-yard grab in the first quarter that was the opening play of a four-play, 64-yard drive that gave the Packers a 7-0 lead after a 1-yard TD burst by Jackson...Hauled in a 14-yard TD in the third quarter on a crossing route, pushing the Packers ahead, 21-17. The TD capped a five-play, 41-yard drive after an INT by LB A.J. Hawk at the Green Bay 38, followed by a 21-yard return...Speedster also threw a key block on a defender to help spring Jackson for a 36-yard gain off a screen pass in the first quarter.

▶at New York Jets (10/31): Led the team in receiving with six receptions for 81 yards...Set up the first FG with a 30-yard catch on the opening drive... Moved the chains for first downs on five of his grabs...Six catches moved him into 13th in team record books in catches at 278, past WR Carroll Dale (275, 1965-72).

▶vs. Dallas (11/7): Continued his streak of big games, with seven receptions for 80 yards and a TD, an 8-yard grab on a post pattern late in the second quarter that pushed the Packers ahead, 21-0...Marked third straight game with a TD grab, a career first...Was targeted seven times by Rodgers and caught each pass...Set up TD grab with a 33-yard reception, streaking down the left sideline past CB Mike Jenkins, with a perfectly thrown pass falling into his arms...Went over the 4,500-yard career yardage milestone, ending the contest with 4,508.

▶at Minnesota (11/21): Had seven receptions for 152 yards and a careerhigh three TDs...Joined WRs Antonio Freeman and Javon Walker as the only players in club history to have at least seven catches, 150 receiving yards and three TDs in the same contest...TD grabs were of 11, 46 and 22 yards...Became the first Packer to post three TD receptions in a game since Walker at Indianapolis, 9/26/04...Was the second-highest yardage output of his career, trailing only the 167 yards he posted at Detroit, 9/14/08...Made a juggling catch and run for a 47-yard gain in the second quarter. On third-and-9 from the Green Bay 23, hauled in a long pass on the sideline over CB Chris Cook, then cut across the middle of the field for 10 yards more. The play set up a 42-yard FG by Crosby...Had an 11-yard scoring grab for the Packers' first TD with 5:14 remaining in the second quarter, with Rodgers scrambling to his left before throwing the strike to the left part of the end zone. TD was set up by a 39-yard reception by Jones two plays before...Capped the opening drive of the second half with a 46-yard TD catch-and-run, twisting around CB Asher Allen's coverage on a comeback route and then accelerating past S Madieu Williams untouched before jogging the last 10 yards to the end zone...Hauled in his third TD on a 22-yard route down the left sideline with 9:42 remaining in the contest.

Streaks & Milestones

- In 2009, became the fifth player in team history to post back-to-back 1,000-yard receiving seasons, joining WRs James Lofton, Sterling Sharpe, Antonio Freeman, and Donald Driver.
- In the opener at Philadelphia, Sept. 12, surpassed the 4,000-yard milestone on a 32-yard TD grab in the third quarter. He currently has 4,660 yards on 292 receptions (16.0 avg.). Ranks 10th in team record books in yardage, and 13th in club history in receptions
- Of his 37 career TD catches, 15 have been at least 40 yards in length.

45 Quinn Johnson, FB, 2nd Year, Louisiana State

Physical blocker who has started the first three games of his career in 2010 (Weeks 2-3, 11)...At 263 pounds, brings strength as a blocker, particularly in short-yardage and goal line situations...Played in nine games as a rookie in 2009, seeing time at FB and on special teams.

▶at Philadelphia (9/12): Inactive.

▶vs. Buffalo (9/19): Started the first game of his NFL career, and appeared in the 10th...Had a career-long catch for 11 yards, moving the chains for a first down on the opening drive.

▶at Chicago (9/27): Started at FB for the second straight game...Blocked for rushing attack that averaged 4.2 yards per attempt, and the Packers didn't allow a sack.

▶vs. Detroit (10/3): Inactive (glute).

▶at Washington (10/10): Inactive (glute).

▶vs. Miami (10/17): Returned to the lineup and played on special teams and offense...Had a solid day on special teams, including partially blocking a second-quarter punt, leading to a 29-yarder by P Brandon Fields. Also had one tackle.

►Minnesota (10/24): Inactive.

▶at New York Jets (10/31): Inactive.

▶vs. Dallas (11/7): Played on offense and special teams...Saw extended action in the second half as a lead blocker, opening holes on a methodical, third-quarter drive that led to a Mason Crosby FG early in the fourth quarter that gave the Packers a 38-7 lead.

▶at Minnesota (11/21): Started at FB with Korey Hall sidelined (back) and played on special teams...Had a tackle on kickoff coverage, dropping WR Percy Harvin at the Minnesota 22 after a 20-yard return.

59 Brad Jones, LB, 2nd Year, Colorado

Suffered a shoulder injury vs. Minnesota, Oct. 24, and placed on injured reserve, Oct. 29...The 2009 seventh-round draft pick has been a valuable addition to the defense during his career, both as a starter and as a top reserve...Has started 12 of 20 career games, including five contests this season at ROLB...Inactive in Week 3 with a knee injury..In seven contests, posted 37 tackles (20 solo), while having been inactive for one game m and playing only 16 plays on defense against Detroit after returning to action following a knee injury...Played LOLB last season but had exchanged sides with Clay Matthews...Started seven games as a rookie, posting 31 stops, four sacks and 11 QB hits...Held out of the last three preseason games because of a sprained right shoulder, and played the first few regular-season contests with a brace.

▶at Philadelphia (9/12): Started at ROLB, playing with a harness on his right shoulder...Still was on the field for 57 plays and notched five tackles (four solo)...Also had a QB hit and a pressure.

►vs. Buffalo (9/19): Started, and continued to play with a braced shoulder... Tied for second on the team with nine stops (four solo)...Injured his knee in the first half, but did return...Part of a defensive effort that held the Bills to 186 total yards.

▶at Chicago (9/27): Inactive (knee).

▶vs. Detroit (10/3): Played sparingly on defense after returning from injury, and recorded one tackle.

▶at Washington (10/10): Started at ROLB and had six stops (three solo), four QB hits and a pressure...Stuffed RB Ryan Torain for no gain in the third quarter, and part of a defense that held the Redskins to 51 rushing yards on 21 carries.

▶vs. Miami (10/17): Started and played more than any other OLB with Matthews inactive and Brady Poppinga sidelined in the first half with a knee injury...Finished with six tackles (three solo), including two for a loss... Drilled RB Ronnie Brown 5 yards behind the line of scrimmage on third-and-2 to force a punt on the first play of the second quarter...Caught WR Brian Hartline from behind for a 3-yard loss at the Green Bay 27, helping a drive stall and forcing a FG on the opening drive on the third quarter... Added a tackle on special teams.

▶vs. Minnesota (10/24): Started at ROLB and had a career-high 10 tackles (six solo), a QB hit and a pressure...Put a big hit on Brett Favre from behind in the third quarter just as the QB threw, with the heavy pressure helping force an INT by LB A.J. Hawk. The INT, on third-and-4 at midfield, set up a

14-yard TD pass from QB Aaron Rodgers to WR Greg Jennings five plays later, giving Green Bay the go-ahead score at 21-17...The 20th game of his NFL career.

89 James Jones, WR, 4th Year, San Jose State

Big target is an integral part of the offensive attack and continues to emerge as one of the club's top playmakers...After 10 games, ranks third on the team with 30 catches, and second on the club with 458 yards... Has three TD receptions...Average of 15.3 yards per reception is tied for first on the club with WR Greg Jennings...Has six catches of 25 yards or more in 2010, and 23 of his grabs have gone for a first down...In career has five 100-yard performances, including 107 vs. Minnesota, Oct. 24, and 123 yards vs. Dallas, Nov. 7...Has two TD receptions of 70+ yards in his career: a 74-yard scoring grab last season at Tampa Bay and a 79-yard TD at Denver as a rookie...Played in all 16 games in 2009 and had 32 catches for 440 yards, with a career-best five TD grabs.

- ▶at Philadelphia (9/12): Had two catches for 10 yards, both in first half.
- ▶vs. Buffalo (9/19): Hauled in three passes for 32 yards, including a 30-yard TD that was his longest scoring grab since his 74-yarder at Tampa Bay, 11/8/09...Ran beneath a high lofted pass on the right sideline for the TD, the ninth of his career.
- ▶at Chicago (9/27): Had five catches for 55 yards...18-yard grab on the opening drive was his longest of the game and set up the Packers' first TD, a 7-yard scoring grab by Jennings on the following play for a 7-0 lead...The 10th game of his 45 played with 50 or more yards receiving, including a trio of 100-yard performances...A 14-yard catch for a first down in the final quarter advanced a drive that led to QB Aaron Rodgers' TD run...Picked up 12 yards on a sideline grab with just over two minutes remaining, but fumbled at the Green Bay 46.
- ▶vs. Detroit (10/3): Posted one catch for 15 yards.
- ▶at Washington (10/10): Hauled in four catches for a team-leading 65 yards...Had a 35-yard catch down the left sideline over S LaRon Landry in the first quarter, his second catch of 30 yards or more in 2010
- ▶vs. Miami (10/17): Did not have a reception.
- ▶vs. Minnesota (10/24): Bounced back with a big performance, catching four passes for a team-high 107 yards (26.8 avg.)...Had the key play on the Packers' first TD drive, hauling in a short pass and going 45 yards before being pushed out of bounds at the Minnesota 1. RB Brandon Jackson would score on a short burst on the next play to give the Packers a 7-0 lead...Had a 32-yard reception on Green Bay's next play from scrimmage, opening a five-play, 79-yard drive that would push the Packers ahead, 14-7...Contributed again on a TD drive in the third quarter with a 17-yard catch across the middle for a first down to the Minnesota 17, on a march set up by LB A.J. Hawk's INT. Two plays later, Jennings would haul in a 14-yard TD to put the Packers ahead, 21-17.
- ▶at New York Jets (10/31): Did not have a reception.
- ▶vs. Dallas (11/7): Caught fire again on a nationally televised game just as two weeks before vs. the Vikings, hauling in a career-best eight receptions for 123 yards and a TD, a 10-yard score for a commanding 35-7 lead... Recorded his second 100-yard performance in three weeks and fifth of his career...Set up the Packers' second TD, a 2-yard run by Jackson, on consecutive receptions for 22 and 31 yards in the second quarter...The 31-yarder was a fade route over CB Terence Newman, who was called for illegal contact on the play...Had a 14-yard grab on the drive he capped with the TD catch.
- ▶at Minnesota (11/21): Had three catches for 51 yards (17.0 avg.) and a TD... Hauled in a 39-yard pass in the second quarter, the key play on an eight-play, 80-yard drive that put the Packers ahead, 10-3. The catch, caught in stride down the right sideline, moved Green Bay from midfield to the Minnesota 11. Two plays later Rodgers found Jennings on an 11-yard TD pass...Put Packers ahead, 17-3, with five seconds remaining in the first half on a 3-yard fade route for a TD. Hauled the pass in with only his right hand and got both feet in bounds inside the right corner of the end zone.

30 John Kuhn, RB, 5th Year, Shippensburg

Versatile veteran who plays both FB and RB, and has seen more action at RB with Ryan Grant out for the season since Week 1 with an ankle injury...

Has emerged as one of the Packers' primary threats out of the backfield, particularly in short-yardage situations...Ranks second on the team with 62 carries for 225 yards (3.6 avg.), including a long of 18 – all career highs... Has added six catches for 37 yards...Has played in every contest in 2010, with one start...Played in 14 games in 2009, with six starts, and recorded 11 tackles on special teams.

- ►at Philadelphia (9/12): Had a pair of rushes for 15 yards (7.5 avg.), including a 12-yard burst while running over a pair of Eagles defenders and scored on an easy 3-yard run two plays later...First rushing TD since a 1-yard plunge at St. Louis, (9/27/09).
- ▶vs. Buffalo (9/19): Led team with 36 yards on nine carries...Had a 12-yard run in the fourth quarter.
- ▶at Chicago (9/27): Started at RB for the first time in his career, and rushed for 31 yards on six carries and caught two passes for 20 yards...Had both receptions for 20 yards and two rushes for 8 yards on the Packers' march for a field goal in the second quarter...Had a career-long 18-yard burst in the fourth quarter, setting up a TD run by QB Aaron Rodgers. His previous long with the Packers was 12, reached in each of the first two contests this season. Had a 16-yard rush on his first career carry in 2006 with the Steelers
- ▶vs. Detroit (10/3): Rushed for 39 yards on nine carries (4.3 avg.)...Showed strong inside running on the final possession of the contest, as the Packers ran the final 6:32 off the clock. Ran for 34 yards on seven carries during the march, picking up three first downs in the process.
- ▶at Washington (10/10): Recorded three rushes for 12 yards and had a pair of receptions for 5 yards...In the first quarter, slammed into the line for 5 yards and a first down, and on the next play caught a shovel pass for a 4-yard gain to move the ball to the Redskins 1. Two downs later the Packers would score their lone TD of the game.
- ▶vs. Miami (10/17): Finished with five carries for 9 yards, with a long of 5 and had a reception that was stopped for no gain...Long rush came in the first quarter, when he had a 5-yard run on the club's second possession... The designated short-yardage back was stacked up for no gain twice at the Miami 1 late in the contest, leading to Rodgers' sneak that tied the score at 20 and sent the game into OT.
- ▶vs. Minnesota (10/24): Played both RB and FB...Had 12 yards on seven carries, working primarily in short-yardage situations...Plowed for a first down late in the third quarter, converting a third-and-3...Converted a fourth-and-1 on the first play of the final quarter, keeping a drive alive that would eventually stall at the Minnesota 34 with 12:14 remaining...Went 1-for-2 on fourth-and-1 conversions.
- ►at New York Jets (10/31): Had eight carries for 21 yards, with a long of 6... Rumbled for a first down on a 4-yard carry in the third quarter.
- ▶vs. Dallas (11/7): Turned in his biggest day in several weeks, leading the team with a career-high 50 yards on 13 carries, with a long of 17... Pounded out yardage throughout the contest, but particularly effective in the first half, when he had 33 yards on seven attempts...Added two catches for 12 yards, with a long of 8.
- ▶at Minnesota (11/21): Played on offense and special teams, the 65th game of his NFL career...Played more FB than in recent weeks with Korey Hall inactive (back)...Had an 8-yard kickoff return on a short kick.

70 T.J. Lang, T/G, 2nd Year, Eastern Michigan

Young offensive lineman is a reserve at both RG and RT, and has played in the last four games, primarily on special teams but also appearing on defense as an extra lineman...Saw action in all 16 games as a rookie in 2009, making three starts between the two tackle positions...Participated in training camp after undergoing wrist surgery in April and missing most of the offseason program.

- ▶at Philadelphia (9/12) vs. Detroit (10/3): Inactive.
- ▶at Washington (10/10): Played on special teams.
- ▶vs. Miami (10/17): Played on special teams and also saw action on defense in short-yardage situations.
- ▶vs. Minnesota (10/24): Played on special teams and again on defense on a front depleted by injuries...Participated in four plays on defense, and was credited with one assisted tackle.

- ▶at New York Jets (10/31): With little depth on the defensive line, again called upon to lend a hand in short-yardage situations, as the Jets rushed for their second-lowest output of 2010...Also played on special teams.
- ▶vs. Dallas (11/7): Saw his most extended playing time of the season on offense as the Packers had pulled out to a 45-7 lead, playing the last eight minutes at LT in relief of Chad Clifton.
- ▶at Minnesota (11/21): Played on special teams and on offense at LT in the fourth quarter.

86 Donald Lee, TE, 8th Year, Mississippi State

Veteran the most experienced member of a three-man rotation at tight end that includes rookie Andrew Quarless and first-year pro Tom Crabtree... Suffered a chest sprain at Washington, Oct. 17, and while initially expected to miss at least a couple of games, returned the following week vs. Miami in a limited role and hasn't missed any time since...In 2010 has also seen an increased role on special teams...After 10 games, has three tackles on special teams and eight catches for 68 yards and a TD...Played in all 16 games with 10 starts in 2009, ranking fourth on the team with 37 receptions for 260 yards and a TD.

- ►at Philadelphia (9/12): Served as a reserve at TE and on special teams. ►Buffalo (9/19): Played as a reserve on offense and on special teams...Had one catch that lost a yard and a pair of tackles on coverage units.
- ▶at Chicago (9/27): Played on special teams and saw extended action on offense when starter Jermichael Finley was sidelined with muscle cramps...Played in his 80th game with the Packers.
- ▶vs. Detroit (10/3): Made a key 15-yard grab on the final drive, moving the chains at the two-minute warning...Also played on special teams, recording one tackle on the punt coverage unit.
- ▶at Washington (10/10): Started as the club opened in the two-TE formation and had two grabs for 22 yards, including a 5-yard TD in the first quarter to give the Packers a 7-0 lead. TD grab was his last play of the game...TD was the 15th since joining the Packers in 2005 and 16th of his eight-year career...Also had a 17-yard catch on the game's second play, but fumbled and it was recovered by S Kareem Moore. He was hit while making the reception, suffering the injury that would force him from the game after making the TD grab to cap the following drive.
- ▶vs. Miami (10/17): Played but was extremely limited as an emergency TE... Also blocked on special teams for FGs and PATs.
- ▶vs. Minnesota (10/24): Started the 60th game of his NFL career and 45th contest with the Packers...Had two catches for 27 yards, including a 16-yard grab on the Packers' second play from scrimmage, leaping into the arms of two defenders after the catch for a first down.
- ►at New York Jets (10/31): Started and had one catch for 5 yards...Also played on special teams.
- ▶vs. Dallas (11/7): Started at TE and contributed on special teams.
- ▶at Minnesota (11/21): Had one catch for no gain.

22 Pat Lee, CB, 3rd Year, Auburn

Young defender provides depth in the secondary and is a contributor on special teams...Has also seen time at kick returner, and for the season has returned 11 kickoffs with a 19.8 avg. (218 total yards), with a long of 30, though CB Sam Shields has taken over those duties in recent weeks... Suffered an ankle injury at New York, Oct. 31...Has also posted seven special teams tackles in 2010...Returned to regular-season action this year after a lengthy rehabilitation, spending 2009 on injured reserve from a knee injury he suffered in the preseason finale, and first enduring a knee injury Nov. 24, 2008.

- ▶at Philadelphia (9/12): Saw action on special teams, and as an outside 'gunner' helped contain standout WR DeSean Jackson, holding him to 14 yards on two punt returns.
- ▶Buffalo (9/19): Played on special teams.
- ▶at Chicago (9/27): Inactive.
- ▶vs. Detroit (10/3): Played on special teams.
- ▶at Washington (10/10): With several members of the secondary injured, saw extensive action on defense, recording three tackles while participating in 57 plays...Returned a pair of kickoffs for 33 yards (16.5 avg.), with a long of 26. Took the opening kickoff 7 yards, but did not handle the return

duties again until the opening kickoff of OT...Also had a special teams stop on kickoff coverage.

- ▶vs. Miami (10/17): Served as the primary kickoff returner, taking back four kicks for 81 yards (20.3)...Had a 28-yard return in the fourth quarter to the Green Bay 31, a starting point that led to the 12-play, 69-yard drive for a TD in 5:07 that was capped by QB Aaron Rodgers' 1-yard sneak with 13 seconds remaining...Also had three special teams stops.
- ►Minnesota (10/24): Took sole possession of kickoff return duties, with five for 104 yards (20.8 avg.)...Had a 30-yard return in the second quarter, a career long...Added one tackle on kick coverage.
- ▶at New York Jets (10/31): Suffered an ankle injury in the first half, X-rays were negative but did not return...Had one tackle on special teams.
- ▶vs. Dallas (11/7): Inactive (ankle).
- ▶at Minnesota (11/21): Had one tackle on special teams...Suffered a leg injury in the second half but returned to action.

29 Derrick Martin, S, 5th Year, Wyoming

Suffered a knee injury at Washington, Oct. 10, that was termed a significant sprain by head coach Mike McCarthy and was placed on injured reserve, Oct. 13...A top special teams performer prior to the injury who also provided depth at FS behind two-time Pro Bowl pick Nick Collins... Through the first five games, ranked among the leaders on special teams with six tackles on the coverage units and had an INT with a 15-yard return...Acquired by the Packers via trade with Baltimore in exchange for OL Tony Moll on the eve of the 2009 season...Appeared in 14 games with one start in 2009 and posted a career-high 21 special teams tackles, the second-highest total on the team.

- ►at Philadelphia (9/12): Played primarily on special teams, posting one stop. Praised by special teams coaches for his blocking on the kickoff return teams, which helped spring WR Jordy Nelson for a huge day.
- ▶Buffalo (9/19): Had one tackle on special teams.
- ▶at Chicago (9/27): Entered the game while FS Nick Collins nursed a knee injury and had an INT in the end zone in the first quarter to end a Chicago scoring opportunity...Returned it from 5 yards deep to the Green Bay 10. INT was the third of his career and first with the Packers...Added two tackles on special teams.
- ▶vs. Detroit (10/3): Saw extensive action on defense after the injury to Morgan Burnett and had two tackles (one solo)...Took over with the No. 1 defense when Burnett departed...Also had a team-high two stops on special teams.
- ▶at Washington (10/10): Played on special teams, and credited with a pair of key blocks on the punt return units...Suffered a sprained knee late in the contest.

8 Tim Masthay, P, 1st Year, Kentucky

After an outstanding day at New York, where Coach Mike McCarthy credited the first-year pro with the best punting performance he had witnessed, has followed with two more solid games...Named NFC Special Teams Player of the Week for his efforts at the Jets, Oct. 31...After 10 contests, is averaging 43.2 yards on 41 punts, with a net of 36.5 and a long of 58...Has dropped 14 punts inside the 20, including nine in the last three contests... Climbing the NFC punting charts after a slow start, now ranking 10th in the conference in average...Originally signed with the Indianapolis Colts as an undrafted free agent but was released Aug. 11, 2009, before appearing in any preseason games...Sat out entire 2009 season but signed with Green Bay on Jan. 14, 2010, and won a fierce training camp duel to win the punting duties.

- ►at Philadelphia (9/12): Had four punts for an average 41.5 and a net of 38.0, with a long of 48...Efforts helped contain DeSean Jackson, who had a mere 14 yards on a pair of returns.
- ▶vs. Buffalo (9/19): Averaged 40.3 yards on three punts, with a net of 33.7 and a long of 45.
- ▶at Chicago (9/27): Had three punts for an average 50.0, but day spoiled by 62-yard punt return for a TD by WR Devin Hester that contributed heavily to 19.0 net average...TD return came on a 57-yard punt...Made a tackle on a 28-yard return by Hester in the second quarter after a 35-yard punt.
- ▶vs. Detroit (10/3): Averaged 41.0 yards on three punts, with a long of 52...

Recorded net average of 36.0...Dropped one punt inside the 20, a fair catch in the second quarter to the Detroit 11.

- ▶at Washington (10/10): Averaged 47.3 yards on six punts, with a net of 36.2...Dropped one punt inside the 20 and had a long of 57.
- ▶vs. Miami (10/17): Finished with five punts for a 38.0 avg., dropping two inside the 20...Had a long of 42 that trickled out of bounds at the Miami 9 in the second quarter...Also pinned the Dolphins deep in their territory with a 31-yard punt to the Miami 12 on their next possession.
- ▶vs. Minnesota (10/24): Punted twice for a 45.0 average, putting one inside the 20...Had a long of 51 and a net of 38.5.
- ▶at New York Jets (10/31): Averaged 44.0 yards on a career-high eight punts, with a net of 41.5...Work was a huge factor in the victory. Dropped five punts inside the 20 on a blustery afternoon in the low-scoring contest while repeatedly kicking out of his own territory. The total is the most for a Green Bay punter since David Beverly also had five vs. Chicago, 10/28/78... In the first quarter tilted the field in the Packers' favor with net punts of 55, 48 and 51 yards...Punts a key factor in holding New York S Jim Leonhard, who entered the game with a 12.3 avg., to one return for for no gain and a pair of fair catches...The last time the Packers allowed zero punt return yardage on eight punts was vs. Tampa Bay, 11/16/03...Also pinned Jets at the New York 23 with less than 4 minutes remaining in contest...Presented with game ball by coaching staff...Earned NFC Special Teams Player of the Week
- ▶vs. Dallas (11/7): Had two punts for an average 49.5 yards, with a careerhigh net of 47.5...Dropped both inside the 20.
- ▶at Minnesota (11/21): Averaged 39.2 yards on five punts, including dropping two inside the 20...Forced the Vikings into three fair catches and one return for 5 yards.

52 Clay Matthews, LB, 2nd Year, Southern California

Has emerged as one of the NFL's most feared pass rushers in his second season...Moved to LOLB after playing on the opposite side as a rookie, but is a threat to rush from either side during games...Leads the NFL in sacks with 11.5 after 10 games, despite being placed on the inactive list vs. Miami with an injured hamstring, originally suffered in the third quarter at Washington, Oct. 10...Is first Packers player to post double-digit sack totals in his first two seasons since the stat began being kept in 1982... Has also posted 52 tackles (35 solo), three passes defensed, an INT with a TD return and a forced fumble...Returned an INT 62 yards for a TD vs. Dallas, Nov. 7, his first NFL INT...Honored as NFC Defensive Player of the Month for September...Despite missing the majority of the preseason and training camp, opened 2010 with a career-high three sacks at Philadelphia and equaled the feat the following week vs. Buffalo...Earned NFC Defensive Player of the Week for his efforts vs. the Bills, Sept. 19, and vs. the Cowboys, Nov. 7...With six in the first two contests, set a team record for most sacks over the first two games of the season...Voted to the mid-season All-Pro teams of Sports Illustrated (Peter King), The Dallas Morning News, and Pro Football Weekly...In 2009, became the first Packers rookie to be named to the Pro Bowl since WR James Lofton earned the honor in 1978 after leading the club with 10 sacks - the most by a rookie in franchise history – while starting 13 of 16 games.

- ▶at Philadelphia (9/12): Led the team with a career-high three sacks and nine tackles (eight solo) and added four QB hits, a forced fumble and a pass defense in his first game at LOLB...Dropped Eagles QB Kevin Kolb for an 8-yard loss on Philadelphia's third play from scrimmage, ending the drive...Caused a fumble by Kolb at the line of scrimmage that rolled out of bounds in the second quarter, a tackle that knocked the QB out of the game and was credited as a sack...On the Eagles' final drive, during the last three plays sacked QB Michael Vick for a 3-yard loss and then caught the elusive QB by the legs as part of a swarm by the Packers defense on 4th-and-1 at the Green Bay 42, ending a potential scoring threat...Awarded a game ball by the coaching staff for his efforts...Contest was his first game action since sustaining an injury to his left hamstring in the Family Night Scrimmage (Aug. 7).
- ▶vs. Buffalo (9/19): Had another stellar performance with three sacks, nine tackles, a tackle for a loss and a QB hit and was named NFC Defensive

Player of the Week...Became the first Packers player to post three sacks in back-to-back games since it became an official league statistic in 1982... According to the Elias Sports Bureau, became the first NFL defender to post consecutive three-sack performances since Seattle's Patrick Kerney in 2007 (Nov. 18-25)...Awarded a game ball for second-straight week by coaching staff...Dropped QB Trent Edwards for a 13-yard loss on third down of the Bills' opening possession...Added two more sacks in the second half, the trio totaling 33 yards in losses, the most by a Packer since DE Reggie White's 35 on two sacks vs. Minnesota on Oct. 22, 1995...Part of a withering pass rush that helped limit Buffalo to 62 net yards passing...At the 18-game point in his career, posted two or more sacks five times with the Packers, breaking DE Reggie White's former record of four.

- ▶at Chicago (9/27): Set the tone for a defense that would only allow 77 yards rushing in the contest on the game's first play, dropping RB Chester Taylor for no gain...Kept off the sack charts while constantly fighting through multiple blockers, but still credited with five QB hits and a pressure, and also had five tackles (three solo).
- ▶vs. Detroit (10/3): Had four tackles (two solo), a pair of tackles for a loss, a sack and a QB hit...Dumped QB Shaun Hill for a 4-yard loss in the second quarter, his seventh sack of 2010...Switched sides periodically during the game, also lining up at LOLB...Drilled WR Bryant Johnson in the fourth quarter after a screen pass, resulting in a 3-yard loss.
- ▶at Washington (10/10): Started and had six tackles (five solo), 1.5 sacks, two tackles for a loss, six QB hits and a pass defensed despite injuring his hamstring late in the third quarter and not returning...Tackled QB Donovan McNabb for a 22-yard loss after a high shotgun snap on the game's third play to move the Redskins out of FG territory. The stop thwarted a Washington scoring opportunity after a turnover at the Green Bay 21 on the Packers' opening possession...Split a 7-yard sack with NT B.J. Raji in the second quarter...Dumped McNabb for a 2-yard loss at the Washington 18 on the Redskins' next possession, steaming around rookie LT Trent Williams...On the following possession minutes later, another sack was nullified by a penalty downfield.
- ►vs. Miami (10/17): Inactive (hamstring)...Tested the strain during pregame warmups but was not able to play.
- ▶vs. Minnesota (10/24): Returned to action after missing the previous game with the hamstring injury and participated in every defensive play, notching six tackles (one solo), two QB hits and a pressure...Most important play may have been drawing a penalty when he was bringing heavy pressure on QB Brett Favre on the Vikings' final drive while the Packers clung to a 28-24 lead. Raced past RT Phil Loadholt around the corner, causing the blocker to grab his facemask and drag him down to the turf. It drew a 15-yard personal foul with 57 seconds remaining, and moved Minnesota back to the Green Bay 35.
- ▶at New York Jets (10/31): Participated in 72 plays and had five tackles (four solo), a tackle for a loss, a sack, three QB hits and two pressures...Biggest play came late in the fourth quarter, chasing down QB Mark Sanchez for a six-yard loss after spinning around 327-pound RT Damien Woody. On fourth down, pressured the passer again to help force an errant throw. A pass breakup by S Charlie Peprah on second down, the sack on third down and tight coverage along with a hurried throw on fourth down helped seal the game with Green Bay taking over at the New York 23 with 2:30 remaining and the Packers holding a 6-0 advantage.
- ▶vs. Dallas (11/7): Had another huge performance, this time with his father, Clay Jr., a 19-year NFL veteran, in Green Bay to watch the contest... Recorded five tackles (three solo), two for a loss, a sack, three QB hits, an INT with a 62-yard return for a TD and a pass deflection...Named NFC Defensive Player of the Week...Dropped QB Jon Kitna for an 8-yard loss early in the second quarter, and deflected his pass on the next play... Impact not limited to pass rush, as he blitzed on a third-and-1 with 7:22 remaining in the second quarter, nailing RB Marion Barber for a loss immediately after the handoff...With 11:07 left in the game, intercepted a pass by Kitna after it was tipped by LB A.J. Hawk, and bolted 62 yards for a TD. Said after game it was his first INT since his junior year of high school. ▶at Minnesota (11/21): Had another stellar all-around performance, recording five stops, two tackles for a loss, a sack, two QB hits and a pressure while participating in 60 plays...Tied for the team lead in QB hits, and posted the

club's lone sack. Was the first defender to touch Favre after he slid for a 1-yard loss, as the QB ducked to the turf after he was unable to find anyone open. It was the lowest-effort sack of the season for the NFL's sack leader up to this point...Drilled RB Adrian Peterson for a 4-yard loss late in the second quarter.

67 Nick McDonald, G, Rookie, Grand Valley State

One of three non-drafted college free agents, joining CB Sam Shields and OLB Frank Zombo, to make the Packers' final, 53-man roster...Reserve lineman has been inactive for each of the first 10 contests...A tough, versatile player who also showed the ability to also play center during training camp...Played in 44 games with 29 starts during his college career, and was named the Great Lakes Intercollegiate Athletic Conference's Offensive Lineman of the Year following his senior season in 2009.

▶at Philadelphia (9/12) - at Minnesota (11/21): Inactive.

23 Dimitri Nance, RB, Rookie, Arizona State

Joined Packers Sept. 14 after RB Ryan Grant was placed on injured reserve with an injured ankle and has appeared in seven games...Rookie signed off Atlanta Falcons practice squad...Has played primarily on special teams, though has seen action on offense in recent weeks and has 18 carries for 48 yards...Originally joined the Falcons as a non-drafted free agent out of Arizona State...An honorable mention All-Pac-10 selection as a senior when he rushed for 795 yards and six TDs, the second straight season he led the Sun Devils in rushing.

▶vs. Buffalo (9/19): After a quick week of practice, had two rushes for 6 yards, including a long of 4.

- ▶at Chicago (9/27): Inactive.
- ▶vs. Detroit (10/3): On active roster, had one tackle on kickoff coverage.
- ▶at Washington (10/10): Played on special teams.
- ▶vs. Miami (10/17): Played on special teams.
- ►vs. Minnesota (10/24): Saw his most extensive action on offense, though he did not have a carry.
- ▶at New York Jets (10/31): Inactive (ankle).
- ▶vs. Dallas (11/7): Played on special teams and saw his most extensive action of the season on offense during the fourth quarter, with four carries for 5 yards.
- ▶at Minnesota (11/21): In his first extended playing time of 2010, led the club with 12 carries for 37 yards...Bulled ahead for 2 yards in the opening quarter for a first down after breaking a tackle, and had a career-long 11-yard rush in the third quarter.

96 Mike Neal, DE, Rookie, Purdue

Powerful rookie defensive lineman had seen significant playing time when healthy, but suffered a shoulder injury at Washington, Oct. 10, and was placed on injured reserve, Oct. 26...Sidelined for the first three weeks with an abdominal strain, and was inactive vs. Miami and Minnesota with the shoulder injury...In his lone two games, recorded five tackles, a sack, a forced fumble, a QB hit and a pressure...Chosen with the 56th overall pick in the second round and was typically the top reserve at both end spots... Also an inside rusher in the nickel defense.

- ▶at Philadelphia (9/12): Inactive with a strained abdomen.
- ▶vs. Buffalo (9/19): Inactive (abdomen).
- ▶at Chicago (9/27): Inactive (abdomen).
- ▶vs. Detroit (10/3): Made his NFL regular-season debut, appearing in 26 plays and forcing a fumble...Hit on Lions RB dJahvid Best at the Detroit 22 jarred the ball loose after a 3-yard loss, and it was recovered by DE Ryan Pickett at the Detroit 24. The turnover led to a TD reception three plays later by TE Jermichael Finley to put the Packers ahead, 14-7.
- ▶at Washington (10/10): Played extensively, participating in 53 plays, after Pickett suffered a sprained ankle in the first series...Distinguished himself with five tackles (two solo), a sack, a QB hit and a pressure...Registered his first career sack by dropping QB Donovan McNabb for a 9-yard loss in the third quarter...Part of a defense that only allowed 51 rushing yards on 21 carries, with a long of 8.
- ▶vs. Miami (10/17): Inactive (shoulder).
- ▶vs. Minnesota (10/24): Inactive (shoulder).

87 Jordy Nelson, WR, 3rd Year, Kansas State

The club's fourth wideout has made a bigger impact as a WR in recent games after starting the season as the primary kick returner, duties he has largely abandoned since his role in the passing attack has increased... Ranks fourth on the team with 29 catches for 301 yards (10.4 avg.)...Over the last six games, has hauled in 23 passes for 248 yards...Already nearing career highs for receptions and yards (33 for 366 in 2009) in his short stint in the NFL...Also surpassed several milestones as a kick returner previously, including becoming the first Packers player since 2007 to record two returns of over 40 yards in the same contest...Has posted a kick return of 45-plus yards in each of his three NFL seasons, the first Packers player to do so since Corey Harris (1992-94)...In 2010, has returned 22 kickoffs for 496 yards (22.5 avg.), with a long of 50.

- ▶at Philadelphia (9/12): Turned in a sparkling performance on special teams as a kick returner, with five returns for 156 yards...Had returns of 51, 40 and 28 yards in the second half and was awarded a game ball by coaching staff...Added a catch for 7 yards...Appeared in 30th game of NFL career... His 51-yard return was the second-longest return of his career behind a 54-yard pickup in Week 17 at Arizona last season, the longest return by a Packer in 2009...The performance against the Eagles was the first time in Nelson's career that he posted two kickoff returns of 40-plus yards, and he became the first Packer to accomplish the feat since WR Koren Robinson had returns of 43 and 66 yards at St. Louis on Dec. 16, 2007... His 31.2-yard average was the best by a Packer with five or more returns in a contest since WR Roell Preston's 32.0-yard average on eight returns vs. Minnesota on Oct. 5, 1998.
- ▶vs. Buffalo (9/19): Turned in another banner day as a kick returner, averaging 30.5 yards on two returns (61 yards)... Added a pair of receptions for 26 yards, both moving the chains for a first down.
- ►at Chicago (9/27): Had three catches for 20 yards and returned five kickoffs for 97 yards, including a long of 40...Went over 60 career grabs with the Packers.
- ▶vs. Detroit (10/3): Returned seven kickoffs for 124 yards (17.7 avg.), with a long of 24...Fumbled on a pair of kick returns, with the first coming late in the second quarter following a 10-yard return and the second after a 14-yard return. The fourth-quarter fumble led to a Detroit FG.
- ▶at Washington (10/10): Had his best receiving day of the season, hauling in three passes for 42 yards, including 25-yard grab that is his longest of 2010...Added two kickoff returns for 35 yards (17.5 avg.)...Caught the 25-yard pass in the fourth quarter down the deep middle before being tripped up by S LaRon Landry. It was his longest reception since his 51-yard catch in the 2009 finale at Arizona.
- ▶vs. Miami (10/17): Started as the club opened in the three-WR set and finished second on the team with 64 yards on four catches (16.0 avg.), with a long of 24... Yardage total was his best since posting 71 at Pittsburgh, 12/20/09... Had a pair of receptions for 37 yards during the fourth quarter, for 24 and 13 yards. Each went for first downs on the 69-yard march that led to the game-tying TD, a 1-yard sneak by QB Aaron Rodgers with 13 seconds remaining that sent the contest into OT... Hauled in a 14-yard pass on the opening play of the final quarter, a key grab on a drive that led to a FG by K Mason Crosby that knotted the score at 13.
- ▶vs. Minnesota (10/24): Had four catches for 25 yards...Caught a 5-yard flip from Rodgers in the third quarter, setting up WR Greg Jennings' 14-yard TD grab on the next play that put the Packers ahead 21-17.
- ▶at New York Jets (10/31): Ranked second on the team with a career-high five catches for 55 yards, with a long of 19...Made a clutch catch in the fourth quarter, hauling in a 14-yard pass over the middle to convert a key third down that set up Crosby's second FG, a 41-yard kick that gave the Packers a 6-0 lead with 3:58 remaining.
- ▶vs. Dallas (11/7): Played a big hand in helping replace the typical production of WR Donald Driver, who was inactive with a quadriceps injury...Hauled in four receptions for 42 yards, including a season-long 27-yard grab...Pulled in the 27-yarder on a third-quarter march that led to a Jones TD grab, putting the Packers ahead, 35-7.
- ▶at Minnesota (11/21): Caught three passes for 20 yards in a complementary role.

74 Marshall Newhouse, G/T, Rookie, Texas Christian

The second of the Packers' two fifth-round draft choices showed potential throughout the preseason and joined Bryan Bulaga and Nick McDonald as the three rookie offensive linemen to make the final roster...Has worked at both LG and LT since arriving in Green Bay...Played in 62 games with 38 starts at TCU.

▶at Philadelphia (9/12) - at Minnesota (11/21) Inactive.

26 Charlie Peprah, S, 5th Year, Alabama

Experienced defender stepped into starting role at SS since the loss of Morgan Burnett for the season with a knee injury...Has emerged as a top contributor in the secondary since the promotion...Has traditionally provided depth in the secondary and been a key contributor on special teams, where he notched 22 tackles during his first three seasons with the club...Played in the first two contests but was inactive for Weeks 3-4 with a quad injury...Through 10 games, has posted 32 tackles (26 solo) and four passes defensed...Spent three seasons in Green Bay from 2006-08 before sustaining a knee injury during 2009 training camp and was placed on injured reserve Sept. 6, waived/injured the following day, and spent the second half of 2009 with Atlanta...Signed as a free agent with the Packers, April 26.

- ▶at Philadelphia (9/12): Played on special teams, posting one tackle.
- ▶vs. Buffalo (9/19): Had one assisted special teams tackle.
- ▶at Chicago (9/27): Inactive (quad).
- ▶vs. Detroit (10/3): Inactive (quad).
- ▶at Washington (10/10): Started at SS and was on the field for 80 plays, posting five tackles (one solo) and a pass defensed.
- ▶vs. Miami (10/17): Started at SS and led the secondary with a career-high 11 tackles (10 solo)...Credited with initial hit on RB Ronnie Brown on the fourth-and-1 stand at the Green Bay 27 with 1:34 remaining in the third quarter. The change of possession led to a 12-play, 66-yard drive, capped by a K Mason Crosby FG to tie the score at 13.
- ▶vs. Minnesota (10/24): Participated in every defensive play while starting at SS and had eight tackles (seven solo), a pass defensed and a tackle for a loss...On the Vikings' opening drive, snuffed out a screen pass by dropping WR Percy Harvin for a 3-yard loss on third down, forcing a punt...Part of a defensive effort that held QB Brett Favre to a passer rating of 50.4.
- ▶at New York Jets (10/31): Turned in his top performance to this point in the season, notching a pair of passes defensed and tying with FS Nick Collins for the team lead in the secondary with five tackles (all solo)...Added two passes defensed and a QB pressure...Broke up passes on consecutive New York possessions late in the fourth quarter, slapping the ball away from WR Jerricho Cotchery on fourth-and-8 at the Green Bay 35 with 6:36 to play and then dislodging Cotchery from the ball with a strong hit on second-and-5 with 3:21 remaining...Also helped in run support when moved close to the line of scrimmage, as the Packers held the Jets to their second-lowest output of 2010 with 119 rushing yards.
- ▶vs. Dallas (11/7): Started at SS and had a pair of tackles, both solo...Drilled TE Martellus Bennett for a 2-yard loss on a short pass in the first quarter... Rotated with Atari Bigby, who returned after spending the first half of the season on reserve/PUP.
- ▶at Minnesota (11/21): Started and notched one solo stop, as the Packers turned in another sterling defensive performance, holding the Vikings to just three points and 207 net yards passing...Participated in 49 plays.

79 Ryan Pickett, DE/NT, 10th Year, Ohio State

Sturdy, veteran anchor of the defensive front has made the transition to LDE in 2010 and has been one of the defense's most consistent performers when healthy...Suffered a sprained ankle on the first series vs. Washington, Oct. 10, and did not return, an injury that forced him to the inactive list vs. Miami and also at New York...Started vs. Minnesota, but the ankle injury forced him to the sidelines after seven plays...Again went down with the ankle injury vs. Dallas, but X-rays were negative...A critical part of the defense with his ability to take on a pair of blockers, though his contributions don't always show up on the statistical charts...Has played in 67 games with 62 starts since joining the Packers in 2006...In 2010, has 22 tackles (11 solo), one fumble recovery and a pass defensed...Signed

long-term contract extension March 12.

- ▶at Philadelphia (9/12): Had four tackles, putting in massive effort in joining DE Cullen Jenkins and NT B.J. Raji as the only three healthy defensive linemen for bulk of the game...Part of the low, underneath swarm that shoved QB Michael Vick into the backfield on a fourth-and-1 attempt on Philadelphia's last possession...60th game with the Packers.
- ▶vs. Buffalo (9/19): Started at LDE, posting five stops (three solo) and a QB hit...With last stop reached 700 tackles for his career.
- ▶at Chicago (9/27): Had four tackles (one solo), also credited with a QB hit and deflecting a pass...Part of a defensive front that helped hold the Bears to just 77 yards rushing, with the bulk coming on three long scrambles by QB Jay Cutler during passing plays.
- ▶vs. Detroit (10/3): Recorded four tackles and recovered a fumble...Fumble recovery in second quarter was his first since his initial season in Green Bay in 2006. DE Mike Neal swiped the ball out of the hands of RB Jahvid Best, and the turnover led to a Packers TD three plays later.
- ▶at Washington (10/10): Started, but suffered a sprained ankle on the Redskins' second play from scrimmage...Did not return.
- ▶vs. Miami (10/17): Inactive (ankle).
- ▶vs. Minnesota (10/24): Started, but early in the first quarter was removed from the game because of the ankle injury...Participated in seven plays.
- ▶at New York Jets (10/31): Inactive (ankle).
- ▶vs. Dallas (11/7): Participated in seven plays before suffering a sprained ankle...X-rays were negative, but did not return...Had two tackles (one solo).
- ▶at Minnesota (11/21): Returned to action, but defense opened in a nickel package with only two down linemen NT B. J. Raji and DE Cullen Jenkins...Participated in 22 plays and had a pair of tackles (one solo) in another stellar game for the defense, where the unit allowed just 15 first downs, 93 yards rushing and a field goal in the victory.

51 Brady Poppinga, LB, 6th Year, Brigham Young

Steady, experienced defender provided depth at both OLB spots and was a valuable contributor on special teams prior to suffering a knee injury and being placed on injured reserve, Oct. 26...Had knee surgery, Oct. 19, following the injury vs. Miami, Oct. 17...Recorded 17 tackles (9 solo) and one stop on special teams while playing in six games...Has played in 81 career games with 44 starts since arriving in Green Bay in 2005 as the second of two fourth-round draft picks.

- ►at Philadelphia (9/12): Played a limited role as a reserve on defense, posting a tackle, and also contributed on special teams.
- ▶vs. Buffalo (9/19): Appeared in 17 plays as a reserve on defense, recording three tackles...Added a stop on special teams.
- ▶at Chicago (9/27): Played on special teams.
- ▶vs. Detroit (10/3): Had two assisted tackles while seeing his most extended playing time of the season on defense at LOLB.
- ▶at Washington (10/10): Saw extensive playing time in the fourth quarter and overtime after Clay Matthews departed with an injured hamstring... Extremely productive during his 24 plays, posting five tackles (all solo), a sack, a tackle for a loss and a QB hit...Drilled QB Donovan McNabb for a 9-yard loss on Washington's first possession of OT, forcing a punt...Sack was the fifth of his career.
- ▶vs. Miami (10/17): Started at LOLB in place of Clay Matthews (hamstring) and participated in 27 plays before suffering an injured knee in the first half...Prior to the injury, had six tackles (four solo).
- ▶vs. Minnesota (10/24): Inactive (knee).

81 Andrew Quarless, TE, Rookie, Penn State

Rookie TE has seen playing time increase over the last several games and is now an integral part of the offensive attack, with the bulk of his contributions previously coming on special teams...Appearances on offense increased dramatically following the season-ending injury to Jermichael Finley...On the season, has eight catches for 104 yards (13.0 avg.) and a TD...Impressed as a target in first extended action on offense at Washington, and could eventually become the position's primary pass-catching threat...The first of two fifth-round draft picks improved weekly during training camp and made the roster among what was an extremely

competitive position group...Departed Penn State as the all-time leader in catches by a TE with 87 grabs for 1,146 yards and eight TDs in 49 games.

- ▶at Philadelphia (9/12): Inactive.
- ▶vs. Buffalo (9/19): Inactive.
- ▶at Chicago (9/27): Played on special teams and on offense.
- ▶vs. Detroit (10/3): Started as the Packers opened in a two-TE set, and also played on special teams.
- ▶at Washington (10/10): Pressed into action after injuries to starter Finley and top reserve Donald Lee on the first two drives, played extensively and had four receptions for 51 yards (21.8 avg.), with a long of 21...After moving the chains with a 13-yard grab in the first half, made the biggest impact on the final drive of regulation, catching a 9-yard pass and then turning a short completion into a 21-yard gain that set up a late FG attempt.
- ▶vs. Miami (10/17): Had a career-long 23 yard grab in the second quarter.
- ▶vs. Minnesota (10/24): Playing time continues to grow, as the rookie had two catches for 16 yards and a TD...Hauled in a 9-yard TD to cap a five-play, 79-yard march in the second quarter. The drive was set up by consecutive long receptions by WR James Jones (32 yards) and RB Brandon Jackson (36, off a screen pass)...The TD, which gave the Packers a 14-7 lead, was the first of his NFL career.
- ►at New York Jets (10/31): Played on offense and special teams...Suffered a shoulder injury during the game but did return.
- ▶vs. Dallas (11/7): Inactive (shoulder).
- ▶at Minnesota (11/21): Had one catch for 14 yards, a reception with 38 seconds remaining in the second quarter on a quick, 53-yard drive for a TD that gave the Packers a 17-3 advantage at halftime. The six-play march covered in just 58 seconds was set up by an INT by CB Tramon Williams at the Green Bay 18 with a 14-yard return.

90 B.J. Raji, NT, 2nd Year, Boston College

While rarely making headlines or filling the stat sheet with impressive totals, has become the focal point of the efforts on the interior of the defensive front of the 3-4 alignment...NT weekly leads the unit in participation while taking on multiple blockers on each play and also leading the inside pass rush...In 2010, has recorded 43 tackles (20 solo), a career-high 2.5 sacks, six QB hits, seven QB pressures and a pass defensed...Routinely praised by coaching staff for his play this season...Played in 14 games with one start as a rookie.

- ▶at Philadelphia (9/12): Led all defensive linemen in playing time, often holding up two blockers while anchoring the middle...Had three solo stops and a sack...Came up big on back-to-back plays in the second quarter, stuffing a run by FB Leonard Weaver for no gain and then sacking QB Kevin Kolb for a 9-yard loss on the next down. After an incompletion on third-andlong, the Eagles were forced to punt...Joined Cullen Jenkins and Ryan Pickett in taking all of the defensive line work for the majority of the game as the lone healthy defensive linemen.
- ▶vs. Buffalo (9/19): Played in 16th career game, with his third NFL start, recording three tackles...Led the defensive line by seeing action in 40 plays...Kicked in the left knee in the second half but didn't miss any playing time.
- ▶at Chicago (9/27): On the field for 48 plays and posted three tackles, two QB hits and a pressure...Helped hold the Bears to just 77 yards rushing.
- ▶vs. Detroit (10/3): Posted two tackles, a sack, a QB hit and a pressure...Sack came on Detroit's first play from scrimmage, as he caught QB Shaun Hill and tossed him to the turf for a 9-yard loss. It gave the second-year veteran his second sack of the season, topping the one he had as a rookie in 2009.
- ▶at Washington (10/10): Started at NT and again paced the defensive front by participating in 69 plays...Along with Jenkins and Neal, handled the bulk of the work up front with Pickett sidelined in the first series with a sprained ankle...Posted six tackles (three solo) and a half-sack, when he combined with OLB Clay Matthews in the second quarter to dump QB Donovan McNabb for a 7-yard loss...Part of a defensive effort that allowed only 51 rushing yards on 21 carries, an average of just 2.4 yards per attempt.
- ▶vs. Miami (10/17): Had a career-high eight tackles (seven solo) and a pass defensed...With the defensive line depleted by injuries, participated in 77 plays...Tipped a short pass intended for WR Brandon Marshall on third down in the second quarter to force a punt.

- ▶vs. Minnesota (10/24): Finished with five tackles (two solo) and a QB pressure while again carrying the load on the defensive front in terms of playing time...Participated in 65 plays with Jenkins out (calf) after pregame warmups and Pickett (ankle) sidelined after just seven plays...Praised by the coaching staff for his efforts and endurance following the game.
- ►at New York Jets (10/31): Started at NT and had three tackles (two solo)... Key part of the defensive efforts up front that held New York to 119 yards rushing, the Jets' second-lowest output of the season. Of that total, 37 came on a 20-yard scramble by the QB and a 17-yard run off a fake punt... RB duo of LaDainian Tomlinson and Shonn Greene combined for just 76 yards on 22 carries...Entire defense awarded a game ball after the contest. ►vs. Dallas (11/7): Started and saw action in 30 plays, registering three tackles (one solo)...Also had a tackle for a loss...Part of a defensive swarm that held the Cowboys to 39 yards rushing on 14 carries.
- ▶at Minnesota (11/21): Started and again easily led the defensive front in participation, holding down the nose for 47 plays...Recorded five tackles (two solo), one tackle for a loss, two QB hits and a pressure...Set the tone for a stellar day for the defense on the first play, shedding two blockers and drilling Pro Bowl RB Adrian Peterson for no gain.

12 Aaron Rodgers, QB, 6th Year, California

In just his third year as a starter, established as one of the top passers in the NFL, with a rare blend of accuracy, mobility and poise...The 2009 Pro Bowl pick has completed 214-of-334 attempts (64.1 percent) for 2,601 yards, with 19 TDs, nine INTs, a long of 86 and a passer rating of 95.7 through 10 contests...Ranks eighth in the NFL in passer rating, is tied for fifth in TDs, ranks seventh in yardage, seventh in average gain (7.79) and eighth in completion percentage...On pace to throw for over 4,000 yards for the third consecutive year, a feat no QB in NFL history has accomplished in his first three seasons as a starter...Ranks third on the team in rushing in 2010, with 37 carries for 194 yards and three TDs...Over his 42 starts, has 22 games with a passer rating of 100.0 or better, and has thrown for 250 yards or more in 26 contests...Has tossed three or more TDs in 12 games, including a career-high four at Minnesota, Nov. 21...Has also rushed for 30 or more vards nine times in his career.

- ▶at Philadelphia (9/12): Completed 19-of-31 passes for 188 yards with two TDs and a pair of INTs...Finished with a passer rating of 73.1...Also had five carries for 9 yards, and was sacked three times...TD passes included a 6-yard strike to WR Donald Driver the 60th scoring toss of the QB's brief career to give the Packers a 10-3 lead, and lofting a 32-yard pass to WR Greg Jennings...The 40th game played of his career.
- ▶vs. Buffalo (9/19): After what he termed a subpar day in the opener, bounced back by completing 19-of-29 for 255 yards, with two TDs and a 116.3 passer rating...Also rushed for 20 yards on five carries, with a 9-yard TD. Rushing TD was the 10th of his career...Went over 9,000 career passing yards, finishing the game with 9,244...Completed passes to eight different targets.
- ▶at Chicago (9/27): Completed 34-of-45 passes for 316 yards with a TD and an INT, for a passer rating of 92.5...Posted the 10th game of his career with 300 passing yards or more...Also rushed for 20 yards on two carries with a TD...Only the second time in his career he had 300 yards passing, a rushing TD and a passing TD in the same game, (joining at Pittsburgh, 12/20/09)...Rushing total put him over 600 yards for his career...Lone INT came on 'Hail Mary' pass at the end of the first half...Opened game with four-straight completions on first drive, punctuated with 7-yard strike to Jennings to give Packers a 7-0 lead...During the third quarter had a streak of 11 straight completions...Capped a 12-play, 72-yard march with a 3-yard lunge into the end zone to give the Packers a 17-14 lead with 6:52 remaining in the contest...Defeat gave him a 6-4 record as a starter in September.
- ▶vs. Detroit (10/3): Had a 105.3 passer rating, completing 12-of-17 for 181 yards with three TDs and a pair of INTs...Pass attempts limited in a victory where Packers had 40 total offensive plays and a time of possession of 22:23...Posted a perfect passer rating of 158.3 in the first half, going 8-of-9 for 131 yards and three TDs. It was the second time he achieved the feat, also had a 158.3 rating in the first half at Cleveland in 2009 (10/25/09)... Also rushed for 20 yards on three carries, including a 16-yard burst...The

third straight game he reached 20 rushing yards.

▶at Washington (10/10): Had 293 passing yards on 27-of-46 attempts, with a TD and an INT for a passer rating of 75.7...Pass attempts were the secondmost of his career, trailing only the 48 he had at Pittsburgh (12/20/09)... Also had four carries for 30 rushing yards, the eighth time in his career he has reached that total or more...Completed passes to nine different targets, and had four completions of 20 yards or more, incuding a 35-yard strike to WR James Jones...Capped the Packers' second drive with a five-yard scoring toss to TE Donald Lee...Worked a quick passing atack in the first half, completing 14 of 25 for 152 yards, with a TD...Set up a final FG attempt in regulation with two completions to TE Andrew Quarless for 29 yards and a 14-yard scramble on a 44 yard march that took 56 seconds...Suffered a concussion on the Packers' final play from scrimmage in OT while being hit on a throw that was intercepted by S LaRon Landry at the Green Bay 39. Turnover led to Washington's game-winning FG.

▶vs. Miami (10/17): Missed practice time during the week under observation following the concussion suffered at Washington, but returned to notch 38th consecutive start...Finished with 313 yards while completing 18-of-33 with a TD and an INT, for a passer rating of 84.5...The 11th game of his career with 300 passing yards or more...86-yard TD pass to Jennings was the longest of his career, and was the first play following an INT by CB Tramon Williams with 1:17 remaining in the opening quarter...Had five completions of 20 yards or more...Completed 6 of 8 for 66 yards on a drive that led to a 26-yard FG to tie the game at 13 early in the final quarter...On the final possession of regulation, engineered a 69-yard drive in 12 plays, including a 24-yard strike to WR Jordy Nelson and a 20-yard completion to Jennings on fourth-and-7. Capped the drive with a sneak up the middle on 4th-and-goal from the 1 with 13 seconds remaining to send the game into OT

▶vs. Minnesota (10/24): Led the Packers to victory while completing 21-of-34 for 295 yards, with two TDs and a pair of INTs...Recorded a passer rating of 84.8...Had four completions of 20 yards or more...Led the Packers to 268 yards of offense in the first half, a high at this point for 2010... Completed his first four passes for 54 yards before being intercepted by DE Jared Allen at the Minnesota 18 on a screen pass intended for RB Dimitri Nance...Bounced back on the next drive with completions of 24 yards to Jennings and 45 yards to Jones to set up a 1-yard TD plunge by Jackson...On the Packers' next possession, would complete a 32-yard strike to Jones on first down, followed by a 36-yard catch-and-run off a screen by Jackson, setting up a 9-yard TD pass to Quarless early in the second quarter to take a 14-7 advantage...In the third quarter, an A.J. Hawk INT would lead to a 14-yard TD toss to Jennings on an inside slant. The TD put the Packers ahead 21-17, a lead Green Bay would never relinquish. ▶at New York Jets (10/31): With Green Bay posting its first shutout on the road since 2001, led a patient offensive attack that did not commit a turnover against a stout defense that entered the game ranked No. 1 in the NFL in takeaway-giveaway differential...Completed 15-of-34 attempts for 170 yards with a long of 30, recording a 59.7 passer rating...Set up Crosby's first FG with a 30-yard strike to Jennings...Found Nelson on a 14-yard completion in the fourth quarter. Relatively short completion was one of the game's biggest plays, moving the chains for a first down on third-and-6 with 8:16 remaining. Connected with Nelson in the middle of the field despite taking a hard hit in the chest from blitzing LB David Harris. The 34-yard march, set up by an INT by CB Charles Woodson, resulted in a 41-yard FG by Crosby to put Packers ahead, 6-0...Improved career mark to 7-4 as a starter in October.

▶vs. Dallas (11/7): Turned in his top performance of the season to date, completing 27-of-34 for 289 yards and three TDs, for a passer rating of 131.5...Also rushed for a season-high 41 yards on five carries, an average of 8.2 per attempt, including a 27-yard rush on the first TD drive that is his longest of 2010 up to this point...Completed 16 of 18 to six different targets for 174 yards with a pair of TDs in the first half for a 144.0 passer rating, as the Packers built a 28-7 lead...Departed the contest with 8:53 remaining and the Packers holding a commanding lead...Engineered a 21-point flurry by the offense in the second quarter...First TD pass came on a check-down to Jackson, who bolted past LB Sean Lee for a 9-yard score to cap an eight-play, 63-yard march...Set up second TD on a seven-play,

80-yard drive later in the second quarter. Included consecutive receptions by Jones of 22 and 31 yards, setting up a short TD dive by Jackson for a 14-0 lead...On the ensuing Green Bay march, completed 6 of 7, with a deep strike down the sideline for 33 yards to Jennings causing the most damage. Found Jennings again two plays later on an 8-yard post route to make it 21-0...Third TD came on a slant to Jones in third quarter, a 10-yard strike for a 35-7 lead...Final series before exiting the game was a 16-play, 80-yard march that was capped by a 26-yard FG by Crosby...Packers converted nine of first 11 third-down conversions and 10-of-15 overall (67 percent), the club's highest since converting 71.4 percent vs. Cleveland, 9/18/05.

▶at Minnesota (11/21): Played one of the finer games of career, completing 22-of-31 for 301 yards and a regular-season, career-best 4 TDs...Also posted a season-high 141.3 passer rating...After a sluggish first quarter for the offense, first big play was a 47-yard connection to Jennings on the right sideline where the WR went over a defender, juggled the ball and came down with it before gaining another 10 yards. Completion led to a 42-yard FG by Crosby...Escaped the rush on an 11-yard TD strike to Jennings for the Packers first TD, throwing the strike to the end zone while rolling to his left. Was 6-for-8 on the 80-yard drive, including a 39-yard completion to Jones on the sideline... After an INT by Williams, the Packers took over with 58 seconds remaining in the first half. Engineered a six-play drive, capped by a 3-yard fade to the right corner to Jones with five seconds left in the quarter...Just six plays into the third quarter, on a short route found Jennings, who turned around a defender and sprinted past S Madieu Williams for a 46-yard TD. The WR was able to jog the final 10 yards...Rapid scoring drive came in the final quarter after the Packers took over on downs. An 8-yard completion to Driver moved the chains to continue the six-play march, and three plays later a 22-yard spiral put on the fingertips of Jennings pushed the Packers ahead, 31-3...Exited the game following the drive.

Streaks & Milestones

- Is the first QB in NFL history to throw for 4,000 yards in the first two seasons that he started a game (2008-09).
- In 2009 became the first QB in NFL history to throw 30 or more TDs, seven or fewer INTs, and rush for five TDs in the same season.
- His 4,434 passing yards last season rank No. 2 in franchise history behind only QB Lynn Dickey's 4,458 in 1984.
- Is only the second QB in franchise history (Brett Favre, 1998-99) to post back-to-back seasons with 4,000 yards passing.
- Is one of just three QBs in franchise annals to hit the 30-TD mark in a season (Dickey, 1983; Favre 1994-98, 2001, 2003-04).
- Has had four or more rushing TDs in back-to-back seasons to become just the third Packers QB to accomplish the feat (Tobin Rote, 1954-56; Scott Hunter, 1971-72). After 10 games in 2010, has three rushing TDs.

37 Sam Shields, CB, Rookie, Miami

Raw talent with speed opened the season as the team's nickel CB and has returned to action after being slowed by a calf injury for a couple of games in October...One of the club's fastest players, had a spectacular, one-handed INT vs. Dallas, Nov. 7...Had a 49-yard kickoff return vs. Dallas and has taken over as the club's primary returner...In 2010, has posted 14 tackles (10 solo), five passes defensed and a QB pressure while starting four games as the third CB...Signed with the Packers as a non-drafted free agent on April 30, following a college career that saw him make the transition from WR to CB before his senior year.

▶at Philadelphia (9/12): Started first NFL game at nickel CB and appeared in 65 plays...Teamed with S Morgan Burnett to be the first Packers' rookie safety/cornerback tandem to start in the secondary since Nick Collins and CB Mike Hawkins on Dec. 19, 2005 at Baltimore, and the first duo to the open the season since the NFL/AFL merger... Had three tackles (one solo)...Praised by Head Coach Mike McCarthy following the game for a solid outing.

▶vs. Buffalo (9/19): Saw extensive playing time, recording a pair of solo tackles and a forced fumble.

- ▶at Chicago (9/27): Started as the nickel CB and had one tackle.
- ▶vs. Detroit (10/3): Inactive (calf).
- ▶at Washington (10/10): Inactive (calf).
- ▶vs. Miami (10/17): Returned to lineup and had four tackles and a pass

defensed.

- ▶vs. Minnesota (10/24): Started as nickel CB, his third start of 2010, and participated in 52 plays...Part of a defensive effort that held QB Brett Favre to a passer rating of 50.4.
- ▶at New York Jets (10/31): Participated in 38 plays as nickel CB and had one tackle.
- ▶vs. Dallas [11/7]: Made a memorable, one-handed INT of QB Jon Kitna at the Green Bay 37 late in the first quarter on a pass intended for WR Miles Austin, the first INT of his career. Turnover set up a quick drive for a TD that was capped by a Brandon Jackson scoring reception...Added a tackle and another pass defensed...Also took over as the kick returner to open the second half, flashing his speed with a 49-yard burst. Caught the ball six-yards deep and took off before finally being dragged down by K David Buehler.
- ▶at Minnesota (11/21): Started at nickel CB and had a pair of tackles and two passes defensed in a sterling performance for the defense, which allowed only 207 net yards passing.

71 Josh Sitton, G. 3rd Year, Central Florida

Powerful, 318-pound blocker has evolved into one of the top players along the offensive front...Has started all 10 games this season, and every game since the start of 2009...Rugged run-blocker also holds the point against inside pass rushers...Last season participated in each of the 1,093 plays the offense ran, the only player on either side of the ball to accomplish the feat.

- ▶at Philadelphia (9/12): Had perhaps the most memorable block of the game, driving 300-pound DT Mike Patterson several yards back before knocking him to the turf on a 12-yard run by RB John Kuhn in the third quarter...Started at RG.
- ▶vs. Buffalo (9/19): Started at RG, helped hold Buffalo without a sack...20th start of his NFL career, all with Green Bay.
- ▶at Chicago (9/27): Started at RG as the Packers posted the second straight game without allowing a sack. Played on defense in goal-line situations.
- ▶vs. Detroit (10/3): Started at RG.
- ►at Washington (10/10): Started at RG, as the Packers rushed for a season-high 157 yards on 17 carries.
- ▶vs. Miami (10/17): Started at RG.
- ▶vs. Minnesota (10/24): Started at RG, as the offensive line did not allow a sack.
- ▶at New York Jets (10/31): Started at RG.
- ▶vs. Dallas (11/7): Started at RG, part of an offensive line that allowed only one sack...Unit paved the way for the offense to post 415 net yards.
- ▶at Minnesota (11/21): Opened at RG, as the offense put up 31 points, 20 first downs and controlled the clock for 33:16 in the victory.

27 Anthony Smith, S, 5th Year, Syracuse

Veteran DB has played in 63 career games with 19 starts...Acquired in a trade with Jacksonville, Oct. 19, to shore up depleted S position...Appeared in 46 career games with 14 starts in three seasons (2006-08) with the Steelers...Signed with the Packers as a free agent in March 2009 but released in the final roster cutdown in September...Played for St. Louis and Jacksonville during 2009 season and had appeared in three games with three starts for the Jaguars this season.

- ▶vs. Minnesota (10/24): Pressed into action after arriving only days before the contest...Played on special teams and notched one tackle.
- ▶at New York Jets (10/31): Made a key play in the contest on special teams in the first quarter, running down P Steve Weatherford on a fake punt after a 17-yard gain on fourth-and-18...It was originally ruled a first down, but a replay challenge showed that the punter had been pushed out of bounds a yard prior to the first down marker. The Packers took over on downs at the New York 36, and would take the lead five plays later on a 20-yard FG by K Mason Crosby...Appeared briefly on defense.
- ▶vs. Dallas (11/7): Played on special teams, recording two tackles and a key block...Also registered two solo stops on defense while participating in 15 plays.
- ▶at Minnesota (11/21): Played on special teams, but suffered an ankle injury in the first half and did not return...X-rays were negative.

72 Jason Spitz, C/G, 5th Year, Louisville

Versatile utility player who provides valuable, experienced depth to the interior of the offensive front, having started at C and both LG and RG during his career...Won starting C position in training camp in 2009 but was ultimately placed on injured reserve with a back injury on Nov. 7...Adds depth and stability to the offensive line and can contribute at any of the three positions in 2010 if needed.

- ▶at Philadelphia (9/12) vs. Minnesota (10/24): Played on special teams.
- ▶at New York Jets (10/31): Played on special teams and on offense, coming in briefly for Daryn Colledge when the LG's shoe came off.
- ▶vs. Dallas (11/7): Played on special teams and saw action on offense at C in the fourth quarter.
- ►at Minnesota (11/21): Played on special teams and entered the game on offense in the final quarter.

44 James Starks, RB, Rookie, Buffalo

Sixth-round draft pick was activated from the physically unable to perform list, Nov. 9...Had practiced the previous three weeks for the first time since OTAs...Suffered a right hamstring strain during practice May 18 and was placed on active/PUP at the start of training camp...Later transferred to reserve/PUP at the first roster reduction on Aug. 31...A very productive player during his college career before sustaining a shoulder injury that caused him to miss his senior season...Appeared in 36 games at Buffalo, finishing as the leading rusher in school history with 698 carries for 3,140 yards (4.5 avg.) and 34 TDs in three seasons.

▶at Minnesota (11/21): Inactive.

16 Brett Swain, WR, 2nd Year, San Diego State

Key contributor on special teams has five tackles on the coverage units in 2010, and in recent weeks has seen more action on offense in four-WR sets...Had the first reception of his career at New York, Oct. 31...A seventh-round draft choice in 2008, made the roster as the No. 5 WR in 2009 but suffered a season-ending knee injury while covering a kickoff in Week 7 at Cleveland and was placed on injured reserve.

- ▶at Philadelphia (9/12): Contributed on special teams.
- ▶vs. Buffalo (9/19): Played on special teams and credited by special teams coaches for his physical play while blocking on kickoff returns.
- ▶at Chicago (9/27): Played on special teams.
- ▶vs. Detroit (10/3): Played on special teams and had one tackle.
- ▶at Washington (10/10): Played on special teams.
- ▶vs. Miami (10/17): Had one special teams tackle.
- ▶vs. Minnesota (10/24): Posted one special teams stop.
- ▶at New York Jets (10/31): With Donald Driver suffering an injured quadriceps, saw extended action at WR and had one catch for 12 yards, the first reception of his career...Also had a tackle on special teams.
- \triangleright vs. Dallas (11/7): Part of the rotation at WR with starter Donald Driver on the inactive list with a quadriceps injury...Had one grab for 2 yards.
- ▶at Minnesota (11/21): Had one catch for zero yards.

65 Mark Tauscher, T, 11th Year, Wisconsin

A solid veteran who opened the season as the Packers' starter at RT for the 10th time in the last 11 years, but was not able to overcome a mid-season shoulder injury and placed on injured reserve, Nov. 12...Inactive for five games with a shoulder injury...Started eight games at RT in 2009 after joining the team in Week 6 following rehabilitation of a season-ending knee injury that caused him to miss the final three games of 2008...In the seven-game span that ensued, he helped the line allow just 10 sacks after giving up 41 in the first nine contests.

- ▶at Philadelphia (9/12): Started at RT.
- ▶vs. Buffalo (9/19): Started the 130th game of his career...Part of an offensive line that held the Bills without a sack.
- ▶at Chicago (9/27): Started at RT.
- ▶vs. Detroit (10/3): Started at RT, the 134th game played of his career.
- ▶at Washington (10/10) vs. Dallas [11/7): Inactive (shoulder).

28 Brandon Underwood, CB, 2nd Year, Cincinnati

Young defender who appeared to be primed to be the team's nickel CB, but got off to a slow start because of a shoulder injury...Has seen action in six games, all on special teams...Appeared in 11 games as a rookie in 2009, mostly on special teams where he posted nine tackles...Sprained left shoulder in preseason contest against Indianapolis (Aug. 26).

- ▶at Philadelphia (9/12): Inactive (shoulder).
- ▶vs. Buffalo (9/19): Inactive (shoulder).
- ▶at Chicago (9/27): Played for the first time this season, on special teams.
- ▶vs. Detroit (10/3): Played on special teams and had two tackles.
- ▶at Washington (10/10): Played on special teams and had a tackle.
- ▶vs. Miami (10/17): Played on special teams and had one assisted tackle.
- ▶vs. Minnesota (10/24): Played on special teams.
- ▶at New York Jets (10/31): Inactive.
- ▶vs. Dallas (11/7): Played on special teams and had one tackle.
- ►at Minnesota (11/21): Inactive.

93 Erik Walden, LB, 3rd Year, Middle Tennessee State

Signed Oct. 27 and has played in 31 career games...Drafted in the sixth round (167th overall) by the Dallas Cowboys in 2008, was claimed by Kansas City after being released by Dallas in the final roster cutdown in August 2008...Played in nine games for the Chiefs in 2008 before being released in November of that season, and was then claimed by Miami, where he appeared in six games...Played in 11 games for the Dolphins in 2009 and two contests for Miami earlier this season.

- ►at New York Jets (10/31): Played briefly on defense, at RDE in pass-rushing situations, and also on special teams...Had one tackle on kickoff coverage. ►vs. Dallas (11/7): Appeared in 14 plays on defense, primarily in the fourth quarter, and posted two tackles...Also had a stop on special teams.
- ▶at Minnesota (11/21): Played on special teams and had one tackle...Also appeared on defense occassionally nickel packages and in the final quarter.

63 Scott Wells, C, 7th Year, Tennessee

Consistent starter at C is considered by the coaching staff to be one of the top players on the offensive front...Has opened 24 straight contests... Earlier this season reached the 75th start of his career.

- ▶at Philadelphia (9/12): Started at C, the 80th game of his NFL career.
- ▶vs. Buffalo (9/19): Started at C...Part of an offensive line that did not allow a sack
- ►at Chicago (9/27): Started at C, as the Packers did not allow a sack for the second straight week.
- ▶vs. Detroit (10/3): Opened game at C.
- ▶at Washington (10/10): Started at C.
- ▶vs. Miami (10/17): Started at C.
- ▶vs. Minnesota (10/24): Started at C, part of an offensive line that did not allow a sack...The 75th start of his career.
- ▶at New York Jets (10/31): Started at C.
- ▶vs. Dallas (11/7): Started and part of an offensive front that only allowed one sack.
- ▶at Minnesota (11/21): Started at C...Part of an offensive line that paved the way for an excellent day for the offense, including 20 first downs, 374 net yards and 33:16 time of possession.

57 Matt Wilhelm, LB, 8th Year, Ohio State

Signed Oct. 26 to bolster the linebacker corps, the 6-foot-4, 247-pound veteran has played in 85 career games with 22 starts...Drafted in the fourth round (112th overall) by San Diego in 2003...Played in 71 games, including 21 starts with the Chargers from 2003-08...Also played in 11 games with one start last season with San Francisco.

- ▶at New York Jets (10/31): Played on special teams.
- ▶vs. Dallas (11/7): Played on special teams.
- ▶at Minnesota (11/21): Played on special teams.

38 Tramon Williams, CB, 4th Year, Louisiana Tech

Rangy CB has started every game in 2010 and has 42 tackles (38 solo), a club-leading four INTs, five tackles for a loss, a sack, two fumble recoveries and a team-high 15 passes defensed...With his excellent play this season, has started to earn a reputation as one of the NFL's best CBs...Also

serves as the club's punt returner, with 23 returns for 179 yards (7.8 avg.), with a long of 52...Versatile and unselfish performer has added five tackles on the special teams units...Coaching staff has proclaimed him the top cover corner on the club this season, high praise for a secondary that also includes reigning Defensive Player of the Year Charles Woodson...Voted to the mid-season All-Pro team by the *Dallas Morning News.*..Promoted to the starting lineup in 2009 at RCB in Week 12 after Al Harris suffered a season-ending knee injury, and the coaching staff now considers him one of the entire defense's top performers.

- ▶at Philadelphia (9/12): Had a pair of tackles for a loss and broke up three passes while the Packers held the Eagles to under 200 yards passing... Also recovered a fumble by RB Eldra Buckley in the third quarter at the Green Bay 38 that was forced by Charles Woodson...Returned one punt for 10 yards, going over 300 yards for his career...Efforts of the secondary combined to hold Eagle WR stalwarts Jeremy Maclin and DeSean Jackson to eight catches for 68 yards.
- ▶vs. Buffalo (9/19): Started at RCB, recording four tackles, and also returned three punts for 22 yards (7.3 avg.)...Appeared in the 50th NFL game of his career, all with Green Bay. Has played in every game since making the active roster in 2007 after spending the end of 2006 on the practice squad, and has opened the last 10.
- ▶at Chicago (9/27): Started and had a team-high seven stops (five solo), two tackles for a loss and a sack...Made a key hit on Bears WR Earl Bennett at the Green Bay 1 to keep the Chicago player out of the end zone on third down, and on the next play the Bears would fail to score on an incompletion, turning the ball over on downs...Recorded the second sack of his career, dumping QB Jay Cutler for a 5 yard loss in the second quarter on a drive where the Bears were forced to punt...Also returned a punt for 10 yards.
- ▶vs. Detroit (10/3): Started at RCB, recording a pair of tackles and tying for the team lead with three passes defensed.
- ▶at Washington (10/10): Turned in a top performance in a losing effort, posting two tackles, deflecting a pass and an INT with a 64-yard return...Also had five punt returns for 75 yards, including a 52-yard burst...Became only the third player since the NFL-AFL merger in 1970 to record an INT of 60 yards or more and a punt return of 50 yards or more in the same contest, joining CB Deion Sanders (9/21/98) and CB Darrent Williams (9/13/05)... INT return came at the end of regulation, when he hauled in the final heave by QB Donovan McNabb at the Green Bay 3 and weaved through traffic before finally being tripped up at the Washington 33...Punt return was fielded at the Green Bay 15 in the second quarter, and he accelerated down the right sideline before finally being pushed out of bounds, again at the Washington 33.
- ▶vs. Miami (10/17): Posted seven stops (all solo), including one for a loss, and an INT...Picked off Miami QB Chad Henne in the first quarter at the Green Bay 14, both stopping a Dolphins' scoring opportunity with 1:17 remaining and setting up an 86-yard TD reception by WR Greg Jennings on the following play...Marked the third straight year he posted consecutive games with an INT.
- ▶vs. Minnesota (10/24): Put together another strong performance, participating in 64 plays spending only four less than every Minnesota offensive snap on the field and posting four tackles (three solo) and a pass defensed...Helped hold QB Brett Favre to a 50.4 QB rating, and WR duo of Randy Moss and Percy Harvin to a combined eight receptions for 95 yards, with one TD.
- ▶at New York Jets (10/31): Turned in another sparkling performance against top competition, recording five tackles (all solo), an INT, a forced fumble, a fumble recovery and two passes defensed...Recovered a fumble forced by LB Frank Zombo on the first play of the second quarter, ending a promising drive for the Jets at the Green Bay 33...Caused a fumble by RB LaDainian Tomlinson later in the second quarter that the RB recovered...With under five minutes remaining in the first half, intercepted QB Mark Sanchez on an inside slant to Jerricho Cotchery at the Green Bay 40. Stripped the ball away from the WR after the quick slant as they both rolled to the turf, and a replay challenge upheld the ruling on the field...Third game out of the last four that he recorded an INT.
- ▶vs. Dallas (11/7): Started at RCB and had six solo stops and a pair of passes

defensed.

▶at Minnesota (11/21): A key contributor in a masterful performance for the defense...Had three tackles (two solo), an INT and two passes defensed... Biggest play came late in the second quarter, with the Vikings on a promising drive and Packers holding a 10-3 lead. Stepped in front of a slant intended for Harvin at the Green Bay 18, and returned it 14 yards. The INT gave the Packers offense the ball with 1:03 remaining, enough time to march for a quick TD. The drive was capped by a three-yard scoring grab by WR James Jones with five seconds remaining in the half...Returned a punt 13 yards in the third quarter.

98 C.J. Wilson, DE, Rookie, East Carolina

Rookie made the final roster as the sixth defensive lineman and had played primarily on special teams until vs. Miami, and then became a key member of the defensive line rotation against Minnesota with the injury to DE Cullen Jenkins...Even with the veteran's return to the lineup, turned in another productive performance at New York, and his now firmly established as a key part of the defensive line rotation...A highly-productive 4-3 DE at East Carolina, playing in 54 games and posting 27 sacks.

- ▶at Philadelphia (9/12): Inactive.
- ▶vs. Buffalo (9/19): Reserve at DE, had a tackle and a QB hit.
- ▶at Chicago (9/27): Played on defense.
- ▶vs. Detroit (10/3): Played on special teams.
- ►at Washington (10/10): Participated primarily on special teams, and saw action on four plays on defense.
- ▶vs. Miami (10/17): Saw his first extended action of the season on defense, starting the first game of his career, participating in 27 plays and recording four tackles (two solo)...Top play came when he met RB Ricky Williams in a crease, stopping the RB in his tracks after a 1-yard gain.
- ▶vs. Minnesota (10/24): After Jenkins suffered a calf injury while warming up prior to the contest, unexpectedly became a key part of the defensive front, participating in 40 plays...Posted a career-high nine tackles (five solo) and a QB hit...Biggest play came on LB Desmond Bishop's third-quarter INT, when Wilson drilled QB Brett Favre as he stepped up to throw the ball to WR Randy Moss. Under Wilson's heavy pressure, Favre instead tossed it right to Bishop, who returned it 32 yards for a TD. The play gave Green Bay a 28-17 lead.
- ►at New York Jets (10/31): Continued his emergence as an important component of the defensive front, starting and recording three tackles (two solo), one tackle for a loss and a QB hit.
- ►vs. Dallas (11/7): Participated in 18 plays and had three tackles (two solo), a sack and a QB hit...Dropped QB Jon Kitna for a sack on the game's last play.
- ►at Minnesota (11/21): Participated in 20 plays and had one QB pressure in a banner day for the defense.

21 Charles Woodson, CB, 13th Year, Michigan

In 2010, the veteran CB has continued to be one of the club's most indispensible players as an encore to 2009, when he was voted the NFL Defensive Player of the Year...After 10 games, ranks second on the team with 75 tackles (54 solo) and also has seven passes defensed, six tackles for a loss, four forced fumbles, a sack, a fumble recovery and two INTs, including one with a TD return... Two INTs in 2010 gives him 30 since joining the Packers in 2006...Had a 48-yard INT return for a TD vs. Detroit, his eighth since arriving in Green Bay, breaking a tie with Herb Adderley (seven, 1961-69) to move into sole possession of first in club record books. It was his ninth defensive score as a Packer, which extended his team record, and the 10th INT return for a TD in his career (two with Oakland)...The 10th INT return for a score moved him into the No. 3 spot in NFL history, trailing only Rod Woodson (12) and Darren Sharper (11)... The only player in NFL history to score on an INT return in five straight seasons...Currently has 47 career INTs, with more than half (30) coming in his four-plus seasons in Green Bay...In 2009 selected to the Pro Bowl for the sixth time and for the second straight season with a career-high nine INTs and a team-high four forced fumbles...Honored as NFC Defensive Player of the Week after his performance vs. Detroit, the fourth time he has won the award, including twice last season (Weeks 10 and 12)...Also

was named NFC Defensive Player of the Month three times in 2009, an unprecedented achievement.

- ▶at Philadelphia (9/12): Started at LCB and rarely exited the field, leading the secondary with five tackles, causing a fumble and notching a pass defensed...Appeared to have his first INT of 2010 early in the second quarter, but the play was reversed on an opponent's challenge...On the Eagles' first drive of the second half, forced a fumble by RB Eldra Buckley that was recovered by Tramon Williams at the Green Bay 38. The turnover led to a 62-yard TD drive for the Packers...Efforts of the secondary combined to hold Eagle WR stalwarts Jeremy Maclin and DeSean Jackson to eight catches for 68 yards.
- ▶vs. Buffalo (9/19): Despite missing practice time with an injured toe, participated in nearly every play and had five stops (four solo), a tackle for a loss and a QB hit...Game was the 170th of his NFL career.
- ►at Chicago (9/27): Had five tackles (four solo), two tackles for a loss, a forced fumble and a QB hit...On a second-quarter drive, filled a crease off left tackle to dump RB Matt Forte for a 7-yard loss on first down, and the Bears were forced to punt two plays later.
- ▶vs. Detroit (10/3): Turned in a memorable performance, with a career-high 14 tackles (11 solo), three passes defensed, and an INT with a 48-yard return for a TD in the third quarter...Named NFC Defensive Player of the Week...Made the diving INT of QB Shaun Hill pass intended for WR Calvin Johnson at the Lions 48, jumped to his feet and ran down the right sideline between blockers before leaping into the end zone...Became the first player in NFL history to post an INT for a TD three straight seasons against the same team, having picked off passes for TDs each of the last two seasons against the Lions at Ford Field...Also made three crucial plays on the Lions' final drive, dropping RB Jahvid Best for a 1-yard gain, and breaking up consecutive passes to Johnson to force a punt at the Green Bay 37. The Packers were able to run out the remaining 6:32 to clinch the victory.
- ▶at Washington (10/10): Started at LCB and had seven tackles and a pass defensed...Part of a defensive effort that held Washington to just 51 yards rushing on 21 carries...Upended RB Ryan Torain on the Redskins' first play from scrimmage for no gain, and on the following play DT B.J. Raji stuffed Torain for a 1-yard loss. The next snap sailed over QB Donovan McNabb's head for a loss of 22. The defensive stand forced a Washington punt after a Packers' fumble and return to the Green Bay 21 on the game's second play.
- ightharpoonupvs. Miami (10/17): Posted eight tackles (six solo)...Injured briefly late in the contest but returned to action.
- ▶vs. Minnesota (10/24): Started at LCB, the 175th game of his NFL career... Posted nine stops (six solo) and a tackle for a loss...Met RB Adrian Peterson in a crease and dropped him for a 1-yard loss on the Vikings' final possession...Helped hold QB Brett Favre to a 50.4 QB rating, and WR duo of Randy Moss and Percy Harvin to a combined eight receptions for 95 yards, with one TD.
- ▶at New York Jets (10/31]: Recorded four tackles (three solo), an INT and a pair of passes defensed...Made one of the biggest plays of the game, with an INT with 10:34 remaining in the contest. Stripped the ball away from Dustin Keller for an INT, arriving in unison with the ball and ripping it from the TE's arms for the turnover as both players fell to the turf at the Green Bay 43. Packers would march 34 yards on the ensuing drive, with K Mason Crosby adding a 41-yard FG to push the lead to 6-0...It was his 30th INT since joining the Packers in 2006...70th start, and game played, since arriving in Green Bay in 2006.
- ▶vs. Dallas (11/7): Had another sparkling performance, posting five stops, two tackles for a loss, a sack, a QB hit and a forced fumble...Recorded his first sack of the season in the third quarter, dumping QB Jon Kitna for a 6-yard loss to force a Dallas punt. The Packers would march for a TD on their next drive for a 35-7 lead...In the fourth quarter, stopped WR Dez Bryant for a 2-yard loss on a screen pass and RB Marion Barber on a draw for a 1-yard loss on successive plays.
- ▶at Minnesota (11/21): Contined his streak of big games for the club, tying for the lead among the defensive backs with seven stops (six solo) and adding a QB hit and a forced fumble...With Minnesota leading 3-0, ended a potential scoring drive for the Vikings in the second quarter, stripping RB Toby Gerhart after a reception of a short pass. LB A.J. Hawk recovered the loose ball at the Green Bay 35...Forced fumble tied his career-high for

58 Frank Zombo, LB, Rookie, Central Michigan

After making the team as a non-drafted free agent, has quickly emerged as a defensive contributor and has started four contests...Has become a consistent starter at ROLB with the season-ending injury to Brad Jones (knee)...Through 10 games, has recorded 45 tackles (30 solo), two sacks, four tackles for a loss, a forced fumble and five QB hits...Former college DE who made the transition to OLB and played his way onto the roster by making opportunistic plays throughout the preseason...A four-year letterman and three-year starter at Central Michigan, finished career ranked second in school history with 25.5 sacks and was an All-Mid-American Conference choice in 2009.

- ▶at Philadelphia (9/12): Only appeared in four plays from scrimmage in his first NFL game, but registered his first sack, dropping QB Michael Vick for an 8-yard loss with 11 minutes remaining in the contest...Became the first Packers rookie to post a sack in his first game since DE Jamal Reynolds in 2001...Also played on special teams.
- ▶Buffalo (9/19): Played on special teams and on defense.
- ▶at Chicago (9/27): With Brad Jones on inactive list with an injured knee, started the first game of his career and had four tackles, a tackle for a loss, a sack and a QB hit...Second sack of his career came on the third play from scrimmage, when he drilled QB Jay Cutler for a 10-yard loss.
- ▶vs. Detroit (10/3): Started at ROLB and had six tackles and a tackle for a loss
- ►at Washington (10/10): Played in reserve after starting the previous two weeks, and had two tackles while appearing in 30 plays...Also played on special teams.
- ▶vs. Miami (10/17): Played extensively throughout the second half after the injury to OLB Brady Poppinga in the second quarter...Finished with seven tackles (four solo).
- ▶vs. Minnesota (10/24): With the Packers down to three health defensive linemen, played some defensive end during the game...Participated in 15 plays in the contest and had two solo tackles...Also played on special teams.
- ▶at New York Jets (10/31]: Started at ROLB and also saw action at DE with the injury-depleted defensive line...Played 65 plays and had a career-high nine tackles (five solo), a forced fumble, a QB hit and a pressure...Caused a fumble in the second quarter, ending a promising Jets drive after stripping Brad Smith while New York operated out of the 'wildcat' formation. Dropped the WR at the Green Bay 29, and the loose ball was recovered by CB Tramon Williams.
- ▶vs. Dallas (11/7): Started at ROLB and tied for the team lead with six stops (five solo), including one for a loss...Also had a QB hit.
- ▶at Minnesota (11/21): Part of a stellar defensive effort, started at ROLB and tied for the team lead with eight stops (six solo), the second-highest tackle total of his brief career...Added a QB pressure...Snuffed out a short pass play to Visanthe Shiancoe in the fourth quarter, dropping the TE immediately for no gain.