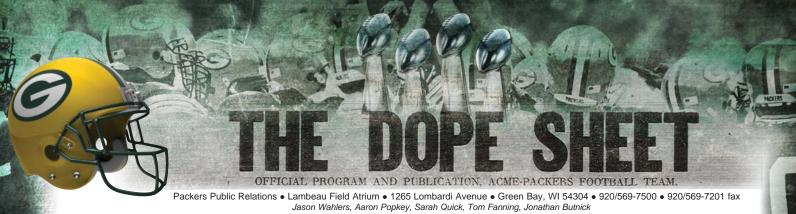


## **PACKERS WEEKLY MEDIA INFORMATION PACKET**

GREEN BAY PACKERS VS NEW ORLEANS SAINTS THURSDAY, SEPTEMBER 8, 2011 @ 7:30 PM CST - LAMBEAU FIELD



VOL. XIII; NO. 8

GREEN BAY, SEPT. 4, 2011

WEEK 1

NEW ORLEANS (0-0) AT GREEN BAY (0-0) Thursday, Sept. 8 ● Lambeau Field ● 7:30 p.m. CDT

#### PACKERS HOST SAINTS TO KICK OFF 2011 NFL SEASON

Green Bay kicks off its 93rd season in team history – and 91st as a member of the National Football League – by hosting New Orleans on Thursday evening in a nationally televised contest, just the third Thursday night game in Lambeau Field annals.

The game will be a matchup of the last two Super Bowl winners, the first time since 2000 and the seventh time ever that the two most recent world champions will meet in Week 1. In 2000, the St. Louis Rams, who won Super Bowl XXXIV, hosted the Denver Broncos, who won Super Bowl XXXIII, on Monday Night Football in the season opener.

It will mark the third time in the past four seasons that the Packers have opened the season with a nationally televised prime-time contest at home, and the first time in franchise history that Green Bay kicked off a season on a Thursday. In 2008, Green Bay hosted Minnesota on *Monday Night Football*, while in 2009, the Packers played host to Chicago in a Sunday night contest.

Green Bay is 5-0 all-time in prime-time season openers (four on Monday night, one on Sunday night).

This will be only the second time in team history that the Packers have opened the season against the Saints. Green Bay traveled to New Orleans for the 1977 season opener and emerged victorious, 24-20.

► The Saints will be making only their fourth trip to Lambeau Field in franchise history (the teams played seven times in Milwaukee from 1968-85), with the most recent visit coming in 2006. This will be the fourth time overall in the past seven seasons that the teams have met.

► Green Bay and New Orleans are the only two teams in the league to finish in the top 10 in total offense each of the past five seasons.

▶ Thursday's game is also a matchup of the two most successful teams in the NFC since 2006. Including the postseason, the Packers rank No. 2 in the conference in winning percentage at .609 (53-34), trailing only New Orleans (.616, 53-33) over that span.

#### WITH THE CALL

NBC Sports will broadcast the NFL-opening contest to a national audience. Play-by-play man AI Michaels joins color commentator Cris Collinsworth in the booth with Michaele Tafoya reporting from the sidelines.

Fans also can check out the action online, where the broadcast will be streamed on NBCSports.com and NFL.com.

► Milwaukee's WTMJ (620 AM), airing Green Bay games since 1929, heads up the 52-station Packers Radio Network, with **Wayne Larrivee** (play-by-play) and two-time Packers Pro Bowler **Larry McCarren** (color) calling the action. The duo enters its 13th season of broadcasts together across the Packers Radio Network, which covers 43 markets in five states

► Westwood One radio will air the game across the country. **Kevin Harlan** (play-by-play) and **Boomer Esiason** (analyst) will call the action, with **Mark Malone** on the sidelines. **Jim Gray** hosts pregame and halftime shows.

For out-of-town listeners, the broadcast is available on Sirius Satellite Radio as part of the network's NFL Sunday Drive.

#### STARTING STRONG

son openers was in 1980-84.

For the fifth time in six years under Head Coach **Mike McCarthy**, Green Bay will start its season in front of the home crowd at Lambeau Field.

The Packers have won four straight season openers overall (2007-10), the first time since 1996-1999 that the team emerged victorious in four consecutive opening games. The last time Green Bay won five straight sea-

► Green Bay is the lone NFC team to win its season opener each of the past four years, joining New England and Pittsburgh as the only teams in the league to accomplish the feat over that span.

► McCarthy is the first Packers head coach to win four consecutive season openers since Bart Starr did so from 1980-83.

► Home openers have become near habit for the Packers, as 31 of 42 regular-season openers since the AFL-NFL merger (1970) have been in front of a home crowd.

► Since McCarthy took over in 2006, the Packers have an 11-6 (.647) mark in the month of September. That winning percentage is tied for No. 5 in the NFL over that span.

PRESEASON		
Date	Opponent Time	TV
Sat., Aug. 13	at Cleveland Browns L, 17-27	(57,077)
Fri., Aug. 19	ARIZONA CARDINALS (Gold Pkg.) W, 28-20	(67,688)
	(Midwest Shrine Game)	
Fri., Aug. 26	at Indianapolis Colts	(65,285)
Thu., Sept. 1	KANSAS CITY CHIEFS	(67,555)
	(Bishop's Charities Game)	

#### **REGULAR SEASON** Date Opponent Time Thu., Sept. 8 NEW ORLEANS SAINTS . . . . . . . 7:30 p.m. at Carolina Panthers . . . . . . . . . . . . . . . . . 12 noon Sun., Sept. 18 Sun., Sept. 25 at Chicago Bears . . . . . . . . . 3:15 p.m. F<sub>0</sub>X Sun., Oct. 2 DENVER BRONCOS (Gold Pkg.) . . . . 3:15 p.m. CBS Sun., Oct. 9 NBC at Atlanta Falcons . . . . . . . . . 7:20 p.m. Sun., Oct. 16 ST. LOUIS RAMS ..... 12 noon FOX Sun., Oct. 23 at Minnesota Vikings..... 3:15 p.m. FOX Sun., Oct. 30 at San Diego Chargers. . . . . . . . . 3:15 p.m. Sun., Nov. 6 F<sub>0</sub>X Mon., Nov. 14 MINNESOTA VIKINGS . . . . . . . 7:30 p.m. ESPN Sun., Nov. 20 TAMPA BAY BUCCANEERS (Gold Pkg.) . . \*12 noon **FOX** Thu., Nov. 24 F<sub>0</sub>X Sun., Dec. 4 at New York Giants . . . . . . . . . \*3:15 p.m. Sun., Dec. 11 OAKLAND RAIDERS . . . . . . \*12 noon Sun., Dec. 18 at Kansas City Chiefs.....\*12 noon Sun., Dec. 25 CHICAGO BEARS......7:20 p.m.

\*—Start time and broadcast may shift due to NFL flexible scheduling

DETROIT LIONS ..... \*12 noon

#### **NFL POSTSEASON DATES**

Jan. 7-8	AFC and NFC Wild Card Playoffs
Jan. 14-15	AFC and NFC Divisional Playoffs
	AFC and NFC Championship Games
	AFC-NFC Pro Bowl at Aloha Stadium. Honolulu
Feb. 5 Suber Bowl	XI VI at Lucas Oil Stadium, Indianapolis, Indiana



Sun., Jan. 1



#### PROLIFIC OFFENSES SQUARE OFF

In each of the five seasons under Head Coach **Mike McCarthy**, the offensive play-caller, the Packers have finished in the top 10 in total offense.

- ► Wth an average of 358.1 yards per game, Green Bay checked in at No. 9 in the team offensive rankings in 2010.
- ▶ That included the No. 5 passing offense at 257.8 yards per contest, following up an average of 261.3 net passing yards per game in 2009. It was the **first time in franchise history** that the Packers have averaged 250.0 net passing yards in back-to-back seasons.
- ► New Orleans is the only other NFL team to have ranked in the top 10 each of the last five seasons.
- ► The Packers check in at No. 6 in the league since 2006 with a scoring average of 25.1 points per game, while New Orleans ranks No. 3 with an average of 26.9 points per contest over that span.
- ▶ Both teams have been especially productive through the air since '06, with Green Bay ranking No. 3 in the NFL with an average of 266.2 gross passing yards per game and New Orleans ranking No. 1 with an average of 290.6 yards per game.
- ► The productivity for both teams wasn't limited to the offensive side of the ball in 2010. Green Bay checked in at No. 2 in the NFC and No. 5 in the NFL in total defense while New Orleans ranked No. 1 in the conference and No. 4 in the league.
- ► A look at where the two teams have ranked in total offense since 2006, the year McCarthy and Saints head coach Sean Payton each took over their respective clubs.

	GREEN BAY	NEW ORLEANS
2010	9th (358.1)	6th (372.5)
2009	6th (379.1)	1st (403.8)
2008	8th (351.1)	1st (410.7)
2007	2nd (370.7)	4th (361.3)
2006	9th (341.1)	1st (391.5)

#### **PRIME-TIME PERFORMERS**

The Packers have become accustomed to starting their season in prime time in front of a national audience, with Thursday's opener against the Saints the third time in the past four seasons they have kicked off the season on a national stage under the lights.

- ► The other two games over the past four seasons have also come at Lambeau Field, with the Packers hosting a pair of division rivals, Minnesota on *Monday Night Football* in 2008 and Chicago in a Sunday night contest in 2009.
- ▶ It will mark the first time in team history that the Packers have opened the season on a Thursday night. Green Bay has played two Thursday evening contests under Head Coach **Mike McCarthy**, a 37-27 loss to Dallas on Nov. 29, 2007, at Texas Stadium, and a 9-7 win over Minnesota on Dec. 21, 2006, at Lambeau Field.
- ► This will be just the third Thursday night game in Lambeau Field history, with the others coming on Oct. 17, 1991, vs. Chicago (L, 10-0) and Dec. 21, 2006, vs. Minnesota (W, 9-7).
- ► The Packers are 5-0 in prime-time openers, with four of those contests coming on *Monday Night Football* and one on Sunday evening (vs. Chicago, 2009):

Game	Site/Date
Green Bay 21, Chicago 15	at Green Bay, 9/13/09
Green Bay 24, Minnesota 19	at Green Bay, 9/8/08
Green Bay 24, Carolina 14	at Carolina, 9/13/04
Green Bay 38, Chicago 24	at Green Bay, 9/1/97
Green Bay 23, N.Y. Jets 7	at Milwaukee, 9/17/73

#### **SUPER SHOWDOWN**

Thursday's NFL opener between the Packers and Saints will be a matchup of the last two Super Bowl winners, the first time since 2000 that the two defending world champions will meet in Week 1.

- ▶ In 2000, the St. Louis Rams, who won Super Bowl XXXIV, hosted the Denver Broncos, who won Super Bowl XXXIII, on *Monday Night Football* in the season opener. The Rams beat the Broncos, 41-36, at Trans World Dome.
- ► This will be the seventh time ever that the two most recent Super Bowl winners met in the season opener.

<u>Game</u>	Site/Date
St. Louis 41, Denver 37	at St. Louis, 9/4/00
Washington 35, Dallas 16	at Washington, 9/6/93
N.Y. Giants 16, San Francisco 14	at New York, 9/2/91
N.Y. Giants 27, Washington 20	at New York, 9/5/88
Chicago 34, N.Y. Giants 19	at Chicago, 9/14/87
L.A. Raiders 23, San Francisco 17	at San Francisco, 9/12/82

This will also mark the eighth straight year that the defending Super Bowl champion has opened the NFL season in front of its home crowd on a Thursday night.

<u>Game</u>	Site/Date
New Orleans 14, Minnesota 9	at New Orleans, 9/9/10
Pittsburgh 13, Tennessee 10	at Pittsburgh, 9/10/09
N.Y. Giants 16, Washington 7	at New York, 9/4/08
Indianapolis 41, New Orleans 10	at Indianapolis, 9/6/07
Pittsburgh 28, Miami 17	at Pittsburgh, 9/7/06
New England 30, Oakland 20	at New England, 9/8/05
New England 27, Indianapolis 24	at New England, 9/9/04

#### THE DRIVE FOR THE RECORD

WR **Donald Driver** enters Thursday's season opener needing just 42 receiving yards to set the career franchise record.

- ▶ Driver comes into the game with 9,615 career receiving yards, No. 2 on the Packers' all-time list behind only James Lofton (9.656).
- ▶ Driver already ranks as the franchise's all-time leader in receptions, having surpassed Sterling Sharpe (595) in 2009.
- ► With 698 career catches, Driver needs just two more to become the 33rd player in NFL history to hit the 700-reception mark for his career.
- ► A look at where Driver ranks in franchise history:

Player 1. Donald Driver 2. Sterling Sharpe 3. James Lofton	<b>Receptions 698</b> 595 530
Player 1. James Lofton 2. Donald Driver 3. Sterling Sharpe	Receiving Yards 9,656 <b>9,615</b> 8,134
Player 1. Donald Driver 2t. James Lofton 2t. Sterling Sharpe	1,000-Yard Seasons 7 5 5

#### PACKERS VS. SAINTS - WEEK 1

#### A LOOK AT THE 53

General Manager **Ted Thompson** and Green Bay's football-operations staff finalized the opening-day roster on Saturday.

- ▶ It's a balanced roster for Green Bay, which holds 24 offensive players, 26 defensive players and three specialists.
- ▶ The breakdown by position is fairly consistent with last year's opening-day roster. The position groups that are different this season compared to last year are running back (two in 2010, three in 2011), fullback (three in 2010, one in 2011), tight end (four in 2010, five in 2011), offensive line (10 in 2010, eight in 2011) and linebacker (eight in 2010, 10 in 2011).
- ▶ Of the 53 players on Green Bay's roster, 34 of them (64.2 percent) were drafted by the Packers, and 41 of them (77.4 percent) played in a game for the Packers in 2010.
- ► Seven of the team's draft picks from 2011 made the 53-man roster. For the second straight season, three non-drafted free agents (S M.D. Jennings, LB Jamari Lattimore and LB Vic So'oto) also made the final roster.
- ► The 10 rookies on the team are the only ones yet to play in an NFL regular-season game.
- ► More than half the players (27) on Green Bay's roster entered the league as a sixth-round or seventh-round pick or as an undrafted player.
- ► Of the 53 players on the roster, 47 of them (88.7 percent) are 28 years old or younger.

GREEN BAY'S ROSTER	
BY AGE	
21-24	22 players
25-28	25 players
29-32	3 players
33-plus	3 players
DV EVDEDIENCE	
BY EXPERIENCE R/1	10 players
2-3	18 players
4-5	13 players
6-9	8 players
10-plus	4 players
BY DRAFT ROUND	
1st	8 players
2nd/3rd	11 players
4th/5th	7 players
6th/7th	13 players
Undrafted	14 players

#### AT THE HELM

Having led Green Bay to the playoffs in three of his five seasons as head coach, **Mike McCarthy** joined Vince Lombardi and Mike Holmgren as the only coaches to guide the Packers to the Super Bowl.

- ► McCarthy led the Packers to a Super Bowl win in his fifth season in Green Bay, the same point that Holmgren led the Packers for the first time to the NFL title game in 1996.
- ► McCarthy joined Pittsburgh's Bill Cowher (2005) as the only Super Bowlwinning coaches to lead their respective teams to three road wins as the No. 6 seed in the postseason en route to a world title.

- ► The Packers' 21-14 win at Chicago was their second NFC Championship Game appearance in four seasons, the only team in the conference to do so over that span.
- ► Including playoffs, McCarthy guided the Packers to a 25-12 mark (.676) over the past two seasons. Green Bay's 25 victories ranked No. 3 in the NFL over that span behind only New Orleans (27) and Indianapolis (26).
- ►That included 11 wins on the road, which was tied for No. 3 in the league since 2009.
- ► Since taking over as head coach in 2006, McCarthy has a 53-34 overall record (.609), which includes a 5-2 mark (.714) in the postseason.
- ► McCarthy's .714 winning percentage in the playoffs is tied for No. 1 among active NFL head coaches, matching the mark of New England's Bill Belichick (15-6) and Pittsburgh's Mike Tomlin (5-2). McCarthy trails only the legendary Vince Lombardi (9-1, .900) for the top postseason winning percentage in franchise annals. With the five postseason wins, McCarthy trails only Lombardi and Holmgren (nine each) for the most in Packers history.
- ► The Packers have a 21-9 (.700) regular-season record against NFC North opponents under McCarthy, a dvisional record that ranks first among NFC teams over that period and tied for No. 4 in the NFL behind only New England and San Diego (23-7, .767) and Indianapolis (22-8, .733).
- ► Green Bay posted a 4-2 record in the NFC North in 2010, the fifth straight season under McCarthy that the Packers won at least four contests in their division. The Packers and New England were the only NFL teams to post four-plus wins in their division each year from 2006-10.

#### PRODUCTION ON BOTH SIDES OF THE BALL IN 2010

Green Bay was one of four teams in the NFL to have both the offense (No. 9) and defense (No. 5) rank among the league's top 10 in 2010. It was the second straight year the Packers had both units finish in the top 10 with the 2009 team featuring the No. 6 offense and the No. 2 defense, and it marked the first time Green Bay had accomplished that feat since 1997-98.

- ► Green Bay's offense ranked among the league's top 10 for the fifth consecutive season and posted its most prolific performance against the Giants in Week 16 when it recorded a season-high 515 yards, the highest total since the Packers registered 548 at Oakland on Dec. 22, 2003.
- ▶ Despite missing the Week 15 contest at New England due to a concussion, QB Aaron Rodgers finished among the top 10 in nearly every significant passing category for the second straight season.
- ▶Rodgers spread the ball around, with three wide receivers hitting the 50-catch mark for the first time in franchise history. **Greg Jennings** (76), **Donald Driver** (51) and **James Jones** (50) all posted 50 receptions on the season as the Packers were one of only five NFL teams in 2010 to have three WRs with 50-plus receptions.
- ▶On the other side of the ball, the Packers posted their best scoringdefense mark since the Super Bowl champion team of 1996 (13.1 ppg). Green Bay finished No. 2 in the league by giving up 15.0 points per game, trailing only Pittsburgh (14.5), highlighted by three games where the Packers' opponent did not get into the end zone.
- ▶The Packers also posted 47 sacks, the most by a Green Bay defense since the 2001 team registered 52. With the 47 sacks, the Packers finished tied for No. 2 in the NFL behind only Pittsburgh (48), the highest ranking in the category in franchise history.
- ► Green Bay finished No. 6 in the NFL with 32 takeaways, including 24 interceptions (No. 2). It was the second straight 30-plus takeaway season for the Packers, the first time they had accomplished that feat since 2002-03.



# THE DOPE ON THIS WEEK'S OPPONENT:

Packers vs. New Orleans Saints: All-time regular season:

14-7-0

**All-time, home:** 8-2-0 **Streaks:** The Saints have won three of the last four meetings.

Last meeting, regular season:

Nov. 24, 2008, at Louisiana Superdome; Saints won, 51-29

Last meeting, regular season, in Green Bay:

Sept. 17, 2006; Saints won, 34-27

#### **COACHES CAPSULES**

Mike McCarthy: 53-34-0, .582, (incl. 5-2 postseason); 6th NFL season Sean Payton: 53-33-0, .616, (incl. 4-2 postseason); 6th NFL season

Head to Head: Payton 2-0

vs. Opponent: McCarthy 0-2 vs. Saints; Payton 2-0 vs. Packers

MIKE McCARTHY...Is in sixth year as the Packers' 14th head coach.

- ► Having led Green Bay to the playoffs three of his five seasons with the team, he joined Vince Lombardi and Mike Holmgren as the only coaches to guide the Packers to a Super Bowl title with a win over Pittsburgh in Super Bowl XLV.
- ► His .714 winning percentage (5-2) in the postseason is tied for first among active NFL head coaches, matching the mark of New England's Bill Belichick (15-6) and Pittsburgh's Mike Tomlin (5-2).
- ▶ One of only two coaches, along with New Orleans' Sean Payton, to have his offense ranked in the top 10 in total yardage each of the last five seasons.
- ► Was named Packers head coach on Jan. 12, 2006, his first head-coaching job after 13 years as an NFL assistant.
- ► Honored as the 2007 Motorola NFL Coach of the Year and NFL Alumni Coach of the Year.
- ► Became the first Packers coach since Lombardi to lead the team to a championship game in his second season.

**SEAN PAYTON...**Is in sixth year as the Saints' 14th head coach.

- ► Led the Saints to a victory in Super Bowl XLIV and guided the team to two division titles and two conference championship game appearances in his first four seasons.
- ► Earned unanimous NFL coach of the year honors in his first season in 2006 and received the same honors from some outlets in 2009.
- ►His offenses have ranked in the top 10 in the NFL in each of his five seasons at the helm.
- ▶ Came to New Orleans after three-year stint in Dallas as assistant head coach, while also coaching the quarterbacks (2003-04) and coordinating the passing game (2005). Other NFL stops include the New York Giants (1999-2002), spending the last three seasons as offensive coordinator, and Philadelphia Eagles (1997-98) as quarterbacks coach.
- ► Passed for a school-record 10,665 yards at Eastern Illinois, then the third-highest total in NCAA Division I-AA history.

#### THE PACKERS-SAINTS SERIES

These teams meet for the fourth time in seven seasons after having met only once in the previous nine years.

- ▶ These clubs launched their series in 1968, when former Vince Lombardi assistants Phil Bengston (Packers) and Tom Fears (Saints) met in Milwaukee. The Packers, one year after winning Super Bowl II, defeated the second-year Saints, 29-7. Fears, who coached Super Bowl I hero Max McGee with the Packers from 1962-65, was New Orleans' first head coach.
- ► Green Bay's 52-3 victory in 2005 was the most lopsided in the series history, eclipsing the Packers' 35-7 victory in New Orleans on Dec. 13, 1981.

#### **NOTABLE CONNECTIONS**

Packers Head Coach Mike McCarthy served as the Saints offensive coordinator from 2000-04...Other members of the Packers staff who coached in New Orleans include defensive coordinator Dom Capers (1986-91), quarterbacks coach Tom Clements (1997-99), tight ends coach Ben McAdoo (2004) and assistant head coach/linebackers Winston Moss (2000-05)...Packers offensive line coach James Campen played two seasons in New Orleans (1987-88) after playing collegiately at Tulane... Running backs coach Jerry Fontenot played center for the Saints for seven seasons (1997-2003)...Packers safeties coach Darren Perry played for the Saints in 2000, the final year of his nine-year playing career... Packers offensive quality control coach Joel Hilgenberg played 10 seasons (1984-93) for the Saints and was inducted into the Saints Hall of Fame in 2006...Packers special teams assistant Chad Morton was a fifth-round draft choice of the Saints in 2000 and played one season in New Orleans...Packers CB Tramon Williams attended Assumption High School in Napoleonville, La., and played at Louisiana Tech...Packers NT Howard Green played for the Saints for two seasons (2003-04) and is a native of Donaldsonville, La. ... Green and Packers QB Matt Flynn played at LSU...Saints FB Korey Hall was a sixth-round pick by the Packers in 2007 and played four seasons in Green Bay...Saints LB Jonathan Casillas was a three-year starter at the University of Wisconsin...Saints assistant head coach/linebackers Joe Vitt coached the defensive backs in Green Bay in 1999, the same year McCarthy was quarterbacks coach...Packers vice president of football administration/player finance Russ Ball spent six seasons (2002-07) with the Saints, the final two as vice president of football administration and the first four as senior football administrator...Saints QB coach Joe Lombardi is the grandson of legendary Packers head coach Vince Lombardi...Saints asst. special teams coach John Bonamego served as Green Bay's special teams coordinator from 2003-05...Bonamego also coached in Jacksonville with Packers defensive coordinator Dom Capers...Packers college scout Brian Gutekunst assisted the offensive line of the Saints during training camp in the summer of 1995...Saints RB Mark Ingram's father, Mark Sr., played WR for the Packers in 1995...Saints secondary coach Tony Oden served as a summer coaching intern for the Packers in 1999...Packers special teams coordinator Shawn Slocum coached at Texas A&M with Saints defensive line coach Bill Johnson...Saints coaching assistant Frank Smith was born in Milwaukee...Former college teammates include Packers LB Clay Matthews and Saints T Charles Brown and DT Sedrick Ellis (USC). Packers LB Brad Jones and Saints LS Justin Drescher (Colorado), Packers NT B.J. Raji and Saints LB Jo-Lonn Dunbar and C/G Matt Tennant (Boston College), Packers C Scott Wells and Saints DT Aubrayo Franklin and CB Jabari Greer (Tennessee), Packers CB Sam Shields and Saints TE Jimmy Graham (Miami), Green and Saints WR Devery Henderson (LSU), Packers CB Pat Lee and LB Will Herring (Auburn), Packers S Charlie Peprah and Saints S Roman Harper (Alabama), Packers T Bryan Bulaga and Saints DT Mitch King (Iowa), and Packers LB A.J. Hawk and Saints DE Will Smith and S Malcolm Jenkins (Ohio State).

#### LAST MEETING, REGULAR SEASON

Nov. 24, 2008, at Louisiana Superdome; Saints won, 51-29.

- ► Saints QB Drew Brees connected on 20-of-26 passes for 323 yards and four TDs to lead New Orleans to victory. Brees threw two 70-yard TD passes, to WRs Lance Moore and Marques Colston.
- ►QB Aaron Rodgers threw for 248 yards and two TDs on 23-of-41 passing, but was intercepted three times on the evening. Rodgers added a rushing TD.
- ►WR Greg Jennings led the Packers with eight receptions, which matched his career high, for 101 yards and a score.

#### PACKERS VS. SAINTS - WEEK 1

#### **KEEPING THEM OUT**

Having finished No. 2 in the league's final overall yardage rankings and No. 7 in points allowed in 2009, the Green Bay defense enjoyed an even more productive year when it came to keeping opponents off the scoreboard in 2010

- ►The Packers ranked No. 2 in the league in scoring defense, allowing the opposition an average of just 15.0 points per game, as they trailed only Pittsburgh (14.5) in the category.
- ► During the postseason, Green Bay allowed just 19.0 points per game, No. 1 among playoff teams that played two or more games.
- ►Including their 21-14 win at Chicago in the NFC Championship Game, the Packers allowed 17 or fewer points in 11 of 20 games last season.
- ▶In three of the Packers' playoff wins last season, they held their opponents under their regular-season scoring average. The Eagles (No. 3 at 27.4 ppg) posted just 16 points, the Falcons (No. 5 at 25.9 ppg) scored 21 points, while the Bears registered 14 (No. 21 at 20.9). Pittsburgh posted 25 points in Super Bowl XLV, just a shade above its average of 23.4 ppg during the regular season.
- ► Green Bay allowed just 24 TDs last season, the fewest by the Packers since 19 in 1996, and that total was No. 2 in the NFL behind only the Steelers (22).
- ► The No. 2 scoring ranking this season was the Packers' best mark since they finished No. 1 in the league in that category during the 1996 Super Bowl season (13.1 per game).
- ▶In the final nine regular-season games, the Packers gave up 11.6 points per contest, including five games where they held their opponents to seven points or less. In Week 15, they allowed a season-high 31 points against a New England team that finished No. 1 in the NFL in scoring offense at 32.4 per game, but 14 of those points came courtesy of an INT return for a TD as well as a long kickoff return that put New England at Green Bay's 4-yard line.
- ► Green Bay finished No. 5 in the NFL in overall defense, allowing an average of 309.1 yards per game, and No. 5 in the league in passing defense at 194.2 yards per game.
- ►With the No. 5 ranking this season and a No. 2 ranking in 2009, the Packers finished in the top five in overall defense in consecutive seasons for the first time since 1968-69.
- ▶In four playoff contests, the Packers allowed 308.5 yards per game, including just 194 total yards to Atlanta in the Divisional contest. That was the fewest yards allowed by Green Bay in a playoff game since Dec. 31, 1994, vs. Detroit (171 yards).
- ►After leading the NFL in run defense for the first time in 2009 by allowing a franchise-record 83.3 yards per game, the Packers weren't quite as productive against the run as they finished No. 18 in the league with 114.9 yards allowed per game last season.
- ► Green Bay allowed just six rushing TDs all year, which ranked No. 3 in the NFL. The Packers' 11 rushing TDs given up over the past two seasons were the fewest in a two-year span in team history.
- ▶The Packers gave up just 83.8 yards per game on the ground in the postseason, and limited Falcons Pro Bowl RB Michael Turner to only 39 yards on 10 carries in the Divisional win on Jan. 15, a yardage total that matched his season low.
- ►Until Vikings RB Adrian Peterson rushed for 131 yards in Week 7, Green Bay's defense hadn't allowed a running back to rush for 100 yards for 19 straight games. Peterson and Turner (Week 12, 2010) are the only backs to eclipse 100 yards vs. Green Bay since Week 3 of 2009.
- ►The 19-game streak was the second longest in team history since the 1970 NFL-AFL merger, trailing only a 24-game game stretch from Sept. 20, 1970-Nov. 22, 1971.
- ▶The defense limited the Eagles to a season-low 82 yards on 21 carries

- (3.9 avg.) in the Wild Card victory. Philadelphia was the only team in the league this season to average at least 4 yards per carry in all 16 games.
- ▶Under defensive coordinator **Dom Capers**, the Packers thrived in their new 3-4 scheme in 2009, finishing No. 1 against the run and No. 5 against the pass. The previous top ranking in franchise history in run defense came in 1972, when the team finished No. 2.
- ►Green Bay allowed an average of 284.4 total yards per game in '09, second behind the N.Y. Jets (252.3) and ahead of No. 3 Baltimore (300.5).
- ► A glance at where the Packers ranked in some key statistical categories in 2010:

Team 1. Green Bay 2. Pittsburgh 3. Chicago	Opponent Passer Rating 67.2 73.1 74.4
Team 1. New Orleans 2. Chicago 3. Pittsburgh 4. Green Bay	Passing TDs Allowed  13  14  15  16
Team 1t. Baltimore 1t. Pittsburgh 3. Green Bay	Rushing TDs Allowed 5 5 6
Team 1. New England 2. Green Bay 3. Philadelphia	Interceptions 25 24 23
Team 1. Pittsburgh 2t. Green Bay 2t. Oakland 2t. San Diego	<b>Sacks</b> 48 <b>47</b> 47 47

►Where some of Green Bay's defensive numbers in the regular season rank since Capers took over as coordinator in 2009:

<u>Team</u>	Rushing TDs Allowed
1. Green Bay	11
2. Pittsburgh	12
3. Baltimore	13
<u>Team</u>	Opponent Passer Rating
1. Green Bay	68.0
2. N.Y. Jets	68.2
3. New Orleans	74.3
<u>Team</u>	Interceptions
1. Green Bay	54
2. Philadelphia	48
3. New England	43
· ·	
Team	Sacks
1. Pittsburgh	95
2t. Green Bay	84
2t. Oakland	84
	• 1

#### **UNDER PRESSURE**

The Packers matched their season high with six sacks in the regularseason finale against Chicago, a fitting end to a 2010 campaign that saw them have their most productive year in the category since 2001.

- ► With 47 sacks as a team, Green Bay was tied for No. 2 in the NFL behind only Pittsburgh (48), and the Packers finished No. 1 in the league in sack vardage with 333.
- ▶The Packers' No. 2 finish in the league was the **best mark in franchise history** since sacks began to be recorded as a team stat in 1963. The previous high ranking in sacks for Green Bay was No. 3, a spot held before on three occasions (1965, 1966, 2001).
- ▶The team had 15 different players record at least a half-sack on the season, the most by the Packers since sacks became an official individual statistic in 1982 (excluding the 1987 season when replacement players contributed to a total of 17). Green Bay's total of 15 players was tied for No. 3 in the the NFL last season behind only San Diego (18) and New England (16).
- ► Green Bay's six-sack performance in Week 17 against the Bears was the Packers' sixth game with four-plus sacks on the season. That was the most by a Green Bay team since the 2006 team also posted six four-sack games. The Packers went 5-1 in those four-sack games in 2010.
- ► Since **Dom Capers** took over as defensive coordinator in 2009, the Packers have registered 84 sacks as a team in the regular season. That ranks tied for No. 2 in the NFL over that span behind only Pittsburgh (95) and is the best two-year total by Green Bay since it registered 95 from 2001-02.

#### **MAKING THEM PAY AFTER TAKING IT AWAY**

After tying for the league lead in points off of takeaways in 2009, the Packers continued that productivity once again last season.

- ► Green Bay finished No. 5 in the NFL with 111 points off of takeaways last season, the Packers' third straight top-5 ranking in the category. The Packers are the **only team in the NFL** to finish in the top 5 in points off of takeaways in each of the last three seasons.
- ►The Packers have been especially productive at Lambeau Field, having scored points off a turnover in 16 of their last 18 home games.
- ► Green Bay posted a plus-10 turnover ratio on the season (No. 4 in NFL).
- ▶ Of the Packers' 32 takeaways last season, 15 of them were converted into touchdowns. That 46.9 TD percentage ranked No. 4 in the NFL, and Green Bay's 15 TDs off of takeaways were tied for No. 2 in the league behind New England (18).
- ► Green Bay averaged 3.47 points off of turnovers in 2010, good for No. 8 in the league.
- ▶ The Packers have posted at least three INTs for TDs in each of the last three seasons. That is the first time in franchise history that Green Bay has accomplished that feat. The Packers have posted at least three INTs for TDs in four of five seasons under Head Coach Mike McCarthy.
- ►The Packers had 11 different players post an interception in 2010, the most since they registered the same number in 2002.
- ►In Green Bay's 48-21 win at Atlanta in the Divisional contest, the defense posted four takeaways, the most by the Packers in a postseason game since they recorded the same number vs. New England in Super Bowl XXXI.
- ► Green Bay led playoff teams with 48 points off of turnovers in the postseason. Of the Packers' 11 takeaways, six of them (54.5 percent) were converted into touchdowns.
- ► Those 48 points off of takeaways were the most by an NFL team in a single postseason since Dallas posted the same number in the 1992 playoffs.

- ► Green Bay posted 30 INTs and 10 fumble recoveries in 2009, which it turned into 141 points. The 40 takeaways led the NFL, and the 141 points scored off those takeaways tied New Orleans for most in the NFL.
- ►The 30 interceptions led the league and was the team's highest singleseason total since 1981, when it also had 30.
- ▶ During McCarthy's tenure, the Packers have a 36-6 (.857) regularseason record when they come out ahead in the game in turnover ratio, and a 6-20 (.231) record when they lose the takeaway battle. Under McCarthy, Green Bay is 20-3 (.870) when its turnover margin is plus-2 or better.
- ►The Packers rank No. 2 in the NFL with a plus-45 turnover ratio since 2006 behind only New England (plus-59).

<u>Turnover Margin</u>	GB Record Since 2006
minus-3 or worse	0-2 (.000)
minus-2	1-7 (.125)
minus-1	5-11 (.313)
even	6-6 (.500)
plus-1	16-3 (.842)
plus-2	9-1 (.900)
plus-3 or more	11-2 (.846)

#### **GETTING WHAT YOU EMPHASIZE**

Green Bay's defense was at its best in 2010 when it was placed in adverse situations and forced to respond.

- ►The Packers turned the ball over 22 times on the season, and the defense showed significant improvement from 2009 in not allowing those giveaways to be converted into touchdowns.
- ▶ Opponents scored just 39 points (six field goals, three TDs) following the 22 takeaways in 2010, an average of 1.77 points per giveaway. That average ranked No. 4 in the NFL, and the Packers' three TDs off of giveaways were tied for No. 2 in the NFL.
- ▶The Packers' average of 1.77 points off of giveaways was the best mark by Green Bay since 1.70 in 2000. The defense allowed five TDs on 33 giveaways that season.
- ► Green Bay had not given up a touchdown all season off a turnover until the Falcons drove for a score following QB **Aaron Rodgers**' fumble in Week 12 at Atlanta.
- ►The defense didn't get a chance to keep the Patriots out of the end zone after QB Matt Flynn's third-quarter interception at New England in Week 15, as CB Kyle Arrington returned it 36 yards for a touchdown.
- ► According to STATS LLC, the three TDs allowed were the fewest given up by Green Bay since the statistic began to be recorded in 1995.
- ► Although the Packers led the league in 2009 with 16 giveaways, a franchise record for fewest in a season, opponents were able to convert those turnovers into 70 points. The average of 4.38 points allowed per giveaway was the highest in the NFL.
- ► Another aspect of the defense that the Packers made strides last season was limiting opponents when they got inside the 20-yard line, an area of emphasis after some struggles in 2009.
- ►In 2009, the Packers ranked No. 28 in the league in red-zone defense, allowing opponents to score touchdowns on 60.9 percent of trips inside the 20.
- ▶ The Packers jumped 16 places in the league rankings in 2010, finishing No. 12 in the NFL in red-zone defense. Green Bay allowed its opponents to get into the end zone just 48.4 percent of the time (15 TDs on 31 opportunities) after penetrating the 20-yard line in 2010.
- ► Green Bay gave up an average of 4.45 points per opponent red-zone trip in 2010, which ranked No. 12 in the NFL. The Packers ranked No. 21 in the league (4.72) in the category in 2009.

#### PACKERS VS. SAINTS - WEEK 1

#### FINDING HIS WAY TO THE QUARTERBACK

Despite sitting out Green Bay's Week 6 matchup last season vs. Miami due to a hamstring injury, the first time he missed a game in his career, LB **Clay Matthews** finished No. 2 in the NFC and No. 4 in the NFL with 13.5 sacks in 2010.

- ► Matthews was named to his second straight Pro Bowl last season and was named NFL Defensive MVP by Pro Football Weekly/PFWA. He also earned NFC Defensive Player of the Year recognition from Sporting News and the Committee of 101.
- ►He received first-team All-Pro honors from *The Associated Press*, the first Packer LB to earn that recognition since Tim Harris in 1989. Matthews finished second to only Pittsburgh S Troy Polamalu in the AP Defensive Player of the Year voting.
- ►With a sack of QB Jon Kitna in the second quarter in Week 9 against Dallas, Matthews became the first Packer since the stat became official in 1982 to register a double-digit sack total in each of his first two seasons in the NFL.
- ► Matthews also posted his first career interception in Week 9, and returned the pick 62 yards for a TD on his way to earning NFC Defensive Player of the Week honors for the third time in his career. It was the second TD of his career, and both of his scores have come in primetime games. Matthews returned a fumble 42 yards for a TD in 2009 at Minnesota (Week 4) on *Monday Night Football*.
- ▶According to the Elias Sports Bureau, Matthews became the first NFL player since sacks became an official statistic in 1982 to register double-digit sacks and a defensive TD in each of his first two seasons in the NFL.
- ► With three sacks against the Buffalo Bills in Week 2, Matthews became the first Packer to post three sacks in back-to-back games since it became an official league statistic in 1982.
- ►The performance vs. Buffalo came a week after Matthews registered a career-high three sacks in the Packers' 27-20 season-opening victory at Philadelphia.
- ► Matthews was named NFC Defensive Player of the Week for Week 2, and he also won the award last season for his two-sack outing vs. Baltimore in Week 13 on MNF.
- ► Matthews' six sacks in the first two games were the most ever by a Packer to start a season.
- ► Matthews' six sacks over a two-game span rank second in team history behind only Bryce Paup, who recorded 6.5 sacks in Weeks 3-4 in 1991. Paup posted 4.5 sacks vs. Tampa Bay on Sept. 15, and then followed that up with two more the next week at Miami on Sept. 22.
- ► His 33 sack yards vs. Buffalo were the most by a Packer since DE Reggie White's 35 on two sacks vs. Minnesota on Oct. 22, 1995. Matthews ranked No. 2 in the league with 93.5 sack yards on the season, trailing only Dallas LB DeMarcus Ware (110.5).
- ► Matthews forced two fumbles in 2010, including a strip of RB Brandon Jacobs that halted a Giants' drive with New York trailing 31-17 in the third quarter in Week 16.
- ▶ With two sacks of Falcons QB Matt Ryan in the Divisional contest, Matthews became the **first player in team history** (since 1982) to post at least one sack in each of his first three career postseason games. With 4.5 career sacks in the postseason, Matthews already ranks No. 2 in team playoff annals behind only DE Reggie White (eight).
- ► Matthews' 3.5 sacks last postseason were the most in franchise history (since 1982) in a single postseason.
- ►In 31 career regular-season games played, Matthews has posted two or more sacks in a game five times. All five of those two-sack games came in Matthews' first 18 games in a Packers uniform, breaking White's franchise mark of four in his first 18 games with Green Bay (1993-94).
- ► Matthews' 17 sacks in his first 20 games were the most ever by any NFL player to start a career. It topped the previous mark of 16.5 set by San Diego's Leslie O'Neal (1986, 1988) and the N.Y. Jets' John Abraham (2000-01).

- ► In 2009, Matthews set a Packers rookie record with 10 sacks on his way to earning Pro Bowl honors, the first Green Bay rookie to be named to the all-star game since Hall of Fame WR James Lofton in 1978.
- ► Here is a look at some of Matthews' numbers since entering the league in 2009:

Player 1. DeMarcus Ware, DAL 2. Jared Allen, MIN 3t. Clay Matthews, GB 3t. Dwight Freeney, IND 3t. LaMarr Woodley, PIT	<b>Sacks</b> 26.5 25.5 <b>23.5</b> 23.5 23.5
Player 1. Trent Cole, PHI 2. Dwight Freeney, IND 3. DeMarcus Ware, DAL 4. Clay Matthews, GB	Sack Yardage 181.5 169.5 161.5 <b>156.5</b>

#### **SHUTTING IT DOWN**

Green Bay had its most productive season defending the pass under Head Coach **Mike McCarthy** in 2010, finishing near the top of the league in several categories.

- ▶The Packers allowed their opponents just 194.2 passing yards per game, which topped Green Bay's best mark under McCarthy. It was ahead of the 201.1 passing yards per game allowed in 2009, and was the best since 2005 (167.5).
- ► The defense limited opposing signal-callers to a passer rating of just 67.2 this season, which ranked **No. 1** in the NFL. That rating was the best by a Green Bay defense since 1997 (59.0).
- ►The Packers recorded 24 interceptions and opposing quarterbacks completed 56.2 percent of their passes (No. 4 in the NFL).
- ► Green Bay gave up only 16 TD passes in 2010 after allowing 29 TDs through the air in 2009. The 16 passing TDs were the fewest given up by Green Bay since 2001 (14).
- ► The defense carried its strong play over to the postseason as they limited opposing signal-callers to just a 67.8 passer rating (84-of-143, 974 yards, five TDs, eight INTs).
- ► A look at where Green Bay ranked in several categories in 2010:

<u>Team</u>	Passing Yards Per Game
1. San Diego	177.8
2. Oakland	189.2
3. Buffalo	192.0
4. New Orleans	193.9
5. Green Bay	194.2
<u>Team</u>	<u>Interceptions</u>
1. New England	25
2. Green Bay	24
3. Philadelphia	23
<u>Team</u>	Opp. Completion Pct.
1. N.Y. Jets	50.7
2. Oakland	53.0
3. Kansas City	54.9
4. Green Bay	56.2



#### **TAKEAWAY TRIO**

Leading the way when it comes to interceptions the past few seasons for Green Bay has been the defensive-back trio of CBs **Charles Woodson** and **Tramon Williams** and S **Nick Collins**.

- ► Woodson is No. 3 among all NFL players since 2008 with 18 interceptions behind only Eagles CB Asante Samuel and Ravens S Ed Reed (20 each), with Collins tied for the No. 4 position with 17 over that span. Williams is tied for No. 6 in the league with 15 INTs since 2008.
- ► The Green Bay threesome's combined totals of 50 INTs and 1,094 INT return yards rank No. 1 in the NFL among teammate trios.
- ► Collins ranks No. 2 among all NFL players (Reed, 558) with 439 interception return yards since '08, and Woodson inched closer with his 48-yard INT return for a TD vs. Detroit in Week 4. He sits in the No. 3 spot in the league, checking in with 396 INT return yards over the past three seasons. Williams ranks No. 8 with 259 return yards since '08.
- ► Collins has some work to do if he hopes to keep up with Woodson's pace of return TDs. Woodson leads the league since 2008 with six INT returns for touchdowns, with Collins tied for the No. 5 spot with three scores.
- ▶ The Packers ranked No. 2 in the NFL with 24 interceptions last season, and Green Bay's 54 interceptions over the past two seasons are the most in franchise history over a two-year period since the Packers recorded the same number from 1966-67.
- ► Woodson, Collins and Williams have helped put the Packers at or near the top of the leaderboard in all four interception categories since 2008:

<u>Team</u>	<u>Interceptions</u>
1. Green Bay	76
2. Baltimore	67
3. Philadelphia	63
<u>Team</u>	INT Return Yardage
1. Green Bay	1,480
2. Baltimore	1,112
3. Arizona	1,083
<u>Team</u>	Interception TDs
1. Green Bay	12
2. Baltimore	10
Bt. Tampa Bay, Tennessee	8
<u>Team</u>	INT return average
1. Arizona	21.2
2. New Orleans	20.7
3. Kansas City	20.5
4. Green Bay	19.5

#### THE PRODUCTION CONTINUES

CB **Charles Woodson** enjoyed the finest season of his career in 2009, his first year in the 3-4 scheme, and made his presence felt once again in 2010.

- ► Woodson finished No. 3 on the team with a career-high 105 tackles (79 solo) last season, easily eclipsing his previous career best of 81 tackles set in 2009.
- ►He led the Packers with a career-high five forced fumbles in 2010, his second straight season with four-plus. He is the only defensive back in the NFL to register four forced fumbles each of the past two seasons.
- ► Woodson is the only Packers defensive back since 1994 to record four forced fumbles in a season, and he has done it twice. His five forced fumbles in 2010 were the most by a Packer defender since LB/DE Keith McKenzie posted five in 1999.

- ► He was named to his seventh Pro Bowl in 2010, his third straight in a Green Bay uniform.
- ► Woodson achieved the highest individual honor bestowed upon a defensive player, taking home *The Associated Press* Defensive Player of the Year award in 2009. He also was named an *AP* first-team All-Pro.
- ► His 48-yard interception return for a touchdown in the third quarter against Detroit last season in Week 4 was his eighth career with the Packers, which set a franchise record. He had been tied with Hall of Fame CB Herb Adderley (seven, 1961-69) for the team mark.
- ▶It was also Woodson's ninth defensive TD (eight INTs, one fumble return) in a Green Bay uniform, which further extended his franchise record.
- ▶ The touchdown gave Woodson 10 interception returns for touchdowns in his career (two with Oakland), which moved him up in the NFL record books as he became just the third player in league history to post 10 career interception returns for touchdowns. He now trails only Rod Woodson (12) and Darren Sharper (11).
- ► Woodson has returned an INT for a touchdown in five straight seasons, all five of his years in Green Bay (2006-10), becoming the **first player** in **NFL history** to do so in five consecutive seasons.
- ►The score in Week 4 was also the third straight year that Woodson has returned an INT for a TD against Detroit. He became the **first player** in NFL history to return an interception for a TD in three consecutive seasons against the same team.
- ► Woodson registered two sacks in 2010, his third straight season with two-plus sacks. He became only the second defensive back in franchise history to accomplish that feat, joining S LeRoy Butler (1996-98).
- ▶In 2009, Woodson became the fourth player in NFL history since sacks became an official statistic to record at least nine interceptions and two sacks in a single season. Woodson also led the Packers with four forced fumbles.
- ►There's no doubt Woodson's career has undergone a revitalization since coming to Green Bay. He now has 47 career interceptions, which is tied for third among active NFL players. Of his interceptions, 30 have come in 78 games with Green Bay. In 106 games with the Raiders, he had 17.
- ►A look at where Woodson ranks in several categories since 2008:

look at where Woodson ranks in several categories since 2008:		
Player 1t. Asante Samuel, PHI 1t. Ed Reed, BAL 3. Charles Woodson, GB	Interceptions 20 20 18	
Player 1. Charles Woodson, GB 2t. Jabari Greer, NO 2t. Josh Wilson, WAS	Interception TDs 6 4 4	
Player 1. Ed Reed, BAL 2. Nick Collins, GB 3. Charles Woodson, GB	558 439 <b>396</b>	
<u>Defensive Back</u> 1. Charles Woodson, GB 2. Adrian Wilson, ARI 3. Bryan Scott, BUF	<b>Sacks 7.0</b> 6.5 6.0	
<u>Defensive Back</u> 1. Charles Tillman, CHI 2. Oshiomogho Atogwe, WAS 3. Charles Woodson, GB	Forced Fumbles 13 11 10	

#### TAKING HIS PLACE AMONG THE GAME'S BEST

With 35 passing attempts at Atlanta last season in Week 12, QB **Aaron Rodgers** surpassed the 1,500-attempt plateau for his career, the benchmark to qualify for career passer rating in the NFL record book.

- ► Rodgers has completed 1,038-of-1,611 passes (64.4 percent) in his career for 12,723 yards and 87 touchdowns with 32 interceptions for a 98.4 passer rating in the regular season.
- ► That rating ranks **No. 1 in NFL history**, ahead of San Diego QB Philip Rivers, who has a 97.2 career rating.
- ► Four of the top five rated passers in NFL history are active quarterbacks, with Steve Young (96.8), Tony Romo (95.5) and Tom Brady (95.2) rounding out the top five.
- ► With a passer rating of 101.2 in 2010, Rodgers became the **first quarterback in franchise history** to record a 100-plus passer rating in back-to-back seasons (103.2 in 2009).
- ▶ Rodgers joined Rivers as the only NFL signal-callers to register a 100-plus rating in each of the past two seasons, and Rodgers' combined rating of 102.3 in 2009-10 ranked No. 3 in the league behind Brady (103.1) and Rivers (103.0).
- ► Having missed the Week 15 game at New England and half of the previous game at Detroit due to a concussion, Rodgers fell 78 yards shy of his third straight 4,000-yard season.
- ► With 3,922 passing yards last season, Rodgers brought his total in three seasons as a starter to 12,394. That ranked **No. 2 in NFL history** behind only Kurt Warner (12,612, 1999-2001) for the most passing yards by a QB in his first three seasons as a starter.
- ▶ Rodgers completed 312-of-475 passes on the season, a 65.7 completion percentage that ranked No. 2 in team history behind only Brett Favre's 66.5 mark in 2007.
- ▶Rodgers has thrown just 31 interceptions in his three seasons as a starter, a 2.0 interception percentage that leads the league over that span among quarterbacks with 40 or more starts.
- ► Rodgers also ranks **No. 1 in NFL history** (min. 1,500 attempts) in career interception percentage at 2.0, ahead of Neil O'Donnell (2.1) and Brady (2.2).
- ▶Rodgers finished in the top 10 in nearly every major passing category again in 2010, despite missing the Week 15 contest at New England. He finished No. 3 in passer rating (101.2), No. 7 in yards (3,922), tied for No. 6 in TDs (28), and No. 2 in 25-yard passes (40).
- ▶Rodgers threw four TD passes at Minnesota in Week 11, his regularseason career high. His passer rating of 141.3 (22-of-31, 301 yards), was the second-best single-game mark in his career behind only a 155.4 rating at Cleveland on Oct. 25, 2009.
- ▶ Rodgers joined Eagles QB Michael Vick (at Washington, Nov. 15) and Brady (at Detroit, Nov. 25, vs. N.Y. Jets, Dec. 6) as the only QBs to post a 140-plus passer rating, 300 yards passing and four passing TDs in a game in 2010.
- ▶He matched that career-best TD total with four against the Giants in Week 16, and his 404 yards passing were a regular-season career best. It was the 10th game in which he had three-or-more TD passes and no INTs, the most by an NFL quarterback within three seasons of his first NFL start. It topped Warner's mark of nine from 1999-2001.
- ►In 2009, Rodgers threw for 4,434 yards as he became the first QB in NFL history to throw for more than 4,000 yards in each of his first two seasons as a starter.
- ▶In 2009, Rodgers joined Young (San Francisco, 1998) as the only quarterbacks in NFL history to throw for 4,000 yards and 30 TDs and rush for 300 yards and five TDs in the same season.
- ▶In 47 regular-season career starts, Rodgers has eclipsed the century mark in passer rating 25 times and recorded 14 games of 300-plus yards. He posted his 20th career 100-plus passer rating game in just his 36th career start, which ranks third among NFL QBs since 1970 behind only Warner (33) and Romo (34).
- ► Rodgers threw 70 TD passes in his first 40 career starts, a Packers franchise record.

► A look at where Rodgers ranks among NFL quarterbacks since he took over as the starter in 2008:

Passing Yards 14,077 13,202 12,793 12,394
Passing TDs 101 93 92 86
Passer Rating 103.8 102.9 99.4
Yards/Attempt 8.62 <b>7.99</b> 7.94
25-yard passes 110 104 103

#### THIRD DOWN IS THE CHARM

No quarterback has been more efficient than Rodgers on third down since 2009, and after a slow start in 2010, he picked up his play in that area.

- ▶ Over the final seven games in 2010 (missed Week 15 at New England), Rodgers was No. 2 in the NFL with a 133.7 passer rating on third down, trailing only Brady (136.3) over that span.
- ▶That came on the heels of a 65.7 passer rating for Rodgers on third down in the first eight games as he connected on just 38-of-73 passes (52.1 percent) for five TDs with five INTs, and an average of 6.22 yards per attempt.
- ▶In '09, Rodgers ranked No. 1 in the NFL in passer rating on third down at 133.5. No other quarterback in the league threw for as many yards (1,710) or touchdowns (14) on third down as Rodgers, and his passer rating was the best in the NFL since Kurt Warner's 137.3 rating in 1999 with St. Louis.
- ► A look at some of Rodgers' numbers on third down since 2009:

Player 1. Aaron Rodgers, GB 2. Tom Brady, NE 3. Drew Brees, NO	Passer Rating 116.0 111.4 100.1
Player 1. Drew Brees, NO 2. Aaron Rodgers, GB 3t. Tom Brady, NE; Matt Ryan, A	Passing TDs 27 25 Atl. 23
Player 1. Aaron Rodgers, GB 2. Philip Rivers, SD 3. Ben Roethlisberger, PIT	Yards/Attempt 9.32 8.85 8.10 * min. 100 attempts

#### JENNINGS CLOSES WITH A FLURRY

After getting off to a slower start in 2010, **Greg Jennings** was one of the most productive receivers in the NFL over the final 11 games on his way to earning Pro Bowl recognition for the first time in his career.

► Having posted 14 receptions for 183 yards (13.0 avg.) and three TDs in the opening five contests, Jennings registered 1,082 yards and nine TDs on 62 receptions (17.5 avg.) in the final 11 games, an average of 98.4 receiving yards per contest. A look at where Jennings ranked in the NFL over the last 11 weeks of the 2010 season:

Player 1. Greg Jennings, GB 2. Mike Wallace, PIT 3. Dwayne Bowe, KC	Receiving Yards 1,082 1,046 1,010
Player 1. Greg Jennings, GB 2. Andre Johnson, HOU 3. Mike Wallace, PIT	<b>98.4</b> 96.2 87.2
<u>Player</u> 1. Dwayne Bowe, KC 2. Greg Jennings, GB 3. Seven players	Receiving TDs 14 9 8

- ▶ Jennings finished the season tied for No. 2 in the NFL with 12 TD receptions, which matched his career high set in 2007. He checked in at No. 4 in the league and No. 2 in the NFC with 1,265 receiving yards.
- ► He registered 122 yards on six receptions, including a 57-yard TD catch vs. the 49ers in Week 13. It was his third straight 100-yard game, only the second time in his career (Weeks 2-4, 2008) he has accomplished that feat.
- ▶ Jennings posted a career-high three TD receptions in Green Bay's 31-3 win at Minnesota in Week 11, becoming the first Packer since WR Javon Walker (Sept. 26, 2004) to record three TD catches in a game.
- ► He caught seven passes for 152 yards in the game, with the yardage total the second-best single-game mark of his five-year career behind only a 167-yard outing at Detroit on Sept. 14, 2008. The performance at Minnesota earned him NFC Offensive Player of the Week honors for the first time in his career.
- ▶ Jennings became just the third Packer in team history to post seven catches/150 yards receiving/three receiving TDs in the same game, joining Walker (Sept. 26, 2004) and WR Antonio Freeman (Dec. 20, 1998).
- ► He was one of only three NFL players in 2010 (Tennessee's Kenny Britt, Oct. 24; Kansas City's Dwayne Bowe, Nov. 28) to post seven catches/150 receiving yards/three TD catches in a game.
- ►The Minnesota game in Week 11 was Jennings' fifth straight with six or more receptions as he became the first Packer since WR Sterling Sharpe in 1993 to post six or more catches in five straight games.
- ► With his 1-yard TD catch at New England in Week 15, Jennings became just the fourth player in team history (Sharpe, Freeman, Billy Howton) to catch at least 12 TD passes in a season twice in a Packers uniform.
- ▶ Jennings' 86-yard score against Miami in Week 6 marked a career long for both him and QB **Aaron Rodgers**, and it was the longest reception by a Green Bay player since WR Robert Brooks hauled in a 99-yard TD from QB Brett Favre at Chicago on Sept. 11, 1995, on *Monday Night Football*. WR **Donald Driver** had a 90-yard TD grab in the 2007 NFC Championship Game on Jan. 20, 2008.
- ► Jennings' 86-yard reception was the longest play from scrimmage by a Packer since RB Ahman Green's 90-yard TD run vs. Dallas on Oct. 24, 2004.
- ► It was the fourth 80-yard reception of Jennings' career, moving him into the No. 1 spot in the franchise record books ahead of Driver (3).

- ►Among NFL players with 70-plus receptions in 2010, Jennings ranked No. 2 in the NFL in receiving average at 16.6 yards per catch, trailing only Denver's Brandon Lloyd (18.8).
- ► When it comes to scoring passes, Jennings has an eye-popping average during his career. Of his 40 career touchdown catches in the regular season, 16 (40.0 percent) have been at least 40 yards in length. He has a staggering average of 31.5 yards per TD catch, which ranks No. 1 among current players with at least 30 career touchdown catches.

Player  1. Greg Jennings, Gl 2t. DeSean Jackson, PHI 2t. Andre Johnson, HOU	
Player  1. Greg Jennings, Gl 2. Steve Smith, CAR 3. Lee Evans, BAL	Yards Per TD Catch (Career)  31.5 31.0 30.7
Player 1. Larry Fitzgerald, ARI 2. Greg Jennings, GI 3. Antonio Gates, SD	TD catches (since 2007) 41 37 35

PACKERS IN WEEKLY 2010 TEAM RANKINGS							
		NF	L Offens	se	NF	L Defens	se
After Week	Opp.	Total	Rush	Pass	Total	Rush	Pass
1	at Phi	17T	8T	19	18	30	16
2	BUF	15T	14	16	3	28	3
3	at Chi	12	22	11	2T	18	3
4	DET	19	22	14	: 10	24	7
5	at Was	12	15T	10	: 13	15	15
6	MIA	13	19	10	: 15	21	17
7	MIN	11	20	8	18	23	14
8	at NYJ	16	22	10	18	25	17
9	DAL	16	20	9	14	20	11
10	(bye)	14	20	10	13	20	11
11	at Min	13	19	11	: 12	18	11
12	at Atl	12	23	7	: 12	18	10
13	SF	9	23	6	: 10	18	6
14	at Det	11	24	8	9	19	3
15	at NE	11	24	8	7	19T	3
16	NYG	8	22	5	9	19	5
17	CHI	9	24	5	5	18	5
Packers	s in 2009	6	14	7	2	1	5
Packers	in 2008	8	17	8	20	26	12
Packers	in 2007	2	21	2	11	14	12
Packers	in 2006	9	23	8	12	13	17
Packers	in 2005	18	30	7	7	23	1
Packers	in 2004	3	10	3	25	14	25
Packers	in 2003	4	3	16	17	10	23
Packers	in 2002	12	12	10	12	21	3
Packers	s in 2001	6	21	3	12	16	15
Packers	in 2000	15	23	8	15	8	19
Packers	in 1999	9	21	7	19	22	18
	in 1998	5	25	3	4	4	10
	in 1997	4	12	3	7	20	8
	in 1996	5	11	5	1	4	1
. acres	in 1995	7	26	3	14	7	21
	s in 1994	9	19	9	6	3	15
	in 1993	19	22	18	2	8	7
Packers	in 1992	15	21	9	23	16	23

#### PACKERS VS. SAINTS - WEEK 1

#### **COOL UNDER FIRE**

Rodgers was one of the most effective passers in the league in 2009 against the blitz, and that strong play continued last season.

- ► According to STATS, Rodgers ranked No. 1 in the league last season (min. 100 attempts) with a 104.5 passer rating against the blitz, completing 111-of-167 attempts (66.5 percent) for 1,503 yards and 11 touchdowns with five interceptions.
- ► Last season, Rodgers ranked No. 2 in the NFL with a 112.7 rating, just a shade below Saints QB Drew Brees' 112.9 mark. Rodgers threw for 1,699 yards and 11 TDs with three INTs on 125-of-180 passing (69.4 percent).
- ►Over the past two seasons, Rodgers ranks **No. 1 in the league** (min. 200 attempts) with a 108.7 passer rating vs. the blitz.

#### MAKING PLAYS ANOTHER WAY

While Rodgers continued to rank among the league's top passers again in 2010, it wasn't the only aspect of his game on display.

- ▶Rodgers posted a career-high 356 rushing yards on 64 attempts (5.6 avg.) in 2010, despite missing one contest due to injury. He went over the 300-yard mark for the season in the Week 14 contest at Detroit to become the first Packers quarterback since Tobin Rote (1954-56) to record back-to-back 300-yard rushing seasons.
- ▶ Rodgers posted his fourth rushing TD of the season at Atlanta in Week 12, making him just the second QB in franchise annals to record fourplus rushing TDs in three straight seasons (Rote, 1954-56).
- ► His 51 rushing yards on 12 carries against the Falcons in Week 12 was just a yard shy of his career high, a 52-yard outing vs. Minnesota last season (Nov. 1, 2009). He was one of only seven quarterbacks to post 50 rushing yards in a game in 2010.
- ► Rodgers became the first NFL quarterback to post four-plus rushing TDs in three consecutive seasons since Minnesota's Daunte Culpepper (2000-03) accomplished that feat in four straight seasons.
- ► Since 2009, Rodgers ranks No. 2 among QBs in rushing yards (672), No. 2 in rushing TDs (nine), and No. 1 in 10-yard runs (30).
- ▶ Of his 122 rushing attempts since 2009, nearly a quarter (30) have been for 10 or more yards. He posted a 10-yard run in 11 of 15 starts in 2010, and in 22 of his last 31 contests.
- ▶In 2009, Rodgers finished No. 2 among all NFL quarterbacks (David Garrard, 323) with 316 rushing yards, the most by a Green Bay QB since Don Majkowski posted 358 yards on the ground in 1989.
- ► Rodgers also led all NFL signal-callers with five rushing touchdowns in '09, the most by a Packers QB since Majkowski's five in '89.
- ►A look at where Rodgers ranked among NFL quarterbacks in 2010:

Quarterback 1. Michael Vick, PHI 2. Josh Freeman, TB 3. Aaron Rodgers, GB	Rushing Yards 676 374 <b>356</b>
Quarterback 1. Michael Vick, PHI 2t. Aaron Rodgers, GB 2t. Josh Freeman, TB	10-yard runs 27 16 16
Quarterback 1. Michael Vick, PHI 2. Tim Tebow, DEN 3. David Garrard, JAX 4. Aaron Rodgers, GB	Rushing TDs 9 6 5 <b>4</b>

# FL

#### 2010 HONOR ROLL



#### T Bryan Bulaga

All-Rookie team - Pro Football Weekly/PFWA

#### T Chad Clifton

2011 Pro Bowl selection (second career)

#### S Nick Collins

2011 Pro Bowl selection (third career) Second-Team All-Pro - *The Associated Press* 

#### K Mason Crosby

NFC Special Teams Player of the Week - Week 1 (at Philadelphia)

#### **WR Donald Driver**

2011 Pro Bowl selection (fourth career)

#### LB A.J. Hawk

2011 Pro Bowl selection (first career)

#### **WR Greg Jennings**

NFC Offensive Player of the Week - Week 11 (at Minnesota) 2011 Pro Bowl selection (first career)

#### P Tim Masthay

NFC Special Teams Player of the Week - Week 8 (at N.Y. Jets)

#### **LB Clay Matthews**

NFC Defensive Player of the Week - Week 2 (vs. Buffalo)

NFC Defensive Player of the Month - September

NFC Defensive Player of the Week - Week 9 (vs. Dallas)

Midseason All-Pro Team - Pro Football Weekly, Sports Illustrated

2011 Pro Bowl selection (second career)

NFL Defensive MVP - Pro Football Weekly/PFWA

All-Pro Team - Pro Football Weekly

NFL Defensive Player of the Year - Sporting News

NFC Defensive Player of the Year - Committee of 101

First-Team All-Pro - The Associated Press

#### NT B.J. Raji

All-Joe Team - USA Today

#### **QB Aaron Rodgers**

FedEx Air Player of the Week - Week 11 (at Minnesota)
NFC Offensive Player of the Week - Week 13 (vs. San Francisco)
FedEx Air Player of the Week - Week 13 (vs. San Francisco)
NFC Offensive Player of the Week - Week 16 (vs. N.Y. Giants)
NFC Offensive Player of the Month - December/January
FedEx Air Player of the Year

#### LB Erik Walden

NFC Defensive Player of the Week - Week 17 (vs. Chicago)

#### CB Tramon Williams

2011 Pro Bowl selection (first career)

#### **CB Charles Woodson**

NFC Defensive Player of the Week - Week 4 (vs. Detroit) 2011 Pro Bowl selection (seventh career) Second-Team All-Pro - *The Associated Press* 

#### **NOT IN A GIVING MOOD**

In 2009, the Packers set a franchise mark with a league-low 16 giveaways, and while the team had 22 (No. 10 in the NFL) in 2010, it also did something that even the record-setting one could not.

- ▶In five games from Oct. 31-Dec. 5, Green Bay turned the ball over just one time. That came at Atlanta in Week 12 when QB **Aaron Rodgers** fumbled at the goal line in the second quarter.
- ► According to the Elias Sports Bureau, it was the **first time in franchise history** that the Packers turned the ball over just one time over a five-game span in a single season.
- ▶In the Week 13 win over San Francisco, Rodgers did not throw an INT for the fifth straight game, his career high. The last Packers QB to not be picked off in five straight starts in a season was Bart Starr in 1966.
- ▶Rodgers was intercepted in Week 14 at Detroit when a deep pass down the middle went off the hands of WR **Greg Jennings** and into S Amari Spievey's. That snapped a streak of 181 attempts without an interception for Rodgers, good for No. 2 in franchise history. It put him behind only Bart Starr (294 in 1964-65) for the franchise record. Starr's mark ranks No. 3 in NFL history.
- ►The 22 giveaways on the season brought the Packers' three-year total (2008-10) to just 59 turnovers. That is the fewest over a three-year span by the Packers since the NFL went to a 16-game schedule in 1978, besting the previous mark of 67 from 1994-96.
- ▶If the Packers don't commit a turnover, they're almost guaranteed to win. They have now won 44 of 48 games (.917) playing turnover-free football since a loss at Dallas, Nov. 18, 1996. Green Bay's only losses in such games during that stretch came three times against Minnesota, twice in Minneapolis (2005, '08) and once at home (2009), and in Week 15 last year at Pittsburgh.
- ▶ Green Bay is 20-3 (.870) in the regular season under Head Coach Mike McCarthy when it doesn't commit a turnover.
- ► Including playoffs, the Packers have won 48 of their last 52 games when they don't turn the ball over.

Giveaways in game	GB Record Since 2006
None	20-3 (.870)
One	12-8 (.600)
Two	11-11 (.500)
Three-plus	5-10 (.333)
•	` '

#### **SOLID DEBUT**

In 2010, **Tim Masthay** posted one of the finest seasons by a Green Bay punter in recent memory in his first NFL season, highlighted by a very productive stretch to end the year.

- ▶ Over the final nine games, Masthay ranked No. 3 in the NFL in net average (39.9), No. 9 in gross average (44.2), and tied for No. 4 in punts inside the 20 (20) over that span.
- ► He recorded a 50.3-yard gross average on his eight punts against the Lions at Ford Field in Week 14, as well as a season-high net average of 43.4 (min. three attempts).
- ▶According to the Elias Sports Bureau, Masthay became the first punter in franchise history to post a 50-yard average in a game with eight or more attempts.
- ► He posted four punts of 50-plus yards on the afternoon, including a career-long 62-yard kick in the first guarter.
- ► Masthay became the first Packers punter to register four 50-yard punts in the same game since Jon Ryan did so on Nov. 12, 2006, at the Metrodome against the Vikings.
- ► Masthay earned NFC Special Teams Player of the Week honors for his

- performance at the N.Y. Jets in Week 8 as he became just the second punter in franchise history to win the honor (Craig Hentrich, Week 11, 1994).
- ►With five punts placed inside the 20 against the Jets, Masthay tied a single-game franchise record (stat kept since 1976), tying David Beverly, who accomplished the feat on Oct. 8, 1978, against Chicago. He registered a 41.5-yard net average on eight punts.
- ►In three Lambeau Field games in Dec./Jan., Masthay recorded a 36.8-yard net average and a 42.3 gross.
- ▶ Facing Bears Pro Bowl returner Devin Hester in Week 17, who finished the season with the best mark in NFL history (min. 30 attempts) at 17.1 yards per punt return, Masthay placed four of eight punts inside the 20 and recorded a 36.6-yard net average. Hester only had two punt returns on the afternoon for a total of 35 yards.
- ► Masthay became the **first Packers punter** (since 1976) to place fourplus punts inside the 20 in two games in the same season.
- ▶In the NFC Championship Game at Chicago, Masthay **tied the franchise playoff record** (since 1976) with five punts inside the 20, matching Craig Hentrich's mark set at San Francisco on Jan. 11, 1998, in the NFC title game.
- ► Masthay boomed a 65-yard kick late in the third quarter against the Bears, the longest punt in the postseason in franchise history. Boyd Dowler previously held the mark with a 64-yard kick vs. the New York Giants on Dec. 31, 1961.
- ► A look at where Masthay's 2010 season stacked up against other Green Bay punters since 1976:

Player 1. Tim Masthay, 2010 2. Jon Ryan, 2007 3. Sean Landeta, 1998	Net average 37.65 37.60 37.09
Player 1. Craig Hentrich, 1997 2. Jon Ryan, 2006 3. Jon Ryan, 2007 4. Tim Masthay, 2010	Gross average 45.0 44.5 44.4 <b>43.9</b>
Player 1. Sean Landeta, 1998 2. Craig Hentrich, 1996 3t. Three players 6. Tim Masthay	Punts Inside 20 30 28 26 25

#### **COACH LOCATIONS**

- ▶ Coaches' Box: Dom Capers (defensive coordinator), Joel Hilgenberg (offensive quality control), Scott McCurley (defensive quality control), Joe Philbin (offensive coordinator), John Rushing (asst. wide receivers/special teams) and Joe Whitt Jr. (secondary cornerbacks).
- ➤ Sideline: Edgar Bennett (wide receivers), James Campen (offensive line), Tom Clements (quarterbacks), Mike Eayrs (research and development), Jerry Fontenot (running backs), Kevin Greene (outside linebackers), Ben McAdoo (tight ends), Chad Morton (special teams assistant), Winston Moss (inside linebackers/asst. head coach), Darren Perry (secondary safeties), Shawn Slocum (special teams coordinator) and Mike Trgovac (defensive line).

#### ON THE ROAD AGAIN

Green Bay went 3-5 on the road last season, but in Head Coach **Mike McCarthy's** five seasons in Green Bay, the Packers finished above .500 away from home in three of those years.

- ►The Packers have been able to stay above the .500 mark on the road during McCarthy's tenure, a notable achievement in the National Football League.
- ► Green Bay got off to a good start last year with a win at Philadelphia in the season opener. It was the fifth straight season under McCarthy that the Packers have won their first road game of the year.
- ► Since 2006, McCarthy's first season as the head coach in Green Bay, only 12 of 32 NFL teams have regular-season road records over .500.

<u>Team</u>	W-L record	Pct.	
New England	29-11-0	.725	
Indianapolis	28-12-0	.700	
N.Y. Giants	26-14-0	.650	
New Orleans	25-15-0	.625	
Philadelphia	24-15-1	.613	
Dallas	24-16-0	.600	
San Diego	23-17-0	.575	
N.Y. Jets	22-18-0	.550	
Pittsburgh	22-18-0	.550	
Chicago	21-19-0	.525	
Green Bay	21-19-0	.525	
Tennessee	21-19-0	.525	

#### **293 AND COUNTING**

Another packed house at Lambeau Field against the Bears in the 2010 regular-season finale brought the stadium's consecutive sellouts streak to 293 games (277 regular season, 16 playoffs).

- ►The Week 7 crowd of 71,107 vs. Minnesota was the third-largest regular-season crowd in Lambeau Field history.
- ▶The league's longest-tenured stadium, Lambeau Field is hosting its 54th season of football this year. A total of 565,666 fans made their way through the turnstiles in the eight home contests in 2009.
- ► Across American professional sports, only Boston's Fenway Park (1912) and Chicago's Wrigley Field (1914) have longer tenures.

#### THE LAMBEAU ADVANTAGE

The crown jewel of the National Football League, Lambeau Field has long been known as one of the tougher venues to play in, particularly during the harsh Wisconsin winter.

- ▶ Re-establishing home-field advantage after a 4-4 mark in 2008 was one of the goals of 2009, and with the Packers finishing 6-2 at home, they accomplished that goal. Green Bay followed that up with a 7-1 mark at Lambeau Field in 2010.
- ► Head Coach **Mike McCarthy** stated consistently upon his arrival in Green Bay that one of the team's goals would be to reclaim the mystique of playing at Lambeau Field. Mission accomplished. The team is 26-8 (.765) over the past 34 regular-season games, the best regular-season home mark in the NFC over that span.
- ► Since Ron Wolf and Mike Holmgren began the revitalization of the franchise in 1992, Green Bay owns the best home record in the NFL. A look at the top regular-season home W-L records since the '92 season:

Pittsburgh	109-42-1	.720
Denver	106-46-0	.697
Minnesota	104-48-0	.684
New England	104-48-0	.684

#### HOME COOKING

The Packers' win over Dallas at Lambeau in November 2009 was the first step to a 7-1 finish and a playoff berth for Green Bay.

► Since that Week 10 victory over the Cowboys last year, the Packers have been one of the best teams in the league at home. Green Bay's lone defeat since then came to Miami last season in Week 6 when the Packers fell to the Dolphins in overtime.

<u>Team</u>	W-L record	Pct.	
New England	11-0-0	1.000	
Green Bay	11-1-0	.917	
Baltimore	10-2-0	.833	
San Diego	10-2-0	.833	

#### IN THE FREE-AGENCY ERA

Talk of unrestricted free agency in the early '90s led many to forecast tough times for the small-town Green Bay Packers.

- ► However, Green Bay has remained among the most successful teams since the advent of free agency in 1993. The Packers have won 10 or more games 10 times since '93 and captured seven division crowns.
- ► A look at the most successful teams in the free-agency era:

Team New England Pittsburgh Green Bay Indianapolis	W-L since '93 185-103-0 185-103-0 179-109-0 174-114-0	Pct. .642 .642 .622	Playoff berths 11 11 12 12
Indianapolis	174-114-0	.604	12
Denver	166-122-0	.576	7

## IN THE LEAGUE RANKINGS, 2010



Passing: Rodgers (101.2)....1

Receptions: Jennings (76) .....11

Rec. Yds.: Jennings (1,265) . . . 2

Sacks: Matthews (13.5) . . . . . 2

Interceptions: Williams (6) . . . . 2T





GREEN BAY (Team)		NEW ORLEANS (Team)	
	<u>NFL</u>	<u>Category</u> <u>NFC</u>	<u>NFL</u>
Turnover Margin (+10) 2	4	Turnover Margin (-6) 13	23T
Total Offense (58.1) 5	9	Total Offense (372.5) 3	6
Rushing (100.4)11	24	Rushing (94.9) 13	28
Passing (257.8) 2	5	Passing (277.6) 1	3
Total Defense (309.1) 2	5	Total Defense (306.3) 1	4
vs. Rush (114.9)10	18	vs. Rush (112.3)8	16
vs. Pass (194.2)2	5	vs. Pass (193.9)1	4
Third-Down Offense (41.5%) 4	8	Third-Down Offense (48.8%) 1	1
Third-Down Defense (36.2%)6	9	Third-Down Defense (34.5%)3	5
Red-Zone Offense (60.4%)2	6	Red-Zone Offense (50.8%)9	20
Red-Zone Defense (48.4%)6	12	Red-Zone Defense (44.4%)2	6
GREEN BAY (Individual)		NEW ORLEANS (Individual)	
<u>Category</u> <u>NFC</u>	<u>NFL</u>	<u>Category</u> <u>NFC</u>	<u>NFL</u>
Rushing: Jackson (703) 16	33	Rushing: Ivory (716)15	32

3 Passing: Brees (90.9) . . . . . . . 5

18 Receptions: Colston (84) . . . . 6

Rec. Yds.: Colston (1,023) . . . . 9

4 Sacks: Ellis (6.0)......22T

5T Interceptions: Jenkins/Greer (2) . 35T

10

15

#### SCHEDULE NOTES

2011 OPPO	<b>EXECUTE</b> at	2010 Record	NFL Offense	Rank <u>Defense</u>
	Atlanta Falcons	.(13-3)	16	16
	at Carolina Panthers	.(2-14)	32	18
	Chicago Bears	.(11-5)	30	9
	Denver Broncos	.(4-12)	13	32
	Detroit Lions	.(6-10)	17	21
	at Kansas City Chiefs	.(10-6)	12	14
	Minnesota Vikings	.(6-10)	23	8
	New Orleans Saints	.(11-5)	6	4
III	at New York Giants	.(10-6)	5	7
	Oakland Raiders	.(8-8)	10	11
	St. Louis Rams	.(7-9)	26	19
	at San Diego Chargers	.(9-7)	1	1
	at Tampa Bay Buccaneers	(10-6)	19	17

#### A LOOK AT THE SCHEDULE

The Green Bay Packers will begin the 2011 season at home against the New Orleans Saints. The matchup of the last two Super Bowl winners will mark the first time in franchise history that the Packers will open the season on a Thursday night.

- ►The Packers will head out on the road in Week 2 to take on Carolina, the first of back-to-back road games for Green Bay. It is the second straight season that Green Bay has played two contests away from Lambeau Field in the first three weeks.
- ▶ For the second straight season, the Packers will visit Soldier Field in Week 3 to take on the Chicago Bears, a rematch of the 2010 NFC Championship Game.
- ▶ Green Bay will face another 2010 playoff foe in Week 5 when it travels to Atlanta for a Sunday night contest against the Falcons on NBC. It will be the Packers' third game against an NFC South opponent in the first five weeks.
- ► The Packers will host Minnesota in Week 10 on ESPN's *Monday Night Football*. 2011 marks the 19th consecutive season the Packers have appeared on *MNF*, the NFC's longest streak (Denver, 20).
- ► For the third time in Head Coach **Mike McCarthy's** tenure, the Packers will travel to Detroit for a Thanksgiving Day matchup. Green Bay won the previous two Thanksgiving meetings (2007, 2009) under McCarthy.
- ➤ With the MNF game against Minnesota and the Thanksgiving game at Detroit, the Packers will have three games in an 11-day span. Green Bay has some recent experience with a stretch similar to that, having won three contests in 12 days in 2009 (Nov. 15-26).
- ▶ Both of the Packers' December road games will be played outdoors in potential cold-weather conditions with visits to the N.Y. Giants (Week 13) and the Kansas City Chiefs (Week 15).
- ▶ Green Bay finishes the regular season with back-to-back home contests for the second straight season. The only other time the Packers have finished with two home games in consecutive seasons was 1922-23.
- ► For just the second time in franchise annals, the Packers will play on Christmas. Green Bay will host Chicago in prime time on NBC. The only other Christmas game in Packers history also came against the Bears (2005) at Lambeau Field.
- ►The Packers will be the first NFL team to play on Thanksgiving, Christmas and New Year's Day in the same season, with all three games coming against divisional foes.
- ► Green Bay closes against an NFC North opponent for the fifth time in the past six seasons, this time against Detroit.

#### **2011 SCHEDULE NUGGETS**

Green Bay's bye week arrives in Week 8, the second time the Packers have had their bye that week under McCarthy (2008).

- ► The Packers go into (at Minnesota) and come out of the bye (at San Diego) on the road for the first time since 2003.
- ► Under McCarthy, the team has won four of five games immediately after the bye week and 11 of its last 15 after the week off dating back further.
- ▶ Overall, the Packers are 30-19 (.612) after the bye under McCarthy, and since 2000, the team is 61-36 (.629) following the week off.
- ► Thirteen games are slated for Sunday this season, with two Thursday night contests and one on Monday night. Only six games are scheduled for noon (CT) starts with five games currently slated for 3:15 p.m. (CT).
- ▶ The Packers have five games on the schedule against 2010 playoff teams, beginning right away in Week 1 vs. New Orleans. The other matchups come against Chicago (Weeks 3 and 16), Atlanta (Week 5), and Kansas City (Week 15).
- ► Green Bay (No. 9 offense, No. 5 defense) was one of just four NFL teams to finish in the top 10 in both total offense and defense in 2010. The Packers play all three of the other teams in 2011, hosting New Orleans (No. 6/No. 4) in Week 1 and traveling to take on San Diego (No. 1/No. 1) in Week 9 and the N.Y. Giants (No. 5/No. 7) in Week 13.

#### STREAKS & MILESTONES - REGULAR SEASON

#### **76 CHAD CLIFTON**

- ► Has played in 159 career games, including 154 starts. Is one of only 19 players and six offensive linemen in team history to play 150 career games in a Green Bay uniform.
- ► Has started 122 of the last 128 games since returning from a serious pelvic injury that ended his 2002 season.

#### **36 NICK COLLINS**

- ► With 17 interceptions since 2008, is tied for No. 2 among NFL safeties behind only Ravens S Ed Reed (20).
- ► Ranks second (Reed, 558) among all NFL players with 439 interception return vards since 2008.
- ►With four interception returns for scores in his career, matches No. 5 Johnny (Blood) McNally on Green Bay's all-time career list. With another, would match No. 3 Bobby Dillon and Darren Sharper, each of whom returned five.
- ►In 2009, became the first Packers player to record an interception in four consecutive games (Weeks 11-14) since 1961 (John Symank).

#### **2 MASON CROSBY**

- ► His 509 career points (2006-2010) rank No. 2 in NFL history for the most points scored by a player in his first four seasons, trailing only New England K Stephen Gostkowski (513, 2006-09).
- ► Holds the NFL record for most points scored by a player in his first three seasons (397), breaking the mark held by Gostkowski (388, 2006-08).
- ► Set a franchise record with a 56-yard field goal in Week 1 at Philadelphia, eclipsing the mark of 54 previously held by three kickers (Chris Jacke, Ryan Longwell and Dave Rayner).
- ► For his career, has hit 71-of-79 field goals (89.9 percent) from 39 yards and closer
- ► Has hit 26-of-37 field goals (70.3 percent) from 40-49 yards.
- ► Has hit 10-of-21 field goals (47.6 percent) from 50-plus yards.
- ► Ranks No. 7 in team annals with 509 career points, needing 13 points to surpass No. 6 Chester Marcol (521) and 38 more points to surpass No. 5 Jim Taylor (546).

#### **80 DONALD DRIVER**

- ► Has 9,615 career receiving yards, No. 2 on the franchise's all-time list behind No. 1 James Lofton (9,656).
- ► Surpassed Sterling Sharpe (595) in 2009 to become the franchise's alltime leader in receptions. Driver has 698 career catches.
- ► Had a reception in 133 consecutive games, besting the franchise's previous long streak of Sharpe's 103 (1988-94), before not catching a pass in Week 7 against Minnesota.
- ► In 2010, had 50-plus receptions for the ninth time, extending his franchise record. Lofton and Sharpe each had seven seasons with 50-plus catches.
- ► Is the all-time leading receiver at Lambeau Field, with 4,645 career receiving yards at the stadium.
- ► Also is Lambeau Field's all-time leader in receptions with 333.
- ► Topped the 1,000-yard receiving mark for a seventh overall season and sixth consecutive in 2009, extending his own team record in each category.
- ► With a TD catch vs. Detroit in Week 4, moved into sole possession of No. 2 spot with 22 TD catches at Lambeau Field. Antonio Freeman (36) ranks first in the stadium's history.
- ► Has 22 career 100-yard receiving games, No. 4 in team history. Needs two more games to equal No. 3 Don Hutson (24) on the all-time list.

- ► With 53 career TD receptions, joins Hutson (99), Sharpe (65), Freeman (57) and Max McGee (50) as the only Packers with 50 career TD catches.
- ► Ranks No. 3 all-time in yards from scrimmage with 9,832, moving past 3 Jim Taylor (9,712) in Week 14 in Detroit.

#### **50 A.J. HAWK**

- ► Has played in all 80 games in his career, including 77 starts, and has posted 25 double-digit tackle games.
- ► Posted a career-high three interceptions in 2010, a total that also was tied for No. 1 among NFL LBs.
- ► In 2009, was one of only 10 NFL linebackers to record at least 85 tackles, two interceptions and a sack.
- ►Has led the team in tackles three times during his career (2006, 2008, 2010).

#### **85 GREG JENNINGS**

- ►With 12 TD receptions in 2010, joined Sterling Sharpe, Antonio Freeman and Billy Howton as the only Packers to post 12-plus TD catches in two seasons.
- ▶ By eclipsing the 1,000-yard receiving mark last season, became the fifth player in team history to post three straight 1,000-yard receiving seasons, joining Lofton, Sharpe, Freeman and Driver.
- ► His four career catches of 80-plus yards are a franchise record and tied for most among active NFL players with Baltimore WR Lee Evans.
- ► His 27 catches of 40-plus yards since 2007 lead all NFL players.
- ► Had 142 receiving yards last season in Week 16 vs. the N.Y. Giants for his 19th career 100-yard game.
- ▶In Week 16 last season against the Giants, surpassed 5,000 career receiving yards in his 74th career game, making him the fourth fastest to 5,000 yards receiving in team annals.
- ► Ranks No. 10 in team history with 5,222 career receiving yards. With 201 more yards, will surpass No. 9 Carroll Dale (5,422).
- ► Is tied with Paul Coffman for No. 9 in franchise annals with 322 career catches. Needs 24 more receptions to surpass No. 8 Max McGee (345).
- ► Is tied with Boyd Dowler for No. 8 in team history with 40 TD catches. Needs four more TD grabs to surpass No. 7 Billy Howton (43).

#### **52 CLAY MATTHEWS**

- ► His 17 sacks in his first 20 games were the most by an NFL player to start his career, eclipsing the mark of 16.5 set by Leslie O'Neal (1986, 1988) and John Abraham (2000-01).
- ▶ Is the first NFL player since sacks became an official stat in 1982 to post a double-digit sack total and a defensive TD in each of his first two seasons in the league.
- ▶ First player in franchise annals to post 10-plus sacks in each of his first two years in the NFL.
- ► Ranks No. 13 in team history with 23.5 career sacks. Needs 1.5 sacks to surpass No. 12 Sean Jones (24.5)

  Program and Score Card Todays Cores.

and 2.5 sacks to surpass No. 11 Robert Brown (25.5).

- ▶ Became first player in team history since sacks became an official league statistic in 1982 to post back-to-back three-sack games (Weeks 1-2, 2010).
- ►Is tied for No. 3 in the NFL with 23.5 sacks since 2009.
- ► Set franchise rookie record with 10 sacks in 2009.



Two years after he co-founded the Packers with Curly Lambeau, George Calhoun began writing a piece called The Dope Sheet, which served as the official press release and game program from 1921-24.

#### STREAKS & MILESTONES - REGULAR SEASON

#### **12 AARON RODGERS**

- ▶ Ranks No. 1 in NFL history with a 98.4 career passer rating.
- ► With a 101.2 rating this season, became the first quarterback in team history to post back-to-back 100-plus passer rating seasons.
- ▶ Became the first player in NFL history to post 4,000 yards passing in each of his first two seasons as a starter (2008-09).
- ► Surpassed the 10,000-yard mark for his career this season at Washington in Week 5, becoming just the sixth QB in franchise history to top that mark
- ▶Threw 70 TD passes in his first 40 career starts, a franchise record.
- ► Finished the '09 season with 4,434 passing yards, No. 2 on the franchise's single-season list behind Lynn Dickey (4,458, 1983).
- ► His passer rating of 103.2 in 2009 was the second-best single-season mark in franchise history, behind Bart Starr's 105.0 in 1966 (min. 200 attempts).
- ►In 2009, became first QB in NFL history to throw 30 or more TDs, seven or fewer INTs, and rush for five TDs in the same season.
- ► Joined Steve Young (San Francisco, 1998) as the only quarterbacks in NFL history to throw for 4,000 yards and 30 TDs and rush for 300 yards and five TDs in the same season.
- ► Has 14 career 300-yard games and 14 three-TD games.
- ▶In 47 career starts, has eclipsed a 100.0-plus passer rating 25 times.
- ► His 155.4 passer rating at Cleveland in Week 7 in 2009 was the franchise's highest single-game total (min. 20 attempts), besting Brett Favre's 154.9 rating set in Oakland on Dec. 22, 2003.
- ► Has registered a passer rating over 110.0 in four consecutive games twice in his career (Weeks 3-7, 2009; Week 9, Weeks 11-13, 2010), one of only two quarterbacks in franchise history (Bart Starr, 1966) to accomplish the feat in a single season.
- ► Is the only NFL QB since the 1970 merger to post four straight 110-plus rating games in back-to-back seasons.
- ►Is the fourth player in Packers history to surpass the 4,000-yard mark in a season, joining Lynn Dickey (1), Brett Favre (5) and Don Majkowski (1).
- ► Has posted four or more rushing TDs each of the past three seasons, becoming only the second Packers QB to accomplish that feat (Tobin Rote, 1954-56), and has eclipsed 300 rushing yards in back-to-back seasons, the first since Rote in 1954-56.
- ►His four-TD, zero-INT game vs. the N.Y. Giants in Week 16 was the 10th game in which he had three-or-more touchdown passes and no interceptions. That is an NFL record for the most games of that type by a quarterback within three seasons of his first NFL start, topping Kurt Warner's mark of nine from 1999-2001.

#### **38 TRAMON WILLIAMS**

- ► Led the team with a career-high 23 passes defensed this season.
- ► Starting with his first career interception in the 2007 regular-season finale, has 16 interceptions in the last 49 games.
- ▶Posted a career-high six interceptions in 2010, topping his previous career best of five in 2008.
- ►Is the only non-drafted free agent in the NFL to post four or more interceptions each of the past three seasons.

#### 21 CHARLES WOODSON

- ► His nine defensive touchdowns with Green Bay (eight interceptions, one fumble recovery) are a team record.
- ► With eight interception returns for scores, ranks No. 1 on Green Bay's all-time list, eclipsing the previous mark set by Herb Adderley (seven, 1961-69).
- ► For his career, has 10 INT-return TDs, which ranks No. 3 in NFL history behind only Rod Woodson (12) and Darren Sharper (11).
- ► Ranks No. 3 in the league with 396 INT return yards since 2008, trailing only Baltimore S Ed Reed (558) and teammate Nick Collins (439).
- ► His five forced fumbles this season were a career high and the most by a Packer since LB/DE Keith McKenzie posted five in 1999.
- ▶In 2009, established career highs in interceptions (9, tied league lead), and interception returns for TDs (3, tied league lead and team record), and matched a then career high with four forced fumbles.
- ► Has 47 career interceptions, 30 in 78 games since coming to Green Bay in 2006. Woodson had 17 interceptions in 106 games with Oakland.
- ► Woodson's 18 interceptions since 2008 rank No. 3 among all NFL players (Reed and Philadelphia CB Asante Samuel, 20 each).
- ▶ Became the fourth player in NFL history since sacks became an official statistic in 1982 to record at least nine interceptions and two sacks in a single season. Is the only player in NFL history to post at least seven interceptions and two sacks in back-to-back seasons.
- ►In 2009, became the first NFC player to win the conference's Defensive Player of the Month award multiple times in one season (Sept., Nov., Dec.).
- ►With nine interceptions in 2009, became only the second player in franchise history to post at least seven interceptions in three different seasons (Bobby Dillon, 1953-57).
- ► With two interceptions against Detroit on Thanksgiving in 2009, recorded the fifth multi-interception game of his career. Four of those games have come with Green Bay.
- ▶ Became the first NFL player since sacks became an official statistic in 1982 to record two interceptions, an interception for a touchdown, a sack and a fumble recovery in the same game when he posted all of those statistics at Detroit on Thanksgiving.

## PRONUNCIATION GUIDE

<u>PLATERS</u>
Bryan Bulagabuh-LAH-gah
Robert Francois fran-swah
Brett GoodeGEWD
John Kuhn KOON
Tim Masthay MAS-tay
Ryan Pickett PICK-ett
Andrew QuarlessQUAR-liss
B.J. RajiRAH-jee
Derek Sherrod sher-ROD
loch Citton CITT or

Vic So'oto	 	so-OH-toe
Tramon Williams	 	truh-MAHN

#### **COACHES**

James Campen	 KAMP-en
Tom Clements .	 . KLEMM-ints
Jerry Fontenot .	 FON-tin-oh
Ben McAdoo	 MACK-ah-doo
Shawn Slocum .	 SLOW-kumm
Mike Trgovac	 . TER-guh-vac

#### PACKERS PROJECTED STARTERS - OFFENSE

#### WR Greg Jennings, 5-11, 198, 6th Year, Western Michigan

- ▶ One of just five receivers in team history to post three consecutive 1,000-yard seasons and one of only four to catch 12 touchdown passes in two different years.
- ► Ranks in the top 10 in franchise history in receiving yards (10th, 5,222), receptions (t-9th, 322) and touchdown catches (t-8th, 40).
- ► Leads the NFL with 27 catches of 40-plus yards over the past four seasons, and his career 31.5-yard average per TD reception ranks second among active players (min. 20 TD catches).
- ► His 3,670 receiving yards over the past three seasons and his 37 TD receptions over the past four years both rank fourth in the league over those spans.

#### LT Chad Clifton, 6-5, 320, 12th Year, Tennessee

- ► Earned Pro Bowl recognition last season for the second time in his career as he was voted into the all-star game for the first time, having served as an injury replacement in 2007.
- ► Has blocked for five of the top eight single-season rushers in franchise history (Ahman Green, 2001-03; Ryan Grant; 2008-09), and has helped pave the way for a 1,000-yard rusher in eight of his 11 seasons in Green Bay.
- ▶ Reached the 150-game career milestone in 2010, making him only the sixth offensive lineman in franchise history to do so.
- ► Has started 122 of 128 games (132 of 138 including playoffs) at left tackle since returning to the field in '03 from the serious pelvic injury that ended his 2002 season.

#### LG T.J. Lang, 6-4, 318, Third Year, Eastern Michigan

- Served as reserve at tackle and guard in his second season while also seeing limited action on defense as an emergency lineman in shortvardage situations.
- ▶Played three different positions up front during his rookie campaign, starting games at both tackle spots and becoming the first Packers rookie to start consecutive games at left tackle since Chad Clifton in 2000.
- ► Began his college career as a defensive lineman, but converted to the offensive line as a sophomore and started 36 straight games (10 at RT, 26 at LT) over his final three years.

#### C Scott Wells, 6-2, 300, 8th Year, Tennessee

- ► Started all 16 contests for the second time in his career and earned All-NFC recognition from *Pro Football Weekly* in 2010.
- ► Has played in 95 games with 84 starts during his seven seasons in Green Bay, with 72 starts at center the past five seasons.
- ▶ Part of an offense that ranked No. 9 in the league in total yards last season, the fifth straight year the offense has ranked in the top 10.
- ► A key blocker in Ryan Grant's back-to-back 1,200-yard rushing seasons in 2008-09, helping Grant become only the third running back in team history to accomplish that feat.

#### RG Josh Sitton, 6-3, 318, 4th Year, Central Florida

- ► Was named 2010 Offensive Lineman of the Year by the NFL Alumni Association and was selected as a Pro Bowl alternate.
- ls the only Packer on either side of the ball to not miss a snap over the past two seasons.
- ► According to STATS LLC, did not allow a sack all season and was flagged for holding only one time in 2010.
- ► Known best for his run blocking, was a key cog in Ryan Grant's careerbest 1,253-yard season in 2009, the sixth-best single-season rushing total in franchise annals.

#### RT Bryan Bulaga, 6-5, 314, 2nd Year, Iowa

- ► Started the final 12 games of 2010 and the entire postseason at right tackle after taking over for veteran Mark Tauscher (shoulder), the most regular-season starts by a Packers rookie tackle since Tauscher's 14 in 2000.
- ▶ Named to the *Pro Football Weekly*/PFWA all-rookie team.
- ► Capped his impressive rookie season by becoming the youngest player, according to STATS LLC, to ever start in the Super Bowl (21 years, 322

days) and turned in a commendable performance against Pittsburgh pass rusher LaMarr Woodley.

#### TE Jermichael Finley, 6-5, 247 4th Year, Texas

- ► In 2010, led the team in receiving yards (301) and per-catch average (14.3) through four games before going down for the season with a knee injury on the second offensive snap at Washington in Week 5.
- ▶ In breakout 2009 campaign, posted second-most catches in a single season by a Green Bay tight end (55) and fifth-most yards (676), despite missing three games with a knee injury.
- ► Finished '09 with Green Bay playoff-record 159 receiving yards in NFC Wild Card loss at Arizona, the second-most productive game by a tight end in NFL postseason history behind San Diego's Kellen Winslow (166 yards, Jan. 2, 1982, vs. Miami).
- ► Also in '09, tied regular-season, single-game franchise marks for yards (128, Week 4 at Minnesota) and receptions (nine, Week 15 at Pittsburgh) by a tight end. Again matched the reception mark in 2010 with nine at Chicago in Week 3.

#### WR Donald Driver, 6-0, 194, 13th Year, Alcorn State

- ▶ Ranks first on the franchise's all-time list for receptions with 698 and ranks second in team history with 9,615 career yards, needing just 42 yards to surpass James Lofton (9,656) for the franchise mark.
- ► Has caught 50 or more passes in a season a franchise-best nine times, topping Lofton and Sterling Sharpe (seven each).
- ► Extended two team records in 2009 with his seventh 1,000-yard season and sixth straight. Indianapolis' Reggie Wayne was the only other player in the league to have a 1,000-yard season each of those six years (2004-09).
- ► Was credited with his fourth career Pro Bowl selection in 2010 since he would have been named to the all-star squad as an injury replacement for DeSean Jackson had the Packers not been preparing for Super Bowl XI V.

#### QB Aaron Rodgers, 6-2, 225, 7th Year, California

- ► His career passer rating of 98.4 ranks No. 1 in NFL history (min. 1,500 attempts).
- ► Posted 12,394 passing yards from 2008-10, which ranks No. 2 in league history behind only Kurt Warner (12,612, 1999-2001) for the most passing yards by a QB in his first three seasons as a starter.
- ▶ In 47 regular-season starts, has posted 14 games with 300-plus passing yards, 26 without an interception and 25 with a 100-plus passer rating.
- ▶ Became the first quarterback in NFL history to throw for more than 4,000 yards in each of his first two seasons (2008-09) as a starter.

#### RB Ryan Grant, 6-1, 222, 5th Year, Notre Dame

- Set to return from a season-ending ankle injury suffered in the 2010 season opener at Philadelphia, which ended a streak of 48 consecutive games played (51 including playoffs).
- ▶ Topped 1,200 rushing yards in both 2008 and 2009, only the third back in team history to do so in consecutive years (Ahman Green, 2001-03; Jim Taylor, 1961-62) and one of only four backs in the NFL to do so those years (Adrian Peterson, Thomas Jones, Chris Johnson).
- ► Has a career-long streak of 299 carries without a fumble, with his last fumble on a rushing play coming in the third quarter of the 2008 season finale vs. Detroit. His lone fumble in 2009 came on a pass reception (Week 2 vs. Cincinnati).

#### FB John Kuhn, 6-0, 250, 6th Year, Shippensburg

- ► Has played in 62 of 64 games (69 of 71 including playoffs) during his four seasons in Green Bay.
- ▶ Set or matched his career high in every offensive category in 2010.
- ► Only player on the team to have a rushing and receiving touchdown each of the past three seasons, and is the first Packer to achieve that feat since RB Ahman Green (2002-04).
- ► Converted 10-of-12 opportunities on third-and-1 or fourth-and-1 in 2010, an 83.3 percentage that ranked No. 3 in the NFL among players with 10 attempts.

#### PACKERS PROJECTED STARTERS - DEFENSE

#### LDE Ryan Pickett, 6-2, 340, 11th Year, Ohio State

- ► Has played in 148 of a possible 160 regular-season games during his 10-year career, missing just seven contests due to injury.
- ► Unselfishly made the transition to left defensive end after serving as the starting nose tackle in 2009, the first year of defensive coordinator Dom Capers' 3-4 scheme. Played in 14 games with 12 starts last season, finishing with 53 tackles (27 solo), a sack, a fumble recovery and a pass defensed.
- ► Key component of Packers' No. 1-ranked rushing defense in 2009 (franchise-record 83.3 yards allowed per game), the first time in team history that Green Bay led the league in that category.

#### NT B.J. Raji, 6-2, 337, 3rd Year, Boston College

- ▶ Led all NFL nose tackles with 6½ sacks in 2010, the most recorded by a nose tackle since Minnesota's Ken Clarke posted seven in 1990 (according to STATS LLC).
- ► Was the only Green Bay defensive lineman to open every game in 2010, with his career-high 66 tackles (36 solo) pacing the line.
- ► Selected as a Pro Bowl alternate and was named to *USA Today's* All-Joe Team, which honors unheralded players in the league.
- ► Added 12 tackles, a sack, two passes defensed and an interception in the postseason, highlighted by an 18-yard INT return for a score at Chicago in the NFC Championship Game that put Green Bay up 21-7 in the eventual 21-14 victory.

#### RDE Mike Neal, 6-3, 294, 2nd Year, Purdue

- Limited to just two games as a rookie due to injuries, but recorded his first forced fumble and first sack as a pro.
- ► Earned honorable mention All-Big Ten honors from the media as a senior when he finished second on the team with 5½ sacks and third with 11½ tackles for loss.
- ► Posted several team weightlifting records at Purdue, including a 510-pound bench press and a 615-pound squat.

#### LOLB Clay Matthews, 6-3, 255, 3rd Year, Southen California

- ▶ Became the first Packer since RB John Brockington (1971-72) to earn Pro Bowl recognition in each of his first two seasons in the NFL.
- ▶ Named first-team All-Pro by *The Associated Press* in 2010, the first Green Bay LB to earn that honor since Tim Harris in 1989. Finished second to Pittsburgh safety Troy Polamalu in the *AP's* Defensive Player of the Year voting.
- ► Is the only Packer (since 1982) to record a double-digit sack total in each of his first two seasons in the league.
- ► Was named NFL Defensive MVP by *Pro Football Weekly*, and also earned NFL Defensive Player of the Year recognition from *Sporting News* and NFC Defensive Player of the Year honors from the Committee of 101 in 2010.

#### BLB A.J. Hawk, 6-1, 247, 6th Year, Ohio State

- Has either led the team or finished second in tackles in each of his five seasons.
- ► Hasn't missed a game in his career, playing in all 80 contests with 77 starts. The only two non-starts came in both Minnesota games in '09 and the season opener in 2010 at Philadelphia when Packers opened in nickel defense.
- ► Tied for No. 1 among NFL linebackers in 2010 with a career-high three interceptions, and is tied for No. 1 with five interceptions over the past two seasons. Earned first career Pro Bowl selection in 2010.
- ►Has posted 626 tackles (444 solo), nine sacks, eight interceptions, 29 passes defensed, two forced fumbles and four fumble recoveries during his career.

#### MLB Desmond Bishop, 6-2, 238, 5th Year, California

► Started the final 12 games of the season and finished second on the team with 121 tackles (82 solo), three sacks and an interception, all career highs.

- ► Led the linebackers with a career-high 10 passes defensed in 2010, the most by a Green Bay LB since John Anderson registered 15 in 1981.
- ▶ Paced the team with a career-high 22 special teams tackles in 2009, and his 50 tackles on special teams from 2007-10 were tied for the team lead (Jarrett Bush) over that span.

#### ROLB Erik Walden, 6-2, 250, 4th Year, Middle Tennessee St.

- ➤ Signed by the Packers as a free agent on Oct. 27, 2010, went on to appear in nine games with two starts along with another three starts in the postseason.
- ► Earned NFC Defensive Player of the Week honors for his Week 17 performance vs. Chicago when he recorded a career-high three sacks and a career-best 16 tackles.
- Originally a sixth-round draft choice by the Dallas Cowboys in 2008, he played in a total of 28 games for Kansas City and Miami from 2008-10.

#### LCB Charles Woodson, 6-1, 202, 14th Year, Michigan

- ► In 2010, earned third straight and seventh career Pro Bowl bid, won first Super Bowl in his 13 seasons in the NFL, and returned his 10th interception for a touchdown to move into the No. 3 spot in league history.
- ► Holds the franchise record with nine defensive TDs (eight INTs, one fumble return), eclipsing CB Herb Adderley and S Darren Sharper (seven each) in '09 for the team mark.
- ► Named NFL Defensive Player of the Year by *The Associated Press* in 2009, becoming only the second Packer to win the award (DE Reggie White, 1998) and the oldest defensive back to earn the honor.
- ► In '09, posted a career-high nine interceptions, and earned NFC Defensive Player of the Month honors three times. Became first defensive player in the NFL to win a monthly award three times in the same season.

#### RCB Tramon Williams, 5-11, 191, 5th Year, Louisiana Tech


- ▶ Ranked No. 1 in the NFL with a combined nine interceptions (six in regular season, three in postseason) in 2010.
- ▶ Posted career highs in tackles (63), interceptions (six) and passes defensed (23) on his way to being selected to the Pro Bowl in 2010 as an injury replacement.
- ► With three interceptions during the 2010 playoffs, tied Joe Laws (1944) and Craig Newsome (1996) for the franchise single-postseason record.
- ► In Week 5 at Washington, he became the first player in franchise history to post a 50-yard punt return (52 yards) and a 60-yard INT return (64 yards) in the same game.

#### SS Morgan Burnett, 6-1, 209, 2nd Year, Georgia Tech

- ▶ In 2010, became only the second Packers rookie to open the season as a starter at safety since Chuck Cecil in 1988, joining teammate and three-time Pro Bowl selection Nick Collins (2005).
- ► Started the first four games of the season at SS before sustaining a season-ending knee injury vs. Detroit in Week 4.
- In just three seasons at Georgia Tech, intercepted 14 passes, two shy of the school's career record.

#### FS Nick Collins, 5-11, 207, 7th Year, Bethune-Cookman

- Selected to the Pro Bowl for the third straight season in 2010, becoming the first Packers safety since LeRoy Butler (1996-98) to earn the honor in three consecutive seasons.
- ► Ranks second in the league with 439 interception return yards since 2008, and is tied for second among NFL safeties with 17 interceptions over that span.
- ► Has missed just three games in six seasons (all in 2007, knee injury) since being drafted in the second round in 2005.
- ▶ Returned three INTs for TDs in 2008, becoming the first NFL safety to do so since Kansas City's Lloyd Burruss in 1986. His 295 INT return yards in '08 led the NFL and broke the franchise record (Bobby Dillon, 244 in 1956).



## **OFFENSE**

WR:	85	Greg Jennings	89	James Jones	<u>18</u>	Randall Cobb
LT:	76	Chad Clifton	<u>78</u>	Derek Sherrod		
LG:	70	T.J. Lang	<u>78</u>	Derek Sherrod		
C:	63	Scott Wells	62	Evan Dietrich-Smith		
RG:	71	Josh Sitton	74	Marshall Newhouse		
RT:	75	Bryan Bulaga	74	Marshall Newhouse		
TE:	88	Jermichael Finley	81	Andrew Quarless	83	Tom Crabtree
			<u>84</u>	D.J. Williams	<u>82</u>	Ryan Taylor
WR:	80	Donald Driver	87	Jordy Nelson		
QB:	12	Aaron Rodgers	10	Matt Flynn		
RB:	25	Ryan Grant	44	James Starks	<u>20</u>	Alex Green
FB:	30	John Kuhn				
				DEFENOE		
				<u>DEFENSE</u>		
LDE:	79	Ryan Pickett	98	C.J. Wilson		
NT:	90	B.J. Raji	95	Howard Green		
RDE:	96	Mike Neal	94	Jarius Wynn		
LOLB:	52	Clay Matthews	59	Brad Jones	<u>97</u>	Vic So'oto
BLB:	50	A.J. Hawk	49	Robert Francois		
MLB:	55	Desmond Bishop	<u>51</u>	D.J. Smith		
ROLB:	93	Erik Walden	58	Frank Zombo	<u>47</u>	<u>Jamari Lattimore</u>
LCB:	21	Charles Woodson	22	Pat Lee	24	Jarrett Bush
RCB:	38	Tramon Williams	37	Sam Shields	<u>31</u>	<u>Davon House</u>
SS:	42	Morgan Burnett	26	Charlie Peprah		
FS:	36	Nick Collins	<u>43</u>	M.D. Jennings		
			ÇI	PECIAL TEAMS		
				LOIAL ILAINIS		
K:	2	Mason Crosby	8	Tim Masthay		
P:	8	Tim Masthay	2	Mason Crosby		
H:	8	Tim Masthay	<u>18</u>	Randall Cobb		
PR:	<u>18</u>	Randall Cobb	87	Jordy Nelson	38	Tramon Williams
KR:	<u>18</u>	Randall Cobb	<u>20</u>	Alex Green	87	Jordy Nelson
					22	Pat Lee
PC:	61	Brett Goode	62	Evan Dietrich-Smith		
KC:	61	Brett Goode	62	Evan Dietrich-Smith		

## Rookies and first-year players are underlined ##




### HOW THE PACKERS WERE BUILT

Year	Record	Draft (34)	Trades (1)	Free Agents (15)
1999	8-8-0	WR Donald Driver D7b		
2000	9-7-0	T Chad Clifton D2		
2001	12-4-0			
2002	12-4-0			
2003	10-6-0			
2004	10-6-0	C Scott Wells D7 (FA-04)		
2005	4-12-0	QB Aaron Rodgers D1		
		S Nick Collins D2a		
2006	8-8-0	LB A.J. Hawk D1		DE Ryan Pickett (UFA)
		WR Greg Jennings D2b		CB Tramon Williams
				CB Charles Woodson (UFA)
2007	13-3-0	WR James Jones D3a	RB Ryan Grant (NYG)	, ,
		LB Desmond Bishop D6b	, ,	
		K Mason Crosby D6c		
2008	6-10-0	WR Jordy Nelson D2a		LS Brett Goode
		CB Pat Lee D2c		
		TE Jermichael Finley D3		
		G Josh Sitton D4b		
		QB Matt Flynn D7a		
2009	11-5-0	NT B.J. Raji D1a		LB Robert Francois
		LB Clay Matthews D1b		
		G/T T.J. Lang D4		
		DE Jarius Wynn D6a (FA-10)		
		LB Brad Jones D7		
2010	10-6-0	T Bryan Bulaga D1		TE Tom Crabtree
		DE Mike Neal D2		C/G Evan Dietrich-Smith
		S Morgan Burnett D3		P Tim Masthay
		TE Andrew Quarless D5a		S Charlie Peprah
		G/T Marshall Newhouse D5b		CB Sam Shields
		RB James Starks D6		LB Erik Walden
		DE C.J. Wilson D7		LB Frank Zombo
2011		T/G Derek Sherrod D1		S M.D. Jennings
		WR Randall Cobb D2		LB Jamari Lattimore
		RB Alex Green D3		LB Vic So'oto
		CB Davon House D4		
		TE D.J. Williams D5		
		LB D.J. Smith D6b		
		TE Ryan Taylor D7a		
		, , , ,		

Waivers (3): CB/S Jarrett Bush (from Carolina), 2006; FB John Kuhn (from Pittsburgh), 2007; NT Howard Green (from N.Y. Jets), 2010.

## PRESEASON STATISTICS

ZOTT PRESEASON STATISTICS											
		Packers	Орро		RECEIVING	<b>No</b> 9	<b>Yds</b> 81	Avg	Long	<b>TD</b> 0	
TOTAL FIRST DOWNS		<b>69</b> 13		<b>80</b> 21	Tori Gurley	8	153	9.0 19.1	12 97t	1	
Rushing		50		55	Jermichael Finley	8	74	9.3	18t	1	
Penalty		6		4	Donald Driver	7	109	15.6	31	0	
3rd Down: Made/Att		12/47	:	27/60	Kerry Taylor	7	56	8.0	14	1	
3rd Down Pct		25.5		45.0	Jordy Nelson	6	71	11.8	34	0	
4th Down: Made/Att		3/5		3/4	Brandon Saine	6	36	6.0	13	0	
4th Down Pct		60.0		75.0	Ryan Taylor	5	54	10.8	18	1	
POSSESSION AVG		28:08		31:52	Andrew Quarless	5	46	9.2	16	0	
TOTAL NET YARDS		1190		1444	James Starks	5	38	7.6	15	0	
Avg. Per Game		297.5	;	361.0	Greg Jennings	4 4	51 38	12.8 9.5	21t 18	2 0	
Total Plays		242 4.9		278	Randall Cobb	3	60	20.0	28	0	
Avg. Per Play		4.9 <b>288</b>		5.2 <b>455</b>	Tom Crabtree	3	18	6.0	20 8t	1	
Avg. Per Game.		72.0		113.8	Diondre Borel	2	35	17.5	19	0	
Total Rushes		82		121	Ryan Grant	2	11	5.5	6	0	
NET YARDS PASSING		902		989	Alex Green	1	25	25.0	25	Ö	
Avg. Per Game		225.5		247.3	Antonio Robinson	1	15	15.0	15	0	
Sacked/Yards Lost		16/91		10/64	James Jones	1	14	14.0	14	0	
Gross Yards		993		1053	Jon Hoese	1	8	8.0	8	0	
Att./Completions		144/92		47/94	Spencer Havner	1	3	3.0	3t	1	
Completion Pct		63.9		63.9	Quinn Johnson	1	1	1.0	1	0	
HAD INTERCEPTED		2		5	Dimitri Nance	1	-1	-1.0	-1	0	
PUNTS/AVERAGE		21/48.8	19	/45.4	Shaky Smithson	1	-3	-3.0	-3	0	
Net Punting Avg		21/42.6	19	9/38.9	PACKERS	92	993	10.8	97t	8	
PENALTIES/YARDS		21/167	29	9/201	OPPONENTS	94	1053	11.2	57t	7	
FUMBLES/BALL LOST		11/4		6/4	•						
TOUCHDOWNS		10		10	INTERCEPTIONS	No	Yds	Avq	Long	TD	
Rushing		1		2	Vic So'oto	1	33	33.0	33t	1	
Passing		8		7	M.D. Jennings	1	5	5.0	5	0	
Returns		1		1	Brandian Ross	1	4	4.0	4	0	
					Josh Gordy	1	0	0.0	0	0	
SCORE BY PERIODS Q1 Q2	Q3	Q4	ОТ	PTS	Cardia Jackson	1	0	0.0	0	0	
PACKERS 21 27	16	25	0	89	PACKERS	5	42	8.4	33t	1	
DPPONENTS 12 38	24	13	0	87	OPPONENTS	2	40	20.0	39	0	
CORING TD -Ru -Pa - Rt	K-PAT	FG	s	PTS		ds Avg	•		In 20 LG	Blk	
Mason Crosby 0 0 0 0	9/9	6/7	0	27	Tim Masthay 21 10			1	7 60	0	
Greg Jennings	0/0	0/1	Ö	12	PACKERS 21 10			1	7 60	0	
Ryan Taylor 1 0 1 0				8	OPPONENTS 19 8	62 45.4	38.9	2	7 60	0	
om Crabtree			_	6	•						
lermichael Finley			0	6 6	PUNT RETURNS Re	FC	Yds	Avg	Long	TD	
Nex Green			0	6	Kerry Taylor	1	45	9.0	25	0	
/ic So'oto			U	6	Randall Cobb	0	0	0.0	0	0	
(erry Taylor				6	Shaky Smithson	0	3			0	
Chastin West				6	Chastin West			1.5	3		
					•		11	5.5	8	0	
	9/9	6/7	0	89	Diondre Borel	0	11 23	5.5 23.0	8 23	0	
	9/9 10/10	6/7 5/8	0 1	89 87	Diondre Borel	0 <b>1</b>	11 23 <b>82</b>	5.5 23.0 <b>6.8</b>	8 23 <b>25</b>	0 0 <b>0</b>	
OPPONENTS 10 2 7 1	10/10	5/8			Diondre Borel	0	11 23	5.5 23.0	8 23	0	
PPPONENTS 10 2 7 1 P-Pt Conversions: R. Taylor, Packers 1-1, Oppo	10/10 onents 0-0	5/8 )	1	87	Diondre Borel	0 1 5	11 23 <b>82</b> <b>110</b>	5.5 23.0 <b>6.8</b> <b>10.0</b>	8 23 <b>25</b> <b>30</b>	0 0 0 0	
DPPONENTS	10/10 onents 0-0 oward Green	<b>5/8</b> ) n 1, Jamari I	<b>1</b> Lattimore	<b>87</b> e 1, Clay	Diondre Borel	0 1 5	11 23 <b>82</b> 110 Yds	5.5 23.0 6.8 10.0	8 23 <b>25</b> <b>30</b> Long	0 0 0 0	
DPPONENTS	10/10 onents 0-0 oward Green	<b>5/8</b> ) n 1, Jamari I	<b>1</b> Lattimore	<b>87</b> e 1, Clay	Diondre Borel	0 1 5 No 4	11 23 <b>82</b> 110 Yds 113	5.5 23.0 <b>6.8</b> <b>10.0</b> <b>Avg</b> 28.3	8 23 <b>25</b> <b>30</b> Long	0 0 0 0	
DPPONENTS	10/10 onents 0-0 oward Green	<b>5/8</b> ) n 1, Jamari I	<b>1</b> Lattimore	<b>87</b> e 1, Clay	Diondre Borel	0 1 5 No 4 4	11 23 <b>82</b> 110 Yds 113 95	5.5 23.0 <b>6.8</b> <b>10.0</b> <b>Avg</b> 28.3 23.8	8 23 <b>25</b> <b>30</b> Long 32 25	0 0 0 0 TD 0	
PPPONENTS	10/10 conents 0-0 coward Green ph 0.5, PACI	5/8 7 n 1, Jamari   KERS 10, 01 Avg I	1 Lattimore PPONEN	87 e 1, Clay TS 16	Diondre Borel	0 1 5 No 4 4 2	11 23 <b>82</b> 110 Yds 113 95 57	5.5 23.0 6.8 10.0 Avg 28.3 23.8 28.5	8 23 <b>25</b> <b>30</b> <b>Long</b> 32 25 29	0 0 0 0 TD 0	
PPPONENTS	10/10 conents 0-0 coward Green ph 0.5, PACI	5/8  n 1, Jamari   KERS 10, Oi  Avg   4.6	1 Lattimore PPONEN Long 23	87 e 1, Clay TS 16 TD 0	Diondre Borel	0 1 5 No 4 4 2 2	11 23 <b>82</b> 110 Yds 113 95 57 55	5.5 23.0 <b>6.8</b> <b>10.0</b> <b>Avg</b> 28.3 23.8 28.5 27.5	8 23 25 30 Long 32 25 29 33	0 0 0 0 TD 0 0	
DPPONENTS	10/10 conents 0-0 coward Greer ph 0.5, PACI Yds 83 59	5/8 n 1, Jamari   KERS 10, OI Avg I 4.6 4.5	1 Lattimore PPONEN Long 23 13	87 e 1, Clay TS 16  TD 0 0	Diondre Borel	0 1 5 No 4 4 2 2	11 23 <b>82</b> 110 Yds 113 95 57 55 32	5.5 23.0 <b>6.8</b> <b>10.0</b> <b>Avg</b> 28.3 23.8 28.5 27.5 32.0	8 23 25 30 Long 32 25 29 33 32	0 0 0 0 TD 0 0 0	
DPPONENTS       10       2       7       1         P-Pt Conversions: R. Taylor, Packers 1-1, Oppo         SACKS: Vic So'oto 2.5, D.J. Smith 1.5, Josh Gordy 1, H. Matthews 1, Ryan Pickett 1, M.D. Jennings 0.5, Elijah Jose         RUSHING: No align and rant 18         Byan Grant 18         Dimitri Nance 13         Brandon Saine 19	10/10  conents 0-0  coward Greer ph 0.5, PACI  Yds 83 59 51	5/8 n 1, Jamari   KERS 10, OI Avg I 4.6 4.5 2.7	Lattimore PPONEN  Long 23 13 7	87 e 1, Clay TS 16  TD 0 0 0	Diondre Borel	0 1 5 No 4 4 2 2 1 13	11 23 <b>82</b> 110 Yds 113 95 57 55 32 352	5.5 23.0 6.8 10.0 Avg 28.3 23.8 28.5 27.5 32.0 27.1	8 23 25 30 Long 32 25 29 33 32 32 33	0 0 0 0 0 TD 0 0 0 0	
DPPONENTS       10       2       7       1         P-Pt Conversions: R. Taylor, Packers 1-1, Oppo         BACKS: Vic So'oto 2.5, D.J. Smith 1.5, Josh Gordy 1, Haller St.	10/10 conents 0-6 coward Greet ph 0.5, PACI  Yds 83 59 51 23	5/8 n 1, Jamari I KERS 10, OI Avg I 4.6 4.5 2.7 1.4	Lattimore PPONEN  Long 23 13 7 9	87 e 1, Clay TS 16  TD 0 0 0 1	Diondre Borel	0 1 5 No 4 4 2 2	11 23 <b>82</b> 110 Yds 113 95 57 55 32	5.5 23.0 <b>6.8</b> <b>10.0</b> <b>Avg</b> 28.3 23.8 28.5 27.5 32.0	8 23 25 30 Long 32 25 29 33 32	0 0 0 0 TD 0 0 0	
COPPONENTS       10       2       7       1         2-Pt Conversions: R. Taylor, Packers 1-1, Opposition         SACKS: Vic So'oto 2.5, D.J. Smith 1.5, Josh Gordy 1, Howatthews 1, Ryan Pickett 1, M.D. Jennings 0.5, Elijah Jose         RUSHING       No         Ryan Grant       18         Dimitri Nance       13         Brandon Saine       19         Alex Green       16         Aaron Rodgers       3	10/10  conents 0-0  coward Greer ph 0.5, PACI  Yds 83 59 51	5/8 n 1, Jamari   KERS 10, OI Avg I 4.6 4.5 2.7	Lattimore PPONEN  Long 23 13 7	87 e 1, Clay TS 16  TD 0 0 0	Diondre Borel	0 1 5 No 4 4 2 2 1 13	11 23 <b>82</b> 110 Yds 113 95 57 55 32 352	5.5 23.0 6.8 10.0 Avg 28.3 23.8 28.5 27.5 32.0 27.1	8 23 25 30 Long 32 25 29 33 32 32 33	0 0 0 0 0 TD 0 0 0 0	
10 2 7 1	10/10 conents 0-0	5/8 n 1, Jamari I KERS 10, OI Avg I 4.6 4.5 2.7 1.4 6.0	Lattimore PPONEN  Long 23 13 7 9 8	87 e 1, Clay TS 16  TD 0 0 0 1 0 0 0 0	Diondre Borel	0 1 5 No 4 4 2 2 1 1 13 15	11 23 82 110 Yds 113 95 57 55 32 352 384	5.5 23.0 6.8 10.0 Avg 28.3 23.8 28.5 27.5 32.0 27.1	8 23 25 30 Long 32 25 29 33 32 32 33	0 0 0 0 0 TD 0 0 0 0	
PPPONENTS	10/10 onents 0-0 oward Green ph 0.5, PACI Yds 83 59 51 23 18 17 14	5/8  11, Jamari   KERS 10, Ol  Avg   4.6 4.5 2.7 1.4 6.0 4.3 4.7 4.3	1 Lattimore PPONEN Long 23 13 7 9 8 9 15 7	87 e 1, Clay TS 16  TD 0 0 0 1 0 0 0 0 0	Diondre Borel	0 1 5 No 4 4 2 2 1 13 15	11 23 82 110 Yds 113 95 57 55 32 352 384 29 3 1/1	5.5 23.0 6.8 10.0 Avg 28.3 23.8 28.5 27.5 32.0 27.1 25.6 80-39 3/3	8 23 25 30 Long 32 25 29 33 32 33 49	0 0 0 0 0 0 0 0 0 0 0 0 0	
OPPONENTS       10       2       7       1         P-Pt Conversions: R. Taylor, Packers 1-1, Opponents       1-1, Opponents         SACKS: Vic So'oto 2.5, D.J. Smith 1.5, Josh Gordy 1, Hall Matthews 1, Ryan Pickett 1, M.D. Jennings 0.5, Elijah Jose         RUSHING       No         Ryan Grant       18         Byan Grant       18         Byan Grant       13         Byan Grant       16         Byan Grant       16         Byan Green       16         Byar Green       16         Byar Green       4         Byar Green       3         Byar Green       3       4         Byar Green       4       4         Byar Green       4       4         Byar Green       3 </td <td>10/10 conents 0-0 conents 0-0</td> <td>5/8  11, Jamari   KERS 10, Ol  Avg</td> <td>1 Lattimorr PPONEN Long 23 13 7 9 8 9 15 7 4</td> <td>87 e 1, Clay TS 16  TD 0 0 0 1 0 0 0 0 0 0</td> <td>  Diondre Borel</td> <td>0 1 5 No 4 4 2 2 1 1 13 15</td> <td>11 23 82 110 Yds 113 95 57 55 32 352 384 29 3 1/1</td> <td>5.5 23.0 6.8 10.0 Avg 28.3 23.8 28.5 27.5 32.0 27.1 25.6 0-39 3/3 3/3</td> <td>8 23 25 30 Long 32 25 29 33 32 49 40-49 1/2 1/2</td> <td>0 0 0 0 0 0 0 0 0 0 0 0 0 0</td>	10/10 conents 0-0	5/8  11, Jamari   KERS 10, Ol  Avg	1 Lattimorr PPONEN Long 23 13 7 9 8 9 15 7 4	87 e 1, Clay TS 16  TD 0 0 0 1 0 0 0 0 0 0	Diondre Borel	0 1 5 No 4 4 2 2 1 1 13 15	11 23 82 110 Yds 113 95 57 55 32 352 384 29 3 1/1	5.5 23.0 6.8 10.0 Avg 28.3 23.8 28.5 27.5 32.0 27.1 25.6 0-39 3/3 3/3	8 23 25 30 Long 32 25 29 33 32 49 40-49 1/2 1/2	0 0 0 0 0 0 0 0 0 0 0 0 0 0	
PPPONENTS	10/10 conents 0-0	5/8  1.1, Jamari I KERS 10, Ol  4.6 4.5 2.7 1.4 6.0 4.3 4.7 4.3 3.0 4.0	1 Lattimorr PPONEN 23 13 7 9 8 9 15 7 4	87 e 1, Clay TS 16  TD 0 0 0 1 0 0 0 0 0 0 0 0 0 0 0 0	Diondre Borel	0 1 5 No 4 4 2 2 1 1 13 15	11 23 82 110 Yds 113 95 57 55 32 352 384 29 3 1/1	5.5 23.0 6.8 10.0 Avg 28.3 23.8 28.5 27.5 32.0 27.1 25.6 80-39 3/3	8 23 25 30 Long 32 25 29 33 32 33 49	0 0 0 0 0 0 0 0 0 0 0 0 0	
PPPONENTS	10/10 conents 0-0	5/8  n 1, Jamari 1 KERS 10, Ol  Avg I 4.6 4.5 2.7 1.4 6.0 4.3 4.7 4.3 3.0 4.0 3.5	1 Lattimorn PPONEN Long 23 13 7 9 8 9 15 7 4 4 23	87 e 1, Clay TS 16  TD 0 0 0 1 0 0 0 1 0 0 1	Diondre Borel	0 1 5 No 4 4 2 2 1 1 13 15	11 23 82 110 Yds 113 95 57 55 32 352 384 29 3 1/1	5.5 23.0 6.8 10.0 Avg 28.3 23.8 28.5 27.5 32.0 27.1 25.6 0-39 3/3 3/3	8 23 25 30 Long 32 25 29 33 32 49 40-49 1/2 1/2	0 0 0 0 0 0 0 0 0 0 0 0 0 0	
PPPONENTS	10/10 conents 0-0	5/8  1.1, Jamari I KERS 10, Ol  4.6 4.5 2.7 1.4 6.0 4.3 4.7 4.3 3.0 4.0	1 Lattimorr PPONEN 23 13 7 9 8 9 15 7 4	87 e 1, Clay TS 16  TD 0 0 0 1 0 0 0 0 0 0 0 0 0 0 0 0	Diondre Borel	0 1 5 No 4 4 2 2 1 13 15	11 23 82 110 Yds 113 95 57 55 32 352 384 229 3 1/1 1/1 0/0	5.5 23.0 6.8 10.0 Avg 28.3 23.8 28.5 27.5 32.0 27.1 25.6 0-39 3/3 3/3	8 23 25 30 Long 32 25 29 33 32 49 40-49 1/2 1/2	0 0 0 0 0 0 0 0 0 0 0 0 0 0	
PPPONENTS	10/10 conents 0-0	5/8  n 1, Jamari 1 KERS 10, Ol  Avg I 4.6 4.5 2.7 1.4 6.0 4.3 4.7 4.3 3.0 4.0 3.5	1 Lattimorn PPONEN Long 23 13 7 9 8 9 15 7 4 4 23	87 e 1, Clay TS 16  TD 0 0 0 1 0 0 0 1 0 0 1	Diondre Borel	0 1 5 No 4 4 2 2 1 13 15	11 23 82 110 Yds 113 95 57 55 32 352 384 229 3 1/1 1/1 0/0	5.5 23.0 6.8 10.0 Avg 28.3 23.8 28.5 27.5 32.0 27.1 25.6 0-39 3/3 3/3	8 23 25 30 Long 32 25 29 33 32 49 40-49 1/2 1/2	0 0 0 0 0 0 0 0 0 0 0 0 0 0	
PPPONENTS	10/10 conents 0-0	5/8  n 1, Jamari 1 KERS 10, Ol  Avg I 4.6 4.5 2.7 1.4 6.0 4.3 4.7 4.3 3.0 4.0 3.5	1 Lattimorn PPONEN Long 23 13 7 9 8 9 15 7 4 4 23	87 e 1, Clay TS 16  TD 0 0 0 1 0 0 0 1 0 0 1	Diondre Borel	0 1 5 No 4 4 2 2 1 13 15	11 23 82 110 Yds 113 95 57 55 32 352 384 229 3 1/1 1/1 0/0	5.5 23.0 6.8 10.0 Avg 28.3 23.8 28.5 27.5 32.0 27.1 25.6 0-39 3/3 3/3	8 23 25 30 Long 32 25 29 33 32 49 40-49 1/2 1/2	0 0 0 0 0 0 0 0 0 0 0 0 0 0	
PPPONENTS	10/10 conents 0-0	5/8  n 1, Jamari 1 KERS 10, Ol  Avg I 4.6 4.5 2.7 1.4 6.0 4.3 4.7 4.3 3.0 4.0 3.5	1 Lattimorn PPONEN Long 23 13 7 9 8 9 15 7 4 4 23	87 e 1, Clay TS 16  TD 0 0 0 1 0 0 0 1 2	Diondre Borel PACKERS . 12 OPPONENTS . 11  KICKOFF RETURNS Randall Cobb	0 1 5 No 4 4 2 2 1 13 15	11 23 82 110 Yds 113 95 57 55 32 352 384 229 3 1/1 1/1 0/0	5.5 23.0 6.8 10.0 Avg 28.3 23.8 28.5 27.5 32.0 27.1 25.6 0-39 3/3 3/3	8 23 25 30 Long 32 25 29 33 32 33 49 40-49 1/2 1/2 2/2	0 0 0 0 0 0 0 0 0 0 0 0 0 0	
PPPONENTS	10/10 conents 0-0	5/8  1.1, Jamari I KERS 10, Ol  4.6 4.5 2.7 1.4 6.0 4.3 4.7 4.3 4.7 4.3 3.0 4.0 3.5 3.8	1 Lattimorr PPONEN 23 13 7 9 8 9 15 7 4 4 23 20	87 e 1, Clay TS 16  TD 0 0 0 1 0 0 0 1 2	Diondre Borel	0 1 5 No 4 4 2 2 1 1 3 15	11 23 82 110 Yds 113 95 57 55 32 352 384 229 3 11/1 11/1 00/0 566N)	5.5 23.0 6.8 10.0 Avg 28.3 23.8 28.5 27.5 32.0 27.1 25.6 60-39 3/3 3/3 2/3	8 23 25 30 Long 32 25 29 33 32 33 49 40-49 1/2 1/2 2/2	0 0 0 0 0 0 0 0 0 0 0 0 0 50+ 1/1 1/1 1/3	
PPONENTS	10/10 conents 0-0	5/8  1, Jamari 1, KERS 10, Oli  Avg I  4.6  4.5  2.7  1.4  6.0  4.3  4.7  4.3  3.0  4.0  3.5  3.8	1 Lattimorr PPONEN 23 13 7 9 8 9 15 7 4 4 23 20	87 e 1, Clay TS 16  TD 0 0 0 1 0 0 0 1 2	Diondre Borel PACKERS 12 OPPONENTS 15  KICKOFF RETURNS Randall Cobb 5 Shaky Smithson Alex Green Kerry Taylor Diondre Borel PACKERS OPPONENTS 1-1 Mason Crosby 0/ PACKERS 0/ OPPONENTS 0/  Crosby: (31G), ( ), (26G, 41N, 32G, 50G), (43 Opponents: (46G, 44G), (39G, 53G, 59N), (39 ds/Att TD TD% Int 5.04 2 3.5 1	0 1 5 No 4 4 2 2 1 13 15 20- 3, 32G)	11 23 82 110 Yds 113 95 57 55 32 352 384 29 3 1/1 1/1 0/0 Long	5.5 23.0 6.8 10.0 Avg 28.3 23.8 28.5 27.5 32.0 27.1 25.6 0-39 3/3 3/3 2/3	8 23 25 30 Long 32 25 29 33 32 49 40-49 1/2 1/2 2/2	0 0 0 0 0 0 0 0 0 0 0 0 0 0 0 0 0 0 0	
PPONENTS	10/10 onents 0-0 oward Greet ph 0.5, PACI  Yds 83 59 51 23 18 17 14 13 6 4 288 455	5/8  1, Jamari i (ERS 10, Old Avg I 4.6 4.5 2.7 1.4 6.0 4.3 3.0 4.7 4.3 3.5 3.8  Yds 287	1 Lattimorr PPONEN 23 13 7 9 8 9 15 7 4 4 23 20	87 e 1, Clay TS 16  TD 0 0 0 1 0 0 0 1 2	Diondre Borel	0 1 5 No 4 4 2 2 1 1 3 15 20- 0 0 0, (31G, 5)	11 23 82 110 Yds 113 95 57 55 32 352 384 29 1/1 1/1 1/1 0/0 Long 19	5.5 23.0 6.8 10.0 Avg 28.3 23.8 28.5 27.5 32.0 27.1 25.6 0-39 3/3 3/3 2/3	8 23 25 30 Long 32 25 29 33 32 49 40-49 1/2 1/2 2/2	0 0 0 0 0 0 0 0 0 0 0 0 0 0 0 0 0 0 0	
OPPONENTS       10       2       7       1         2-Pt Conversions: R. Taylor, Packers 1-1, Oppor       SACKS: Vic So'oto 2.5, D.J. Smith 1.5, Josh Gordy 1, H. Watthews 1, Ryan Pickett 1, M.D. Jennings 0.5, Elijah Jose         RUSHING       No         Ryan Grant       18         Dimitri Nance       13         Brandon Saine       19         Alex Green       16         Aaron Rodgers       3         James Starks       4         Graham Harrell       3         John Kuhn       1         PACKERS       82         OPPONENTS       121         PASSING       Att       C         Graham Harrell       57         Aaron Rodgers       47         Matt Flynn       40	10/10 conents 0-0	5/8  1.1, Jamari I KERS 10, OI  4.6 4.5 2.7 1.4 6.0 4.3 4.7 4.3 3.0 4.0 3.5 3.8  Yds 287 395	1 Lattimorr PPONEN 23 13 7 9 15 7 4 4 23 20 Cmpp 57.9 78.7	87 e 1, Clay TS 16  TD 0 0 0 1 0 0 0 1 2	Diondre Borel	0 1 5 No 4 4 2 2 1 1 3 15 20- 3, 32G) N), (31G, 5)	11 23 82 110 Yds 113 95 57 55 32 352 384 29 3 1/1 1/1 1/1 0/0 566N)	5.5 23.0 6.8 10.0 Avg 28.3 23.8 28.5 27.5 32.0 27.1 25.6 80-39 3/3 3/3 2/3	8 23 25 30 Long 32 25 29 33 32 49 40-49 1/2 1/2 2/2	0 0 0 0 0 0 0 0 0 0 0 0 0 0 0 0 0 0 0	
OPPONENTS       10       2       7       1         2-Pt Conversions: R. Taylor, Packers 1-1, Oppor       SACKS: Vic So'oto 2.5, D.J. Smith 1.5, Josh Gordy 1, H. Matthews 1, Ryan Pickett 1, M.D. Jennings 0.5, Elijah Jose         RUSHING       No         Ryan Grant       18         Dimitri Nance       13         Brandon Saine       19         Alex Green       16         Aaron Rodgers       3         James Starks       4         Graham Harrell       3         John Kuhn       1         PACKERS       82         OPPONENTS       121         PASSING       Att       C         Graham Harrell       57         Aaron Rodgers       47         Matt Flynn       40	10/10 conents 0-0	5/8  1.1, Jamari I (ERS 10, Old Avg I 4.6 4.5 2.7 1.4 6.0 4.3 4.7 4.3 3.0 4.0 3.5 3.8  Yds 287 395 311	1 Lattimorr PPONEN 23 13 7 9 8 9 15 7 4 4 23 20 Cmp 57.9 78.7 55.0	87 e 1, Clay TS 16  TD 0 0 0 1 0 0 1 2	Diondre Borel	0 1 5 No 4 4 2 2 1 13 15 20- 0 3, 32G) N), (31G, 5	11 23 82 110 Yds 113 95 57 55 32 352 384 29 3 1/1 1/1 1/1 0/0 566N)	5.5 23.0 6.8 10.0 Avg 28.3 23.8 28.5 27.5 32.0 27.1 25.6 3/3 3/3 2/3 Sack/L 5/4 6/2 5/1	8 23 25 30 Long 32 25 29 33 32 49 40-49 1/2 1/2 2/2	0 0 0 0 0 0 0 0 0 0 0 0 0 0 0 0 0 0 0	



### **2011** PRESEASON DEFENSIVE STATISTICS

Unofficial totals (based on press box statistics), through Sept. 1 vs. Kansas City

	Total			Sacks/	Int/	Fum	For	Pass
<u>Player</u>	<b>Tackles</b>	Solo	<u>Asst</u>	<u>Yards</u>	<b>Yards</b>	Rec	<u>Fum</u>	<u>Def</u>
Pat Lee		16	2	0.0/0.0	0/0	2	1	1
D.J. Smith	. 18	10	8	1.5/12.0	0/0	0	0	0
M.D. Jennings	. 15	10	5	0.0/0.0	1/5	0	0	1
Vic So'oto	. 13	9	4	2.5/14.0	1/33	0	2	1
Robert Francois		10	2	0.0/0.0	0/0	0	0	1
Elijah Joseph		8	3	0.5/0.0	0/0	0	0	0
Erik Walden	. 11	8	3	0.0/0.0	0/0	0	0	0
Brandian Ross		9	1	0.0/0.0	1/4	0	1	1
Nick Collins	. 10	8	2	0.0/0.0	0/0	0	0	1
Anthony Bratton	. 9	6	3	0.0/0.0	0/0	0	0	1
Desmond Bishop	. 9	3	6	0.0/0.0	0/0	0	0	0
Eli Joseph	. 9	2	7	0.0/0.0	0/0	0	0	0
Jarrett Bush		6	2	0.0/0.0	0/0	0	0	0
Jamari Lattimore	. 8	4	4	1.0/7.0	0/0	0	0	0
Charlie Peprah		7	0	0.0/0.0	0/0	0	0	1
Sam Shields	. 7	6	1	0.0/0.0	0/0	0	0	1
Cardia Jackson		4	3	0.0/0.0	1/0	1	0	1
C.J. Wilson		6	0	0.0/0.0	0/0	0	0	0
Josh Gordy	. 6	4	2	1.0/7.0	1/0	0	0	1
Howard Green	. 6	4	2	1.0/7.0	0/0	0	0	1
Morgan Burnett		3	3	0.0/0.0	0/0	0	0	2
B.J. Raji	. 6	3	3	0.0/0.0	0/0	0	0	0
Brad Jones	. 6	3	3	0.0/0.0	0/0	0	0	0
Lawrence Guy	. 4	3	1	0.0/0.0	0/0	0	0	0
Ricky Elmore		2	2	0.0/0.0	0/0	0	0	0
Jarius Wynn	. 4	1	3	0.0/0.0	0/0	1	0	0
Chris Donaldson	. 3	2	1	0.0/0.0	0/0	0	0	0
A.J. Hawk	. 3	2	1	0.0/0.0	0/0	0	0	0
Davon House	. 3	2	1	0.0/0.0	0/0	0	0	1
Anthony Levine		2	1	0.0/0.0	0/0	0	0	0
Brandon Underwood	. 3	2	1	0.0/0.0	0/0	0	0	0
Ryan Pickett	. 3	1	2	1.0/12.0	0/0	0	0	0
Jay Ross	_	1	2	0.0/0.0	0/0	0	0	0
Clay Matthews	. 2	2	0	1.0/5.0	0/0	0	0	0
Tramon Williams	. 2	2	0	0.0/0.0	0/0	0	0	0
Frank Zombo	. 2	0	2	0.0/0.0	0/0	0	0	0
Charles Woodson		1	0	0.0/0.0	0/0	0	0	1
K.C. Asiodu	. 1	0	1	0.0/0.0	0/0	0	0	0
Totals	259	172	87	10.0/64.0	5/42	4	4	16

### **SPECIAL TEAMS**

<u>Player</u>	TT	FR	FF
Anthony Bratton	2	0	0
Robert Francois	2	0	0
Dimitri Nance	2	0	0
Charlie Peprah		0	0
Chastin West	2	0	0
Frank Zombo		0	0
Jarrett Bush	1	0	0
Mason Crosby	1	0	0
Brett Goode		0	0
Josh Gordy	1	0	0
Jon Hoese		0	0
M.D. Jennings		0	0
Quinn Johnson	1	0	0
Brad Jones	1	0	0
James Jones	1	0	0
Jamari Lattimore	1	0	0
Anthony Levine	1	0	0
Tim Masthay	1	0	0
Brandian Ross	1	0	0
Brandon Saine	1	0	0
D.J. Smith	1	0	0
Shaky Smithson	1	0	0
Vic So'oto	1	0	0
James Starks	1	0	0
Ryan Taylor		0	0
Totals		0	0

### **DEFENSIVE SCORING**

	Int Fum					
<u>Player</u>	TD	Ret	Ret	<b>Safeties</b>		
Vic So'oto	1	1	0	0		
Totals	1	3	0	0		

### **MISCELLANEOUS TACKLES**

<u>Player</u>	<u>Tackles</u>
Tori Gurley	1
Quinn Johnson	
Derek Sherrod	1
Totals	3

 $\frac{\text{Defensive touchdowns (1):}}{\text{So'oto} - 33-\text{yard interception return vs. Kansas City (9/1)}}$ 

## **2010 REGULAR-SEASON STATISTICS**

	Packers	Opponent
TOTAL FIRST DOWNS	312	270
RUSHING	88	82
PASSING	204	163
PENALTY	20	25
3RD DOWN: MADE/ATT	85/205	77/213
3RD DOWN PCT	41.5	36.2
4TH DOWN: MADE/ATT	5/13	6/20
4TH DOWN PCT	38.5	30.0
POSSESSION AVG	31:36	28:24
TOTAL NET YARDS	5730	4945
AVG. PER GAME	358.1	309.1
TOTAL PLAYS	1000	969
AVG. PER PLAY	5.7	5.1
NET YARDS RUSHING	1606	1838
AVG. PER GAME	100.4	114.9
TOTAL RUSHES	421	395
NET YARDS PASSING	4124	3107
AVG. PER GAME	257.8	194.2
SACKED/YARDS LOST	38/231	47/333
GROSS YARDS	4355	3440
ATT./COMPLETIONS	541/352	527/296
COMPLETION PCT	65.1	56.2
HAD INTERCEPTED	13	24
PUNTS/AVERAGE	71/43.9	78/44.8
NET PUNTING AVG	71/37.6	78/39.1
PENALTIES/YARDS	78/617	98/758
FUMBLES/BALL LOST	20/9	22/8
TOUCHDOWNS	46	24
RUSHING	11	6
PASSING	31	16
RETURNS	4	2

SCORE BY PERIODS PACKERS OPPONENTS			<b>Q1</b> 74 33	<b>Q2</b> 120 92	<b>Q3</b> 110 36	<b>Q4</b> 84 73	<b>OT</b> 0 6	<b>PTS</b> 388 240
<b>SCORING</b>			-Pa		K-PAT	FG	s	PTS
Mason Crosby	0	0	0	0	46/46	22/28	0	112
Greg Jennings	12	0	12	0			0	72
John Kuhn	6	4	2	0			0	36
James Jones	5	0	5	0			0	30
Brandon Jackson	4	3	1	0			0	24
Donald Driver	4	0	4	0			0	24
Aaron Rodgers	4	4	0	0			0	24
Donald Lee	3	0	3	0			0	18
Jordy Nelson	2	0	2	0			0	12
Desmond Bishop	1	0	0	1			0	6
Nick Collins	1	0	0	1			0	6
Jermichael Finley	1	0	1	0			0	6
Clay Matthews	1	0	0	1			0	6
Andrew Quarless	1	0	1	0			0	6
Charles Woodson	1	0	0	1			0	6
PACKERS	46	11	31	4	46/46	22/28	0	388
OPPONENTS	24	6	16	2	24/24	24/29	Ö	240
2-Pt Conversions: Packers		, <b>O</b> p		_		<b></b>	·	

SACKS: Clay Matthews 13.5, Cullen Jenkins 7, B.J. Raji 6.5, Frank Zombo 4, Desmond Bishop 3, Erik Walden 2.5, Charles Woodson 2, Jarius Wynn 1.5, Brandon Chillar 1, Mike Neal 1, Brady Poppinga 1, Tramon Williams 1, C.Wilson 1, H.Green 0.5, A.Hawk 0.5, PACKERS 47, OPPONENTS 38

RUSHING	No	Yds	Avg	Long	TD
Brandon Jackson	190	703	3.7	71	3
Aaron Rodgers	64	356	5.6	27	4
John Kuhn	84	281	3.3	18	4
James Starks	29	101	3.5	16	0
Dimitri Nance	36	95	2.6	11	0
Ryan Grant	8	45	5.6	18	0
Matt Flynn	9	26	2.9	12	0
Greg Jennings	1	-1	-1.0	-1	0
PACKERS	421	1606	3.8	71	11
OPPONENTS	395	1838	4.7	40	6

AR-SLASON STATIS						
RECEIVING		No	Yds	Avg	Long	TD
Greg Jennings		76	1265	16.6	86t	12
Donald Driver		51	565	11.1	61t	4
James Jones		50	679	13.6	66t	5
Jordy Nelson		45	582	12.9	80t	2
		43	342	8.0	37	1
Brandon Jackson		43 21	301	14.3	34	1
Andrew Quarless		21	238	11.3	23	1
John Kuhn		15	97	6.5	12	2
Donald Lee		11	73	6.6	17	3
Brett Swain		6	73 72	12.0	31	0
Tom Crabtree		4	61	15.3	33	0
Dimitri Nance		3	30	10.0	14	0
Quinn Johnson		3	26	8.7	11	0
James Starks		2	15	7.5	12	0
Korey Hall		1	9	9.0	9	Ö
PACKERS		352	4355	12.4	86t	31
OPPONENTS		296	3440	11.6	85t	16
: : INTER OFRTIONS						
INTERCEPTIONS		No	Yds	Avg	Long	TD
Tramon Williams		6	87	14.5	64	0
Nick Collins		4	34	8.5	24	0
A.J. Hawk		3	31	10.3	21	0
Charles Woodson		2	48	24.0	48t	1
: Charlie Peprah		2	0	0.0	0	0
Sam Shields		2 1	0	0.0	0	0
Clay Matthews		1	62 32	62.0 32.0	62t 32t	1
Desmond Bishop		1	32 15	32.0 15.0	321 15	
Derrick MartinBrandon Chillar		1	9	9.0	9	0
•						
			Λ			
Morgan Burnett		1	0	0.0	0	0
PACKERS		24	318	13.3	64	3
PACKERSOPPONENTS						
PACKERS	Yds	24 13	318	13.3 11.4	64	3
PACKERSOPPONENTSPUNTING No Tim Masthay. 71	<b>Yds</b> 3114	24 13	318 148	13.3 11.4	64 42	3
PACKERSOPPONENTSPUNTING No Tim Masthay. 71		24 13 Avg	318 148 Net	13.3 11.4 TB	64 42 In 20 LG	3 1 Blk
PACKERS           OPPONENTS           PUNTING         No           Tim Masthay         71	3114 <b>3114</b>	24 13 Avg 43.9 43.9	318 148 Net 37.6 37.6	13.3 11.4 TB 5	64 42 In 20 LG 25 62	3 1 Blk 0
PACKERS           OPPONENTS           PUNTING         No           Tim Masthay         71           PACKERS         71           OPPONENTS         78	3114 <b>3114</b> <b>349</b> 6	24 13 Avg 43.9 43.9 44.8	318 148 Net 37.6 37.6 39.1	13.3 11.4 TB 5 5	64 42 In 20 LG 25 62 25 62 24 65	3 1 Blk 0 0
PACKERS           OPPONENTS           PUNTING         No           Tim Masthay         71           PACKERS         71           OPPONENTS         78           PUNT RETURNS	3114 3114 3496 Ret	24 13 Avg 43.9 43.9 44.8 FC	318 148 Net 37.6 37.6 39.1 Yds	13.3 11.4 TB 5 5 6	64 42 In 20 LG 25 62 25 62 24 65 Long	3 1 Blk 0 0 0 TD
PACKERS           OPPONENTS           PUNTING         No           Tim Masthay         71           PACKERS         71           OPPONENTS         78           PUNT RETURNS           Tramon Williams	3114 3114 3496 Ret 41	24 13 Avg 43.9 43.9 44.8 FC	318 148 Net 37.6 37.6 39.1 Yds 326	13.3 11.4 TB 5 5 6 Avg 8.0	64 42 In 20 LG 25 62 25 62 24 65 Long 52	3 1 Blk 0 0 0 TD
PACKERS           OPPONENTS.           PUNTING         No           Tim Masthay         71           PACKERS         71           OPPONENTS         78           PUNT RETURNS           Tramon Williams           Sam Shields	3114 3114 3496 Ret 41 0	24 13 Avg 43.9 44.8 FC 19 0	318 148 Net 37.6 37.6 39.1 Yds 326 -1	13.3 11.4 TB 5 5 6 Avg 8.0 0.0	64 42 In 20 LG 25 62 25 62 24 65 Long 52 -1	3 1 Bik 0 0 0 TD 0
PACKERS	3114 3114 3496 Ret 41 0 41	24 13 Avg 43.9 43.9 44.8 FC 19 0	318 148 Net 37.6 37.6 39.1 Yds 326 -1 325	13.3 11.4 TB 5 5 6 Avg 8.0 0.0 7.9	64 42 In 20 LG 25 62 25 62 24 65 Long 52 -1 52	3 1 Blk 0 0 0 TD 0 0
PACKERS           OPPONENTS.           PUNTING         No           Tim Masthay         71           PACKERS         71           OPPONENTS         78           PUNT RETURNS           Tramon Williams           Sam Shields	3114 3114 3496 Ret 41 0	24 13 Avg 43.9 44.8 FC 19 0	318 148 Net 37.6 37.6 39.1 Yds 326 -1	13.3 11.4 TB 5 5 6 Avg 8.0 0.0	64 42 In 20 LG 25 62 25 62 24 65 Long 52 -1 52	3 1 Bik 0 0 0 TD 0
PACKERS	3114 3114 3496 Ret 41 0 41	24 13 Avg 43.9 43.9 44.8 FC 19 0	318 148 Net 37.6 37.6 39.1 Yds 326 -1 325	13.3 11.4 TB 5 5 6 Avg 8.0 0.0 7.9	64 42 In 20 LG 25 62 25 62 24 65 Long 52 -1 52	3 1 Blk 0 0 0 TD 0 0
PACKERS	3114 3114 3496 Ret 41 0 41 31	24 13 Avg 43.9 44.8 FC 19 0 19	318 148 Net 37.6 37.6 39.1 Yds 326 -1 325 341	13.3 11.4 TB 5 5 6 Avg 8.0 0.0 7.9 11.0	64 42 In 20 LG 25 62 25 62 24 65 Long 52 -1 52 62t	3 1 Blk 0 0 0 TD 0 0
PACKERS	3114 3114 3496 Ret 41 0 41 31	24 13 Avg 43.9 44.8 FC 19 0 19 18	318 148 Net 37.6 37.6 39.1 Yds 326 -1 325 341 Yds	13.3 11.4 TB 5 5 6 Avg 8.0 0.0 7.9 11.0	64 42 In 20 LG 25 62 25 62 24 65 Long 52 -1 52 62t Long	3 1 Blk 0 0 0 TD 0 0 1 TD
PACKERS	3114 3114 3496 Ret 41 0 41 31	24 13 Avg 43.9 43.9 44.8 FC 19 0 19 18	318 148 Net 37.6 37.6 39.1 Yds 326 -1 325 341 Yds 496	13.3 11.4 TB 5 5 6 Avg 8.0 0.0 7.9 11.0 Avg 22.5	64 42 In 20 LG 25 62 25 62 24 65 Long 52 -1 52 62t Long 51	3 1 Blk 0 0 0 TD 0 0 1 TD
PACKERS	3114 3114 3496 Ret 41 0 41 31	24 13 Avg 43.9 44.8 FC 19 0 19 18 No 22 21	318 148 Net 37.6 37.6 39.1 Yds 326 -1 325 341 Yds 496 452	13.3 11.4 TB 5 5 6 Avg 8.0 0.0 7.9 11.0 Avg 22.5 21.5	64 42 In 20 LG 25 62 25 62 24 65 Long 52 -1 52 62t Long 51 49	3 1 Blk 0 0 0 TD 0 0 1 TD 0 0
PACKERS	3114 3114 3496 Ret 41 0 41 31	24 13 Avg 43.9 44.8 FC 19 0 19 18 No 22 21 13	318 148 Net 37.6 37.6 39.1 Yds 326 -1 325 341 Yds 496 452 265	13.3 11.4 TB 5 6 Avg 8.0 0.0 7.9 11.0 Avg 22.5 21.5 20.4	64 42 In 20 LG 25 62 24 65 Long 52 -1 52 62t Long 51 49 30	3 1 Blk 0 0 0 TD 0 0 0 1 TD 0 0
PACKERS	3114 3114 3496 Ret 41 0 41 31	24 13 Avg 43.9 44.8 FC 19 0 19 18 No 22 21 13 2	318 148 Net 37.6 37.6 39.1 Yds 326 -1 325 341 Yds 496 452 265 25	13.3 11.4 TB 5 6 8.0 0.0 7.9 11.0 Avg 22.5 21.5 20.4 12.5	64 42 In 20 LG 25 62 25 62 24 65 Long 52 -1 52 62t Long 51 49 30 17	3 1 Blk 0 0 0 TD 0 0 0 1 TD 0 0 0
PACKERS	3114 3114 3496 Ret 41 0 41 31	24 13 Avg 43.9 44.8 FC 19 0 19 18 No 22 21 13 2	318 148 Net 37.6 37.6 39.1 Yds 326 -1 325 341 Yds 496 452 265 25 8	13.3 11.4 TB 5 5 6 Avg 8.0 0.0 7.9 11.0 Avg 22.5 21.5 20.4 12.5 8.0	64 42 In 20 LG 25 62 25 62 24 65 Long 52 -1 52 62t Long 51 49 30 17 8	3 1 Bik 0 0 0 0 TD 0 0 0 1 TD 0 0 0
PACKERS	3114 3114 3496 Ret 41 0 41 31	24 13 Avg 43.9 44.8 FC 19 0 19 18 No 22 21 13 2 1	318 148 Net 37.6 37.6 39.1 Yds 326 -1 325 341 Yds 496 452 265 25 8 3	13.3 11.4 TB 5 6 8.0 0.0 7.9 11.0 Avg 22.5 21.5 20.4 12.5 8.0 3.0	64 42 In 20 LG 25 62 24 65 Long 52 -1 52 62t Long 51 49 30 17 8 3	3 1 Blk 0 0 0 0 0 1 TD 0 0 0 1 TD 0 0 0
PACKERS	3114 3114 3496 Ret 41 0 41 31	24 13 Avg 43.9 44.8 FC 19 0 19 18 No 22 21 13 2 1	318 148 Net 37.6 39.1 Yds 326 -1 325 341 Yds 496 452 265 25 8 3 0	13.3 11.4 TB 5 5 6 Avg 8.0 0.0 7.9 11.0 Avg 22.5 21.5 20.4 12.5 8.0 0.0	64 42 In 20 LG 25 62 24 65 Long 52 -1 52 62t Long 51 49 30 17 8 3 0	3 1 Blk 0 0 0 0 0 1 TD 0 0 0 0 0 0 0 0 0 0 0 0 0 0 0 0 0 0
PACKERS OPPONENTS.  PUNTING Tim Masthay 71 PACKERS 71 OPPONENTS 78  PUNT RETURNS Tramon Williams Sam Shields PACKERS OPPONENTS.  KICKOFF RETURNS Jordy Nelson. Sam Shields Pat Lee James Starks John Kuhn Matt Wilhelm Donald Driver Maurice Simpkins.	3114 3114 3496 Ret 41 0 41 31	24 13 Avg 43.9 44.8 FC 19 0 19 18 No 22 21 13 2 1 1	318 148 Net 37.6 39.1 Yds 326 -1 325 341 Yds 496 452 265 25 8 3 0 0	13.3 11.4 TB 5 6 Avg 8.0 0.0 7.9 11.0 Avg 22.5 21.5 20.4 12.5 8.0 0.0 0.0	64 42 In 20 LG 25 62 24 65 Long 52 -1 52 62t Long 51 49 30 17 8 3 0	3 1 Blk 0 0 0 0 0 1 TD 0 0 0 0 0 0 0 0 0 0 0 0 0 0 0 0 0 0
PACKERS OPPONENTS.  PUNTING Tim Masthay 71 PACKERS 71 OPPONENTS 78  PUNT RETURNS Tramon Williams Sam Shields PACKERS OPPONENTS.  KICKOFF RETURNS Jordy Nelson. Sam Shields Pat Lee James Starks John Kuhn Matt Wilhelm Donald Driver Maurice Simpkins. PACKERS OPPONENTS.	3114 3114 3496 Ret 41 0 41 31	24 13 Avg 43.9 44.8 FC 19 0 19 18 No 22 21 13 2 1 1 1 62 76	318 148 Net 37.6 39.1 Yds 326 -1 325 341 Yds 496 452 265 25 8 3 0 0 1249 1658	13.3 11.4 TB 5 6 8.0 0.0 7.9 11.0 Avg 22.5 21.5 20.4 12.5 8.0 0.0 0.0 20.1 21.8	64 42 In 20 LG 25 62 24 65 Long 52 -1 52 62t Long 51 49 30 17 8 3 0 0 51 71	3 1 Blk 0 0 0 0 0 1 TD 0 0 0 0 0 0 0 0 0 0 0 0 0 0 0 0 0 0
PACKERS OPPONENTS.  PUNTING Tim Masthay 71 PACKERS 71 OPPONENTS. 78  PUNT RETURNS Tramon Williams. Sam Shields PACKERS OPPONENTS.  KICKOFF RETURNS Jordy Nelson. Sam Shields Pat Lee James Starks John Kuhn Matt Wilhelm Donald Driver Maurice Simpkins PACKERS OPPONENTS.  FIELD GOALS	3114 3114 3496 Ret 41 0 41 31	24 13 Avg 43.9 44.8 FC 19 0 19 18 No 22 21 13 2 1 1 1 62 76	318 148 Net 37.6 39.1 Yds 326 -1 325 341 Yds 496 452 265 25 8 3 0 0 1249 1658	13.3 11.4 TB 5 5 6 Avg 8.0 0.0 7.9 11.0 Avg 22.5 21.5 20.4 12.5 8.0 0.0 0.0 20.1 21.8	64 42 In 20 LG 25 62 25 62 24 65 Long 52 -1 52 62t Long 51 49 30 17 8 3 0 0 51 71	3 1 Blk 0 0 0 0 0 1 TD 0 0 0 0 0 0 0 0 0 0 0 0 0 0 0 0 0 0
PACKERS	3114 3114 3496 Ret 41 0 41 31	24 13 Avg 43.9 44.8 FC 19 0 19 18 No 22 21 13 2 1 1 1 62 76	318 148 Net 37.6 39.1 Yds 326 -1 325 341 Yds 496 452 265 25 8 3 0 0 1249 1658	13.3 11.4 TB 5 6 Avg 0.0 7.9 11.0 Avg 22.5 21.5 20.4 12.5 8.0 0.0 0.0 20.1 21.8	64 42 In 20 LG 25 62 24 65 Long 52 -1 52 62t Long 51 49 30 17 8 3 0 0 5 17	3 1 Blk 0 0 0 0 0 0 1 TD 0 0 0 0 0 0 0 0 0 0 0 0 0 0 0 0 0 0
PACKERS OPPONENTS.  PUNTING Tim Masthay 71 PACKERS 71 OPPONENTS 78  PUNT RETURNS Tramon Williams Sam Shields PACKERS OPPONENTS.  KICKOFF RETURNS Jordy Nelson. Sam Shields Pat Lee James Starks John Kuhn Matt Wilhelm Donald Driver Maurice Simpkins PACKERS OPPONENTS.  FIELD GOALS	3114 3114 3496 Ret 41 0 41 31	24 13 Avg 43.9 44.8 FC 19 0 19 18 No 22 21 13 2 1 1 1 62 76	318 148 Net 37.6 39.1 Yds 326 -1 325 341 Yds 496 452 265 25 8 3 0 0 1249 1658	13.3 11.4 TB 5 5 6 Avg 8.0 0.0 7.9 11.0 Avg 22.5 21.5 20.4 12.5 8.0 0.0 0.0 20.1 21.8	64 42 In 20 LG 25 62 25 62 24 65 Long 52 -1 52 62t Long 51 49 30 17 8 3 0 0 51 71	3 1 Blk 0 0 0 0 0 1 TD 0 0 0 0 0 0 0 0 0 0 0 0 0 0 0 0 0 0

Crosby: (496, 56G) (44G, 24G) (38G, 37B) () (52G, 36G, 48N, 53N) (46G, 26G) () (20G, 45N, 41G, 40G) (54B, 26G) (42G) (22G) (29N, 43G, 24G) (42G) (31G, 19G) (31G) (23G) Opponents: (45G, 24G) () (49N, 25G, 19G) (55N, 39G, 52G, 49G, 24G) (26G, 51N, 45G, 33G) (53G, 41G, 44G) (28G) (37N) (24G) (38G, 47G) (44G, 26G, 23G) (48N) (38G) (38G) (30G)

<u>PASSING</u>	Att	Cmp	Yds	Cmp%	Yds/Att	TD	TD%	Int	Int%	Long	Sack/Lost	Rating
Aaron Rodgers	475	312	3922	65.7	8.30	28	5.9	11	2.3	86t	31/193	101.2
Matt Flynn	66	40	433	60.6	6.60	3	4.5	2	3.0	66t	7/38	82.4
PACKERS	541	352	4355	65.1	8.00	31	5.7	13	2.4	86t	38/231	98.9
OPPONENTS	527	296	3440	56.2	6.50	16	3.0	24	4.6	85t	47/333	67.2



## **2010 REGULAR-SEASON DEFENSIVE STATISTICS**

Official totals - based on coaches' film review, through Jan. 2 vs. Chicago

<u>Player</u>	Total Tackles	Solo	<u>Asst</u>	Sacks/ Yards	Int/ <u>Yards</u>	Fum Rec	For Fum	Pass <u>Def</u>
A.J. Hawk		97 82	37 39	0.5/4.5 3.0/23.0	3/31 1/32	0	0 2	9 10
Desmond Bishop		<u> </u>	<u>39</u> 26	2.0/11.0	2/48	0	<u>Z</u>	13
Charles Woodson		79 55	28	13.5/93.5	1/62	0	2	4
Nick Collins		64	<u>20</u> 11	0.0/0.0	4/34	1	0	<u>4</u> 17
Frank Zombo		45	22		0/0		2	0
				4.0/34.0	0/0	0	0	
B.J. Raji		36 50	30 14	6.5/49.5	2/0	0	0	<u>2</u> 7
Charlie Peprah		<u>50</u>	14 9	0.0/0.0		2	1	
Tramon Williams		<u>54</u> 27		1.0/5.0	6/87 0/0			23
Ryan Pickett			26	1.0/2.0	0,0		0	1
Brad Jones		20	17	0.0/0.0	0/0	0	0	<u>0</u>
Erik Walden		19	12	3.0/28.0	0/0	0	0	1
Cullen Jenkins		20	9	7.0/44.0	0/0	0	0	
Nick Barnett		22	6	0.0/0.0	0/0	0	0	0
Sam Shields		22	5	0.0/0.0	2/0	0	0	9
C.J. Wilson		12	9	1.0/1.0	0/0	0	0	0
Brandon Chillar		14	4	1.0/9.0	1/9	0	0	1
Brady Poppinga		9	8	1.0/9.0	0/0	0	0	0
Howard Green		4	13	0.0/0.0	0/0	0	1	0
Morgan Burnett		12	3	0.0/0.0	1/0	0	0	1
Jarrett Bush		7_	3	0.0/0.0	0/0	0	0	2
Jarius Wynn		4	5	1.5/10.5	0/0	0	0	0
Atari Bigby		4	1	0.0/0.0	0/0	1_	0	0
Mike Neal		2	3	1.0/9.0	0/0	0	1	0
Pat Lee		2	1	0.0/0.0	0/0	0	0	0
Anthony Smith		2	0	0.0/0.0	0/0	0	0	0
Robert Francois		0	2	0.0/0.0	0/0	0	0	0
Derrick Martin	. 2	1_	1	0.0/0.0	1/15	0	0	1
T.J. Lang	<u>. 1</u>	0	1_	0.0/0.0	0/0	0	0	0
Totals	1110	765	345	47.0/333.0	24/318	6	14	102

### **SPECIAL TEAMS**

<u>Player</u>	TT	<u>FR</u>	FF
Korey Hall	15	0	0
Jarrett Bush		1	1
Tom Crabtree	12	0	0
Brandon Underwood			0
Diyral Briggs	8	0	0
John Kuhn	7	0	0
Pat Lee	7	0	0
Brett Swain	7	0	0
Nick Collins	6	1	0
Derrick Martin	6	0	0
Charlie Peprah		0	0
Brett Goode		0	0
Quinn Johnson	5	0	0
Anthony Smith	5	0	0
Tramon Williams	5	0	0
Atari Bigby	4	0	0
Erik Walden	4	0	0
Matt Wilhelm	4	0	0
Desmond Bishop	3	0	0
Mason Crosby	3	0	0
Robert François	3	0	0
Brad Jones	3	0	0
Donald Lee	3	0	0
Dimitri Nance	3	0	0
Brandon Chillar	2	0	0
Josh Gordy	1	0	0
A.J. Hawk	1	0	0
Tim Masthay	1	0	0
Brady Poppinga	1	0	0
Andrew Quarless	1	0	0
Sam Shields		0	0
Maurice Simpkins	1	0	0
Totals	156	2	1

### **DEFENSIVE SCORING**

	Int Fum					
<u>Player</u>	TD	Ret	Ret	<u>Safeties</u>		
Desmond Bishop	1	1	0	0		
Clay Matthews	1	1	0	0		
Charles Woodson	1	1	0	0		
Totals	3	3	0	0		

#### Defensive touchdowns (3):

Bishop — 32-yard interception return vs. Minnesota (10/24) Matthews — 62-yard interception return vs. Dallas (11/7) Woodson — 48-yard interception return vs. Detroit (10/3)

### **MISCELLANEOUS TACKLES**

Player	<u> Fackles</u>
Donald Driver	3
Greg Jennings	
Bryan Bulaga	2
Brandon Jackson	
Chad Clifton	1
Daryn Colledge	
Jermichael Finley	1
James Jones	
Andrew Quarless	
Scott Wells	1
Totals	16

# THE DOPE SHEET (1)

				-	Mary Control	NFL		Section 1 de designation 1
No	ALPHABETICAL ROSTER	os	Ht	Wt	Birthdate	Exp	College	High School Hometown
55	Bishop, Desmond	LB	6-2	238	7/24/84	5	California	Fairfield, Calif.
75	Bulaga, Bryan	T	6-5	314	3/21/89	2	Iowa	Woodstock, III.
42	Burnett, Morgan	. S	6-1	209	1/13/89	2	Georgia Tech	College Park, Ga.
24	Bush, Jarrett	B/S	6-0	200	5/21/84	6	Utah State	Vacaville, Calif.
76	Clifton, Chad	Т	6-5	320	6/26/76	12	Tennessee	Martin, Tenn.
18	Cobb, Randall	WR	5-10	192	8/22/90	R	Kentucky	Alcoa, Tenn.
36	Collins, Nick	. S	5-11	207	8/16/83	7	Bethune-Cookman	Cross City, Fla.
83	Crabtree. Tom.	.TE	6-4	245	11/4/85	2	Miami (Ohio)	Carroll, Ohio
2	Crosby, Mason	K	6-1	207	9/3/84	5	Colorado	Georgetown, Texas
62	•	.C/G	6-2	308		2	Idaho State	-
					7/19/86	_		Salinas, Calif.
80	•	.WR	6-0	194	2/2/75	13	Alcorn State	Houston, Texas
88	Finley, Jermichael	.TE	6-5	247	3/26/87	4	Texas	Diboll, Texas
10	Flynn, Matt	QB	6-2	225	6/20/85	4	Louisiana State	Tyler, Texas
49	Francois, Robert	LB	6-2	255	5/14/85	2	Boston College	Byfield, Mass.
61	Goode, Brett	LS	6-1	255	11/2/84	4	Arkansas	Fort Smith, Ark.
25	Grant, Ryan	RB	6-1	222	12/9/82	5	Notre Dame	Ramsey, N.J.
20	Green, Alex	RB	6-0	225	6/23/88	R	Hawaii	Portland, Ore.
95	Green, Howard	NT	6-2	340	1/12/79	7	Louisiana State	Donaldsonville, La.
50	Hawk, A.J	LB	6-1	247	1/6/84	6	Ohio State	Centerville, Ohio
31	House, Davon	СВ	6-0	195	7/10/89	R	New Mexico State	Palmdale, Calif.
85	Jennings, Greg	.WR	5-11	198	9/21/83	6	Western Michigan	Kalamazoo, Mich.
43	Jennings, M.D	. S	6-0	187	7/25/88	R	Arkansas State	Calhoun City, Miss.
59	Jones, Brad.	LB	6-3	242	4/1/86	3	Colorado	East Lansing, Mich.
89		.WR	6-1	208	3/31/84	5	San Jose State	San Jose, Calif.
30	Kuhn, John	.FB	6-0	250	9/9/82	6	Shippensburg	York, Pa.
70		G/T	6-4	318	9/20/87	3	Eastern Michigan	Birmingham, Mich.
47	Lattimore, Jamari	LB	6-2	230	10/6/88	R	Middle Tennessee State	Hialeah, Fla.
22	Lee, Pat.	СВ	6-0	196	2/20/84	4	Auburn	Miami, Fla.
8		. Р						
	Masthay, Tim	LB	6-1	200	3/16/87	2	Kentucky	Murray, Ky.
52	Matthews, Clay		6-3	255	5/14/86	3	Southern California	Agoura Hills, Calif.
96	Neal, Mike	DE	6-3	294	6/26/87	2	Purdue	Merrillville, Ind.
87		.WR	6-3	217	5/31/85	4	Kansas State	Riley, Kan.
74		.G/T	6-4	319	9/29/88	2	Texas Christian	Dallas, Texas
26	Peprah, Charlie	S	5-11	203	2/24/83	6	Alabama	Plano, Texas
79	Pickett, Ryan	DE	6-2	340	10/8/79	11	Ohio State	Zephyrhills, Fla.
81	Quarless, Andrew	.TE	6-4	252	10/6/88	2	Penn State	Uniondale, N.Y.
90	Raji, B.J	NT	6-2	337	7/11/86	3	Boston College	Washington Township, N.J.
12	Rodgers, Aaron	QB	6-2	225	12/2/83	7	California	Chico, Calif.
78	Sherrod, Derek	T/G	6-5	321	4/23/89	R	Mississippi State	Caledonia, Miss.
37	Shields, Sam	СВ	5-11	184	12/8/87	2	Miami	Sarasota, Fla.
71	Sitton, Josh	. G	6-3	318	6/6/86	4	Central Florida	Pensacola, Fla.
51	Smith, D.J.	LB	5-11	239	2/24/89	R	Appalachian State	Charlotte, N.C.
97	So'oto, Vic	LB	6-3	263	1/1/87	R	Brigham Young	Carlsbad, Calif.
44	Starks, James	RB	6-2	218	2/25/86	2	Buffalo	Niagara Falls, N.Y.
82	Taylor, Ryan	.TE	6-3	254	11/16/87	R	North Carolina	Winston-Salem, N.C.
93		LB	6-2	250	8/21/85	4	Middle Tennessee State	Dublin, Ga.
63	Wells, Scott.	. C	6-2	300	1/7/81	8	Tennessee	Brentwood, Tenn.
84	·	.TE	6-2	245	9/10/88	R		-
							Arkansas	Little Rock, Ark.
38		CB	5-11	191	3/16/83	5	Louisiana Tech	Napoleonville, La.
98		DE	6-3	290	3/30/87	2	East Carolina	Pinetown, N.C.
21		CB	6-1	202	10/7/76	14	Michigan	Fremont, Ohio
94	Wynn, Jarius	DE	6-3	285	8/29/86	3	Georgia	Lincolnton, Ga.
58	Zombo, Frank	LB	6-3	254	3/5/87	2	Central Michigan	Sterling Heights, Mich.
Injured R	<u>eserve</u>							
91	Guy, Lawrence	DE	6-4	304	3/17/90	R	Arizona State	Sept. 3 (concussion)
9	Smithson, Shaky	WR	5-11	202	8/23/87	R	Utah	Sept. 3 (shoulder)

9900				-		NFL	-	How	Reg. season
No	NUMERICAL ROSTER	Pos	Ht	Wt	Age	Exp	College	Acquired	GP/GS/DNP/IA
2	Mason Crosby	K	6-1	207	27	5	Colorado	D6c-07	0/0/0/0
8	Tim Masthay	P	6-1	200	24	2	Kentucky	FA-10	0/0/0/0
10	Matt Flynn	QB	6-2	225	26	4	Louisiana State	D7a-08	0/0/0/0
12	Aaron Rodgers	QB	6-2	225	27	7	California	D1-05	0/0/0/0
18	Randall Cobb		5-10	192	21	R	Kentucky	D2-11	0/0/0/0
20	Alex Green		6-0	225	23	R	Hawaii	D3-11	0/0/0/0
21	Charles Woodson	CB	6-1	202	34	14	Michigan	UFA-06 (Oak)	0/0/0/0
22	Pat Lee	CB	6-0	196	27	4	Auburn	D2c-08	0/0/0/0
24		CB/S		200	27	6	Utah State	W-06 (Car)	
	Jarrett Bush		6-0						0/0/0/0
25	Ryan Grant	RB	6-1	222	28	5	Notre Dame	T-07 (NYG)	0/0/0/0
26	Charlie Peprah	S	5-11	203	28	6	Alabama	FA-10	0/0/0/0
30	John Kuhn	FB	6-0	250	28	5	Shippensburg	W-07 (Pitt)	0/0/0/0
31	Davon House	CB	6-0	195	22	R	New Mexico State	D4-11	0/0/0/0
36	Nick Collins	S	5-11	207	28	7	Bethune-Cookman	D2a-05	0/0/0/0
37	Sam Shields	CB	5-11	184	23	2	Miami	FA-10	0/0/0/0
38	Tramon Williams	CB	5-11	191	28	5	Louisiana Tech	FA-06	0/0/0/0
42	Morgan Burnett	S	6-1	209	22	2	Georgia Tech	D3-10	0/0/0/0
43	M.D. Jennings.	S	6-0	187	23	R	Arkansas State	FA-11	0/0/0/0
44	James Starks	RB	6-2	218	25	2	Buffalo	D6-10	0/0/0/0
47	Jamari Lattimore	LB	6-2	230	22	R	Middle Tennessee State	FA-11	0/0/0/0
49	Robert Francois	LB	6-2	255	26	2	Boston College	FA-09	0/0/0/0
50	A.J. Hawk	LB	6-1	247	27	6	Ohio State	D1-06	0/0/0/0
51	D.J. Smith.	LB	5-11	239	22	R	Appalachian State	D6b-11	0/0/0/0
52	Clay Matthews	LB	6-3	255	25	3	Southern California	D1b-09	0/0/0/0
55	Desmond Bishop	LB	6-2	238	27	5	California	D6b-07	0/0/0/0
58	Frank Zombo	LB	6-3	254	24	2	Central Michigan	FA-10	0/0/0/0
59	Brad Jones	LB	6-3	242	25	3	Colorado	D7-09	0/0/0/0
61	Brett Goode	LS	6-1	255	26	4	Arkansas	FA-08	0/0/0/0
62	Evan Dietrich-Smith		6-2	308	25	2	Idaho State	FA-10	0/0/0/0
63	Scott Wells	C	6-2	300	30	8	Tennessee	D7-04 (FA-04)	0/0/0/0
70	T.J. Lang.	G/T	6-4	318	23	3	Eastern Michigan	D4-09	0/0/0/0
70			6-3	318		4	-		
	Josh Sitton				25		Central Florida	D4b-08	0/0/0/0
74	Marshall Newhouse	G/T	6-4	319	22	2	Texas Christian	D5b-10	0/0/0/0
75	Bryan Bulaga		6-5	314	22	2	lowa	D1-10	0/0/0/0
76	Chad Clifton	T	6-5	320	35	12	Tennessee	D2-00	0/0/0/0
78	Derek Sherrod	T/G	6-5	321	22	R	Mississippi State	D1-11	0/0/0/0
79	Ryan Pickett		6-2	340	31	11	Ohio State	UFA-06 (StL)	0/0/0/0
80	Donald Driver	WR	6-0	194	36	13	Alcorn State	D7b-99	0/0/0/0
81	Andrew Quarless	TE	6-4	252	22	2	Penn State	D5a-10	0/0/0/0
82	Ryan Taylor	TE	6-3	254	23	R	North Carolina	D7a-11	0/0/0/0
83	Tom Crabtree	TE	6-4	245	25	2	Miami (Ohio)	FA-09	0/0/0/0
84	D.J. Williams	TE	6-2	245	22	R	Arkansas	D5-11	0/0/0/0
85	Greg Jennings	WR	5-11	198	27	6	Western Michigan	D2b-06	0/0/0/0
87	Jordy Nelson	WR	6-3	217	26	4	Kansas State	D2a-08	0/0/0/0
88	Jermichael Finley	TE	6-5	247	24	4	Texas	D3-08	0/0/0/0
89	James Jones	WR	6-1	208	27	5	San Jose State	D3a-07	0/0/0/0
90	B.J. Raji	NT	6-2	337	25	3	Boston College	D1a-09	0/0/0/0
93	Erik Walden	LB	6-2	250	26	4	Middle Tennessee State	FA-10	0/0/0/0
94	Jarius Wynn	DE	6-3	285	24	3	Georgia	D6a-09 (FA-10)	0/0/0/0
95	Howard Green	NT	6-2	340	32	7	Louisiana State	W-10 (NYJ)	0/0/0/0
96	Mike Neal	DE	6-3	294	24	2	Purdue	D2-10	0/0/0/0
97	Vic So'oto	LB	6-3	263	23	R	Brigham Young	FA-11	0/0/0/0
98	C.J. Wilson	DE	6-3	290	24	2	East Carolina	D7-10	0/0/0/0
	5.5. 11110011	DL	0 0	200	<u> </u>	<u> </u>	Luot Gui OIIIIu	D1 10	3/0/0/0
Injured D	asarva								
Injured Re		WD	F 44	000	0.4	D	Litah	FA 44	0.10.10.10
9	Shaky Smithson		5-11	202	24	R	Utah	FA-11	0/0/0/0
91	Lawrence Guy	DE	6-4	304	21	R	Arizona State	D7b-11	0/0/0/0

## 2011 BIOGRAPHIES

#### 55 Desmond Bishop, LB, 5th Year, California

- A key reserve at LB and perennial special-teams standout in previous seasons who was promoted to the starting lineup in 2010 following a season-ending wrist injury to Nick Barnett...Opened the final 12 games of the season in 2010 and finished second on the team with 121 tackles (82 solo), three sacks, and an INT (he returned for a TD), all career highs.
- Showed total mastery of his assignments and a knack for timely, gamechanging plays throughout the regular season and playoffs... Was rewarded with a long-term contract extension on Jan. 3, 2011, and is entrenched as the starter at the 'Mack' LB position in the center of Green Bay's 3-4 defense.
- Uses his instincts and aggressiveness to attack the run at the line of scrimmage and has also proven a consistent performer in coverage, ranking first among LBs and fourth overall on the defense with 10 passes defensed in 2010.

#### 75 Bryan Bulaga, T, 2nd Year, Iowa

- Top draft choice in 2010 became a significant contributor early in his rookie campaign, starting the final 12 games of the regular season and all four postseason contests at RT, earning Pro Football Weekly/PFWA All-Rookie honors following the season.
- · Praised by coaches and teammates alike for his solid training camp in 2011 despite not having the benefit of an offseason program between his first and second seasons.
- Assumed the starting position at RT in place of veteran Mark Tauscher, who suffered a shoulder injury in Week 4 of 2010... Had previously displayed his versatility early in the season by serving as the top reserve at LG and LT, before settling in permanently at RT in the absence of Tauscher.
- Was the 2009 Big Ten Offensive Lineman of the Year for the Hawkeyes, serving as the team's left tackle during their run to the Orange Bowl.
- Became the youngest player to ever start in the Super Bowl at 21 years, 322 days according to STATS LLC, and turned in another solid performance against noted Pittsburgh pass-rush LB LaMarr Woodley.

#### 42 Morgan Burnett, S, 2nd Year, Georgia Tech

- Second-year man who reclaimed his starting position during 2011 training camp after missing the final 12 games and playoffs of 2010 with a season-ending knee injury suffered Oct. 3 vs. Detroit.
- · Possesses great range and the ability to play the ball in the air, having finished second in school history as a collegian with 14 INTs in just three participating seasons.
- Was off to a promising start in the first four games of his rookie season prior to the injury, recording 15 tackles (11 solo) and his first career INT ...INT came vs. Buffalo (Sept. 19) in just his second pro contest.
- Became only the second rookie to open the season as a starter at S for the Packers since Chuck Cecil in 1988, joining current FS and three-time Pro Bowl selection Nick Collins (2005).

#### 24 Jarrett Bush, CB/S, 6th Year, Utah State

- · Key special teams performer throughout his career who adds proven experience to the secondary and the versatility to play both S and CB.
- Annually ranks among the top tacklers on the coverage teams as one of the units' outside 'gunners,' and is also a willing and effective blocker on returns.
- Tied for second on the coverage units in 2010 with 12 stops, his fifth consecutive season with double-digit special teams tackles, and added his first career forced fumble (that was returned for a TD) and also a fumble recovery in the all-important third phase.
- Contributed in spot duty on defense in 2010, posting 10 tackles (seven solo) and two passes defensed, but was pressed into extensive action in Super Bowl XLV, finishing with three tackles and a critical second-quarter INT that led to a Green Bay TD.

#### 76 Chad Clifton, T, 12th Year, Tennessee

- · Veteran blocker has been the cornerstone of the offensive front since his arrival as the 44th overall pick in 2000 and a key part of a Green Bay offense that has ranked among the NFL's top 10 in eight of his 11 seasons.
- Reached the 150-game career milestone vs. Minnesota (Oct. 24), making him only the 19th player - and sixth offensive lineman - in club history to do so.
- After performing at a level described by the coaching staff in 2010 as his best in several years, was voted to the Pro Bowl for the first time in his career - though he attended the postseason all-star game in 2007 as an alternate and injury replacement - and has been an alternate three other
- Considered an expert in pass protection, but has also cleared lanes for eight 1.000-vard rushers during his career, and five of the club's top eight single-season individual rushing totals.

#### 18 Randall Cobb. WR. Rookie, Kentucky

- A dynamic talent who will look to contribute both as a receiver and in the return game during his rookie season. Selected with the club's secondround pick (No. 64 overall) in the 2011 draft, he was the seventh WR taken and became the first player from Kentucky drafted by the Packers since 1972.
- Set the Southeastern Conference single-season record for all-purpose yardage as a junior in 2010 (2,396), leading to his being named a firstteam All-American by various publications and consensus first-team All-SEC choice as an all-purpose player.
- · Started his collegiate career as a QB but made the switch to WR and became an accomplished pass catcher, finishing with 144 receptions for 1,661 yards (11.5 avg.) and 13 TDs...Also took snaps out of the 'Wildcat' formation, carrying the ball 228 times for 1,313 yards (5.8 avg.) and 22

#### 36 Nick Collins, S. 7th Year, Bethune-Cookman

- In 2010, standout defender started all 16 games for the fifth time in six seasons and recorded 75 tackles (64 solo), four INTs, a recovered fumble and 16 passes defensed.
- One of the NFL's most respected DBs, was voted as a starter to the Pro Bowl for the second time in his career in 2010, his third straight overall selection to the all-star game...With the honor, became the first Packers S to earn the recognition for three consecutive seasons since LeRoy Butler (1996-98).
- · A consistent takeaway machine, he has produced 21 INTs for 507 yards with four TDs, four forced fumbles and two fumble recoveries in his career.
- Unselfish performer was also a key contributor on special teams...Last season, scored a TD by returning a fumble recovery vs. Dallas (Nov. 7) for a score on a kickoff return, and recovering an onside kick to open the game vs. New England (Dec. 19)...Added six special teams stops in 2010.
- · Was selected second-team All-Pro by The Associated Press for the third straight year in 2010.

#### Streaks & Milestones

- Has started 93 of a possible 96 regular-season games in career, missing three contests midway through the 2007 season with a knee injury.
- With four, is tied with Johnny (Blood) McNally for fifth on the Packers' all-time list for INT returns for TDs. Needs one to tie Darren Sharper and Bobby Dillon for third.

#### 83 Tom Crabtree, TE, 2nd Year, Miami (Ohio)

- · A rugged blocker and key performer on special teams, was an integral part of the rotation at TE following the early-season loss of Jermichael Finley (knee) in 2010.
- Was among the club's best special teams performers on the coverage units during his first participating season, tying for second with 12 tackles.
- Recorded four catches for 61 yards, with a long of 33 during the regular season, and added the first TD of his career in the Wild Card playoff at Philadelphia.

#### 2 Mason Crosby, K, 5th Year, Colorado

- Veteran specialist was re-signed to a long-term contract by the club on July 30, 2011.
- Closed the 2010 regular season with 112 points on 46/46 PATs and 22/28 FGs (.786). Ranked fifth in the NFC and 11th in the NFL in scoring among kickers.
- Ended the year with 509 career points...That total ranks No. 2 in NFL record books for a player in his first four seasons, trailing only New England K Stephen Gostkowski, who had 513 from 2006-09.
- Has 10 FGs of 50 yards or more in his career, and 14 games with three or more FGs, including drilling 3-of-4 at New York (Oct. 31) to lift Green Bay to a 9-0 victory over the Jets in what was a defensive struggle.
- Reached 505 points after 63 career games (after the 15th game of 2010), reaching 500 points at the second-fastest pace in club history behind only RB Paul Hornung (60 contests)...Scored 129 points in 2009, connecting on 27-of-36 field goal attempts and 48-of-49 PATs.
- Drilled a career-long and team record 56-yard FG in the opener at Philadelphia, the longest FG in the NFC in 2010...Also had a 49-yarder in that contest.
- In his career, is 107-of-137 (78.1) on FGs, and 188-of-189 on PATs.
- Entering the season, no current player had scored at a faster rate than Crosby since he entered the NFL in 2007...Set an NFL record for most points scored by a player in his first three seasons with 397, eclipsing Gostkowski (388 points, 2006-08).

#### 62 Evan Dietrich-Smith, C/G, 2nd Year, Idaho State

- Young veteran who re-signed Dec. 31, 2010, and spent the final week of the regular season and playoffs with Green Bay after G/T Marshall Newhouse was placed on injured reserve (back).
- Provides depth and versatility at all three of the interior OL positions having practiced at both G and C during training camp in 2011.
- Appeared in 13 games for the Packers as a rookie in 2009, primarily on special teams, after being the only non-drafted rookie to make the Packers' opening-day roster that season.

#### 80 Donald Driver, WR, 13th Year, Alcorn State

- The club's all-time leading receiver extends his records with each reception...He closed 2010 with a team-record 698 catches during his career for 9,615 yards and 53 TDs...The yardage total only trails James Lofton (9,656) in team annals, as he enters the season needing just 42 yards to lay claim to the franchise's other major receiving record...Also ranks fourth all-time in team history in TD receptions.
- A four-time Pro Bowl selection who was credited with an appearance in 2010 despite missing the game to participate in Super Bowl XLV.
- Started all 15 games in which he appeared in 2010 and despite being placed on the inactive list vs. Dallas (Nov. 7) with an injured quadriceps, still finished second on the team with 51 catches and ranked fourth with 565 yards (11.1 avg.)...Also tied for fourth on the team with four TDs.
- Recorded his franchise-record ninth consecutive season with 50 or more grabs.
- Led the club with 16 receptions on third down, for 161 yards and a pair of TDs a season ago...Had five catches of 25 or more yards, and 28 of his grabs moved the chains for a first down.
- At Detroit in Week 14, moved into third in club history in yards from scrimmage, surpassing Jim Taylor (9,712, 1958-66), and finished the season with 9,832.
- Team record of 133 straight games with a catch came to a close vs. Minnesota, Oct. 24...Prior to that contest, the last time he did not catch a pass in a regular-season game was vs. Minnesota (12/30/01)...The streak started in the finale that season at the New York Jets...Previous team record for consecutive games with a reception was WR Sterling Sharpe's 103.
- Signed a contract extension Aug. 6, 2010, that could allow him to retire with the lone team he's played for.

#### Streaks & Milestones

• Ranks first on the club's all-time reception list with 698. Including 46 catches in the postseason, that total increases to 744 catches.

- Had caught a pass in 133 consecutive games (139 including postseason), No. 1 in franchise history prior to going without a reception vs. Minnesota (10/24/10)...Of the 176 regular-season games he has played in his career, has caught a pass in all but eight contests.
- Ranks second in team history with 9,615 career receiving yards, trailing only WR James Lofton (9,656)...Has 10,217 career receiving yards, including the postseason.
- Ranks fourth in club history with 22 career 100-yard receiving games.
- Has reached 50 catches each of the last nine seasons a team record
   and had over 1,000 yards receiving each of the previous six seasons
  (2004-09).
- Ranks first in receptions (333) and yards (4,601) at Lambeau Field.

#### 88 Jermichael Finley, TE, 4th Year, Texas

- An athletic, explosive playmaker who figures to again become a focal point on offense given the matchup problems he creates for opposing defenses...Led the team in receiving yards (301) and average (14.3) after four contests in 2010 before suffering a season-ending knee injury at Washington (Oct. 10) on the second play from scrimamge in Week 5.
- At the time of the injury, his yardage total was tied for second in the league behind San Diego's Antonio Gates (386) among all TEs and he'd already eclipsed the 100-yard receiving plateau twice in four games, tying a club record for TEs (Paul Coffman, 1979) in a single season.
- Had seven receptions of 20 yards or more in 2010, including four receptions of 25-plus yards.
- Had his breakout season in 2009 when he registered the second-most catches in a single season by a Green Bay tight end (55) and fifth-most vards (676).
- For his career, has appeared in 32 games with 16 starts, and totaled 82 catches for 1,051 yards (12.8 avg.) and seven TDs.

#### 10 Matt Flynn, QB, 4th Year, Louisiana State

- Reserve passer entering his fourth season as Aaron Rodgers' primary understudy, but appears primed to be a starter at the pro level...A fierce competitor with excellent poise, he has refined both his physical skills and mastery of the offense over the last three years.
- Has shown continued progression throughout his time with the Packers, having evolved from a seventh-round draft pick into a reliable player who possesses the confidence of both coaches and teammates.
- Made his first NFL start at New England in 2010 (Dec. 19), when Rodgers was forced to miss the game due to injury (concussion)...Threw three TDs and posted a 100.2 passer rating against a Patriots team that was 11-2 entering the contest.
- Played in all four preseason games in 2011, completing 22-of-40 for 311 yards, two TDs, one INT and an 86.6 QB rating.

#### 49 Robert François, LB, 2nd Year, Boston College

- Versatile player who has spent time at both inside and outside LB positions during his career in Green Bay...Put together a solid training camp and preseason in 2011 and begins the season on the active roster for the first time in his pro career.
- Appeared in all four of the team's preseason games in 2011, tallying 12 tackles (10 solo) and a pass defensed from both of the inside LB spots.
- Saw his first regular-season action in 2010, appearing in eight games with one start, seeing most of his time on special teams...Had three special teams stops during the regular season (adding an additional one during the playoffs) and contributed a pair of stops on defense.
- In 2009, spent the final four weeks of the regular season and the playoffs on the Packers' practice squad. Entered the NFL as a non-drafted free agent with the Minnesota Vikings in May 2009.

#### 61 Brett Goode, LS, 4th Year, Arkansas

- Dependable specialist who has performed flawlessly in each of the team's 48 regular-season games and the postseason since being signed on the eve of the 2008 season.
- Signed a contract extension with the club on Jan. 1, 2011.
- Has added nine tackles and a fumble recovery on the coverage units dur-

ing his career, including a career-high five stops in 2010.

#### 25 Ryan Grant, RB, 5th Year, Notre Dame

- The team's top rusher since his arrival in 2007 suffered a season-ending ankle injury in the opener at Philadelphia (Sept. 12) in 2010 and was placed on injured reserve, Sept. 14.
- In 2009, started all 16 games and was named a Pro Bowl alternate, leading the team with a career-high 1,253 rushing yards and a career-best 11 TDs on 282 carries (4.4 avg.)...Ranked seventh in the NFL in rushing yards...Also had 25 receptions for a career-high 197 yards (7.9 avg.)... Finished ninth in the NFL in yards from scrimmage with 1,450.
- Became just the third player in team history to eclipse the 1,200-yard mark in back-to-back seasons when he did so in 2008-09 (Ahman Green 2001-03, Jim Taylor 1961-62)...Also one of only four players in the NFL to do so over that span joining Minnesota's Adrian Peterson, the New York Jets' Thomas Jones and Tennessee's Chris Johnson.

#### 20 Alex Green, RB, Rookie, Hawaii

- A versatile weapon who served as a perfect complement to Hawaii's spread passing attack during his two seasons of Division I football... Appeared in 27 games with 14 starts for the Warriors, earning second-team All-Western Athletic Conference honors as a senior after rushing for 1,199 yards on 146 carries (8.2 avg.) and an impressive 18 TDs.
- Average per carry as a senior ranked No. 1 in Division I-A among players with 100 or more carries, and his 327-yard rushing output vs. New Mexico State broke a single-game school record that had stood for 60 years.
- Prior to Hawaii, attended Butte College in Oroville, Calif., the same school that produced Packers QB Aaron Rodgers, and was a teammate of Rodgers' younger brother, Jordan, at the school.

#### 95 Howard Green, NT/DE, 7th Year, Louisiana State

- Well-traveled veteran landed with the club midway through the 2010 season to help bolster an injury-ravaged defensive line group and went on to play in the next nine contests as a steady contributor up front...Started the team's final three postseason contests, including Super Bowl XLV.
- Has played in 60 career games and entered the NFL as a sixth-round draft choice (190th overall) by Houston in 2002, when current Packers defensive coordinator Dom Capers was the team's head coach.
- Finished 2010 regular season with 17 tackles and a forced fumble for the Packers, adding five tackles in the playoffs...His bull-rush and deflection of Pittsburgh QB Ben Roethlisberger's arm in the second quarter of the Super Bowl caused the ball to be badly underthrown and led to S Nick Collins' interception that was returned for a TD and staked Green Bay to a 14-0 lead.

#### 50 A.J. Hawk, LB, 6th Year, Ohio State

- Sixth-year LB who would have gone as an emergency injury replacement to the Pro Bowl had the team not advanced to Super Bowl XLV...Has now played in 80 regular-season games with 77 starts, having never missed a game in his career.
- In one of his finest seasons, took on a bigger role in 2010 than in past years, becoming the lead communicator between the coaching staff and the huddle in the absence of fellow LB Nick Barnett.
- Appeared in all 16 games last season, starting the final 15, and led the team in tackles for the third time in his five seasons, tallying 134 (97 solo), the second-highest total of his career (155 in 2006)...Also added a fumble recovery and a half sack from the middle of the league's No. 2-ranked scoring defense in the regular season.
- Was especially reliable in pass defense, recording a career-high three INTs and tying a career-high with nine passes defensed. His three INTs tied for first among all NFL LBs in 2010.
- Re-signed by the Packers to a long-term contract on March 3, 2011.
- Voted by teammates to serve as one of the team's playoff captains for the first time in his career, joining CB Charles Woodson as the two defensive representatives on the six-man committee.

#### 31 Davon House, CB, Rookie, New Mexico State

- A two-time, first-team All-Western Athletic Conference selection, he appeared in 50 games with 43 starts during his career for the Aggies.
- Finished his career ranked No. 1 in school history for interception return vardage (319) and tied for sixth all-time with 11 INTs.
- Was also an accomplished baseball player as a prep in Palmdale, Calif., and his older brother, Tyreace, is an outfielder in the Oakland Athletics' organization.
- Chosen with the Packers' compensatory selection (received for the free agency departure of LB Aaron Kampman) in the fourth round, No. 131 overall, becoming the first player from NMSU to ever be drafted by Green Bay.
- Figures to compete for playing time as both the No. 4 CB in the dime defense and also on special teams his rookie year.

#### 85 Greg Jennings, WR, 6th Year, Western Michigan

- The polished WR shook off a sluggish start by his standards and had one of his finest seasons in 2010, including his third straight 1,000-yard year.
- Was voted to the Pro Bowl for the first time in his career after starting all 16 games and leading the team with 76 catches for 1,265 yards and 12 TDs...Went on a torrid stretch over the last 11 games, hauling in 62 passes for 1,082 yards and nine TDs. His average of 98.4 yards per game over that span led the NFL.
- Tied with teammate Jordy Nelson for the NFL lead during the postseason with 21 catches, while leading the league with 303 yards and scoring two touchdowns...Yardage total ranked No. 2 all-time in franchise history for receiving output in a single postseason (WR Antonio Freeman, 308, 1997). In seven career postseason contests, now had 36 grabs for 518 yards and five TDs.
- In 75 career regular-season games, has 56 catches of 25 yards or more, No. 1 in the NFL over that span.
- Has 19 career games with 100 or more receiving yards, and surpassed the 5,000-yard milestone vs. the Giants, Dec. 26.
- Leads the NFL with 17 receptions of 50 or more yards since 2006, and his five TD receptions of 75 or more yards in the same timeframe is tied with Baltimore's Lee Evans for No. 1 in the league.

#### **Streaks & Milestones**

- In 2010, became the fifth player in team history to post three straight 1,000-yard receiving seasons, joining WRs James Lofton, Sterling Sharpe, Antonio Freeman, and Donald Driver...His total of 1,265 in 2010 is the 12th highest in club history.
- Has 5,222 yards on 322 receptions (16.2 avg.) in his career...Ranks 10th in team record books in yardage, and is tied for ninth in catches.
- Of his 40 career TD catches, 16 have been at least 40 yards in length.

#### 43 M.D. Jennings, S. Rookie, Arkansas State

- Non-drafted free agent player who made the club out of training camp as the team's No. 4 safety...Will look to contribute immediately on special teams where he flashed during the preseason and also provide depth in the secondary.
- Appeared in all four preseason games and finished third on the defense with 15 tackles (10 solo) and an INT...INT came in the second half of the preseason opener at Cleveland (Aug. 13), and he also recovered an onside kick at Indianapolis (Aug. 26) that gave the Packers possession with less than a minute remaining...Recovery led to K Mason Crosby's gamewinning 50-yard field goal as time expired.
- A four-year starter and three-year letterman who totaled 241 tackles and eight INTs from the safety position during his career...A first-team All-Sun Belt Conference selection following a senior season that saw him set a career high with 84 tackles (38 solo) and tie his career best with three INTs.

#### 59 Brad Jones, LB, 3rd Year, Colorado

• 2009 seventh-round draft pick has been a productive, valuable player on defense when healthy during his young career, both as a starter and as a top reserve...Has started 12 of 20 career games, having taken over as a full-time starter 11 games into his rookie season.

- Suffered a shoulder injury during the 2010 preseason that was further aggravated in a Week 7 game vs. Minnesota (Oct. 24), leading to his being placed on injured reserve. Oct. 27.
- Appeared in six games with five starts in 2010, posting 37 tackles (20 solo).
- Figures into the rotation at the ROLB position opposite Clay Matthews, and also on special teams where he posted eight tackles as a rookie in 2009

#### 89 James Jones, WR, 5th Year, San Jose State

- Was an integral part of the offensive attack in 2010 and emerged as one
  of the club's top playmakers, playing in all 16 games with three starts and
  setting career highs with 50 catches for 679 yards and equaled his career
  best with five TDs.
- Joined teammates Greg Jennings (76) and Donald Driver (51) in becoming the first WR trio in franchise history to each post more than 50 catches in a single season...The Packers were one of five teams to accomplish the feat in the NFL in 2010.
- Also added 11 catches for 144 yards and two TDs during the postseason.
- Re-signed with the club as an unrestricted free agent on Aug. 1, 2011.
- Career totals include 149 catches for 2,069 yards and 13 TDs.

#### 30 John Kuhn, FB, 6th Year, Shippensburg

- Versatile veteran who will return to his more familiar position of FB after seeing extended playing time at RB due to various injuries in 2010.
- Set or matched his career high in every major offensive category during the season, posting 281 yards and four TDs on 84 attempts (3.3 avg.), along with 15 catches for 97 yards (6.4 avg.) and two TDs...His six total TDs (four rushing, two receiving) ranked second on the team behind only WR Greg Jennings (12).
- Enters 2011 as the starter at fullback and will also again figure in prominently on special teams, where he has amassed 41 coverage tackles over the past four seasons.

#### 70 T.J. Lang, G/T, 3rd Year, Eastern Michigan

- Young offensive lineman who enters the 2011 season as the starter at LG after playing at various positions across the offensive line as a reserve during his first two seasons...Regarded as a physical player with an evenkeeled approach, he will look to solidify the only vacant starting position on one of the league's most feared offenses.
- Appeared in the final 12 games of the regular season and all four postseason contests in 2010, mostly on special teams. Most extensive playing time from scrimmage came in the second half at Detroit in Week 14 as an injury replacement for G Daryn Colledge.
- Saw action in all 16 games as a rookie in 2009, making three starts between the two tackle positions.

#### 47 Jamari Lattimore, LB, Rookie, Middle Tennessee State

- A collegiate defensive end and non-drafted player who flashed potential both on special teams and as a converted outside linebacker in the Packers' 3-4 defense...Saw extensive playing time in the club's four preseason games, tallying eight tackles (four solo) and a sack.
- A three-year letterman who appeared in 38 games with 26 starts at DE for the Blue Raiders during his collegiate career...Ironically, his 20½ career sacks rank No. 2 in school history behind fellow Packers OLB Erik Walden.
- Was named the Sun Belt Conference's Defensive Player of the Year in 2010 after posting a career-high 68 tackles (including 15 for loss), 11½ sacks, two forced fumbles, a fumble recovery and two blocked kicks during his senior season.

#### 22 Pat Lee, CB, 4th Year, Auburn

- Maturing defender who provided depth in the secondary and was a contributor on special teams in 2010, the most extensive playing time of his career.
- Remained healthy throughout training camp and the preseason for the first time in 2011, and saw extensive action in the final two exhibition contests...Finished the preseason tied for the team lead in tackles, having

- recorded 18 stops (16 solo), two forced fumbles, a recovered fumble and a pass defensed.
- Continues to develop as a special teams player, having recorded a career-high seven stops on the various coverage units in 2010...Will remain a contributor in that role while also vying for playing time as the defense's fourth CB.

#### 8 Tim Masthay, P, 2nd Year, Kentucky

- Emerging second-year specialist who carried his momentum from the second half of the 2010 regular season and playoffs into the 2011 training camp and preseason...Has shown improved consistency with both hang time and distance and a furthered mastery of the strategic "Aussie"-style end-over-end kicks used to pin opponents deep in their own territory when faced with a short field.
- In 2010, finished with a gross average of 43.9 yards on 71 punts, with a net of 37.6 and a long of 62...Dropped 25 punts inside the 20, including 20 in the final nine contests...Climbed the NFC punting charts after a slow start, ultimately ranking seventh in net average.
- Originally signed with the Indianapolis Colts as a non-drafted free agent but was released Aug. 11, 2009, before appearing in any preseason games...Sat out entire 2009 season but signed with Green Bay on Jan. 14, 2010, and won a training-camp duel with Chris Bryan to win the punting duties.

#### 52 Clay Matthews, LB, 3rd Year, Southern California

- Emerged in 2010 as one of the NFL's most feared pass rushers, and was voted to the Pro Bowl for the second straight season, this time as a starter for the NFC.
- Chosen as the 2010 NFL Defensive MVP and first team All-NFL by Pro Football Weekly/Pro Football Writers of America, and was a first-team All-Pro by The Associated Press...Also finished as the runner-up to Pittsburgh Steelers' S Troy Polamalu in the service's balloting for Defensive Player of the Year.
- Was named an All-Pro by *Sports Illustrated*/Peter King and *The Sporting News* and also garnered Defensive Player of the Year honors from *Sporting News*
- In March 2011, traveled to Kansas City to accept the NFC Defensive Player of the Year award from the 'Committee of 101' at its annual awards ceremony.
- With two sacks at Atlanta in the NFC Divisional playoff and a half sack at Chicago in the NFC Championship, became first Green Bay defender to record a sack in his first four postseason games, and now ranks second in club history for career playoff sacks with 4.5...DE Reggie White ranks first with eight.
- Started all 15 games in which he appeared (was inactive with a hamstring injury vs. Miami, Oct. 17) and finished the season with a career-high 83 tackles (55 solo), 13.5 sacks, two forced fumbles, an INT (returned for a TD) and four passes defensed.
- His 13.5 sacks ranked second in the NFC and fourth in the NFL.
- Moved to LOLB after playing on the opposite side as a rookie in 2009, but lined up on both sides and as an inside linebacker in various packages in 2010.
- Is the first Packers player to record double-digit sack totals in his first two seasons since the stat began being kept in 1982.
- Participated more during the 2011 training camp than he had during his first two seasons (when he battled nagging hamstring injuries), playing in two of the four exhibition games and the majority of the team's practices.

#### **96** Mike Neal, DE, 2nd Year, Purdue

- Powerful physical specimen who appears primed to assume a starting role at the right defensive end position up front for Green Bay...Showed flashes of his immense potential during brief game appearances in 2010 and possesses both the strength to play the run and the athleticism to be effective as an inside rusher on passing downs.
- Sidelined for the first three weeks of the 2010 season with an abdominal strain...Was later inactive vs. Miami and Minnesota with a shoulder injury suffered Oct. 10 at Washington that led to him being placed on injured

reserve on Oct. 26.

- Was productive in his lone two games, having recorded five tackles, a sack, a forced fumble, a QB hit and a pressure.
- Chosen with the 56th overall pick in the second round and was a reserve at both end spots before succumbing to injury early in his rookie season.

#### 87 Jordy Nelson, WR, 4th Year, Kansas State

- Fourth-year receiver who continued to come into his own as a key piece in the team's vertical-passing attack in 2010, appearing in all 16 games and setting career highs in both receptions (45) and receiving yards (582), and furthering his development with a strong postseason.
- Played consistently well throughout the playoffs, tying with Greg Jennings for the NFL lead with 21 catches for 286 yards and two TDs...The catches tied for the most in a single postseason in team history and the yardage total was the second-highest in the NFL during the postseason in 2010 (behind Jennings, 303).
- Had a career-best performance in Super Bowl XLV vs. Pittsburgh, setting new career highs with nine catches for 140 yards and a TD...Became just the fourth player in league history to have nine-plus catches for more than 140 yards and a TD in the Super Bowl.
- Surpassed several milestones as a kick returner early in the 2010 season, becoming the first Packers player since 2007 to record two returns of over 40 yards in the same game (at Philadelphia, Sept. 12)...Has posted a kick return of 45-plus yards in each of his first three NFL seasons, the first Packers player to do so since Corey Harris (1992-94).

#### 74 Marshall Newhouse, G/T, 2nd Year, Texas Christian

- Developing lineman who was inactive for every game through the first 15 weeks of the 2010 season before injuring his back in practice on Dec. 22 and being placed on injured reserve on Dec. 31...Has worked extensively at both tackle spots during the 2011 training camp and preseason and figures to provide depth at each behind starters Chad Clifton and Bryan Bulaga.
- The second of the Packers' two fifth-round draft choices in 2010, he is an intelligent prospect with good physical tools and has shown marked improvement from his first action during the 2010 preseason.

#### 26 Charlie Peprah, S, 6th Year, Alabama

- Veteran defender stepped into starting role at SS in Week 4 of 2010 following the loss of rookie starter Morgan Burnett to a season-ending knee injury...Quickly emerged as a reliable, steady contributor in the secondary for the remainder of the regular season and playoffs.
- Appeared in 14 games with 11 starts and posted career highs in every major statistical category...Tallied 64 tackles (50 solo), two INTs and seven passes defensed during the regular season...Placed second on the team in tackles during the playoffs, collecting 26 stops (23 solo) and was the team's leading tackler in Super Bowl XLV with 10 (nine solo).
- Has traditionally provided depth in the secondary and been a key contributor on special teams, where he notched 22 tackles during his first three seasons with the club (2006-08).
- Re-signed with the organization on March 4, 2011.

#### 79 Ryan Pickett, DE/NT, 11th Year, Ohio State

- Sturdy, veteran anchor of the defensive front who unselfishly made the transition to DE in 2010 and served as one of the defense's most consistent performers when healthy...Split practice reps between both DE and NT during the 2011 training camp and figures to see time at both spots this season.
- Appeared in 14 games with 12 starts in 2010, finishing with 53 tackles (27 solo), a sack, a fumble recovery and a pass defensed...Also started all four postseason contests and led the defensive line with 14 tackles (five solo) in the playoffs.
- For his career, has appeared in 148 games with 126 starts, piling up 744 tackles (368 solo), 9½ sacks and 31 passes defensed.

#### 81 Andrew Quarless, TE, 2nd Year, Penn State

 Promising young TE who saw playing time increase over the second half of 2010 due to injuries at the position and looks to make a jump in his

- second professional season...Role in the offense expanded throughout his rookie year, particularly following the season-ending knee injury to starter Jermichael Finley.
- An athletic, verstaile player who continued to develop as the season wore on, becoming more comfortable with the offense's various route concepts while also improving as a blocker...For the season, appeared in 13 games with three starts and had 21 catches for 238 yards (11.3 avg.) and a TD.
- Departed Penn State as the all-time leader in catches by a TE with 87 grabs for 1,146 yards and eight TDs in 49 games.

#### 90 B.J. Raji, NT, 3rd Year, Boston College

- Thrid-year big man who took his game to impressive heights during his first season as a full-time starter in the middle of the Packers' 3-4 front in 2010.
- Flashed a rare playmaking ability that is unique to someone his size, and consistently made impactful, game-changing plays from what is supposed to be a less glamorous position in the defense.
- Saw time at both end spots as a rookie in 2009, but moved to his more familiar NT in 2010 and responded with a stellar season, including being voted an alternate to the Pro Bowl.
- Started all 16 games in 2010, and recorded career highs across the board with 66 tackles (36 solo), 6.5 sacks, 12 QB hits, 12 QB pressures and two passes defensed.
- Sack total led all nose tackles across the NFL and ranked third on the team, trailing only LB Clay Matthews (13.5) and DE Cullen Jenkins (7).

#### 12 Aaron Rodgers, QB, 7th Year, California

- Reigning Super Bowl MVP who furthered his status as one of the top passers in the NFL in 2010, displaying a rare blend of accuracy, mobility and poise, particularly in the season's second half and playoffs.
- After ranking among the NFL's top passers throughout the regular season, his level of play was elevated even more during the playoffs...Over the course of the team's four postseason games, completed 90-of-132 (68.2 pct.) for 1,094 yards, with nine TDs, two INTs and a passer rating of 109.8.
- Exceeded the 110.0-passer rating plateau on three separate occasions during the playoffs, and combined with his 2009 Wild Card outing at Arizona, he has now eclipsed the mark four times in five postseason starts, tying him for third all-time in NFL history...Now trails only Joe Montana (six times) and Brett Favre (five times) on the all-time list. Even more impressive is that it took Montana and Favre 23 and 24 starts, respectively, to reach those numbers and Rodgers reached their statistical stratosphere in just five opportunities.
- Started all 15 games in which he appeared during the 2010 regular season (sat out the Week 15 contest at New England following a concussion) and completed 312-of-475 attempts (65.7 percent) for 3,922 yards, with 28 TDs against just 11 INTs, and a passer rating of 101.2.
- Ranked second on the team in rushing with 64 carries for 356 yards and four TDs...Only Philadelphia's Michael Vick, with nine, had more rushing TDs among NFL QBs in 2010...Is the first Packers QB since Tobin Rote (1954-56) to rush for over 300 yards in consecutive seasons...Has rushed for 30 or more yards in 11 games during his career.
- Has tossed three or more TDs in 14 games, including a career-high four at Minnesota (Nov. 21) and vs. the New York Giants (Dec. 26)...With four TDs and zero INTs vs. the Giants, it was also his 10th game with three or more TDs and no interceptions...According to the Elias Sports Bureau, that is the most in NFL history by a QB within three seasons of his first start, topping the previous record of nine set by Kurt Warner (1999-2001).
- In 2010, also became the first Green Bay QB to post back-to-back passer ratings of 100-plus in a season, with 103.2 in 2009 and 101.2 this year... Those marks only trail Bart Starr's 105.0 from 1966 in the franchise record books.

#### Streaks & Milestones

- Is the lone QB in NFL history to throw for 4,000 yards in the first two seasons that he started a game (2008-09).
- In 2009 became the first QB in NFL history to throw 30 or more TDs, seven or fewer INTs, and rush for five TDs in the same season.
- His 4,434 passing yards last season rank No. 2 in franchise history

behind only QB Lynn Dickey's 4,458 in 1984.

- Is only the second QB in franchise history (Brett Favre, 1998-99) to post back-to-back seasons with 4,000 yards passing.
- With 30 TDs in 2009, became one of just three QBs in franchise annals to hit the 30-TD mark in a season (Dickey, 1983; Favre 1994-98, 2001, 2003-04).
- Has had four or more rushing TDs in three straight seasons (2008-10), becoming just the second Packers QB to accomplish the feat (Tobin Rote, 1954-56).

#### 78 Derek Sherrod, T. Rookie, Mississippi State

- Club's top selection in the 2011 NFL Draft at No. 32 overall, the final pick of the opening round...A long, rangy prospect with good physical tools and an impressive academic resume, he will provide depth at both the LT and LG positions in his first professional season.
- Competed with veteran T.J. Lang for the starting position at LG at the start of training camp, but eventually settled into his more familiar LT spot and spent the remainder of the preseason there.
- A first-team All-America selection by various publications and also a first-team All-Southeastern Conference pick by both the coaches and media his senior year...Played in 47 career games with 35 starts during his MSU career, starting out at RT but eventually moving to LT and playing his final three seasons there.
- Was named the SEC's offensive lineman of the week on four occasions as a senior in 2010, helping pave the way for the conference's second-ranked rushing attack that averaged 215.8 yards per game.

#### 37 Sam Shields, CB, 2nd Year, Miami

- A developing talent with exceptional speed and coverage skills who
  placed a stranglehold on the defense's nickel CB position as a rookie in
  2010...Played over 600 snaps during his first pro season, appearing in 14
  games with six starts and posting 27 tackles (22 solo), two INTs and nine
  passes defensed.
- Became the first rookie in league history (since sacks became an official statistic in 1982) to record two INTs and a sack in a postseason game when he did so at Chicago in the NFC Championship...Second INT sealed the game late in the fourth quarter and sent the Packers to the Super Bowl.
- Signed as a non-drafted free agent in April 2010, following a college career that saw him make the transition from WR to CB prior to his senior year...Enters his second pro season entrenched as the team's No. 3 corner behind veterans Tramon Williams and Charles Woodson as he continues to grow under the tutelage of those two and position coach Joe Whitt Jr.

#### 71 Josh Sitton, G, 4th Year, Central Florida

- Powerful, consistent blocker has evolved into one of the top players at his position across the league and is beginning to receive the appropriate recognition for his steady play...Was named a Pro Bowl alternate in 2010 and was also named the NFL Alumni Association's Offensive Lineman of the Year following the season.
- Started all 16 games at RG for the second straight season in 2010, and now has now started 38 straight including playoffs dating back to the 2008 season finale...Is the only player on either side of the ball to not miss a snap over the last two years, including the postseason.
- Rugged run-blocker who also posseses both the balance and anchor to hold up against both athletic and powerful inside pass rushers.
- Signed a long-term contract extension with the club on Sept. 2, 2011.

#### 51 D.J. Smith, LB, Rookie, Appalachian State

- Instinctive, productive collegiate defender who started 50 of a possible 56 games in college, ranking No. 2 in school history with an impressive 525 career tackles.
- Finished his collegiate career as the Football Championship Subdivision's active leader in tackles and ranked fourth all-time in Southern Conference history.
- Was a two-time All-America and three-time All-Conference selection for the Mountaineers, and joined three-time NFL Pro Bowler Dexter Coakley as the only players in school history to eclipse the 500-tackle plateau.

• Listed as the top backup to starter Desmond Bishop at the 'Mack' inside linebacker position, but figures to put both his instincts and tackling prowess to use on special teams right away.

#### 97 Vic So'oto, LB, Rookie, Brigham Young

- Non-drafted, converted DE who made the club out of training camp after coming on strong with excellent performances in the final two preseason games...Appeared in all four exhibition contests, finishing fourth on the defense with 13 tackles (nine solo), 2½ sacks, two forced fumbles and an interception he returned for a TD.
- Cemented his place on the final roster with a memorable outing in the preseason finale vs. Kansas City (Sept. 1)...Collected a sack for the second consecutive week, this time accounting for 1½...Made the game's deciding play when in the third quarter, he dropped in coverage in the right flat, intercepted a QB Tyler Palko pass, and scampered 33 yards untouched down the sideline to give the Packers a 20-16 lead they would not relinquish.
- Made the switch from TE to LB following his sophomore year at BYU in 2007, but suffered an injury and missed the 2008 season...Outgrew the LB position and was moved to DE where he settled in and played out the final 23 games of his career.

#### 44 James Starks, RB, 2nd Year, Buffalo

- Promising young runner who first appeared late in the 2010 regular season, but established himself throughout the team's march through the playoffs...Played in three games during the regular season, rushing for 101 yards on 29 carries (3.5 avg.) and adding two catches for 15 yards.
- Started all four postseason games and led the NFL with 81 carries for 315 yards (3.9 avg.) and a touchdown, providing a balance that created an even greater challenge for opposing defenses...Yardage total was the third-most ever by a rookie RB in the postseason trailing only Timmy Smith (342 yards with Washington in 1987) and Jamal Lewis (338 yards with Baltimore in 2000).
- Had a memorable postseason debut in the Wild Card playoff at Philadelphia, setting a franchise rookie record for single-game rushing yardage in the playoffs with 123 on 23 carries (5.3 avg.)...Became first Green Bay rookie RB to rush for over 100 yards in a postseason game and followed it up with 66 yards on 25 carries (2.6 avg.) in the Divisional playoffs at Atlanta...Also pounded out 74 yards on 22 attempts (3.4 avg.) at Chicago in the NFC Championship and capped off his improbable postseason run with 11 carries for 52 yards (4.7 avg.) in Super Bowl XLV vs. Pittsburgh.
- Was very productive during his college career before sustaining a shoulder injury that caused him to miss his senior season...Appeared in 36 games at Buffalo from 2006-09, finishing as the leading rusher in school history with 698 carries for 3,140 yards (4.5 avg.) and 34 TDs in just three seasons.

#### 82 Ryan Taylor, TE, Rookie, North Carolina

- Seventh-round draft pick who made the team after an impressive training camp and preseason...Showed excellent hands and natural receiving skills throughout the preseason, appearing in the team's first three preseason games and making five catches for 54 yards and TD.
- An accomplished special teams player in college, he will look to contribute immediately in the all-important third phase...Saw extensive repetitions on all of the top units during the summer and his background on defense could make him a productive fit on the various coverage teams.
- A four-year letterwinner for the Tar Heels, he spent his first three seasons as a reserve LB, contributing primarily on special teams...Made the switch to TE following his junior season and after sitting out the 2009 season due to injury, set the school's single-season record for receptions by a TE with 36 as a senior in 2010.

#### 93 Erik Walden, LB, 4th Year, Middle Tennessee State

• A mid-season pick-up last year who enters 2011 as the starter at ROLB opposite Clay Matthews...Reported to camp in impressive physical shape, having added weight to his frame in an effort to strengthen himself against

opposing tackles in the running game.

- Signed Oct. 27, 2010 after various injuries depleted the team's depth at outside linebacker...An aggressive, athletic player who committed himself to learning the intricacies of the defense and made almost an immediate impact after being thrust into the lineup at the N.Y. Jets on Oct. 31.
- In 2010, appeared in nine games with two starts and recorded 31 tackles (19 solo), three sacks, five QB hits and three tackles for a loss.
- Made his second start a memorable one in the regular-season finale vs.
   Chicago, registering 16 tackles and three sacks on his way to earning NFC Defensive Player of the Week honors.

#### 63 Scott Wells, C, 8th Year, Tennessee

- Consistent starter at C who was complimented by both teammates and coaches for having his best professional season in 2010....Started all 16 games and was named All-NFC by Pro Football Weekly.
- Responsible for designating the majority of the blocking assignments and line calls at the line of scrimmage, and has been credited for some of the team's offensive proficiency in hostile, noisy road environments.
- · Has opened 30 straight regular-season contests at C.

#### 84 D.J. Williams, TE, Rookie, Arkansas

- An accomplished collegiate pass-catcher who left Arkansas as the most productive receiving tight end in school history, having made 152 catches for 1,855 yards (12.2 avg.) and 10 TDs over the course of his four-year career.
- A three-time All-Southeastern Conference selection, he earned first-team honors for the second time as a senior in 2010, when he also took home the John Mackey Award given annually to the nation's top tight end after hauling in 54 receptions for 627 yards (11.6 avg.) and a career-high four The
- One of five tight ends to make the club's opening day roster, he was chosen with Green Bay's lone selection in the fifth round, No. 141 overall of the 2011 NFL Draft, and will look to contribute as both a reserve tight end and on special teams his rookie year.

#### 38 Tramon Williams, CB, 5th Year, Louisiana Tech

- First-year full-time starter who asserted himself as one of the most valuable, reliable members of the Packers defense in 2010, ultimately being named to the Pro Bowl and earning a long-term contract extension in the process.
- Started every game during the regular season in 2010 and had 63 tackles (54 solo), a club-leading six INTs, five tackles for a loss, two fumble recoveries and a team-high 23 passes defensed...Ranked No. 1 in the NFL with a combined nine INTs between the regular season and playoffs.
- Firmly affixed himself on the NFL landscape during the postseason by making repeated game-clinching or game-changing plays...Posted a league-leading three INTs and a team-high eight passes defensed in the four playoff games...His first INT sealed the win Philadelphia, followed by a second in the Falcons' end zone in the Divisional Round...Third pick came on the very next possession at Atlanta and he returned it 70 yards for a TD on what was the last play before halftime, a momentum swing the Falcons were never able to overcome.

#### 98 C.J. Wilson, DE, 2nd Year, East Carolina

- Seventh-round draft pick in 2010 who made the final roster as the sixth defensive lineman and had played primarily on special teams until injuries struck and he was thrust into significant playing time up front.
- Appeared in 15 games with two starts and fnished with 21 tackles, six QB hits and a sack.
- A highly productive 4-3 DE in college at East Carolina, he played in 54 games and posted 27 sacks.

#### 21 Charles Woodson, CB, 14th Year, Michigan

In 2010, the veteran CB continued to be one of the club's most indispensible players as an encore to 2009, when he was voted the NFL Defensive Player of the Year by The Associated Press...Selected to the Pro Bowl for the seventh time in 2010, the third straight season he earned the distinction.

tion.

- Was also voted a second-team All-Pro by the *AP*, the third time in his career he received that distinction (has also been a two-time first-team All-Pro pick by *AP*).
- Ranked third on the team in the regular season with a career-high 115 tackles (79 solo) and also had 13 passes defensed, 10 tackles for a loss, a career-high five forced fumbles, two sacks, a fumble recovery and two INTs, including one with a TD return.
- Became a regular in the slot position in variations of the Packers' nickel defense throughout the season, effectively serving as an additional LB given his courage and willingness to sacrifice his body against the run.
- Two INTs in 2010 gave him 30 since joining the Packers in 2006...Had a 48-yard INT return for a TD vs. Detroit, his eighth since arriving in Green Bay, breaking a tie with Herb Adderley (seven, 1961-69) to move into sole possession of first in club record books...It was his ninth defensive score as a Packer, which extended his team record, and the 10th INT return for a TD in his career (two with Oakland)...The 10th INT return for a score moved him into the No. 3 spot in NFL history, trailing only Rod Woodson (12) and Darren Sharper (11)...Is the only player in NFL history to score on an INT return in five straight seasons.

#### 94 Jarius Wynn, DE, 3rd Year, Georgia

- Young defensive lineman who saw extensive action during the 2011 training camp and preseason when linemates Mike Neal and C.J. Wilson suffered injuries...Has flashed pass-rush ability in his first two pro seasons and figures to contribute as an inside rusher on passing downs once again.
- Appeared in nine games in 2010, registering nine tackles (four solo) and 1.5 sacks, the first of his young career.
- Played in 11 games in 2009 as a rookie, seeing action primarily in nickel packages as a pass rusher and on special teams.
- Selected by the Packers with the first of two sixth-round picks (182nd overall) out of Georgia in 2009.

#### 58 Frank Zombo, LB, 2nd Year, Central Michigan

- Second-year LB who was competing to start at the ROLB position opposite Clay Matthews during the 2011 training camp when he suffered a broken scapula in warm-ups prior to the second exhibition contest vs. Arizona (Aug. 19).
- After making the team as a non-drafted free agent in 2010, quickly emerged as a defensive contributor, playing in 13 games, starting eight of them and recording 67 tackles (44 solo), four sacks, six tackles for a loss, two forced fumbles and seven QB hits.
- Suffered a knee sprain in Week 14 at Detroit (Dec. 12) and was listed as a gameday inactive for the final three games of the season and the first three games of the playoffs...Returned to start Super Bowl XLV vs. Pittsburgh where he became the first non-drafted rookie free agent to record a sack in the Super Bowl.
- Former college DE made the transition to OLB and earned his way onto the roster by making opportunistic plays throughout the preseason despite a relatively significant ankle injury suffered in training camp...A four-year letterman and three-year starter at Central Michigan, finished his career ranked second in school history with 25.5 sacks and was an All-Mid-American Conference choice in 2009.

## **National Football League Game Summary**

NFL Copyright © 2011 by The National Football League. All rights reserved. This summary and play-by-play is for the express purpose of assisting media in their coverage of the game; any other use of this material is prohibited without the written permission of the National Football League. Updated: 9/2/2011

Date: Thursday, 9/1/2011 **Kansas City Chiefs at Green Bay Packers** 

RCB 39 B.Carr

SS 29 E.Berry

FS 23 K.Lewis

**Game Day Weather** -

at Lambeau Field, Green Bay, WI

Temp: 80° F (26.7° C) Humidity: 68%, Wind: SE 12 mph Game Weather: Mostly Clear

Played Outdoor on Turf: DD GrassMaster

Offense

LT 76 B.Albert

WR 82 D.Bowe

RB 25 J.Charles

FB 44 L.McClain

7 M.Cassel

RG

RT

OB

Officials -

Referee: Mike Carey (94) Head Linesman: Dana McKenzie (8) Umpire: Chad Brown (31) Side Judge: Boris Cheek (41) Field Judge: Mike Weir (50) Line Judge: Tim Podraza (47)

Back Judge: Kirk Dornan (6) Replay Official: Al Jury

#### Lineups -

#### **Kansas City Chiefs Green Bay Packers Defense** Offense **Defense** WR 19 S.Breaston LDE 94 T.Jackson WR 86 T.Gurley LDE 79 R.Pickett NT 77 K.Gregg TE 83 T.Crabtree NT 90 B.Raji LG 61 R.Hudson RDE 72 G.Dorsey LT 76 C.Clifton RDE 94 J.Wvnn LOLB 96 A.Studebaker 70 T.Lang LOLB 59 B.Jones C 62 C.Wiegmann LG 73 J.Asamoah LILB 59 J.Belcher С 63 S.Wells BLB 49 R.Francois 67 B.Richardson RILB 56 D.Johnson RG 71 J.Sitton MLB 55 D.Bishop TE 81 T.Moeaki ROLB 91 T.Hali RT 75 B.Bulaga ROLB 93 E.Walden LCB 24 B.Flowers TE 81 A.Quarless LCB 37 S.Shields

WR

QB

RB

11 C.West

25 R.Grant

12 A.Rodgers

#### **Substitutions Substitutions**

P 2 D.Colquitt, QB 4 T.Palko, K 6 R.Succop, WR 10 T.Copper, WR 11 J.Horne, WR 15 V.Tucker, RB 20 T.Jones, CB 21 J.Arenas, WR 22 D.McCluster, RB 26 J.Battle, S/CB 27 Do.Washington, DB 30 J.Brown, DB 31 Q.Lawrence, CB 34 T.Daniels, S 35 R.Price, FB 40 S.Bannon, FB 42 M.Cox, LS 43 T.Gafford, TE 45 L.Pope, S 47 J.McGraw, S 48 R.Langford, S 49 S.Piscitelli, LB 50 J.Houston, LB 53 D.Williams, LB 55 C.Sheffield, LB 57 J.Cole, DL 64 A.Gordon, DL 71 A.Bailey, T 71 J.Gaither, OL 77 M.Ingersoll, OL 79 B.Lewis, TE 80 C.Slate, WR 83 J.Urban, WR 84 K.Colbert, TE 87 A.Becht, DL 90 B.Bair, DE 92 W.Gilberry, LB 93 C.Greenwood, DL 95 J.Powe, LB 99 M.Johnson

K 2 M.Crosby, QB 6 G.Harrell, P 8 T.Masthay, WR 9 S.Smithson, QB 10 M.Flynn, WR 13 K.Taylor, WR 19 D.Borel, RB 20 A.Green, CB 22 P.Lee, RB 23 D.Nance, CB/S 24 J.Bush, S/CB 28 B.Underwood, S 29 A.Bratton, FB 30 J.Kuhn, CB 31 D.House, RB 33 B.Saine, FB 35 J.Hoese, CB 39 B.Ross, CB 40 J.Gordy, S 43 M.Jennings, RB 44 J.Starks, FB 45 Q.Johnson, LB 46 E.Joseph, LB 47 J.Lattimore, LB 48 C.Jackson, LB 51 D.Smith, C 56 S.Genus, LB 57 R.Elmore, NT 60 C.Donaldson, LS 61 B.Goode, C/G 62 E.Dietrich-Smith, DE 65 EL.Joseph, C/G 67 N.McDonald, G 68 C.Schlauderaff, T/G 73 R.Dominguez, G/T 74 M.Newhouse, T/G 78 D.Sherrod, TE 84 D.Williams, NT 95 H.Green, LB 97 V.So'oto, DE 98 C.Wilson, NT 99 J.Ross

Start Time: 7:06 PM CDT

RCB 38 T.Williams

SS 42 M.Burnett

FS 26 C.Peprah

### **Did Not Play**

### **Did Not Play**

WR 5 Z.Markshausen, QB 13 R.Stanzi, DB 32 De.Washington, LB 51 G.Miller, LB 60 A.Kamara, OL 60 C.Harr, G 65 R.Lilja, G 66 D.Harris, OL 68 L.Patterson, DE/DT 70 D.Gales, OL 70 D.Mims, T 74 B.Greenwood, DL 79 H.Ayodele, TE 85 J.O'Connell, TE 88 C.Gantt, WR 89 J.Baldwin, LB 97 P.Walters, DT 98 A.Toribio

WR 18 R.Cobb, CB 21 C.Woodson, S 34 A.Levine, S 36 N.Collins, LB 50 A.Hawk, LB 52 C.Matthews, LB 58 F.Zombo, T 69 C.Campbell, WR 80 D.Driver, TE 82 R.Taylor, WR 85 G.Jennings, WR 87 J.Nelson, TE 88 J.Finley, WR 89 J.Jones, DE 91 L.Guy, DE 96 M.Neal

#### **Not Active**

#### **Not Active**

Field Goals (made ( ) & missed)											
R.Succop	(31) 56WL	M.Crosby									
		1	2	3	4	ОТ	Total				
VISITOR:	Kansas City Chiefs	2	14	0	3	0	19				
HOME:	Green Bay Packers	7	0	13	0	0	20				
		$^-$ Scoring Plays $^-$									

			Scoring Plays		
Team	Qtr	Time	Play Description (Extra Point) (Drive Info)	Visitor	Home
Packers	1	7:24	T.Crabtree 8 yd. pass from A.Rodgers (M.Crosby kick) (8-56, 4:11)	0	7
Chiefs	1	3:20	M.Flynn tackled in end zone by A.Bailey for a Safety	2	7
Chiefs	2	11:25	D.McCluster 10 yd. pass from M.Cassel (R.Succop kick) (11-75, 6:55)	9	7
Chiefs	2	0:14	D.Bowe 2 yd. pass from T.Palko (R.Succop kick) (11-53, 2:25)	16	7
Packers	3	7:58	M.Crosby 43 yd. Field Goal (4-1, 0:57)	16	10
Packers	3	5: <del>4</del> 8	M.Crosby 32 yd. Field Goal (4-0, 1:59)	16	13
Packers	3	4:20	V.So'oto 33 yd. interception return (M.Crosby kick)	16	20
Chiefs	4	11:29	R.Succop 31 yd. Field Goal (4-3, 2:08)	19	20

Paid Attendance: 67,555 Time: 3:06

## Kansas City Chiefs vs Green Bay Packers 9/1/2011 at Lambeau Field

## **Final Individual Statistics**

Kansas City Chiefs									Green Bay Packers									
RUSHING			ATT	YDS	AVG	L	G	TD	RUSI	HING				ATT	YDS	AVG	LG	TD
T.Jones			12	27	2.3		5	0	R.Gra	nt				4	31	7.8	23	0
D.McCluster			5	27	5.4		9	0	D.Naı	nce				4	17	4.3	12	0
T.Palko			4	24	6.0	1	.5	0	B.Saiı	ne				4	17	4.3	6	0
J.Charles			9	19	2.1	1	.0	0	A.Gre	en				5	7	1.4	5	0
L.McClain			3	13	4.3		6	0	M.Fly	nn				2	7	3.5	7	0
M.Cassel			1	7	7.0		7	0	J.Star					1	1	1.0	1	0
J.Battle			1	7	7.0		7	0	G.Hai	rell				1	0	0.0	0	0
Total			35	124	3.5	1	.5	0	Total					21	80	3.8	23	0
PASSING	ATT	СМР	YDS	SK/YD	TD	LG IN	1	RT	PASS	ING		ATT	СМР	YDS	SK/YD	TD I	.G IN	RT
T.Palko	29	18	163	2/12	1	18 2	2 6	50.0	M.Fly	nn		10	2	12	1/4	0	6 1	0.0
M.Cassel	17	15	129	2/11	1	29 (	11	L7.9	G.Hai			5	3	21	1/7	0	8 0	69.6
D.Colquitt	1	1	12	0/0				16.7	A.Roo	lgers		4	3	20	0/0			125.0
Total	47	34	304	4/23	2	29 2	2 8	35.8	Total			19	8	53	2/11	1	12 1	45.3
PASS RECEIVING		TAR	REC	YDS	AVG	L	G	TD	PASS	RECEI	VING		TAR	REC	YDS	AVG	LG	TD
D.Bowe		11	8	85	10.6	2	9	1	T.Cra	btree			2	2	13	6.5	8	1
D.McCluster		7	6	39	6.5	1	.2	1	T.Gur	ley			5	2	12	6.0	12	0
J.Urban		8	5	53	10.6	1	.4	0	D.Wil	liams			4	2	12	6.0	6	0
S.Breaston		3	3	16	5.3		7	0	J.Hoe				1	1	8	8.0	8	0
T.Moeaki		2	2	20	10.0		.4	0	A.Qua				1	1	8	8.0	8	0
J.Charles		2	2	18	9.0		.2	0	J.Kuh				1	0	0	0.0	0	0
C.Slate		3	2	15	7.5		8	0	J.Star				1	0	0	0.0	0	0
T.Copper		4	2	14	7.0		.2	0	K.Tay				1	0	0	0.0	0	0
K.Colbert		1	1	17	17.0		.7	0	D.Naı				1	0	0	0.0	0	0
A.Becht		1	1	15	15.0	1	.5	0	C.We				1	0	0	0.0	0	0
L.Pope		3	1	7	7.0		7	0	D.Bor	el			1	0	0	0.0	0	0
T.Jones		1	1	5	5.0		5	0	<b>-</b>				40	_			40	
Total		46	34	304	8.9	2	9	2	Total				19	8	53	6.6	12	1
INTERCEPTIONS			NO	YDS		L		TD		RCEPTI	IONS			NO	YDS		LG	TD
B.Flowers			1	1	1.0		1	0	V.So'					1	33	33.0	33	1
								•	C.Jac	kson				1	0	0.0	0	0
Total			1	1	1.0		1	0	Total					2	33	16.5	33	1
PUNTING	NO	YDS	AVG	NET	ТВ	IN2	0	LG	PUN	ΓING		NO	YDS	AVG	NET	ТВ	IN20	LG
D.Colquitt	4	131	32.8	30.8	0		2	43	T.Mas	sthay		4	186	46.5	44.5	0	2	51
Total	4	131	32.8	30.8	0		2	43	Total			4	186	46.5	44.5	0	2	51
PUNT RETURNS		NO	YDS	AVG	FC	L	G	TD	PUN <sup>-</sup>	T RETUR	RNS		NO	YDS	AVG	FC	LG	TD
J.Arenas		1	8	8.0	0		8	0	K.Tay				1	8	8.0	0	8	0
D.McCluster		1	0	0.0	0		0	0	-	thson			1	0	0.0	0	0	0
[DOWNED]		2	0	0.0	0		0	0	[DOW	/NED]			2	0	0.0	0	0	0
Total		2	8	4.0	0		8	0	Total				2	8	4.0	0	8	0
KICKOFF RETURN	S	NO	YDS	AVG	FC	L	G	TD	KICK	OFF RE	TURN	S	NO	YDS	AVG	FC	LG	TD
J.Arenas		3	89	29.7	0		.9	0		ithson			1	24	24.0	0	24	0
D.McCluster		2	42	21.0	0	2	4	0	ΓΤΟU	CHBACK	1		2	0	0.0	0	0	0
Q.Lawrence		1	26	26.0	0		6	0	[		<b>.</b>		_					_
Total		6	157	26.2	0		.9	0	Total				1	24	24.0	0	24	0
			157	20.2	Ū		,	O	Total				_	21	2110	J	۷.	J
Kansas City FUMBLES	y Chi	efs		ELIM	1100	T ()	A/RI	DEC	VDC	TD FOR	CED	<b>^</b> DD	DEC	YD	TD /	OUT-I	DC	
J.Charles					1 LUS 2	2	7V 14	- <b>REC</b> 0		0	0 0	UPP-	0	0	0	001-		
D.Bowe						0		0		0	0		0	0	0		0 1	
T.Palko					1	1		0		0	0		0	0	0		0	
B.Carr						0		0		0	1		0	0	0		0	
C.Greenwoo	Ч					0		0	_	0	0		1	0	0		0	
T.Hali	u					0		0		0	0		1	0	0		0	
Total					<del>1</del>	3		0		0	1		2	0	0		1	
	Dack	ors			-	-		0	•	J	1		_	J	0		_	
Green Bay Packers FUM LOST OWN-REC YD							YD¢	TD FOR	CED (	ODD.	RFC	YD	TD 4	OUT-I	RDS			
G.Harrell						0	4	2		0	0	-, r	0	0	0	I -I	0	
M.Flynn					<u>^</u> 1	1		1		0	0		0	0	0		0	
S.Smithson						1		0		0	0		0	0	0		0	
				-				J	•	-	•		-	ŭ	•		-	

# **Final Individual Statistics**

N.McDonald	1	0	0	-8	0	0	0	0	0	0
P.Lee	0	0	0	0	0	1	2	67	0	0
B.Ross	0	0	0	0	0	1	0	0	0	0
V.So'oto	0	0	0	0	0	1	0	0	0	0
C.Jackson	0	0	0	0	0	0	1	0	0	0
Total	5	2	3	-16	0	3	3	67	0	0

# **Final Team Statistics**

	Visitor	Home
	Chiefs	Packers
TOTAL FIRST DOWNS	23	8
By Rushing	6	5
By Passing	17	2
By Penalty	0	1
THIRD DOWN EFFICIENCY	8-19-42%	1-9-11%
FOURTH DOWN EFFICIENCY	3-3-100%	0-0-0%
TOTAL NET YARDS	405	122
Total Offensive Plays (inc. times thrown passing)	86	42
Average gain per offensive play	4.7	2.9
NET YARDS RUSHING	124	80
Total Rushing Plays	35	21
Average gain per rushing play	3.5	3.8
Tackles for a loss-number and yards	3-6	2-3
NET YARDS PASSING	281	42
Times thrown - yards lost attempting to pass	4-23	2-11
Gross yards passing	304	53
PASS ATTEMPTS-COMPLETIONS-HAD INTERCEPTED	47-34-2	19-8-1
Avg gain per pass play (inc.# thrown passing)	5.5	2.0
KICKOFFS Number-In End Zone-Touchbacks	4-3-2	6-5-0
PUNTS Number and Average	4-32.8	4-46.5
Had Blocked	0	0
FGs - PATs Had Blocked	0-0	0-0
Net Punting Average	30.8	44.5
TOTAL RETURN YARDAGE (Not Including Kickoffs)	9	41
No. and Yards Punt Returns	2-8	2-8
No. and Yards Kickoff Returns	6-157	1-24
No. and Yards Interception Returns	1-1	2-33
PENALTIES Number and Yards	8-67	3-27
FUMBLES Number and Lost	4-3	5-2
TOUCHDOWNS	2	2
Rushing	0	0
Passing	2	1
Interceptions	0	1
EXTRA POINTS Made-Attempts	2-2	2-2
Kicking Made-Attempts	2-2	2-2
FIELD GOALS Made-Attempts	1-2	2-2
RED ZONE EFFICIENCY	2-3-67%	1-2-50%
GOAL TO GO EFFICIENCY	0-0-0%	1-1-100%
SAFETIES	1	0
FINAL SCORE	19	20
TIME OF POSSESSION	39:56	20:04

# **Ball Possession And Drive Chart**

#	Time Recd	Time Lost		How Ball Obtained	Drive Began	# Play	Yds Gain	Yds Pen	Net Yds	1st Down	Last Scrm	How Given Up
1	15:00	11:35	3:25	Kickoff	KC 21	6	14	0	14	1	KC 35	Punt
2	7:24	4:00	3:24	Kickoff	KC 44	8	37	0	37	3	GB 21	Fumble
3	3:20	11:25	6:55	Kickoff	KC 25	11	90	-15	75	4	* GB 10	Touchdown
4	9:24	7:12	2:12	Interception	KC 33	4	14	0	14	1	KC 47	Punt
5	5:47	4:29	1:18	Punt	KC 42	3	-12	0	-12	0	KC 30	Punt
6	2:39	0:14	2:25	Fumble	KC 47	11	53	0	53	4	* GB 2	Touchdown
7	13:19	8:55	4:24	Punt	KC 31	9	54	0	54	3	GB 22	Fumble
8	7:58	7:47	0:11	Kickoff	KC 18	1	-4	0	-4	0	KC 18	Fumble
9	5:48	4:20	1:28	Kickoff	KC 27	3	5	0	5	0	KC 32	Interception
10	4:20	13:37	5:43	Kickoff	KC 21	9	31	-5	26	2	KC 47	Punt
11	13:37	11:29	2:08	Muffed Punt	GB 16	4	3	0	3	0	* GB 13	Field Goal
12	8:57	4:37	4:20	Punt	KC 14	8	51	0	51	3	GB 35	Interception
13	2:03	0:00	2:03	Punt	KC 14	11	65	-17	48	2	GB 38	Missed FG

(421) Average KC 32

	i eeii ba	ay Fack	CIS									
#	Time Recd	Time Lost		How Ball Obtained	Drive Began	# Play	Yds Gain	Yds Pen	Net Yds	1st Down	Last Scrm	How Given Up
1	11:35	7:24	4:11	Punt	GB 44	8	51	5	56	4	* KC 8	Touchdown
2	4:00	3:20	0:40	Fumble	GB 15	3	-8	-7	-15	0	GB 8	Safety
3	11:25	9:24	2:01	Kickoff	KC 49	5	9	10	19	1	KC 30	Interception
4	7:12	5:47	1:25	Punt	GB 18	3	-3	0	-3	0	GB 15	Punt
5	4:29	2:39	1:50	Punt	GB 47	3	6	0	6	1	KC 43	Fumble
6	0:14	0:00	0:14	Kickoff	GB 20	1	5	0	5	0	GB 20	End of Half
7	15:00	13:19	1:41	Kickoff	GB 18	3	8	0	8	0	GB 26	Punt
8	8:55	7:58	0:57	Fumble	KC 26	4	1	0	1	0	KC 25	Field Goal
9	7:47	5:48	1:59	Fumble	KC 14	4	0	0	0	0	* KC 14	Field Goal
10	11:29	8:57	2:32	Kickoff	GB 20	5	20	0	20	1	GB 40	Punt
11	4:37	2:03	2:34	Interception	GB 23	5	17	0	17	1	GB 40	Punt

(416) Average GB 38

## \* inside opponent's 20

Time of Possession by Quarter	1st	2nd	3rd	4th	ОТ	Total
<b>Visitor</b> Kansas City Chiefs	10:09	9:30	10:23	9:54		39:56
Home Green Bay Packers	4:51	5:30	4:37	5:06		20:04

**Kickoff Drive No.-Start Average**Chiefs: 6 - KC 26
Packers: 3 - GB 19

# **Final Defensive Statistics**

<b>Kansas City Chiefs</b>		Regular Defensive Plays										Special Teams						Misc			
	TKL	AST	СОМВ	SK	/YDS	TFL	QН	IN	PD	FF	FR	TKL	AST	FF	FR	BL	TKL	AST	FF	FR	
J.Belcher	4	0	4	0	0	2	0	0	0	0	0	0	0	0	0	0	0	0	0	0	
B.Carr	2	1	3	1	4	0	0	0	0	1	0	0	0	0	0	0	0	0	0	0	
D.Johnson	2	1	3	0	0	0	0	0	1	0	0	0	0	0	0	0	0	0	0	0	
K.Gregg	2	1	3	0	0	0	0	0	0	0	0	0	0	0	0	0	0	0	0	0	
E.Berry	2	1	3	0	0	0	0	0	0	0	0	0	0	0	0	0	0	0	0	0	
T.Jackson	1	2	3	0	0	0	0	0	0	0	0	0	0	0	0	0	0	0	0	0	
D.Williams	2	0	2	0	0	0	0	0	1	0	0	0	0	0	0	0	0	0	0	0	
K.Lewis	2	0	2	0	0	0	0	0	0	0	0	0	0	0	0	0	0	0	0	0	
J.Powe	2	0	2	0	0	0	0	0	0	0	0	0	0	0	0	0	0	0	0	0	
B.Bair	2	0	2	0	0	0	0	0	0	0	0	0	0	0	0	0	0	0	0	0	
A.Bailey	1	0	1	0	0	1	1	0	0	0	0	0	0	0	0	0	0	0	0	0	
B.Flowers	1	0	1	0	0	0	0	1	2	0	0	0	0	0	0	0	0	0	0	0	
T.Hali	1	0	1	0	0	1	0	0	0	0	1	0	0	0	0	0	0	0	0	0	
J.Houston	1	0	1	0	0	1	0	0	0	0	0	0	0	0	0	0	0	0	0	0	
S.Piscitelli	1	0	1	0	0	0	0	0	0	0	0	0	0	0	0	0	0	0	0	0	
C.Sheffield	1	0	1	0	0	0	0	0	0	0	0	0	0	0	0	0	0	0	0	0	
J.McGraw	0	1	1	0	0	0	0	0	0	0	0	0	0	0	0	0	0	0	0	0	
A.Studebaker	0	0	0	0	0	0	0	0	1	0	0	0	0	0	0	0	0	0	0	0	
L.McClain	0	0	0	0	0	0	0	0	0	0	0	2	0	0	0	0	0	0	0	0	
T.Gafford	0	0	0	0	0	0	0	0	0	0	0	1	0	0	0	0	0	0	0	0	
C.Greenwood	0	0	0	0	0	0	0	0	0	0	0	0	0	0	1	0	0	0	0	0	
D.McCluster	0	0	0	0	0	0	0	0	0	0	0	0	0	0	0	0	2	0	0	0	
B.Albert	0	0	0	0	0	0	0	0	0	0	0	0	0	0	0	0	1	0	0	0	
D.Bowe	0	0	0	0	0	0	0	0	0	0	0	0	0	0	0	0	1	0	0	0	
Team Sacks	1	0	0	1	7			0	0	0	0	0	0	0	0	0	0	0	0	0	
Total	28	7	34	2	11	5	1	1	5	1	1	3	0	0	1	0	4	0	0	0	

TKL /TK=Tackle AST /AS=Assist COMB=Combined TFL=Tackles for a Loss QH=Quarterback Hit IN=Interception PD=Pass Defense FF =Forced Fumble FR=Fumble Recovery

# **Final Defensive Statistics**

<b>Green Bay Packers</b>		Regular Defensive Plays											Specia	al Te	Misc					
	TKL	AST	СОМВ	SK /	YDS 1	FL	QН	IN	PD	FF	FR	TKL	AST	FF	FR	BL	TKL	AST	FF	FR
P.Lee	9	0	9	0	0	0	1	0	1	1	2	0	0	0	0	0	0	0	0	0
E.Joseph	7	2	9	0.5	0	0	2	0	0	0	0	0	0	0	0	0	0	0	0	0
B.Ross	6	1	7	0	0	0	0	0	0	1	0	1	0	0	0	0	0	0	0	0
D.Smith	4	2	6	0.5	6	0	1	0	0	0	0	0	0	0	0	0	0	0	0	0
EL.Joseph	2	4	6	0	0	0	1	0	0	0	0	0	0	0	0	0	0	0	0	0
M.Jennings	2	3	5	0.5	0	0	1	0	0	0	0	0	0	0	0	0	0	0	0	0
C.Jackson	2	3	5	0	0	0	0	1	1	0	1	0	0	0	0	0	0	0	0	0
J.Lattimore	2	2	4	0	0	2	0	0	0	0	0	0	0	0	0	0	0	0	0	0
R.Elmore	2	2	4	0	0	0	0	0	0	0	0	0	0	0	0	0	0	0	0	0
V.So'oto	2	1	3	1.5	10	1	2	1	1	1	0	0	0	0	0	0	0	0	0	0
J.Gordy	2	1	3	0	0	0	1	0	0	0	0	1	0	0	0	0	0	0	0	0
R.Francois	2	1	3	0	0	0	0	0	1	0	0	1	0	0	0	0	0	0	0	0
B.Underwood	2	1	3	0	0	0	0	0	0	0	0	0	0	0	0	0	0	0	0	0
A.Bratton	1	2	3	0	0	0	0	0	1	0	0	1	0	0	0	0	0	0	0	0
C.Peprah	2	0	2	0	0	0	0	0	0	0	0	0	0	0	0	0	0	0	0	0
E.Walden	2	0	2	0	0	1	0	0	0	0	0	0	0	0	0	0	0	0	0	0
C.Wilson	2	0	2	0	0	0	0	0	0	0	0	0	0	0	0	0	0	0	0	0
H.Green	1	1	2	1	7	1	1	0	0	0	0	0	0	0	0	0	0	0	0	0
J.Ross	1	1	2	0	0	0	0	0	0	0	0	0	0	0	0	0	0	0	0	0
D.Bishop	1	0	1	0	0	0	0	0	0	0	0	0	0	0	0	0	0	0	0	0
D.House	1	0	1	0	0	0	0	0	0	0	0	0	0	0	0	0	0	0	0	0
B.Jones	1	0	1	0	0	0	0	0	0	0	0	0	0	0	0	0	0	0	0	0
C.Donaldson	1	0	1	0	0	0	0	0	0	0	0	0	0	0	0	0	0	0	0	0
J.Kuhn	1	0	1	0	0	0	0	0	0	0	0	0	0	0	0	0	0	0	0	0
J.Wynn	0	0	0	0	0	0	1	0	0	0	0	0	0	0	0	0	0	0	0	0
Q.Johnson	0	0	0	0	0	0	0	0	0	0	0	1	0	0	0	0	1	0	0	0
M.Crosby	0	0	0	0	0	0	0	0	0	0	0	1	0	0	0	0	0	0	0	0
J.Hoese	0	0	0	0	0	0	0	0	0	0	0	1	0	0	0	0	0	0	0	0
S.Smithson	0	0	0	0	0	0	0	0	0	0	0	1	0	0	0	0	0	0	0	0
B.Saine	0	0	0	0	0	0	0	0	0	0	0	0	1	0	0	0	0	0	0	0
D.Nance	0	0	0	0	0	0	0	0	0	0	0	0	1	0	0	0	0	0	0	0
T.Gurley	0	0	0	0	0	0	0	0	0	0	0	0	0	0	0	0	1	0	0	0
M.Flynn	0	0	0	0	0	0	0	0	0	0	0	0	0	0	0	0	0	0	0	1
G.Harrell	0	0	0	0	0	0	0	0	0	0	0	0	0	0	0	0	0	0	0	2
Total	58	27	85	4	23	5	11	2	5	3	3	8	2	0	0	0	2	0	0	3

# **First Half Summary**

PERIOD SCORES

TIME OF POSSESSION

Chiefs	2 14 = 16	Chiefs	19:39
Packers	7 0 = 7	Packers	10:21

			Scoring Plays		
Team	Qtr	Time	Play Description (Extra Point) (Drive Info)	Visitor	Home
Packers	1	7:24	T.Crabtree 8 yd. pass from A.Rodgers (M.Crosby kick) (8-56, 4:11)	0	7
Chiefs	1	3:20	M.Flynn tackled in end zone by A.Bailey for a Safety	2	7
Chiefs	2	11:25	D.McCluster 10 yd. pass from M.Cassel (R.Succop kick) (11-75, 6:55)	9	7
Chiefs	2	0:14	D.Bowe 2 yd. pass from T.Palko (R.Succop kick) (11-53, 2:25)	16	7

	<b>Kansas City Chiefs</b>	<b>Green Bay Packers</b>
TOTAL FIRST DOWNS	13	6
First Downs Rushing-Passing-by Penalty	1 - 12 - 0	3 - 2 - 1
THIRD DOWN EFFICIENCY	4-9-44%	1-4-25%
TOTAL NET YARDS	196	68
Total Offensive Plays	43	23
NET YARDS RUSHING	44	46
NET YARDS PASSING	152	22
Gross Yards Passing	175	26
Times thrown-yards lost attempting to pass	3-23	1-4
Pass Attempts-Completions-Had Intercepted	26 - 20 - 0	10 - 4 - 1
Punts-Number and Average	3 - 31.3	1 - 43
Penalties-Number and Yards	5 - 45	3 - 27
Fumbles-Number and Lost	2 - 1	2 - 1
Red Zone Efficiency	2-2-100%	1-1-100%
Average Drive Start	KC 35	GB 32

Kansas City Chiefs									Gre	en Ba	y Pac	kers									
		ATT	YDS	AV	G	LG	TD	RUSHING			ATT	YDS	AV	G	LG	TD					
		3	17	5.	7	9	0	R.Grant			4	31	7.	8	23	0					
		5	13	2.	6	5	0	A.Green			5	7	1.	4	5	0					
		5	7	1.	4	5	0	M.Flynn			2	7	3.	5	7	0					
		1	7	7.	0	7	0	J.Starks			1	1	1.	0	1	0					
		14	44	3.	1	9	0	Total			12	46	3.	8	23	0					
ATT	СМР	YDS	SK/YD	TD	LG	IN	RT	PASSING	ATT	СМР	YDS	SK/YD	TD	LG	IN	RT					
17	15	129	2/11	1	29	0	117.9	M.Flynn	6	1	6	1/4	0	6	1	0.0					
8	4	34	1/12	1	13	0	101.0	A.Rodgers	4	3	20	0/0	1	12	0	125.0					
1	1	12	0/0	0	12	0	116.7														
26	20	175	3/23	2	29	0	119.9	Total	10	4	26	1/4	1	12	1	41.7					
	TAR	REC	YDS	AVO	G	LG	TD	PASS RECEIVING		TAR	REC	YDS	AVO	G	LG	TD					
	8	6	59	9.	8	29	1	T.Gurley		4	2	12	6.	0	12	0					
	4	4	29	7.	3	12	1	T.Crabtree		1	1	8	8.	0	8	1					
	2	2	20	10.	0	14	0	D.Williams		2	1	6	6.	0	6	0					
	2	2	18	9.	0	12	0	J.Kuhn		1	0	0	0.	0	0	0					
	3	1	13	13.	0	13	0	J.Starks		1	0	0	0.	0	0	0					
	1	1	12	12.	0	12	0	K.Taylor		1	0	0	0.	0	0	0					
	3	1	7	7.	0	7	0														
	1	1	7	7.	0	7	0														
	1	1	5	5.	0	5	0														
	1	1	5	5.	0	5	0														
	26	20	175	8.	8	29	2	Total		10	4	26	6.	5	12	1					
	ATT 17 8 1	ATT CMP  17 15 8 4 1 1 26 20  TAR  8 4 2 2 3 1 3 1 1 1 1	### ATT  ### ATT	ATT   YDS	ATT   YDS   AVE   3	ATT YDS AVG  3 17 5.7 5 13 2.6 5 7 1.4 1 7 7.0 14 44 3.1  ATT CMP YDS SK/YD TD LG  17 15 129 2/11 1 29 8 4 34 1/12 1 13 1 1 12 0/0 0 12 26 20 175 3/23 2 29  TAR REC YDS AVG  TAR REC YDS AVG  **TAR**  **REC**  **REC**  **REC**  **TAR**  **TAR**	ATT YDS AVG	ATT   YDS   AVG   LG   TD	Note	ATT   YDS   AVG   LG   TD   RUSHING   R.Grant   S   13   2.6   5   0   A.Green   S   7   1.4   5   0   M.Flynn   1   7   7.0   7   0   J.Starks   14   44   3.1   9   0   Total   Total	ATT   YDS   AVG   LG   TD   RUSHING   R.Grant   S   13   2.6   5   0   A.Green   S   7   1.4   5   0   M.Flynn   1   7   7.0   7   0   J.Starks   14   44   3.1   9   0   Total   To	ATT   YDS   AVG   LG   TD   RUSHING   ATT   A	ATT   YDS   AVS   LG   TD   RUSHING   ATT   YDS   ATT   YDS	ATT   YDS   AVG   LG   TD   RUSHING   ATT   YDS   AVG   ATT   ST   ST   ATT   ATT	Note	Note					

<b>Kansas City Chiefs</b>			Reg	ular I	Defen	sive	Pla	ys				Spe	cial Te	eam	S			Misc	:	
	TKL	AST	СОМВ	SK	/ YDS	TFL	Q	IN	PD	FF	FR	TKL	AST	FF	FR	BL	TKL	AST	FF	FR
E.Berry	2	1	3	0	0	0	0	0	0	0	0	0	0	0	0	0	0	0	0	0
J.Belcher	2	0	2	0	0	1	0	0	0	0	0	0	0	0	0	0	0	0	0	0
B.Carr	2	0	2	1	4	0	0	0	0	1	0	0	0	0	0	0	0	0	0	0
J.Powe	2	0	2	0	0	0	0	0	0	0	0	0	0	0	0	0	0	0	0	0
Totals:	8	1	9	1	4	1	0	0	0	1	0	0	0	0	0	0	0	0	0	0

<b>Green Bay Packers</b>			R	egular	Defens	ive Pla	ays					Special Teams Misc								
	TKL	AST	СОМВ	SK	/ YDS	TFL	QН	IN	PD	FF	FR	TKL	AST	FF	FR	BL	TKL	AST	FF	FR
D.Smith	4	2	6	0.5	6	0	1	0	0	0	0	0	0	0	0	0	0	0	0	0
P.Lee	5	0	5	0	0	0	1	0	0	1	1	0	0	0	0	0	0	0	0	0
R.Francois	2	1	3	0	0	0	0	0	1	0	0	1	0	0	0	0	0	0	0	0
B.Ross	2	1	3	0	0	0	0	0	0	0	0	0	0	0	0	0	0	0	0	0
Totals:	13	4	17	0.5	6	0	2	0	1	1	1	1	0	0	0	0	0	0	0	0

Kansas City Chiefs vs Green Bay Packers at Lambeau Field First Quarter 9/1/2011 Play By Play KC wins toss, elects to Receive, and GB elects to defend the South goal. M.Crosby kicks 68 yards from GB 35 to KC -3. D.McCluster to KC 21 for 24 yards (R.Francois). Kansas City Chiefs at 15:00, (1st play from scrimmage 14:56) 1-10-KC 21 (14:56) M.Cassel pass incomplete deep middle to D.Bowe. Timeout #1 by KC at 14:49. 2-10-KC 21 (14:49) (Shotgun) M.Cassel pass short left to D.McCluster to KC 23 for 2 yards (C.Peprah). (14:15) (Shotgun) M.Cassel pass short middle to J.Charles to KC 35 for 12 yards (D.Bishop). P1 3-8-KC 23 (13:34) J.Charles right tackle to KC 40 for 5 yards (E.Walden). 1-10-KC 35 2-5-KC 40 (12:56) J.Charles left end to KC 39 for -1 yards (E.Walden). 3-6-KC 39 (12:19) (Shotgun) M.Cassel sacked at KC 35 for -4 yards (V.So'oto). 4-10-KC 35 (11:47) D.Colquitt punts 21 yards to GB 44, impetus ends at GB 37, Center-T.Gafford, downed by KC-T.Copper. Green Bay Packers at 11:35 1-10-GB 44 (11:35) R.Grant right end pushed ob at KC 33 for 23 yards (K.Lewis). R1 1-10-KC 33 (10:55) R.Grant right tackle to KC 29 for 4 yards (K.Gregg). 2-6-KC 29 (10:14) A.Rodgers pass incomplete deep right to C.West. PENALTY on KC-T.Hali, Defensive Offside, 5 yards, enforced at KC 29 - No Play. 2-1-KC 24 (10:10) R.Grant left tackle to KC 21 for 3 yards (K.Gregg; T.Jackson). R2 (9:27) R.Grant left end pushed ob at KC 20 for 1 yard (E.Berry). 1-10-KC 21 2-9-KC 20 (9:03) A.Rodgers pass incomplete short right to J.Kuhn (A.Studebaker). 3-9-KC 20 (8:56) (Shotgun) A.Rodgers pass short middle to T.Gurley to KC 8 for 12 yards (B.Carr). **P3** 1-8-KC 8 (8:14) A.Rodgers pass short right to T.Gurley to KC 8 for no gain (B.Flowers, E.Berry). 2-8-KC 8 (7:29) (Shotgun) A.Rodgers pass short middle to T.Crabtree for 8 yards, TOUCHDOWN. P4 M.Crosby extra point is GOOD, Center-B.Goode, Holder-T.Masthay. KC 0 GB 7, 8 plays, 56 yards, 1 penalty, 4:11 drive, 7:36 elapsed M.Crosby kicks 70 yards from GB 35 to KC -5. J.Arenas ran ob at KC 44 for 49 yards (M.Crosby). Kansas City Chiefs at 7:24, (1st play from scrimmage 7:17) 1-10-KC 44 (7:17) J.Charles left tackle to KC 45 for 1 yard (C.Wilson). 2-9-KC 45 (6:43) M.Cassel pass short right to D.Bowe to GB 45 for 10 yards (P.Lee). P2 1-10-GB 45 (6:09) M.Cassel pass incomplete short right to J.Urban [J.Wynn]. (6:03) M.Cassel right end ran ob at GB 38 for 7 yards (R.Francois). 2-10-GB 45 3-3-GB 38 (5:32) (Shotgun) M.Cassel pass short left to D.McCluster ran ob at GB 33 for 5 yards. **P**3 <u>1-10-GB 3</u>3 (5:08) M.Cassel pass short right to D.Bowe to GB 27 for 6 yards (P.Lee). (4:35) M.Cassel pass short right to T.Moeaki pushed ob at GB 21 for 6 yards (M.Jennings). 2-4-GB 27 P4 (4:09) J.Charles right end to GB 19 for 2 yards (V.So'oto). FUMBLES (V.So'oto), RECOVERED by GB-P.Lee at 1-10-GB 21 GB 15. P.Lee to GB 15 for no gain (B.Albert). Green Bay Packers at 4:00 1-10-GB 15 (4:00) J.Starks up the middle to GB 21 for 6 yards (G.Dorsey, K.Gregg). PENALTY on GB-R.Dominguez, Offensive Holding, 7 yards, enforced at GB 15 - No Play. (3:35) M.Flynn pass deep right to T.Gurley pushed ob at GB 33 for 25 yards (B.Flowers). 1-17-GB 8 Kansas City challenged the pass completion ruling, and the play was REVERSED. M.Flynn pass incomplete deep right to T.Gurley. 2-17-GB 8 (3:31) M.Flynn pass incomplete short middle to J.Starks (D.Johnson). 3-17-GB 8 (3:26) (Shotgun) M.Flynn Aborted. N.McDonald FUMBLES at GB -5, recovered by GB-M.Flynn at GB -7. M.Flynn tackled in End Zone, SAFETY (A.Bailey). KC 2 GB 7, Safety, 11:40 elapsed T.Masthay kicks 57 yards from GB 20 to KC 23. J.Arenas to KC 48 for 25 yards (J.Gordy). PENALTY on KC-A.Studebaker, Offensive Holding, 10 yards, enforced at KC 35. Kansas City Chiefs at 3:20, (1st play from scrimmage 3:10) 1-10-KC 25 (3:10) (Shotgun) M.Cassel pass short left to S.Breaston to KC 30 for 5 yards (D.House). 2-5-KC 30 (2:40) T.Jones right guard to KC 30 for no gain (C.Wilson). Timeout #2 by KC at 01:56. 3-5-KC 30 (1:56) (Shotgun) M.Cassel pass short right to D.Bowe pushed ob at KC 41 for 11 yards (J.Lattimore). PENALTY on KC-B.Richardson, Offensive Holding, 10 yards, enforced at KC 30 - No Play. 3-15-KC 20 (1:29) (Shotgun) M.Cassel pass short right to J.Charles to KC 26 for 6 yards (J.Lattimore; B.Ross). 4-9-KC 26 (:50) (Punt formation) D.Colquitt pass short right to T.Copper to KC 38 for 12 yards (C.Peprah). P5

PENALTY	on KC-L.Pop	pe, Illegal .	Forma	tion, 5	yards,	enfo	rced at KC	38 - No Pla	ау.			
END OF QUARTER	O OF QUARTER Time Firs						st Downs Efficiencies					
	Score	Poss	R	P	$\mathbf{X}$	T	3 Down	4 Down				
Kansas City Chiefs	2	10:09	0	5	0	5	2/4	1/1				
Green Ray Packers	7	4.51	2.	2	0	4	1/2	0/0				

(:06) T.Jones right end to KC 40 for 2 yards (D.Smith).

1-10-KC 38

Play By Play	Second Quarter	9/1/2011
Kansas City Chie	efs continued.	
1-15-KC 33	(15:00) M.Cassel pass short left to T.Moeaki pushed ob at KC 47 for 14 yards (R.Elmore). KC-T.Moeaki was injurduring the play. His return is Questionable.	red
2-1-KC 47	(14:19) M.Cassel pass short right to L.Pope pushed ob at GB 46 for 7 yards (J.Gordy).	P6
1-10-GB 46	(13:54) M.Cassel pass short left to T.Jones to GB 41 for 5 yards (D.Smith).	
2-5-GB 41	(13:18) (Shotgun) M.Cassel pass short right to D.Bowe to GB 41 for no gain (B.Underwood).	
3-5-GB 41	(12:40) (Shotgun) M.Cassel pass deep middle to D.Bowe to GB 12 for 29 yards (P.Lee). FUMBLES (P.Lee), ball of bounds at GB 12.	out P7
1-10-GB 12	(12:07) T.Jones left end to GB 10 for 2 yards (EL.Joseph; B.Underwood).	
2-8-GB 10	(11:31) (Shotgun) M.Cassel pass short right to D.McCluster for 10 yards, TOUCHDOWN.	P8
	R.Succop extra point is GOOD, Center-T.Gafford, Holder-D.Colquitt.	
	KC 9 GB 7, 11 plays, 75 yards, 6:55 drive, 3:35 elapsed	
R.Succop kicks of	onside 14 yards from KC 35 to KC 49. M.Jennings (didn't try to advance) to KC 49 for no gain (L.McClain).	
Green Bay Pack	ers at 11:25, (1st play from scrimmage 11:23)	
1-10-KC 49	(11:23) J.Starks right end pushed ob at KC 48 for 1 yard (D.Johnson).	
2-9-KC 48	(10:48) M.Flynn pass short left to D.Williams pushed ob at KC 42 for 6 yards (E.Berry).	
3-3-KC 42	(10:19) (Shotgun) M.Flynn pass incomplete deep middle to D.Williams (E.Berry).	
	PENALTY on KC-E.Berry, Unnecessary Roughness, 15 yards, enforced at KC 42 - No Play.	<i>X5</i>
1-10-KC 27	(10:15) A.Green left tackle to KC 25 for 2 yards (J.Powe).	
2-8-KC 25	(9:38) M.Flynn pass incomplete short right to D.Williams.	
3-8-KC 25	(9:38) (Shotgun) PENALTY on GB-N.McDonald, False Start, 5 yards, enforced at KC 25 - No Play.	
3-13-KC 30	(9:33) (Shotgun) M.Flynn pass short middle intended for T.Gurley INTERCEPTED by B.Flowers at KC 17.	
	B.Flowers to KC 18 for 1 yard (T.Gurley).	
Kansas City Chi	PENALTY on GB-T.Gurley, Horse Collar Tackle, 15 yards, enforced at KC 18.	
1-10-KC 33	(9:24) M.Cassel pass short right to D.Bowe to KC 45 for 12 yards (A.Bratton; J.Gordy).	P9
1-10-KC 45	(8:50) M.Cassel sacked at KC 38 for -7 yards (H.Green).	17
2-17-KC 38	(8:06) D.McCluster up the middle to KC 47 for 9 yards (J.Lattimore; EL.Joseph).	
3-8-KC 47	(7:25) (Shotgun) T.Palko pass incomplete short right to L.Pope.	
4-8-KC 47	(7:21) D.Colquitt punts 43 yards to GB 10, Center-T.Gafford. K.Taylor ran ob at GB 18 for 8 yards (T.Gafford).	
Green Bay Pack		
1-10-GB 18	(7:12) A.Green right tackle to GB 16 for -2 yards (J.Belcher).	
2-12-GB 16	(6:40) A.Green left guard to GB 15 for -1 yards (J.Houston).	
3-13-GB 15	(5:58) (Shotgun) M.Flynn pass incomplete short left to K.Taylor.	
4-13-GB 15	(5:55) T.Masthay punts 43 yards to KC 42, Center-B.Goode, downed by GB.	
Kansas City Chi		
1-10-KC 42	(5:47) J.Charles left end to KC 42 for no gain (B.Jones).	
2-10-KC 42	(5:15) T.Palko sacked at KC 30 for -12 yards (sack split by V.So'oto and D.Smith).	
3-22-KC 30	(4:39) (Shotgun) T.Palko pass incomplete short middle to L.Pope (R.François).	
4-22-KC 30	(4:35) D.Colquitt punts 23 yards to GB 47, Center-T.Gafford, downed by KC.	
Green Bay Pack		
1-10-GB 47	(4:29) M.Flynn left end to KC 46 for 7 yards (D.Williams).	
2-3-KC 46	(3:49) A.Green left end to KC 43 for 3 yards (J.Belcher).	R6
1-10-KC 43	(2:46) M.Flynn sacked at 50 for -7 yards (B.Carr). FUMBLES (B.Carr), RECOVERED by KC-T.Hali at KC 47.	
	T.Hali to KC 47 for no gain (Q.Johnson).	
Kansas City Chi		
1-10-KC 47	(2:39) T.Jones right end to GB 48 for 5 yards (D.Smith, R.Elmore).	
2-5-GB 48	(2:08) T.Jones left end to GB 45 for 3 yards (B.Ross).	
Two-Minute War		D10
3-2-GB 45	(2:00) T.Jones left guard to GB 42 for 3 yards (P.Lee).	R10
1-10-GB 42	(1:30) D.McCluster right end to GB 36 for 6 yards (P.Lee).	D1.1
2-4-GB 36	(1:05) (No Huddle, Shotgun) T.Palko pass short left to J.Urban pushed ob at GB 23 for 13 yards (B.Ross).	P11
1-10-GB 23	(1:00) (Shotgun) T.Palko pass incomplete deep left to D.Bowe [P.Lee].	D10
2-10-GB 23	(:55) (Shotgun) T.Palko pass short right to D.McCluster pushed ob at GB 11 for 12 yards (D.Smith).	P12
1-10-GB 11	(:48) (Shotgun) T.Palko pass incomplete short right to J.Urban.	
2-10-GB 11	(:43) D.McCluster left tackle to GB 9 for 2 yards (D.Smith, R.Francois).	
2.0 CB 0	Timeout #3 by KC at 00:38.	
3-8-GB 9	(:38) (Shotgun) T.Palko pass short middle to C.Slate to GB 2 for 7 yards (R.Francois, D.Smith).	D12
4-1-GB 2	(:18) (No Huddle) T.Palko pass short right to D.Bowe for 2 yards, TOUCHDOWN.  The Replay Assistant challenged the pass completion ruling, and the play was Upheld.  R.Succop extra point is GOOD, Center-T.Gafford, Holder-D.Colquitt.	P13
	KC 16 CR 7 11 plays 53 yards 2:25 drive 14:46 elansed	

# KC 16 GB 7, 11 plays, 53 yards, 2:25 drive, 14:46 elapsed

R.Succop kicks 65 yards from KC 35 to end zone, Touchback.

### **Green Bay Packers at 0:14**

1-10-GB 20 (:14) A.Green left guard to GB 25 for 5 yards (J.Powe).

END OF QUARTER		Time	e First Downs				<b>Efficiencies</b>			
	Score	Poss	R	P	X	T	3 Down	4 Down		
Kansas City Chiefs	16	9:30	1	7	0	8	2/5	1/1		
<b>Green Bay Packers</b>	7	5:30	1	0	1	2	0/2	0/0		

Play By Play Third Quarter 9/1/2011

GB elects to Receive, and KC elects to defend the South goal.

R.Succop kicks 71 yards from KC 35 to GB -6. S.Smithson to GB 18 for 24 yards (L.McClain).

#### Green Bay Packers at 15:00, (1st play from scrimmage 14:55)

- 1-10-GB 18 (14:55) (Shotgun) M.Flynn pass short middle to D.Williams to GB 24 for 6 yards (K.Lewis).
- 2-4-GB 24 (14:21) D.Nance right end to GB 26 for 2 yards (K.Gregg).
- 3-2-GB 26 (13:36) (Shotgun) M.Flynn pass incomplete short right to D.Nance.
- 4-2-GB 26 (13:19) T.Masthay punts 51 yards to KC 23, Center-B.Goode. J.Arenas to KC 31 for 8 yards (B.Saine; D.Nance).

#### Kansas City Chiefs at 13:19

- 1-10-KC 31 (13:19) J.Charles left end to KC 30 for -1 yards (J.Lattimore).
- 2-11-KC 30 (12:44) T.Palko pass incomplete short left to D.Bowe.
- 3-11-KC 30 (12:41) (Shotgun) T.Palko pass deep right to D.Bowe to KC 48 for 18 yards (B.Underwood) [EL.Joseph].
- 1-10-KC 48 (12:02) (Shotgun) L.McClain right guard to GB 46 for 6 yards (J.Ross, H.Green).
- 2-4-GB 46 (11:27) J.Charles left end to GB 36 for 10 yards (C.Jackson; M.Jennings).
- 1-10-GB 36 (10:53) T.Jones up the middle to GB 32 for 4 yards (R.Elmore; EL.Joseph).
- 2-6-GB 32 (10:15) D.McCluster right end pushed ob at GB 23 for 9 yards (C.Jackson). R16
- <u>1-10-GB 23</u> (9:49) T.Jones left tackle to GB 22 for 1 yard (E.Joseph).
- 2-9-GB 22 (9:11) J.Charles left end to GB 15 for 7 yards (B.Ross). FUMBLES (B.Ross), RECOVERED by GB-P.Lee at GB 7. P.Lee to KC 26 for 67 yards (D.Bowe).

#### **Green Bay Packers at 8:55**

- 1-10-KC 26 (8:55) M.Flynn pass incomplete short right to T.Gurley (B.Flowers).
- 2-10-KC 26 (8:50) D.Nance right end to KC 25 for 1 yard (D.Johnson; T.Jackson).
- 3-9-KC 25 (8:07) (Shotgun) M.Flynn pass incomplete short left to C.West.
- 4-9-KC 25 (8:03) M.Crosby 43 yard field goal is GOOD, Center-B.Goode, Holder-T.Masthay.

#### KC 16 GB 10, 4 plays, 1 yards, 0:57 drive, 7:02 elapsed

M.Crosby kicks 65 yards from GB 35 to KC 0. D.McCluster to KC 18 for 18 yards (A.Bratton).

### Kansas City Chiefs at 7:58, (1st play from scrimmage 7:54)

1-10-KC 18 (7:54) T.Palko FUMBLES (Aborted) at KC 14, RECOVERED by GB-C.Jackson at KC 14. C.Jackson to KC 14 for no gain (D.McCluster).

### Green Bay Packers at 7:47

- 1-10-KC 14 (7:47) G.Harrell pass short right to T.Crabtree to KC 9 for 5 yards (D.Johnson).
- 2-5-KC 9 (7:12) D.Nance right guard to KC 7 for 2 yards (J.Belcher).
- 3-3-KC 7 (6:26) (Shotgun) G.Harrell sacked at KC 14 for -7 yards. FUMBLES, and recovers at KC 14. G.Harrell to KC 14 for no gain (T.Hali).

Timeout #1 by KC at 05:52.

4-10-KC 14 (5:52) M.Crosby 32 yard field goal is GOOD, Center-B.Goode, Holder-T.Masthay.

### KC 16 GB 13, 4 plays, 0 yards, 1:59 drive, 9:12 elapsed

M.Crosby kicks 66 yards from GB 35 to KC -1. J.Arenas to KC 27 for 28 yards (J.Hoese).

#### Kansas City Chiefs at 5:48, (1st play from scrimmage 5:43)

- 1-10-KC 27 (5:43) D.McCluster left end to KC 28 for 1 yard (E.Joseph).
- 2-9-KC 28 (5:06) T.Palko pass short middle to S.Breaston to KC 32 for 4 yards (R.Elmore).
- 3-5-KC 32 (4:28) (Shotgun) T.Palko pass short right intended for D.McCluster INTERCEPTED by V.So'oto [E.Joseph] at KC 33. V.So'oto for 33 yards, TOUCHDOWN.

### Green Bay Packers at 4:20

2-8-KC 33

M.Crosby extra point is GOOD, Center-B.Goode, Holder-T.Masthay.

#### KC 16 GB 20, 0 plays, 33 yards, 0:00 drive, 10:40 elapsed

R17

R18

M.Crosby kicks 70 yards from GB 35 to KC -5. Q.Lawrence to KC 21 for 26 yards (B.Ross).

#### Kansas City Chiefs at 4:20, (1st play from scrimmage 4:15)

- 1-10-KC 21 (4:15) T.Jones right guard to KC 21 for no gain (C.Donaldson).
- 2-10-KC 21 (3:40) (Shotgun) T.Palko pass short right to J.Urban ran ob at KC 30 for 9 yards (J.Kuhn).
- 3-1-KC 30 (3:33) (No Huddle) T.Palko up the middle to KC 31 for 1 yard (E.Joseph).

1-10-KC 31 (2:57) T.Jones left tackle to KC 33 for 2 yards (EL.Joseph).

- 3-1-KC 40 (1:41) L.McClain up the middle to KC 42 for 2 yards (EL.Joseph; J.Ross).
- 1-10-KC 42 (:55) PENALTY on KC-T.Palko, Delay of Game, 5 yards, enforced at KC 42 No Play.

(2:15) T.Palko pass short left to S.Breaston to KC 40 for 7 yards (B.Ross).

1-15-KC 37 (:42) (Shotgun) T.Palko pass short middle to D.McCluster to KC 44 for 7 yards (C.Jackson).

END OF QUARTER		Time First Downs					Efficiencies				
	Score	Poss	R	P	X	T	3 Down	4 Down			
Kansas City Chiefs	16	10:23	4	1	0	5	3/4	0/0			
<b>Green Bay Packers</b>	20	4:37	0	0	0	0	0/3	0/0			

Play By Play Fourth Quarter 9/1/2011

ixansas City Cincis continuct	Kansas	City	Chiefs	continue	d.
-------------------------------	--------	------	--------	----------	----

-	
2-8-KC 44	(15:00) T.Palko pass short right to D.McCluster to KC 47 for 3 yards (P.Lee).

- 3-5-KC 47 (14:24) (Shotgun) T.Palko sacked at KC 47 for 0 yards (sack split by M.Jennings and E.Joseph).
- 4-5-KC 47 (13:48) D.Colquitt punts 37 yards to GB 16, Center-T.Gafford. S.Smithson MUFFS catch, RECOVERED by KC-C.Greenwood at GB 16. C.Greenwood to GB 16 for no gain (S.Smithson).

#### Kansas City Chiefs at 13:37

- 1-10-GB 16 (13:37) J.Charles left end to GB 20 for -4 yards (J.Lattimore).
- 2-14-GB 20 (12:57) (Shotgun) T.Palko pass short right to T.Copper to GB 18 for 2 yards (A.Bratton).
- 3-12-GB 18 (12:15) (Shotgun) L.McClain left tackle to GB 13 for 5 yards (E.Joseph).
- 4-7-GB 13 (11:32) R.Succop 31 yard field goal is GOOD, Center-T.Gafford, Holder-D.Colquitt.

#### KC 19 GB 20, 4 plays, 3 yards, 2:08 drive, 3:31 elapsed

R.Succop kicks 74 yards from KC 35 to GB -9. S.Smithson, Touchback.

#### Green Bay Packers at 11:29

- 1-10-GB 20 (11:29) G.Harrell pass short right to J.Hoese pushed ob at GB 28 for 8 yards (S.Piscitelli).
- 2-2-GB 28 (11:08) D.Nance left guard to GB 40 for 12 yards (J.McGraw; B.Carr).

R7

P20

P21

R8

P22

R23

- 1-10-GB 40 (10:29) G.Harrell FUMBLES (Aborted) at GB 32, and recovers at GB 32. G.Harrell to GB 32 for no gain (L.Belcher).
- 2-18-GB 32 (9:53) (Shotgun) G.Harrell pass short left to A.Quarless to GB 40 for 8 yards (C.Sheffield).
- 3-10-GB 40 (9:10) (Shotgun) G.Harrell pass incomplete short right to D.Borel [A.Bailey].
- 4-10-GB 40 (9:05) T.Masthay punts 46 yards to KC 14, Center-B.Goode, downed by GB.

#### Kansas City Chiefs at 8:57

- 1-10-KC 14 (8:57) T.Jones left guard to KC 16 for 2 yards (C.Jackson; E.Joseph).
- 2-8-KC 16 (8:23) (Shotgun) T.Palko pass short left to D.Bowe to KC 24 for 8 yards (B.Ross) [J.Gordy].
- 1-10-KC 24 (7:27) T.Palko pass short left to J.Urban to KC 38 for 14 yards (M.Jennings).
- <u>1-10-KC 38</u> (6:56) T.Jones right end to KC 43 for 5 yards (E.Joseph).
- 2-5-KC 43 (6:17) T.Palko pass short left to A.Becht to GB 42 for 15 yards (M.Jennings; A.Bratton).
- 1-10-GB 42 (5:35) J.Battle right end to GB 35 for 7 yards (EL.Joseph, C.Jackson).
- 2-3-GB 35 (5:04) T.Jones right end pushed ob at GB 35 for no gain (P.Lee).
- 3-3-GB 35 (4:44) (Shotgun) T.Palko pass short right intended for C.Slate INTERCEPTED by C.Jackson (A.Bratton) at GB 23. C.Jackson to GB 23 for no gain (D.McCluster).

#### Green Bay Packers at 4:37

- 1-10-GB 23 (4:37) B.Saine up the middle to GB 27 for 4 yards (B.Bair).
- 2-6-GB 27 (3:54) B.Saine up the middle to GB 33 for 6 yards (D.Williams).
- 1-10-GB 33 (3:11) B.Saine right tackle to GB 37 for 4 yards (T.Jackson).
- 2-6-GB 37 (2:27) B.Saine left tackle to GB 40 for 3 yards (B.Bair).

Timeout #2 by KC at 02:20.

- 3-3-GB 40 (2:20) G.Harrell pass incomplete short right to D.Williams (D.Williams).
- 4-3-GB 40 (2:14) T.Masthay punts 46 yards to KC 14, Center-B.Goode. D.McCluster to KC 14 for no gain (Q.Johnson). Ball tipped by KC 55 Sheffield

### Kansas City Chiefs at 2:03

1-10-KC 14 (2:03) D.McCluster up the middle ran ob at KC 24 for 10 yards (M.Jennings).

PENALTY on KC-C.Slate, Offensive Holding, 7 yards, enforced at KC 14 - No Play.

Penalty on KC-J.Asamoah, Offensive Holding, declined.

#### Two-Minute Warning

- 1-17-KC 7 (1:57) (Shotgun) T.Palko pass incomplete deep middle to T.Copper.
- 2-17-KC 7 (1:51) (Shotgun) T.Palko pass incomplete deep middle to T.Copper (P.Lee).
- 3-17-KC 7 (1:45) (Shotgun) T.Palko right end ran ob at KC 15 for 8 yards (P.Lee).
- 4-9-KC 15 (1:38) T.Palko pass deep middle to K.Colbert to KC 32 for 17 yards (P.Lee).
- 1-10-KC 32 (1:11) (No Huddle, Shotgun) T.Palko pass short left to J.Urban pushed ob at KC 40 for 8 yards (B.Ross).
- 2-2-KC 40 (1:05) (Shotgun) T.Palko right end to GB 38 for 22 yards (A.Bratton).

PENALTY on KC-J.Asamoah, Offensive Holding, 10 yards, enforced at KC 40 - No Play.

- 2-12-KC 30 (:53) (Shotgun) T.Palko pass short middle to J.Urban to KC 39 for 9 yards (E.Joseph).
- 3-3-KC 39 (:32) (No Huddle, Shotgun) T.Palko up the middle to GB 46 for 15 yards (J.Gordy).
- 1-10-GB 46 (:14) (No Huddle) T.Palko spiked the ball to stop the clock.
- 2-10-GB 46 (:13) T.Palko pass incomplete deep left to J.Urban.
- 3-10-GB 46 (:07) (Shotgun) T.Palko pass short middle to C.Slate to GB 38 for 8 yards (E.Joseph).

Timeout #3 by KC at 00:03.

4-2-GB 38 (:03) R.Succop 56 yard field goal is No Good, Wide Left, Center-T.Gafford, Holder-D.Colquitt.

END OF QUARTER		Time	F	irst Do		<b>Efficiencies</b>				
	Score	Poss	R	P	X	T	3 Down	4 Down		
Kansas City Chiefs	19	9:54	1	4	0	5	1/6	1/1		
<b>Green Bay Packers</b>	20	5:06	2	0	0	2	0/2	0/0		

# **Miscellaneous Statistics Report**

### **Kansas City Chiefs vs Green Bay Packers** 9/1/2011 at Lambeau Field

# **Ten Longest Plays for Kansas City Chiefs**

Yards (	Qtr	Play Start	Play Description
29	2	3-5-GB 41	(12:40) (Shotgun) M.Cassel pass deep middle to D.Bowe to GB 12 for 29 yards (P.Lee). FUMBLES (P.Lee), ball out of bounds at GB 12.
18	3	3-11-KC 30	(12:41) (Shotgun) T.Palko pass deep right to D.Bowe to KC 48 for 18 yards (B.Underwood) [EL.Joseph].
17	4	4-9-KC 15	(1:38) T.Palko pass deep middle to K.Colbert to KC 32 for 17 yards (P.Lee).
15	4	2-5-KC 43	(6:17) T.Palko pass short left to A.Becht to GB 42 for 15 yards (M.Jennings; A.Bratton).
15	4	3-3-KC 39	(:32) (No Huddle, Shotgun) T.Palko up the middle to GB 46 for 15 yards (J.Gordy).
14	2	1-15-KC 33	(15:00) M.Cassel pass short left to T.Moeaki pushed ob at KC 47 for 14 yards (R.Elmore). KC-T.Moeaki was injured during the play. His return is Questionable.
14	4	1-10-KC 24	(7:27) T.Palko pass short left to J.Urban to KC 38 for 14 yards (M.Jennings).
13	2	2-4-GB 36	(1:05) (No Huddle, Shotgun) T.Palko pass short left to J.Urban pushed ob at GB 23 for 13 yards (B.Ross).
12	1	3-8-KC 23	(14:15) (Shotgun) M.Cassel pass short middle to J.Charles to KC 35 for 12 yards (D.Bishop).
12	1	4-9-KC 26	(:50) (Punt formation) D.Colquitt pass short right to T.Copper to KC 38 for 12 yards (C.Peprah).

### **Ten Longest Plays for Green Bay Packers**

**Touchdown Scoring Information** 

Yards Q	tr	Play Start	Play Description
23	1	1-10-GB 44	(11:35) R.Grant right end pushed ob at KC 33 for 23 yards (K.Lewis).
12	1	3-9-KC 20	(8:56) (Shotgun) A.Rodgers pass short middle to T.Gurley to KC 8 for 12 yards (B.Carr).
12	4	2-2-GB 28	(11:08) D.Nance left guard to GB 40 for 12 yards (J.McGraw; B.Carr).
8	1	2-8-KC 8	(7:29) (Shotgun) A.Rodgers pass short middle to T.Crabtree for 8 yards, TOUCHDOWN.
8	4	1-10-GB 20	(11:29) G.Harrell pass short right to J.Hoese pushed ob at GB 28 for 8 yards (S.Piscitelli).
8	4	2-18-GB 32	(9:53) (Shotgun) G.Harrell pass short left to A.Quarless to GB 40 for 8 yards (C.Sheffield).
7	2	1-10-GB 47	(4:29) M.Flynn left end to KC 46 for 7 yards (D.Williams).
6	2	2-9-KC 48	(10:48) M.Flynn pass short left to D.Williams pushed ob at KC 42 for 6 yards (E.Berry).
6	3	1-10-GB 18	(14:55) (Shotgun) M.Flynn pass short middle to D.Williams to GB 24 for 6 yards (K.Lewis).
6	4	2-6-GB 27	(3:54) B.Saine up the middle to GB 33 for 6 yards (D.Williams).

VISITOR:	Kansas City Chiefs					2		0		0					
HOME:	Green Bay Packers					1		1		0					
Player Scor Club Playe	ing Information er	TD F	Rush TD	Rec TD	KO I	Punt TD		Fum TD	Misc TD	FG		2Pt Rush		Sfty Po	ints
			שו	טו	טו	טו	TD	שו	טו			Rusii	Rec		
KC D.Mc0	Cluster	0	0	1	0	0	0	0	0	0	0	0	0	0	6
KC D.McC		0 0		1 1	0					0 0			0	0 0	6 6

Offense Defense Special Teams

Large	est Lead	9		7		(	6	4				9		7	
		Visitor	Hon	ne		Visito	r	Home			Vis	itor	Hom	е	
Poss	session Detail	First Half			Second Half					Game					
GB	V.So'oto	0	0	0	0	0	1	0	0	0	0	0	0	0	6
GB	T.Crabtree	0	0	1	0	0	0	0	0	0	0	0	0	0	6
GB	M.Crosby	0	0	0	0	0	0	0	0	2	2	0	0	0	8
KC	A.Bailey	0	0	0	0	0	0	0	0	0	0	0	0	1	2
KC	R.Succop	0	0	0	0	0	0	0	0	1	2	0	0	0	5

	Visitor	Home	Visitor	Home	Visitor	Home
Largest Lead	9	7	6	4	9	7
Drives Leading	3	1	3	2	6	3
Time of Possession Leading	5:55	0:40	6:03	5:06	11:58	5:46
Largest Deficit	-7	-9	-4	-6	-7	-9
Drives Trailing	2	4	4	3	6	7
Time of Possession Trailing	10:19	5:30	14:14	4:37	24:33	10:07
Times Score Tied Up		0		0		0
Lead Changes		2		1		3