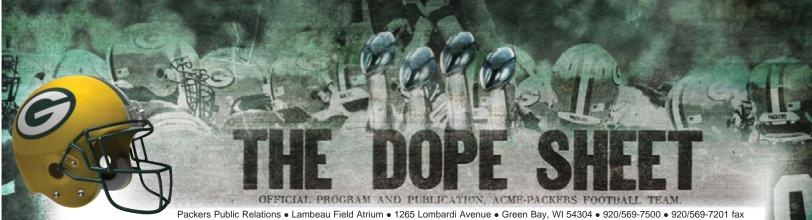


PACKERS WEEKLY MEDIA INFORMATION PACKET

GREEN BAY PACKERS VS DENVER BRONCOS SUNDAY, OCTOBER 2, 2011 @ 3:15 PM CST · LAMBEAU FIELD



Jason Wahlers, Aaron Popkey, Sarah Quick, Tom Fanning, Jonathan Butnick

VOL. XIII; NO. 11

GREEN BAY, SEPT. 27, 2011

WEEK 4

DENVER (1-2) AT GREEN BAY (3-0) Sunday, Oct. 2 • Lambeau Field • 3:15 p.m. CDT

PACKERS HOST BRONCOS FOR THE FIRST TIME SINCE 2003

The Packers return home after a two-game road trip to host the Denver Broncos at Lambeau Field, the first meeting between the clubs in Green Bay since 2003.

► For only the ninth time in the past 50 seasons, the Packers are off to a 3-0 start, one of only three teams in the league with an undefeated record through Week 3. It is just the second 3-0 start for Green Bay



in the past 10 seasons, with the other coming in 2007, and only the ninth in the past 50 seasons.

- Green Bay is coming off back-to-back road wins at Carolina and Chicago, which brought the Packers' mark in September road games under Head Coach **Mike McCarthy** to 8-2 (.800). That winning percentage ranks No. 1 in the league since 2006.
- Including playoffs, the Packers enter Sunday's contest on a nine-game winning streak, the team's longest since a nine-game streak in 1996-97.
- The Packers topped the Bears, 27-17, on Sunday afternoon at Soldier Field, the team's 15th win in the last 20 meetings between the teams in Chicago. Green Bay's three-game winning streak against the Bears is its longest since 2002-03.
- This Sunday's game against the Broncos is the lone scheduled 3:15 p.m. contest at Lambeau Field this season, although three noon games later this season are eligible to be moved under the NFL's flexible scheduling.
- Green Bay is undefeated in the series with Denver in games played in Wisconsin (4-0-1). This will be the fourth meeting between the clubs at Lambeau Field (1993, 1996, 2003).
- The game against the Broncos in 2003 is a memorable one in Packers history. Even though Green Bay had a comfortable lead in the game, it looked as though the Packers would miss out on a postseason berth despite a 4-0 December record.
- But at the two-minute warning, Lambeau Field broke into frenzied elation with news from more than 2,000 miles away that the Arizona Cardinals had completed an amazing last-second comeback to beat the Minnesota Vikings and give Green Bay the NFC North title.

HOME SWEET HOME

Sunday's contest at Lambeau Field will be the first one in front of the home crowd since the Packers opened the season against the Saints on Thursday, Sept. 8.

- Green Bay has won six straight contests at Lambeau Field and 12 of its last 13 at home.
- The Packers' 12-1 home mark since Week 10 of 2009 ranks No. 2 in the NFL over that span behind only New England (12-0).
- Green Bay has a 27-8 (.771) record in its last 35 regular-season games at Lambeau Field, a record that ranks No. 3 in the NFL and No. 1 in the NFC over that span.
- ► The Packers will be looking to extend their regular-season home winning streak to seven games on Sunday, which would be the longest home streak of Head Coach **Mike McCarthy's** tenure. It would also be the longest streak since Green Bay posted an 11-game winning streak at Lambeau from 2001-02.

WITH THE CALL

The Packers make their first of two appearances this season on CBS. The network will air the contest to a regional audience.



CBS

- Play-by-play man Jim Nantz and color analyst Phil Simms will have the call from the broadcast booth.
- Milwaukee's WTMJ (620 AM), airing Green Bay games since 1929, heads up the 52-station Packers Radio Network, with Wayne Larrivee (play-by-play) and two-time Packers Pro Bowler Larry McCarren (color) calling the action. The duo enters its 13th season of broadcasts together across the Packers Radio Network, which covers 43 markets in five states.
- Compass Media Networks will broadcast the game to a national audience with Matt Smith (play-by-play) and Tony Hill (color) calling the action.
- ► The broadcast is also available on Sirius Satellite Radio (Channel 91, WTMJ feed) as part of the network's NFL Sunday Drive.
- ▶ DIRECTV subscribers can watch the game in HD on Channel 715.

	PRESEASON		
Date	Opponent	Time	TV
Sat., Aug. 13	at Cleveland Browns	L, 17 - 27	(57,077)
Fri., Aug. 19	ARIZONA CARDINALS (Gold Pkg.) .	W, 28-20	(67,688)
	(Midwest Shrine Game)		
Fri., Aug. 26	at Indianapolis Colts	W, 24-21	(65,285)
Thu., Sept. 1	KANSAS CITY CHIEFS	W, 20-19	(67,555)
	(Bishop's Charities Game)		
	REGULAR SEASON		
Date	Opponent		TV
Thu., Sept. 8	NEW ORLEANS SAINTS	W, 42-34	(70,555)
Sun., Sept. 18	at Carolina Panthers	W, 30-23	(73,167)
Sun., Sept. 25	at Chicago Bears	W, 27-17	(62,339)
Sun., Oct. 2	DENVER BRONCOS (Gold Pkg.)	. 3:15 p.m.	CBS
Sun., Oct. 9	at Atlanta Falcons	. 7:20 p.m.	NBC
Sun., Oct. 16	ST. LOUIS RAMS	12 noon	FOX
Sun., Oct. 23	at Minnesota Vikings	. 3:15 p.m.	FOX
Sun., Oct. 30	Open Date		
Sun., Nov. 6	at San Diego Chargers		FOX
Mon., Nov. 14	MINNESOTA VIKINGS	. 7:30 p.m.	ESPN
Sun., Nov. 20	TAMPA BAY BUCCANEERS (Gold Pkg.)	*12 noon	FOX
Thu., Nov. 24	at Detroit Lions	11:30 a.m.	FOX
Sun., Dec. 4	at New York Giants	*3:15 p.m.	FOX

OAKLAND RAIDERS *12 noon

*-Start time and broadcast may shift due to NFL flexible scheduling

NFL POSTSEASON DATES

Jan. 7-8	AFC and NFC Wild Card Playoffs
Jan. 14-15	AFC and NFC Divisional Playoffs
Jan. 22	AFC and NFC Championship Games
Jan. 29	AFC-NFC Pro Bowl at Aloha Stadium, Honolulu
Feb. 5Super Bowl	XLVI at Lucas Oil Stadium, Indianapolis, Indiana



Sun., Dec. 11

FAST START BODES WELL

For just the ninth time in the past 50 seasons, the Packers are off to a 3-0 start.

- It marks the second time Green Bay has posted a 3-0 start under Head Coach Mike McCarthy, with the other one coming in 2007. Those are the only two 3-0 starts by the Packers over the past 10 seasons.
- With the win over Carolina in Week 2, Green Bay became the only team in the NFL to register four 2-0 starts in the past five seasons.
- Since the NFL went to a 12-team playoff format in 1990, 75.9 percent (of teams (82-of-108) that started the season 3-0 advanced to the postseason, according to the Elias Sports Bureau.
- Those fast starts have benefited the Packers, with all eight of the previous 3-0 teams over the past 50 seasons advancing to the postseason:

<u>Season</u>	Final Record/Season Result
2007	13-3, lost in NFC Championship
2001	12-4, lost in NFC Divisional Playoff
1998	11-5, lost in NFC Wild Card Playoff
1996	13-3, won Super Bowl XXXI
1982	5-3-1, lost in NFC Second-Round Playoff
1966	12-2, won Super Bowl I
1965	10-3-1, won NFL Championship
1962	13-1, won NFL Championship

FIRING ON ALL CYLINDERS

Just three games into the 2011 campaign, QB **Aaron Rodgers** already seems well on his way to another prolific season.

- Rodgers ranks No. 1 in the NFL with a 120.9 passer rating, having connected on 74-of-103 passes for 917 yards and eight TDs with just one interception.
- ► His passing yardage total ranks No. 2 in franchise history through the first three games of the season:

Player	Passing Yards
1. Brett Favre, 1999	925
2. Aaron Rodgers, 2011	917
3t. Lynn Dickey, 1983	911
3t. Brett Favre, 2002	911
3t. Brett Favre, 2002	911

- Rodgers' previous best yardage total through his first three games of a season came during his first season as a starter, when he registered 796 passing yards in 2008.
- Rodgers became the first QB in team history to throw for 300-plus yards in each of the first two games of a season.
- Including playoffs, Rodgers has posted nine games with 300 yards passing/three TDs/zero INTs since taking over as the starter in 2008, more than any other quarterback in the league over that span.
- Including the postseason, he has connected on 311-of-441 passes (70.5 percent) for 3,922 yards, 33 TDs and just five INTs for a 118.1 passer rating over his past 14 games.
- ► The opening contest of the season against the Saints saw Rodgers come through with another 300-yard, three-TD effort, as he led the Packers to a 42-34 victory over New Orleans.
- Rodgers' 312 passing yards vs. New Orleans were the third most by a Packers QB in a season opener, trailing only the 333 posted by Lynn Dickey (at Houston, Sept. 4, 1983) and Brett Favre (vs. Oakland, Sept. 12, 1999).

SHUT IT DOWN

After leading the league in run defense in 2009 for the first time in franchise history, the Packers fell back to the middle of the pack last season. Three games into the 2011 campaign, Green Bay's defense has returned to its stingy ways when it comes to stopping the run.

DOPE SHEET

Through Week 3, the Packers rank **No. 1 in the NFL** in run defense:

3. San Francisco62.74. Minnesota67.3	Team 1. Green Bay 2. Dallas	Rushing Yards Per Game 55.0 61.3
E lookoopvillo 027		0E.II

A look at the fewest rushing yards allowed by Green Bay through the first three games of the season (since 1933):

<u>Season</u>	Rushing Yards Allowed
1. 1996	151
2t. 1998	163
2t. 2001	163
4. 2011	165

- At Chicago this past Sunday, the Packers gave up just 13 yards on the ground on 12 attempts (1.1 avg.). That was tied for the fourthfewest rushing yards allowed in franchise history and was the fewest since giving up 13 yards vs. Carolina on Dec. 12, 1999.
- Green Bay's run defense has been especially strong on first down, ranking No. 1 in the NFL with a 2.3-yard average (62 yards on 27 attempts).
- ► In 2009, the Packers led the league in run defense for the first time in franchise annals, allowing a franchise-record low 83.3 yards per game. Last season, Green Bay ranked No. 18 against the run (114.9).
- Since Dom Capers took over as Green Bay's defensive coordinator in 2009, the Packers rank No. 5 in the league in run defense over that span at 95.3 yards per game.
- ►Over that 35-game span, the Packers have allowed a 100-yard rusher just five times. Green Bay has not allowed a RB to top the 100-yard mark in the last eight regular-season contests.

STAT OF THE WEEK

- On Sunday at Chicago, QB Aaron Rodgers made his 50th career start, and also etched his name in the NFL record book.
- Rodgers completed 28-of-38 passes for 297 yards and three TDs with one INT against the Bears, giving him a 111.4 passer rating.
- That was his 28th game with a 100-plus passer rating in 50 starts, setting the NFL record for quarterbacks whose careers started since 1970, according to the Elias Sports Bureau. It topped the previous mark of 27 held by Cowboys QB Tony Romo.
- Over the past 14 games (including playoffs), Rodgers has posted a 100-plus passer rating in 11 of those contests.
- Rodgers has posted a 100-plus rating in each of the first three games this season, a first in his four seasons as a starter. His longest streak of 100-plus passer rating games at any point in a season was five straight in 2009 (Weeks 3-4, 6-8).
- The last time a Packers quarterback registered a 100-plus passer rating in each of the first three games of a season came in 1996 when Brett Favre accomplished the feat.
- Rodgers joins Lions QB Matthew Stafford as the only NFL signal callers to post a 100-plus rating in each game this season.
- The Packers have a 22-6 record (.786) when Rodgers posts a 100-plus passer rating.

THE DOPE SHEET

BRONCOS AT PACKERS – WEEK 4

PLENTY OF POINTS ON THE BOARD

Three weeks into the season, the Packers are off to one of their most prolific scoring starts in franchise history.

► A look at where Green Bay's point total through Week 3 ranks in team annals (since 1921):

<u>Season</u>	Points Through Three Games
1. 1996	115
2. 1945	102
3. 1962	100
4. 2011	99

► Green Bay checks in at No. 5 in the league in scoring offense through Week 3:

<u>Team</u> 1. Buffalo	Points 113
2t. New England	104
2t. New Orleans	104
4. Detroit	101
5. Green Bay	99

- The Packers started the season off with a bang, scoring 42 points in their Week 1 win over New Orleans. That point total was the second most in franchise history in a season opener behind only the 53 scored in 1919.
- ► Green Bay followed up the season-opening effort with a 30-23 victory at Carolina in Week 2. It marked the first time since 1996 that the Packers scored 30-plus points in each of the first two games of the season.
- ► The Packers have finished in the top 10 in the league in scoring each of the past four seasons (2007-10), highlighted by a franchise-record 461 points in 2009. The team's 1,703 points from 2007-10 were the most in franchise history over a four-year span.

RED ZONE DOESN'T MEAN THE END ZONE

A key factor in the Packers' 3-0 start this season has been the defense's ability to limit the opponent's scoring when they get into the red zone, an area Green Bay made noticeable strides in last season.

- ► In 13 opponent trips inside the 20-yard line in the first three games, Green Bay has given up just four touchdowns this season, a 30.8 TD percentage.
- Green Bay's average of 3.54 points allowed per red-zone trip this season ranks No. 2 in the NFL behind only Carolina (3.29).
- ► New Orleans moved its way inside the Green Bay 20-yard line five times in the opener, but came away with just 13 points (one touchdown, two field goals).
- That defensive effort was highlighted on the final play of the game when a wave of Green Bay defenders stopped rookie RB Mark Ingram for no gain on a run from the 1-yard line to give the Packers the 42-34 win.
- The last time a Packers opponent had five or more red-zone opportunities in a game and scored just one touchdown came vs. Dallas on Sept. 21, 2008 (also 1-for-5).
- ► The Packers jumped 16 places in the league red-zone rankings in 2010, finishing No. 12 in the category by allowing their opponents to get into the end zone just 48.4 percent of the time (15 TDs on 31 opportunities). In 2009, Green Bay checked in at No. 28 in the league in red-zone defense (60.9 percent).

- ► Green Bay's top red-zone defense finish under Head Coach Mike McCarthy came in 2007, when the Packers checked in at No. 8 in the NFL at 48.8 percent (21-of-43).
- ► A look at where Green Bay ranks in red-zone defense through Week 3:

Team 1t. Carolina 1t. San Francisco	Red-Zone TD Pct. 28.6 (2-7) 28.6 (2-7)
3. Detroit	30.0 (3-10)
4. Green Bay	30.8 (4-13)

KEEPING THE CHAINS MOVING

Green Bay's offense utilized a strong finish in 2010 to finish in the top 10 in the league on third down for the fourth straight season, and they haven't wasted any time getting off to a quick start this season.

- Through Week 3, the Packers check in at No. 6 in the league on third down with a 48.6 percent conversion rate (18-of-37).
- ►In the 42-34 season-opening win over the Saints, the Packers converted 8-of-12 (66.7 percent) third-down opportunities, which tied for the best mark in the league (Philadelphia) in Week 1.
- ►That conversion rate against New Orleans matched last season's top mark set against the Cowboys in Week 9, when Green Bay also posted a 66.7 mark (10-of-15). The 66.7 conversion rate is the best single-game performance in the regular season since the Packers were successful on 71.4 percent of their opportunities (10-of-14) vs. Cleveland on Sept. 18, 2005.
- ►In the second half of the 2010 season, the Packers converted at a 46.8-percent clip (52-of-111) on third down, helping them finish No. 8 in the NFL at 41.5 percent after converting at a 35.1-percent rate in the first half of the season.
- ►That was the fourth straight season that the Packers finished in the top 10 in the category, one of only four teams in the league to do so over that span (New Orleans, New England, Indianapolis).
- ►Over the past 11 regular-season games, the Packers have converted at a 50 percent or better on third down in five of those contests (4-1 in those games).
- ►A look at where Green Bay's offense ranks in the NFL on third down since 2007:

Team	Third-Down Conversion Rate
1. New Orleans	47.6 (415-872)
2. Indianapolis	47.5 (399-840)
3. New England	46.1 (391-849)
4. San Diego	44.3 (372-839)
5. Green Bay	44.1 (391-887)

► Of Green Bay's top seven single-season team marks on third down since the 1970 AFL-NFL merger, two have come since 2008:

<u>Season</u>	Third-Down Conversion Rate
1. 1995	49.1 (108-220)
2. 2004	47.3 (98-207)
3. 2009	47.0 (103-219)
4. 1989	45.6 (93-204)
5. 1998	45.4 (99-218)
6. 1996	44.3 (97-219)
7. 2008	44.2 (99-224)

THE DOPE ON THIS WEEK'S OPPONENT:

Packers vs. Denver Broncos: All-time regular season: 5-5-1

All-time, home: 4-0-1 All-time, postseason: 0-1

Streaks: Packers have won four

of the last five regular-season meetings

Last meeting, regular season: Oct. 29, 2007, INVESCO Field; Packers won, 19-13 (OT)

Last meeting, Green Bay: Dec. 28, 2003, Lambeau Field; Packers won, 31-3

COACHES CAPSULES

Mike McCarthy: 56-34-0, .622, (incl. 5-2 postseason); 6th NFL season John Fox: 79-76-0, .510 (incl. 5-3 postseason); 10th NFL season Head to Head: 1-1

vs. Opponent: McCarthy 1-0 vs. Broncos; Fox 2-3 vs. Packers

MIKE McCARTHY...Is in sixth year as the Packers' 14th head coach.

- Having led Green Bay to the playoffs three of his five seasons with the team, he joined Vince Lombardi and Mike Holmgren as the only coaches to guide the Packers to a Super Bowl title with a win over Pittsburgh in Super Bowl XLV.
- ► His .714 winning percentage (5-2) in the postseason is tied for first among active NFL head coaches, matching the mark of New England's Bill Belichick (15-6) and Pittsburgh's Mike Tomlin (5-2).
- ► One of only two coaches, along with New Orleans' Sean Payton, to have his offense ranked in the top 10 in total yardage each of the last five seasons.
- Was named Packers head coach on Jan. 12, 2006, his first headcoaching job after 13 years as an NFL assistant.
- Honored as the 2007 Motorola NFL Coach of the Year and NFL Alumni Coach of the Year.
- Became the first Packers coach since Lombardi to lead the team to a championship game in his second season.

JOHN FOX...Is in first year as the Broncos' 14th head coach.

- In 22 NFL seasons, he has appeared in two Super Bowls and three conference championship games as a head coach or coordinator.
- ►Among active NFL head coaches, ranks third in the league with 79 overall wins since 2002.
- During his nine-year tenure (2002-10) as head coach in Carolina, guided the Panthers to three 11-win campaigns, two NFC South Division titles and three playoff appearances.
- Prior to taking over in Carolina, he served as the defensive coordinator for the N.Y. Giants (1997-2001), helping the Giants reach Super Bowl XXXV.
- ►Also served as defensive coordinator for the Oakland Raiders (1994-95) and defensive backs coach for the San Diego Chargers (1992-93) and Pittsburgh Steelers (1989-91).

THE PACKERS-BRONCOS SERIES

The Packers first met the Broncos in 1971, Denver's 12th year of existence as an NFL franchise. A Week 2 showdown, Green Bay defeated Denver, 34-13, at County Stadium in Milwaukee.

- Green Bay is undefeated in the series in games played in Wisconsin (4-0-1) and won its first in the series outside of its home state in 2007. In the Packers' first appearance at INVESCO Field at Mile High (and first trip to the city since 1999), the Packers won for the first time in the regular season in six tries against the Broncos in Denver.
- ► Four-time Super Bowl loser Denver recorded its first-ever win in the NFL's title game with a dramatic 31-24 victory over Green Bay in Super Bowl XXXII in one of the greatest quarterback matchups in Super Bowl history, pitting Brett Favre vs. John Elway.

NOTABLE CONNECTIONS

Packers LB A.J. Hawk is the brother-in-law of Broncos QB Brady Quinn; Hawk is married to Quinn's sister, Laura...Broncos DE Jason Hunter played for the Packers for three seasons (2006-08)...Packers K Mason Crosby and LB Brad Jones played at the University of Colorado...Packers defensive line coach Mike Trgovac coached on Broncos head coach John Fox's staff in Carolina for seven seasons (2002-08), serving as defensive coordinator for the final six seasons...Trgovac also coached with Broncos offensive line coach Dave Magazu and offensive coordinator Mike McCoy in Carolina...Trgovac coached on the staff in Washington from 2000-01 when Broncos CB Champ Bailey played for the Redskins... Fox was the defensive coordinator in Oakland in 1994 when Packers assistant head coach/inside LBs Winston Moss played for the Raiders... Packers head coach Mike McCarthy was on the 49ers staff with Broncos special teams coordinator Jeff Rodgers in 2005...Broncos WR Brandon Lloyd played for the 49ers that season when McCarthy served as San Francisco's offensive coordinator...Packers special teams coordinator Shawn Slocum coached on the staff at Texas A&M with Broncos defensive coordinator Dennis Allen and tight ends coach Clancy Barone... Broncos linebackers coach Richard Smith was Packers OLBs coach Kevin Greene's position coach when Greene played for the 49ers in 1997... Packers defensive coordinator Dom Capers ran the defense in Miami from 2006-07 when Broncos CB André Goodman played for the Dolphins... Packers cornerbacks coach Joe Whitt Jr. was the recruiting coordinator/ CBs coach at Louisville when Broncos DE Elvis Dumervil played for the Cardinals...Broncos assistant director of college scouting Lenny McGill served as a college scout for the Packers for nine seasons (2000-08) and played cornerback for two seasons (1994-95) in Green Bay...Broncos running backs coach Eric Studesville is from Madison, Wis., and played defensive back at Wisconsin-Whitewater from 1985-88...Former college teammates Quinn and Packers RB Ryan Grant (Notre Dame), Packers G Josh Sitton and K Matt Prater (Central Florida), Packers CB Sam Shields and Broncos T Orlando Franklin (Miami), Packers TE Jermichael Finley and Broncos T Tony Hills and WR Quan Cosby (Texas), Packers DE Jarius Wynn and Broncos RB Knowshon Moreno (Georgia), Packers S Morgan Burnett and Broncos WR Demaryius Thomas (Georgia Tech), Packers CB Pat Lee and Broncos CB Jonathan Wilhite (Auburn), and Packers P Tim Masthay and Broncos LB Wesley Woodyard (Kentucky)...Packers director of public relations Jason Wahlers began his NFL career as a PR intern with the Broncos in 2001-02.

DOPE SHE

INDIVIDUALLY VS. BRONCOS

WR Greg Jennings caught an 82-yard pass to win the game in overtime at Denver in 2007, giving him a (then) career-best 141 receiving yards in the game...WR James Jones posted the first 100-yard game of his career with 107 receiving yards at Denver in the '07 contest, including a careerlong 79-yard TD catch...RB Ryan Grant recorded the first 100-yard game of his career at Denver in 2007, gaining 104 yards on 22 carries off the bench and becoming the starting running back for the remainder of the season.

LAST MEETING, REGULAR SEASON

Oct. 29, 2007, at INVESCO Field; Packers won, 19-13 (OT).

- ►In a Monday night showdown, the Packers won the game on the first snap of overtime as Brett Favre hooked up with Greg Jennings for an 82-yard TD pass.
- ► James Jones also had a long TD reception, hauling in a 79-yarder from Favre to tie the score at 7 late in the first quarter.
- Replacing DeShawn Wynn (shoulder injury) in the second quarter, Ryan Grant rushed 22 times for 104 yards for the first of his five 100yard games in the regular season.
- ► The game went to overtime with a frantic finish to the fourth quarter, as Broncos QB Jay Cutler tried a quarterback draw from the Green Bay 4-yard line in the waning seconds with no timeouts left. Ryan Pickett tackled Cutler for no gain, forcing Denver to rush its field-goal unit onto the field, and Jason Elam booted a 21-yard field goal as time expired to tie the game at 13.



THE DOPE SHEET (

BRONCOS AT PACKERS – WEEK 4

TAKING HIS PLACE AMONG THE GAME'S BEST

QB **Aaron Rodgers** surpassed the 1,500-attempt plateau for his career last season, the benchmark to qualify for passer rating in the NFL record book.

►Rodgers has completed 1,112-of-1,714 passes (64.7 percent) in his career for 13,640 yards and 95 touchdowns with 33 interceptions for a 99.8 passer rating in the regular season, No. 1 in NFL history.

<u>Player</u>	Career Passer Rating
1. Aaron Rodgers, GB	99.8
2. Steve Young, TB/SF	96.8
3. Philip Rivers, SD	96.4
4. Tom Brady, NE	95.7
5. Tony Romo, DAL	95.5

- ►Through Week 3 this season, Rodgers ranks No. 1 in passer rating (120.9), No. 1 in completion percentage (71.8), No. 4 in yards per attempt (8.90), No. 2 in interception percentage (1.0) and No. 5 in TD passes (eight).
- ►With a passer rating of 101.2 in 2010, Rodgers became the first quarterback in franchise history to record a 100-plus passer rating in back-to-back seasons (103.2 in 2009).
- ► Rodgers joined Rivers as the only NFL signal-callers to register a 100plus rating in each of the past two seasons, and Rodgers' combined rating of 102.3 in 2009-10 ranked No. 3 in the league behind Brady (103.1) and Rivers (103.0).
- ►With 3,922 passing yards last season, Rodgers brought his total in three seasons as a starter to 12,394. That ranked No. 2 in NFL history behind only Kurt Warner (12,612, 1999-2001) for the most passing yards by a QB in his first three seasons as a starter.
- ► Rodgers has thrown just 32 interceptions in his three-plus seasons as a starter, a 1.9 interception percentage that leads the league over that span among quarterbacks with 40 or more starts.
- ►A look at where Rodgers ranks in NFL history in career interception percentage:

<u>Player</u> <u>C</u>	areer Int. Pct.
1. Aaron Rodgers, GB	1.9
2. Neil O'Donnell, PIT/NYJ/CIN/TEN	2.1
3. Donovan McNabb, PHI/WAS/MI	N 2.2

- ►Rodgers finished in the top 10 in nearly every major passing category again in 2010, despite missing the Week 15 contest at New England. He finished No. 3 in passer rating (101.2), No. 7 in yards (3,922), tied for No. 6 in TDs (28), and No. 2 in 25-yard passes (40).
- ► In 2009, Rodgers threw for 4,434 yards as he became the first QB in NFL history to throw for more than 4,000 yards in each of his first two seasons as a starter.
- ►In 50 regular-season career starts, Rodgers has eclipsed the century mark in passer rating 28 times and recorded 16 games of 300-plus yards. His 28 games with a 100-plus passer rating in his first 50 starts set an NFL record among quarterbacks whose careers began since 1970, topping the previous mark of 27 held by Dallas QB Tony Romo.
- Since 2008, Rodgers ranks No. 1 in the NFL among active quarterbacks (min. 100 attempts) with a 107.0 passer rating in the red zone. He has thrown 60 TD passes with just one INT as a starter:

<u>Player</u>	Red-Zone Rating
1. Aaron Rodgers, GB	107.0
2. Peyton Manning, IND	105.6
3. Tom Brady, NE	102.8

► Where Rodgers ranks among NFL quarterbacks since he took over as the starter in 2008:

<u>Player</u>	Passing Yards
1. Drew Brees, NO	15,136
2. Philip Rivers, SD	13,952
3. Aaron Rodgers, GB	13,311
<u>Player</u>	<u>Passing TDs</u>
1. Drew Brees, NO	110
2. Philip Rivers, SD	96
3. Aaron Rodgers, GB	94
<u>Player</u>	Passer Rating
1. Tom Brady, NE	104.1
2. Philip Rivers, SD	102.2
3. Aaron Rodgers, GB	100.7
<u>Player</u>	<u>Yards/Attempt</u>
1. Philip Rivers, SD	8.55
2. Tom Brady, NE	8.08
3. Aaron Rodgers, GB	8.04
<u>Player</u>	25-yard passes
1. Aaron Rodgers, GB	116
2. Drew Brees, NO	113
3. Philip Rivers, SD	110

THIRD DOWN IS THE CHARM

No quarterback has been more efficient than Rodgers on third down since 2009, and he delivered another strong effort on Sunday at Chicago with a 129.7 rating (8-of-11 for 97 yards and a TD).

- Through Week 3, Rodgers ranks No. 2 in the NFL with a 131.8 passer rating on third down (Saints QB Drew Brees, 156.0). He has connected on 22-of-30 passes (73.3 percent) for 254 yards and three TDs with zero INTs on the season.
- ► Over the final seven games in 2010 (missed Week 15 at New England), Rodgers was No. 2 in the NFL with a 133.7 passer rating on third down, trailing only New England's Tom Brady (136.3) over that span.
- ► In '09, Rodgers ranked No. 1 in the NFL in passer rating on third down at 133.5. No other quarterback in the league threw for as many yards (1,710) or touchdowns (14) on third down as Rodgers, and his passer rating was the best in the NFL since Kurt Warner's 137.3 rating in 1999 with St. Louis.
- ► In 50 career starts, Rodgers has posted a 100-plus passer rating on third down in 28 of those contests.
- A look at some of Rodgers' numbers on third down since 2009:

-		
<u>Player</u>	Passer Rating	
1. Aaron Rodgers, GB	117.5	
2. Tom Brady, NE	110.7	
3. Drew Brees, NO	107.9	
<u>Player</u>	Passing TDs	
1. Drew Brees, NO	33	
2. Aaron Rodgers, GB	28	
3t. Tom Brady, NE; Matt Ryan, A	TL 25	
<u>Player</u>	Yards/Attempt	
1. Aaron Rodgers, GB	9.23	
2. Philip Rivers, SD	8.81	
3. Ben Roethlisberger, PIT	8.30	

THE DRIVE CONTINUES

With a 10-yard reception in the third quarter at Carolina in Week 2, WR **Donald Driver** surpassed WR James Lofton to become the all-time receiving yardage leader in franchise history.

- The catch gave Driver 9,666 receiving yards for his career, which tops Lofton's mark of 9,656 yards during his time with the Packers.
- Driver also ranks as the franchise's all-time leader in receptions, having surpassed Sterling Sharpe (595) in 2009.
- With four grabs against the Saints in Week 1, Driver surpassed the 700catch mark for his career, becoming the first player in team history to hit that plateau and the 33rd in NFL history. Driver is one of only six active players with 700 or more receptions.
- A look at where Driver ranks in Packers franchise history:

<u>Player</u>	Receptions
1. Donald Driver	703
2. Sterling Sharpe	595
3. James Lofton	530
<u>Player</u>	Receiving Yards
1. Donald Driver	9,666
2. James Lofton	9,656
3. Sterling Sharpe	8,134
<u>Player</u>	1,000-Yard Seasons
1. Donald Driver	7
2t. James Lofton	5
2t. Sterling Sharpe	5

TALENTED TANDEM

Green Bay's running back position was hit hard by injuries in 2010, with veteran RB **Ryan Grant** sidelined all but one game (ankle) and rookie RB **James Starks** out for the first 11 regular-season contests (hamstring).

- ►Through three games this season, the Packers have received solid contributions from both players as Grant leads the team with 157 yards on 32 carries (4.9 avg.) and Starks comes in right behind him with 147 yards on 32 attempts (4.6 avg.).
- ► Grant and Starks are the **only running-back tandem in the league** to each have 145-plus rushing yards this season.
- ►In Sunday's win at Chicago, Grant paced the offense with 92 rushing yards on 17 carries (5.4 avg.), his best yardage output since his 97-yard effort vs. Seattle on Dec. 27, 2009.
- ►Grant topped 1,200 yards rushing in 2008 and 2009, only the third RB in team history to do so in consecutive years and only of only four NFL backs to do so over that span (Adrian Peterson, Chris Johnson, Thomas Jones).
- ► In Week 2 at Carolina, Starks rushed for a regular-season career-high 85 yards on nine carries (9.4 avg.), including a career-long 40-yard run. He also posted career highs in catches (three) and receiving yards (30).
- Starks' yardage total was the most by a Green Bay RB on fewer than 10 carrries since DeShawn Wynn ran for 106 yards on seven attempts (15.1 avg.) vs. Detroit on Dec. 28, 2008.
- ►The Packers' average of 5.9 yards per rushing attempt in Week 2 was the best mark posted by the team (min. 20 carries) since Dec. 28, 2008, vs. Detroit (27-211-7.8).
- ► The duo has helped the Packers to a No. 11 ranking in the league in yards per carry (4.2) and tied for No. 7 in 10-yard runs (11) this season.
- Starks' 315 yards on 81 carries (3.9 avg.) led the NFL in the 2010 postseason and that total ranked No. 3 in NFL history for most rushing yards by a rookie in the playoffs, trailing only Washington RB Timmy Smith (342 in 1987) and Baltimore RB Jamal Lewis (338 in 2000).

FINDING FINLEY

Through the first four games last season, TE **Jermichael Finley** appeared poised to set franchise records for most receptions and most receiving yards by a tight end.

- ►Finley caught 21 passes for 301 yards (14.3 avg.) in the opening four contests in 2010, with the yardage total ranking No. 2 among NFL tight ends behind only San Diego's Antonio Gates (386).
- But on the second play from scrimmage in Week 5 at Washington, Finley sustained a season-ending knee injury attempting to tackle Redskins S Kareem Moore, who had recovered a Green Bay fumble.
- ► In 2011, a healthy Finley has picked up where he left off last season, ranking second on the team with 15 receptions for 206 yards (13.7 avg.) and three TDs.
- All three of those scores came at Chicago on Sunday as Finley became just the second tight end in franchise history to catch three TD passes in a game. He joined Keith Jackson, who accomplished the feat on Sept. 1, 1996, at Tampa Bay.
- ▶Finley is also the first NFL tight end to post a three-TD game since New England's Rob Gronkowski did so in Week 10 last season.
- Finley's yardage and touchdown totals through Week 3 put him among the league leaders at his position:

<u>Tight End</u> 1. Rob Gronkowski, NE 2. Jason Witten, DAL 3. Dustin Keller, NYJ 4. Jimmy Graham, NO 5. Jermichael Finley, GB	Receiving Yards 281 272 249 235 206
Tight End 1. Rob Gronkowski, NE 2. Scott Chandler, BUF 3t. Jermichael Finley, GB 3t. Tony Gonzalez, ATL	Seceiving TDs5433

- ►Finley's 265 receiving yards in the first three games last season easily bested the previous record by a Green Bay TE (Paul Coffman, 171, 1982). With his 206 receiving yards through the first three games this season, Finley now has the top two marks in team annals.
- ►Over his last 15 regular-season games, Finley has caught 74 passes for 923 yards (12.8 avg.) and eight TDs. He has posted five games with seven-plus receptions over that span.
- A look at where Finley ranks in the team's record book among TEs:

<u>Tight End/Season</u> 1. Paul Coffman, 1979 2t. Paul Coffman, 1981 2t. Jackie Harris, 1992 2t. Jermichael Finley, 2009	Receptions 56 55 55 55 55 55 55
Tight End/Season 1. Paul Coffman, 1983 2. Paul Coffman, 1979 3. Paul Coffman, 1981 4. Mark Chmura, 1995 5. Jermichael Finley, 2009	Receiving Yards 814 711 687 679 676
Tight End/Career 1. Paul Coffman, 1978-85 2. Jermichael Finley, 2008- 3t. Ed West, 1984-94 3t. Mark Chmura, 1993-99	100-Yard Games 6 present 3 2 2

HE DOPE SHEET OF

BRONCOS AT PACKERS – WEEK 4

JENNINGS FLASHES HOT HANDS

In 2010, **Greg Jennings** was one of the most productive receivers in the NFL over the final 11 games on his way to earning Pro Bowl recognition for the first time in his career, and he hasn't skipped a beat this season.

- ► Through three games, Jennings leads the team with 18 catches for 263 yards (14.6 avg.). His reception and yardage totals are the best of his career through three games behind only his start in 2008 (19 receptions for 373 yards). Jennings went on to register career bests in catches (80) and receiving yards (1,292) that season.
- ► Jennings caught a career-high nine passes on Sunday at Chicago, with six of those coming in the first quarter. That was the most in a first quarter by a Packer since WR Sterling Sharpe posted the same number vs. Denver on Oct. 10, 1993.
- ► Jennings' 119 receiving yards against the Bears marked his 20th 100yard game of his career, which ties WR Antonio Freeman for No. 5 in team annals.
- ► Having posted 14 receptions for 183 yards (13.0 avg.) and three TDs in the opening five contests last season, Jennings registered 1,082 yards and nine TDs on 62 receptions (17.5 avg.) in the final 11 games, an average of 98.4 receiving yards per contest. A look at where Jennings ranks in the NFL since Week 6 last season:

<u>Player</u>	Receiving Yards
1. Mike Wallace, PIT	1,423
2. Greg Jennings, GB	1,345
3. Dwayne Bowe, KC	1,195
<u>Player</u> <u>Rec</u>	ceiving Yards Per Game
1. Andre Johnson, HOU	98.5
2. Greg Jennings, GB	96.1
3. Mike Wallace, PIT	94.9
<u>Player</u>	Receiving TDs
1. Dwayne Bowe, KC	15
2. Calvin Johnson, DET	14
3. Rob Gronkowski, NE	13
4. Greg Jennings, GB	11

- ► Jennings finished the season tied for No. 2 in the NFL with 12 TD receptions, which matched his career high set in 2007. He checked in at No. 4 in the league and No. 2 in the NFC with 1,265 receiving yards.
- ► Jennings posted a career-high three TD receptions in Green Bay's 31-3 win at Minnesota in Week 11, becoming the first Packer since WR Javon Walker (Sept. 26, 2004) to record three TD catches in a game.
- Jennings became just the third Packer in team history to post seven catches/150 yards receiving/three receiving TDs in the same game, joining Walker (Sept. 26, 2004) and WR Antonio Freeman (Dec. 20, 1998).
- ► The Minnesota game in Week 11 was Jennings' fifth straight with six or more receptions as he became the first Packer since Sharpe in 1993 to post six or more catches in five straight games.
- ►With his 1-yard TD catch at New England in Week 15, Jennings became just the fourth player in team history (Sharpe, Freeman, Billy Howton) to catch at least 12 TD passes in a season twice in a Packers uniform.
- Jennings' 86-yard score against Miami in Week 6 marked a career long for both him and QB Aaron Rodgers, and it was the longest reception by a Green Bay player since WR Robert Brooks hauled in a 99-yard TD from QB Brett Favre at Chicago on Sept. 11, 1995, on Monday Night Football. WR Donald Driver had a 90-yard TD grab in the 2007 NFC Championship Game on Jan. 20, 2008.
- ► It was the fourth 80-yard reception of Jennings' career, moving him into the No. 1 spot in the franchise record books ahead of Driver (3).

- ► Among players with 80-plus receptions since 2010, Jennings ranks No. 3 in the NFL in receiving average at 16.3 yards per catch, trailing only Pittsburgh's Mike Wallace (20.2) and Denver's Brandon Lloyd (18.1).
- ►When it comes to scoring passes, Jennings has an eye-popping average during his career. Of his 42 career touchdown catches in the regular season, 17 (40.5 percent) have been at least 40 yards in length. He has a staggering average of 31.3 yards per TD catch.

<u>Player</u> 1. Greg Jennings, GE 2. Andre Johnson, HOU 3. DeSean Jackson, PHI	10-yard catches (since 2007) 3 28 22 21
<u>Player</u> <u>2</u> 1. Greg Jennings, GE 2. Steve Smith, CAR 3. Roddy White, ATL	25-yard catches (since 2007) 3 52 47 45
<u>Player</u> 1. Larry Fitzgerald, ARI 2t. Greg Jennings, G 2t. Calvin Johnson, DET	TD catches (since 2007) 43 B 39 39

0	2				EEKL		
NFI.	20	11 T	EAM	RAN	KING	as 🖌	THE
)						J.
After		NF	L Offens	se	NF	L Defens	se
Week	Opp.	Total	Rush	Pass	Total	Rush	Pass
1	NO	8	14	9	29T	13	30
2	at Car	9	11	8	30	6	32
3	at Chi	8	10	9	29	1	31
4	DEN				:		
5 6	at Atl STL						
7	at Min				:		
8	(bye)						
9	at SD				:		
10	MIN				:		
11	TB				:		
12	at Det						
13	at NYG				:		
14 15	OAK at KC				•		
16	CHI				:		
17	DET				:		
Packers	in 2010	9	24	5	5	18	5
Packers		6	14	7	2	1	5
Packers	in 2008	8	17	8	20	26	12
Packers		2	21	2	11	14	12
Packers		9	23	8	12	13	17
Packers		18	30	7	7	23	1
Packers Packers		3 4	10 3	3 16	25 17	14 10	25 23
Packers		4 12	12	10	17	21	23
Packers		6	21	3	12	16	15
Packers	in 2000	15	23	8	15	8	19
Packers		9	21	7	19	22	18
Packers		5	25	3	4	4	10
Packers		4	12	3	7	20	8
Packers Packers		5 7	11 26	5 3	1 14	4 7	1 21
Packers		9	20 19	3 9	6	3	21 15
Packers		19	22	18	2	8	7
Packers		15	21	9	23	16	23

COOL UNDER FIRE

QB **Aaron Rodgers** was one of the most effective passers in the league the past two seasons against the blitz, and that strong play has continued.

- ► According to STATS LLC, Rodgers posted a career-high (min. 10 attempts) passer rating of 151.6 against the blitz (when a defender not lined up on the line of scrimmage rushes the QB, or more than four players rush the QB) in Week 1 vs. New Orleans.
- ►Rodgers connected on 14-of-18 passes (77.8 percent) for 207 yards and two TDs against the Saints. The 151.6 rating topped his previous personal best of 130.4 at Minnesota on Nov. 21, 2010.
- ► The 151.6 rating was the third-best one by a Green Bay QB since 1993 (min. 10 attempts), according to STATS, trailing only Brett Favre's 158.3 rating at Oakland (Dec. 22, 2003) and his 155.9 rating at Carolina (Sept. 27, 1998).
- Through Week 2, Rodgers ranks No. 5 in the NFL against the blitz with a 123.5 passer rating (25-of-37, 438 yards, three TDs, one INT).
- ► Rodgers ranked No. 1 in the league last season (min. 100 attempts) with a 104.5 passer rating against the blitz, completing 111-of-167 attempts (66.5 percent) for 1,503 yards and 11 touchdowns with five interceptions.
- ► In 2009, Rodgers ranked No. 2 in the NFL with a 112.7 rating, just a shade below Saints QB Drew Brees' 112.9 mark. Rodgers threw for 1,699 yards and 11 TDs with three INTs on 125-of-180 passing (69.4 percent).
- ►Rodgers and Steelers QB Ben Roethlisberger are the only NFL quarterbacks to post a 100-plus rating against the blitz each of the past two seasons (2009-10).
- A look at some of Rodgers' numbers against the blitz since 2009:

<u>Player</u>	Passer Rating
1. Aaron Rodgers, GB	110.2
2. Ben Roethlisberger, PIT	102.9
3. Tom Brady, NE	102.0
<u>Player</u>	Passing TDs
1. Eli Manning, NYG	29
2. Aaron Rodgers, GB	25
3. Tom Brady, NE	24
<u>Player</u> 1. Aaron Rodgers, GB 2. Philip Rivers, SD 3. Ben Roethlisberger, PIT	Yards/Attempt 9.48 9.18 8.59 * min. 100 attempts

PRODUCTION APLENTY INSIDE THE 20

Green Bay had one of the most efficient red-zone offenses in the league in 2010, and the Packers delivered another strong outing in that area in the season opener vs. New Orleans.

- ► The Packers moved inside the Saints' 20-yard line four times on the evening, and scored touchdowns on each of those possessions.
- ► Green Bay was the only team in the league to deliver a 100-percent conversion rate (min. two drives) in the red zone on Kickoff Weekend.
- ► The last time the Packers registered a 100-percent conversion rate in the red zone (min. three drives) also came against the Saints, when they got into the end zone on all four drives at New Orleans on Nov. 24, 2008.
- ►In 2010, Green Bay ranked No. 6 in the league with a touchdown efficiency of 60.4 percent in the red zone. That was the Packers' best conversion rate since finishing No. 2 in the NFL at 65.4 percent in 2003.
- It marked the third straight top-10 finish in the category for the Packers, as they checked in at No. 9 in 2009 (54.8) and No. 6 in 2008 (60.4).

►Of the Packers' four best TD-efficiency marks in the red zone since 1995, two have come under Head Coach Mike McCarthy:

<u>Season</u>	Red-Zone TD Efficiency
1. 1995	66.7 (40-60)
2. 2004	65.4 (34-52)
3t. 2010	60.4 (32-53)
3t. 2008	60.4 (29-48)

- Through Week 3, the Packers are tied for No. 6 in the NFL in red-zone efficiency at 61.5 percent (8-of-13).
- ► Green Bay was the only team in the NFC and one of three teams in the NFL (Indianapolis and Tennessee) to finish in the top 10 in red-zone efficiency each year from 2008-10. Here is a look at the best combined red-zone touchdown efficiency marks in the NFL since 2008:

Team	Red-Zone TD Efficiency
1. Indianapolis	65.5 (110-168)
2. Tennessee	58.8 (80-136)
3. Detroit	58.7 (74-126)
4. Arizona	58.6 (95-162)
5. Green Bay	58.5 (103-176)

QUITE THE START

In Week 1 against the Saints, rookie WR **Randall Cobb** became the first player born in the 1990s to play in an NFL game, but that was just one of several notable achievements for the second-round draft pick out of Kentucky in his professional debut.

- ► Cobb's 108-yard kickoff return for a TD in the third quarter **tied the NFL record**, matching the mark set by New England's Ellis Hobbs against the N.Y. Jets on Sept. 9, 2007.
- ► It also **set a franchise record**, topping the mark of 106 yards by Al Carmichael (vs. Chicago, Oct. 7, 1956).
- ► Cobb became the first Packer to return a kickoff for a touchdown since Allen Rossum registered a 92-yarder for a score vs. Indianapolis on Nov. 19, 2000.
- It was Cobb's second trip to the end zone in his debut, having scored on a 32-yard reception in the second quarter.
- Cobb became the first Packer since WR Javon Walker (vs. Atlanta, Sept. 8, 2002) to catch a touchdown pass in his first career game.
- According to the Elias Sports Bureau, Cobb became just the second NFL player to register a touchdown reception and a kickoff return for a score in his pro debut, joining Detroit's Bill Bowman (9-yard reception, 100-yard kickoff return, vs. Chicago on Sept. 26, 1954).
- Cobb became the first Packer since Wuert Engelmann (vs. Providence, Oct. 25, 1931) to post a kickoff return TD and a receiving TD in the same game.
- According to Elias, Cobb (21 years, 17 days) was the youngest NFL player to return a kickoff for a TD since Chicago's Andy Livingston (20 years, 53 days) on Dec. 13, 1964, vs. Minnesota.
- Cobb leads the league in kickoff return average through Week 3:

<u>Player</u>	Kickoff Return Avg.
1. Randall Cobb, GB	45.8
2. Ted Ginn, SF	39.2
3. Percy Harvin, MIN	38.0

TAKEAWAY TRIO

Leading the way when it comes to interceptions the past few seasons for Green Bay has been the defensive-back trio of CBs **Charles Woodson** and **Tramon Williams** and S **Nick Collins**.

- ► Woodson is No. 3 among all NFL players since 2008 with 20 interceptions behind only Ravens S Ed Reed (22) and Eagles CB Asante Samuel (21), with Collins tied for the No. 4 position with 17 over that span. Williams is tied for No. 7 in the league with 15 INTs since 2008.
- ►The Green Bay threesome's combined totals of 52 INTs and 1,100 INT return yards rank No. 1 in the NFL among teammate trios. The Packers will be without Collins for the remainder of the season due to a neck injury he sustained in Week 2 at Carolina.
- Collins ranks No. 2 among all NFL players (Reed, 583) with 439 interception return yards since '08, and Woodson sits in the No. 3 spot in the league, checking in with 402 INT return yards over the past three-plus seasons. Williams ranks No. 9 with 259 return yards since '08.
- Woodson leads the league since 2008 with six INT returns for touchdowns, with Collins tied for the No. 5 spot with three scores.
- ►The Packers ranked No. 2 in the NFL with 24 interceptions last season, and Green Bay's 54 interceptions from 2009-10 were the most in franchise history over a two-year period since the Packers recorded the same number from 1966-67.
- Woodson, Collins and Williams have helped put the Packers at or near the top of the leaderboard in all four interception categories since 2008:

<u>Team</u>	Interceptions
1. Green Bay	81
2. Baltimore	72
3. Philadelphia	65
<u>Team</u>	INT Return Yardage
1. Green Bay	1,486
2. Arizona	1,150
3. Baltimore	1,141
<u>Team</u>	Interception TDs
1. Green Bay	12
2. Baltimore	10
3. Tampa Bay	9
<u>Team</u> 1. Arizona 2. Kansas City 3. New Orleans 4. Green Bay	INT return average 20.9 20.8 20.4 18.3

THE PRODUCTION CONTINUES

CB **Charles Woodson** enjoyed the finest season of his career in 2009, his first year in the 3-4 scheme, made his presence felt once again in 2010, and is off to another productive start this season.

- Woodson is tied for third in the NFL with two interceptions this season, with both of them coming in the Week 2 victory at Carolina. He became just the sixth player in franchise history to register five or more multi-interception games, joining Bobby Dillon, Don Hutson, Herb Adderley, LeRoy Butler and Irv Comp.
- At 34 years, 346 days old, Woodson became the oldest Packer to record a two-interception game since Dave Brown did so at Tampa Bay on Dec. 3, 1989, at 36 years, 321 days old, according to the Elias Sports Bureau.
- ► Woodson finished No. 3 on the team with a career-high 105 tackles (79 solo) last season, easily eclipsing his previous career best of 81 tackles set in 2009.
- ► He led the Packers with a career-high five forced fumbles in 2010. He is the only defensive back in the NFL to register four forced fumbles each of the past two seasons.

- ► Woodson is the only Packers defensive back since 1994 to record four forced fumbles in a season, and he has done it twice. His five forced fumbles in 2010 were the most by a Packer defender since LB/DE Keith McKenzie posted five in 1999.
- ►He was named to his seventh Pro Bowl in 2010, his third straight in a Green Bay uniform.
- ► Woodson achieved the highest individual honor bestowed upon a defensive player, taking home *The Associated Press* Defensive Player of the Year award in 2009. He also was named an *AP* first-team All-Pro.
- ►His 48-yard interception return for a touchdown in the third quarter against Detroit last season in Week 4 was his eighth career with the Packers, which set a franchise record. He had been tied with Hall of Fame CB Herb Adderley (seven, 1961-69) for the team mark.
- It was also Woodson's ninth defensive TD (eight INTs, one fumble return) in a Green Bay uniform, which further extended his franchise record.
- The touchdown gave Woodson 10 interception returns for touchdowns in his career (two with Oakland), which moved him up in the NFL record books as he became just the third player in league history to post 10 career interception returns for touchdowns. He now trails only Rod Woodson (12) and Darren Sharper (11).
- Woodson returned an INT for a touchdown in five straight seasons (2006-10), becoming the first player in NFL history to do so in five consecutive seasons.
- The score in Week 4 was also the third straight year that Woodson has returned an INT for a TD against Detroit. He became the first player in NFL history to return an interception for a TD in three consecutive seasons against the same team.
- ► Woodson registered two sacks in 2010, his third straight season with two-plus sacks. He became only the second defensive back in franchise history to accomplish that feat, joining S LeRoy Butler (1996-98).
- In 2009, Woodson became the fourth player in NFL history since sacks became an official statistic to record at least nine interceptions and two sacks in a single season.
- There's no doubt Woodson's career has undergone a revitalization since coming to Green Bay. He now has 49 career interceptions, which is second among active NFL players. Of his interceptions, 32 have come in 81 games with Green Bay. In 106 games with the Raiders, he had 17.
- ► A look at where Woodson ranks in several categories since 2008:

Player 1. Ed Reed, BAL 2. Asante Samuel, PHI 3. Charles Woodson, C	Interceptions 22 21 3B 20
<u>Player</u> 1. Charles Woodson, C 2t. Jabari Greer, NO 2t. Dominique Rodgers-Cro 2t. Josh Wilson, WAS	4
Player 1. Ed Reed, BAL 2. Nick Collins, GB 3. Charles Woodson, G	INT Return Yards 583 439 B 402
Defensive Back 1t. Charles Woodson, 6 1t. Bryan Scott, BUF 1t. Roman Harper, NO	GB 7.0 7.0 7.0
Defensive Back 1. Charles Tillman, CHI 2. Oshiomogho Atogwe, W 3t. Charles Woodson , 6 3t. Roman Harper, NO	

KEEPING THEM OUT

Having finished No. 2 in the league's final overall yardage rankings and No. 7 in points allowed in 2009, the Green Bay defense enjoyed an even more productive year when it came to keeping opponents off the scoreboard in 2010.

- The Packers ranked No. 2 in the league in scoring defense last season, allowing the opposition an average of just 15.0 points per game, as they trailed only Pittsburgh (14.5) in the category.
- Since 2010, the Packers rank No. 3 in the league in scoring defense at 16.5 points per game.
- Including last year's playoffs, the Packers have allowed 17 or fewer points in 12 of their last 23 games.
- ►Green Bay allowed just 24 TDs last season, the fewest by the Packers since 19 in 1996, and that total was No. 2 in the NFL behind only the Steelers (22).
- The No. 2 scoring ranking this season was the Packers' best mark since they finished No. 1 in the league in that category during the 1996 Super Bowl season (13.1 per game).
- ►In the final nine regular-season games, the Packers gave up 11.6 points per contest, including five games where they held their opponents to seven points or less. In Week 15, they allowed a season-high 31 points against a New England team that finished No. 1 in the NFL in scoring offense at 32.4 per game, but 14 of those points came courtesy of an INT return for a TD as well as a long kickoff return that put New England at Green Bay's 4-yard line.
- Green Bay finished No. 5 in the NFL in overall defense, allowing an average of 309.1 yards per game, and No. 5 in the league in passing defense at 194.2 yards per game.
- ►With the No. 5 ranking last season and a No. 2 ranking in 2009, the Packers finished in the top five in overall defense in consecutive seasons for the first time since 1968-69.
- In four playoff contests, the Packers allowed 308.5 yards per game, including just 194 total yards to Atlanta in the Divisional contest. That was the fewest yards allowed by Green Bay in a playoff game since Dec. 31, 1994, vs. Detroit (171 yards).
- After leading the NFL in run defense for the first time in 2009 by allowing a franchise-record 83.3 yards per game, the Packers weren't quite as productive against the run as they finished No. 18 in the league with 114.9 yards allowed per game last season.
- ►Green Bay allowed just six rushing TDs all year, which ranked No. 3 in the NFL. The Packers' 11 rushing TDs given up over the past two seasons were the fewest in a two-year span in team history.
- ► Until Vikings RB Adrian Peterson rushed for 131 yards in Week 7, Green Bay's defense hadn't allowed a running back to rush for 100 yards for 19 straight games. Peterson and Turner (Week 12, 2010) are the only backs to eclipse 100 yards vs. Green Bay since Week 3 of 2009.
- ► The 19-game streak was the second longest in team history since the 1970 NFL-AFL merger, trailing only a 24-game game stretch from Sept. 20, 1970-Nov. 22, 1971.
- ►Under defensive coordinator **Dom Capers**, the Packers thrived in their new 3-4 scheme in 2009, finishing No. 1 against the run and No. 5 against the pass. The previous top ranking in franchise history in run defense came in 1972, when the team finished No. 2.
- Green Bay allowed an average of 284.4 total yards per game in '09, second behind the N.Y. Jets (252.3) and ahead of No. 3 Baltimore (300.5).

►A glance at where the Packers rank in the NFL in some key statistical categories since 2010:

Team	Points Allowed Per Game
1. Pittsburgh	15.1
2. Baltimore	16.3
3. Green Bay	16.5
Team	Opponent Passer Rating
1. Green Bay	71.6
2. Pittsburgh	74.3
3. N.Y. Jets	75.2
Team	Passing TDs Allowed
1. Pittsburgh	18
2t. Chicago	20
2t. New Orleans	20
4. Green Bay	22
<u>Team</u> 1. Baltimore 2t. Pittsburgh 2t. Green Bay	Rushing TDs Allowed 6 7 7 7
<u>Team</u>	Interceptions
1. New England	30
2. Green Bay	29
3. Atlanta	26
<u>Team</u> 1t. Green Bay 1t. Oakland 3. Pittsburgh	<u>Sacks</u> 57 55

Where some of Green Bay's defensive numbers in the regular season rank since Capers took over as coordinator in 2009:

Team	Points Allowed Per Game
1. Baltimore	16.3
2. N.Y. Jets	17.2
3t. Green Bay	17.5
3t. Pittsburgh	17.5
<u>Team</u>	Rushing TDs Allowed
1. Green Bay	12
2t. Pittsburgh	14
2t. Baltimore	14
<u>Team</u>	Opponent Passer Rating
1. N.Y. Jets	67.9
2. Green Bay	70.3
3. Baltimore	74.0
<u>Team</u>	Interceptions
1. Green Bay	59
2. Philadelphia	50
3. New England	48
<u>Team</u>	<u>Sacks</u>
1. Pittsburgh	102
2. Philadelphia	95
3t. Green Bay, Oaklan	d 94

THE DOPE SHEET

BRONCOS AT PACKERS – WEEK 4

UNDER PRESSURE

The Packers matched their season high with six sacks in the regularseason finale against Chicago, a fitting end to a 2010 campaign that saw them have their most productive year in the category since 2001.

- ►With 47 sacks as a team, Green Bay was tied for No. 2 in the NFL behind only Pittsburgh (48), and the Packers finished No. 1 in the league in sack yardage with 333.
- ►The Packers' No. 2 finish in the league was the **best mark in fran**chise history since sacks began to be recorded as a team stat in 1963. The previous high ranking in sacks for Green Bay was No. 3, a spot held before on three occasions (1965, 1966, 2001).
- The team had 15 different players record at least a half-sack on the season, the most by the Packers since sacks became an official individual statistic in 1982 (excluding the 1987 season when replacement players contributed to a total of 17). Green Bay's total of 15 players was tied for No. 3 in the the NFL last season behind only San Diego (18) and New England (16).
- ►Green Bay's six-sack performance in Week 17 against the Bears was the Packers' sixth game with four-plus sacks on the season. That was the most by a Green Bay team since the 2006 team also posted six four-sack games. The Packers went 5-1 in those four-sack games in 2010.
- ► Since 2010, the Packers have registered 57 sacks as a team in the regular season. That is tied for No. 1 in the NFL with Oakland. The 84 sacks from 2009-10 was the best two-year total by Green Bay since it registered 95 from 2001-02.
- ► The defense is off to another productive start this season when it comes to getting after the quarterback. Green Bay checks in tied for No. 4 in the league through Week 3:

Team	<u>Sacks</u>
1. Dallas	13.0
2. Philadelphia	12.0
3. Cleveland	11.0
4t. Green Bay	10.0
4t. New Orleans	10.0
4t. Oakland	10.0

Green Bay has had seven different players register at least one full sack on the season, more than any team in the league through Week 3. Five of the Packers' sacks have come on third down, tied for No. 1 in the NFL.

MAKING THEM PAY AFTER TAKING IT AWAY

After tying for the league lead in points off of takeaways in 2009, the Packers continued that productivity once again last season.

- ►Green Bay finished No. 5 in the NFL with 111 points off of takeaways last season, the Packers' third straight top-5 ranking in the category. The Packers were the **only team in the NFL** to finish in the top 5 in points off of takeaways each season from 2008-10.
- A look at the top teams in the league in points off of takeaways since 2008:

<u>Team</u> 1. Green Bay	<u>Takeaway Points (Since 2008)</u> 392
2. Baltimore	358
3. New England	332
4. New Orleans	325
5. Philadelphia	324

► The Packers have been especially productive at Lambeau Field, having scored points off a turnover in 17 of their last 19 home games, including the Week 1 win over New Orleans.

- Through Week 2, the Packers rank tied for No. 13 in the league with 16 points off of takeaways.
- ► Green Bay checks in at **tied for No. 5 in the league** through two contests with a plus-4 turnover differential.
- ► Green Bay posted a plus-10 turnover ratio on the season in 2010 (No. 4 in NFL).
- ► Of the Packers' 32 takeaways last season, 15 of them were converted into touchdowns. That 46.9 TD percentage ranked No. 4 in the NFL, and Green Bay's 15 TDs off of takeaways were tied for No. 2 in the league behind New England (18).
- Green Bay averaged 3.47 points off of turnovers in 2010, good for No. 8 in the league.
- ► The Packers have posted at least three INTs for TDs in each of the last three seasons. That is the first time in franchise history that Green Bay has accomplished that feat. The Packers have posted at least three INTs for TDs in four of five seasons under Head Coach Mike McCarthy.
- ► The Packers had 11 different players post an interception in 2010, the most since they registered the same number in 2002.
- ►Green Bay led playoff teams with 48 points off of turnovers in the 2010 postseason. Of the Packers' 11 takeaways, six of them (54.5 percent) were converted into touchdowns.
- ► Those 48 points off of takeaways were the most by an NFL team in a single postseason since Dallas posted the same number in the 1992 playoffs.
- Green Bay posted 30 INTs and 10 fumble recoveries in 2009, which it turned into 141 points. The 40 takeaways led the NFL, and the 141 points scored off those takeaways tied New Orleans for most in the NFL.
- The 30 interceptions led the league and was the team's highest singleseason total since 1981, when it also had 30.
- ► During McCarthy's tenure, the Packers have a 38-6 (.864) regularseason record when they come out ahead in the game in turnover ratio, and a 6-20 (.231) record when they lose the takeaway battle. Under McCarthy, Green Bay is 21-3 (.875) when its turnover margin is plus-2 or better.

Turnover Margin	GB Record Since 2006
minus-3 or worse	0-2 (.000)
minus-2	1-7 (.125)
minus-1	5-11 (.313)
even	7-6 (.538)
plus-1	17-3 (.850)
plus-2	9-1 (.900)
plus-3 or more	12-2 (.857)

<u>Team</u>	<u>Turnover Margin (Since 2006)</u>
1. New England	plus-61
2. Green Bay	plus-49
3. San Diego	plus-37

<u>Team</u>	Total Takeaways Since 2008
1. Green Bay	107
2. Philadelphia	104
3. Baltimore	103
4. Chicago	101
5. N.Y. Jets	98

NOT IN A GIVING MOOD

In 2009, the Packers set a franchise mark with a league-low 16 giveaways, and while the team had 22 (No. 10 in the NFL) in 2010, it also did something that even the record-setting one could not.

- In five games from Oct. 31-Dec. 5, Green Bay turned the ball over just one time. That came at Atlanta in Week 12 when QB Aaron Rodgers fumbled at the goal line in the second quarter.
- According to the Elias Sports Bureau, it was the first time in franchise history that the Packers turned the ball over just one time over a five-game span in a single season.
- ►In the Week 13 win over San Francisco, Rodgers did not throw an INT for the fifth straight game, his career high. The last Packers QB to not be picked off in five straight starts in a season was Bart Starr in 1966.
- Rodgers was intercepted in Week 14 at Detroit when a deep pass down the middle went off the hands of WR Greg Jennings and into S Amari Spievey's. That snapped a streak of 181 attempts without an interception for Rodgers, good for No. 2 in franchise history. It put him behind only Bart Starr (294 in 1964-65) for the franchise record. Starr's mark ranks No. 3 in NFL history.
- The 22 giveaways on the season brought the Packers' three-year total (2008-10) to just 59 turnovers. That is the fewest over a three-year span by the Packers since the NFL went to a 16-game schedule in 1978, besting the previous mark of 67 from 1994-96.
- Over the past 12 regular-season games, the Packers have turned the ball over only 12 times. The offense has turned the ball over twice in the first three games this season, with both coming Sunday at Chicago.
- If the Packers don't commit a turnover, they're almost guaranteed to win. They have now won 45 of 49 games (.918) playing turnover-free football since a loss at Dallas, Nov. 18, 1996. Green Bay's only losses in such games during that stretch came three times against Minnesota, twice in Minneapolis (2005, '08) and once at home (2009), and in Week 15 last year at Pittsburgh.
- ►Green Bay is 21-3 (.875) in the regular season under Head Coach Mike McCarthy when it doesn't commit a turnover.
- ► Including playoffs, the Packers have won 49 of their last 53 games when they don't turn the ball over.

Giveaways in game	GB Record Since 2006
None	21-3 (.875)
One	13-8 (.619)
Two	12-11 (.522)
Three-plus	5-10 (.333)

PICKING IT UP

In 2010, S **Morgan Burnett** had his promising rookie campaign cut short when he sustained a season-ending knee injury in Week 4.

► Three games into his second season, Burnett finds himself on top of the NFL leaderboard when it comes to interceptions:

<u>Player</u>	Interceptions
1t. Morgan Burnett, GB	3
1t. Kyle Arrington, NE	3
3. 11 players	2

►With his three interceptions already this season and one last year, Burnett became the first Packer to register four interceptions in his first seven games since S Chuck Cecil in 1988. Burnett posted a career-high two interceptions at Chicago on Sunday. Combined with CB Charles Woodson's two-INT game last Sunday at Carolina, the tandem became the first Packers to do so in back-to-back games since Cecil (Week 5) and CB Ron Pitts (Week 6) in 1988.

DOPE SHEET

- ▶Burnett became the first Packer since Charles Woodson (Weeks 2-3, 2009) to record three interceptions in a two-game span.
- Last season, Burnett became only the second Packers rookie to open the season as a starter at safety since Cecil did so in 1988, joining teammate and three-time Pro Bowl selection Nick Collins (2005).
- ►With Collins lost for the season due to a neck injury sustained in Carolina in Week 2, Burnett started at free safety for the first time in his career in the veteran's place on Sunday at Chicago.
- Through Week 3, Burnett ranks second on the team with 27 tackles (21 solo), and is tied for the team lead with four passes defensed. He is the only player on the team with a sack, an interception and a forced fumble.

BREAKING DOWN THE 53

It's a balanced roster for the Packers, which holds 24 offensive players, 26 defensive players and three specialists.

- Of the 53 players on Green Bay's roster, 34 of them (64.2 percent) were drafted by the Packers.
- ▶ With six non-drafted free agents on the roster having started their career with Green Bay, 40 of the 53 players (75.5 percent) began their pro career with the Packers.
- Seven of the team's draft picks from 2011 made the team, and for the second straight season, so did three non-drafted free agents (S M.D. Jennings, LB Jamari Lattimore and LB Vic So'oto).
- More than half the players (27) on Green Bay's roster entered the league as a sixth-round or seventh-round pick or as an undrafted player.
- ► Of the 53 players on the roster, 46 of them (86.8 percent) are 28 years old or younger.
- ► For the sixth straight season, the Packers' roster was one of the five youngest ones in the league (based on Kickoff Weekend rosters). This season, Green Bay checked in tied for No. 3 with an average age of 25.74, trailing only Tampa Bay (25.17) and Seattle (25.72).
- ► The Packers were the youngest team in the league for four straight seasons (2006-09) before checking in at No. 5 in 2010 (25.92).

GREEN BAY'S ROSTER					
BY AGE 21-24 25-28 29-32 33-plus	22 players 24 players 4 players 3 players				
BY EXPERIENCE R/1 2-3 4-5 6-9 10-plus	10 players 18 players 13 players 8 players 4 players				
BY DRAFT ROUND 1st 2nd/3rd 4th/5th 6th/7th Undrafted	8 players 11 players 7 players 13 players 14 players				

THE DOPE SHEET (

BRONCOS AT PACKERS – WEEK 4

FINDING HIS WAY TO THE QUARTERBACK

Despite sitting out Green Bay's Week 6 matchup last season vs. Miami due to a hamstring injury, the first time he missed a game in his career, LB **Clay Matthews** finished No. 2 in the NFC and No. 4 in the NFL with 13.5 sacks in 2010.

- Matthews was named to his second straight Pro Bowl last season and was named NFL Defensive MVP by Pro Football Weekly/PFWA. He also earned NFC Defensive Player of the Year recognition from Sporting News and the Committee of 101.
- ►He received first-team All-Pro honors from *The Associated Press*, the first Packer LB to earn that recognition since Tim Harris in 1989. Matthews finished second to only Pittsburgh S Troy Polamalu in the *AP* Defensive Player of the Year voting.
- ►With a sack of QB Jon Kitna in the second quarter in Week 9 against Dallas, Matthews became the first Packer since the stat became official in 1982 to register a double-digit sack total in each of his first two seasons in the NFL.
- ► Matthews also posted his first career interception in Week 9, and returned the pick 62 yards for a TD on his way to earning NFC Defensive Player of the Week honors for the third time in his career. It was the second TD of his career, and both of his scores have come in primetime games. Matthews returned a fumble 42 yards for a TD in 2009 at Minnesota (Week 4) on *Monday Night Football*.
- According to the Elias Sports Bureau, Matthews became the first NFL player since sacks became an official statistic in 1982 to register double-digit sacks and a defensive TD in each of his first two seasons in the NFL.
- ►With three sacks against the Buffalo Bills in Week 2, Matthews became the first Packer to post three sacks in back-to-back games since it became an official league statistic in 1982.
- ►The performance vs. Buffalo came a week after Matthews registered a career-high three sacks in the Packers' 27-20 season-opening victory at Philadelphia.
- Matthews was named NFC Defensive Player of the Week for Week 2, and he also won the award last season for his two-sack outing vs. Baltimore in Week 13 on MNF.
- ► Matthews' six sacks in the first two games were the most ever by a Packer to start a season.
- Matthews' six sacks over a two-game span rank second in team history behind only Bryce Paup, who recorded 6.5 sacks in Weeks 3-4 in 1991. Paup posted 4.5 sacks vs. Tampa Bay on Sept. 15, and then followed that up with two more the next week at Miami on Sept. 22.
- His 33 sack yards vs. Buffalo were the most by a Packer since DE Reggie White's 35 on two sacks vs. Minnesota on Oct. 22, 1995. Matthews ranked No. 2 in the league with 93.5 sack yards on the season, trailing only Dallas LB DeMarcus Ware (110.5).
- ► Matthews forced two fumbles in 2010, including a strip of RB Brandon Jacobs that halted a Giants' drive with New York trailing 31-17 in the third quarter in Week 16.
- ► With two sacks of Falcons QB Matt Ryan in the Divisional contest, Matthews became the **first player in team history** (since 1982) to post at least one sack in each of his first three career postseason games. With 4.5 career sacks in the postseason, Matthews already ranks No. 2 in team playoff annals behind only DE Reggie White (eight).
- Matthews' 3.5 sacks last postseason were the most in franchise history (since 1982) in a single postseason.
- In 34 career regular-season games played, Matthews has posted two or more sacks in a game five times. All five of those two-sack games came

in Matthews' first 18 games in a Packers uniform, breaking White's franchise mark of four in his first 18 games with Green Bay (1993-94).

A look at where Matthews' sack total in his first 20 games ranked in NFL annals:

Player Sacks	
1. Clay Matthews, GB	17.0
2t. Leslie O'Neal, SD	16.5
2t. John Abraham, NYJ	16.5

- In 2009, Matthews set a Packers rookie record with 10 sacks on his way to earning Pro Bowl honors, the first Green Bay rookie to be named to the all-star game since Hall of Fame WR James Lofton in 1978.
- ► Here is a look at where Matthews' sack total ranks since entering the league in 2009:

<u>Player</u>	<u>Sacks</u>	
1. DeMarcus Ware, DAL	31.5	
2. Jared Allen, MIN	30.0	
3. Dwight Freeney, IND	26.5	
4. Trent Cole, PHI	25.5	
5t. Tampa Hali, KC	25.0	
5t. LaMarr Woodley, PIT	25.0	
7. Clay Matthews, GB	24.5	

THE MAN IN THE MIDDLE

With injuries along the defensive line in 2010, NT **B.J. Raji** was called upon to step up his play and his snap count in his second year in the league, and he responded in a big way.

- ► Raji led all NFL nose tackles with 6.5 sacks in 2010, including four in the final five games. That included a career-high two-sack performance at New England in Week 15.
- Raji's sack of Panthers QB Cam Newton in Week 2 gave him five sacks in the last eight regular-season games, the most by any Green Bay defender over that span.
- ► Raji rarely comes off the field for Green Bay, having taken nearly 90 percent of the defensive snaps through Week 3.
- ► After playing in 14 games with one start as a rookie in 2009, Raji was the only Green Bay defensive lineman to open every game in 2010. His career-high 66 tackles (36 solo) led the line.
- ►A Pro Bowl alternate, Raji was named to USA Today's All-Joe Team, which honors unheralded players in the league.
- ► Raji recorded the first playoff sack of his career on Jan. 15 when he brought down former college teammate Matt Ryan for a 9-yard loss at Atlanta.
- ►With an 18-yard interception return for a touchdown in the NFC Championship Game at Chicago, Raji became the first defensive lineman to post an INT for a score in franchise playoff history.
- According to STATS, Raji's 6.5 sacks were the third most in a single season among NFL nose tackles since 1990:

Nose tackle	<u>Sacks</u>
1. Jay Ratliff, DAL, 2008	7.5
2. Ken Clarke, MIN, 1990	7.0
3. B.J. Raji, GB, 2010	6.5

ON THE ROAD AGAIN

Green Bay got off to a good start away from Lambeau Field with the 30-23 victory at Carolina in Week 2, the sixth straight season that the Packers have emerged victorious in their opening road contest of the year.

- ►The Packers have been able to stay above the .500 mark on the road during McCarthy's tenure, a notable achievement in the National Football League.
- Since 2006, McCarthy's first season as the head coach in Green Bay, only 12 of 32 NFL teams have regular-season road records above .500.

<u>Team</u>	W-L record	Pct.	
New England	30-12-0	.714	
Indianapolis	28-13-0	.683	
N.Y. Giants	27-15-0	.643	
New Orleans	25-16-0	.610	
Philadelphia	25-16-1	.607	
Dallas	25-17-0	.595	
San Diego	23-18-0	.561	
Green Bay	23-19-0	.548	
Pittsburgh	23-19-0	.548	
N.Y. Jets	22-19-0	.537	
Chicago	21-20-0	.512	
Tennessee	21-20-0	.512	

294 AND COUNTING

Another packed house at Lambeau Field against the Saints in the 2011 season opener brought the stadium's consecutive sellouts streak to 294 games (278 regular season, 16 playoffs).

- ► The Week 7 crowd in 2010 of 71,107 vs. Minnesota was the third-largest regular-season crowd in Lambeau Field history.
- ► The league's longest-tenured stadium, Lambeau Field is hosting its 55th season of football this year. A total of 566,362 fans made their way through the turnstiles in the eight home contests in 2010.
- Across American professional sports, only Boston's Fenway Park (1912) and Chicago's Wrigley Field (1914) have longer tenures.

THE LAMBEAU ADVANTAGE

The crown jewel of the National Football League, Lambeau Field has long been known as one of the tougher venues to play in, particularly during the harsh Wisconsin winter.

- ► Re-establishing home-field advantage after a 4-4 mark in 2008 was one of the goals of 2009, and with the Packers finishing 6-2 at home, they accomplished that goal. Green Bay followed that up with a 7-1 mark at Lambeau Field in 2010.
- ►Head Coach Mike McCarthy stated consistently upon his arrival in Green Bay that one of the team's goals would be to reclaim the mystique of playing at Lambeau Field. Mission accomplished. The team is 27-8 (.771) over the past 35 regular-season home games, good for No. 1 in the NFC and No. 3 in the NFL over that span.
- Since Ron Wolf and Mike Holmgren began the revitalization of the franchise in 1992, Green Bay owns the best home record in the NFL. A look at the top regular-season home W-L records since the '92 season:

Team	W-L record	Pct.	
Green Bay	115-38-0	.752	
Pittsburgh	110-42-1	.722	
Denver	107-47-0	.695	
New England	105-48-0	.686	
Minnesota	104-50-0	.675	

HOME COOKING

The Packers' win over Dallas at Lambeau in November 2009 was the first step to a 7-1 finish and a playoff berth for Green Bay.

► Since that Week 10 victory over the Cowboys in '09, the Packers have been one of the best teams in the league at home. Green Bay's lone defeat since then came to Miami last season in Week 6 when the Packers fell to the Dolphins in overtime.

<u>Team</u> New England Green Bay	<u>W-L record</u> 12-0-0 12-1-0	Pct. 1.000 .923	
San Diego	12-2-0	.857	
Baltimore	11-2-0	.846	

IN THE FREE-AGENCY ERA

Talk of unrestricted free agency in the early '90s led many to forecast tough times for the small-town Green Bay Packers.

- However, Green Bay has remained among the most successful teams since the advent of free agency in 1993. The Packers have won 10 or more games 10 times since '93 and captured seven division crowns.
- A look at the most successful teams in the free-agency era:

<u>Team</u> New England	<u>W-L since '93</u> 187-104-0	<u>Pct.</u> .643	Playoff berths
Pittsburgh	183-107-1	.631	11
Green Bay	182-109-0	.625	12
Indianapolis	174-117-0	.598	12
Denver	167-124-0	.574	7

IN THE LEAGUE RANKINGS, 2011



GREEN BAY (Team)		DENVER (Team)	
Category NFC	<u>NFL</u>	Category AFC	<u>NFL</u>
Turnover Margin (+4) 3T	5T	Turnover Margin (-4) 13T	28T
Total Offense (403.3) 5	8	Total Offense (286.3) 13	27
Rushing (109.0)3	10	Rushing (76.0) 15	28
Passing (294.3) 5	9	Passing (210.3) 10	22
Total Defense (414.3) 15	29	Total Defense (334.7) 10	15
vs. Rush (55.0)1	1	vs. Rush (100.0)7	14
vs. Pass (359.3)	31	vs. Pass (234.7)9	13
Third-Down Offense (48.6%) 3	6	Third-Down Offense (47.5%) 4	7
Third-Down Defense (46.2%)15	27	Third-Down Defense (35.0%). 5T	12T
Red-Zone Offense (61.5%)2T	6T	Red-Zone Offense (50.0%)7T	11T
Red-Zone Defense (30.8%) 4	4	Red-Zone Defense (54.5%) 9	22
GREEN BAY (Individual)		DENVER (Individual)	
Category NFC	<u>NFL</u>	Category AFC	<u>NFL</u>
Rushing: Grant (157) 10	19	Rushing: McGahee (156) 10	20
Passing: Rodgers (120.9)1	1	Passing: Orton (79.1) 12	24
Receptions: Jennings (18)7	14	Receptions: Decker (15) 13T	24T

11 Rec. Yds.: Decker (214) 13

1T Interceptions: none.....

7T Sacks: Miller/Wilhite (2.0) 7T 23T

25T

Rec. Yds.: Jennings (263) 5

Sacks: Wynn (3.0) 6T

Interceptions: Burnett (3) 1

THE DOPE SHEET (

SCHEDULE NOTES


2011 OPPONENTS

2011 OPP0	INENIS			
P	at		<u>Offense</u>	Rank <u>Defense</u>
	Atlanta Falcons	.(1-2)	19	22
	at Carolina Panthers	.(1-2)	7	17
	Chicago Bears	.(1-2)	23	25
	Denver Broncos	.(1-2)	27	15
	Detroit Lions	.(3-0)	10	6
	at Kansas City Chiefs	.(0-3)	30	23
	Minnesota Vikings	.(0-3)	24	20
	New Orleans Saints	(2-1)	2	21
	at New York Giants	.(2-1)	20	18
	Oakland Raiders	.(2-1)	14	28
	St. Louis Rams	.(0-3)	21	31
	at San Diego Chargers	.(2-1)	4	8
	at Tampa Bay Buccaneers.	.(2-1)	22	24

A GLANCE AT THE SCHEDULE

The Green Bay Packers began the 2011 season at home against the New Orleans Saints. The matchup of the last two Super Bowl winners marked the first time in franchise history that the Packers opened their season on a Thursday night.

- ► The Packers went on the road in Week 2 to take on Carolina, the first of back-to-back road games for Green Bay. It was the second straight season that Green Bay played two contests away from Lambeau Field in the first three weeks.
- ► For the second straight season, the Packers visited Soldier Field in Week 3 to take on the Chicago Bears, a rematch of the 2010 NFC Championship Game.
- ► Green Bay will face another 2010 playoff foe in Week 5 when it travels to Atlanta for a Sunday night contest against the Falcons on NBC. It will be the Packers' third game against an NFC South opponent in the first five weeks.
- ► The Packers will host Minnesota in Week 10 on ESPN's *Monday Night* Football. 2011 marks the 19th consecutive season the Packers have appeared on *MNF*, the NFC's longest streak (Denver, 20).
- ► For the third time in Head Coach **Mike McCarthy's** tenure, the Packers will travel to Detroit for a Thanksgiving Day matchup. Green Bay won the previous two Thanksgiving meetings (2007, 2009) under McCarthy.
- ▶ With the *MNF* game against Minnesota and the Thanksgiving game at Detroit, the Packers will have three games in an 11-day span. Green Bay has some recent experience with a stretch similar to that, having won three contests in 12 days in 2009 (Nov. 15-26).
- Both of the Packers' December road games will be played outdoors in potential cold-weather conditions with visits to the N.Y. Giants (Week 13) and the Kansas City Chiefs (Week 15).
- Green Bay finishes the regular season with back-to-back home contests for the second straight season. The only other time the Packers have finished with two home games in consecutive seasons was 1922-23.
- ► For just the second time in franchise annals, the Packers will play on Christmas. Green Bay will host Chicago in prime time on NBC. The only other Christmas game in Packers history also came against the Bears (2005) at Lambeau Field.
- ► The Packers will be the **first NFL team** to play on Thanksgiving, Christmas and New Year's Day in the same season, with all three games coming against divisional foes.
- ►Green Bay closes against an NFC North opponent for the fifth time in the past six seasons, this time against Detroit.
- ▶ By opening at home and ending the season with two games at Lambeau Field, the Packers play just five times in front of the home crowd in the 107 days in between Sept. 8 and Dec. 25.
- Thirteen games are slated for Sunday this season, with two Thursday night contests and one on Monday night. Only six games are scheduled for noon (CT) starts with five games currently slated for 3:15 p.m. (CT).



WR Randall Cobb

Pepsi NFL Rookie of the Week - Week 1 (vs. New Orleans)

<u>QB Aaron Rodgers</u> NFC Offensive Player of the Week - Week 1 (vs. New Orleans)

THE DOPE SHEET

STREAKS & MILESTONES

76 CHAD CLIFTON

- ► Has played in 162 career games, including 157 starts. Is one of only 15 players and four offensive linemen in team history to play 160 career games in a Green Bay uniform.
- ► Has started 125 of the last 131 games since returning from a serious pelvic injury that ended his 2002 season.

2 MASON CROSBY

- His 509 career points (2006-2010) ranked No. 2 in NFL history for the most points scored by a player in his first four seasons, trailing only New England K Stephen Gostkowski (513, 2006-09).
- Holds the NFL record for most points scored by a player in his first three seasons (397), breaking the mark held by Gostkowski (388, 2006-08).
- Set a franchise record with a 56-yard field goal in Week 1 at Philadelphia, eclipsing the mark of 54 previously held by three kickers (Chris Jacke, Ryan Longwell and Dave Rayner).
- ► For his career, has hit 76-of-84 field goals (90.5 percent) from 39 yards and closer.
- ► Has hit 26-of-37 field goals (70.3 percent) from 40-49 yards.
- Has hit 10-of-21 field goals (47.6 percent) from 50-plus yards.
- Ranks No. 6 in team annals with 536 career points, needing 11 more points to surpass No. 5 Jim Taylor (546).

80 DONALD DRIVER

- ► Has 9,666 career receiving yards, which ranks No. 1 on the franchise's all-time list. Surpassed James Lofton (9,656) at Carolina in Week 2.
- Surpassed Sterling Sharpe (595) in 2009 to become the franchise's alltime leader in receptions. Driver now has 703 career catches.
- ► Had a reception in 133 consecutive games, besting the franchise's previous long streak of Sharpe's 103 (1988-94), before not catching a pass in Week 7 last season against Minnesota.
- ► In 2010, had 50-plus receptions for the ninth time, extending his franchise record. Lofton and Sharpe each had seven seasons with 50-plus catches.
- ► Is the all-time leading receiver at Lambeau Field, with 4,686 career receiving yards at the stadium.
- Also is Lambeau Field's all-time leader in receptions with 337.
- Topped the 1,000-yard receiving mark for a seventh overall season and sixth consecutive in 2009, extending his own team record in each category.
- ►With a TD catch vs. Detroit in Week 4, moved into sole possession of No. 2 spot with 22 TD catches at Lambeau Field. Antonio Freeman (36) ranks first in the stadium's history.
- ►Has 22 career 100-yard receiving games, No. 4 in team history. Needs two more games to equal No. 3 Don Hutson (24) on the all-time list.
- ►With 53 career TD receptions, joins Hutson (99), Sharpe (65), Freeman (57) and Max McGee (50) as the only Packers with 50 career TD catches.
- Ranks No. 3 all-time in yards from scrimmage with 9,883, moving past Jim Taylor (9,712) last season in Week 14 at Detroit.

50 A.J. HAWK

- Has played in all 83 games in his career, including 80 starts, and has posted 25 double-digit tackle games.
- Posted a career-high three interceptions in 2010, a total that also was tied for No. 1 among NFL LBs.
- ► In 2009, was one of only 10 NFL linebackers to record at least 85 tackles, two interceptions and a sack.
- ► Has led the team in tackles three times during his career (2006, 2008, 2010).

85 GREG JENNINGS

- ►With 12 TD receptions in 2010, joined Sterling Sharpe, Antonio Freeman and Billy Howton as the only Packers to post 12-plus TD catches in two seasons.
- ► By eclipsing the 1,000-yard receiving mark last season, became the fifth player in team history to post three straight 1,000-yard receiving seasons, joining Lofton, Sharpe, Freeman and Driver.
- His four career catches of 80-plus yards are a franchise record and tied for most among active NFL players with Baltimore WR Lee Evans.
- ► His 28 catches of 40-plus yards since 2007 lead all NFL players.
- ►Had 119 receiving yards on Sunday at Chicago for his 20th career 100yard game. That ties him with WR Antonio Freeman for No. 5 in team history.
- ►In Week 16 last season against the Giants, surpassed 5,000 career receiving yards in his 74th career game, making him the fourth fastest to 5,000 yards receiving in team annals.
- Ranks No. 9 in team history with 5,485 career receiving yards. With 97 more yards, will surpass No. 8 Billy Howton (5,581).
- Ranks No. 9 in franchise annals with 340 career catches. Needs six more receptions to surpass No. 8 Max McGee (345).
- Ranks No. 8 in team history with 42 TD catches. Needs two more TD grabs to surpass No. 7 Billy Howton (43).

52 CLAY MATTHEWS

- ► His 17 sacks in his first 20 games were the most by an NFL player to start his career, eclipsing the mark of 16.5 set by Leslie O'Neal (1986, 1988) and John Abraham (2000-01).
- ► Is the first NFL player since sacks became an official stat in 1982 to post a double-digit sack total and a defensive TD in each of his first two seasons in the league.
- First player in franchise annals to post 10-plus sacks in each of his first two years in the NFL.
- Ranks No. 13 in team history with 24.5 career sacks. Needs a half-sack to surpass No. 12 Sean Jones (24.5) and 1.5 sacks to surpass No. 11 Robert Brown (25.5).
- Became first player in team history since sacks became an official league statistic in 1982 to post back-to-back three-sack games (Weeks 1-2, 2010).
- ► Is tied for No. 4 in the NFL with 24.5 sacks since 2009.
- Set franchise rookie record with 10 sacks in 2009.



Two years after he co-founded the Packers with Curly Lambeau, George Calhoun began writing a piece called The Dope Sheet, which served as the official press release and game program from 1921-24.

THE DOPE SHEET (

STREAKS & MILESTONES

12 AARON RODGERS

- ▶ Ranks No. 1 in NFL history with a 99.8 career passer rating.
- ► With a 101.2 rating last season, became the first quarterback in team history to post back-to-back 100-plus passer rating seasons.
- ► Became the first player in NFL history to post 4,000 yards passing in each of his first two seasons as a starter (2008-09).
- Surpassed the 10,000-yard mark for his career in 2010 at Washington in Week 5, becoming just the sixth QB in franchise history to top that mark.
- Threw 70 TD passes in his first 40 career starts, a franchise record.
- ►Finished the '09 season with 4,434 passing yards, No. 2 on the franchise's single-season list behind Lynn Dickey (4,458, 1983).
- His passer rating of 103.2 in 2009 was the second-best single-season mark in franchise history, behind Bart Starr's 105.0 in 1966 (min. 200 attempts).
- ► In 2009, became first QB in NFL history to throw 30 or more TDs, seven or fewer INTs, and rush for five TDs in the same season.
- ► Joined Steve Young (San Francisco, 1998) as the only quarterbacks in NFL history to throw for 4,000 yards and 30 TDs and rush for 300 yards and five TDs in the same season.
- ► Has 16 career 300-yard games, 16 three-TD games and 28 zero-INT games.
- ► In 50 career starts, has eclipsed a 100.0-plus passer rating 28 times. That set an NFL record for quarterbacks whose careers started since 1970.
- ►His 155.4 passer rating at Cleveland in Week 7 in 2009 was the franchise's highest single-game total (min. 20 attempts), besting Brett Favre's 154.9 rating set in Oakland on Dec. 22, 2003.
- ►Has registered a passer rating over 110.0 in four consecutive games twice in his career (Weeks 3-7, 2009; Week 9, Weeks 11-13, 2010), one of only two quarterbacks in franchise history (Bart Starr, 1966) to accomplish the feat in a single season.
- ► Is the only NFL QB since the 1970 merger to post four straight 110-plus rating games in back-to-back seasons.
- ► Is the fourth player in Packers history to surpass the 4,000-yard mark in a season, joining Lynn Dickey (1), Brett Favre (5) and Don Majkowski (1).
- ►Has posted four or more rushing TDs each of the past three seasons (2008-10), becoming only the second Packers QB to accomplish that feat (Tobin Rote, 1954-56), and has eclipsed 300 rushing yards in backto-back seasons, the first since Rote in 1954-56.
- His four-TD, zero-INT game vs. the N.Y. Giants last season in Week 16 was the 10th game in which he had three-or-more touchdown passes and no interceptions. That was an NFL record for the most games of that type by a quarterback within three seasons of his first NFL start, topping Kurt Warner's mark of nine from 1999-2001.

38 TRAMON WILLIAMS

- ► Led the team with a career-high 23 passes defensed in 2010.
- Starting with his first career interception in the 2007 regular-season finale, has 16 interceptions in the last 50 games.
- ► Posted a career-high six interceptions in 2010, topping his previous career best of five in 2008.
- ► Is the only non-drafted free agent in the NFL to post four or more interceptions each of the past three seasons (2008-10).

21 CHARLES WOODSON

- ►His nine defensive touchdowns with Green Bay (eight interceptions, one fumble recovery) are a team record.
- ►With eight interception returns for scores, ranks No. 1 on Green Bay's all-time list, eclipsing the previous mark set by Herb Adderley (seven, 1961-69).
- ►For his career, has 10 INT-return TDs, which ranks No. 3 in NFL history behind only Rod Woodson (12) and Darren Sharper (11).
- Ranks No. 3 in the league with 402 INT return yards since 2008, trailing only Baltimore S Ed Reed (583) and teammate Nick Collins (439).
- ► His five forced fumbles this season were a career high and the most by a Packer since LB/DE Keith McKenzie posted five in 1999.
- ► In 2009, established career highs in interceptions (9, tied league lead), and interception returns for TDs (3, tied league lead and team record), and matched a then career high with four forced fumbles.
- Has 49 career interceptions, 32 in 81 games since coming to Green Bay in 2006. Woodson had 17 interceptions in 106 games with Oakland.
- Woodson's 20 interceptions since 2008 rank No. 3 among all NFL players (Reed, 22; Philadelphia CB Asante Samuel, 21).
- Became the fourth player in NFL history since sacks became an official statistic in 1982 to record at least nine interceptions and two sacks in a single season. Is the only player in NFL history to post at least seven interceptions and two sacks in back-to-back seasons.
- ► In 2009, became the first NFC player to win the conference's Defensive Player of the Month award multiple times in one season (Sept., Nov., Dec.).
- ► With nine interceptions in 2009, became only the second player in franchise history to post at least seven interceptions in three different seasons (Bobby Dillon, 1953-57).
- ►With two interceptions against Carolina in Week 2, recorded the sixth multi-interception game of his career. Five of those games have come with Green Bay.
- Became the first NFL player since sacks became an official statistic in 1982 to record two interceptions, an interception for a touchdown, a sack and a fumble recovery in the same game when he posted all of those statistics at Detroit on Thanksgiving in 2009.

PRONUNCIATION GUIDE

PLAYERS

Bryan Bulagabuh-LAH-gah
Robert Francois
Brett Goode GEWD
John Kuhn
Tim Masthay MAS-tay
Ryan PickettPICK-ett
Andrew QuarlessQUAR-liss
B.J. RajiRAH-jee
Derek Sherrod sher-ROD
Josh Sitton SITT-en

Vic So'oto	 	so-OH-toe
Tramon Williams	 	truh-MAHN

COACHES

James Campen		KAMP-en
Tom Clements .		KLEMM-ints
Jerry Fontenot .		FON-tin-oh
Ben McAdoo	M	ACK-ah-doo
Shawn Slocum .	S	LOW-kumm
Mike Trgovac	T	ER-guh-vac

PACKERS PROJECTED STARTERS – OFFENSE

WR Greg Jennings, 5-11, 198, 6th Year, Western Michigan

- One of just five receivers in team history to post three consecutive 1,000-yard seasons and one of only four to catch 12 touchdown passes in two different years.
- Ranks in the top 10 in franchise history in receiving yards (9th, 5,485), receptions (9th, 340) and touchdown catches (8th, 42).
- ► Leads the NFL with 28 catches of 40-plus yards over the past four-plus seasons and leads the league with 52 receptions of 25-plus yards since 2007.
- ► His 3,933 receiving yards since 2008 rank No. 4 in the NFL and his 27 TD receptions since '08 rank tied for No. 5 in the league.

LT Chad Clifton, 6-5, 320, 12th Year, Tennessee

- Earned Pro Bowl recognition last season for the second time in his career as he was voted into the all-star game for the first time, having served as an injury replacement in 2007.
- Has blocked for five of the top eight single-season rushers in franchise history (Ahman Green, 2001-03; Ryan Grant; 2008-09), and has helped pave the way for a 1,000-yard rusher in eight of his first 11 seasons in Green Bay.
- Reached the 160-game career milestone in Week 1, making him only the fourth offensive lineman in franchise history to do so.
- Has started 125 of 131 games (135 of 141 including playoffs) at left tackle since returning to the field in '03 from the serious pelvic injury that ended his 2002 season.

LG T.J. Lang, 6-4, 318, Third Year, Eastern Michigan

- Served as reserve at tackle and guard in his second season while also seeing limited action on defense as an emergency lineman in shortyardage situations.
- Played three different positions up front during his rookie campaign, starting games at both tackle spots and becoming the first Packers rookie to start consecutive games at left tackle since Chad Clifton in 2000.
- Began his college career as a defensive lineman, but converted to the offensive line as a sophomore and started 36 straight games (10 at RT, 26 at LT) over his final three years.

C Scott Wells, 6-2, 300, 8th Year, Tennessee

- Started all 16 contests for the second time in his career and earned All-NFC recognition from *Pro Football Weekly* in 2010.
- Has played in 98 games with 87 starts during his seven-plus seasons in Green Bay, with 75 starts at center the past five-plus seasons.
- Part of an offense that ranked No. 9 in the league in total yards last season, the fifth straight year the offense has ranked in the top 10.
- A key blocker in Ryan Grant's back-to-back 1,200-yard rushing seasons in 2008-09, helping Grant become only the third running back in team history to accomplish that feat.

RG Josh Sitton, 6-3, 318, 4th Year, Central Florida

- ► Was named 2010 Offensive Lineman of the Year by the NFL Alumni Association and was selected as a Pro Bowl alternate.
- ► Is the only Packer on either side of the ball to not miss a snap over the past two seasons. Has started 36 straight regular-season games.
- According to STATS LLC, did not allow a sack all season and was flagged for holding only one time in 2010.
- Known best for his run blocking, was a key cog in Ryan Grant's careerbest 1,253-yard season in 2009, the sixth-best single-season rushing total in franchise annals.

RT Bryan Bulaga, 6-5, 314, 2nd Year, Iowa

- Started the final 12 games of 2010 and the entire postseason at right tackle after taking over for veteran Mark Tauscher (shoulder), the most regularseason starts by a Packers rookie tackle since Tauscher's 14 in 2000.
- ► Named to the Pro Football Weekly/PFWA all-rookie team.
- Capped his impressive rookie season by becoming the youngest player, according to STATS LLC, to ever start in the Super Bowl (21 years, 322 days) and turned in a commendable performance against Pittsburgh pass rusher LaMarr Woodley.

TE Jermichael Finley, 6-5, 247 4th Year, Texas

Ranks No. 5 in the NFL among tight ends with 206 receiving yards and is tied for No. 3 with three TD catches this season.

DOPE SHEET

- ► In 2010, led the team in receiving yards (301) and per-catch average (14.3) through four games before going down for the season with a knee injury on the second offensive snap at Washington in Week 5.
- In breakout 2009 campaign, posted second-most catches in a single season by a Green Bay tight end (55) and fifth-most yards (676), despite missing three games with a knee injury.
- ► Finished '09 with Green Bay playoff-record 159 receiving yards in NFC Wild Card loss at Arizona, the second-most productive game by a tight end in NFL postseason history behind San Diego's Kellen Winslow (166 yards, Jan. 2, 1982, vs. Miami).

WR Donald Driver, 6-0, 194, 13th Year, Alcorn State

- Ranks first on the franchise's all-time list for receptions with 703 and receiving yards (9,666).
- Has caught 50 or more passes in a season a franchise-best nine times, topping Lofton and Sterling Sharpe (seven each).
- Extended two team records in 2009 with his seventh 1,000-yard season and sixth straight. Indianapolis' Reggie Wayne was the only other player in the league to have a 1,000-yard season each of those six years (2004-09).
- Was credited with his fourth career Pro Bowl selection in 2010 since he would have been named to the all-star squad as an injury replacement for DeSean Jackson had the Packers not been preparing for Super Bowl XLV.

QB Aaron Rodgers, 6-2, 225, 7th Year, California

- ▶ Leads the NFL this season in passer rating (120.9) and completion percentage (71.8).
- His career passer rating of 99.8 ranks No. 1 in NFL history (min. 1,500 attempts).
- In 50 regular-season starts, has posted 16 games with 300-plus passing yards, 28 without an interception and 28 with a 100-plus passer rating.
- Posted 12,394 passing yards from 2008-10, which ranked No. 2 in league history behind only Kurt Warner (12,612, 1999-2001) for the most passing yards by a QB in his first three seasons as a starter.
- ▶ Became the first quarterback in NFL history to throw for more than 4,000 yards in each of his first two seasons (2008-09) as a starter.

RB Ryan Grant, 6-1, 222, 5th Year, Notre Dame

- Leads the team with 157 yards on 32 carries (4.9 avg.). Is returning from a season-ending ankle injury suffered in the 2010 season opener at Philadelphia, which ended a streak of 48 consecutive games played (51 including playoffs).
- ► Topped 1,200 rushing yards in both 2008 and 2009, only the third back in team history to do so in consecutive years (Ahman Green, 2001-03; Jim Taylor, 1961-62) and one of only four backs in the NFL to do so those years (Adrian Peterson, Thomas Jones, Chris Johnson).
- ► Has a career-long streak of 331 carries without a fumble, with his last fumble on a rushing play coming in the third quarter of the 2008 season finale vs. Detroit. His lone fumble in 2009 came on a pass reception (Week 2 vs. Cincinnati).

FB John Kuhn, 6-0, 250, 6th Year, Shippensburg

- Has played in 65 of 67 games (72 of 74 including playoffs) during his four-plus seasons in Green Bay.
- Set or matched his career high in every offensive category in 2010.
- Only player on the team to have a rushing and receiving touchdown each of the past three seasons, and is the first Packer to achieve that feat since RB Ahman Green (2002-04).
- ► Converted 10-of-12 opportunities on third-and-1 or fourth-and-1 in 2010, an 83.3 percentage that ranked No. 3 in the NFL among players with 10 attempts.

PACKERS PROJECTED STARTERS – DEFENSE

LDE Ryan Pickett, 6-2, 340, 11th Year, Ohio State

- Has played in 151 of a possible 163 regular-season games during his career, missing just seven contests due to injury.
- ► Unselfishly made the transition to left defensive end after serving as the starting nose tackle in 2009, the first year of defensive coordinator Dom Capers' 3-4 scheme. Played in 14 games with 12 starts last season, finishing with 53 tackles (27 solo), a sack, a fumble recovery and a pass defensed.
- ► Key component of Packers' No. 1-ranked rushing defense in 2009 (franchise-record 83.3 yards allowed per game), the first time in team history that Green Bay led the league in that category.

NT B.J. Raji, 6-2, 337, 3rd Year, Boston College

- ► Led all NFL nose tackles with 6½ sacks in 2010, the third most recorded by a nose tackle since 1990 (according to STATS LLC).
- ► Was the only Green Bay defensive lineman to open every game in 2010, with his career-high 66 tackles (36 solo) pacing the line.
- Selected as a Pro Bowl alternate and was named to USA Today's All-Joe Team, which honors unheralded players in the league.
- Added 12 tackles, a sack, two passes defensed and an interception in the postseason, highlighted by an 18-yard INT return for a score at Chicago in the NFC Championship Game that put Green Bay up 21-7 in the eventual 21-14 victory.

RDE Jarius Wynn, 6-3, 285, 3rd Year, Georgia

- Leads the team with a career-high three sacks this season, including a career-best two at Chicago this past Sunday.
- Saw action primarily as a down lineman in nickel in his first two seasons, but has stepped into a more significant role due to the injury of second-year DE Mike Neal.
- ► Was waived by the team in the final roster cutdown in 2010, but was re-signed by the club heading into Week 2 after DE Justin Harrell was lost for the season due to a knee injury.

LOLB Clay Matthews, 6-3, 255, 3rd Year, Southen California

- ▶ Became the first Packer since RB John Brockington (1971-72) to earn Pro Bowl recognition in each of his first two seasons in the NFL.
- ▶ Named first-team All-Pro by *The Associated Press* in 2010, the first Green Bay LB to earn that honor since Tim Harris in 1989. Finished second to Pittsburgh safety Troy Polamalu in the *AP's* Defensive Player of the Year voting.
- Is the only Packer (since 1982) to record a double-digit sack total in each of his first two seasons in the league.
- ► Was named NFL Defensive MVP by *Pro Football Weekly*, and also earned NFL Defensive Player of the Year recognition from *Sporting News* and NFC Defensive Player of the Year honors from the Committee of 101 in 2010.

BLB A.J. Hawk, 6-1, 247, 6th Year, Ohio State

- Has either led the team or finished second in tackles in each of his five seasons.
- Hasn't missed a game in his career, playing in all 83 contests with 80 starts. The only two non-starts came in both Minnesota games in '09 and the season opener in 2010 at Philadelphia when Packers opened in nickel defense.
- Tied for No. 1 among NFL linebackers in 2010 with a career-high three interceptions, and is tied for No. 1 with five interceptions over the past two seasons. Earned first career Pro Bowl selection in 2010.
- Has posted 637 tackles (452 solo), nine sacks, eight interceptions, 30 passes defensed, two forced fumbles and four fumble recoveries during his career.

MLB Desmond Bishop, 6-2, 238, 5th Year, California

- Leads the team with 30 tackles (25 solo) this season.
- Started the final 12 games of the season in 2010 and finished second on the team with 121 tackles (82 solo), three sacks and an interception, all career highs.

- Led the linebackers with a career-high 10 passes defensed in 2010, the most by a Green Bay LB since John Anderson registered 15 in 1981.
- Paced the team with a career-high 22 special teams tackles in 2009, and his 50 tackles on special teams from 2007-10 were tied for the team lead (Jarrett Bush) over that span.

ROLB Erik Walden, 6-2, 250, 4th Year, Middle Tennessee St.

- Signed by the Packers as a free agent on Oct. 27, 2010, went on to appear in nine games with two starts along with another three starts in the postseason.
- Earned NFC Defensive Player of the Week honors for his Week 17 performance vs. Chicago when he recorded a career-high three sacks and a career-best 16 tackles.
- Originally a sixth-round draft choice by the Dallas Cowboys in 2008, he played in a total of 28 games for Kansas City and Miami from 2008-10.

LCB Charles Woodson, 6-1, 202, 14th Year, Michigan

- In 2010, earned third straight and seventh career Pro Bowl bid, won first Super Bowl in his 13 seasons in the NFL, and returned his 10th interception for a touchdown to move into the No. 3 spot in league history.
- Holds the franchise record with nine defensive TDs (eight INTs, one fumble return), eclipsing CB Herb Adderley and S Darren Sharper (seven each) in '09 for the team mark.
- ▶ Named NFL Defensive Player of the Year by *The Associated Press* in 2009, becoming only the second Packer to win the award (DE Reggie White, 1998) and the oldest defensive back to earn the honor.
- In '09, posted a career-high nine interceptions, and earned NFC Defensive Player of the Month honors three times. Became first defensive player in the NFL to win a monthly award three times in the same season.

RCB Tramon Williams, 5-11, 191, 5th Year, Louisiana Tech

- ▶ Ranked No. 1 in the NFL with a combined nine interceptions (six in regular season, three in postseason) in 2010.
- Posted career highs in tackles (63), interceptions (six) and passes defensed (23) on his way to being selected to the Pro Bowl in 2010 as an injury replacement.
- ▶ With three interceptions during the 2010 playoffs, tied Joe Laws (1944) and Craig Newsome (1996) for the franchise single-postseason record.
- In Week 5 at Washington last season, he became the first player in franchise history to post a 50-yard punt return (52 yards) and a 60-yard INT return (64 yards) in the same game.

SS Charlie Peprah, 5-11, 203, 6th Year, Alabama

- Stepped into the starting SS spot in 2010 following rookie Morgan Burnett's season-ending knee injury in Week 4 and posted career highs in every major statistical category.
- Appeared in 14 games with 11 starts last season and registered 64 tackles (50 solo), two interceptions and seven passes defensed.
- Played in 37 games for the Packers from 2006-08, primarily on special teams and returned to Green Bay in 2010 after spending the second half of the 2009 season with Atlanta.

FS Morgan Burnett, 6-1, 209, 2nd Year, Georgia Tech

- Is tied for the NFL lead with three interceptions. Is the first Packer to post four interceptions in his first seven games since S Chuck Cecil (1988).
- Ranks No. 2 on the team with 27 tackles (21 solo) through Week 2 and is the only player on the team to record a sack, an interception and a forced fumble.
- In 2010, became only the second Packers rookie to open the season as a starter at safety since Cecil in 1988, joining teammate and three-time Pro Bowl selection Nick Collins (2005).
- Started the first four games of the season at SS before sustaining a season-ending knee injury vs. Detroit in Week 4.
- In just three seasons at Georgia Tech, intercepted 14 passes, two shy of the school's career record.

Unofficial, Sept. 27, 2011

DUPE SH

OFFENSE

89	James Jones	<u>18</u>	Randall Cobb
<u>78</u>	Derek Sherrod		
<u>78</u>	Derek Sherrod		
62	Evan Dietrich-Smith		
74	Marshall Newhouse		
74	Marshall Newhouse		
81	Andrew Quarless	83	Tom Crabtree
<u>84</u>	<u>D.J. Williams</u>	<u>82</u>	<u>Ryan Taylor</u>
87	Jordy Nelson		
10	Matt Flynn		
44	James Starks	<u>20</u>	<u>Alex Green</u>

DEFENSE

	98	C.J. Wilson		
	95	Howard Green		
	96	Mike Neal		
	59	Brad Jones	<u>97</u>	<u>Vic So'oto</u>
	49	Robert Francois		
p	<u>51</u>	D.J. Smith		
	58	Frank Zombo	<u>57</u>	<u>Jamari Lattimore</u>
n	22	Pat Lee	24	Jarrett Bush
S	37	Sam Shields	<u>31</u>	<u>Davon House</u>
	<u>43</u>	<u>M.D. Jennings</u>		
	<u>43</u>	<u>M.D. Jennings</u>		
	<u>S</u> F	PECIAL TEAMS		

8	Tim Masthay
2	Mason Crosby
<u>18</u>	<u>Randall Cobb</u>
87	Jordy Nelson
<u>20</u>	<u>Alex Green</u>
62	Evan Dietrich-Smith

Evan Dietrich-Smith

62

- **Tramon Williams** 38
- 87 Jordy Nelson
- 22 Pat Lee

WR:	85	Greg Jennings
LT:	76	Chad Clifton
LG:	70	T.J. Lang
C:	63	Scott Wells
RG:	71	Josh Sitton
RT:	75	Bryan Bulaga
TE:	88	Jermichael Finley
WR:	80	Donald Driver
QB:	12	Aaron Rodgers
RB:	25	Ryan Grant
FB:	30	John Kuhn

LDE:	79	Ryan Pickett
NT:	90	B.J. Raji
RDE:	94	Jarius Wynn
LOLB:	52	Clay Matthews
BLB:	50	A.J. Hawk
MLB:	55	Desmond Bishop
ROLB:	93	Erik Walden
LCB:	21	Charles Woodson
RCB:	38	Tramon Williams
SS:	26	Charlie Peprah
FS:	42	Morgan Burnett
K:	2	Mason Crosby
D.	Q	Tim Maethay

N .	2	10103011 010309
P:	8	Tim Masthay
H:	8	Tim Masthay
PR:	<u>18</u>	<u>Randall Cobb</u>
KR:	<u>18</u>	Randall Cobb
PC: KC:	61 61	Brett Goode Brett Goode

Rookies and first-year players are underlined

COACH LOCATIONS

- Coaches' Box: Dom Capers (defensive coordinator), Joel Hilgenberg (offensive quality control), Scott McCurley (defensive quality control), Joe Philbin (offensive coordinator), John Rushing (asst. wide receivers/special teams) and Joe Whitt Jr. (secondary - cornerbacks).
- Sideline: Edgar Bennett (wide receivers), James Campen (offensive line), Tom Clements (quarterbacks), Mike Eavrs (research and development), Jerry Fontenot (running backs), Kevin Greene (outside linebackers), Ben McAdoo (tight ends), Chad Morton (special teams assistant), Winston Moss (inside linebackers/asst. head coach), Darren Perry (secondary - safeties), Shawn Slocum (special teams coordinator) and Mike Trgovac (defensive line).

THE DOPE SHEET

HOW THE PACKERS WERE BUILT

Year	Record	Draft (34)	Trades (1)	Free Agents (15)
1999	8-8-0	WR Donald Driver D7b		
2000	9-7-0	T Chad Clifton D2		
2001	12-4-0			
2002	12-4-0			
2003	10-6-0			
2004	10-6-0	C Scott Wells D7 (FA-04)		
2005	4-12-0	QB Aaron Rodgers D1		
		S Nick Collins D2a		
2006	8-8-0	LB A.J. Hawk D1		DE Ryan Pickett (UFA)
		WR Greg Jennings D2b		CB Tramon Williams
				CB Charles Woodson (UFA)
2007	13-3-0	WR James Jones D3a	RB Ryan Grant (NYG)	
		LB Desmond Bishop D6b		
		K Mason Crosby D6c		
2008	6-10-0	WR Jordy Nelson D2a		LS Brett Goode
		CB Pat Lee D2c		
		TE Jermichael Finley D3		
		G Josh Sitton D4b		
		QB Matt Flynn D7a		
2009	11-5-0	NT B.J. Raji D1a		LB Robert Francois
		LB Clay Matthews D1b		
		G/T T.J. Lang D4		
		DE Jarius Wynn D6a (FA-10)		
		LB Brad Jones D7		
2010	10-6-0	T Bryan Bulaga D1		TE Tom Crabtree
		DE Mike Neal D2		C/G Evan Dietrich-Smith
		S Morgan Burnett D3		P Tim Masthay
		TE Andrew Quarless D5a		S Charlie Peprah
		G/T Marshall Newhouse D5b		CB Sam Shields
		RB James Starks D6		LB Erik Walden
		DE C.J. Wilson D7		LB Frank Zombo
2011	3-0-0	T/G Derek Sherrod D1		S M.D. Jennings
		WR Randall Cobb D2		LB Jamari Lattimore
		RB Alex Green D3		LB Vic So'oto
		CB Davon House D4		
		TE D.J. Williams D5		
		LB D.J. Smith D6b		
		LD D.J. SIIIIIII DOD		

Waivers (3): CB/S Jarrett Bush (from Carolina), 2006; FB John Kuhn (from Pittsburgh), 2007; NT Howard Green (from N.Y. Jets), 2010.

2011 REGULAR-SEASON STATISTICS

						Packers	Орро	nent
TOTAL FIRST DOWNS						64		65
RUSHING						21		12
PASSING						40		49
PENALTY						3		4
3RD DOWN: MADE/ATT						18/37		18/39
3RD DOWN PCT.						48.6		46.2
4TH DOWN: MADE/ATT						0/1		0/3
4TH DOWN PCT						0.0		0.0
POSSESSION AVG						32:36		7:24
TOTAL NET YARDS						1210	_	1243
AVG. PER GAME						403.3		414.3
							4	
TOTAL PLAYS						185		196
AVG. PER PLAY						6.5		6.3
NET YARDS RUSHING						327		165
AVG. PER GAME						109.0		55.0
TOTAL RUSHES						77		54
NET YARDS PASSING						883		1078
AVG. PER GAME						294.3		359.3
SACKED/YARDS LOST						5/34		10/75
GROSS YARDS						917		1153
ATT./COMPLETIONS						103/74	10	32/81
COMPLETION PCT						71.8		61.4
HAD INTERCEPTED						1		5
PUNTS/AVERAGE						13/39.6	11/	/42.8
NET PUNTING AVG						13/27.8	11	/37.0
PENALTIES/YARDS						20/140	19	/135
FUMBLES/BALL LOST						2/2		5/2
TOUCHDOWNS						12		8
RUSHING.						3		1
PASSING						8		6
RETURNS						1		1
NETONNO						1		1
SCORE BY PERIODS			21	Q2	Q3	Q4	от	PTS
PACKERS			28	24	26	21	0	99
OPPONENTS		1	17	23	10	24	0	74
SCORING	TD -	Bu	Da	. Bt	К-РАТ	FG	s	PTS
Mason Crosby	0	пи · 0	• га •	0	12/12	5/5	0	27
Jermichael Finley	3	0	3	0	12/12	5/5	0	18
Randall Cobb	2	0	1	1			0	12
Greg Jennings	2	0	2	0			0	12
John Kuhn	2	2	2	0			0	12
	2	2	2	0			0	12
Jordy Nelson.	2	1	-	0			0	
James Starks	12	3	0 8	0 1	12/12	E/E	-	6
PACKERS		-	-			5/5	0	99
OPPONENTS	8	1	6	1	8/8	6/6	0	74
2-Pt Conversions: Packers	0-0,	Op	oon	ents U-O				

SACKS: Jarius Wynn 3, Jarrett Bush 1.5, Desmond Bishop 1, Morgan Burnett 1, Clay Matthews 1, B.J. Raji 1, Erik Walden 1, A.J. Hawk 0.5, PACKERS 10, OPPONENTS 5

<u>RUSHING</u>	No	Yds	Avg	Long	TD
Ryan Grant	32	157	4.9	14	0
James Starks	32	147	4.6	40	1
Aaron Rodgers	10	17	1.7	8	0
John Kuhn	3	6	2.0	4	2
PACKERS	77	327	4.2	40	3
OPPONENTS	54	165	3.1	21	1

RECEIVING Greg Jennings. Jermichael Finley Jordy Nelson. James Jones. James Starks Randall Cobb Donald Driver. John Kuhn Ryan Grant Tom Crabtree PACKERS	· · · · · · · · · · · · · · · · · · ·	No 18 15 10 6 5 5 4 4 1 74	Yds 263 206 201 40 39 73 51 21 19 4 917	Avg 14.6 13.7 20.1 6.7 6.5 14.6 10.2 5.3 4.8 4.0 12.4	Long 49t 39 84t 15 11 32t 16 7 8 4 84t	TD 2 3 2 0 0 1 0 0 0 0 8
OPPONENTS		81	1153	14.2	62	6
INTERCEPTIONS Morgan Burnett. Charles Woodson PACKERS OPPONENTS		No 3 2 5 1	Yds 0 6 6 0	Avg 0.0 3.0 1.2 0.0	Long 0 5 5 0	TD 0 0 0 0
PUNTINGNoTim Masthay13PACKERS13OPPONENTS11	Yds 515 515 471	Avg 39.6 39.6 42.8	27.8 27.8	TB I 1 1 1	n 20 LG 2 52 2 52 1 53	Blk 0 0 0
PUNT RETURNS Randall Cobb PACKERS OPPONENTS	Ret 6 6 6	FC 4 4 2	Yds 44 44 133	Avg 7.3 7.3 22.2	Long 17 17 72t	TD 0 0 1
KICKOFF RETURNS Randall Cobb Donald Driver PACKERS OPPONENTS		No 4 1 5 11	Yds 183 5 188 254	Avg 45.8 5.0 37.6 23.1	Long 108t 5 108t 57	TD 1 0 1 0
 FIELD GOALS Mason Crosby PACKERS OPPONENTS	1-19 1/1 1/1 0/0	1	29 3 /1 /1 /3	0-39 3/3 3/3 3/3 3/3	40-49 0/0 0/0 0/0	50+ 0/0 0/0 0/0

10

DOPE SHEET

Crosby: () (37G, 19G, 34G) (37G, 28G) Opponents: (30G, 38G) (20G, 33G, 21G) (25G)

PASSING	Att	Cmp	Yds	Cmp%	Yds/Att	TD	TD%	Int	Int%	Long	Sack/Lost	Rating
Aaron Rodgers	103	74	917	71.8	8.90	8	7.8	1	1.0	84t	5/34	120.9
PACKERS	103	74	917	71.8	8.90	8	7.8	1	1.0	84t	5/34	120.9
OPPONENTS	132	81	1153	61.4	8.73	6	4.5	5	3.8	62	10/75	89.0

THE DOPE SHEET

2011 REGULAR-SEASON DEFENSIVE STATISTICS

Official totals - based on coaches' film review, through Sept. 25 at Chicago

SPECIAL TEAMS

	Total			Sacks/	Int/	Fum	For	Pass
<u>Player</u>	Tackles	<u>Solo</u>	<u>Asst</u>	<u>Yards</u>	<u>Yards</u>	Rec	<u>Fum</u>	Def
Desmond Bishop	. 30	25	5	1.0/13.0	0/0	0	0	0
Morgan Burnett	. 27	21	6	1.0/3.0	3/0	0	1	4
Clay Matthews		11	6	1.0/0.0	0/0	0	0	1
Erik Walden	. 16	11	5	1.0/13.0	0/0	0	0	1
Charles Woodson	. 13	10	3	0.0/0.0	2/6	1	0	3
Jarius Wynn	. 12	9	3	3.0/16.0	0/0	0	0	0
A.J. Hawk	. 11	8	3	0.5/5.0	0/0	0	0	1
Nick Collins	. 10	9	1	0.0/0.0	0/0	0	1	1
Sam Shields	. 10	9	1	0.0/0.0	0/0	0	1	4
Jarrett Bush	. 9	8	1	1.5/13.0	0/0	0	0	3
B.J. Raji	. 9	6	3	1.0/12.0	0/0	0	0	2
Ryan Pickett	. 8	3	5	0.0/0.0	0/0	0	0	0
Charlie Peprah		6	1	0.0/0.0	0/0	0	0	1
Tramon Williams	. 5	4	1	0.0/0.0	0/0	1	0	3
C.J. Wilson	. 3	2	1	0.0/0.0	0/0	0	0	0
Brad Jones	. 2	0	2	0.0/0.0	0/0	0	0	0
Totals	189	142	47	10.0/75.0	5/6	2	3	24

<u>Player</u>	TT	<u>FR</u>	<u>FF</u>
Brad Jones	4	0	0
D.J. Smith	4	0	0
Nick Collins	3	0	0
Jamari Lattimore	3	0	0
Robert Francois	2	0	0
Ryan Taylor	2	0	0
Morgan Burnett	1	0	0
Mason Crosby	1	0	0
John Kuhn	1	0	0
Charlie Peprah	1	0	0
Sam Shields	1	0	0
Totals	23	0	0

MISCELLANEOUS TACKLESPlayerTacklesJordy Nelson1Totals1

THE DOPE SHEET 🔊

No. ALPHABETICIAL ROSTERPor. H Vit. Bindrate Exp. College High School Homeloom 58 Bindro, T. 6 218 7298 5 College High School Homeloom 16 Bindro, T. 6 218 7298 2 Genova Tech Object Part 6, 24 Bindro, Marcell Gins, College 2 School Discover Tech Object Part 6, 24 Bindro, Marcell Gins, College 2 Line School Discover Tech Object Part 6, 26 Bindro, Markell Gins, College 2 Bindro, Markell Discover College Mith 1 Bindro, College Discover Bindro, College </th <th></th> <th></th> <th>and the second second</th> <th></th> <th></th> <th></th> <th>NFL</th> <th></th> <th></th>			and the second second				NFL		
75 Bulge, Bran. T 6-5 314 321/89 2 Ison Woodshold, III 12 Barth, Arrith. LOB 8-1 200 1/1/149 2 Gorony Lech College Park, Du 14 Barth, Arrith. LOB 8-2 200 5/21/84 12 Isonspace Markin, Ison 15 Colles, Collad. J. 8-5 200 5/21/84 12 Isonspace Markin, Ison 16 Colles, Nels. S. 5-11 267 201/943 7 Behave-Day Markin, Ison Colles, Nels. Colles, Nels. <th>No</th> <th>ALPHABETICAL RC</th> <th>DSTERPos</th> <th>Ht</th> <th>Wt</th> <th>Birthdate</th> <th>Exp</th> <th>College</th> <th>High School Hometown</th>	No	ALPHABETICAL RC	DSTERPos	Ht	Wt	Birthdate	Exp	College	High School Hometown
Inc. Burnet Sin F1 200 M1380 2 Borden Diring Park, ID 24 Burde, Dark	55	Bishop, Desmond	LB	6-2	238	7/24/84	5	California	Fairfield, Calif.
24 Bush, arref	75	Bulaga, Bryan	T	6-5	314	3/21/89	2	Iowa	Woodstock, III.
Photo Differ Differ Total Total Total Total South <	42	Burnett, Morgan	S	6-1	209	1/13/89	2	Georgia Tech	College Park, Ga.
18 Code Small WR 5-10 192 B 2020 R Reture/Contram CANA Ten 66 Colors, Nok. S. 5-11 247 191631 7 Reture/Contram Cross Cpr, Reture 62 Detrics-Smith, Fun. Color K 6-1 267 9724 S. Coloradi Gausstant. 63 Detrics-Smith, Fun. Color Gausstant. Ten S. 5-11 24 Coloradi Gausstant. Gausstant. 64 Detrics-Smith, Fun. Color Gausstant. Ten S. 27 SCAST Ten Batter. Coloradi Gausstant. Batter. Coloradi Batter. Coloradi Batter. Coloradi Ten Statter. Batter. Coloradi Batter. Coloradi Finance. Batter. Coloradi Finance. Batter. Coloradi Finance. Batter. Coloradi Finance. Finance. Finance. Finance. Finance. Finance. Finance.	24	Bush, Jarrett	CB/S	6-0	200	5/21/84	6	Utah State	Vacaville, Calif.
96 Datins, Nok S. 5-11 207 8/163 7 Return-Comman Create Opp, Ha 30 Carbater, Tom. TE 64 245 11/1425 2 Maint (fillio) Carrol, Oin 62 Datato, Srath, Fem. C68 6-2 208 7/1385 2 Identify, Statu Status Status <td>76</td> <td>Clifton, Chad</td> <td>T</td> <td>6-5</td> <td>320</td> <td>6/26/76</td> <td>12</td> <td>Tennessee</td> <td>Martin, Tenn.</td>	76	Clifton, Chad	T	6-5	320	6/26/76	12	Tennessee	Martin, Tenn.
15. Creation, Tom. TE 6-4 20 Creation, Mason K 6-1 20 Creation, Mason Creation Creation Construction 62 Diretor, Senth, Exam. Creation K 6-1 20 Fillable 2 Creation, Mason Match State Status, Cult. 63 Intring, Namthedi Till 6-5 227 Status Match State Status Monthedi Trans Monthedi	18	Cobb, Randall	WR	5-10	192	8/22/90	R	Kentucky	Alcoa, Tenn.
2 Costly, Mason K 6-1 207 9/3/4 5 Coloration Bergetom, Team 62 Denter, Broada	36	Collins, Nick	S	5-11	207	8/16/83	7	Bethune-Cookman	Cross City, Fla.
19. Detroit-Smith Equal. C/G 6/2 309 7/1989 2 Hole State States, Colin 60. Dates, Barald. HR 6-0 194 2/275 12 Aloon State Hole Nate 10. Franz Line State Dates, State, State <t< td=""><td>83</td><td>Crabtree, Tom</td><td>TE</td><td>6-4</td><td>245</td><td>11/4/85</td><td>2</td><td>Miami (Ohio)</td><td>Carroll, Ohio</td></t<>	83	Crabtree, Tom	TE	6-4	245	11/4/85	2	Miami (Ohio)	Carroll, Ohio
10 Diver, Donal. WR 6-0 194 2275 13 Acom State Houtton. Trees 68 Frindy, Jamrichael	2	Crosby, Mason	К	6-1	207	9/3/84	5	Colorado	Georgetown, Texas
B Field, Jernichaul, TE 6-5 247 392637 4 Treas. Dibel. Feed 10 Rynn, Matt. GB 6-2 255 641435 2 Bootina, State Tyler, Treas 61 Goode, Brett. I.B 6-1 222 55 Motte Baren Ramsyn, M.J. 20 Gran, Alex. RB 6-1 222 120482 5 Motte Baren Ramsyn, M.J. 20 Gran, Alex. RB 6-1 222 622383 R Havail Peridind, Orb. 5 Gran, Alex. RB 6-1 222 622383 R Havail Peridind, GM. 5 Gran, Alex. RB 6-1 227 Loissian State Densitian Canterolin, Motos State Densitian Densitian Densitian Densitian Canterolin, Motos State Densitian Densitian <tdd< td=""><td>62</td><td>Dietrich-Smith, Evan</td><td>C/G</td><td>6-2</td><td>308</td><td>7/19/86</td><td>2</td><td>Idaho State</td><td>Salinas, Calif.</td></tdd<>	62	Dietrich-Smith, Evan	C/G	6-2	308	7/19/86	2	Idaho State	Salinas, Calif.
10 Fyrn. Mett.	80	Driver, Donald	WR	6-0	194	2/2/75	13	Alcorn State	Houston, Texas
49 Funces: Robart. 1.B 6-2 255 51/405 2 Rotan Collaga Pyrlati, Mass 61 Goods. Brett. 1.S 6-1 225 11/264 4 Advansa Fut Smith, Ar. 20 Green, Aar. RB 6-1 222 12/882 5 Netthe Dam Ramsey, M.J. 20 Green, Aar. RB 6-0 225 6/23/85 R Havaii Pontadisconfile, Lid. 50 Freen Moard NT 6-2 340 11/279 7 Louidana Stato Pontadisconfile, Lid. 50 Hava, A.J. LB 6-1 195 77/1098 R Heav More Stata Pendedis Call 51 Jones, Rad. TB 6-2 197 7/23/88 R Advansa Stata Callon on City, Mass 53 Jones, Rad. TB 6-3 242 4/168.3 Schring Mass Stata Stata Stata Stata Stata Stata Stata Advansa Stata<	88	Finley, Jermichael	TE	6-5	247	3/26/87	4	Texas	Diboll, Texas
61 Goods, Brett. LS 6-1 255 11/284 4 Artensa Fort Smith, Art, 25 Gran, Ryan RB 6-1 222 12/882 5 Motre Dame Ramey, MJ, 26 Gran, Ryan RB 6-0 225 62/388 R Hexall Portland, Org. 26 Gran, Alex. RB 6-1 247 16/844 6 Oth Safe Dentalisson/Nill, La 27/10/95 R Mex. More Safe Paintedia, Calif, Califormi, Kalimano, McM, 43 Antensas State Paintedia, Calif, 21 Hong, Kray MB 5-11 193 24/128 R Artensas State Califormi, Calif	10	Flynn, Matt	QB	6-2	225	6/20/85	4	Louisiana State	Tyler, Texas
-11 Goods. Birst. 15 6-1 255 11/2/14 A dvansa Fnil Smith. Ark. 25 Grant. Rutz. RB 6-1 225 6/21/8/8 R Havail Parland. On 26 Grant. Rutz. RB 6-0 225 6/21/8 R Havail Parland. On 26 Grant. Rutz. RB 6-1 247 16/64 6 Ohn State Centriville. Ohn 21 HavA. Al. LB 6-1 247 16/64 6 Ohn State Centriville. Ohn 31 Houza. Davan GB 6-0 195 71/058 Mew Moxics State Palmings. Centroville. Call Memory	49	Francois, Robert	LB	6-2	255	5/14/85	2	Boston College	Byfield, Mass.
20. Gran, Alex.	61	Goode, Brett	LS	6-1			4	Arkansas	-
20 Green, Airx. PB 6-0 225 6-23/86 R Havaii Portinui, Org. 95 Green, Howard INT 6-2 340 1/12/78 7 Louislams State Donaldsonrills, Ling 95 Havk, A.J. ILB 6-1 1/12/78 7 Louislams State Donaldsonrills, Ling 91 House, Danon CB 6-0 195 7/10/89 R New Mexco, State Palmidis, Calif. 83 Joines, Brad. LB 6-3 242 4/1/86 3 Coloring Eastern Michigan Kalanzaco, Mich. 94 Joines, Brad. LB 6-3 242 4/1/86 3 Coloring Eastern Michigan Eastern Michigan Barnings, Michigan San. Joas Sithe	25	Grant, Ryan	RB	6-1	222	12/9/82	5	Notre Dame	Ramsey, N.J.
95 Green. Howard NT 6-2 340 1/12/79 7 Louisan State Donaldsonville. La 50 Hawk, A.J. LB 6-1 247 1/624 0/10 State Centroville. Online 31 House, Denon CB 6-0 157 7/109 R Hew Mexico State Palmelale, Calif. 43 Jennings, Eng. WT 5-11 158 6-21/12 8 Weitern Michigan Kaharazoo. Meh. 59 Joins, Brad. 158 6-3 242 4/1768 3 Colorade East Larsing, Meh. 30 Kahn, John FB 6-3 242 4/1768 S San. Joos Stite San. Joos Joos Stite San. Joos Stite	20		RB	6-0	225		R		
50 Hark AJ LB 61 247 18684 6 Ohio State Centerville, Dhio 31 House, Daron CB 6-0 195 77/0.99 R Mew Morico State Palmdale, Call 65 Jennings, MD S 6-0 197 77/0.98 R Westam Mchigan Kalannas Stata Calloun City, Mis, 59 Jones, James S 6-0 197 77/0.98 R Arkannas Stata Calloun City, Mis, 59 Jones, James S 6-0 197 77/0.98 R Arkannas Stata Calloun City, Mis, 70 Lang, LJ	95						7		
31 House, Davon 63 6-0 195 7/10/89 R New Moxico State Paimolate, Calif. 45 Jennings, King MC S 6 Wistern Michigan Kalamazon, Mch. 43 Jennings, King S 6-0 1167 7/25/88 R Arkanas, Stata Califor, Ki, Missian 43 Jennings, King MR 6-1 208 3/1/84 5 San. Jose Stata San. Jose, Calif. 43 Jennings, Ling MR 6-1 208 9/9/82 6 Shippenburg V/crk, Pa. 70 Lang, T.J. .67 6-4 318 9/20/87 Eastern Michigan Birmingham, Mch. 57 Latifuron, Jamat			LB				6		
B5 Jannings, Brag. WR 5-11 198 9/21/83 6 Western Michigan Kalamazoo, Mich, 43 Jennings, MD S 6-0 187 7/25/38 R Artanas Site Calitoun Cir, Mas, 59 Jones, James WR 6-1 208 321/84 5 San Joses Site San Jose Site San Jose Site San Joses Site San Jos									
43 Jennings, M.D. S 6-0 187 7725/83 R Arlaness State Calhoun City, Miss, 99 Jones, Brad	-								
59 Jones, Brad. 10 6-3 242 41/86 3 Colorado Fast Lansing, Mich. 89 Jones, James WR 6-1 208 3/17/41 5 San Jose Sittet San Jose, James James, James San Jose, James San Jose, James San Jose, James San Jose, James James, James James James Jama <td></td> <td></td> <td></td> <td></td> <td></td> <td></td> <td></td> <td></td> <td></td>									
89 Jones. James WR 6-1 208 3/31/84 5 San Jose Sizite Yenk Pai 70 Lang, TJ.									
30 Kuhn John FB 6-0 250 9/9/82 6 Shippensburg York, Pa 70 Lang, T.J. G/T 6-4 318 9/20/87 3 Eastern Michigan Birningham, Mich, 57 Latimore, Jamat LB 6-2 20 10/6/88 R Middle Tennessee State Hilabh, Fla, 8 Mathay, Tim P 6-1 200 3/16/87 2 Kentucky Murray, Ky, 52 Mathay, Tim P 6-1 200 3/16/87 2 Kentucky Murray, Ky, 52 Mathay, Tim P 6-1 200 3/16/87 2 Kentucky Murray, Ky, 54 Masta, Jim DE 6-3 254 5/20/87 2 Purdue Merrilibilic, Salit 74 Nevhouse, Marshal .0/T 6-4 319 9/24/88 2 Texas Christian Dallas. Texas Christian Dallas. Texas Christian Dallas. Texas Christian Dallas.	-								-
70 Lang, T.J. G/T 6-4 318 9/20/87 3 Eastern Michigan Birmingham, Meh, 57 Lattmore, Jamari LB 6-2 230 10/6/88 R Middle Tennesses State Hialeah, Fla, 22 Lee, Pat.									
57 Lattimore, Jamari LB 6-2 230 10/6/88 R Middle Tennessee State Haleah, Fla 22 Lee, Pat CB 6-0 196 2/20/84 4 Auburn Miami, Fla 8 Masthay, Tim p 6-1 200 3/16/87 2 Kentucky Murray, Ky 52 Matthews, Clay LB 6-3 255 5/14/86 3 Southern California Apoura Hils, Calif, 96 Neal, Mike DE 6-3 254 6/26/87 2 Purdue Marrity, Ky 96 Neal, Mike DE 6-3 251 51/14/86 3 Southern California Apoura Hils, Calif, Angoura Hils, Calif, Hils, Angoura Hils, Calif, Angoura Hils, Calif, Hils, Angoura Hils, Calif, Hils, Angoura Hils, Calif, Angoura Hils, Calif, Hils, An									
22 Lee, Pat. CB 6-0 196 2/20/84 4 Auburn Miami, Fia, 8 Masthay, Tim P 6-1 200 3/16/87 2 Kentucky Murray, Ky, 52 Matthews, Clay LB 6-3 255 5/14/86 3 Southern California Apoura Hills, Calif, 96 Neal, Mile DE 6-3 294 6/26/87 2 Purdue Merrilville, Ind, 87 Nelson, Jordy WB 6-3 217 5/31/85 4 Kansas State Riley, Kan, 74 Newhosse, Marshall								-	
8 Masthay, Tim P 6-1 200 3/16/87 2 Kentucky Murray, Ky, 52 Matthews, Clay, LB 6-3 255 5/14/86 3 Southern California Aqoura Hills, Calif, 96 Neal, Mike DE 6-3 294 6/26/97 2 Purdue Merrillville, Ind, 87 Nelson, Jordy, WR 6-3 217 5/31/85 4 Kanass State Riley, Kan. 74 Newhouse, Marshall .6.7 6-4 319 9/29/88 2 Texas Christian Dalas, Texas 79 Pickett, Ryan. .0 C 6-4 252 10/6/79 11 Ohio State Zeptryrhills, Fla, 81 Quartess, Andrew. C 6 4 252 10/6/8 2 Penn State Uniondala, NY. 90 Raji, B.J. NT 6-2 226 10/2/83 7 California Calicornia Chico. Caif, 78									
52 Matthews. Clay. LB 6-3 255 5/14/86 3 Southern California Agoura Hills. Calif. 96 Neal, Mike. DE 6-3 294 6/26/87 2 Purdue Merrilwille, Ind. 87 Nelson, Jordy. WR 6-3 217 5/31/85 4 Kansas State Riley, Kan. 74 Newhouse, Marshall									
96 Neal, Mike DE 6-3 294 6/26/97 2 Purtue Merrillville, Ind. 87 Nelson, Jordy WR 6-3 217 5/31/85 4 Kansas State Riley, Kan, 74 Newhouse, Marshall G/T 6-4 319 9/29/88 2 Texas Christian Dallas, Texas 26 Peprah, Charlie S 5-11 203 2/24/83 6 Alabama Plano, Texas 79 Prickett, Ryan DE 6-2 340 10/879 11 Ohio State Zephyrhills, Fla, 81 Quarless, Andrew TE 6-4 252 10/6/88 Penn State Uniondale, N.Y. 90 Raji, B.J. NT 6-2 327 7/11/86 3 Beston College Washington Township, N.J. 12 Rodgers, Aaron .08 6-2 225 12/2/83 7 California Chachonia, Miss 73 Shields, Sam	-						-		
87 Nelson. Jordy WR 6-3 217 5/31/85 4 Kansas State Riley, Kan. 74 Newhouse, Marshall									
74 Newhouse, Marshall							-		
26 Peprah. Charile S 5-11 203 22/4/83 6 Alabama Plano. Texas 79 Pickett. Ryan DE 6-2 340 10/8/79 11 Ohio State Zephyrhills. Fla. 81 Quarless. Andrew TE 6-4 252 10/6/88 2 Penn State Uniondale. N.Y. 90 Rail. B.J. NT 6-2 327 7/11/86 3 Boston College Washington Township. N.J. 12 Rodgers. Aaron 0.8 6-2 225 12/2/83 7 California Chico. Calif. 78 Sherod. Derek <									
79 Pickett. Ryan DE 6-2 340 10/8/79 11 Ohio State Zephyrhills, Fla. 81 Quarless, Andrew TE 6-4 252 10/6/88 2 Penn State Uniondale, N.Y. 90 Raji, B.J. NT 6-2 337 7/11/86 3 Boston College Washington Township, N.J. 12 Rodgers, Aaron 0.08 6-2 225 12/2/83 7 California Chico, Calif, 78 Sherrod, Derek							-		
81 Quarless, Andrew. TE 6-4 252 10/6/88 2 Penn State Unindiale, N.Y. 90 Raji, B.J. NT 6-2 337 7/11/86 3 Boston College Washington Township, N.J. 12 Rodgers, Aaron. 0B 6-2 225 12/2/83 7 California Chico, Calif. 78 Sherrod, Derek T/G 6-5 321 4/23/89 R Mississippi State Caledonia, Miss. 37 Shields, Sam. CB 5-11 184 12/8/87 2 Miani Sarasota, Fla. 71 Sitton, Josh. G 6-3 318 6/6/86 4 Central Florida Pensacola, Fla. 51 Smith, D.J. LB 5-11 239 2/24/89 R Appalachian State Charlotte, N.C. 97 So'oto, Vic LB 6-3 263 11/1/87 R Brigham Young Carisbad, Calif. 44 Starks, James RB 6-2 218<									
90 Raji, B.J. NT 6-2 337 7/11/86 3 Boston College Washington Township, N.J. 12 Rodgers, Aaron 0B 6-2 225 12/2/83 7 California Chico, Calif. 78 Sherrod, Derek T/G 6-5 321 4/23/89 R Mississippi State Caledonia, Miss. 37 Shields, Sam CB 5-11 184 12/8/87 2 Miani Sarasota, Fla. 71 Sitton, Josh G 6-3 318 6/6/86 4 Central Florida Pensacola, Fla. 51 Smith, D.J. LB 5-11 239 2/24/89 R Appalachian State Charlotte, N.C. 97 So'oto, Vic LB 6-3 263 1/1/87 R Brigham Young Carlsbad, Calif. 44 Starks, James RB 6-2 218 2/25/86 2 Buffalo Niagara Fals, N.Y. 82 Taylor, Ryan TE 6-3 254	-								
12 Rodgers, Aaron. 0B 6-2 225 12/2/83 7 California Chico, Calif. 78 Sherrod, Derek T/G 6-5 321 4/23/89 R Mississippi State Caledonia, Miss. 37 Shields, Sam. CB 5-11 184 12/8/87 2 Miami Sarasota, Fia. 71 Sitton, Josh. G 6-3 318 6/6/86 4 Central Florida Pensacola, Fia. 51 Smith, D.J. LB 5-11 239 2/24/89 R Appalachian State Charlotte, N.C. 97 So'oto, Vic LB 6-3 263 1/1/87 R Brigham Young Carlsbad, Calif. 44 Starks, James RB 6-2 218 2/25/86 2 Buffalo Niagara Falls, N.Y. 82 Taylor, Ryan LB 6-2 250 8/21/85 4 Middle Tennessee State Dublin, Ga. 93 Walden, Erik LB 6-2 300									
78 Sherrod, Derek T/G 6-5 321 4/23/89 R Mississippi State Caledonia, Miss. 37 Shields, Sam CB 5-11 184 12/8/87 2 Miami Sarasota, Fla. 71 Sitton, Josh G 6-3 318 6/6/86 4 Central Florida Pensacola, Fla. 51 Smith, D.J. LB 5-11 239 2/24/89 R Appalachian State Charlotte, N.C. 97 So'oto, Vic LB 6-3 263 1/1/87 R Brigham Young Carlsbad, Calif, 44 Starks, James RB 6-2 218 2/25/86 2 Buffalo Niagara Falls, N.Y. 82 Taylor, Ryan TE 6-3 254 11/16/87 R North Carolina Winston-Salem, N.C. 93 Walden, Erik LB 6-2 250 8/21/85 4 Middle Tennessee State Dublin, Ga. 63 Wells, Scott C 6-2 300							-	-	
37 Shields, Sam. CB 5-11 184 12/8/87 2 Miani Sarasota, Fla. 71 Sitton, Josh. G 6-3 318 6/6/86 4 Central Florida Pensacola, Fla. 51 Smith, D.J. LB 5-11 239 2/24/89 R Appalachian State Charlotte. N.C. 97 So'oto, Vic LB 6-3 263 1/1/87 R Brigham Young Carlsbad. Calif. 44 Starks, James. RB 6-2 218 2/25/86 2 Buffalo Niagara Falls. N.Y. 82 Taylor, Ryan TE 6-3 254 11/16/87 R North Carolina Winston-Salem, N.C. 93 Walden, Erik LB 6-2 250 8/21/85 4 Middle Tennessee State Dublin, Ga. 63 Wells, Scott C 6-2 300 1/7/81 8 Tennessee Brentwood, Tenn, 84 Williams, D.J. TE 6-2 245 9/10/88 R Arkansas Little Rock, Ark, 38 Willia	-								
71 Sitton, Josh. G 6-3 318 6/6/86 4 Central Florida Pensacola, Fla. 51 Smith, D.J. LB 5-11 239 2/24/89 R Appalachian State Charlotte, N.C. 97 So'oto, Vic LB 6-3 263 1/1/87 R Brigham Young Carlsbad, Calif, 44 Starks, James. RB 6-2 218 2/25/86 2 Buffalo Niagara Falls, N.Y. 82 Taylor, Ryan TE 6-3 254 11/16/87 R North Carolina Winston-Salem, N.C. 93 Walden, Erik LB 6-2 250 8/21/85 4 Middle Tennessee State Dublin, Ga. 63 Wells, Scott C 6-2 300 1/7/81 8 Tennessee Brentwood, Tenn, 84 Williams, D.J. TE 6-2 245 9/10/88 R Arkansas Little Rock, Ark. 38 Williams, Tramon C8 5-11 191 3/16/83 5 Louisian Tech Napoleonville, La. 98									
51 Smith, D.J. LB 5-11 239 2/24/89 R Appalachian State Charlotte, N.C. 97 So'oto, Vic LB 6-3 263 1/1/87 R Brigham Young Carlsbad, Calif, 44 Starks, James. RB 6-2 218 2/25/86 2 Buffalo Niagara Falls, N.Y. 82 Taylor, Ryan TE 6-3 254 11/16/87 R North Carolina Winston-Salem, N.C. 93 Walden, Erik LB 6-2 250 8/21/85 4 Middle Tennessee State Dublin, Ga. 63 Wells, Scott. C 6-2 245 9/10/88 R Arkansas Little Rock, Ark. 38 Williams, Tramon CB 5-11 191 3/16/83 5 Louisiana Tech Napoleonville, La. 98 Wilson, C.J. DE 6-3 290 3/30/87 2 East Carolina Pinetown, N.C. 21 Woodson, Charles. CB 6-1 202 10/7/76 14 Michigan Fremont, Ohio 94	-						-		
97 So'oto, Vic	-								
44 Starks, James. RB 6-2 218 2/25/86 2 Buffalo Niagara Falls, N.Y. 82 Taylor, Ryan TE 6-3 254 11/16/87 R North Carolina Winston-Salem, N.C. 93 Walden, Erik LB 6-2 250 8/21/85 4 Middle Tennessee State Dublin, Ga. 63 Wells, Scott C 6-2 300 1/7/81 8 Tennessee Brentwood, Tenn, 84 Williams, D.J. TE 6-2 245 9/10/88 R Arkansas Little Rock, Ark, 38 Williams, Tramon CB 5-11 191 3/16/83 5 Louisiana Tech Napoleonville, La. 98 Wilson, C.J. DE 6-3 290 3/30/87 2 East Carolina Pinetown, N.C. 21 Woodson, Charles CB 6-1 202 10/7/76 14 Michigan Fremont, Ohio 94 Wynn, Jarius DE 6-3 285 8/29/86 3 Georgia LincoInton, Ga. <td></td> <td></td> <td></td> <td></td> <td></td> <td></td> <td></td> <td></td> <td></td>									
82 Taylor, Ryan TE 6-3 254 11/16/87 R North Carolina Winston-Salem, N.C. 93 Walden, Erik LB 6-2 250 8/21/85 4 Middle Tennessee State Dublin, Ga. 63 Wells, Scott C 6-2 300 1/7/81 8 Tennessee Brentwood, Tenn. 84 Williams, D.J. TE 6-2 245 9/10/88 R Arkansas Little Rock, Ark. 38 Williams, Tramon CB 5-11 191 3/16/83 5 Louisiana Tech Napoleonville, La. 98 Wilson, C.J. DE 6-3 290 3/30/87 2 East Carolina Pinetown, N.C. 21 Woodson, Charles. CB 6-1 202 10/7/76 14 Michigan Fremont, Ohio 94 Wynn, Jarius. DE 6-3 285 8/29/86 3 Georgia Lincolnton, Ga.							_		
93 Walden, Erik LB 6-2 250 8/21/85 4 Middle Tennessee State Dublin, Ga. 63 Wells, Scott C 6-2 300 1/7/81 8 Tennessee Brentwood, Tenn. 84 Williams, D.J. TE 6-2 245 9/10/88 R Arkansas Little Rock, Ark. 38 Williams, Tramon CB 5-11 191 3/16/83 5 Louisiana Tech Napoleonville, La. 98 Wilson, C.J. DE 6-3 290 3/30/87 2 East Carolina Pinetown, N.C. 21 Woodson, Charles. DE 6-3 285 8/29/86 3 Georgia Lincolnton, Ga.									
63 Wells, Scott. C 6-2 300 1/7/81 8 Tennessee Brentwood, Tenn. 84 Williams, D.J. TE 6-2 245 9/10/88 R Arkansas Little Rock, Ark. 38 Williams, Tramon CB 5-11 191 3/16/83 5 Louisiana Tech Napoleonville, La. 98 Wilson, C.J. DE 6-3 290 3/30/87 2 East Carolina Pinetown, N.C. 21 Woodson, Charles. CB 6-1 202 10/7/76 14 Michigan Fremont, Ohio 94 Wynn, Jarius. DE 6-3 285 8/29/86 3 Georgia Lincolnton, Ga.									
84 Williams, D.J. TE 6-2 245 9/10/88 R Arkansas Little Rock, Ark. 38 Williams, Tramon CB 5-11 191 3/16/83 5 Louisiana Tech Napoleonville, La. 98 Wilson, C.J. DE 6-3 290 3/30/87 2 East Carolina Pinetown, N.C. 21 Woodson, Charles. CB 6-1 202 10/7/76 14 Michigan Fremont, Ohio 94 Wynn, Jarius. DE 6-3 285 8/29/86 3 Georgia Lincolnton, Ga.		Walden, Erik							
38 Williams, Tramon CB 5-11 191 3/16/83 5 Louisiana Tech Napoleonville, La. 98 Wilson, C.J. DE 6-3 290 3/30/87 2 East Carolina Pinetown, N.C. 21 Woodson, Charles. CB 6-1 202 10/7/76 14 Michigan Fremont, Ohio 94 Wynn, Jarius. DE 6-3 285 8/29/86 3 Georgia LincoInton, Ga.	63	Wells, Scott			300	1/7/81		Tennessee	
98 Wilson, C.J									
21 Woodson, Charles. CB 6-1 202 10/7/76 14 Michigan Fremont, Ohio 94 Wynn, Jarius. DE 6-3 285 8/29/86 3 Georgia Lincolnton, Ga.	38	Williams, Tramon		5-11		3/16/83		Louisiana Tech	Napoleonville, La.
94 Wynn, JariusDE 6-3 285 8/29/86 3 Georgia LincoInton, Ga.	98	Wilson, C.J	DE	6-3	290	3/30/87	2	East Carolina	Pinetown, N.C.
	21	Woodson, Charles	СВ	6-1	202	10/7/76	14	Michigan	Fremont, Ohio
58 Zombo, Frank LB 6-3 254 3/5/87 2 Central Michigan Sterling Heights, Mich.	94	Wynn, Jarius	DE	6-3	285	8/29/86	3	Georgia	Lincolnton, Ga.
	58	Zombo, Frank	LB	6-3	254	3/5/87	2	Central Michigan	Sterling Heights, Mich.

Practice Squad

19	Borel, Diondre	6-0	199	12/12/88	R	Utah State	Oakley, Calif.
73	Dominguez, Ray	6-4	334	7/12/88	R	Arkansas	Bainbridge, Ga.
65	Genus, Sampson	6-0	315	5/2/88	R	South Florida	Lake City, Fla.
86	Gurley, ToriWR	6-4	216	11/22/87	R	South Carolina	Rock Hill, S.C.
6	Harrell, Graham	6-2	215	5/22/85	1	Texas Tech	Ennis, Texas
67	Jones, Johnny	6-4	310	10/19/88	R	Marshall	Clewiston, Fla.
39	Ross, Brandian	6-0	191	9/28/89	R	Youngstown State	Richmond, Va.
33	Saine, Brandon	5-11	220	12/14/88	R	Ohio State	Piqua, Ohio
Injured Re	eserve						

91	Guy, Lawrence	6-4	304	3/17/90	R	Arizona State	Sept. 3 (concussion)
9	Smithson, ShakyWR	5-11	202	8/23/87	R	Utah	Sept. 3 (shoulder)

THE DOPE SHEET OF

2 Asian Drothy P. 61 207 5 Colorado PC-7 300 10 Manine Torthy P P 200 24 Xetticky P-1-10 300 12 Avon Regets 0.0 P-2 225 27 7 Cattorink P-1-40 300 13 Avon Regets 0.0 P-2 225 27 7 Cattorink P-1-40 300 14 Avon Regets 0.0 P-1 300 P-1 300 2 Astroff 0.0 P-1 300 P-1 400 P-1 300 2 Patter 0.0 P-1 270 P-1 400 P-1 300 2 Patter P-1 200 P-1 400 P-1 300 2 Patter P-1 200 P-1 Avon Regets P-1 300 3 Traine P-1 P-1 200 P-1 P-1 300	HE	DUPE SHEET	LKA K					44-00		
NUMERICAL ROSTER Poa Ht VI. Age Exp College Acquired GRUE 1 March Roys P 6.1 200 24 2 College Periods 2000 10 Marth Bruin B 6.2 225 26 4 Lavian Strain P2-03 2000 10 Marth Bruin B 6.2 225 26 4 Lavian Strain P2-11 3000 10 Marth Bruin B 6.2 272 7 7 Datoria P2-11 3000 10 Revisition B 6.1 272 6 Jabaria P2-11 3000 20 Parta DB 6.1 272 6 Jabaria P2-10 3000 21 Parta DB 6.1 272 6 Jabaria P2-10 3000 22 Parta DB 6.1 272 7 Marta P2-10 3000 <th>state in the</th> <th>or collection to come points and</th> <th>Parties.</th> <th>1000</th> <th>Call I</th> <th>101.023</th> <th>NEL</th> <th>an entervision</th> <th>A Real Provide State</th> <th>Page concer</th>	state in the	or collection to come points and	Parties.	1000	Call I	101.023	NEL	an entervision	A Real Provide State	Page concer
2 Asian Drothy P. 61 207 5 Colorado PC-7 300 10 Manine Torthy P P 200 24 Xetticky P-1-10 300 12 Avon Regets 0.0 P-2 225 27 7 Cattorink P-1-40 300 13 Avon Regets 0.0 P-2 225 27 7 Cattorink P-1-40 300 14 Avon Regets 0.0 P-1 300 P-1 300 2 Astroff 0.0 P-1 300 P-1 400 P-1 300 2 Patter 0.0 P-1 270 P-1 400 P-1 300 2 Patter P-1 200 P-1 400 P-1 300 P-1<1 300 P-1 300 P-1 <td< th=""><th>No</th><th>NUMERICAL ROSTER</th><th>Pos</th><th>Ht</th><th>Wt</th><th>Ane</th><th></th><th>College</th><th></th><th>-</th></td<>	No	NUMERICAL ROSTER	Pos	Ht	Wt	Ane		College		-
B Transform P P-1 200 P-2 2 Kentacky P-1-1 300 10 Muff.mm 00 0.2 23.2 20.4 Losingstart 0.0						-		•	•	GP/GS/DNP/IA 3/0/0/0
Int Parts 6.8 6.2 225 24 4 Lowing State D14-05 0333 11 Rendin Golo MB 5-10 152 21 R Sentacy D2-11 0303 12 Rendin Golo B8 6-2 22 R Mead D2-11 0303 21 Checks Mooden C6 6-3 198 77 4 Advance D2-04 0303 22 Part A Checks Mooden C6 6-3 198 77 4 Advance D2-04 0303 22 Rent Rant B2 6-3 193 22 8 Advance D2-01 0405 D2-01 030	-	· · ·								3/0/0/0
12 Aven Bulgers 05 6.2 23 27 7 Calibra 01-05 330 11 Nator Shooles 07 1 Nator Shooles 07-11 300 21 Satures Modera 68 6-0 25 23 8 Hermai 05-11 300 22 Pail Let 6.8 6-0 190 27 4 Advant 02-05 300 23 Mart Shath		-								0/0/3/0
III Match (Abh		•								3/3/0/0
20. Ask Gran. B8 6-0. 25. 2. R Head D511. 10.11. 10.01 21 Datas Swacos. C.B. 6-1 27. 4 Aubern D27.41.										
21 Darkes Workshon										
22 Pillar										
24 Jurrf Buch									. ,	
25. Byos Graft										
29. Chair Eggal. S 5-11 203 20 6 Abbara Fr-10 911 30. John Kinn I-B 6-3 250 25 Shapenshurn W-07 (Pm) 301 31. Gevon House C.B 6-1 185 22 R New Mecco State D-11 000 35. Merk Calins S 5-11 207 28 7 Beture-Columan D2-05 222 36. Merk Calins C.B 5-11 181 23 2 Marni FA-06 220 38. Tranne Willams C.B 6-1 184 29 2 Betrant D-10 300 43. Murams Starks BB 6-2 218 25 2 Betrant D-10 300 40. Holds F11 239 2 Batrant D-10 300 50 A.J travk LB 6-1 227 C One State									. ,	3/0/0/0
20. John Kuhn									. ,	3/3/0/0
31 Daron House CB 6-0 195 22 P New Mosko State D4-11 0.00 38 Nak Collins CS 5-11 207 28 7 Betture-Coloman D2-05 22 San Shuk6 CG 5-11 191 23 5 Louisban Trch FA-06 227 4 Moran Mutants S 6-1 129 2 Georgia Trch FA-06 220 4 Moran Mutants S 6-1 129 2 Betta Trch FA-06 200 44 James Starks B8 6-2 218 25 2 Betta Transo D4-10 300 50 A.J. Hawk 18 6-1 227 7 6 Ohns State D-16 330 51 D.J. Smith 18 6-1 227 27 7 Ohns State D-16 330 52 D.J. Smith 18 6-1 228 R Angalaching Mutant De-07 330 53 D.J. Smith 18 6-3 <t< td=""><td></td><td></td><td></td><td></td><td></td><td></td><td></td><td></td><td></td><td>3/1/0/0</td></t<>										3/1/0/0
Ba Nick Collins S 5-11 107 28 7 Bethure-Cockman D2e-05 228 27 San Sheides CB 5-11 144 23 2 Mann FA-10 304 28 Tarnon-Willions CB 5-11 191 23 5 Louissian Tech FA-06 220 42 Morgan Burnett S 6-0 187 23 R Arkanas Skate FA-11 200 44 Janes Sarkis B8 6-2 218 25 2 Briston Collogs FA-09 300 50 A. J. Hawk 18 6-1 247 27 6 Onio State D1-06 303 51 D. J. Smth 18 6-1 247 27 5 Galineria D8b-07 303 52 Osmond Biologo 18 6-1 247 27 S Galineria D8b-07 303 53 Destinot Goode 18									. ,	3/1/0/0
32 Sam Sheids 68 5-11 184 23 2 Marni FA-10 3936 33 Tarnon Williams 68 5-11 191 23 5 Louishan Tech 74.06 220 4 Morgin Burnell S 6-1 292 2 Georgia Tech 03-10 3036 43 M.D. Jennings S 6-1 292 2 Bartino FA-11 2000 44 James Starks B8 6-2 218 25 2 Brithio 06-10 3040 50 A.J. Hawk B8 6-2 218 22 R Apagibriking Stat 06-10 3040 50 A.J. Hawk B8 6-2 218 22 R Apagibriking Stat 06-10 3040 51 D.J. Sinth B8 6-2 238 27 5 California 08-11 3000 52 Calw Mathewes B8 6-3 242 2 California 08-11 3000 53 Barad Lamones FA-10										0/0/0/3
38 Tranon Williams							,			2/2/0/1
42 Morgan Burnett. S 6-1 209 2 Georgia Tach. 03-10 33-30 43 M.D. Jennings. S 6-0 187 23 R Athanass State FA-11 200 43 James Starks. B8 6-2 218 25 2 Bottan D-10-6 300 40 Dotort Francois B8 6-2 255 26 2 Bottan D-10-6 300 50 A.I. Howk. B8 6-1 247 27 6 Dhis Stata D-10-6 303 52 O.J. Smith. L8 6-2 228 27 5 California DBb-07 303 50 Bersmold Rombo. L8 6-3 254 24 2 Carifornia DBb-07 303 51 Entric Nombo. L8 6-3 242 25 3 Colorado D7-99 300 52 Fank Zomos Cristo Mistano D7-40										3/3/0/0
H3 M D. Jenninga. S 6-0 187 23 R Arkansas State FA-11 200 44 James Starks BB 6-2 218 25 2 Butlat 06-10 300 94 Robert Francis L8 6-2 255 2 Bottom College FA-09 300 50 A.L. Hawk L8 6-1 247 27 6 Diol State Diol-66 330 51 D.J. Smith L8 6-2 238 25 Southen Callorinis Dible 9 300 52 Dearnond Bithop L8 6-2 238 27 5 Callorinia Dible 9 303 53 Dearnond Bithop L8 6-3 254 24 2 Central Michigan FA-11 300 303 54 Frank Zombo L8 6-3 254 24 2 Central Michigan FA-10 300 50 Braul Gonde L5 6-1 255 25 4 Arkanses FA-06 300 30 8 <td></td> <td></td> <td></td> <td></td> <td></td> <td></td> <td></td> <td></td> <td></td> <td>2/2/0/1</td>										2/2/0/1
44 James Starks R8 6-2 218 25 2 Buffalo D6-10 3000 49 Robert Francois L8 6-2 255 26 2 Boston College FA-09 3000 50 A.J. Hww L8 6-1 247 27 6 Dio State D1-06 3200 51 D.J. Smith L8 6-3 255 25 3 Southern Californis D10-09 3200 52 Desmond Bishon L8 6-2 238 27 California D86-07 3200 53 Frank Zombo L8 6-2 238 27 California D86-07 3200 54 Frank Zombo L8 6-3 254 24 2 Central Michigan FA-10 0000 58 Frank Zombo L8 6-1 275 26 4 Artanasa FA-08 3000 50 Brad Jones C/2 6-2 300 30 8 Tennessee D7-04 (FA-04) 3200 51 Brut B		-						-		3/3/0/0
49 Robert Franceis 18 6-2 255 26 2 Boston Callege FA-09 3000 50 A.J. Hawk 18 6-1 247 27 6 Ohio State D1-06 330 51 D.J. Simith 18 6-51 23 R ApaGaTechnis State D8-11 300 52 Diew Matthews 16 6-3 255 25 3 Southern California D16-09 330 53 Desmond Bishop 18 6-2 230 22 R Moldo Tennessee State FA-10 000 54 Fank Zombo 18 6-3 224 25 3 Colondo D7/90 300 51 Brad. Jonos 18 6-3 224 25 3 Colondo D7/90 300 52 Fank Zombo Cartal Michigan FA-10 300 30 8 Tennessee D7-90 (fA-04) 320 53 Sott Wiels										2/0/0/1
50 A.J. Hawk 1B 6-1 247 27 6 Ohlo State D1-06 32.0 51 D.J. Smith LB 5-11 239 22 R Appäärhän State D6b-11 30.0 52 City Mathews LB 6-3 255 25 3 Southern Calfornia D1b-09 33.0 53 Desmond Bishop LB 6-2 238 27 5 California D6b-07 33.0 54 Janan Lattimore LB 6-3 254 24 2 Central Michigan FA-10 00.0 59 Brad Jones LB 6-3 254 24 2 Central Michigan FA-10 0.00 50 Extent Dentrich-Smith LB 6-3 254 24 2 Central Michigan FA-10 0.00 51 Brat Goode LS 6-1 255 2.6 4 Antanas FA-10 0.00 52 South Wals										3/0/0/0
51 D.J. Smith. LB 5-11 239 22 R Appalachan State D6b-11 3000 52 Colv Matthews LB 6-3 255 25 3 Southern California D1b-09 300 57 Jamari Lattinora LB 6-2 230 22 R Middle Tamessee State FA-11 300 58 Frank Zombo LB 6-3 254 24 2 Central Michigan FA-10 000 59 Brid Jones LB 6-3 254 24 2 Central Michigan FA-10 0300 61 Britt Goode LS 6-1 255 26 4 Ariansas FA-06 3000 62 Evan Dietrich-Smith C.G 6-2 308 25 2 Idaho State FA-10 3000 70 T.J. Lang G/T 6-4 318 24 3 Eastern Michigan D4-09 3200 71 Jach Statt Morshill Inventorse G/T 6-5 314 22 Iwan D4-08 <td></td> <td></td> <td></td> <td></td> <td></td> <td></td> <td>-</td> <td></td> <td></td> <td>3/0/0/0</td>							-			3/0/0/0
52 Clay Matthews 18 6-3 255 25 3 Southern California D1b-09 3330 55 Desmond Bishop 18 6-2 230 22 R Middle Tennessee State FA-11 3000 58 Frank Zombo 18 6-3 244 2 Central Michigan FA-10 0000 58 Brad Jones 18 6-3 242 25 3 Colorado 0.749 3000 61 Brtt Goode 15 6 6-1 255 26 4 Artansase FA-08 3000 62 Evan Dietrich-Smith C 6-2 300 30 8 Tennessee D7-04 (FA-04) 330 70 T.J. Lang C 6-2 300 30 8 Tennessee D7-04 (FA-04) 330 3000 71 Josh Sitton G 6-3 318 24 Central Fiorida 040-09 3000 72 T.J. Lang G 6-3 318 25										3/3/0/0
55 Desmend Bishop 1.8 6-2 238 27 5 California DBb-07 33.0 57 Jamari Lattimore 1.8 6-2 230 22 R Middle Tonessee State FA-11 30.0 58 Frank Zombo 1.8 6-3 244 2 Central Michigan FA-10 00.0 59 Brad Jones 1.8 6-3 242 25 3 Colorado D7.09 30.0 61 Brett Goode 1.5 6-1 255 26 4 Arkansas FA-08 30.00 62 Evan Dietrich-Smith C/G 6-2 308 25 2 Idaho State FA-10 30.00 70 T.J. Lang C/G 6-4 318 24 3 Eastern Michigan D4-08 37.30 71 Jøsh Sitton C/T 6-4 318 22 Jowa D1-10 32.00 75 Bryan Bialga T 6-5 314 22 2 Jowa D1-10 32.00 76 <td< td=""><td></td><td></td><td></td><td></td><td></td><td></td><td></td><td></td><td></td><td>3/0/0/0</td></td<>										3/0/0/0
57 Jamari Lattimore. LB 6-2 230 22 R Middle Tennessee State FA-11 300 58 Frank Zombo. LB 6-3 254 24 2 Central Michigan FA-10 000 59 Brad Jones LB 6-3 242 25 3 Colorado D7-09 300 61 Brett Goode LS 6-1 255 2 Idaho State FA-10 300 62 Evan Dietrich-Smith C/G 6-2 300 30 8 Tennessee D7-04 (FA-04) 330 63 Scott Wells C 6-2 300 30 8 Tennessee D7-04 (FA-04) 330 71 Josh Sitton G 6-3 318 25 4 Central Florida D4b-08 333 74 Marshall Newhouse G/T 6-5 321 2 Tennessee D2-00 330 75 Bryan Bulaga T 6-5 321 2 Iowa D1-10	52	Clay Matthews						Southern California		3/3/0/0
58 Frank Zombo LB 6-3 254 24 2 Central Michigan FA-10 0.00 59 Brad Jones LB 6-3 242 25 3 Colorado 0.709 300 61 Brate Boode LS 6-1 255 26 4 Arkanssa FA-38 300 62 Evan Districk-Smith C/G 6-2 300 30 8 Tennessee D7-04 (FA-04) 300 63 Scott Wells C 6-2 300 30 8 Tennessee D7-04 (FA-04) 300 70 T J Lang C/G 6-4 318 24 3 Eastern Michigan D4-09 330 71 Josh Sito G 6-3 318 24 2 Texas Christian D51-10 300 74 Marshall Newhouse G/T 6-4 319 22 1 Izenessée D2-00 300 75 Bryan Bulaga T							5			3/3/0/0
59 Brad Jones 18 6-3 242 25 3 Colorado D7-09 30.0 61 Brett Goode 1.S 6-1 255 26 4 Atamasa FA-08 30.00 62 Evan Dietrich-Smith .C/G 6-2 308 25 2 Idaho State FA-10 30.00 63 Socti Wells .C 6-2 300 8 Tennessee D7-04 (FA-04) 32.30 70 T.J. Lang	57	Jamari Lattimore	LB	6-2	230	22		Middle Tennessee State	FA-11	3/0/0/0
S1 Brett Goode. LS 6-1 255 26 4 Arkansas FA-08 3000 62 Evan Dietrich-Smith	58	Frank Zombo	LB	6-3	254	24	2	Central Michigan	FA-10	0/0/0/3
Evan Dietrich-Smith C/G 6-2 308 25 2 Idaho State FA-10 300 63 Scott Wells	59	Brad Jones	LB	6-3	242	25	3	Colorado	D7-09	3/0/0/0
G3 Scott Weils C 6-2 300 30 8 Tennessee D7-04 (FA-04) 37.00 7.0 T.J. Lang G/T 6-4 318 24 3 Eastern Michigan D4-09 37.00 7.1 Josh Sitton G 6-3 318 25 4 Central Florida D4-08 37.00 7.4 Marshall Newhouse G/T 6-4 319 23 2 Texas Christian D5b-10 30.00 7.6 Bryan Bulaga T 6-5 314 22 2 Jowa D1-10 37.00 7.6 Chad Clifton T 6-5 321 22 R Missispipi State D1-11 07.00 7.8 Derek Sherod F 6-2 340 31 11 Ohio State D1-11 07.00 7.9 Ryan Pickett DF 6-2 340 31 11 Ohio State D7-69 37.00 81 Andrew Quarless TE 6-4	61	Brett Goode	LS	6-1	255	26	4	Arkansas	FA-08	3/0/0/0
G3 Scott Wells C 6-2 300 30 8 Tennessee D7-04 (FA-04) 3200 70 T.J. Lang 6/T 6-4 318 24 3 Eastern Michigan D4-09 3200 71 Josh Sitton 6 6-3 318 25 4 Central Florida D4-08 3200 74 Marshall Newhouse 6/T 6-4 319 23 2 Texas Christian D5b-10 300 75 Bryan Bulaga T 6-5 314 22 10va 01-10 300 76 Chad Clifton T 6-5 320 35 12 Tennessee D2-00 330 70 Ryan Pickett DE 6-2 340 31 11 Ohio State D1-11 000 70 Ryan Pickett DF 6-2 340 31 11 Ohio State D7-09 320 80 Donald Driver WR 6-0 194 36 13 Alcom State	62	Evan Dietrich-Smith	. <u>C/G</u>	6-2	308	25	2	Idaho State	FA-10	3/0/0/0
70 T.J. Lang G/T 6-4 318 24 3 Eastern Michigan D4-09 3/3/0 71 Josh Sitton G 6-3 318 25 4 Central Florida D4-09 3/3/0 74 Marshall Newhouse G/T 6-4 319 23 2 Texas Christian D5b-10 3/0/0 75 Bryan Bulaga T 6-5 314 22 2 Jowa D1-10 3/3/0 76 Chad Glithon T 6-5 321 22 R Mississippi State D1-11 0/00 79 Ryan Pickett DE 6-2 340 31 11 Ohio State UFA-06 (St1) 3/3/0 80 Donald Driver WR 6-0 194 36 13 Alcorn State 070-99 3/3/0 81 Andrew Quartess TE 6-4 252 2 Penn State 07a-91 3/0/0 82 Tom Crabree TE 6-3 214 23 R Arkansas 05-11 3/0/0 <			<u>.</u> C	6-2		30	8			3/3/0/0
71 Josh Sitton G 6-3 318 25 4 Central Florida D4b-08 3/3/0 74 Marshall Newhouse 6/T 6-4 319 23 2 Texas Christian D5b-10 3/0/0 75 Bryan Bulaga T 6-5 314 22 2 Jowa D1-10 3/3/0 76 Chad Ciffton T 6-5 320 35 12 Tennessee D2-00 3/3/0 79 Derek Sherrod T/G 6-5 321 22 R Mississipi State D1-11 0/0/0 79 Ryan Pickett DE 6-5 340 31 11 Ohio State UFA-06 (St1) 3/3/0 80 Donald Driver WR 6-0 194 36 13 Alcorn State D7b-99 3/3/0 81 Andrew Quarless TE 6-4 252 2 Pen State D8-10 3/0/0 82 Piyan Taylor TE 6-4 252 2 R Miarti (Dio) FA-09 3/2/0										3/3/0/0
74 Marshall Newhouse G/T 6-4 319 23 2 Texas Christian D5b-10 3/0/0 75 Bryan Bulaga T 6-5 314 22 2 Iowa D1-10 3/3/0 76 Chad Clifton T 6-5 320 35 12 Tennessee D2-00 3/3/0 78 Derek Sherod T/G 6-5 321 22 R Mississippi State D1-11 0/0/0 79 Ryan Pickett Die 6-2 340 31 11 Ohio State UFA-06 (St1) 3/3/0 80 Donald Driver WR 6-0 194 36 13 Alcorn State D2-99 3/2/0 81 Andrew Quarless TE 6-4 252 22 Penn State D5a-10 3/0/0 82 Ryan Taylor TE 6-3 254 23 R North Carolina D7a-11 20/0 83 Tom Crabtree TE 6-4 245 25 2 Miami (Dhio) FA-09 3/2/0		°						-		3/3/0/0
T5 Bryan Bulaga T 6-5 314 22 2 Iowa D1-10 3/3/0 76 Chad Clifton T 6-5 320 35 12 Tennessee D2-00 3/3/0 78 Derek Sherrod T6 6-5 321 22 R Mississippi State D1-11 0/0/0 79 Ryan Pickett DE 6-2 340 31 11 Ohio State UFA-06 (StI) 3/3/0 80 Donald Driver WR 6-0 194 36 13 Alcorn State D7b-99 3/3/0 81 Andrew Quarless TE 6-4 252 22 Penn State D5a-10 3/0/0 82 Ryan Taylor TE 6-4 245 25 2 Miani (Dio) FA-09 3/2/0 83 Tom Crabtree TE 6-4 245 25 2 Miani (Dio) FA-09 3/2/0 84 D.J. Williams TE </td <td></td> <td></td> <td></td> <td></td> <td></td> <td></td> <td></td> <td></td> <td></td> <td>3/0/0/0</td>										3/0/0/0
76 Chad Clifton T 6-5 320 35 12 Tennessee D2-00 3/3/0 78 Derek Sherrod <										3/3/0/0
78 Derek Sherrod. T/G 6-5 321 22 R Mississippi State D1-11 0/00 79 Ryan Pickett DE 6-2 340 31 11 Dhio State UFA-06 (St1) 3/3/0 80 Donald Driver WR 6-0 194 36 13 Alcorn State D7b-99 3/3/0 81 Andrew Quarless. TE 6-4 252 22 2 Penn State D5a-10 3/0/0 82 Ryan Taylor. TE 6-4 245 25 2 Mississippi State D7a-11 2/0/0 83 Tom Crabtree TE 6-4 245 25 2 Miami (Dhio) FA-09 3/2/0 84 D.J. Williams. TE 6-2 245 23 R Arkansas D5-11 3/0/0 85 Greg Jennings. WR 5-11 198 28 6 Western Michigan D2b-06 3/3/0 86 Jerrmichael Finley TE 6-5 247 24 Texas D3-08 3/1/0 <td></td> <td></td> <td></td> <td></td> <td></td> <td></td> <td></td> <td></td> <td></td> <td>3/3/0/0</td>										3/3/0/0
P3 Ryan Pickett DE 6-2 340 31 11 Ohio State UFA-06 (StL) 3/3/0 80 Donald Driver WR 6-0 194 36 13 Alcorn State D7b-99 3/3/0 81 Andrew Quarless TE 6-4 252 22 2 Penn State D5a-10 3/0/0 82 Ryan Taylor TE 6-4 252 22 2 Penn State D5a-10 3/0/0 83 Tom Crabtree TE 6-4 245 25 2 Miami (Ohio) FA-09 3/2/0 84 D.J. Williams TE 6-4 245 25 2 Miami (Ohio) FA-09 3/2/0 85 Greg Jennings WR 5-11 198 28 6 Western Michigan D2b-06 3/3/0 86 Jermichael Finley WR 6-3 217 26 4 Kansas State D2a-08 3/1/0 87 Jaries Jones WR 6-1 208 27 5 San Jose State D3a-07										0/0/0/3
Bo Donald Driver WR 6-0 194 36 13 Alcorn State D7b-99 3/3/0 81 Andrew Quarless TE 6-4 252 22 2 Penn State D5a-10 3/0/0 82 Ryan Taylor TE 6-3 254 23 R North Carolina D7a-11 2/0/0 83 Tom Crabtree TE 6-4 245 25 2 Miami (Ohio) FA-09 3/2/0 84 D.J. Williams TE 6-2 245 23 R Arkansas D5-11 3/0/0 85 Greg Jennings WR 5-11 198 28 6 Western Michigan D2b-06 3/3/0 87 Jordy Nelson KR 6-3 217 26 4 Kansas State D2a-08 3/1/0 88 Jermichael Finley										3/3/0/0
81 Andrew Quarless.										3/3/0/0
82 Ryan Taylor.										3/0/0
B3 Tom Crabtree TE 6-4 245 25 2 Miani (Ohio) FA-09 3/2/0 84 D.J. Williams TE 6-2 245 23 R Arkansas D5-11 3/0/0 85 Greg Jennings WR 5-11 198 28 6 Western Michigan D2b-06 3/3/0 87 Jordy Nelson WR 6-3 217 26 4 Kansas State D2a-08 3/1/0 88 Jermichael Finley TE 6-5 247 24 4 Texas D3-08 3/2/0 89 James Jones WR 6-1 208 27 5 San Jose State D3a-07 3/00 90 B.J. Raji NT 6-2 337 25 3 Boston College D1a-09 3/3/0 93 Erik Walden LB 6-2 250 26 4 Middle Tennessee State FA-10 3/3/0 94 Jarius Wynn DE 6-3 285 24 3 Georgia D6a-09 (FA-10) 3/1/0										2/0/0/0
84 D.J. Williams. TE 6-2 245 23 R Arkansas D5-11 3/0/0 85 Greg Jennings. WR 5-11 198 28 6 Western Michigan D2b-06 3/3/0 87 Jordy Nelson. WR 6-3 217 26 4 Kansas State D2a-08 3/1/0 88 Jermichael Finley TE 6-5 247 24 4 Texas D3-08 3/2/0 89 James Jones. WR 6-1 208 27 5 San Jose State D3a-07 3/0/0 90 B.J. Raji NT 6-2 337 25 3 Boston College D1a-09 3/3/0 93 Erik Walden. LB 6-2 250 26 4 Middle Tennessee State FA-10 3/3/0 94 Jarius Wynn DE 6-3 285 24 3 Georgia D6a-09 (FA-10) 3/1/0 95 Howard Green. NT 6-2 340 32 7 Louisiana State W-10 (NYJ)										
85 Greg Jennings. WR 5-11 198 28 6 Western Michigan D2b-06 3/3/0 87 Jordy Nelson. WR 6-3 217 26 4 Kansas State D2a-08 3/1/0 88 Jermichael Finley TE 6-5 247 24 4 Texas D3-08 3/2/0 89 James Jones WR 6-1 208 27 5 San Jose State D3a-07 3/0/0 90 B.J. Raji NT 6-2 337 25 3 Boston College D1a-09 3/3/0 93 Erik Walden LB 6-2 250 26 4 Middle Tennessee State FA-10 3/3/0 94 Jarius Wynn DE 6-3 285 24 3 Georgia D6a-09 (FA-10) 3/1/0 95 Howard Green NT 6-2 340 32 7 Louisiana State W-10 (NYJ) 3/0/0 96 Mike Neal DE 6-3 294 24 2 Purdue D2-10										
87 Jordy Nelson WR 6-3 217 26 4 Kansas State D2a-08 3/1/0 88 Jermichael Finley TE 6-5 247 24 4 Texas D3-08 3/2/0 89 James Jones WR 6-1 208 27 5 San Jose State D3a-07 3/0/0 90 B.J. Raji NT 6-2 337 25 3 Boston College D1a-09 3/3/0 93 Erik Walden LB 6-2 250 26 4 Middle Tennessee State FA-10 3/3/0 94 Jarius Wynn DE 6-3 285 24 3 Georgia D6a-09 (FA-10) 3/1/0 95 Howard Green NT 6-2 340 32 7 Louisiana State W-10 (NYJ) 3/0/0 96 Mike Neal DE 6-3 294 24 2 Purdue D2-10 0/0/0 97 Vic So'oto LB 6-3 263 23 R Brigham Young FA-11 0/0/0										
B8 Jernichael Finley TE 6-5 247 24 4 Texas D3-08 3/2/0 89 James Jones WR 6-1 208 27 5 San Jose State D3-07 3/0/0 90 B.J. Raji NT 6-2 337 25 3 Boston College D1a-09 3/3/0 93 Erik Walden LB 6-2 250 26 4 Middle Tennessee State FA-10 3/3/0 94 Jarius Wynn DE 6-3 285 24 3 Georgia D6a-09 (FA-10) 3/1/0 95 Howard Green NT 6-2 340 32 7 Louisiana State W-10 (NYJ) 3/0/0 96 Mike Neal DE 6-3 294 24 2 Purdue D2-10 0/0/0 97 Vic So'oto LB 6-3 263 23 R Brigham Young FA-11 0/0/0								ů		3/3/0/
89 James Jones WR 6-1 208 27 5 San Jose State D3a-07 3/0/0 90 B.J. Raji NT 6-2 337 25 3 Boston College D1a-09 3/3/0 93 Erik Walden LB 6-2 250 26 4 Middle Tennessee State FA-10 3/3/0 94 Jarius Wynn DE 6-3 285 24 3 Georgia D6a-09 (FA-10) 3/1/0 95 Howard Green NT 6-2 340 32 7 Louisiana State W-10 (NYJ) 3/0/0 96 Mike Neal DE 6-3 294 24 2 Purdue D2-10 0/0/0 97 Vic So'oto LB 6-3 263 23 R Brigham Young FA-11 0/0/0		-								3/1/0/
90 B.J. Raji NT 6-2 337 25 3 Boston College D1a-09 3/3/0 93 Erik Walden LB 6-2 250 26 4 Middle Tennessee State FA-10 3/3/0 94 Jarius Wynn DE 6-3 285 24 3 Georgia D6a-09 (FA-10) 3/1/0 95 Howard Green NT 6-2 340 32 7 Louisiana State W-10 (NYJ) 3/0/0 96 Mike Neal DE 6-3 294 24 2 Purdue D2-10 0/0/0 97 Vic So'oto LB 6-3 263 23 R Brigham Young FA-11 0/0/0										3/2/0/
93 Erik Walden. LB 6-2 250 26 4 Middle Tennessee State FA-10 3/3/0 94 Jarius Wynn DE 6-3 285 24 3 Georgia D6a-09 (FA-10) 3/1/0 95 Howard Green NT 6-2 340 32 7 Louisiana State W-10 (NYJ) 3/0/0 96 Mike Neal DE 6-3 294 24 2 Purdue D2-10 0/0/0 97 Vic So'oto LB 6-3 263 23 R Brigham Young FA-11 0/0/0										3/0/0/
94 Jarius Wynn DE 6-3 285 24 3 Georgia D6a-09 (FA-10) 3/1/0 95 Howard Green NT 6-2 340 32 7 Louisiana State W-10 (NYJ) 3/0/0 96 Mike Neal DE 6-3 294 24 2 Purdue D2-10 0/0/0 97 Vic So'oto LB 6-3 263 23 R Brigham Young FA-11 0/0/0								=		3/3/0/
95 Howard Green NT 6-2 340 32 7 Louisiana State W-10 (NYJ) 3/0/0 96 Mike Neal DE 6-3 294 24 2 Purdue D2-10 0/0/0 97 Vic So'oto LB 6-3 263 23 R Brigham Young FA-11 0/0/0		Erik Walden			250			Middle Tennessee State		3/3/0/
96 Mike Neal DE 6-3 294 24 2 Purdue D2-10 0/0/0 97 Vic So'oto LB 6-3 263 23 R Brigham Young FA-11 0/0/0	94	Jarius Wynn		6-3	285	24		Georgia	D6a-09 (FA-10)	3/1/0/
97 Vic So'oto	95	Howard Green	NT	6-2	340	32	7	Louisiana State	W-10 (NYJ)	3/0/0/
	96	Mike Neal	DE	6-3	294	24	2	Purdue	D2-10	0/0/0
	97	Vic So'oto	LB	6-3	263	23	R	Brigham Young	FA-11	0/0/0
	98	C.J. Wilson	DE	6-3	290	24	2	East Carolina	D7-10	3/0/0

Practice Squad

6	Graham Harrell	6-2	215	25	1	Texas Tech	FA-10	0/0/0/0
19	Diondre Borel	6-0	199	22	R	Utah State	FA-11	0/0/0/0
33	Brandon Saine RB	5-11	220	22	R	Ohio State	FA-11	0/0/0/0
39	Brandian Ross CB	6-0	191	22	R	Youngstown State	FA-11	0/0/0/0
65	Sampson Genus	6-0	315	23	R	South Florida	FA-11	0/0/0/0
67	Johnny Jones	6-4	310	22	R	Marshall	FA-11	0/0/0/0
73	Ray DominguezT/G	6-4	334	23	R	Arkansas	FA-11	0/0/0/0
86	Tori GurleyWR	6-4	216	23	R	South Carolina	FA-11	0/0/0/0

Injured Reserve

9	Shaky SmithsonWR	5-11	202	24	R	Utah	FA-11	0/0/0/0
91	Lawrence Guy DE	6-4	304	21	R	Arizona State	D7b-11	0/0/0/0

TEAM STATISTICS/STARTERS

OF	E	NSE						Fir	rst D	owns	5	Third	Fourth	To	tal Off	ense	Net	Rush	ing	Net Passing			QB	Punts	Punts	Pen	Fumbles	2-pt	
Date/0	Dpp		1	2	3	4	от	Tot	Ru	Ра	Ре	Downs	Downs	PI	Yds	Avg	Att	Yds	TD	Att-Com-Int	Yds	TD :	Sacked	No/Avg	NetAvg	No/Yds	No-Lost	Conv	Poss
9/8		NO	21	7	7	7	0	24	10	14	0	8-12	0-0	64	399	6.2	27	103	2	35-27-0	296	3	2	4/42.5	14.5	6/48	0-0	0-0	11
9/18	at	Car	0	7	16	7	0	16	5	9	2	5-12	0-1	52	419	8.1	21	124	1	30-19-0	295	2	1	3/38.7	35.0	7/57	1-1	0-0	13
9/25	at	Chi	7	10	3	7	0	24	6	17	1	5-13	0-0	69	392	5.7	29	100	0	38-28-1	292	3	2	6/38.2	33.2	7/35	1-1	0-0	14
10/2		Den																											
10/9	at	Atl																											
10/16		StL																											
10/23	at	Min																											
11/6	at	SD																											
11/14		Min																											
11/20		TB																											
11/24	at	Det																											
12/4	at	NYG																											
12/11		0ak																											
12/18	at	KC																											
12/25		Chi																											
1/1		Det																											
SEAS	SON		28	24	26	21	0	64	21	40	3	18-37	0-1	185	1210	6.5	77	327	3	103-74-1	883	8	5	13/39.6	27.8	20/140	2-2	0-0	38

DEI	E	NSE					Fi	rst D	own	s	Third	Fourth	Tota	l Offe	nse	Net	Rush	ing	Net Passing			QB	Punts	Punts	Pen	Fumbles	2-pt	
Date/0	Dpp		1	2	3	4 OT	Tot	Ru	Pa	Pe	Downs	Downs	PI	Yds	Avg	Att	Yds	TD	Att-Com-Int	Yds	TD S	Sacked	No/Avg	NetAvg	No/Yds	No-Lost	Conv	Poss
9/8		NO	7	10	10	7 0	27	5	20	2	9-14	0-1	73	477	6.5	21	81	0	49-32-0	396	3	3	2/49.0	36.5	3/15	2-1	0-0	10
9/18	at	Car	10	3	0	10 0	26	6	18	2	6-13	0-1	71	475	6.7	21	71	1	46-28-3	404	1	4	2/37.5	37.5	6/50	1-1	0-0	12
9/25	at	Chi	0	10	0	7 0	12	1	11	0	3-12	0-1	52	291	5.6	12	13	0	21-37-2	278	2	3	7/42.6	37.0	10/70	2-0	0-0	14
10/9	at	Atl																										
10/16		StL																										
10/23	at	Min																										
11/6	at	SD																										
11/14		Min																										
11/20		TB																										
11/24	at	Det																										
12/4	at	NYG																										
12/11		Oak																										
12/18	at	KC																										
12/25		Chi																										
1/1		Det																										
SEAS	SON		17	23	10	24 0	65	12	2 49	94	18-39	0-3	196	1243	6.3	54	165	1	132-81-5	1078	6	10	11/42.8	37.0	19/135	5-2	0-0	36
																-												

OFFEN	ISI\	VE STA	RTERS												
			Split End	3rd WR		LT	LG	<u>C</u>	RG	<u>RT</u>	<u>2nd TE</u>	Flanker	<u>QB</u>	RB	FB
9/8		NO	G.Jennings	J.Nelson		C.Clifton	T.Lang	S.Wells	J.Sitton	B.Bulaga		D.Driver	A.Rodgers	R.Grant	
	at		G.Jennings		T.Crabtree	C.Clifton	T.Lang	S.Wells	J.Sitton	B.Bulaga		D.Driver	A.Rodgers	R.Grant	J.Kuhn
	at	Chi	G.Jennings		J.Finley	C.Clifton	T.Lang	S.Wells	J.Sitton	B.Bulaga	T.Crabtree	D.Driver	A.Rodgers	R.Grant	
10/2		Den													
10/9	at	Atl													
10/16		StL													
	at	Min													
11/6	at	SD													
11/14		Min													
11/20		ТВ													
11/24	at	Det													
12/4	at	NYG													
12/11		Oak													
12/18	at	KC													
12/25		Chi													
1/1		Det													
DEFEN	ISI\	VE STA	RTERS												
DEFEN	ISI\	VE STA	<u>RTERS</u> LDE	NT	RDE	LOLB	BLB	MLB	ROLB	3rd CB	LCB	RCB	<u>SS</u>	FS	5th LB
DEFEN 9/8		VE STA NO		<u>NT</u> B.Raji	<u>RDE</u>	<u>LOLB</u> C.Matthews	<u>BLB</u> A.Hawk	<u>MLB</u> D.Bishop	ROLB E.Walden		<u>LCB</u> C.Woodson	<u>RCB</u> T.Williams	<u>SS</u> M.Burnett	<u>FS</u> N.Collins	<u>5th LB</u>
9/8			LDE		<u>RDE</u> J.Wynn								M.Burnett		<u>5th LB</u>
9/8 9/18		NO Car	LDE R.Pickett	B.Raji		C.Matthews	A.Hawk	D.Bishop	E.Walden E.Walden		C.Woodson	T.Williams		N.Collins	<u>5th LB</u>
9/8 9/18	at at	NO Car	<u>LDE</u> R.Pickett R.Pickett	B.Raji B.Raji		C.Matthews C.Matthews	A.Hawk A.Hawk	D.Bishop D.Bishop	E.Walden E.Walden	S.Shields	C.Woodson C.Woodson	T.Williams S.Shields	M.Burnett M.Burnett	N.Collins N.Collins	<u>5th LB</u>
9/8 9/18 9/25 10/2	at at	NO Car Chi Den	<u>LDE</u> R.Pickett R.Pickett	B.Raji B.Raji		C.Matthews C.Matthews	A.Hawk A.Hawk	D.Bishop D.Bishop	E.Walden E.Walden	S.Shields	C.Woodson C.Woodson	T.Williams S.Shields	M.Burnett M.Burnett	N.Collins N.Collins	<u>5th LB</u>
9/8 9/18 9/25 10/2 10/9	at at at	NO Car Chi Den Atl	<u>LDE</u> R.Pickett R.Pickett	B.Raji B.Raji		C.Matthews C.Matthews	A.Hawk A.Hawk	D.Bishop D.Bishop	E.Walden E.Walden	S.Shields	C.Woodson C.Woodson	T.Williams S.Shields	M.Burnett M.Burnett	N.Collins N.Collins	<u>5th LB</u>
9/8 9/18 9/25 10/2 10/9 10/16	at at at	NO Car Chi Den Atl StL	<u>LDE</u> R.Pickett R.Pickett	B.Raji B.Raji		C.Matthews C.Matthews	A.Hawk A.Hawk	D.Bishop D.Bishop	E.Walden E.Walden	S.Shields	C.Woodson C.Woodson	T.Williams S.Shields	M.Burnett M.Burnett	N.Collins N.Collins	<u>5th LB</u>
9/8 9/18 9/25 10/2 10/9 10/16 10/23	at at at	NO Car Chi Den Atl StL Min	<u>LDE</u> R.Pickett R.Pickett	B.Raji B.Raji		C.Matthews C.Matthews	A.Hawk A.Hawk	D.Bishop D.Bishop	E.Walden E.Walden	S.Shields	C.Woodson C.Woodson	T.Williams S.Shields	M.Burnett M.Burnett	N.Collins N.Collins	5th LB
9/8 9/18 9/25 10/2 10/9 10/16 10/23 11/6	at at at at	NO Car Chi Den Atl StL Min SD	<u>LDE</u> R.Pickett R.Pickett	B.Raji B.Raji		C.Matthews C.Matthews	A.Hawk A.Hawk	D.Bishop D.Bishop	E.Walden E.Walden	S.Shields	C.Woodson C.Woodson	T.Williams S.Shields	M.Burnett M.Burnett	N.Collins N.Collins	5th LB
9/8 9/18 9/25 10/2 10/9 10/16 10/23 11/6 11/14	at at at at	NO Car Chi Den Atl StL Min SD Min	<u>LDE</u> R.Pickett R.Pickett	B.Raji B.Raji		C.Matthews C.Matthews	A.Hawk A.Hawk	D.Bishop D.Bishop	E.Walden E.Walden	S.Shields	C.Woodson C.Woodson	T.Williams S.Shields	M.Burnett M.Burnett	N.Collins N.Collins	<u>5th LB</u>
9/8 9/18 9/25 10/2 10/9 10/16 10/23 11/6 11/14 11/20	at at at at	NO Car Chi Den Atl StL Min SD Min TB	<u>LDE</u> R.Pickett R.Pickett	B.Raji B.Raji		C.Matthews C.Matthews	A.Hawk A.Hawk	D.Bishop D.Bishop	E.Walden E.Walden	S.Shields	C.Woodson C.Woodson	T.Williams S.Shields	M.Burnett M.Burnett	N.Collins N.Collins	<u>5th LB</u>
9/8 9/18 9/25 10/2 10/9 10/16 10/23 11/6 11/14 11/20 11/24	at at at at at	NO Car Chi Den Atl StL Min SD Min	<u>LDE</u> R.Pickett R.Pickett	B.Raji B.Raji		C.Matthews C.Matthews	A.Hawk A.Hawk	D.Bishop D.Bishop	E.Walden E.Walden	S.Shields	C.Woodson C.Woodson	T.Williams S.Shields	M.Burnett M.Burnett	N.Collins N.Collins	<u>5th LB</u>
9/8 9/18 9/25 10/2 10/9 10/16 10/23 11/6 11/14 11/20 11/24 12/4	at at at at at at	NO Car Chi Den Atl StL Min SD Min TB Det NYG	<u>LDE</u> R.Pickett R.Pickett	B.Raji B.Raji		C.Matthews C.Matthews	A.Hawk A.Hawk	D.Bishop D.Bishop	E.Walden E.Walden	S.Shields	C.Woodson C.Woodson	T.Williams S.Shields	M.Burnett M.Burnett	N.Collins N.Collins	<u>5th LB</u>
9/8 9/18 9/25 10/2 10/9 10/16 10/23 11/6 11/14 11/20 11/24 12/4 12/1	at at at at at at	NO Car Chi Den Atl StL Min SD Min TB Det NYG Oak	<u>LDE</u> R.Pickett R.Pickett	B.Raji B.Raji		C.Matthews C.Matthews	A.Hawk A.Hawk	D.Bishop D.Bishop	E.Walden E.Walden	S.Shields	C.Woodson C.Woodson	T.Williams S.Shields	M.Burnett M.Burnett	N.Collins N.Collins	<u>5th LB</u>
9/8 9/18 9/25 10/2 10/9 10/16 10/23 11/6 11/14 11/20 11/24 12/4 12/11 12/18	at at at at at at at at	NO Car Chi Den Atl StL Min SD Min TB Det NYG Oak KC	<u>LDE</u> R.Pickett R.Pickett	B.Raji B.Raji		C.Matthews C.Matthews	A.Hawk A.Hawk	D.Bishop D.Bishop	E.Walden E.Walden	S.Shields	C.Woodson C.Woodson	T.Williams S.Shields	M.Burnett M.Burnett	N.Collins N.Collins	<u>5th LB</u>
9/8 9/18 9/25 10/2 10/9 10/16 10/23 11/6 11/14 11/20 11/24 12/4 12/1	at at at at at at at	NO Car Chi Den Atl StL Min SD Min TB Det NYG Oak	<u>LDE</u> R.Pickett R.Pickett	B.Raji B.Raji		C.Matthews C.Matthews	A.Hawk A.Hawk	D.Bishop D.Bishop	E.Walden E.Walden	S.Shields	C.Woodson C.Woodson	T.Williams S.Shields	M.Burnett M.Burnett	N.Collins N.Collins	<u>5th LB</u>

INDIVIDUAL STATISTICS, OFFENSE

No Yds Avg Lg TD No Yds No No No Yds Avg Lg TD No Yds No No Yds Avg Lg No Yds No No </th <th>RUSHING</th> <th></th> <th>Grant</th> <th></th> <th></th> <th></th> <th></th> <th>arks</th> <th></th> <th></th> <th></th> <th>(uhn</th> <th></th> <th></th> <th></th> <th></th> <th>reen</th> <th></th> <th></th> <th></th> <th></th> <th>lodge</th> <th></th> <th></th> <th></th>	RUSHING		Grant					arks				(uhn					reen					lodge			
9/18 at Car 6 25 4.2 9 0 9 85 9.4 40 0 1 1 1.0 1 1 (Inactive) 5 13 2.6 8 0 9/25 at Chi 17 92 5.4 14 0 11 5 0.5 8 0		No	<u>Yds</u>	Avg	Lg	<u>TD</u> :	No	<u>Yds</u>	Avg	Lg	<u>TD No</u>	Yds	Avg	Lg	TD :	No	<u>Yds</u>	Avg	Lg	<u>TD</u>	No	<u>Yds</u>	Avg	Lg	<u>TD</u> :
9/25 at Chi 17 92 5.4 14 0 11 5 0.5 8 0 0 0.0 0	9/8 NO	9	40	4.4	10	0 :	12	57	4.8	17t	1 2	5	2.5	4	1	0	0	0.0	0	0	4	1	0.3	2	0:
10/2 Den 10/9 at Atl 10/16 StL 10/23 at Min 11/24 Atl 11/14 Min 11/20 TB 11/24 at Det 11/24 at Det 12/11 Oak 12/11 Oak 12/11 Oak 12/11 Oak 11/14 Min 11/20 TB 11/24 at Det 12/11 Oak 12/11 Oak 12/12 Chi 11/14 MC 12/25 Chi 11/1 Det SEASON 32 157 4.9 14 0 32 147 4.6 40 1 3 6 2.0 0 0 0 10 17 1.7 8 0	9/18 at Car	6	25	4.2	9	0 :	9	85	9.4	40	0:1	1	1.0	1	1:		(Inactiv	e)		: 5	13	2.6	8	0:
10/9 at Atl 10/16 StL StL	9/25 at Chi	17	92	5.4	14	0 :	11	5	0.5	8	0 ; 0	0	0.0	0	0 :		(Inactiv	e)		1	3	3.0	3	0
10/16 StL StL <td< td=""><td>10/2 Den</td><td></td><td></td><td></td><td></td><td>÷</td><td></td><td></td><td></td><td></td><td>÷</td><td></td><td></td><td></td><td>÷</td><td></td><td>,</td><td></td><td></td><td></td><td></td><td></td><td></td><td></td><td>÷</td></td<>	10/2 Den					÷					÷				÷		,								÷
10/16 StL StL <td< td=""><td></td><td></td><td></td><td></td><td></td><td>;</td><td></td><td></td><td></td><td></td><td>:</td><td></td><td></td><td></td><td>:</td><td></td><td></td><td></td><td></td><td></td><td></td><td></td><td></td><td></td><td>:</td></td<>						;					:				:										:
10/23 at Min 11/6 at SD 11/6 at SD 11/14 Min 11/14 Min 11/20 TB 11/24 at Det 11/24 at NYG 12/11 Oak 12/11 Oak 12/11 Oak 12/12 OAK 12/12 Chi 10 at Chi 11/14 At NYG 11 at KC 12/14 at NYG 10 at Chi 12/15 OAK 11 at KC 12/16 Det 11 at KC 11/1 Det 10 at T 11/12 Det 11 at K						÷					:				÷										:
11/6 at SD 11/14 Min 11/14 Min 11/20 TB 11/24 at Det 12/4 at NYG 12/11 Oak 12/11 Oak 12/12 at KC 12/25 Chi 11/1 Det						;					:				;										:
11/14 Min 11/20 TB 11/24 at 11/24 at 12/4 at 12/4 at 12/10 0ak 12/11 0ak 12/25 Chi 11/1 Det SEASON 32 157 4.9 14 0 32 147 4.6 40 1 3 6 2.0 0 0 0 10 17 1.7 8 0						÷					:				÷										:
11/20 TB 11/24 at 11/24 at 12/4 NYG 12/11 Oak 12/11 Oak 12/18 at KC 12/25 Chi 11/1 Det 11/2 SEASON 32 157 4.9 14 0 32 147 4.6 40 1 3 6 2.0 0 0 0.0 0 10 17 1.7 8 0	11/14 Min					:					÷				:										:
11/24 at Det 12/4 at NYG 12/4 at NYG 12/10 0ak 12/11 Oak 12/12 Chi 12/25 Chi 1/1 Det SEASON 32 157 4.9 14 0 32 147 4.6 40 1 3 6 2.0 4 2 0 0 0.0 0 0 10 17 1.7 8 0	11/20 TB					:									:										:
12/4 at NYG 12/11 Oak 12/18 at 12/25 Chi 1/1 Det SEASON 32 157 4.9 14 0 32 147 4.6 40 1 3 6 2.0 4 2 0 0 0.0 10 17 1.7 8 0						÷					÷				÷										÷
12/11 Oak 12/18 at 12/15 Chi 12/25 Chi 1/1 Det SEASON 32 157 4.9 14 0 32 147 4.6 40 1 3 6 2.0 4 2 0 0 0 10 17 1.7 8 0						:					:				:					:	:				:
12/18 at KC 12/25 Chi 1/1 Det SEASON 32 157 4.9 14 0 32 147 4.6 40 1 3 6 2.0 4 2 0 0 0 10 17 1.7 8 0						÷					÷				÷										÷
12/25 Det Chi						:					:				:						:				:
1/1 Det						÷					÷				÷										:
SEASON 32 157 4.9 14 0 32 147 4.6 40 1 3 6 2.0 4 2 0 0 0.0 0 0 10 17 1.7 8 0						:					:				:					:					:
		32	157	10	1/	0	32	1/17	4.6	40	1 2	6	2.0	1	- 2	0	0	0.0	0	0	10	17	17	8	0
	CAREER							248	4.1	40	1 105	•		18	- :	•	0	0.0	0	0			4.7	35	13

ADDITIONAL RUSHING:

PASSING	Α	.Rodge	rs								M.Flynn							
	Att	Com	Pct	Yds	<u>Sk/Yd</u>	TD	Lg	<u>Int</u>	<u>Rtng</u>	Att	Com	Pct	Yds	Sk/Yd	TD	Lg	Int	Rtng
9/8 NO	35	27	77.1	312	2/16	3	36	0	132.1					(Did No	t Play)			
9/18 at Car	30	19	63.3	308	1/13	2	84t	0	119.9					(Did No	t Play)			
9/25 at Chi	38	28	73.7	297	2/5	3	25	1	111.4					Did No	t Play)			
10/2 Den															• ·			
10/9 at Atl																		
10/16 StL																		
10/23 at Min																		
11/6 at SD																		
11/14 Min																		
11/20 TB																		
11/24 at Det																		
12/4 at NYG																		
12/11 Oak																		
12/18 at KC																		
12/25 Chi																		
1/1 Det																		
SEASON	103	74	71.8	917	5/34	8	84t	1	120.9	0	0	0.0	0	0/0	0	0	0	0.0
CAREER	1714	1112	64.9	13640	129/834	95	86t	33	99.8	83	49	59.0	497	8/44	3	66t	3	73.2

RECEIVIN				J.F	inley	/			G.	Jenn	ings			J.J	ones	5			J.N	lelso	n			R.0	Cobl	c				
	No	Yds	Avg	Lg	TD	No	Yds	Avg	Lg	<u>TD</u>	No	Yds	Avg	Lg	TD	No	Yds	Avg	Lg	TD	No	Yds	Avg	Lg	TD	No	Yds	Avg	Lg	TD
9/8 NO	4	41	10.3	16	0	3	53	17.7	20	0	7	89	12.7	22	1	1	1	1.0	1	0	6	77	12.8	36	1 :	2	35	17.5	32t	1
9/18 at Car	1	10	10.0	10	0	5	68	13.6	39	0	: 2	55	27.5	49t	1	1	15	15.0	15	0:	1	84	84.0	84t	1:	2	25	12.5	13	0
9/25 at Chi	0	0	0.0	0	0	7	85	12.1	24	3	: 9	119	13.2	25	0 :	4	24	6.0	13	0 :	3	40	13.3	18	0 :	1	13	13.0	13	0
10/2 Den											:				:					:					:					
10/9 at Atl											:				:										÷					
10/16 StL											:				÷					:					:					
10/23 at Min											:				:										:					
11/6 at SD											:				÷										÷					
11/14 Min															:					:					;					
11/20 TB											:				:										÷					
11/24 at Det											:				÷										:					
12/4 at NYG					:						:				:					:					:					
12/11 Oak											:				:										÷					
12/18 at KC															:					:					;					
12/25 Chi											:				:															
1/1 Det											:				÷					-					:					
SEASON	5	51	10.2	16	0	15	206	13.7	39	3	: 18	263	14.6	49t	2	6	40	6.7	15	0	10	201	20.1	84t	2 :	5	73	14.6	32t	1
CAREER	703	9666	13.7	85t	53	97	1257	13.0	62t	10	340	5485	16.1	86t	42	155	2109	13.6	79t	13	110	1469	13.4	84t	8	5	73	14.6	32t	1

INDIVIDUAL STATISTICS, OFFENSE

RECEIVING	т.с	rabt	ree			Α.0	Quarl	ess			R.	Taylo	or			D.	Will	iams											
	No	Yds	Avq	Lq	TD	No	Yds	Avq	Lq	TD	No	Yds	Avq	Lq	TD	No	Yds	Avq	Lq	TD	No	Yds	Avq	Lq	TD	No	Yds Av	<u>d</u> Lo	<u>a TD</u>
9/8 NO	1	4	4.0	4	0	: 0	0	0.0	Õ	0	÷	(Inactiv	e)		0	0	0.0	Ō	0 :			-	-	:				-
9/18 at Car	0	0	0.0	0	0	: 0	0	0.0	0	0	: 0	0	0.0	Ó O	0	0	0	0.0	0	0 :					:				
9/25 at Chi	0	0	0.0	0	0	: 0	0		0	0	: 0	0	0.0	0	0	0	0	0.0	0	0					÷				
10/2 Den	Ũ	Ŭ	0.0	Ũ	Ŭ	:	0	0.0	Ŭ	Ŭ	:	Ŭ	0.0	Ŭ		:	Ũ	0.0	Ŭ	:					:				
10/9 at Atl						÷					÷									÷					÷				
10/16 StL						:					:									:					:				
10/23 at Min						:					÷														÷				
11/6 at SD						:					÷									÷					÷				
11/14 Min						:					:					:				:					:				
11/20 TB						÷					÷									÷					÷				
11/24 at Det						:					:					:				:					:				
12/4 at NYG						÷					÷									÷					÷				
12/11 Oak						:					:					:				:					:				
12/18 at KC						÷					:									÷					÷				
						:					:									:					:				
12/25 Chi						÷					:									÷					÷				
1/1 Det						<u> </u>					<u>.</u>																		
SEASON	1	4	4.0	4	0	: 0	-	0.0	0	0	: 0	0	0.0	0	0		0	0.0	0	0 :					÷				
CAREER	5	65	13.0	33	0	21	238	11.3	23	1	0	0	0.0	0	0	0	0	0.0	0	0									

RECEIVING	R.G	arant				A.G	reen				J.K	uhn				J. S	Stark	s											
	No	Yds	Avg	Lg	TD	No	Yds /	Avg l	_g T	D÷	No	Yds	Avg	Lg	TD	No	Yds	Avg	Lg	TD	No	Yds	Avg	Lg	TD	No	Yds	Avg L	g TD
9/8 NO	1	5	5	5	0	0	0	0.0	Ō	0:	2	7	3.5	7	0	0	0	0.0	0	0						:			
9/18 at Car	3	14	4.7	8	0		(1	nactive	e)	÷	1	7	7.0	7	0	3	30	10.0	11	0						:			
9/25 at Chi	0	0	0.0	0	0		(Ì	nactive	e)	:	1	7	7.0	7	0	3	9	3.0	5	0						:			
10/2 Den									,	:																:			
10/9 at Atl					3					÷																:			
10/16 StL										:										:									
10/23 at Min										÷																:			
11/6 at SD										;																:			
11/14 Min										÷																:			
11/20 TB										÷																:			
11/24 at Det					:					:										:						:			
12/4 at NYG										:																:			
12/11 Oak										:																:			
12/18 at KC										÷										:									
12/25 Chi					-					÷																:			
1/1 Det																				-						:			
SEASON	4	19	4.8	8	0	0	0	0.0	0	0 :	4	21	5.3	7	0	6	39	6.5	11	0						:			
CAREER	77	477	6.2	27	1	0	0	0.0	0	<u>0</u>	33	208	6.3	15	6	8	54	6.8	12	0						:			

RUSHING	A.R	odgers								R.C	aran	t							J	.Starl	s							
	Firs	t Half			Se	cond	d Hal	f		Fire	st H	alf			Se	con	d Ha	lf	F	First H	alf			Se	con	d Ha	lf	
	No Y	ds Avq	Lq	TD	No	Yds	Avg	Lq	TD	No `	Yds	Avq	Lq	TD	No	Yds	Avg	Lq	TD N	o Yds	Avq	Lq	TD	No	Yds	Avg	Lg	TD
9/8 NO	4	1 0.3	2	0	0	0	0.0	Ō	0:	5	26	5.2	10	0	4	14	3.5	8		5 30		17t	1	7	27	3.9	9	0
9/18 at Car	3	6 2.0	4	0	2	7	3.5	8	0 :	3	14	3.8	9	0	3	11	3.7	6	0:	16	6.0	6	0	8	79	8.9	40	0
9/25 at Chi	0	0 0.0	0	0	1	3	3.0	3	0:	7	50	7.1	13	0	10	42	4.2	14	0:	6 12	2.0	8	0	5	-7	-1.4	1	0
10/2 Den									÷										÷									
10/9 at Atl									:										:									
10/16 StL									÷										÷									
10/23 at Min									:										:									
11/6 at SD									:																			
11/14 Min									:										:									
11/20 TB									:										:									
11/24 at Det									÷										÷									
12/4 at NYG									÷																			
12/11 Oak									:										:									
12/18 at KC									÷										:									
12/25 Chi									;										:									
1/1 Det									÷										÷									
SEASON	7	7 1.2	4	0	3	10	3.3	8	0	15	90	6.0	13	0	17	67	3.9	14	0 1	2 48	4.0	17t	1	20	99	5.0	40	0

INDIVIDUAL STATISTICS, OFFENSE

PASSING		A.Rod	gers																					
9/8 NO 9/18 at Car 9/25 at Chi 10/2 Den 10/9 at Atl	<u>Att</u> 24 17 21	First H <u>Com</u> 18 10 16	<u>Pct</u> 75.0	<u>Yds</u> 227 99 185		3 0	Lg 36 39 24	<u>Int</u> 0 0 0	<u>Rtng</u> 143.6 75.4 134.0			S <u>Att</u> 11 13 17	econd <u>Com</u> 9 9 12	Half Pct 81.8 69.2 70.6	<u>Yds</u> 85 209 112	<u>Sk/Yo</u> 1/8 1/13 0/0	0	22 84t	0	9 15	ng 8.9 1.4 3.5			
10/16 StL 10/23 at Min 11/6 at SD 11/14 Min Min 11/20 TB TB 11/24 at Det 12/24 at NYG 12/11 Oak T2/18 12/25 Chi Chi 12/26 Chi T/1																								
SEASON	62		71.0	511	3/13	5	39	0	122.4			41	30	73.2	406	2/21	3	84t	1	11	8.5			
PASSING 9/8 NO 9/18 at Car 9/25 at Chi 10/2 Den Di 10/9 at Atl 10/16 StL 10/23 at Min 11/6 at SD 11/14 Min 11/20 11/24 at Det 12/41 Oak NYG 12/11 Oak Oak		Л.Flyn First H <u>Com</u>	alf		Sk/Yd (Did Not (Did Not (Did Not	Play) Play)	Lg	Int	<u>Rtng</u>			S <u>Att</u>	econd <u>Com</u>	Half <u>Pct</u>	Ì	Sk/Yc Did Not Pla Did Not Pla Did Not Pla	ay) ay)	Lg	Int	Rt	ng			
12/18 at KC 12/25 Chi 1/1 Det																								
				0	0/0				-			0	0	0	•	0/0	0	0			-			
	0 G D Dri	0 ver	0	0	0/0	0	0	0	- J.Fi	nlev		0	0	0	0	0/0 G			0		-			
9/8 NO 9/18 at Car 9/25 at Chi 10/2 Den Don 10/9 at Atl 10/16 StL Don 11/16 at SD 11/14 Min Min	<u>G</u> D.Dri First <u>No Yd</u> 3 32 0 0	ver Half			Secon No Yds 1 9	d Hal <u>Avg</u> 9.0 10.0	f	TD 0	J.Fi · Firs	nley st Half (<u>ds Avg</u> 53 17.7 51 12.8 48 12.0	Lg 20 39 24		Secor <u>No</u> <u>Yds</u> 0 0 1 17	nd Hal	lf	G.	Jenn rst Ha Yds 4 53	ings alf <u>Avg</u> 10.6 6.0		TD 1 0 0	Se	cond <u>Yds</u> <u>Av</u> 36 18 49 49 36 18	vg L 3.0 2 9.0 49	200 9t 1
9/8 NO 9/18 at Car 9/25 at Chi 10/2 Den Den 10/9 at Ati 10/16 StL Divide 10/23 at Min 11/14 Min 11/24 11/24 at Det 12/24 at NYG 12/18 at KC 12/18 at KC 12/25 Chi 1/1	G D.Dri First <u>No Yd</u> 3 32 0 (0 (Ver Half <u>s Avg</u> 2 10.7 0 0.0 0 0.0	Lg 16 0	TD 1 0 0	Secon <u>No Yds</u> 1 9 1 10 0 0	d Hal 9.0 10.0 0.0	f 9 10 0	<u>TD</u> 0 0	J.Fi Firs No Y 3 4 4	at Half (ds Avg 53 17.7 51 12.8 48 12.0	20 39 24	<u>TD</u> 0 2	Secor <u>No</u> Yds 0 0 1 17 3 37	nd Hal Avg 0.0 17.0 12.3	lf <u>Lg</u> 0 17 15	G. Fii TD No 0 5 0 1 1 7	Jenn rst Ha 53 6 83	ings alf <u>Avg</u> 10.6 6.0 11.9	Lg 14 6 19	TD 1 0 0	Se <u>No</u> 2 1 2	Yds A 36 18 49 49 36 18	vg L 3.0 2 9.0 49 3.0 2	22 0 9t 1 15 0
9/8 NO 9/18 at Car 9/25 at Chi 10/2 Den 10/9 10/9 at Atl 10/16 StL 10/23 11/16 at SD 11/14 Min 11/20 11/24 at Det 12/1 Oak 12/11 12/18 at KC 12/15 Chi 1/1 Det SEASON	G D.Dri First <u>No Yda</u> 3 32 0 (0 (ver Half <u>s Avg</u> 2 10.7 0 0.0 0 0.0 0 0.0 2 10.7	Lg 16 0	TD 1 0 0	Secon <u>No</u> <u>Yds</u> 1 9 1 10	d Hal 9.0 10.0 0.0	f 9 10 0	<u>TD</u> 0 0	J.Fi Firs No Y 3 4 4	t Half (ds <u>Avg</u> 53 17.7 51 12.8	20 39 24	<u>TD</u> 0 0	Secor <u>No</u> Yds 0 0 1 17 3 37	d Hal Avg 0.0 17.0	lf <u>Lg</u> 0 17 15	G. : Fi TD : <u>No</u> 0 : 5 0 : 1	Jenn rst Ha 53 6 83	ings alf <u>Avg</u> 10.6 6.0 11.9	Lg 14 6	<u>TD</u> 1 0	Se <u>No</u> 2 1 2	Yds <u>Av</u> 36 18 49 49	vg L 3.0 2 9.0 49 3.0 2	22 0 9t 1 15 0
9/8 NO 9/18 at Car 9/25 at Chi 10/2 Den Den 10/9 at Ati 10/16 StL Divide 10/23 at Min 11/14 Min 11/24 11/24 at Det 12/24 at NYG 12/18 at KC 12/18 at KC 12/25 Chi 1/1	G D.Dri First <u>No Yd</u> 3 33 0 (0 (0 (0 (0 (0 (0 (0 (0 (0 (ver Half <u>s Avg</u> 2 10.7 0 0.0 0 0.0 2 0.0 1 0.0	Lg 16 0	TD 1 0 0 0	Secon <u>No Yds</u> 1 9 1 10 0 0 2 19 Secon	d Hai <u>Avg</u> 9.0 10.0 0.0 9.5 d Hai <u>Avg</u> 1.0 0.0	f 9 10 0	<u>Т</u> <u>р</u> 0 0 0 0 0 0	J.Fi Firs No Y 3 4 4 4 5	at Half (ds Avg 53 17.7 51 12.8 48 12.0	20 39 24 39 39 39	TD 0 2 2	Secor <u>No</u> Yds 0 0 1 17 3 37 4 54 Secor <u>No</u> Yds 3 32 1 84	nd Hal Avg 0.0 17.0 12.3	If Lg 0 17 15 15 If Lg 17 84t	G. Fi <u>TD</u> No 0 5 0 1 1 7 1 7 8	Jenn rst Ha 53 6 83 83 142 1 Cobb rst Ha 25 12	ings alf <u>Avg</u> 10.6 6.0 11.9 10.9 10.9 alf <u>Avg</u> 17.5 12.0	Lg 14 6 19	TD 1 0 0	Se <u>No</u> 2 1 2 5	Yds A1 36 18 49 49 36 18 36 18 <u>121 24</u> cond Yds A1 0 0	<u>vg</u> <u>L</u> 1.0 2 1.0 4 1.2 4 1.2 4 Half <u>vg</u> L 0.0 1	2 0 9t 1 5 0 9t 1 9t 1 9t 1

INDIVIDUAL STATISTICS, DEFENSE

	D.Bis	shop				Μ.	Burr	nett		J.E	Bush			N.(Colli	ns			R.F	ran	cois			H.G	iree	n		
	UT	Α	Sk	Int	PD	<u>UT</u>	Α	Sk Int	PD 3	UT	A Sk	Int	PD	UT	Α	Sk	Int	PD	UT	Α	Sk	Int	<u>PD</u> :	UT	Α	<u>Sk</u>	Int	PD
9/8 NO	11	0	0-0	0-0	0	: 9	5	0-0 0-0	0		0 0.5-5	0-0	1	: 6	1	0-0	0-0	0		<u>A</u> 0	0-0	0-0	0	0	0	0-0	0-0	0
9/18 at Car	9	3	1-13	0-0	0	6	1	1-3 1-0	2	6	1 0-0	0-0	1	: 3	0	0-0	0-0	1	0	0	0-0	0-0	0	0	0	0-0	0-0	0
9/25 at Chi	5	2	0-0	0-0	0	6	0	0-0 2-0	2	1	0 1-8	0-0	1	:	(Inactive	e)		. 0	0	0-0	0-0	0:	0	0	0-0	0-0	0
10/2 Den						:								;	``		- /						:					
10/9 at Atl						:								:									:					
10/16 StL						:			-					÷									÷					
10/23 at Min									:					:									:					
11/6 at SD						:								÷									÷					
11/14 Min						:			:					;									:					
11/20 TB						:								÷									÷					
11/24 at Det									:					:									:					
12/4 at NYG						•			:														:					
12/11 Oak						:			-					÷									÷					
12/18 at KC						:			:					:				:	:				:					
12/25 Chi						:								÷									:					
1/1 Det						:			:					:									:					
SEASON	25	5	1-13	0-0	0	21	6	1-3 3-0	4	8	11.5-13	0-0	3	: 9	1	0-0	0-0	1	0	0	0-0	0-0	0	0	0	0-0	0-0	0
CAREER	140	58	5-42	1-32	11	33	9	1-3 4-0	5	56	13 1.5-13	1-3	21	: 38	B 110) 1-1 2	21-507	83	0	0	0-0	0-0	0 :	58	80	1-7	0-0	1

	D).Hou	ise				A.ł	ław	' k		М.	Jen	ning	js		В.	Jone	es			J.L	.atti	more			P.L	ee			
		UT	Α	Sk	Int	PD :	UT	A	<u>Sk</u> Int		UT			Int	PD	: <u>UT</u>		<u>Sk</u> 0-0	Int	PD :	UT	<u>A</u>	<u>Sk</u> 0-0	Int	<u>PD</u>	UT	<u>A</u> 0	Sk	Int	PD
9/8	NO		(Inac	tive)			4	1	0.5-5 0-0	0 :		(Inactiv	ve)		; 0	0	0-0	0-0	0 :	0	0	0-0	0-0	0 :	0	0	0-0	0-0	0
9/18 at	Car		(Inac	tive)			1	2	0-0 0-0	1 :	0	0	0-0	0-0	0	: 0	2	0-0	0-0	0 :	0	0	0-0	0-0	0 :	0	0	0-0	0-0	0
9/25 at	Chi		(Inac	tive)		:	3	0	0-0 0-0	0:	0	0	0-0	0-0	0	: 0	0	0-0	0-0	0:	0	0	0-0	0-0	0:	0	0	0-0	0-0	0
10/2	Den			,												÷									÷					
10/9 at	Atl					:				:						:				:					:					
	StL					:				÷						÷				3					÷					
	Min					:										:									:					
	SD									:						÷									:					
	Min					:				:						:									:					
11/20	TB					-				-						:				-					:					
	Det															:									:					
	NYG					:				:						:				:					:					
	Oak															:														
	KC					:				:						:				:					:					
						-										÷				-										
	Chi					:				:						:				:					:					
	Det	-	-													: .														
SEASON		0	0	0-0	0-0	0	8	3	0.5-5 0-0	1	0	0	0-0	0-0	0	: 0	2	0-0	0-0	0	0	0	0-0	0-0	0 :	0	0	0-0	0-0	0
CAREER		0	0	0-0	0-0	0	452	185	9.5-70.5 8-114	30 :	0	0	0-0	0-0	0	: 43	27	4-25	0-0	0	0	0	0-0	0-0	0:	3	1	0-0	0-0	1

	C	C.Matthews M.Neal UT A Sk Int PD UT A Sk I NO 3 2 0-0 0 0 (Inactive)									(C.P	ер	rah			F	R.Pi	icke	tt			В.	Raji	i			S.S	hiel	ds		
		UT	Α	Sk	Int	PD	: UT	Α	Sk In	t PD	÷υ	Т	A	Sk	Int	PD	Į	UT	Α	Sk	Int	PD	: UT	A	Sk	Int	PD:	UT	Α	Sk	Int	PD
9/8	NO	<u>UT</u> 3	<u>A</u> 2	<u>Sk</u> 0-0	0-0	0	:	(I	nactive)		: _	0	0	<u>Sk</u> 0-0	<u>Int</u> 0-0	PD 0	: -	2	A 4	<u>Sk</u> 0-0	0-0	0	<u>UT</u> 3	1	<u>Sk</u> 0-0	<u>Int</u> 0-0	<u>PD</u> 2	5	1	<u>Sk</u> 0-0	<u>Int</u> 0-0	3
9/18 at	Car	4	3	1-0	0-0	1	:	(I	nactive)		:	2	1	0-0	0-0	0	:	0	1	0-0	0-0	0	3	1	1-12	0-0	0 :	1	0	0-0	0-0	0
9/25 at	Chi	4	1	0-0	0-0	0	:	(Ì	nactive)		:	4	0	0-0	0-0	0	:	1	0	0-0	0-0	0	: 0	1	0-0	0-0	0 :	3	0	0-0	0-0	1
10/2	Den						:	•	,		:						:						:				:					
10/9 at	Atl										:						:						:				:					
10/16	StL						:				:						÷						:				÷					
10/23 at	Min						:				:						:						:				:					
11/6 at	SD						÷				÷						÷						:				÷					
11/14	Min						;				;						;						:				:					
11/20	ΤВ						÷				:						÷						:				÷					
11/24 at	Det						÷				÷						÷						:				:					
12/4 at	NYG						:				:						:										:					
12/11	Oak						:				÷						÷						:				÷					
12/18 at	KC						:				;						:						:				:					
12/25	Chi						÷				:						÷						:				÷					
1/1	Det						:				:						:						:				:					
SEASON		11	6	1-0	0-0	1	: 0	0	0-0 0-	0 0	:	6	1	0-0	0-0	0	:	3	5	0-0	0-0	0	6	3	1-12	0-0	2 :	9	1	0-0	0-0	4
CAREER		108	50 24.	5-156.5	1-62	10	2	3	1-9 0-	0 0	6	6 2	26	0-0	2-0	9	3	71 3	81 9	.5-45.5	0-0	31	66	45	8.5-62.5	0-0	5	31	6	0-0	2-0	13

	I	D.Sm	ith				V.5	So'o	to		Ε.	Wa	lden			Т.\	Willi	ams			C.\	Wils	on			C.W	000	lson		
		<u>UT</u>	Α	Sk	Int	PD	UT	Α	Sk Int	PD 3	UT	Α	Sk	Int	PD	: UT	A	Sk	Int	PD	UT	Α	Sk	Int	PD :	UT	Α	Sk	Int	PD
9/8	NO	0	<u>A</u> 0	0-0	0-0	0		_	(Inactive)		4	2	1-13	0-0	1	: 3	1	0-0	0-0	1	: 0	0	0-0	0-0	0	2	0	0-0	0-0	1
9/18 at	Car	0	0	0-0	0-0	0	:		(Inactive)	:	4	1	0-0	0-0	0	:	((Inactive)		: 1	0	0-0	0-0	0:	6	2	0-0	2-6	2
9/25 at	Chi	0	0	0-0	0-0	0			(Inactive)		3	2	0-0	0-0	0	: 1	0	0-0	0-0	2	: 1	1	0-0	0-0	0:	2	1	0-0	0-0	0
10/2	Der	1														÷									:					
10/9 at	Atl															:									:					
10/16	StL															÷					:									
10/23 at	Min															:					:				:					
11/6 at	SD															÷					:				÷					
11/14	Min															:									:					
11/20	ΤB															÷					:									
11/24 at	Det															:					:				:					
12/4 at	NY	3														:									:					
12/11	Oak															÷					:				÷					
12/18 at	KC									:						:					:				:					
12/25	Chi															÷					:				:					
1/1	Det															÷					:				:					
SEASON	1	0	0	0-0	0-0	0	0	0	0-0 0-0	0	11	5	1-13	0-0	1	: 4	1	0-0	0-0	3	2	1	0-0	0-0	0	10	3	0-0	2-6	3
CAREEF	2	0	0	0-0	0-0	0	0	0	0-0 0-0	0	30	17	4-41	0-0	2	:142	31	2-13 1	6-281	66	14	10	1-1	0-0	0	719	155 1	3.5-96 4	19-839	179

INDIVIDUAL STATISTICS, DEFENSE

		J.W	ynn				F.	Zom	bo																				
		<u>UT</u>	Ā	Sk	Int	PD	UT	A	Sk	Int	PD	: ит	Α	Sk	Int	PD	: UT	Α	Sk	Int PD	: UT	Α	Sk	Int	PD :	UT	Α	Sk	Int PD
9/8	NO		<u>A</u> 0		0-0	0	:		(Inactiv			:					:				:					<u>.</u>			
9/18 at	Ca	r 3	2	0-0	0-0	0	;		Inactiv	e)		:					:				;				;				
9/25 at	Ch	i 2	1	2-16	0-0	0	÷		Inactiv	e)		:					÷				÷								
10/2	De	n					:			,		:					:				:				:				
10/9 at	Atl						:					:					:				÷								
10/16	StL	-					÷					:					÷				÷				:				
10/23 at	Mi	n					;					:					:				:				:				
11/6 at	SD						÷					:					:				÷								
11/14	Mi	n					:					:					:				:				:				
11/20	TB						:										÷				÷								
11/24 at	De	t					÷					:					÷				÷				:				
12/4 at	NY	G					:					:					:				:				:				
12/11	0a	k					÷					:					÷				÷								
12/18 at	KC						:										:				:				:				
12/25	Ch	i					÷										÷				÷								
1/1	De	t					÷										:				:								
SEASO	N	9	3	3-16	0-0	0	: 0	0	0-0	0-0	0	:					:				:								
CAREER	2	16	10	4.5-26.5	0-0	0	45	22	4-34	0-0	0										-								

QUARTERBACK SACKS (10-75) (3-23) (4-28)

9/8		New Orleans:	(3-23)
9/18	at	Carolina:	(4-28)
9/25	at	Chicago:	(3-24)
10/2		Denver:	
10/10	at	Atlanta;	
10/17		St. Louis:	
10/24	at	Minnesota:	
10/31	at	San Diego:	
11/7		Minnesota:	
11/21		Tampa Bay:	
11/28	at	Detroit:	
12/5	at	New York Giants:	
12/12		Oakland:	
12/19	at	Kansas City:	
12/26		Chicago:	
1/2		Detroit:	

E.Walden 1-13, J.Wynn 1-0, J.Bush 0.5-5, A.Hawk 0.5-5 D.Bishop 1-13, M.Burnett 1-3, C.Matthews 1-0, B.Raji 1-12 J.Wynn 2-16, J.Bush 1-8

DEFENSIVE FUMBLE STATISTICS

FORCED FUMBLES (3) N.Collins — (1) vs. New Orleans, Sept. 8 (M.Colston) S.Shields — (1) vs. New Orleans, Sept. 8 (D.Henderson) M.Burnett — (1) at Carolina, Sept. 18 (S.Smith)

FUMBLE RECOVERIES (2) T.Williams — (1) vs. New Orleans, Sept. 8 (M.Colston) C.Woodson — (1) at Carolina, Sept. 18 (S.Smith)

1/2 Detroit: <u>SEASON TOTALS</u>: (10-75) J.Wynn 3-16, J.Bush 1.5-13, D.Bishop 1-13, M.Burnett 1-3, C.Matthews 1-0, B.Raji 1-12, E.Walden 1-13, A.Hawk 0.5-5

QUARTERBACK HITS (28)

9/8		New Orleans:	(10)	Ć.Matthews 5, E.Walden 2, D.Bishop 1, B.Raji 1, J.Wynn 1
9/18	at	Carolina:	(5)	C.Matthews 3, E.Walden 2
9/25	at	Chicago:	(13)	C.Matthews 6, B.Raji 2, E.Walden 2, J.Wynn 2, D.Bishop 1
10/2		Denver:	()	
10/10	at	Atlanta;		
10/17		St. Louis:		
10/24	at	Minnesota:		
10/31	at	San Diego:		
11/7		Minnesota:		
11/21		Tampa Bay:		
11/28	at	Detroit:		
12/5	at	New York Giants;		
12/12		Oakland;		
12/19	at	Kansas City:		
12/26		Chicago:		
1/2		Detroit:		
SEAS	ON	<u>TOTALS</u> : (28) C.N	latthews [·]	14, E.Walden 6, B.Raji 3, J.Wynn 3, D.Bishop 2

PASSES DEFENSED (24)

0/0		Now Orleane:	(Chielde 2, P. Deii 9, I. Buch 1, F. Welden 1, T. Williams 1, C. Weedeen 1
9/8		New Orleans:	(9)	S.Shields 3, B.Raji 2, J.Bush 1, E.Walden 1, T.Williams 1, C.Woodson 1
9/1	8 a'	t Carolina:	(8)	M.Burnett 2, C.Woodson 2, J.Bush 1, N.Collins 1, A.Hawk 1, C.Matthews 1
9/2	5 a	t Chicago:	(7)	M.Burnett 2. T.Williams 2. J.Bush 1. C.Peprah 1. S.Shields 1
10/	2	Denver:	()	
10/	′10 a [:]	t Atlanta;		
10/	'17	St. Louis:		
10/	'24 a'	t Minnesota:		
10/	′31 a'	t San Diego:		
11/	7	Minnesota:		
11/	21	Tampa Bay:		
11/	'28 a'	t Detroit:		
12/	′5 a'	New York Giants;		
12/	/12	Oakland;		
12/	′19 a	t Kansas City:		
12/	26	Chicago:		
1/2		Detroit:		
SE	ASON	<u>I TOTALS</u> : (24) M.I	Burnett 4,	S.Shields 4, J.Bush 3, T.Williams 3, C.Woodson 3, B.Raji 2, N.Collins 1, A.

A.Hawk 1, C.Matthews 1, E.Walden 1, C.Peprah 1

INDIVIDUAL STATISTICS, SPECIAL TEAMS

PUN	ITI	NG	٦ No	r.Masi Yds	thay Avg	тв	<u>In20</u>	Lq	Bk	Net
9/8		NO	4	170	42.5	1	0	52	0	14.5
9/18	at	Car	3	116	38.7	0	1	47	0	35.0
9/25	at	Chi	6	229	38.2	0	1	47	0	33.2
10/2		Den								
10/9	at	Atl								
10/16		StL								
10/23	at	Min								
11/6	at	SD								
11/14		Min								
11/20		ТΒ								
11/24	at	Det								
12/4	at	NYG								
12/11		Oak								
12/18	at	KC								
12/25		Chi								
1/1		Det								
SEAS	ON		13	515	39.6	1	2	52	0	27.8
CARE	ER		84	3629	43.2	6	27	62	0	36.1

KIC	KO	FF		R	.Cobl	C							
RET	UF	RNS	Ν	lo	<u>Yds</u>	Avg	Lg	TD	No	Yds	Avg	Lg	TD
9/8		NO		2	135	67.5	108t	1					
9/18	at	Car		2	48	24.0	30	0					
9/25	at	Chi		0	0	0.0	0	0	:				
10/2		Den							:				
10/9	at	Atl											
10/16		StL							:				
10/23	at	Min							:				
11/6	at	SD							•				
11/14		Min											
11/20		ТΒ							:				
11/24	at	Det							:				
12/4	at	NYG							:				
12/11		Oak							:				
12/18	at	KC											
12/25		Chi							:				
1/1		Det							:				
SEAS	ON			4	183	45.8	108t	1	:				
CARE	ER			4	183	45.8	108t	1					

KICKING M.Crosby

		10		orosby	Kickoffs				
			FG	PAT	<u>Pts</u>	No. <u>Ret</u>	<u>TB</u>	TB <u>Pct</u>	
9/8		NO	0/0	6/6	6	3	4	57.1	
9/18	at	Car	3/3	3/3	12	5	2	28.6	
9/25	at	Chi	2/2	3/3	9	3	3	50.0	
10/2		Den							
10/9	at	Atl							
10/16		StL							
10/23	at	Min							
11/6	at	SD							
11/14		Min							
11/20		TB							
11/24	at	Det							
12/4	at	NYG							
12/11		Oak							
12/18	at	KC							
12/25		Chi							
1/1		Det							
SEAS CARE			5/5 112/142	12/12 200/201	27 536	11 309	9 56	45.0 15.0	

ONSIDE KICK RECOVERIES

OWN KICKS (0/0)

Success – Failed –

OPPONENT KICKS (0/2)

Success – Failed – D.Driver vs. NO (Sept. 8), D.Driver at Car (Sept. 18)

ADDITIONAL KICKOFF RETURNS: D.Driver 1-5 at Car (Sept. 18)

PUN ⁻			R.Cob	b								
<u>RETI</u>	JRN	<u>S</u> <u>No</u>	Yds	Avg	FC	Lg	<u>TD</u> : <u>No</u>	Yds	Avg	FC	Lg	TD
9/8	NO	1	5	5.0	0	5	0 :					
9/18 a	at Car	. 0	0	0.0	2	0	0 :					
9/25 a	at Chi	5	39	7.8	2	17	0 :					
10/2	Der	ı					:					
10/9 a	at Atl											
10/16	StL											
10/23 a	at Mir	1										
	at SD											
11/14	Mir	1					:					
11/20	TB						:					
11/24 a	at Det						:					
	at NY	-										
12/11	Oal											
	at KC											
12/25	Chi											
1/1	Det											
SEASC		6	44	7.3	4	17	0 :					
CAREE	ER	6	44	7.3	4	17	0					

SPECIAL TEAMS FUMBLE STATISTICS

FORCED FUMBLES (0)

FUMBLE RECOVERIES (0)

BLOCKED KICKS

BLOCKED PUNTS

BLOCKED FIELD GOALS

BLOCKED PATs

PACKERS (0)

OPPONENTS (0)

DRIVE STATISTICS

PACKERS SCORING DRIVES (game-by-game)

				(3			/
Date Date	Opponent	<u>Plays</u>	<u>Yards</u>	Time	Result	<u>Qtr</u>	Scoring Pla
9/8	New Orleans	9	76	4:52	TD	1	Rodgers 7 pa
9/8	New Orleans	6	36	3:05	TD	1	Rodgers 3 pa
9/8	New Orleans	6	80	3:20	TD	1	Rodgers 32 p
9/8	New Orleans	14	80	6:38	TD	2	J.Starks 17 ri
9/8	New Orleans	12	93	6:12	TD	4	J.Kuhn 1 run
9/18	at Carolina	11	80	4:50	TD	2	J.Kuhn 1 run
9/18	at Carolina	5	80	2:37	TD	3	Rodgers 49 p
9/18	at Carolina	4	1	1:19	FG	3	Crosby 37 fie
9/18	at Carolina	8	67	3:31	FG	3	Crosby 19 fie
9/18	at Carolina	7	33	4:23	FG	3	Crosby 34 fie
9/18	at Carolina	2	96	0:55	TD	4	Rodgers 84 p
9/25	at Chicago	8	80	3:35	TD	1	Rodgers 6 pa
9/25	at Chicago	7	60	3:43	TD	2	Rodgers 7 pa
9/25	at Chicago	11	61	6:21	FG	2	Crosby 37 fie
9/25	at Chicago	8	53	4:29	FG	3	Crosby 28 fie
9/25	at Chicago	6	44	3:14	TD	4	Rodgers 10 p

me)		
<u>)tr</u>	Scoring Play	Quarterback
1	Rodgers 7 pass to G.Jennings	Rodgers
1	Rodgers 3 pass to J.Nelson	Rodgers
1	Rodgers 32 pass to R.Cobb	Rodgers
2	J.Starks 17 run	Rodgers
4	J.Kuhn 1 run	Rodgers
2	J.Kuhn 1 run	Rodgers
3	Rodgers 49 pass to G.Jennings	Rodgers
3	Crosby 37 field goal	Rodgers
3	Crosby 19 field goal	Rodgers
3	Crosby 34 field goal	Rodgers
4	Rodgers 84 pass to J.Nelson	Rodgers
1	Rodgers 6 pass to J.Finley	Rodgers
2	Rodgers 7 pass to J.Finley	Rodgers
2	Crosby 37 field goal	Rodgers
3	Crosby 28 field goal	Rodgers
4	Rodgers 10 pass to J.Finley	Rodgers

Scoring-Drive Length, Regular Season

	Pac	kers	Opponent			
Length	TD	FG	TD	FG		
(minus)	0	0	0	0		
0—9	0	1	0	0		
10—19	0	0	0	0		
20—29	0	0	0	1		
30—39	1	1	1	0		
40—49	1	0	0	0		
50—59	0	1	0	1		
60—69	1	2	0	1		
70—79	1	0	2	3		
80—89	5	0	4	0		
90—99	2	0	0	0		
SEASON	8	5	5	5		

Possessions at a glance

		Avg.	*3-Plays	Snaps/
Reg. Season	<u>No.</u>	<u>Snaps</u>	<u>& Out</u>	TD
Packers	36	5.1	9	15.4
Opponent	36	5.4	2	24.5
*-less if turnover	, no first	downs or score		

Game-Opening Drives

		•	Pac	kers		Орр	onen	t
Game	2		Pts 1	FD	Yds	Pts	FD	Yds
9/8		NO	7	4	76	0	0	15
9/18	at	Car	0	0	0	7	6	85
9/25	at	Chi	7	6	80	0	1	18
10/2		Den						
10/9	at	Atl						
10/16		StL						
10/23	at	Min						
11/6	at	SD						
11/14		Min						
11/20		TB						
11/24	at	Det						
12/4	at	NYG						
12/11		Oak						
12/18	at	KC						
12/25		Chi						
1/1		Det						
SEASO	ЛC		14	10	156	7	7	118

Second-Half Opening Drives

	Pac	kers			Орр	onent	t
	<u>Pts</u>	FD	Yds		Pts 1	FD	Yds
NO	0	0	7		3	5	60
Car	7	2	80		0	0	1
Chi	0	0	-1		0	0	-9
Den							
Atl							
StL							
Min							
SD							
Min							
ТВ							
Det							
NYG							
Oak							
KC							
Chi							
Det							
	7	2	86		3	5	52
	NO Car Chi Den Atl StL Min SD Min TB Det NYG Oak KC Chi	Pts NO 0 Car 7 Chi 0 Den Atl StL Min SD Min TB Det Det Oak KC Chi Det	NO 0 0 Car 7 2 Chi 0 0 Den Atl 1 StL Min SD Min SD 0 Det 0 0 Chi 0 0 Det 0 0	Pts FD Yds 0 0 7 2 80 Chi 0 0 -1 Den Atl StL Min Det NYG Qak KC Det 	Pts FD Yds N0 0 0 7 Car 7 2 80 Chi 0 0 -1 Den 41 - -1 Att - - -1 StL - - - Min - - - SD - - - Min - - - Det - - - NYG - - - Oak - - - KC - - - Det - - -	Pts FD Yds Pts N0 0 0 7 3 Car 7 2 80 0 Chi 0 0 -1 0 Den Atl 51L 51L 51L Min SD 50 50 50 Min 50 50 50 50 Oak 60 60 60 60 Chi 0 0 60 60 60 Det 0 0 0 1 0 1	Pts FD Yds Pts FD NO 0 0 7 3 5 Car 7 2 80 0 0 Chi 0 0 -1 0 0 Den Atl 5 5 5 5 Min SD 5 6

DRIVE STATISTICS

YARDS-GAINED ANALYSIS

	1st Down		2nd	Down.		3rd E	Down		4th D	own		Seas	on		By G	uarter			By H	alf		
	Att	Yds	Avg	<u>Att</u>	Yds	Avg	<u>Att</u>	Yds	Avg	Att	Yds	Avg	<u>Att</u>	<u>Yds</u>	Avg	<u>1st</u>	<u>2nd</u>	<u>3rd</u>	<u>4th</u>	<u>1st</u>	<u>2nd</u>	<u>от</u>
Packers	87	597	6.9	60	336	5.6	37	277	7.5	1	0	0.0	185	1210	6.5	329	315	321	245	644	566	-
Opponents	94	695	7.4	60	315	5.3	39	230	5.9	3	3	1.0	196	1243	6.3	311	291	195	446	602	641	-
		IFFD		DEC		D CE	vcu	N														

DRIVE ENGINEERING, REGULAR SEASON

	Drives	Drives ended by								Points	
QB	Started	TD	FG	MFG	PUNT	BLK	DOWN	TO	SAF	CLK	Yielded
A.Rodgers	36	11	5	0	13	0	1	2	0	0	92
Packers	36	11	5	0	13	0	1	2	0	0	92
Opponents	36	7	6	0	11	0	3	7	0	2	67

RED-ZONE EFFICIENCY

	Packers	Opponent
Times Penetrated Opponent 20	13	13
Total Scores	13	10
Touchdowns	8	4
Field Goals-Attempts	5-5	6-6
Touchdown Percentage	615	.308
Scoring Percentage	. 1.000	.769
Turnovers	0	0
Downs	0	2
Missed Field Goals	0	0
Time Ran Out	0	1
Ended Not Trying To Score	0	0
Scores From Outside 20	3	3
Touchdowns	3	3
Field Goals	0	0

AVERAGE FIELD POSITION

Season	Packers	Opponent
Drives Started	36	36
Average Field Position	.GB32	OPP27
Drives Started in Plus Territory.	1	1
Scores	17	14
Touchdowns	12	8
Field Goals	5	6
Missed Field Goals	0	0
Punts	13	11
Turnovers	3	7
Turnover on Downs	0	1
Ran Out Clock	1	0
Drives Started Inside/At Own 20	7	8

GOAL-TO)-GO SITU	ATIONS,	REGULA	R SEAS	ON					
	Summary							GTG Plays		
	Total	TD	Pct	FG	MFG	TO	CLK	Plays	TD	Pct
Packers	5	4	.800	1	0	0	0	10	4	.400
Opponents	8	4	.500	3	0	0	1	14	3	.214

MISCELLANEOUS

WEEKLY INACTIVES

9/8		New Orleans:	D.House, M.Jennings, M.Neal, D.Sherrod, V.So'oto, R.Taylor, F.Zombo
9/18	at	Carolina:	A.Green, D.House, M.Neal, D.Sherrod, V.So'oto, T.Williams, F.Zombo
9/25	at	Chicago:	N.Collins, A.Green, D.House, M.Neal, D.Sherrod, V.So'oto, F.Zombo
10/2		Denver:	
10/9	at	Atlanta:	
10/16		St. Louis:	
10/23	at	Minnesota:	
11/6	at	San Diego:	
11/14		Minnesota:	
11/20		Tampa Bay:	
11/24	at	Detroit:	
12/4	at	New Yourk Giants	S:
12/11		Oakland:	
12/18	at	Kansas City:	
12/25		Chicago:	
1/1		Detroit:	
SEASO	ом т	OTALS: D.Hous	e (3), M.Neal (3), D.Sherrod (3), V.So'oto (3), F.Zombo (3), A.Green (2), N.Collins (1), M.J

SEASON TOTALS: D.House (3), M.Neal (3), D.Sherrod (3), V.So'oto (3), F.Zombo (3), A.Green (2), N.Collins (1), M.Jennings (1), R.Taylor (1), T.Williams (1),

TIME SPENT IN THE LEAD

		Packers		
Oppo	<u>onent</u>	. In Lead	Trailing	
9/8	NO	55:08	0:00	
9/18	at Car	27:23	26:57	
9/25	at Chi	56:25	0:00	
10/2	Den			
10/9	at Atl			
10/16	StL			
10/23	at Min			
11/6	at SD			
11/14	Min			
11/20	ΤΒ			
11/24	at Det			
12/4	NYG			
12/11	Oak			
12/18	at KC			
12/25	Chi			
1/1	Det			
SEAS	SON	. 138:56	26:57	
SEAS	SON AVG	46:19	9:00	

NON-OFFENSIVE SCORES

REGULAR SEASON Packers (1): R.Cobb 108-yard kick return vs. NO, Sept. 8

Opponent (1): D.Sproles 72-yard punt return vs. NO, Sept. 8

TWO-POINT CONVERSIONS

Packers (0): Opponent (0):

PENALTIES AND REPLAY CHALLENGES

PENALTY STATISTICS

Regular Season Packers	Opponent
Times Penalized after Offensive Gain 1	3
Gains Wiped Out, Offensive Penalties	22
Touchdowns Cost	2
Field Goals Cost0	0
First Downs Lost0	0
Intentional Grounding Penalties	0
Defensive Pass Interference, Times Flagged	1
Yards Given Up	5
Defensive 3rd/4th Down Flags (kept drive alive) 1	1
Kick/Punt Return Penalties	1
Return Yards Wiped Out10	89

Touchdowns nullified — GREEN BAY (0): — OPPONENTS (2): C.Newton 18-yard pass to G.Olsen at Carolina (Sept. 18), J.Knox 89-yard punt return at Chicago (Sept. 25)

2011 REPLAY CHALLENGES

PACKERS (0/1)

I / YOULLI		
Date, Opp.	Initial Ruling	Ruling
9/25 at Chi	J.Peppers fumble recovery	Upheld
OPPONE	NTS (0/0)	
Date, Opp.	Initial Ruling	Ruling

REPLAY ASSISTANT (1/2)

Last two minutes of the half and overtime, scoring plays								
Date,	Opp.	Initial Ruling	Ruling					
9/18	at Car	C.Newton 3 pass to B.Lafell, TD	Upheld					
9/25	at Chi	A.Rodgers 7 pass to J.Finley TD	Upheld					

2011 REGULAR-SEASON PENALTIES ACCEPTED (20)

OFFENSE (14) -

False Start (9) — T.Lang twice vs. NO (Sept. 8), twice at Chi (Sept. 25), J.Finley at Car (Sept. 18), T.Crabtree at Car (Sept. 18), J.Sitton at Chi (Sept. 25), M.Newhouse at Chi (Sept. 25), C.Clifton at Chi (Sept. 25)

Offensive Holding (3) — C.Clifton at Car (Sept. 18), J.Sitton at Car (Sept. 18), B.Bulaga at Car (Sept. 18)

Delay of Game (2) — A.Rodgers twice at Chi (Sept. 25)

DEFENSE (5) — Offsides (1) — C.Matthews vs. NO (Sept. 8)

Unnecassary Roughness (1) — C.Woodson vs. NO (Sept. 8)

Pass Interference (1) — A.Hawk vs. NO (Sept. 8)

Roughing the Passer (1) — D.Bishop at Car (Sept. 18)

Illegal Use of the Hands (1) — C.Woodson at Car (Sept. 18)

SPECIAL TEAMS (1) — Illegal Block (1) — J.Kuhn vs. NO (Sept. 8)

2011 SUPERLATIVES

LONGEST RETURNS

Packers

Type	<u>Yards</u>	Opp, Date	<u>Player</u>
Kickoff	108	vs. NO, Sept. 8	R.Cobb
Kickoff	30	at Car, Sept. 18	R.Cobb
Kickoff	27	vs. NO, Sept. 8	R.Cobb


No. of ret. 20-plus yards in length: 3 (3 kickoffs) No. of returns 40-plus yards in length: 1 (1 kickoff)

Opponent

Туре	Yards	Opp, Date	<u>Player</u>
Punt	72	vs. NO, Sept. 8	D.Sproles
Kickoff	57	vs. NO, Sept. 8	D.Sproles
Kickoff	27	at Chi, Sept. 25	J.Knox

No. of ret. 20-plus yards in length: 7 (4 kickoff, 3 punt) No. of returns 40-plus yards in length: 2 (1 kickoff, 1 punt)

LONGEST PLAYS **FROM SCRIMMAGE**



Play C.Newton to S.Smith J.Cutler to J.Knox J.Cutler to D.Hester D.Brees to D.Sproles C.Newton to J.Shockey

Long run: 21 NO 12 at Car 9 NO 9 at Chi

P.Thomas C.Newton M.Ingram J.Cutler

No. plays 20-plus yards: 20 (19 pass, 1 rush) No. plays 40-plus yards: 2 (2 pass)

WEEKLY INDIVIDUAL STATISTICAL LEADERS

PACKERS WEEKLY LEADERS

					Rush					Receiving					
			Scoring Passing		Carries	Carries Yards			Receptions	Yards	Tackles (Solo)	Sacks			
9/8		New Orleans:		A.Rodgers 312	J.Starks	12	J.Starks	57	G.Jennings 7	G.Jennings 89 :	D.Bishop 11	2 tied with	1		
9/18	at	Carolina:	M.Crosby 12	A.Rodgers 308	J.Starks	9	J.Starks	85	J.Finley 5	J.Nelson 84	D.Bishop 9	4 tied with	1		
9/25	at	Chicago:	J.Finley 18	A.Rodgers 297	R.Grant	17	R.Grant	92	G.Jennings 9	G.Jennings 119	D.Bishop 7	J.Wynn	2		
10/2		Denver:		:	:		÷								
10/9	at	Atlanta:		:	:		÷					:			
10/16		St. Louis:		•	:		÷					:			
10/23	at	Minnesota:		•	:		÷								
10/30	at	San Diego:		•	:		÷								
11/6		Minnesota:		:	:		÷					:			
11/14		Tampa Bay:		:	:		:					:			
11/20	at	Detroit:			:		:								
11/24	at	N.Y. Giants:		•											
12/4		Oakland:					÷								
12/11	at	Kansas City:			:		÷								
12/18		Chicago:		:	÷		÷					:			
1/1		Detroit:		:	÷		÷					:			
				•	:		:					:			

OPPONENTS WEEKLY LEADERS

OT T ONEITTS WEEKET ELADERS																	
					Rush						Receiving						
			Scoring	Passing		Carries		Yards	:	Reception	onsi	Yards	:	Tackles (Solo)		Sacks	
9/8		New Orleans:	J.Kasay 10	D.Brees	419	M.Ingram	13	M.Ingram	40	D.Sproles	7	D.Henderson 1	00:	2 tied with	7	2 tied with	1
9/18	at	Carolina:	O.Mare 11	C.Newton	432	C.Newton	10	C.Newton	53	J.Stewart	8:	S.Smith 1	56 ÷	J.Anderson	7	C.Johnson	1
9/25	at	Chicago:	3 tied with 6	J.Cutler	302 :	M.Forte	9	J.Cutler	11 :	M.Forte	7:	J.Knox 8	4 :	L.Briggs	10	2 tied with	1
10/2		Denver:	:		:				÷		÷		÷			:	
10/9	at	Atlanta:	:					•	÷		÷		÷				
10/16		St. Louis:						•	÷		÷		÷				
10/23	at	Minnesota:					-	•	÷		:		÷				
10/30	at	San Diego:							÷		:		÷			:	
11/6		Minnesota:			:				÷		÷		÷			:	
11/14		Tampa Bay:	-		-		-	:	÷		:		÷			:	
11/20	at	Detroit:	:		:		-		:		:		:			:	
11/24	at	N.Y. Giants:			:			•	:							:	
12/4		Oakland:						•	:		:		:			•	
12/11	at	Kansas City:									:		÷			:	
12/18		Chicago:	:		:				÷		÷		÷				
1/1		Detroit:							:		:		÷				

TURNOVER STATISTICS AND NOTES

TAKEAWAY ANALYSIS

		acker Take Ways			acker Give Aways	-			NFC	NFL		
	<u>Int</u>	<u>Fum</u>	<u>Tot</u>	Int	<u>Fum</u>	Tot	<u>Diff</u>	<u>Cum</u>	<u>Rank</u>	<u>Rank</u>		
NO	0	1	1	0	0	0	+1	+1	3t	6t		
Car	3	1	4	0	1	1	+3		2t	3t		
Chi	2	0	2	1	1	2	0	+4	3t	5t		
DEN												
Atl												
STL												
Min BYE												
SD												
MIN												
TB												
Det												
NYG												
OAK												
KC	-											
CHI												
DET												
Total	5	2	7	1	2	3	+4	+4	3t	5t		
HOME	Iotal 5 2 7 1 2 3 +4 +4 3t 5t HOME GAMES UPPERCASED IN BOLD											

1 2 Points off Turnovers16 10 Touchdowns1 1 Field Goals 3 1 Didn't attempt score $\ldots \ldots .0$ 0 REGULAR-SEASON TOUCHDOWN RETURNS Packers (0): Opponent (0):

Regular-Season Takeaway Breakdown

Packers Opponent

3

2011 RECORD WHEN
When Record
+4 turnover margin0-0
+3 turnover margin1-0
+2 turnover margin0-0
+1 turnover margin1-0 even turnover margin1-0
-1 turnover margin
-2 turnover margin
-3 turnover margin
-4 turnover margin
recording 0 takeaways 0-0
recording 1 takeaway 1-0
recording 2 takeaways1-0
recording 3 takeaways0-0
recording 4 takeaways1-0
recording 5 takeaways0-0
recording 0 giveaways1-0
recording 1 giveaway1-0
recording 2 giveaways1-0
recording 3 giveaways0-0
recording 4 giveaways0-0
recording 5 giveaways0-0
recording 0 interceptions 1-0
recording 1 interception 0-0
recording 2 interceptions 1-0
recording 3 interceptions 1-0
recording 4 interceptions 0-0
surrendering 0 interceptions 2-0
surrendering 1 interception 1-0
surrendering 2 interceptions0-0
surrendering 3 interceptions0-0
recovering 0 fumbles
recovering 1 fumble
recovering 2 fumbles0-0
recovering 3 fumbles 0-0
losing 0 fumbles 1-0
losing 1 fumble
losing 2 fumbles 0-0
losing 3 fumbles 0-0
•

TAKEAWAY SUMMARY (7)

9/8		New Orleans:	T.Williams (fumble recovery)
9/18	at	Carolina:	C.Woodson 3 (2 interceptions, fumble recovery), M.Burnett (interception)
9/25	at	Chicago:	M.Burnett 2 (2 interceptions)
10/2		Denver:	
10/9	at	Atlanta:	
10/16		St. Louis:	
10/23	at	Minnesota:	
10/30	at	San Diego:	
11/6		Minnesota:	
11/14		Tampa Bay:	
11/20	at	Detroit:	
11/24	at	N.Y. Giants:	
12/4		Oakland:	
12/11	at	Kansas City:	
12/18		Chicago:	
1/1		Detroit:	

SEASON TOTALS: C.Woodson 3 (2 interceptions, fumble recovery), M.Burnett 3 (3 interceptions), T.Williams (fumble recovery)

GIVEAWAY SUMMARY (3)

9/8		New Orleans:	(none)
9/18	at	Carolina:	R.Cobb (fumble)
9/25	at	Chicago:	A.Rodgers (interception), J.Starks (fumble)
10/2		Denver:	
10/9	at	Atlanta:	
10/16		St. Louis:	
10/23	at	Minnesota:	
10/30	at	San Diego:	
11/6		Minnesota:	
11/14		Tampa Bay:	
11/20	at	Detroit:	
11/24	at	N.Y. Giants:	
12/4		Oakland:	
12/11	at	Kansas City:	
12/18		Chicago:	
1/1		Detroit:	
SEAS	ON	TOTALS: R.C	cobb (fumble), A.Rodgers (interception), J.Starks (fumble)

יזו) ממ SEASON TOTALS:

Note: Only fumbles lost are credited. Fumbles in which the team maintained possession are not included.

TAKEAWAY POINTS

Pack	ers (16	5)		
Date	Opp.	Turnover	Result	Points
9/8	NO	Fumble	TD	7
9/18	at Car	Interception	FG	3
9/18	at Car	Fumble	FG	3
9/18	at Car	Interception	FG	3
	onent (,		
<u>Date</u>	<u>Opp.</u>	Turnover	Result	<u>Points</u>
9/18	at Car	Fumble	FG	3
9/25	at Chi	Fumble	TD	7

	PLAYER PARTICIPATION															
NFL WEEK	1	2	3	4	5	6	7	8	9	10	11 12	13	14	16	17	— Season Totals —
<u>Player</u> Bishop, Desmond	<u>NO</u> MLB	at CAR MLB	at CHI MLB	DEN	at ATL	<u>STL</u>	<u>at MIN</u>	<u>at SD</u>	MIN	<u>TB</u>	at DET at NYG	<u>OAK</u>	at KC	<u>CHI</u>	DET	<u>GP</u> <u>GS</u> <u>DNP</u> <u>INA</u> 3 3 0 0
Borel, Diondre	PS	PS	PS													
Bulaga, Bryan	RT	RT	RT													3 3 0 0
Burnett, Morgan	SS	SS	FS													3 3 0 0
Bush, Jarrett Clifton, Chad	SUB LT	SUB LT	SUB LT													$\begin{array}{cccccccccccccccccccccccccccccccccccc$
Cobb, Randall	SUB	SUB	SUB													3 0 0 0
Collins, Nick	FS	FS	INA													2 2 0 1
Crabtree, Tom	SUB	TE	TE													3 2 0 0
Crosby, Mason	SUB	SUB	SUB													3 0 0 0
Dietrich-Smith, Eva		SUB	SUB													3 0 0 0
Dominguez, Ray Driver, Donald	PS WR	PS WR	PS WR													3 3 0 0
Finley, Jermichael	TE	SUB	TE													3 2 0 0
Flynn, Matt	DNP	DNP	DNP													0 0 3 0
Francois, Robert	SUB	SUB	SUB													3 0 0 0
Genus, Sampson	PS	PS	PS													
Goode, Brett	SUB	SUB	SUB													3 0 0 0
Grant, Ryan Green, Alex	RB SUB	RB INA	RB INA													3 3 0 0 1 0 0 2
Green, Howard	SUB	SUB	SUB													3 0 0 0
Gurley, Tori	PS	PS	PS													
Guy, Lawrence	IR	IR	IR													
Harrell, Graham	PS	PS	PS													
Hawk, A.J.	BLB	BLB	BLB													3 3 0 0
House, Davon	INA WR	INA WR	INA WR													$ \begin{array}{cccccccccccccccccccccccccccccccccccc$
Jennings, Greg Jennings, M.D.	INA	SUB	SUB													2 0 0 1
Jones, Brad	SUB	SUB	SUB													3 0 0 0
Jones, James	SUB	SUB	SUB													3 0 0 0
Jones, Johnny	-	-	PS													
Kuhn, John	SUB	FB	SUB													3 1 0 0
Lang, T.J. Lattimore, Jamari	LG SUB	LG SUB	LG SUB													$\begin{array}{cccccccccccccccccccccccccccccccccccc$
Lee, Pat	SUB	SUB	SUB													3 0 0 0
Masthay, Tim	SUB	SUB	SUB													3 0 0 0
Matthews, Clay	LOLB	LOLB	LOLB													3 3 0 0
Neal, Mike	INA	INA	INA													0 0 0 3
Nelson, Jordy	3WR	SUB	SUB													3 1 0 0
Newhouse, Marsha Peprah, Charlie	II SUB SUB	SUB SUB	SUB SS													$\begin{array}{cccccccccccccccccccccccccccccccccccc$
Pickett, Ryan	LDE	LDE	LDE													3 3 0 0
Quarless, Andrew	SUB	SUB	SUB													3 0 0 0
Raji, B.J.	NT	NT	NT													3 3 0 0
Rodgers, Aaron	QB	QB	QB													3 3 0 0
Ross, Brandian Saine, Brandon	PS PS	PS PS	PS PS													
Sherrod, Derek	INA	INA	INA													0 0 0 3
Shields, Sam	3CB	RCB	3CB													3 3 0 0
Sitton, Josh	RG	RG	RG													3 3 0 0
Smith, D.J.	SUB	SUB	SUB													3 0 0 0
Smithson, Shaky	IR	IR	IR													
So'oto, Vic Starks Jamos	INA	INA	INA													$ \begin{array}{cccccccccccccccccccccccccccccccccccc$
Starks, James Taylor, Ryan	SUB INA	SUB SUB	SUB SUB													2 0 0 1
Walden, Erik	ROLB	ROLB	ROLB													3 3 0 0
Wells, Scott	С	С	С													3 3 0 0
West, Chastin	PS	PS	-													
Williams, D.J.	SUB	SUB	SUB													3 0 0 0
Williams, Tramon	RCB SUB	INA	RCB SLIB													2 2 0 1 3 0 0 0
Wilson, C.J. Woodson, Charles	LCB	SUB LCB	SUB LCB													$\begin{array}{cccccccccccccccccccccccccccccccccccc$
Wynn, Jarius	SUB	RDE	SUB													3 1 0 0
Zombo, Frank	INA	INA	INA		1				1			1				0 0 0 3

STARTERS IN BOLD AT POSITION; DNP — Did not play; INA — Inactive; IR — Injured reserve; PS — Practice squad; SUB — Substitute; 5DB — started as fifth defensive back; 5LB — started as fifth linebacker; 2TE — started as second tight end; 3WR — started as third wide receiver; 3CB — started as third cornerback

SEASON-HIGHS/W-L BREAKDOWN

INDIVIDUAL

Longest Scoring Run — 17, J.Starks, Sept. 8 vs. New Orleans Longest Non-Scoring Run — 40, J.Starks, Sept. 18 at Carolina Longest Scoring Pass — 84, J.Nelson, Sept. 18 at Carolina Longest Kickoff Return — 108, R.Cobb, Sept. 18 at Carolina Longest Kickoff Return — 108, R.Cobb, Sept. 25 at Chicago Longest Punt Return — 17, R.Cobb, Sept. 25 at Chicago Longest Interception Return — 5, C.Woodson, Sept. 18 at Carolina Longest Field Goal — 37, twice, most recently M.Crosby, Sept. 25 at Chicago Most Field Goals Attempted — 3, M.Crosby, Sept 18 at Carolina Most Field Goals Made — 3, M.Crosby, Sept 18 at Carolina Most Field Goals Made — 3, J.Finley, Sept. 25 at Chicago

Most Rushing Attempts — 17, R.Grant, Sept. 25 at Chicago Most Rushing Yards — 92, R.Grant, Sept. 25 at Chicago Most Passing Attempts — 38, A.Rodgers, Sept. 25 at Chicago

Most Passing Yards — 312, A.Rodgers, Sept. 8 vs. New Orleans Most Touchdown Passes — 3, twice, most recently A.Rodgers, Sept. 25 at Chicago

Most Receptions — 9, G.Jennings, Sept. 25 at Chicago Most Receiving Yards — 119, G.Jennings, Sept. 25 at Chicago Most Total Yards from Scrimmage — 119, G.Jennings, Sept. 25 at Chicago

Most Defensive Interceptions — 2, twice, most recently M.Burnett, Sept. 25 at Chicago Most Tackles — 14, M.Burnett, Sept. 8 vs. New Orleans Most Solo Tackles — 9, twice, most recently D.Bishop, Sept. 18 at Carolina Most Sacks — 2, J.Wynn, Sept. 25 at Chicago Most Passes Defensed — 3, S.Shields, Sept. 8 vs. New Orleans

TEAM Offensive Most...

First Downs — 24, twice, most recently Sept. 25 at Chicago Rushing Attempts — 29, Sept. 25 at Chicago Rushing Yards —124, Sept. 18 at Carolina Pass Attempts — 38, Sept. 25 at Chicago Completions — 28, Sept. 25 at Chicago TDs Thrown — 3, twice, most recently Sept. 25 at Chicago Int. Thrown — 1, Sept. 25 at Chicago Net Passing Yards — 296, Sept. 8 vs. New Orleans Offensive Plays — 69, Sept. 25 at Chicago Total Offense — 419, Sept. 18 at Carolina Time of Possession — 37:29, Sept. 25 at Chicago Furnovers — 2, Sept. 25 at Chicago Fumbles — 1, twice, most recently Sept. 25 at Chicago Fumbles Lost— 1, twice, most recently Sept. 25 at Chicago

Longest Scoring Drives Plays — 14, Sept. 8 vs. New Orleans Yards — 96, Sept. 18 at Carolina Time — 6:38, Sept. 8 vs. New Orleans Shortest Scoring Drives Plays — 2, Sept. 18 at Carolina Yards — 1, Sept. 18 at Carolina Time — 0:55, Sept. 18 at Carolina

Defensive Fewest...

First Downs Allowed — 12, Sept. 25 at Chicago Rushing Att. Allowed — 12, Sept. 25 at Chicago Rushing Yards Allowed — 13, Sept. 25 at Chicago Pass Att. Allowed — 37, Sept. 25 at Chicago Pass Comp. Allowed — 21, Sept. 25 at Chicago Net Passing Yards Allowed — 278, Sept. 25 at Chicago Total Plays Allowed — 52, Sept. 25 at Chicago Total Yards Allowed — 291, Sept. 25 at Chicago

Defensive Most...

Takeaways — 4, Sept. 18 at Carolina Interceptions — 3, Sept. 18 at Carolina Fumbles Forced — 1, twice, most recently Sept. 18 at Carolina Fumbles Recovered — 1, twice, most recently Sept. 18 at Carolina Passes Defensed — 9, Sept. 18 at Carolina Sacks — 4, Sept. 18 at Carolina

2011	2011 regular season				ason	2009 re	egular sea	son	1992-pre		
Home	Road	Overall :	Home	Road	<u>Overall</u>	Home	Road	<u>Overall</u>	Home	Road	Overall
Overall	2-0	3-0	7-1	3-5	10-6	6-2	5-3	11-5	115-38	76-78	191-116
On Grass1-0	2-0	3-0	7-1	1-2	8-3	6-2	3-2	9-4	115-38	47-31	162-69
On Artificial Surfaces	0-0	0-0	0-0	2-3	2-3	0-0	2-1	2-1	0-0	29-47	29-47
In Open-Air Stadiums	2-0	3-0	7-1	2-3	9-4	6-2	2-2	8-4	115-38	50-48	165-86
In Indoor Stadiums0-0	0-0	0-0	0-0	1-2	1-2	0-0	3-1	3-1	0-0	26-29	26-29
vs. Division Opponents0-0	1-0	1-0	3-0	1-2	4-2	2-1	2-1	4-2	53-13	35-33	88-46
vs. NFC	2-0	3-0	6-0	2-4	8-4	5-1	4-2	9-3	90-25	58-58	148-83
vs. AFC	0-0	0-0	1-1	1-1	2-2	1-1	1-1	2-2	25-13	18-20	43-33
When scoring first1-0	1-0	2-0	5-1	2-4	7-5	6-1	3-1	9-2	78-15	50-32	128-47
When Opponent scored first0-0	1-0	1-0	2-0	1-1	3-1	. 0-1	2-2	2-3	36-23	26-46	62-69
In overtime	0-0	0-0	0-1	0-1	0-2	0-0	0-0	0-0	5-3	1-5	6-8
When leading after first quarter	1-0	2-0	3-1	1-2	4-3	4-1	3-1	7-2	63-11	43-20	106-31
When leading at halftime1-0	1-0	2-0	5-0	3-3	8-3	6-0	5-1	11-1	88-8	61-24	149-32
When leading after third quarter	2-0	3-0	6-0	3-4	9-4	5-0	4-1	9-1	94-5	70-20	164-25
When trailing after first quarter	1-0	1-0	1-0	2-0	3-0	0-1	1-1	1-2	24-20	12-36	36-56
When trailing at halftime	1-0	1-0	2-0	0-1	2-1	0-1	0-2	0-3	18-25	12-48	30-73
When trailing after third quarter 0-0	0-0	0-0	0-1	0-1	0-2	1-2	1-2	2-4	: 13-30	3-58	16-88
When tied at halftime	0-0	0-0	0-1	0-1	0-2	0-1	0-0	0-1	9-5	3-6	12-11
On Thursday	0-0	1-0	0-0	0-0	0-0	0-0	1-0	1-0	2-0	3-5	5-5
On Friday0-0	0-0	0-0	0-0	0-0	0-0	0-0	0-0	0-0	0-0	1-0	1-0
On Saturday0-0	0-0	0-0	0-0	0-0	0-0	0-0	0-0	0-0	1-0	2-0	3-0
On Sunday/Early Games	1-0	1-0	3-1	2-3	5-4	3-1	3-1	6-2	78-23	36-40	114-63
On Sunday/Late Afternoon Games 0-0	1-0	1-0	2-0	1-0	3-0	1-1	1-1	2-2	17-8	15-17	32-25
On Sunday/Night Games	0-0	0-0	2-0	0-1	2-1	: 1-0	0-0	1-0	9-2	7-2	16-4
On Monday	0-0	0-0	0-0	0-1	0-1	1-0	0-1	1-1	9-5	11-14	20-19
When Packers had 100-yard rusher 0-0	0-0	0-0	0-0	0-1	0-1	1-0	2-0	3-0	33-8	25-8	58-16
When Packers had 100-yard receiver 0-0	1-0	1-0	5-1	1-2	6-3	4-0	2-3	6-3	51-14	29-28	80-42
When Packers had 300-yard passer 1-0	1-0	2-0	1-1	1-2	2-3	2-0	1-2	3-2	24-11	21-15	45-26
When Opponent had 100-yard rusher 0-0	0-0	0-0	1-0	1-1	2-1	0-1	1-0	1-1	18-16	15-23	33-39
When Opponent had 100-yard receiver	1-0	2-0 :	2-1	0-1	2-2	2-0	0-1	2-1	33-13	20-28	53-41
When Opponent had 300-yard passer	2-0	3-0	2-0	0-1	2-1	0-0	0-1	0-1	13-7	11-14	24-21
		:				•			•		

TRANSACTIONS BY DATE

- 3/2 Waived LB A.J. Hawk, TE Donald Lee 9/3 and S Derrick Martin
- 3/3 Re-signed LB A.J. Hawk
- 3/4 Re-signed S Charlie Pepeah
- 7/28 Signed WR Diondre Bore, S Anthony Bratton, T Ray Dominguez, C Sampson Genus, WR Tori Gurley, FB Jon Hoese, S M.D. Jennings, LB Elijah Joseph, LB Jamari Lattimore, CB Brandian Ross, RB Brandon Saine, T Theo Sherman, WR Shaky Smithson, LB Vic So'oto and WR Kerry Taylor
- 7/29 Waived LB Nick Barnett, LB Brandon Chillar, DE Justin Harrell, LB Brady Poppinga and T Mark Tauscher released; S Michael Greco and LB Curtis Young; Signed WR Randall Cobb, TE D.J. Williams, G Caleb Schlauderaff, LB D.J. Smith, LB Ricky Elmore, TE Ryan Taylor, DE Lawrence Guy, DE Chris Donaldson, 9/4 DE Elisha Joseph
- 7/30 Signed T Derek Sherrod, RB Alex Green and CB Davon House; Re-signed K Mason Crosby, TE Spencer Havner and WR Brett Swain 9/20

9/21

- 7/31 Re-signed FB John Kuhn
- 8/1 Re-signed WR James Jones
- 8/3 Signed LB K.C. Asiodu
- 8/15 Waived LB Diyral Briggs
- 8/28 Waived TE Spencer Havner, T Theo Sherman and WR Brett Swain
- 8/30 Waived WR Antonio Robinson, LB K.C. Asiodu and G Adrian Battles

Waived WR Diondre Borel, S Anthony Bratton, T Chris Campbell, T/G Ray Dominguez, NT Chris Donaldson, LB Ricky Elmore, C Sampson Genus, CB Josh Gordy, WR Tori Gurley, QB Graham Harrell, FB Jon Hoese, LB Cardia Jackson, DE Eli Joseph, LB Elijah Joseph and S Anthony Levine, C/G Nick McDonald, RB Dimitri Nance waived, CB Brandian Ross, NT Jay Ross, RB Brandon Saine, WR Kerry Taylor, S/CB Brandon Underwood and WR Chastin West; Traded FB Quinn Johnson to Tennessee Titans for undisclosed draft choice: Traded G Caleb Schlauderaff to New York Jets for undisclosed draft choice; Placed DE Lawrence Guy and WR Shaky Smithson on injured reserve Signed WR Diondre Borel, T/G Ray Dominguez, C Sampson Genus, WR Tori Gurley, QB Graham Harrell, CB Brandian Ross, RB Brandon Saine and WR Chastin West to practice squad WR Chastin West signed by Jacksonville Jaguars Signed DL Johnny Jones to practice squad

TRANSACTIONS BY PLAYER

Asiodu, K.C. – LB 8/3/11 Signed 8/28/11 Waived Barnett, Nick - LB 7/29/11 Waived Battles, Adrian - G 8/28/11 Waived Borel, Diondre - WR 7/28/11 Signed 9/3/11 Waived 9/4/11 Signed to practice squad Bratton, Anthony - S 9/3/11 Waived Briggs, Diyral - LB 8/15/11 Waived Campbell, Chris - T 9/3/11 Waived Chillar, Brandon – LB 7/29/11 Waived Cobb, Randall – WR 7/29/11 Signed Crosby, Mason - K 7/30/11 Re-signed Dominguez, Ray - T 7/28/11 Signed 9/3/11 Waived 9/4/11 Signed to practice squad Donaldson, Chris – DE 7/29/11 Signed 9/3/11 Waived Elmore, Ricky – LB 7/29/11 Signed 9/3/11 Waived Genus, Sampson - C 7/28/11 Signed 9/3/11 Waived 9/4/11 Signed to practice squad Gordy, Josh - CB 9/3/11 Waived

Greco, Michael – S 7/29/11 Waived Green, Alex – RB 7/30/11 Signed Gurley, Tori – WR 7/28 /11 Signed 9/3/11 Waived 9/4/11 Signed to practice squad Guy, Lawrence - DE 7/29/11 Signed 9/3/11 Placed on injured reserve Harrell, Graham - QB 9/3/11 Waived 9/4/11 Signed to practice squad Harrell, Justin – DE 7/29/11 Waived Havner, Spencer – TE 7/30/11 Re-signed 8/28/11 Waived Hawk, A.J. – LB 3/2/11 Waived 3/3 Re-signed Hoese, Jon – FB 7/28/11 Signed 9/3/11 Waived House, Davon – CB 7/30/11 Signed Jackson, Cardia - LB 9/3/11 Waived Jennings, M.D. – S 7/28/11 Signed Johnson, Qinn - FB 9/3/11 Traded to Tennessee Titans Jones, James - WR 8/1/11 Re-signed Jones, Johnny - DL 9/21/11 Signed to practice squad Joseph, Elijah – LB 7/28/11 Signed 9/3/11 Waived

Joseph, Eli - DE 7/29/11 Signed 9/3/11 Waived Kuhn, John - FB 7/31/11 Re-signed Lattimore, Jamari - LB 7/28/11 Signed Lee, Donald - TE 3/2/11 Waived Levine, Anthony - S 9/3/11 Waived Martin, Derrick – S 3/2/11 Waived McDonald, Nick - C/G 9/3/11 Waived Nance, Dimitri - RB 9/3/11 Waived Peprah, Charlie - S 3/4/11 Re-signed Poppinga, Brady – LB 7/29/11 Waived Robinson, Antonio - WR 8/28/11 Waived Ross, Brandian – CB 7/28/11 Signed 9/3/11 Waived 9/4/11 Signed to practice squad Ross, Jay - NT 9/3/11 Waived Saine, Brandon - RB 7/28/11 Signed 9/3/11 Waived 9/4/11 Signed to practice squad Schlauderaff, Caleb – G 7/29/11 Signed 9/3/11 Traded to New York Jets Sherman, Theo - T 7/28/11 Signed 8/28/11 Waived

Sherrod, Derek – T 7/30/11 Signed Smith, D.J. - LB 7/29/11 Signed Smithson, Shaky - WR 7/28/11 Signed 9/3/11 Placed on injured reserve So'oto, Vic - LB 7/28/11 Signed Swain, Brett - WR 7/30/11 Re-signed 8/28/11 Waived Tauscher, Mark - T 7/29/11 Waived Taylor, Kerry - WR 7/28/11 Signed 9/3/11 Waived Taylor, Ryan – TE 7/29/11 Signed Underwood, Brandon - S/CB 9/3/11 Waived West, Chastin - WR 9/3/11 Waived 9/4/11 Signed to practice squad 9/20/11 Signed by Jacksonville Jaguars Williams, D.J. - TE 7/29/11 Signed Young, Curtis – LB 7/29/11 Waived

THE LAST TIME

Regular-Season Games Only

RUSHING

BY PACKERS — Ahman Green, Dec. 28, 2003, vs. Denver (218 yards) BY PACKERS — Ahman Green, Dec. 28, 2003, vs. Denver (218 yards) BY OPPONENT — Shaun Alexander, Nov. 27, 2006, at Seattle (201 yards)

100 Yards Rushing, Individual BY PACKERS — Brandon Jackson, Oct. 10, 2010, at Washington (115 yards) BY OPPONENT — Michael Turner, Nov. 28, 2010, at Atlanta (110 yards)

- 100 Yards Rushing, Individual, One Half
 BY PACKERS Ryan Grant, Oct. 25, 2009, at Cleveland (100 yards in second half)
 BY OPPONENT Adrian Peterson, Nov. 9, 2008, at Minnesota (112 yards in
- second half)

<u>100 Yards Rushing and Receiving, Individual</u> BY PACKERS — Never BY <u>OPPONENT</u> — Darrin Nelson, Nov. 13, 1983, at Minnesota (119 yards rushing, 137 receiving)

- Two 100-Yard Rushers BY PACKERS Ryan Grant (106 yards) and DeShawn Wynn (106), Dec. 28, 2008, vs. Detroit
- BY OPPONENT Tony Dorsett (149 yards) and Robert Newhouse (101), Nov. 12, 1978, vs. Dallas at Milw.

- Two 100-Yard Rushers and Two 100-Yard Receivers BY PACKERS Ryan Grant (106 yards) and DeShawn Wynn (106), Dec. 28, 2008, vs. Detroit, Donald Driver (111 yards) and Greg Jennings (101 yards), Dec. 28, 2008, vs. Detroit* BY OPPONENT — Never
- *First time in NFL history

Four Touchdowns Rushing, Individual BY PACKERS — Dorsey Levens, Jan. 2, 2000, vs. Arizona (8, 1, 5, 1 yards) BY OPPONENT — DeAngelo Williams, Nov. 30, 2008, vs. Carolina (1, 1, 1, 1 yards)

Three Touchdowns Rushing, Individual BY PACKERS — Ahman Green, Oct. 20, 2002, vs. Washington (24, 2, 8 yards) BY OPPONENT — DeAngelo Williams, Nov. 30, 2008, vs. Carolina (1, 1, 1, 1 vards)

Two Touchdowns Rushing, Individual

BY PACKERS — John Kuhn (8, 1 yards), Dec. 26, 2010, vs. N.Y. Giants BY OPPONENT — DeAngelo Williams, Nov. 30, 2008, vs. Carolina (1, 1, 1, 1 yards)

PASSING

400 Yards Passing, Individual

BY PACKERS — Aaron Rodgers, Dec. 26, 2010, vs. N.Y. Giants (404 yards) BY OPPONENT — Cam Newton, Sept. 18, 2011, at Carolina (432 yards)

300 Yards Passing, Individual BY PACKERS — Aaron Rodgers, Sept. 18, 2011, at Carolina (308 yards) BY OPPONENT — Jay Cutler, Sept. 25, 2011, at Chicago (302 yards)

Five Touchdown Passes, Individual BY PACKERS — Brett Favre, Sept. 27, 1998, at Carolina (25, 21, 20, 4, 33 yards) BY OPPONENT — Donovan McNabb, Dec. 5, 2004, at Philadelphia (41, 9, 41, 6, 12 yards)

Four Touchdown Passes, Individual BY PACKERS — Aaron Rodgers, Dec. 26, 2010, vs. N.Y. Giants (80, 3, 1, 5 yards) BY OPPONENT — Brett Favre, Nov. 1, 2009, vs. Minnesota (12, 51, 2, 16 yards)

Three Touchdown Passes, Individual BY PACKERS — Aaron Rodgers, Sept. 25, 2011, at Chicago (6, 7, 10 yards) BY OPPONENT — Drew Brees, Sept. 8, 2011, vs. New Orleans (31, 29, 5 yards)

Six Interceptions Thrown, Individual

BY PACKERS — Tom O'Malley, Sept. 17, 1950, vs. Detroit BY OPPONENT — Don Horn, Sept. 26, 1971, vs. Denver at Milw.

Five Interceptions Thrown, Individual BY PACKERS — Brett Favre, Oct. 30, 2005, at Cincinnati BY OPPONENT — Rich Gannon, Oct. 28, 1990, vs. Minnesota at Milw.

Four Interceptions Thrown, Individual BY PACKERS — Brett Favre, Dec. 25, 2005, vs. Chicago BY OPPONENT — Eli Manning, Dec. 26, 2010, vs. N.Y. Giants

RECEIVING

- 10 or More Receptions, Individual BY PACKERS Donald Driver, Nov. 22, 2007, at Detroit (10 receptions) BY OPPONENT Tony Gonzalez, Nov. 4, 2007, at Kansas City (10 receptions)

200 Yards Receiving, Individual BY PACKERS — Javon Walker, Sept. 26, 2004, at Indianapolis (200 yards) BY OPPONENT — Jim Phillips, Nov. 16, 1958, vs. L.A. Rams (208 yards)

100 Yards Receiving, Individual

- BY PACKERS Greg Jennings, Sept. 25, 2011, at Chicago (119 yards) BY OPPONENT Steve Smith and Jonathan Stewart, Sept. 18, 2011, at Carolina (156 and 100 yards)

100 Yards Receiving, One Half, Individual

- BY PACKERS Greg Jennings, Dec. 27, 2009, vs. Seattle (102 yards in first half)
- BY OPPONENT Brandon Marshall, Oct. 17, 2010, vs. Miami (102 yards in first half)

- Two 100-Yard Receivers BY PACKERS Greg Jennings (142 yards) and Jordy Nelson (124 yards), Dec. 26, 2010, vs. N.Y. Giants
- BY OPPONENT Steve Smith and Jonathan Stewart, Sept. 18, 2011, at Carolina (156 and 100 yards)

Four Touchdown Receptions, Individual BY PACKERS — Sterling Sharpe, Nov. 24, 1994, at Dallas (1, 36, 30, 5 yards) BY OPPONENT — Never

Three Touchdown Receptions, Individual BY PACKERS — Jermichael Finley, Sept. 25, 2011, at Chicago (6, 7, 10 yards) BY OPPONENT — Brian Westbrook, Dec. 5, 2004, at Philadelphia (9, 41, 12 yards)

Two Touchdown Receptions, Individual BY PACKERS — Jermichael Finley, Sept. 25, 2011, at Chicago (6, 7, 10 yards) BY OPPONENT — Aaron Hernandez, Dec. 19, 2010, at New England (2, 10 yards)

INTERCEPTIONS

Four Interceptions, Individual BY PACKERS — Willie Buchanon, Sept. 24, 1978, at San Diego BY OPPONENT — Never

Three Interceptions, Individual BY PACKERS — Tom Flynn, Oct. 28, 1984, vs. Detroit BY OPPONENT — Vencie Glenn, Dec. 27, 1992, at Minnesota

Two Interceptions, Individual

BY PACKERS — Morgan Burnett, Sept. 25, 2011, at Chicago BY OPPONENT — Jason David, Nov. 24, 2008, at New Orleans

Interception Returned for Touchdown BY PACKERS — Clay Matthews, Nov. 7, 2010, vs. Dallas (62 yards) BY OPPONENT — Kyle Arrington, Dec. 19, 2010, at New England (36 yards)

TOUCHDOWNS

Five Touchdowns, Individual BY PACKERS — Paul Hornung, Dec. 12, 1965, at Baltimore (2-, 9-, 3-yard runs; 50-, 65-yard receptions) BY OPPONENT — Never

Four Touchdowns, Individual BY PACKERS — Dorsey Levens, Jan. 2, 2000, vs. Arizona (8-, 1-, 5-, 1-yard runs)

BY OPPONENT — DeAngelo Williams, Nov. 30, 2008, vs. Carolina (1-, 1-, 1-, 1-yard runs)

Three Touchdowns, Individual BY PACKERS — Jermichael Finley, Sept. 25, 2011, at Chicago (6-, 7-, 10-yard receptions)

BY OPPONENT — DeAngelo Williams, Nov. 30, 2008, vs. Carolina (1-, 1-, 1-, 1-yard runs)

FIELD GOALS/PATs

Five Field Goals Made, Individual BY PACKERS — Ryan Longwell, Sept. 24, 2000, at Arizona (38, 47, 48, 37, 22)

BY OPPONENT — Jason Hanson, Nov. 27, 2003, at Detroit (42, 28, 49, 46, 32 vards)

Four Field Goals Made, Individual

BY PACKERS — Mason Crosby, Oct. 3, 2009, vs. Detroit (46, 28, 31, 26 yards) BY OPPONENT — Jason Hanson, Oct. 3, 2010, vs. Detroit (39, 52, 49, 24 yards)

THE LAST TIME

50-Yard Field Goal

BY PACKERS — Mason Crosby, Oct. 10, 2010, at Washington (52 yards) BY OPPONENT — Dan Carpenter, Oct. 17, 2010, vs. Miami (53 yards)

Biocked Field-Goal Attempt BY PACKERS — Johnny Jolly, Sept. 27, 2009, at St. Louis (48-yard Josh Brown attempt)

BY OPPONENT — Jay Ratliff, Nov. 7, 2010, vs. Dallas (54-yard Mason Crosby attempt)

<u>Two-Point Conversion</u> BY PACKERS — Brandon Jackson, Dec. 20, 2009, at Pittsburgh (pass from Aaron Rodgers)

BY OPPONENT — Michael Clayton, Nov. 8, 2009, at Tampa Bay (pass from Josh Freeman)

Point After Touchdown Missed BY PACKERS — Mason Crosby, Sept. 27, 2009, at St. Louis BY OPPONENT — John Kasay, Oct. 3, 2005, at Carolina (blocked, second attempt)

- Blocked Point After Touchdown BY PACKERS Cullen Jenkins, Oct. 3, 2005, at Carolina (John Kasay, second attempt)
- BY OPPONÉNT Devin Bush, Dec. 23, 2001, vs. Cleveland (Ryan Longwell, first attempt)

PUNTING

70-Yard Punt BY PACKERS — Jon Ryan, Dec. 30, 2007, vs. Detroit (72 yards) BY OPPONENT — Brian Moorman, Dec. 22, 2002, vs. Buffalo (84 yards)

60-Yard Punt BY PACKERS — Tim Masthay, Dec. 12, 2010, at Detroit (62 yards) BY OPPONENT — Andy Lee, Dec. 5, 2010, vs. San Francisco (61 yards)

- BIOCKED Punt BY PACKERS Marcus Wilkins, Sept. 29, 2003, at Chicago (Brad Maynard, punter)
- BY OPPONENT Geno Hayes, Nov. 8, 2009, at Tampa Bay (Jeremy Kapinos, punter)

<u>10 Punts, Individual</u> BY PACKERS — Jon Ryan, Nov. 19, 2006, vs. New England (10 punts; 459 yards) BY OPPONENT — Chris Kluwe, Dec. 21, 2006, vs. Minnesota (10 punts; 434 yards)

<u>No Punts</u> BY PACKERS — Dec. 17, 1989, at Chicago BY OPPONENT — Nov. 22, 1981, at Tampa Bay

OTHER SPECIAL TEAMS

Kickoff Returned for Touchdown BY PACKERS — Randall Cobb, Sept. 8, 2011, vs. New Orleans (108 yards) BY OPPONENT — Jerry Azumah, Dec. 7, 2003, vs. Chicago (88 yards)

Punt Returned for Touchdown BY PACKERS — Will Blackmon, Nov. 9, 2008, at Minnesota (65 yards) BY OPPONENT — Darren Sproles, Sept. 8, 2011, vs. New Orleans (72 yards)

- Blocked (Opponent) Field Goal Returned for Touchdown BY PACKERS Willie Buchanon, Dec. 17, 1972, at New Orleans (57 yards) BY OPPONENT Shawn Springs, Nov. 1, 1999, vs. Seattle (61 yards)

Blocked Punt Returned for Touchdown

- BY PACKERS Tiger Greene, Dec. 2, 1990, at Minnesota (36 yards; Harry Newsome, punter)
- BY OPPONENT Ronde Barber, Nov. 8, 2009, at Tampa Bay (31 yards; Jeremy Kapinos, punter)

Recovered Own Onside Kick Attempt

- BY PACKERS Nick Collins, Dec. 19, 2010, at New England (Mason Crosby, kicker)
- BY OPPONENT Ahmad Merritt, Sept. 29, 2003, at Chicago (Paul Edinger, kicker)

OTHER DEFENSE

Shutout Posted BY PACKERS — Oct. 31, 2010, at N.Y. Jets (9-0) BY OPPONENT — Nov. 19, 2006, vs. New England (35-0)

<u>Fumble Returned for Touchdown</u> BY PACKERS — Clay Matthews, Oct. 5, 2009, at Minnesota (42 yards) BY OPPONENT — Jermaine Phillips, Sept. 28, 2008, at Tampa Bay (38 yards)

Safety Scored BY PACKERS — Team, Jan. 3, 2010, at Arizona (Reggie Wells penalized for holding in the end zone) BY OPPOŇENT — Louis Delmas, Nov. 26, 2009, at Detroit (Ryan Grant tackled)

Five Sacks, Individual BY PACKERS — Vonnie Holliday, Dec. 22, 2002, vs. Buffalo BY OPPONENT — Antwan Odom, Sept. 20, 2009, vs. Cincinnati

Four Sacks, Individual BY PACKERS — Kabeer Gbaja-Biamila, Jan. 2, 2005, at Chicago BY OPPONENT — Jared Allen, Oct. 5, 2009, at Minnesota

Three Sacks, Individual

BY PACKERS — Erik Walden, Jan. 2, 2011, vs. Chicago BY OPPONENT — Cameron Wake, Oct. 17, 2010, vs. Miami

MISCELLANEOUS

No Penalties BY PACKERS — Nov. 25, 1990, vs. Tampa Bay, at Milwaukee (County Stadium) BY OPPONENT — Dec. 14, 1997, at Carolina

Game Without Touchdown

BY PACKERS — Dec. 12, 2010, at Detroit BY OPPONENT — Jan. 2, 2011, vs. Chicago

50 Points, Game BY PACKERS — 52, Oct. 9, 2005, vs. New Orleans BY OPPONENT — 51, Nov. 24, 2008, at New Orleans

40 Points, Game BY PACKERS — 42, Sept. 8, 2011, vs. New Orleans BY OPPONENT — 51, Nov. 24, 2008, at New Orleans

500 Yards Total Offense

BY PACKERS — 515, Dec. 26, 2010, vs. N.Y. Giants BY OPPONENT — 537, Dec. 20, 2009, at Pittsburgh

Tie Game Green Bay 17, Denver 17, Sept. 20, 1987, at Milwaukee