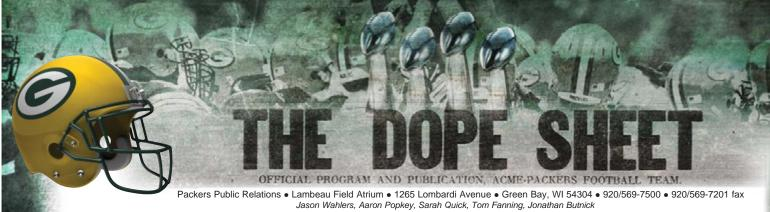


# **PACKERS WEEKLY MEDIA INFORMATION PACKET**

GREEN BAY PACKERS AT MINNESOTA VIKINGS
SUNDAY, OCTOBER 23, 2011 @ 3:15 PM CST - MALL OF AMERICA FIELD



VOL. XIII; NO. 14

## GREEN BAY, OCT. 18, 2011

WEEK 7

GREEN BAY (6-0) AT MINNESOTA (1-5) Sunday, Oct. 23 ● Mall of America Field ● 3:15 p.m. CDT

#### **GREEN BAY HEADS TO MINNESOTA TO FACE VIKINGS**

The Packers go on the road to face the division-rival Minnesota Vikings this Sunday in the 100th regular-season meeting between the teams.

- ► Including playoffs, the Packers have won 12 straight games, which is tied for the longest winning streak in team history (1961-62).
- Green Bay has won eight straight regular-season games, the second eight-game winning streak of Head Coach Mike McCarthy's tenure (2006-07).
- ►The Packers are off to a 6-0 start for the **first time since 1965** and only the seventh time in franchise history.
- The six previous 6-0 starts in team history (1929-31, 1944, 1962, 1965) all resulted in NFL titles for the Packers.
- ► Green Bay is the seventh defending Super Bowl champion to start the following season 6-0 (1986 Chicago Bears, 1990 San Francisco 49ers, 1998 Denver Broncos, 2000 St. Louis Rams, 2004 New England Patriots and 2007 Indianapolis Colts).
- ▶ With Detroit losing their first game of the season on Sunday, Green Bay is the lone remaining undefeated team. The last time the Packers were the last remaining undefeated team was in 1965.
- ▶This will be the second straight season that Green Bay and Minnesota have squared off in the seventh week of the season. Last year, the Packers hosted the Vikings at Lambeau Field in Week 7, a 28-24 Green Bay win. That was the start of what is now an eight-game home winning streak for the Packers.
- ▶The Packers swept the season series against Minnesota last season, the first time they had done so since 2007. Under McCarthy, Green Bay has swept the season series against the Vikings on three occasions (2006, 2007, 2010).
- ► Green Bay is off to its second 3-0 start on the road in the past 39 seasons. Both of them have come under the guidance of McCarthy, as the Packers also got off to a 3-0 start away from Lambeau Field in 2007.
- Including playoffs, the Packers have won six straight road contests and eight of their last 11.
- ► Green Bay enters Sunday's game with 699 overall wins in franchise history. With a victory, the Packers would become only the **second NFL team** to record 700 overall wins (Chicago, 724).
- ►The Packers have their bye in Week 8. Since 1994, Green Bay is 12-5 (.706) in the game heading into the bye.

## **SUCCESS IN THE DIVISION**

Sunday's game will mark the Packers' second contest against an NFC North foe this season, with Green Bay already posting a win at Chicago in Week 3.

- ▶The Packers have a 22-9 (.710) regular-season record against NFC North opponents under McCarthy, a divisional record that ranks first among NFC teams over that period and tied for No. 3 in the NFL behind only San Diego (25-7, .781) and New England (25-8, .758).
- That includes a 10-6 mark (.625) against NFC North teams on the road.
- ► Green Bay posted a 4-2 record in the NFC North in 2010, the fifth straight season under McCarthy that the Packers won at least four contests in their division. The Packers and New England were the only teams in the NFL to post four-plus wins in their division each year from 2006-10.

#### WITH THE CALL

FOX Sports, now in its 18th season as an NFL network television partner, will broadcast the game to a regional audience.

- ▶ Play-by-play man Thom Brennaman and color analyst Troy Aikman will have the call from the broadcast booth with Pam Oliver reporting from the sidelines.
- ► Milwaukee's WTMJ (620 AM), airing Green Bay games since 1929, heads up the 52-station Packers Radio Network, with Wayne Larrivee (play-by-play) and two-time Packers Pro Bowler Larry McCarren (color) calling the action. The duo enters its 13th season of broadcasts together across the Packers Radio Network, which covers 43 markets in five states.
- ► Westwood One radio will air the game across the country. **Kevin Kugler** (play-by-play) and **Mark Malone** (analyst) will call the action. **Scott Graham** hosts pregame and halftime shows.
- ► The broadcast is also available on Sirius Satellite Radio (Channel 92, WTMJ feed) as part of the network's NFL Sunday Drive.
- ▶ DIRECTV subscribers can watch the game in HD on Channel 714.

PRESEASON		
Date	Opponent Time	TV
Sat., Aug. 13	at Cleveland Browns L, 17-27	(57,077)
Fri., Aug. 19	ARIZONA CARDINALS (Gold Pkg.)W, 28-20 (Midwest Shrine Game)	(67,688)
Fri., Aug. 26	at Indianapolis Colts	(65,285)
Thu., Sept. 1	KANSAS CITY CHIEFS	(67,555)
	(Bishop's Charities Game)	

#### **REGULAR SEASON**

Date	Opponent Time	TV
Thu., Sept. 8	NEW ORLEANS SAINTS	(70,555)
Sun., Sept. 18	at Carolina Panthers	(73,167)
Sun., Sept. 25	at Chicago Bears	(62,339)
Sun., Oct. 2	DENVER BRONCOS (Gold Pkg.) W, 49-23	(70,529)
Sun., Oct. 9	at Atlanta Falcons	(69,576)
Sun., Oct. 16	ST. LOUIS RAMS	(70,604)
Sun., Oct. 23	at Minnesota Vikings 3:15 p.m.	FOX
Sun., Oct. 30	Open Date	
Sun., Nov. 6	at San Diego Chargers 3:15 p.m.	FOX
Mon., Nov. 14	MINNESOTA VIKINGS 7:30 p.m.	ESPN
Sun., Nov. 20	TAMPA BAY BUCCANEERS (Gold Pkg.)*12 noon	FOX
Thu., Nov. 24	at Detroit Lions	FOX
Sun., Dec. 4	at New York Giants *3:15 p.m.	FOX
Sun., Dec. 11	OAKLAND RAIDERS *12 noon	CBS
Sun., Dec. 18	at Kansas City Chiefs*12 noon	FOX
Sun., Dec. 25	CHICAGO BEARS7:20 p.m.	NBC
Sun., Jan. 1	DETROIT LIONS *12 noon	FOX
*—Start time a	nd broadcast may shift due to NFL flexible sch	eduling

#### **NFL POSTSEASON DATES**

Jan. 7-8	AFC and NFC Wild Card Playoffs
Jan. 14-15	AFC and NFC Divisional Playoffs
Jan. 22	AFC and NFC Championship Games
Jan. 29	AFC-NFC Pro Bowl at Aloha Stadium, Honolulu
Feb. 5Super Bo	wl XLVI at Lucas Oil Stadium, Indianapolis, Indiana





#### **INSIDE MEN**

Sunday's game will be Green Bay's second contest indoors this season, an environment the Packers have had success in during Head Coach **Mike McCarthy's** tenure.

- ➤ Since McCarthy took over in 2006, the Packers are 13-6 (.684) in dome games (including playoffs). That ranks **No. 3 in the NFL** among teams with eight or more road/neutral dome games behind the N.Y. Jets (6-2, .750) and the N.Y. Giants (9-3, .750).
- ► McCarthy won his first six dome games as head coach before the Packers fell just short at Minnesota in a 28-27 loss on Nov. 9, 2008.
- ► In 13 of the 19 dome games, the Packers posted at least 370 yards of total offense
- ► A look at some of Green Bay's offensive averages indoors compared to outdoors since '06 (including playoffs):

	<b>Outdoors</b>	<u>Indoors</u>
Total Offense	360.8	381.7
Points	25.0	30.4
Net Passing Yards	248.1	299.6

- ►QB **Aaron Rodgers** has a 112.0 passer rating in 14 career starts in domes (including postseason), with 4,134 passing yards, 30 TDs and just six INTs on 314-of-463 passing (67.8 percent).
- ▶ Rodgers has registered a 110-plus rating 11 times and nine 300-yard games in his 14 dome starts. He has averaged 295.3 passing yards per game despite playing less than a half at Detroit last season in Week 14 (concussion).
- ▶ Of his top four single-game yardage totals, two have come indoors, including a career-best 423 yards at Arizona in a Wild Card game (Jan. 10, 2010) and 396 yards at Atlanta in Week 5 this season.
- ► A look at where some of Rodgers' statistics indoors since 2008 rank among active QBs in the NFL (including playoffs):

<u>Player</u>	Passer Rating
1. Aaron Rodgers, GB	112.0
2. Drew Brees, NO	102.8
3. Tony Romo, DAL	99.7
<u>Player</u>	Yards/Attempt
1. Aaron Rodgers, GB	8.93
2. Drew Brees, NO	8.04
3. Tony Romo, DAL	8.02
<u>Player</u>	Interception Pct.
1. Aaron Rodgers, GB	1.3
2. Jay Cutler, CHI	1.3
3. Donovan McNabb, MIN	1.5
	* min. 200 attempts

- ►The Packers' defense has done its part as well, posting 41 takeaways (2.2 per game) and eight defensive touchdowns in the 19 dome games since '06, including seven contests with at least three takeaways. That has contributed to Green Bay's plus-15 turnover ratio indoors since 2006
- Sunday's game at Minnesota is the second of three dome games for the Packers this season (Atlanta in Week 5). Green Bay will travel to Detroit in Week 12 to face the Lions on Thanksgiving Day.

### PUT IT ON THE BOARD

Six weeks into the season, the Packers are off to one of their most prolific scoring starts in franchise history (since 1921):

<u>Season</u>	Points Through Six Games
1. 1942	211
2. 1996	204
3t. 2011	197
3t. 1945	197

- Green Bay checks in at No. 1 in the league through Week 6 with an average of 32.8 points per game.
- ▶ The Packers have scored at least 24 points in each game this season, the **first time in franchise history** (since entering the NFL in 1921) that Green Bay has accomplished that feat. The last time that the Packers scored 24-plus points in six straight games in a single season came in 2007 (seven straight, Weeks 9-15).
- ► Green Bay and Detroit are the **only teams in the league** to score at least 24 points in each game this season.
- ► The Packers started the season off with a bang, scoring 42 points in their Week 1 win over New Orleans. That point total was the second most in franchise history in a season opener (since 1921).
- ► The Packers' 49 points in Week 4 vs. Denver were the most since Oct. 9, 2005 (52 vs. New Orleans), and gave Green Bay two 40-point games in the first four contests, a **franchise first** (since 1921).
- ► Green Bay has gotten off to some fast starts this season by scoring at least 24 points in the first half in three games this season. That is the most by the Packers in a single season since 1994 (also three games). Green Bay leads the NFL with 110 first-half points this season.
- ► Under Head Coach **Mike McCarthy**, the Packers have a 31-2 mark (.939) in the regular season when they score 30 or more points.
- ► The Packers have finished in the top 10 in the league in scoring each of the past four seasons (2007-10), highlighted by a franchise-record 461 points in 2009. The team's 1,703 points from 2007-10 were the most in franchise history over a four-year span.

# STAT OF THE WEEK

- On Sunday, WR Jordy Nelson moved into a tie for the No. 2 spot in franchise history for the most 80-yard TD catches with the third of his career.
- What makes his accomplishment even more impressive is that all three of those touchdown catches have come over the past eight regularseason games.
- ►According to the Elias Sports Bureau, Nelson is the first NFL player since the 1970 AFL-NFL merger to have three 80-yard TD catches over an eight-game span in the regular season.
- ► Nelson's career-long 93-yard TD catch on Sunday vs. St. Louis was the fourth-longest catch in franchise history and the longest since WR Robert Brooks' 99-yard TD catch at Chicago on Sept. 11, 1995.
- ► With two TD grabs of 80-plus yards already this season, Nelson has tied the single-season franchise record held by WR Billy Howton (1952), WR Antonio Freeman (1998), WR Donald Driver (2002) and WR Greg Jennings (2007). Jennings hold the career franchise mark with four 80-yard TD catches.
- ► Nelson's other 80-yard TD catches over that span came vs. the N.Y. Giants in Week 16 last season (80 yards) and this season at Carolina in Week 2 (84 yards).
- Nelson has 20 catches for 413 yards and four TDs this season. His 20.7-yard receiving average ranks No. 2 in the NFL among players with at least 15 receptions behind only Carolina WR Steve Smith (21.1).

# PACKERS AT VIKINGS - WEEK 7

#### AT THE HELM

Having led Green Bay to the playoffs in three of his five seasons as head coach, **Mike McCarthy** joined Vince Lombardi and Mike Holmgren as the only coaches to guide the Packers to a Super Bowl win with a victory over Pittsburgh last season in Super Bowl XLV.

- ► McCarthy led the Packers to a Super Bowl win in his fifth season in Green Bay, the same point that Holmgren led the Packers for the first time to the NFL title game in 1996.
- ► McCarthy joined Pittsburgh's Bill Cowher (2005) as the only Super Bowlwinning coaches to lead their respective teams to three road wins as the No. 6 seed in the postseason en route to a world title.
- ►The Packers' 21-14 win at Chicago last season was their second NFC Championship Game appearance in four seasons, the only team in the conference to do so over that span.
- ►Including playoffs, McCarthy has a 59-34 record since taking over as head coach in 2006, a .634 winning percentage that ranks No. 5 among current NFL head coaches (minimum 50 games):

<u>Coach</u>	Winning Pct.
1. Mike Tomlin, PIT	.675 (52-25)
2. John Harbaugh, BAL	.667 (40-20)
3. Mike Smith, ATL	.643 (36-20)
4. Bill Belichick, NE/CLE	.643 (182-101)
5. Mike McCarthy, GB	.634 (59-34)

- ► Since taking over as head coach in 2006, McCarthy has a 54-32 regularseason record (.628) and a 5-2 mark (.714) in the postseason.
- ► McCarthy's .714 winning percentage in the playoffs is tied for No. 1 among active NFL head coaches, matching the mark of Belichick (15-6) and Tomlin (5-2). McCarthy trails only the legendary Lombardi (9-1, .900) for the top postseason winning percentage in franchise annals. With the five postseason wins, McCarthy trails only Lombardi and Holmgren (nine each) for the most in Packers history.
- ► With 59 overall wins, McCarthy ranks tied for No. 4 in team history:

Overall Wins 212
98
84
59
59

► A look at where the Packers rank in winning percentage and wins since 2009 (including postseason):

<u>Team</u>	Winning Pct.
1. New Orleans	.738 (31-11)
2. New England	.725 (29-11)
3. Green Bay	.721 (31-12)

<u>Team</u> 1t. Green Bay	<u>Overall Wins</u> 31
1t. New Orleans	31
3. New England	29
4t. Baltimore	27
4t. Pittsburgh	27

### **SPREAD THE WEALTH**

The Packers made history last season with three wide receivers (**Greg Jennings**, **Donald Driver** and **James Jones**) each hitting the 50-catch plateau for the first time in franchise history, and Green Bay appears to be well on its way to another balanced aerial attack in 2011.

- ► Through Week 6, all five of Green Bay's wide receivers (Jennings, 35; Jordy Nelson, 20; Jones, 15; Driver, 12; Randall Cobb, 9) have at least nine catches. The Packers are the only team in the league this season to have that many wide receivers catch nine or more passes.
- ▶ In the Week 4 victory over Denver, Jennings, Nelson, Driver and Jones all had TD catches, the first time in franchise history that four different wide receivers caught TD passes in the same game.
- ▶ The last time an NFL team had four different listed wide receivers catch touchdown passes in the same game was on Oct. 27, 1991, when the Houston Oilers' foursome of Drew Hill, Haywood Jeffires, Ernest Givins and Tony Jones all caught TD passes against the Cincinnati Bengals.
- ► Green Bay had three different wideouts (Jennings, 103; Nelson, 91; Cobb, 75) hit the 75-yard mark against the Broncos in Week 4. The last time three Packers wide receivers accomplished that feat came on Sept. 23, 2007, vs. San Diego (Jennings, Driver, Jones).
- ▶ Jennings, Jones and Nelson have all had 90-plus receiving yards in one or more games this season, the **sixth straight season** that Green Bay has had three different wide receivers post 90-yard games on the season.
- ▶ Among the wide receivers, Jennings leads the way with 540 receiving yards with Nelson (413) and Jones (263) checking in behind him. The Packers are one of only **two teams in the NFL** to have three different wide receivers with at least 250 receiving yards this season. Philadelphia (Jackson, Maclin, Avant) is the only other team to do so.
- ► The Packers' wide receivers have accounted for 1,481 receiving yards this season, good for **No. 1 in the NFL**:

<u>Team</u> 1. Green Bay	Rec. Yards from WRs 1,481
2. New England	1,361
3. Philadelphia	1,346
4. Pittsburgh	1,238
5. N.Y. Giants	1,190

<u>Team</u> 1. Green Bay	Rec. TDs from WRs
2. Detroit	10
3. New England	8

► Nelson's 93-yard TD catch vs. St. Louis was the ninth 70-yard reception by the Packers since 2008. Nelson has three 70-yard catches and Driver, Jennings and Jones each have two over that span.

<u>Team</u>	70-yard catches (since '08)
1. Green Bay	9
2. New Orleans	8
3. Four teams	6

- ▶ In Week 5 at Atlanta, the Packers **tied a franchise record** with 12 different players catching a pass in the game. It matched the number posted at Oakland on Dec. 22, 2003.
- ► Ironically, the last time an NFL team had 12 or more players catch a pass in a game was in the Packers' win over the Raiders in '03.





### **CLICKING FROM THE START**

Six weeks into the season, the Packers find themselves in familiar territory as one of the most productive offenses in the league.

▶ Through Week 6, Green Bay ranks No. 4 in the NFL in total offense:

<u>Team</u>	Yards Per Game
1. New England	474.5
2. New Orleans	452.2
3. Philadelphia	441.7
4. Green Bay	423.7
5. Carolina	418.2

- ► The Packers have registered at least 390 yards of total offense in each game this season, the **first time in franchise history** they have accomplished that feat in six straight games in a single season. Green Bay had never done it in more than four straight games.
- ► Green Bay is the **only team in the league** to post 390 yards or more in every game this season.
- ► The Packers rank No. 3 in the NFL this season with an average of 325.2 passing yards per game and check in at No. 24 in the league with an average of 98.5 yards on the ground.
- ► Green Bay is on pace for 6,779 yards this season. A look at the top team marks in franchise history:

<u>Season</u>	Total Yards
1. 2004	6,357
2. 1983	6,172
3. 2009	6,065

- ▶In each of the previous five seasons under Head Coach **Mike McCarthy**, the offensive play-caller, the Packers have finished in the top 10 in total offense. New Orleans is the only other team to accomplish that feat over that span.
- ► Wth an average of 358.1 yards per game, Green Bay checked in at No. 9 in the team offensive rankings in 2010.
- ► That included the No. 5 passing offense at 257.8 yards per contest, following up an average of 261.3 net passing yards per game in 2009. It was the **first time in franchise history** that the Packers have averaged 250.0 net passing yards in back-to-back seasons.

### **KEEPING THE CHAINS MOVING**

Green Bay's offense utilized a strong finish in 2010 to finish in the top 10 in the league on third down for the fourth straight season, and they haven't wasted any time getting off to a quick start in 2011.

►Through Week 6, the Packers are converting at a 51.3-percent clip on third down:

<u>Team</u>	Third-Down Conversion Rate
1. San Diego	56.5 (39-69)
2. New Orleans	56.3 (49-87)
3. New England	53.6 (37-69)
4. Green Bay	51.3 (40-78)

►In the 42-34 season-opening win over the Saints, the Packers converted 8-of-12 (66.7 percent) third-down opportunities, which tied for the best mark in the league (Philadelphia) in Week 1.

- ▶In Week 4, the Packers bested that effort by converting 9-of-13 third-down opportunities vs. Denver. The 69.2 conversion rate was the best single-game performance in the regular season since the Packers were successful on 71.4 percent of their opportunities (10-of-14) vs. Cleveland on Sept. 18, 2005.
- ▶In the Packers' win at Atlanta in Week 5, they converted on 9-of-15 (60.0 percent) opportunities on third down, the best mark by a visiting team at the Georgia Dome since Tampa Bay posted a 61.3 conversion rate (8-of-13) in Week 9 last season.
- ► What has been impressive about the third-down play this season is that the offense has been solid in the category no matter what the distance is.
- ► Green Bay is tied for No. 8 in the league on third-and-short (less than 4 yards) with a 66.7 conversion rate (18-of-27). That is a marked improvement thus far from 2010 when the Packers ranked No. 21 in the league in that category at 53.8 percent (42-of-78).
- ▶ On third-and-medium (4-6 yards), the Packers are tied for No. 7 in the league at 54.5 percent (6-of-11).
- ►As far as where they rank in the league, the Packers have been at their best on third-and-long (more than 6 yards). Green Bay checks in at No. 2 in the NFL at 40.0 percent (16-of-40).
- ▶In the second half of the 2010 season, the Packers converted at a 46.8-percent clip (52-of-111) on third down, helping them finish No. 8 in the NFL at 41.5 percent after converting at a 35.1-percent rate in the first half of the season.
- ► That was the fourth straight season that the Packers finished in the top 10 in the category, one of only four teams in the league to do so over that span (New Orleans, New England, Indianapolis).
- ► Over the past 14 regular-season games, the Packers have converted at a 50 percent-or-better clip on third down in half of those contests (6-1 in those games).
- ►A look at where Green Bay's offense ranks in the NFL on third down since 2007:

<u>Team</u>	Third-Down Conversion Rate
1. New Orleans	48.0 (439-915)
<ol><li>Indianapolis</li></ol>	47.2 (414-877)
3. New England	46.3 (410-885)
4. San Diego	44.5 (387-869)
5. Green Bay	44.5 (413-928)

▶Of Green Bay's top seven single-season team marks on third down since the 1970 AFL-NFL merger, two have come under Head Coach Mike McCarthy:

<u>Season</u>	Third-Down Conversion Rate
1. 1995	49.1 (108-220)
2. 2004	47.3 (98-207)
3. 2009	47.0 (103-219)
4. 1989	45.6 (93-204)
5. 1998	45.4 (99-218)
6. 1996	44.3 (97-219)
7. 2008	44.2 (99-224)

# THE DOPE ON THIS WEEK'S OPPONENT:

Packers vs. Vikings:

All-time regular season: 51-47-1

All-time, postseason: 0-1 All-time, in Minnesota:

24-25-0

Streaks: The Packers have won the

last two meetings.

Last meeting, regular season:

Nov. 21, 2010, at Mall of America Field; Packers won, 31-3

### **COACHES CAPSULES**

**Mike McCarthy:** 59-34-0, .634, (incl. 5-2 postseason); 6th NFL season **Leslie Frazier:** 4-8-0, .333; 2nd NFL season (interim coach in 2010)

Head to Head: Never met

vs. Opponent: McCarthy 7-3 vs. Vikings; Frazier 0-0 vs. Packers

MIKE McCARTHY...Is in sixth year as the Packers' 14th head coach.

- ► Having led Green Bay to the playoffs three of his five seasons with the team, he joined Vince Lombardi and Mike Holmgren as the only coaches to guide the Packers to a Super Bowl title with a win over Pittsburgh in Super Bowl XLV.
- ► His .714 winning percentage (5-2) in the postseason is tied for first among active NFL head coaches, matching the mark of New England's Bill Belichick (15-6) and Pittsburgh's Mike Tomlin (5-2).
- One of only two coaches, along with New Orleans' Sean Payton, to have his offense ranked in the top 10 in total yardage each of the last five seasons.
- ► Was named Packers head coach on Jan. 12, 2006, his first head-coaching job after 13 years as an NFL assistant.
- ► Honored as the 2007 Motorola NFL Coach of the Year and NFL Alumni Coach of the Year.
- ▶ Became the first Packers coach since Lombardi to lead the team to a championship game in his second season.

**LESLIE FRAZIER**...Is in second year as the Vikings' eighth head coach (served as the interim coach for the final six games in 2010).

- ➤ Served as Minnesota's defensive coordinator for four seasons (2007-10) and led the Vikings to top-10 finishes in total defense each season from 2008-10.
- ▶ Coached with the Philadelphia Eagles (1999-2002), Cincinnati Bengals (2003-04) and Indianapolis Colts (2005-06) before coming to Minnesota. In 12 seasons as NFL coach, has suffered a losing season only twice.
- ► Has coached on seven playoffs teams in 12 NFL seasons and been a part of six division championships.
- ► Played defensive back for the Chicago Bears (1981-86) and was a member of Chicago's Super Bowl XX team.

## THE PACKERS-VIKINGS SERIES

- ► This marks the 101st overall meeting between the border rivals.
- ► Few, if any, rivalries in sports have exhibited more parity. The Packers own a slight advantage over the Vikings (51-48-1, including playoffs) in the all-time series.
- ► The Packers' five-game winning streak that was snapped in 2008 was the longest streak for either team since the Packers won five straight from 1983-85.
- ►The series began when the Vikings entered the league in 1961, and Vince Lombardi's Packers won nine of the first 10.
- ►Over the last 17 seasons (1994-2010), these teams have accounted for 12 NFC Central/North division championships.

## **NOTABLE CONNECTIONS**

Vikings K Ryan Longwell is Green Bay's all-time leading scorer, having racked up 1,054 points in nine seasons with the Packers (1997-2005)... While running Seattle's drafts, Packers GM Ted Thompson selected Vikings G Steve Hutchinson in the first round in 2001: Hutchinson and Packers CB Charles Woodson were teammates on Michigan's 1997 national championship team...Packers NT Howard Green spent 2007 training camp with Minnesota...Vikings DBs coach Joe Woods held the same post at Western Michigan when Packers WR Greg Jennings played there...Packers defensive coordinator Dom Capers and Vikings defensive coordinator Fred Pagac coached on the staff together at Ohio State in the early 1980s...Pagac coached in Oakland when Woodson played for the Raiders...Packers running backs coach Jerry Fontenot played for the Bengals in 2004 when Vikings head coach Leslie Frazier was on Cincinnati's staff...Fontenot was a teammate of Vikings special assistant to the head coach/linebackers Mike Singletary with the Bears...Singletary coached with Packers head coach Mike McCarthy on the San Francisco staff in 2005...Vikings TE coach Jimmie Johnson played for Kansas City for one season (1994) when McCarthy was an offensive asst. there... Vikings asst. defensive line coach Diron Reynolds' brother, Jamal, was selected in the first round by the Packers in 2001...Vikings asst. defensive backs coach Matt Sheldon coached on the University of Wisconsin staff from 1997-99...Packers offensive coordinator Joe Philbin coached at Iowa when Vikings LB Chad Greenway played for the Hawkeyes... Packers offensive quality control coach Joel Hilgenberg and Vikings defensive line coach Karl Dunbar were teammates with the New Orleans Saints...Dunbar was also Green's position coach at LSU...Former college teammates include Packers C Scott Wells and T Chad Clifton and Vikings G Anthony Herrera (Tennessee), Packers DE Jarius Wynn and Vikings CB Asher Allen (Georgia), Packers LB Clay Matthews and Vikings DE Everson Griffen (USC), Packers CB Pat Lee and Vikings WR Devin Aromashodu (Auburn), Packers T Bryan Bulaga and Vikings DT Christian Ballard (Iowa), Packers G Josh Sitton and Vikings T Pat Brown (Central Florida), Packers TE Jermichael Finley and Vikings CB Cedric Griffin and DE Brian Robison (Texas), Packers DE Ryan Pickett and Vikings CB Antonie Winfield and WR Michael Jenkins (Ohio State), Packers LB A.J. Hawk and Jenkins (Ohio State), Packers RB Ryan Grant and Vikings C John Sullivan (Notre Dame), Packers TE D.J. Williams and G/T Ray Dominguez and Vikings T DeMarcus Love (Arkansas), and Packers S M.D. Jennings and Vikings S Tyrell Johnson (Arkansas State)...Green Bay director of research and development Mike Eavrs (similar capacity, 1985-99) previously worked for the Vikings, as did Packers VP of football administration/player finance Russ Ball (1999-2000), VP of sales and marketing Tim Connolly (1998-99), and communications manager Tom Fanning (1999-2007).

#### LAST MEETING, REGULAR SEASON

Nov. 21, 2010, at Mall of America Field; Packers won, 31-3

- ▶QB Aaron Rodgers connected on 22-of-31 passes for 301 yards and four TDs, the first four-TD game of his career in the regular season. Rodgers' 141.3 passer rating was the second highest of his career behind only his 155.4 effort at Cleveland on Oct. 25, 2009.
- ▶Three of Rodgers' TD passes went to WR Greg Jennings, who posted seven receptions for 152 yards (21.7 avg.) to go along with his career-high three scores. Jennings joined Antonio Freeman and Javon Walker as the only players in club history to have at least seven catches, 150 receiving yards and three TDs in the same game.
- ► CB Tramon Williams had a key interception of QB Brett Favre late in the first half to halt a long Vikings drive, and Rodgers led a Green Bay drive that was capped off with a TD pass to WR James Jones to give the Packers a 17-3 halftime lead. The defense limited Favre to just 208 yards on 17-of-38 passing.
- ▶The three points allowed by the Packers matched the franchise record for the fewest given up at Minnesota, tying the mark set by Green Bay on Nov. 14, 1971, in the Packers' 3-0 loss at Metropolitan Stadium.
- ►Green Bay committed just one penalty in the game, the fewest by the Packers in 28 games at the Metrodome and the fewest by an opponent at Minnesota since San Diego posted the same number on Nov. 28, 1999.

### **RODGERS ROLLING**

Six games into the 2011 campaign, QB **Aaron Rodgers** is off to one of the finest starts by a Green Bay quarterback in franchise history.

- ► Rodgers has connected on 146-of-208 passes (70.2 percent) for 2,031 yards and 17 TDs with three interceptions.
- ► His passing yardage total ranks **No. 1 in franchise history** through the first six games of the season.
- ▶ Rodgers' 17 TDs through six games rank No. 2 in franchise annals behind only Brett Favre's 20 in 1996. Favre went on to throw a singleseason franchise-record 39 TD passes that season.
- ► A look at where Rodgers ranks in the NFL in several categories this season:

Quarterback	Passer Rating	
1. Aaron Rodgers, GB	122.5	
2. Tom Brady, NE	104.8	
3. Eli Manning, NYG	101.1	

<u>Quarterback</u>	Touchdowns	
1. Aaron Rodgers, GB	17	
2. Tom Brady, NE	16	
3. Matthew Stafford, DET	15	

<u>Quarterback</u>	Yards/Attempt	
1. Aaron Rodgers, GB	9.76	
2. Tom Brady, NE	9.13	
3. Eli Manning, NYG	9.07	

Quarterback	Completion Pct.
1. Aaron Rodgers, GB	70.2
2. Drew Brees, NO	68.6
3. Tom Brady, NE	67.5

<u>Quarterback</u>	Passing Yards
1. Tom Brady, NE	2,163
2. Drew Brees, NO	2,152
3. Aaron Rodgers, GB	2,031

- ► With 310 passing yards on Sunday vs. St. Louis, Rodgers has now posted five 300-yard games this season. That matches his career single-season high (2009, 2010). Favre holds the franchise record for most 300-yard passing games in a season with seven (1995, 2007).
- ► Rodgers has connected on 383-of-546 passes (70.1 percent) for 5,036 yards, 42 TDs and just seven INTs for a 119.3 passer rating over his past 17 starts (including playoffs). Green Bay has a 15-2 record in those games.
- ► Rodgers posted a regular-season career-high 408 passing yards in Green Bay's 49-23 win over Denver in Week 4. He became the first QB in team history to record two 400-yard passing games, and now has two of the top four single-game marks in franchise annals:

Quarterback, Date, Opponent	Passing Yards
1. Lynn Dickey, 10/12/80, at TB	418
2. Don Horn, 12/21/69, vs. StLC	410
3. Aaron Rodgers, 10/2/11, vs. De	n. 408
4. Aaron Rodgers, 12/26/10, vs. N	YG 404

- ▶ Against Denver, Rodgers matched his career high with four TD passes and added a career-best two rushing TDs. He became the first QB in team history to post four passing TDs/two rushing TDs in a game.
- ► Even more noteworthy, Rodgers became the **first quarterback in NFL history** to register 400 passing yards/four passing TDs/two rushing TDs in a game, according to the Elias Sports Bureau.
- ► Including playoffs, Rodgers has posted nine games with 300 yards passing/three TDs/zero INTs since taking over as the starter in 2008, more than any other quarterback in the league over that span.
- ► With two TD passes at Atlanta in Week 5, Rodgers hit the 100-TD mark as a starter. He accomplished that feat in his 52nd career start, besting the previous franchise mark of 59 starts by Favre. Among active QBs, Rodgers tied with Cowboys QB Tony Romo for the fewest starts needed to hit the 100-TD mark as a starter.
- ► When he hit the 100-TD mark for his career, Rodgers had thrown just 34 interceptions to that point, the fewest in NFL history by a player at the time he threw his 100th career TD pass, according to Elias:

<u>Quarterback</u>	INTs at 100th TD
1. Aaron Rodgers, GB	34
<ul><li>2. Philip Rivers, SD</li><li>3. Dan Marino, MIA</li></ul>	43 44

#### **SIX PACK**

Rodgers has etched his name in the NFL record book by posting a 110-plus passer rating in each game this season.

- ► Rodgers is the **first NFL quarterback** to start a season with six straight 110-rating games since the AFL-NFL merger in 1970.
- ► With a 119.6 rating vs. St. Louis on Sunday, Rodgers became the **first quarterback in franchise history** to post six straight 110-plus passer rating games in a single season. No other Green Bay quarterback has posted more than five straight 110-rating games in a season.
- ► Rodgers' streak of six 110-rating games is **tied for the No. 2 mark in** a **single season in NFL history** behind only Steve Young's streak of seven in 1994.
- ► This marks the third straight season that Rodgers has recorded a stretch of four (or more) straight 110-plus passer rating games at some point in the season.
- ▶ Rodgers is the **first NFL quarterback** to accomplish that feat in three straight seasons since the AFL-NFL merger in 1970. No other NFL signal-caller over the past 42 seasons has ever posted four straight 110-rating games in back-to-back seasons, let alone three straight like Rodgers has registered.
- ► Including the postseason, Rodgers has recorded a 110-plus passer rating in 14 of his last 17 starts.
- With six 110-rating games this season, Rodgers has already matched his career single-season high (2009, 2010). Favre holds the singleseason franchise record with eight 110-rating games in 2007.
- ▶ By posting six games with a 110-plus passer rating in each of the last three seasons, Rodgers joins Young (1992-94) as the **only quarter-backs since the 1970 merger** with at least six 110-rating games in three consecutive seasons.
- ► A look at where Rodgers ranks in 110-rating games since 2009:

Quarterback 1. Aaron Rodgers, GB 2t. Tom Brady, NE 2t. Ben Roethlisberger, PIT	110-rating games 18 14 14
4. Philip Rivers, SD	13

# THE DOPE SHEET (Y)

# PACKERS AT VIKINGS - WEEK 7

### TAKING HIS PLACE AMONG THE GAME'S BEST

QB **Aaron Rodgers** surpassed the 1,500-attempt plateau for his career last season, the benchmark to qualify for passer rating in the NFL record book.

► Rodgers has completed 1,184-of-1,819 passes (65.1 percent) in his career for 14,754 yards and 104 touchdowns with 35 interceptions for a 101.2 passer rating in the regular season, **No. 1 in NFL history**.

Quarterback 1. Aaron Rodgers, GB 2. Steve Young, TB/SF	Career Passer Rating 101.2 96.8
3. Philip Rivers, SD	96.5
4. Tom Brady, NE	95.6
5. Tony Romo, DAL	95.2

- ►With a passer rating of 101.2 in 2010, Rodgers became the **first quarterback in franchise history** to record a 100-plus passer rating in back-to-back seasons (103.2 in 2009).
- ▶Rodgers joined Rivers as the only NFL signal-callers to register a 100-plus rating in each of the past two seasons, and Rodgers' combined rating of 102.3 in 2009-10 ranked No. 3 in the league behind Brady (103.1) and Rivers (103.0).
- ► Having missed the Week 15 game at New England and half of the previous contest at Detroit due to a concussion in 2010, Rodgers fell just 78 yards shy of his third straight 4,000-yard season.
- ► With 3,922 passing yards in 2010, Rodgers brought his total in three seasons as a starter to 12,394. That ranked **No. 2 in NFL history** behind only Kurt Warner (12,612, 1999-2001) for the most passing yards by a QB in his first three seasons as a starter.
- ► Rodgers has thrown just 34 interceptions in his three-plus seasons as a starter, a 1.9 interception percentage that leads the league over that span among quarterbacks with 40 or more starts.
- ► A look at where Rodgers ranks in NFL history in career interception percentage:

er Int. Pct.
1.9
2.1
2.2

- ▶ Rodgers finished in the top 10 in nearly every major passing category again in 2010, despite missing the Week 15 contest at New England. He finished No. 3 in passer rating (101.2), No. 7 in yards (3,922), tied for No. 6 in TDs (28), and No. 2 in 25-yard passes (40).
- ►In 2009, Rodgers threw for 4,434 yards as he became the first QB in NFL history to throw for more than 4,000 yards in each of his first two seasons as a starter.
- ▶In 53 regular-season career starts, Rodgers has eclipsed the century mark in passer rating 31 times and recorded 19 games of 300-plus yards. His 28 games with a 100-plus passer rating in his first 50 starts set an NFL record among quarterbacks whose careers began since 1970, topping the previous mark of 27 held by Dallas QB Tony Romo.

►Where Rodgers ranks among active NFL quarterbacks since he took over as the starter in 2008:

Quarterback 1. Drew Brees, NO	Passing Yards 16,229
2. Philip Rivers, SD	14,509
3. Aaron Rodgers, GB	<b>14,425</b>
5. Adion Hougers, GB	14,425
<b>Quarterback</b>	Passing TDs
1. Drew Brees, NO	114
2. Aaron Rodgers, GB	103
3. Philip Rivers, SD	98
<b>Quarterback</b>	Passer Rating
1. Tom Brady, NE	103.2
2. Aaron Rodgers, GB	102.1
3. Philip Rivers, SD	102.0
<u>Quarterback</u>	Yards/Attempt
1. Philip Rivers, SD	8.58
2. Aaron Rodgers, GB	8.20
3. Tom Brady, NE	8.07
<u>Quarterback</u>	25-yard passes
1. Aaron Rodgers, GB	125
2. Drew Brees, NO	122
3. Philip Rivers, SD	116
<u>Quarterback</u>	Rushing TDs
1. Aaron Rodgers, GB	15
2. Michael Vick, PHI	11
3t. Mark Sanchez, NYJ; Tim Tebov	v, DEN 7
THE 70NE	

#### IN THE ZONE

Since 2008, Rodgers ranks **No. 1 in the NFL** among active quarterbacks (min. 100 attempts) with a 107.0 passer rating in the red zone. He has thrown 64 TD passes with just one INT as a starter.

► A look at where Rodgers ranks in three red-zone categories since 2008:

<b>Quarterback</b>	Red-Zone Rating	
1. Aaron Rodgers, GB	107.0	
2. Alex Smith, SF	106.8	
3. Peyton Manning, IND	105.6	

<b>Quarterback</b>	Red-Zone TDs
1. Drew Brees, NO	74
2. Peyton Manning, IND	66
3. Aaron Rodgers, GB	64

<b>Quarterback</b>	Red-Zone Completion Pct.
1. Peyton Manning, IND	61.23
2. Aaron Rodgers, Gl	B 61.15
3. Drew Brees, NO	60.69



### THIRD DOWN IS THE CHARM

No quarterback has been more efficient than Rodgers on third down since 2009, and he delivered another strong effort in Week 4 vs. Denver with a a 158.3 passer rating (7-of-8 for 101 yards and a TD), only the second time in his career he has posted a perfect rating on third down (at Detroit, Nov. 26, 2009).

- ▶ Through Week 5, Rodgers ranks No. 2 in the NFL with a 116.9 passer rating on third down (Saints QB Drew Brees, 135.7). Rodgers has connected on 41-of-58 passes (70.7 percent) for 558 yards and four TDs with one INT on the season. His five passes of 25-plus yards on third down are tied for No. 3 in the NFL.
- ► Over the final seven games in 2010 (missed Week 15 at New England), Rodgers was No. 2 in the NFL with a 133.7 passer rating on third down, trailing only New England's Tom Brady (136.3) over that span.
- ▶In '09, Rodgers ranked No. 1 in the NFL in passer rating on third down at 133.5. No other quarterback in the league threw for as many yards (1,710) or touchdowns (14) on third down as Rodgers, and his passer rating was the best in the NFL since Kurt Warner's 137.3 rating in 1999 with St. Louis.
- ► In 53 career starts, Rodgers has posted a 100-plus passer rating on third down in 30 of those contests.
- ► A look at some of Rodgers' numbers on third down since 2009:

Quarterback	Passer Rating	
1. Aaron Rodgers, GB	110.1	
2. Tom Brady, NE	109.6	
3. Drew Brees, NO	106.4	
<u>Quarterback</u>	Passing TDs	
1. Drew Brees, NO	34	
2. Aaron Rodgers, GB	29	
3t. Tom Brady, NE; Matt Ryan	ı, ATL 26	
<u>Quarterback</u>	Yards/Attempt	
1. Aaron Rodgers, GB	9.37	
2 Philin Rivers SD	8 74	

#### **COOL UNDER FIRE**

3. Ben Roethlisberger, PIT

QB **Aaron Rodgers** was one of the most effective passers in the league the past two seasons against the blitz, and that strong play has continued.

8.52

- ►According to STATS LLC, Rodgers posted a career-high (min. 10 attempts) passer rating of 151.6 against the blitz (when a defender not lined up on the line of scrimmage rushes the QB, or more than four players rush the QB) in Week 1 vs. New Orleans.
- ► Rodgers connected on 14-of-18 passes (77.8 percent) for 207 yards and two TDs against the Saints. The 151.6 rating topped his previous personal best of 130.4 at Minnesota on Nov. 21, 2010.
- ►The 151.6 rating was the third-best one by a Green Bay QB since 1993 (min. 10 attempts), according to STATS, trailing only Brett Favre's 158.3 rating at Oakland (Dec. 22, 2003) and his 155.9 rating at Carolina (Sept. 27, 1998).
- ► Rodgers posted a 155.8 rating on Sunday night in Atlanta (8-of-9, 168 yards, TD), but fell one attempt short of the required 10 attempts to qualify.
- ► Through Week 6, Rodgers ranks **No. 1 in the NFL** against the blitz with a 133.3 passer rating (41-59, 783 yards, five TDs, one INT).

- ▶ Rodgers ranked **No. 1 in the league** last season (min. 100 attempts) with a 104.5 passer rating against the blitz, completing 111-of-167 attempts (66.5 percent) for 1,503 yards and 11 touchdowns with five interceptions.
- ▶In 2009, Rodgers ranked No. 2 in the NFL with a 112.7 rating, just a shade below Saints QB Drew Brees' 112.9 mark. Rodgers threw for 1,699 yards and 11 TDs with three INTs on 125-of-180 passing (69.4 percent).
- ▶Rodgers and Steelers QB Ben Roethlisberger are the only NFL quarter-backs to post a 100-plus rating against the blitz each of the past two seasons (2009-10).
- ► A glance at some of Rodgers' numbers against the blitz since 2009:

Quarterback 1. Aaron Rodgers, GB 2. Tom Brady, NE 3. Ben Roethlisberger, PIT	Passer Rating 112.8 103.7 101.5
Quarterback 1. Eli Manning, NYG	Passing TDs 32
2. Aaron Rodgers, GB 3. Tom Brady, NE	<b>27</b> 26
•	
<u>Quarterback</u>	Yards/Attempt
1. Aaron Rodgers, GB	9.82
2. Philip Rivers, SD	9.22
3. Ben Roethlisberger, PIT	8.55
	* min_100 attempte

### **PERFECT START**

K **Mason Crosby** will put his name atop the franchise record book if he is able to convert his next field-goal attempt.

- ►With a 32-yard field goal in the first quarter against St. Louis on Sunday, Crosby tied Chris Jacke's franchise record for the most consecutive field goals made in team history.
- ► Crosby has connected on all 10 field-goal attempts this season. Combined with his seven straight kicks to end the 2010 campaign, Crosby has made 17 straight field goals in the regular season:

<u>Kicker</u>	Consecutive FGs Made
1t. Mason Crosby, 2010-11	l 17
1t. Chris Jacke, 1993	17
3. Chris Jacke, 1989-90	15

- ►In Week 5 at Atlanta, Crosby's 56-yard field goal in the third quarter matched his 56-yarder at Philadelphia in the 2010 season opener as the longest field goal in team history.
- ► Crosby joins Oakland's Sebastian Janikowski as the only kickers in the league to connect on field goals of 56-plus yards each of the past two seasons.
- ► The 56-yarder was one of four field goals for Crosby in Week 5, which matched his career high (three other times, last vs. Detroit, Oct. 18, 2009).
- ► Crosby's string of 17 straight field goals ranks No. 2 in the NFL among current streaks behind only Atlanta's Matt Bryant (24).
- ► Crosby ranks No. 7 among kickers this season with 53 points and is tied for No. 4 in the league with 20 touchbacks.

# PACKERS AT VIKINGS - WEEK 7

### JENNINGS FLASHES HOT HANDS

In 2010, **Greg Jennings** was one of the most productive receivers in the NFL over the final 11 games on his way to earning Pro Bowl recognition for the first time in his career, and he hasn't skipped a beat this season.

- ▶Through six games, Jennings leads the team with 35 catches for 530 yards (15.1 avg.) and is tied for the team lead with four TD catches. His reception total is the best of his career through six games and the yardage tally is second-best behind only his 653 yards in the first six games of 2008. Jennings went on to register career bests in catches (80) and receiving yards (1,292) that season.
- ▶ Jennings ranks No. 6 in the NFL through Week 6 in receiving yardage:

<u>Player</u>	Receiving Yards
1. Wes Welker, NE	785
2. Steve Smith, CAR	675
3. Jimmy Graham, NO	620
4. Mike Wallace, PIT	612
5. Calvin Johnson, DET	564
6. Greg Jennings, GB	530

- ▶ Jennings caught a career-high nine passes in Week 3 at Chicago, with six of those coming in the first quarter. That was the most in a first quarter by a Packer since WR Sterling Sharpe posted the same number vs. Denver on Oct. 10, 1993.
- ► Jennings' 103 receiving yards against the Broncos in Week 4 marked the 21st 100-yard game of his career, moving him into sole possession of the No. 5 spot in team history.
- ► Having posted 14 receptions for 183 yards (13.0 avg.) and three TDs in the opening five contests last season, Jennings registered 1,082 yards and nine TDs on 62 receptions (17.5 avg.) in the final 11 games, an average of 98.4 receiving yards per contest. A look at where Jennings ranks in the NFL since Week 6 last season:

TIKS III LITE INI L SITICE WEEK O 1851 SE8SUIT.		
<u>Player</u>	Receiving Yards	
1. Mike Wallace, PIT	1,658	
2. Greg Jennings, GB	1,612	
3. Dwayne Bowe, KC	1,430	
<u>Player</u>	Rec. Yards Per Game	
1. Greg Jennings, GB	94.8	
2. Andre Johnson, HOU	93.7	
3. Mike Wallace, PIT	92.1	
<u>Player</u>	Receiving TDs	
1. Dwayne Bowe, KC	18	
2. Calvin Johnson, DET	17	
3t. Greg Jennings, GB	13	
3t. Rob Gronkowski, NE	13	
<u>Player</u>	25-Yard Catches	
1. Mike Wallace, PIT	22	
2. Greg Jennings, GB	20	
3. DeSean Jackson, PHI	16	

- ▶ Jennings posted a career-high three TD receptions in Green Bay's 31-3 win at Minnesota last season in Week 11, becoming the first Packer since WR Javon Walker (Sept. 26, 2004) to record three TD catches in a game.
- ▶ Jennings became just the third Packer in team history to post seven catches/150 yards receiving/three receiving TDs in the same game, joining Walker (Sept. 26, 2004) and WR Antonio Freeman (Dec. 20, 1998).
- ► The Minnesota game in Week 11 last season was Jennings' fifth straight with six or more receptions as he became the first Packer since Sharpe in 1993 to post six or more catches in five straight games.
- ▶ Jennings is one of only four players in team history (Sharpe, Freeman, Billy Howton) to catch at least 12 TD passes in a season twice in a Packers uniform (2007, 2010).
- ▶ Jennings' 86-yard score against Miami last season in Week 6 marked a career long for him. It was the fourth 80-yard reception of Jennings' career, moving him into the **No. 1 spot** in the franchise record books.
- ► Among players with 80-plus receptions since 2010, Jennings ranks **No. 4 in the NFL** in receiving average at 16.2 yards per catch.
- ►When it comes to scoring passes, Jennings has an eye-popping average during his career. Of his 44 career touchdown catches in the regular season, 17 (38.6 percent) have been at least 40 yards in length. He has a staggering average of 31.2 yards per TD catch.
- ► A look at where some of Jennings' numbers over the past four-plus seasons stack up against active NFL wide receivers:

Player	40-yard catches (since '07)
1. Greg Jennings, GB	29
2. DeSean Jackson, PHI	23
3. Andre Johnson, HOU	22
,	
<u>Player</u> 2	25-Yard Catches (since '07)
1. Greg Jennings, GB	55
2. Steve Smith, CAR	52
3t. DeSean Jackson, PHI	46
3t. Roddy White, ATL	46
•	
<u>Player</u>	TD catches (since '07)
1. Larry Fitzgerald, ARI	43
2. Calvin Johnson, DET	42
3. Greg Jennings, GB	41
<u>Player</u> <u>F</u>	Receiving Yards (since '07)
1. Reggie Wayne, IND	5,664
2. Andre Johnson, HOU	5,563
3. Roddy White, ATL	5,599
4. Larry Fitzgerald, ARI	5,496
5. Wes Welker, NE	5,321
6. Greg Jennings, GB	5,120
<u>Player</u>	Receiving Avg. (since '07)*
1. DeSean Jackson, PHI	18.4
2. Devery Henderson, NO	18.3
3. Vincent Jackson, SD	17.3
4. Greg Jennings, GB	16.4
	* min. 150 receptions

#### **FINDING FINLEY**

Through the first four games last season, TE **Jermichael Finley** appeared poised to set franchise records for receptions and receiving yards by a tight end.

- ► Finley caught 21 passes for 301 yards (14.3 avg.) in the opening four contests in 2010, with the yardage total ranking No. 2 among NFL tight ends behind only San Diego's Antonio Gates (386).
- ►But on the second play from scrimmage in Week 5 at Washington, Finley sustained a season-ending knee injury attempting to tackle Redskins S Kareem Moore, who had recovered a Green Bay fumble.
- ►In 2011, a healthy Finley has picked up where he left off last season, ranking second on the team with 23 receptions for 321 yards (14.0 avg.) and three TDs.
- ▶ All three of those scores came at Chicago in Week 3 as Finley **became** just the second tight end in franchise history to catch three TD passes in a game. He joined Keith Jackson, who accomplished the feat on Sept. 1, 1996, at Tampa Bay.
- ► Finley was also the first NFL tight end to post a three-TD game since New England's Rob Gronkowski did so in Week 10 last season. Finley is the only NFL tight end to catch three TD passes in a game so far this season.
- ► Finley's yardage and TD totals through Week 6 put him among the league leaders at his position:

<u>Tight End</u>	Receiving Yards
1. Jimmy Graham, NO	620
2. Jason Witten, DAL	414
3. Rob Gronkowski, NE	401
4. Fred Davis, WAS	343
5t. Jermichael Finley, GB	321
5t. Brandon Pettigrew, DET	321
Tight End	Receiving TDs
1. Rob Gronkowski, NE	5
2t. Scott Chandler, BUF	4
2t. Tony Gonzalez, ATL	4
4t. Jermichael Finley, GB; eight othe	ers 3

- ▶ Finley's 301 receiving yards in the first four games in 2010 were a franchise record by a Packers TE to start the season. With 234 receiving yards in the first four games this season, Finley has the top two marks in team annals.
- ▶ By going over the 300-yard mark already in 2011 for the third straight season, Finley becomes the first Packers TE to do so since Bubba Franks (2000-02).
- ▶ Over his last 18 regular-season games, Finley has caught 82 passes for 1,038 yards (12.7 avg.) and eight TDs. He has posted five games with seven-plus receptions over that span.
- ▶ Despite missing three games with a knee injury in 2009, Finley posted the second-most catches (55) and fifth-most yards (676) by a tight end in team history.
- ► He finished off the 2009 season with a Green Bay playoff-record 159 receiving yards in an NFC Wild Card loss at Arizona, the second-most productive game by a tight end in NFL postseason history behind San Diego's Kellen Winslow (166 yards, Jan. 2, 1982, vs. Miami).
- ► Also in 2009, Finley tied single-game franchise marks by a tight end in the regular season with 128 receiving yards (at Minnesota, Week 4) and nine receptions at Pittsburgh (Week 15). He matched the reception mark in 2010 with nine grabs at Chicago in Week 3.

►A look at where Finley ranks in the team's record book among TEs:

Tight End/Season 1. Paul Coffman, 1979 2t. Paul Coffman, 1981 2t. Jackie Harris, 1992 2t. Jermichael Finley, 2009	<b>Receptions</b> 56 55 55 <b>55</b>
Tight End/Season 1. Paul Coffman, 1983 2. Paul Coffman, 1979 3. Paul Coffman, 1981 4. Mark Chmura, 1995 5. Jermichael Finley, 2009	814 711 687 679 <b>676</b>
Tight End/Career 1. Paul Coffman, 1978-85 2. Jermichael Finley, 2008-1 3t. Ed West, 1984-94 3t. Mark Chmura, 1993-99	100-Yard Games 6 present 3 2 2

PACKERS IN WEEKLY 2011 TEAM RANKINGS							
		NF	L Offens	se	NFL Defense		se
After Week	Орр.	Total	Rush	Pass	Total	Rush	Pass
1 2 3 4 5 6 7 8 9 10 11 12 13 14 15 16 17	NO at Car at Chi DEN at Atl STL at Min (bye) at SD MIN TB at Det at NYG OAK at KC CHI DET	8 9 8 5 4 4	14 11 10 15T 22 24	9 8 9 5 4 3	29T 30 29 28 21 23	13 6 1 2 3 5	30 32 31 31 30 31
Packers	in 2009 in 2008 in 2007 in 2006 in 2005 in 2004 in 2003 in 2002 in 2001 in 2000 in 1999 in 1998 in 1997 in 1996 in 1995 in 1994 in 1993	9 6 8 2 9 18 3 4 12 6 15 9 5 4 5 7 9 19	24 14 17 21 23 30 10 3 12 21 23 21 25 12 11 26 19 22 21	5 7 8 2 8 7 3 16 10 3 8 7 3 3 5 3 9	5 2 20 11 12 7 25 17 12 12 15 19 4 7 1 14 6 2 23	18 1 26 14 13 23 14 10 21 16 8 22 4 20 4 7 3 8	5 5 12 12 17 1 25 23 3 15 19 18 10 8 1 21 15 7

# PACKERS AT VIKINGS - WEEK 7

### PRODUCTION APLENTY INSIDE THE 20

Green Bay had one of the most efficient red-zone offenses in the league in 2010, and the Packers are off to another solid start in that area again this season.

- ► Through Week 6, the Packers are tied for No. 9 in the NFL in red-zone efficiency at 58.3 percent (14-of-24).
- ► Green Bay has scored points on 23 of 24 red-zone trips, a 95.8 percent scoring percentage that ranks No. 5 in the NFL.
- ►In the season opener, the Packers moved inside the Saints' 20-yard line four times on the evening, and scored touchdowns on each of those possessions.
- ► Green Bay was the only team in the league to deliver a 100-percent conversion rate (min. two drives) in the red zone on Kickoff Weekend.
- ► The last time the Packers registered a 100-percent conversion rate in the red zone (min. three drives) also came against the Saints, when they got into the end zone on all four drives at New Orleans on Nov. 24, 2008.
- ► Green Bay scored TDs on five of its six trips inside the 20 in Week 4 vs. Denver.
- ▶In 2010, Green Bay ranked No. 6 in the league with a touchdown efficiency of 60.4 percent in the red zone. That was the Packers' best conversion rate since finishing No. 2 in the NFL at 65.4 percent in 2003.
- ▶It marked the third straight top-10 finish in the category for the Packers, as they checked in at No. 9 in 2009 (54.8) and No. 6 in 2008 (60.4).
- ► Of the Packers' four best TD-efficiency marks in the red zone since 1995, two have come under Head Coach **Mike McCarthy**:

<u>Season</u>	Red-Zone TD Efficiency
1. 1995	66.7 (40-60)
2. 2004	65.4 (34-52)
3t. 2010	60.4 (32-53)
3t. 2008	60.4 (29-48)

► Green Bay was the only team in the NFC and one of three teams in the NFL (Indianapolis and Tennessee) to finish in the top 10 in red-zone efficiency each year from 2008-10. Here is a look at the best combined red-zone touchdown efficiency marks in the NFL since 2008:

Team 1. Indianapolis 2. Tennessee	Red-Zone TD Efficiency 65.9 (114-173) 59.6 (84-141)
3. Green Bay 4. Detroit 5. Arizona	<b>58.3 (109-187)</b> 58.2 (78-134) 57.9 (99-171)

#### **OUTSIDE THE ZONE**

In addition to their red-zone success, the Packers have also displayed a high level of production outside that area.

► Through Week 6, the Packers are tied for No. 1 in the league in scoring outside the red zone:

<u>Team</u>	Points Outside Red Zone
1t. Green Bay	58
1t. Oakland	58
3. Detroit	54
4. New Orleans	51
5t. Dallas	46
5t. Tampa Bay	46

- ►In 2010, the Packers were tied for No. 14 in the league with 100 points outside the red zone on the season.
- ▶Green Bay leads the league with eight TDs outside the red zone this season:

Team 1. Green Bay 2t. Detroit 2t. Houston	TDs Outside Red Zone  8 6 6
2t. New Orleans	6
2t. N.Y. Giants	6

►Under Head Coach **Mike McCarthy**, the Packers have finished in the top five in scoring outside the red zone two times. In 2007, Green Bay checked in at No. 2 in the league with 150 points, and in 2009, ranked No. 3 with 134 points on the season.

#### **QUITE THE START**

In Week 1 against the Saints, rookie WR **Randall Cobb** became the first player born in the 1990s to play in an NFL game, but that was just one of several notable achievements for the second-round draft pick out of Kentucky in his professional debut.

- ► Cobb's 108-yard kickoff return for a TD in the third quarter **tied the**NFL record, matching the mark set by New England's Ellis Hobbs against the N.Y. Jets on Sept. 9, 2007.
- ► It also **set a franchise record**, topping the mark of 106 yards by Al Carmichael (vs. Chicago, Oct. 7, 1956).
- ► Cobb became the first Packer to return a kickoff for a touchdown since Allen Rossum registered a 92-yarder for a score vs. Indianapolis on Nov. 19, 2000.
- ► It was Cobb's second trip to the end zone in his debut, having scored on a 32-yard reception in the second quarter.
- ► Cobb became the first Packer since WR Javon Walker (vs. Atlanta, Sept. 8, 2002) to catch a touchdown pass in his first career game.
- ► According to the Elias Sports Bureau, Cobb became just the **second**NFL player to register a touchdown reception and a kickoff return for a score in his pro debut, joining Detroit's Bill Bowman (9-yard reception, 100-yard kickoff return, vs. Chicago on Sept. 26, 1954).
- Cobb became the first Packer since Wuert Engelmann (vs. Providence, Oct. 25, 1931) to post a kickoff return TD and a receiving TD in the same game.
- ► According to Elias, Cobb (21 years, 17 days) was the **youngest NFL player** to return a kickoff for a TD since Chicago's Andy Livingston (20 years, 53 days) on Dec. 13, 1964, vs. Minnesota.
- ► Cobb ranks **No. 2 in the league** in kickoff return average this season:

<u>Player</u>	Kickoff Return Avg.
1. Joe McKnight, NYJ	44.1
2t. Randall Cobb, GB	32.5
3. Antonio Brown, PIT	31.9

- ► Cobb posted a career-high 75 yards receiving vs. Denver in Week 4, the most by a Green Bay rookie WR since James Jones' 75 yards at Detroit on Nov. 22, 2007.
- ► Cobb has caught nine of 10 targeted passes this season for 174 yards (19.3 avg.)



#### THE PRODUCTION CONTINUES

CB **Charles Woodson** enjoyed the finest season of his career in 2009, his first year in the 3-4 scheme, made his presence felt once again in 2010, and is off to another productive start this season.

▶In the Week 4 win over Denver, Woodson picked off QB Kyle Orton and returned the interception 30 yards for a TD, his 11th career INT return for a TD to move into a tie for the No. 2 spot in NFL history:

<u>Player</u>	Interception TDs
1. Rod Woodson, 1987-2003	12
2t. Charles Woodson, 1998-201	1 11
2t. Darren Sharper, 1997-2010	11

►The INT for a score against Denver gave Woodson 12 defensive scores for his career, which ties him for No. 3 in NFL annals:

<u>Player</u>	<b>Defensive TDs</b>
1t. Rod Woodson, 1987-2003	13 (12 INT, 1 FR)
1t. Darren Sharper, 1997-2010	13 (11 INT, 2 FR)
3t. Charles Woodson, 1998-2011	12 (11 INT, 1 FR)
3t. Aeneas Williams, 1991-2004	12 (9 INT, 3 FR)

- ►Woodson has now returned an INT for a touchdown in six straight seasons (2006-11), becoming the first player in NFL history to do so. No other NFL player has accomplished the feat in more than four consecutive seasons.
- ▶It was the 12th defensive TD (11 interceptions, one fumble return) of Woodson's career, which ties him with Aeneas Williams for No. 3 in NFL history behind only Rod Woodson and Sharper (13 each).
- ► Woodson's nine interceptions for TDs since 2006 rank No. 1 in the league over that span, more than double the total of the nine players tied for the No. 2 spot with four each.
- ► Woodson's nine interception TDs over the past six seasons are tied for the most by a player over a six-year period in NFL history, matching the mark of Houston Oilers safety Ken Houston, who actually recorded nine INT touchdowns over a five-year period (1967-71).
- ► With his first INT for a TD coming in his rookie season of 1998, the time from Woodson's first INT TD to his most recent spans 14 seasons (1998-2011). That ranks tied for No. 3 in NFL history behind only Rod Woodson (1987-2002) and Deion Sanders (1990-2004), according to the Elias Sports Bureau.
- ► His INT return for a score against the Broncos was his ninth career with the Packers, further extending his franchise record. Hall of Fame CB Herb Adderley ranks No. 2 in team annals (seven, 1961-69)
- ►It was also Woodson's 10th defensive TD (nine INTs, one fumble return) in a Green Bay uniform, which further extended his franchise mark.
- ► Woodson is **tied for No. 2 in the NFL** with three interceptions this season, with two of them coming in the Week 2 victory at Carolina. He became just the **sixth player in franchise history** to register five or more multi-interception games, joining Bobby Dillon, Don Hutson, Herb Adderley, LeRoy Butler and Irv Comp.
- ►He led the Packers with a career-high five forced fumbles in 2010. He was the only defensive back in the NFL to register four forced fumbles each season in 2009 and 2010.
- ► Woodson is the only Packers defensive back since 1994 to record four forced fumbles in a season, and he has done it twice. His five forced fumbles in 2010 were the most by a Packer defender since LB/DE Keith McKenzie posted five in 1999.
- ► Woodson achieved the highest individual honor bestowed upon a defensive player, taking home *The Associated Press* Defensive Player of the Year award in 2009. He also was named an *AP* first-team All-Pro.
- ► Woodson's INT return for a TD in Week 4 last season against the Lions

- was the third straight year that Woodson had returned an INT for a TD against Detroit. He became the **first player in NFL history** to return an interception for a TD in three consecutive seasons against the same team
- ► Woodson registered two sacks in 2010, his third straight season with two-plus sacks. He became only the second defensive back in franchise history to accomplish that feat, joining S LeRoy Butler (1996-98).
- ►In 2009, Woodson became the fourth player in NFL history since sacks became an official statistic to record at least nine interceptions and two sacks in a single season.
- ►There's no doubt Woodson's career has undergone a revitalization since coming to Green Bay. He now has 50 career interceptions, which is second among active NFL players. Of his interceptions, 33 have come in 84 games with Green Bay. In 106 games with the Raiders, he had 17.
- ►A look at where Woodson ranks in several categories since 2008:

TOOK at WHOLG WOOdson rains in	ocverui catogerice cince 2000.
Player 1. Ed Reed, BAL 2t. Charles Woodson, GB 2t. Asante Samuel, PHI	Interceptions 22 21 21
Player  1. Charles Woodson, GB  2t. Three players	Interception TDs 7 4
Player 1. Ed Reed, BAL 2. Nick Collins, GB 3. Charles Woodson, GB	1NT Return Yards 583 439 432
Defensive Back 1t. Charles Woodson, GB 1t. Roman Harper, NO 3. Bryan Scott, BUF	<b>Sacks 8.0</b> 8.0 7.0
<u>Defensive Back</u> 1. Charles Tillman, CHI 2. Oshiomogho Atogwe, WAS 3t. Charles Woodson, GB 3t. Roman Harper, NO	15 11 <b>10</b>

►Woodson has helped put the Packers at or near the top of the leader-board in all four interception categories since 2008:

<u>Team</u> 1. Green Bay 2. Baltimore 3. Philadelphia	Interceptions 87 73 70
Team 1. Green Bay 2. Baltimore 3t. Arizona, Tennessee	INT Return Yardage 1,621 1,214 1,150
Team 1. Green Bay 2. Baltimore 3. Buffalo	Interception TDs 13 11 10
Team 1. Arizona 2. Kansas City 3. New Orleans 4. Green Bay	INT return average 20.9 20.6 20.2 18.6

# PACKERS AT VIKINGS - WEEK 7

#### **KEEPING THEM OUT**

Since 2010, the Packers have been one of the best defenses in the league when it comes to keeping their opponents out of the end zone.

- ► This season, Green Bay is **tied for No. 8** in scoring defense at 19.0 points per game.
- ▶The Packers ranked **No. 2 in the league** in scoring defense last season, allowing the opposition an average of just 15.0 points per game, as they trailed only Pittsburgh (14.5) in the category. Since 2010, the Green Bay ranks **No. 2 in the league** in scoring defense at **16.1 points per game**.
- ► Including last year's playoffs, the Packers have allowed 17 or fewer points in 14 of their last 27 games.
- ► This season Green Bay is tied for No. 7 in the NFL in scoring defense at 19.0 points per game, including a 14.3-average over the last four games.
- ► Green Bay allowed just 24 TDs last season, the fewest by the Packers since 19 in 1996, and that total was No. 2 in the NFL behind only the Steelers (22).
- ►The No. 2 scoring ranking last season was the Packers' best mark since they finished No. 1 in the league in that category during the 1996 Super Bowl season (13.1 per game).
- ► Green Bay finished No. 5 in the NFL in overall defense, allowing an average of 309.1 yards per game, and No. 5 in the league in passing defense at 194.2 yards per game.
- ►With the No. 5 ranking last season and a No. 2 ranking in 2009, the Packers finished in the top five in overall defense in consecutive seasons for the first time since 1968-69.
- ► Green Bay allowed just six rushing TDs in 2010, which ranked No. 3 in the NFL. The Packers' 11 rushing TDs given up from 2009-10 were the fewest in a two-year span in team history.
- ►Under defensive coordinator **Dom Capers**, the Packers thrived in their new 3-4 scheme in 2009, finishing No. 1 against the run and No. 5 against the pass. The previous top ranking in franchise history in run defense came in 1972, when the team finished No. 2.
- ► A glance at where the Packers rank in the NFL in some key statistical categories since 2010:

wed Per Game
· • · —
10.4
16.1
16.2
Passer Rating
71.8
73.2
73.9
TDs Allowed
6
8
<u>ceptions</u>
35
33
31
acks
67
63
62

#### SHUT IT DOWN

After leading the league in run defense in 2009 for the first time in franchise history, the Packers fell back to the middle of the pack last season. Five games into the 2011 campaign, Green Bay's defense has returned to its stingy ways when it comes to stopping the run.

▶Through Week 6, the Packers rank No. 5 in the NFL in run defense:

<u>Team</u>	Rushing Yards Per Game
1. Dallas	69.6
2. San Francisco	74.7
3. Baltimore	76.6
4. Minnesota	83.5
5. Green Bay	84.0

- ► Green Bay's current average is more than a 30-yard improvement from 2010, when the Packers finished No. 18 in the NFL (114.9 ypg).
- ▶ At Chicago in Week 3, the Packers gave up just 13 yards on the ground on 12 attempts (1.1 avg.). That was tied for the fourth-fewest rushing yards allowed in franchise history and was the fewest since giving up 13 yards vs. Carolina on Dec. 12, 1999.
- ►The Packers have allowed just two rushing TDs this season, which is tied for No. 5 in the NFL.
- ▶In 2009, the Packers led the league in run defense for the first time in franchise annals, allowing a franchise-record low 83.3 yards per game. Last season, Green Bay ranked No. 18 against the run (114.9).
- ► Since **Dom Capers** took over as Green Bay's defensive coordinator in 2009, the Packers rank No. 6 in the league in run defense over that span at 96.7 yards per game.
- ►Over that 38-game span, the Packers have allowed a 100-yard rusher just six times.
- ► Green Bay will be put to the test this week by a Minnesota offense that ranks No. 3 in the league in rushing at 142.2 yards per game.

#### **LOCK IT DOWN**

One area Green Bay's defense showed notable improvement in last season was in the red zone, a facet of its defense that has continued to be strong in 2011.

►Through Week 6, Green Bay is tied for No. 4 in the NFL in red-zone defense:

<u>Team</u>	Opp. Red-Zone TD Pct.
1. San Francisco	31.6 (6-19)
2. Minnesota	36.4 (8-22)
3. Washington	37.5 (6-16)
4t. Green Bay	38.1 (8-21)
4t. Detroit	38.1 (8-21)

- ► Green Bay has allowed its opponents an average of 3.76 points per redzone trip, which is good for No. 3 in the league behind San Francisco (3.74) and Washington (3.75).
- ►In 2009, the Packers ranked No. 28 in the league in red-zone defense at 60.9 percent. But in 2010, Green Bay jumped 16 places in the league rankings, finishing at No. 12 in the category at 48.4 percent.
- ►That marked the best red-zone percentage by a Green Bay defense since 2003 (39.1 percent).
- ► Green Bay got off to a fast start this season by allowing just three TDs on 11 opponent red-zone trips in the opening two games (New Orleans, 1-of-5; Carolina 2-of-6).
- ►In Sunday's win over St. Louis, the Packers did not give up a touchdown on the Rams' three red-zone opportunities, allowing just three points on the afternoon and forcing a turnover in the red zone.



#### MAKING THEM PAY AFTER TAKING IT AWAY

The Packers have been the most productive team in the league over the past three seasons when it comes to turning turnovers into points, and they have picked up where they left off through four games this season.

▶Through Week 6, Green Bay ranks No. 6 in the NFL in takeaway points:

<u>Team</u>	Takeaway Points (2011)
1. Buffalo	79
2. Detroit	71
<ol><li>Baltimore</li></ol>	55
4. Houston	45
5. Atlanta	41
6. Green Bay	40

A look at the top teams in the league in points off of takeaways over the past three-plus seasons:

<u>Team</u> 1. Green Bay	Takeaway Points (Since 2008) 416
2. Baltimore	382
3t. New England	341
3t. Philadelphia	341

- ►The Packers have been especially productive at Lambeau Field, having scored points off a turnover in 18 of their last 21 home games.
- ► Green Bay finished No. 5 in the NFL with 111 points off of takeaways last season, the Packers' third straight top-5 ranking in the category. The Packers were the **only team in the NFL** to finish in the top 5 in points off of takeaways each season from 2008-10.
- ► Green Bay checks in at **No. 4 in the league** through six contests in 2011 with a plus-7 turnover differential.
- ► Green Bay posted a plus-10 turnover ratio on the season in 2010 (No. 4 in NFL).
- ▶ The Packers have posted at least three INTs for TDs in each of the last three seasons. That is the first time in franchise history that Green Bay has accomplished that feat. The Packers have posted at least three INTs for TDs in four of the first five seasons under Head Coach Mike McCarthy.
- ► Green Bay posted 30 INTs and 10 fumble recoveries in 2009, which it turned into 141 points. The 40 takeaways led the NFL, and the 141 points scored off those takeaways tied New Orleans for most in the NFL.
- ►The 30 interceptions led the league and was the team's highest singleseason total since 1981, when it also had 30.
- ▶ During McCarthy's tenure, the Packers have a 40-6 (.870) regularseason record when they come out ahead in the game in turnover ratio, and a 6-20 (.231) record when they lose the takeaway battle. Under McCarthy, Green Bay is 22-3 (.880) when its turnover margin is plus-2 or better.

Turnover Margin	GB Record Since 2006
minus-3 or worse	0-2 (.000)
minus-2	1-7 (.125)
minus-1	5-11 (.313)
even	8-6 (.571)
plus-1	18-3 (.857)
plus-2	10-1 (.909)
plus-3 or more	12-2 (.857)

<u>Team</u>	Turnover Margin (Since 2006)
<ol> <li>New England</li> </ol>	plus-60
2. Green Bay	plus-52
3. San Diego	plus-38

<u>Team</u> 1. Green Bay	Total Takeaways Since 2008 114
2. Baltimore	107
<ol><li>Philadelphia</li></ol>	110
4. N.Y. Jets	105
5. Chicago	103

►The Packers rank No. 2 in the NFL with 11 INTs this season and tied for No. 2 with 14 total takeaways:

<u>Team</u>	Interceptions (2011)
1. Baltimore 2. Green Bay	12 <b>11</b>
3. Atlanta	9

<u>Team</u>	Takeaways (2011)
1. Buffalo	16
2t. Green Bay	14
2t. Baltimore	14
2t. N.Y. Jets	14
2t. San Francisco	14

- ► Green Bay has four different players with at least two interceptions this season. CB Charles Woodson and S Morgan Burnett are tied for the team lead with three each, while S Charlie Peprah and CB Sam Shields have each picked off two passes.
- ►The Packers and Bills are the only two teams in the league to have four players with two or more interceptions. No other team in the NFL has three players with two INTs.

#### COME ON BACK

The Packers made history in 2010 by becoming the first team since the 1970 AFL-NFL merger to never trail by more than seven points in a game during the regular season.

- ► Green Bay carried that streak through the postseason as they became the first team since the 1942 Washington Redskins to never trail by more than seven points and finish that season with a championship.
- ▶In Week 2 this season, the Packers found themselves in unfamiliar territory when they quickly fell behind, 13-0, at Carolina early in the second quarter before storming back to top the Panthers, 30-23.
- ►At Atlanta in Week 5, Green Bay fell behind early in the second quarter, 14-0, before rattling off 25 unanswered points to top the Falcons, 25-14.
- ►The two comebacks already this season from 13 points down are the most by the Packers in a season since 1989, when Green Bay also posted two.
- ► Green Bay's first comeback in '89 came vs. New Orleans on Sept. 17 when the Saints got out to a 14-0 lead. The Packers won, 35-34.
- ► Against Atlanta on Oct. 1, 1989, the Packers trailed 21-6 to the Falcons in the third quarter but came back to get the 23-21 victory.

# PACKERS AT VIKINGS - WEEK 7

### **NOT IN A GIVING MOOD**

In 2009, the Packers set a franchise mark with a league-low 16 giveaways, and they have been one of the best teams in the league since then at taking care of the ball.

► Over the past two-plus seasons, Green Bay has turned the ball over just 45 times, No. 2 in the league over that span:

<u>Team</u>	Total Giveaways Since 2009
1. New England	42
2. Green Bay	45
3t. Baltimore	51
3t. Kansas City	51

- ►In a five-game span last season (Oct. 31-Dec. 5), Green Bay turned the ball over just one time. That came at Atlanta in Week 12 when QB **Aaron Rodgers** fumbled at the goal line in the second quarter.
- ► According to the Elias Sports Bureau, it was the **first time in franchise history** that the Packers turned the ball over just one time over a five-game span in a single season.
- ▶In the Week 13 win over San Francisco, Rodgers did not throw an INT for the fifth straight game, his career high. The last Packers QB to not be picked off in five straight starts in a season was Bart Starr in 1966.
- ▶ Rodgers was intercepted in Week 14 at Detroit when a deep pass down the middle went off the hands of WR **Greg Jennings** and into S Amari Spievey's. That snapped a streak of 181 attempts without an interception for Rodgers, good for No. 2 in franchise history. It put him behind only Bart Starr (294 in 1964-65) for the franchise record.
- ►The 22 giveaways on the season brought the Packers' three-year total (2008-10) to just 59 turnovers. That was the fewest over a three-year span by the Packers since the NFL went to a 16-game schedule in 1978, besting the previous mark of 67 from 1994-96.
- ▶If the Packers don't commit a turnover, they're almost guaranteed to win. They have now won 45 of 49 games (.918) playing turnover-free football since a loss at Dallas, Nov. 18, 1996. Green Bay's only losses in such games during that stretch came three times against Minnesota, twice in Minneapolis (2005, '08) and once at home (2009), and in Week 15 in 2009 at Pittsburgh.
- ► Green Bay is 21-3 (.875) in the regular season under Head Coach **Mike McCarthy** when it doesn't commit a turnover.
- ► Including playoffs, the Packers have won 49 of their last 53 games when they don't turn the ball over.

Giveaways in game GB Record Since 200	
None	21-3 (.875)
One	15-8 (.652)
Two	13-11 (.542)
Three-plus	5-10 (.333)

## **PICKING IT UP**

In 2010, S **Morgan Burnett** had his promising rookie campaign cut short when he sustained a season-ending knee injury in Week 4.

► Six games into his second season, Burnett finds himself near the top of the NFL leaderboard when it comes to interceptions:

- ►With his three interceptions in the first three games this season and one last year, Burnett became the first Packer to register four interceptions in his first seven games since S Chuck Cecil in 1988.
- ▶Burnett posted a career-high two interceptions at Chicago in Week 3. Combined with Woodson's two-INT game in Week 2 at Carolina, the tandem became the first Packers to do so in back-to-back games since Cecil (Week 5) and CB Ron Pitts (Week 6) in 1988.
- ►Burnett is the only player on the team to have a sack, an interception, a forced fumble and a fumble recovery this season.
- ► Last season, Burnett became only the second Packers rookie to open the season as a starter at safety since Cecil did so in 1988, joining teammate and three-time Pro Bowl selection Nick Collins (2005).
- ► Through Week 6, Burnett ranks No. 2 on the team with 49 tackles (35 solo), and is tied for third on the team with five passes defensed.

#### **BREAKING DOWN THE 53**

It's a balanced roster for the Packers, which holds 25 offensive players, 25 defensive players and three specialists.

- ► Of the 53 players on Green Bay's roster, 33 of them (62.3 percent) were drafted by the Packers.
- ► With seven non-drafted free agents on the roster having started their career with Green Bay, 40 of the 53 players (75.5 percent) began their pro career with the Packers.
- Seven of the team's draft picks from 2011 made the team, and for the second straight season, so did three non-drafted free agents (S M.D. Jennings, LB Jamari Lattimore and LB Vic So'oto). Non-drafted rookie G/T Ray Dominguez was recently elevated from the practice squad.
- ► More than half the players (28) on Green Bay's roster entered the league as a sixth-round or seventh-round pick or as an undrafted player.
- ► Of the 53 players on the roster, 46 of them (86.8 percent) are 28 years old or younger.
- ► For the sixth straight season, the Packers' roster was one of the five youngest ones in the league (based on Kickoff Weekend rosters). This season, Green Bay checked in tied for No. 3 with an average age of 25.74, trailing only Tampa Bay (25.17) and Seattle (25.72).
- ► The Packers were the youngest team in the league for four straight seasons (2006-09) before checking in at No. 5 in 2010 (25.92).

GREEN BAY'S ROST	ER
BY AGE	
21-24	23 players
25-28	23 players
29-32	4 players
33-plus	3 players
BY EXPERIENCE	
R/1	11 players
2-3	18 players
4-5	13 players
6-9	7 players
10-plus	4 players
BY DRAFT ROUND	
1st	8 players
2nd/3rd	10 players
4th/5th	7 players
6th/7th	13 players
Undrafted	15 players

#### FINDING HIS WAY TO THE QUARTERBACK

Despite sitting out Green Bay's Week 6 matchup last season vs. Miami due to a hamstring injury, the first time he missed a game in his career, LB **Clay Matthews** finished No. 2 in the NFC and No. 4 in the NFL with 13.5 sacks in 2010.

- ► Matthews was named to his second straight Pro Bowl last season and was named NFL Defensive MVP by *Pro Football Weekly*/PFWA. He also earned NFC Defensive Player of the Year recognition from *Sporting News* and the Committee of 101.
- ► He received first-team All-Pro honors from *The Associated Press*, the first Packer LB to earn that recognition since Tim Harris in 1989. Matthews finished second to only Pittsburgh S Troy Polamalu in the *AP* Defensive Player of the Year voting.
- ► With a sack of QB Jon Kitna in the second quarter in Week 9 against Dallas, Matthews became the first Packer since the stat became official in 1982 to register a double-digit sack total in each of his first two seasons in the NFL.
- ► Matthews also posted his first career interception in Week 9, and returned the pick 62 yards for a TD on his way to earning NFC Defensive Player of the Week honors for the third time in his career. It was the second TD of his career, and both of his scores have come in primetime games. Matthews returned a fumble 42 yards for a TD in 2009 at Minnesota (Week 4) on *Monday Night Football*.
- ► According to the Elias Sports Bureau, Matthews became the **first NFL player** since sacks became an official statistic in 1982 to register double-digit sacks and a defensive TD in each of his first two seasons in the NFL.
- ► With three sacks against the Buffalo Bills in Week 2, Matthews became the first Packer to post three sacks in back-to-back games since it became an official league statistic in 1982.
- ►The performance vs. Buffalo came a week after Matthews registered a career-high three sacks in the Packers' 27-20 season-opening victory at Philadelphia.
- ► Matthews was named NFC Defensive Player of the Week for Week 2, and he also won the award last season for his two-sack outing vs. Baltimore in Week 13 on MNF.
- ► Matthews' six sacks in the first two games of 2010 were the most ever by a Packer to start a season.
- ► Matthews' six sacks over a two-game span rank second in team history behind only Bryce Paup, who recorded 6.5 sacks in Weeks 3-4 in 1991. Paup posted 4.5 sacks vs. Tampa Bay on Sept. 15, and then followed that up with two more the next week at Miami on Sept. 22.
- ►His 33 sack yards vs. Buffalo were the most by a Packer since DE Reggie White's 35 on two sacks vs. Minnesota on Oct. 22, 1995. Matthews ranked No. 2 in the league with 93.5 sack yards on the season, trailing only Dallas LB DeMarcus Ware (110.5).
- ► Matthews forced two fumbles in 2010, including a strip of RB Brandon Jacobs that halted a Giants' drive with New York trailing 31-17 in the third quarter in Week 16.
- ▶ With two sacks of Falcons QB Matt Ryan in the Divisional contest, Matthews became the **first player in team history** (since 1982) to post at least one sack in each of his first three career postseason games. With 4.5 career sacks in the postseason, Matthews already ranks No. 2 in team playoff annals behind only DE Reggie White (eight).
- ► Matthews' 3.5 sacks last postseason were the most in franchise history (since 1982) in a single postseason.
- ►In 37 career regular-season games played, Matthews has posted two or more sacks in a game five times. All five of those two-sack games came

- in Matthews' first 18 games in a Packers uniform, breaking White's franchise mark of four in his first 18 games with Green Bay (1993-94).
- ► A look at where Matthews' sack total in his first 20 games ranked in NFL annals:

<u>Player</u> 1. Clay Matthews, GB	<u>Sacks</u> 17.0	
2t. Leslie O'Neal, SD 2t. John Abraham, NYJ	16.5 16.5	

- ▶ In 2009, Matthews set a Packers rookie record with 10 sacks on his way to earning Pro Bowl honors, the first Green Bay rookie to be named to the all-star game since Hall of Fame WR James Lofton in 1978.
- ► Here is a look at where Matthews' sack total ranks since entering the league in 2009:

<u>Player</u>	<u>Sacks</u>
1. Jared Allen, MIN	35.0
<ol><li>DeMarcus Ware, DAL</li></ol>	33.5
<ol><li>LaMarr Woodley, PIT</li></ol>	28.5
4. Dwight Freeney, IND	28.0
4. Tampa Hali, KC	27.0
6t. Clay Matthews, GB	25.5
6t. Trent Cole, PHI	25.5

## THE MAN IN THE MIDDLE

With injuries along the defensive line in 2010, NT **B.J. Raji** was called upon to step up his play and his snap count in his second year in the league, and he responded in a big way.

- ▶ Raji **led all NFL nose tackles** with 6.5 sacks in 2010, including four in the final five games. That included a career-high two-sack performance at New England in Week 15.
- ► Raji leads all NFL nose tackles in sacks since 2010:

Nose tackle	<u>Sacks</u>
1. B.J. Raji, GB	7.5
2. Kyle Williams, BUF	5.5
3. Jay Ratliff, DAL	4.5

- ▶ Raji rarely comes off the field for Green Bay, having taken nearly 90 percent of the defensive snaps through Week 6.
- ►After playing in 14 games with one start as a rookie in 2009, Raji was the only Green Bay defensive lineman to open every game in 2010. His career-high 66 tackles (36 solo) led the line.
- ► A Pro Bowl alternate, Raji was named to *USA Today's* All-Joe Team, which honors unheralded players in the league.
- ► With an 18-yard interception return for a touchdown in the NFC Championship Game at Chicago, Raji became the first defensive lineman to post an INT for a score in franchise playoff history.
- ► According to STATS, Raji's 6.5 sacks in 2010 were the third most in a single season among NFL nose tackles since 1990:

Nose tackle	Sacks	
1. Jay Ratliff, DAL, 2008	7.5	
2. Ken Clarke, MIN, 1990	7.0	
3. B.J. Raji, GB, 2010	6.5	

#### ON THE ROAD AGAIN

Green Bay got off to a good start away from Lambeau Field with the 30-23 victory at Carolina in Week 2, the sixth straight season that the Packers have emerged victorious in their opening road contest of the year.

- ► The Packers have been able to stay above the .500 mark on the road during McCarthy's tenure, a notable achievement in the National Football League.
- ►Since 2006, McCarthy's first season as the head coach in Green Bay, only 12 of 32 NFL teams have regular-season road records above .500.

<u>Team</u>	W-L record	Pct.	
New England	31-12-0	.721	
Indianapolis	28-15-0	.651	
N.Y. Giants	28-15-0	.651	
New Orleans	27-17-0	.614	
Philadelphia	26-17-1	.602	
Dallas	25-18-0	.581	
San Diego	24-18-0	.571	
Green Bay	24-19-0	.558	
Pittsburgh	23-20-0	.535	
N.Y. Jets	22-21-0	.512	
Tennessee	22-21-0	.512	

#### **296 AND COUNTING**

Another packed house at Lambeau Field against the Rams in Week 5 brought the stadium's consecutive sellouts streak to 296 games (280 regular season, 16 playoffs).

- ► The Week 7 crowd in 2010 of 71,107 vs. Minnesota was the third-largest regular-season crowd in Lambeau Field history.
- ▶The league's longest-tenured stadium, Lambeau Field is hosting its 55th season of football this year. A total of 566,362 fans made their way through the turnstiles in the eight home contests in 2010.
- ► Across American professional sports, only Boston's Fenway Park (1912) and Chicago's Wrigley Field (1914) have longer tenures.

#### THE LAMBEAU ADVANTAGE

The crown jewel of the National Football League, Lambeau Field has long been known as one of the tougher venues to play in, particularly during the harsh Wisconsin winter.

- ▶ Re-establishing home-field advantage after a 4-4 mark in 2008 was one of the goals of 2009, and with the Packers finishing 6-2 at home, they accomplished that goal. Green Bay followed that up with a 7-1 mark at Lambeau Field in 2010.
- ► Head Coach **Mike McCarthy** stated consistently upon his arrival in Green Bay that one of the team's goals would be to reclaim the mystique of playing at Lambeau Field. Mission accomplished. The team is 29-8 (.784) at home over the past 37 regular-season games, good for No. 1 in the NFC and No. 3 in the NFL over that span.
- ► Since Ron Wolf and Mike Holmgren began the revitalization of the franchise in 1992, Green Bay owns the best home record in the NFL. A look at the top regular-season home W-L records since the '92 season:

<u>Team</u>	W-L record	<u>Pct.</u>
Green Bay	117-38-0	. <b>755</b>
Pittsburgh	112-42-1	.726
Denver	107-48-0	.690
New England	107-48-0	.690
Baltimore (since '96)	83-39-1	.679

#### HOME COOKING

The Packers' win over Dallas at Lambeau in November 2009 was the first step to a 7-1 finish and a playoff berth for Green Bay.

► Since that Week 10 victory over the Cowboys in '09, the Packers have been one of the best teams in the league at home. Green Bay's lone defeat since then came to Miami last season in Week 6 when the Packers fell to the Dolphins in overtime.

<u>Team</u>	W-L record	Pct.	
New England	14-0-0	1.000	
Green Bay	14-1-0	.933	
Baltimore	13-2-0	.867	
San Diego	13-2-0	.867	

#### IN THE FREE-AGENCY ERA

Talk of unrestricted free agency in the early '90s led many to forecast tough times for the small-town Green Bay Packers.

- ► However, Green Bay has remained among the most successful teams since the advent of free agency in 1993. The Packers have won 10 or more games 10 times since '93 and captured seven division crowns.
- ► A look at the most successful teams in the free-agency era:

W-L since '93 190-104-0 185-108-1 185-109-0 174-120-0	Pct. .646 .631 .629 .592	Playoff berths  11  11  12  12
167-126-0	.570	7
	190-104-0 185-108-1 <b>185-109-0</b> 174-120-0	190-104-0 .646 185-108-1 .631 <b>185-109-0 .629</b> 174-120-0 .592

# IN THE LEAGUE RANKINGS, 2011







GREEN BAY (Team)		MINNESOTA (Team)	
Category NFC	<u>NFL</u>	<u>Category</u> <u>NFC</u>	<u>NFL</u>
Turnover Margin (+7) 3	4	Turnover Margin (+4) 5T	6T
Points Scored (32.8)1	1	Points Scored (20.2) 10	17
Points Allowed (19.0) 3T	8T	Points Allowed (24.2) 11T	22T
Total Offense (423.7) 3	4	Total Offense (310.8) 13	23
Rushing (98.5) 12	24	Rushing (142.2)2	3
Passing (325.2) 2	3	Passing (168.7) 16	31
Total Defense (383.7) 13	23	Total Defense (353.0) 6	15
vs. Rush (84.0) 4	5	vs. Rush (83.5) 3	4
vs. Pass (299.7)16	31	vs. Pass (269.5)12	24
Third-Down Offense (51.3%) 2	4	Third-Down Offense (36.0%) 7	17
Third-Down Defense (40.5%)11	20	Third-Down Defense (44.2%). 14	27
Red-Zone Offense (58.3%)3T	9T	Red-Zone Offense (45.5%)10	21
Red-Zone Defense (38.1%) 4T	4T	Red-Zone Defense (36.4%)1	2
GREEN BAY (Individual)		MINNESOTA (Individual)	
Category NFC	<u>NFL</u>	<u>Category</u> <u>NFC</u>	<u>NFL</u>
Rushing: Starks (299)12	24	Rushing: Peterson (537)3	6
Passing: Rodgers (122.5)1	1	Passing: McNabb (82.9)9	19
Receptions: Jennings (35)6	7	Receptions: Harvin (25) 17T	31T
Rec. Yds.: Jennings (530) 4	6	Rec. Yds.: Harvin (261) 38	
Sacks: Bishop/Wynn (3.0) 16T	26T	Sacks: Allen (9.5) 1	1
Interceptions: Burnett/Woodson (3) 1T	2T	Interceptions: Sanford (2) 9T	14T

# SCHEDULE NOTES

2011 OPPO	NENTS			
S.		2011 Record	NFL Offense	Rank Defens
	at Atlanta Falcons	.(3-3)	20	22
	at Carolina Panthers	.(1-5)	5	16
	Chicago Bears	.(3-3)	21	29
	Denver Broncos	.(1-4)	26T	24
	Detroit Lions	.(5-1)	13	12
	at Kansas City Chiefs	.(2-3)	26T	19
	Minnesota Vikings	.(1-5)	23	15
	New Orleans Saints	.(4-2)	2	17
	at New York Giants	.(4-2)	12	20
	Oakland Raiders	.(4-2)	11	28
	St. Louis Rams	.(0-5)	25	30
	at San Diego Chargers	.(4-1)	6	4
	at Tampa Bay Buccaneers.	.(4-2)	15	25

### A GLANCE AT THE SCHEDULE

The Green Bay Packers began the 2011 season at home against the New Orleans Saints. The matchup of the last two Super Bowl winners marked the first time in franchise history that the Packers opened their season on a Thursday night.

- ►The Packers went on the road in Week 2 to take on Carolina, the first of back-to-back road games for Green Bay. It was the second straight season that Green Bay played two contests away from Lambeau Field in the first three weeks.
- ▶ For the second straight season, the Packers visited Soldier Field in Week 3 to take on the Chicago Bears, a rematch of the 2010 NFC Championship Game.
- ▶ Green Bay faced another 2010 playoff foe in Week 5 when it traveled to Atlanta for a Sunday night contest against the Falcons on NBC. It was be the Packers' third game against an NFC South opponent in the first five weeks.
- ► The Packers will host Minnesota in Week 10 on ESPN's *Monday Night Football*. 2011 marks the 19th consecutive season the Packers have appeared on *MNF*, the NFC's longest streak (Denver, 20).
- ► For the third time in Head Coach **Mike McCarthy's** tenure, the Packers will travel to Detroit for a Thanksgiving Day matchup. Green Bay won the previous two Thanksgiving meetings (2007, 2009) under McCarthy.
- ► With the MNF game against Minnesota and the Thanksgiving game at Detroit, the Packers will have three games in an 11-day span. Green Bay has some recent experience with a stretch similar to that, having won three contests in 12 days in 2009 (Nov. 15-26).
- ▶ Both of the Packers' December road games will be played outdoors in potential cold-weather conditions with visits to the N.Y. Giants (Week 13) and the Kansas City Chiefs (Week 15).
- ▶ Green Bay finishes the regular season with back-to-back home contests for the second straight season. The only other time the Packers have finished with two home games in consecutive seasons was 1922-23.
- ► For just the second time in franchise annals, the Packers will play on Christmas. Green Bay will host Chicago in prime time on NBC. The only other Christmas game in Packers history also came against the Bears (2005) at Lambeau Field.
- ►The Packers will be the first NFL team to play on Thanksgiving, Christmas and New Year's Day in the same season, with all three games coming against divisional foes.
- ► Green Bay closes against an NFC North opponent for the fifth time in the past six seasons, this time against Detroit.
- ► By opening at home and ending the season with two games at Lambeau Field, the Packers play just five times in front of the home crowd in the 107 days in between Sept. 8 and Dec. 25.
- ►Thirteen games are slated for Sunday this season, with two Thursday night contests and one on Monday night. Only six games are scheduled for noon (CT) starts with five games currently slated for 3:15 p.m. (CT).



# 2011 HONOR ROLL



#### WR Randall Cobb

Pepsi NFL Rookie of the Week - Week 1 (vs. New Orleans)

#### K Mason Crosby

NFC Special Teams Player of the Week - Week 5 (at Atlanta)

#### **QB Aaron Rodgers**

NFC Offensive Player of the Week - Week 1 (vs. New Orleans)

NFC Offensive Player of the Month - September

NFC Offensive Player of the Week - Week 4 (vs. Denver)

FedEx Air NFL Player of the Week - Week 4 (vs. Denver)

FedEx Air NFL Player of the Week - Week 5 (at Atlanta)

# **STREAKS & MILESTONES**

#### **76 CHAD CLIFTON**

- ► Has played in 164 career games, including 159 starts. Is one of only 15 players and four offensive linemen in team history to play 160 career games in a Green Bay uniform. Now trails only Forrest Gregg (187) for most games played by an offensive lineman in franchise history.
- ► Has started 127 of the last 134 games since returning from a serious pelvic injury that ended his 2002 season.

#### **2 MASON CROSBY**

- ► His 509 career points (2006-2010) ranked No. 2 in NFL history for the most points scored by a player in his first four seasons, trailing only New England K Stephen Gostkowski (513, 2006-09).
- ► Holds the NFL record for most points scored by a player in his first three seasons (397), breaking the mark held by Gostkowski (388, 2006-08).
- ➤ Set a franchise record with a 56-yard field goal in Week 1 at Philadelphia, eclipsing the mark of 54 previously held by three kickers (Chris Jacke, Ryan Longwell and Dave Rayner). Matched that mark with a 56-yarder at Atlanta in Week 5.
- ► For his career, has hit 77-of-85 field goals (90.6 percent) from 39 yards and closer.
- ► Has hit 26-of-37 field goals (70.3 percent) from 40-49 yards.
- ► Has hit 10-of-21 field goals (47.6 percent) from 50-plus yards.
- ► Ranks No. 5 in team annals with 562 career points, having surpassed Jim Taylor (546) at Atlanta in Week 5.
- ► Has made 17 straight field goals, which is tied with Chris Jacke (1993) for the franchise record.

#### **80 DONALD DRIVER**

- ► Has 9,716 career receiving yards, which ranks No. 1 on the franchise's all-time list. Surpassed James Lofton (9,656) at Carolina in Week 2.
- ► Surpassed Sterling Sharpe (595) in 2009 to become the franchise's alltime leader in receptions. Driver now has 710 career catches.
- ► Had a reception in 133 consecutive games, besting the franchise's previous long streak of Sharpe's 103 (1988-94), before not catching a pass in Week 7 last season against Minnesota.
- ► In 2010, had 50-plus receptions for the ninth time, extending his franchise record. Lofton and Sharpe each had seven seasons with 50-plus catches.
- ►Is the all-time leading receiver at Lambeau Field, with 4,687 career receiving yards at the stadium.
- ► Also is Lambeau Field's all-time leader in receptions with 343.
- ► Topped the 1,000-yard receiving mark for a seventh overall season and sixth consecutive in 2009, extending his own team record in each category.
- ► Ranks No. 2 in team annals with 24 TD catches at Lambeau Field, trailing only WR Antonio Freeman (36) in the stadium's history.
- ► Has 22 career 100-yard receiving games, No. 4 in team history. Needs two more games to equal No. 3 Don Hutson (24) on the all-time list.
- ► With 55 career TD receptions, joins Hutson (99), Sharpe (65), Freeman (57) and Max McGee (50) as the only Packers with 50 career TD catches.
- ► Ranks No. 2 all-time in yards from scrimmage with 9,933, moving past James Lofton (9,901) in Week 4 vs. Denver.

#### **50 A.J. HAWK**

- ► Has played in all 86 games in his career, including 83 starts, and has posted 26 double-digit tackle games.
- ▶ Posted a career-high three interceptions in 2010, a total that also was tied for No. 1 among NFL LBs.
- ►In 2009, was one of only 10 NFL linebackers to record at least 85 tackles, two interceptions and a sack.
- ► Has led the team in tackles three times during his career (2006, 2008, 2010).

#### **85 GREG JENNINGS**

- ► With 12 TD receptions in 2010, joined Sterling Sharpe, Antonio Freeman and Billy Howton as the only Packers to post 12-plus TD catches in two seasons
- ▶ By eclipsing the 1,000-yard receiving mark last season, became the fifth player in team history to post three straight 1,000-yard receiving seasons, joining Lofton, Sharpe, Freeman and Driver.
- ► His four career catches of 80-plus yards are a franchise record.
- ► His 29 catches of 40-plus yards since 2007 lead all NFL players.
- ► Had 103 receiving yards in Week 4 vs. Denver for his 21st career 100yard game, which moved him into sole possession of the No. 5 spot in team history for most career 100-yard games.
- ▶In Week 16 last season against the Giants, surpassed 5,000 career receiving yards in his 74th career game, making him the fourth fastest to 5,000 yards receiving in team annals.
- ► Ranks No. 8 in team history with 5,752 career receiving yards.
- ► Ranks No. 7 in franchise annals with 357 career catches. Surpassed Ahman Green (350) at Atlanta in Week 5.
- ► Is No. 7 in team history with 44 TD catches. Surpassed Billy Howton (43) at Atlanta in Week 5.

#### **52 CLAY MATTHEWS**

- ► His 17 sacks in his first 20 games were the most by an NFL player to start his career, eclipsing the mark of 16.5 set by Leslie O'Neal (1986, 1988) and John Abraham (2000-01).
- ▶ Is the first NFL player since sacks became an official stat in 1982 to post a double-digit sack total and a defensive TD in each of his first two seasons in the league.
- ▶ First player in franchise annals to post 10-plus sacks in each of his first two years in the NFL.
- ► Ranks No. 13 in team history with 24.5 career sacks. Needs a half-sack to surpass No. 12 Sean Jones (24.5) and 1.5 sacks to surpass No. 11 Robert Brown (25.5).
- ► Became first player in team history since sacks became an official league statistic in 1982 to post back-to-back

  Program and Score Cord Today Cord.

three-sack games (Weeks 1-2, 2010).

► Is tied for No. 6 in the NFL with 25.5 sacks since 2009.

► Set franchise rookie record with 10 sacks in 2009.



Two years after he co-founded the Packers with Curly Lambeau, George Calhoun began writing a piece called The Dope Sheet, which served as the official press release and game program from 1921-24.

# **STREAKS & MILESTONES**

#### **12 AARON RODGERS**

- ▶ Ranks No. 1 in NFL history with a 101.2 career passer rating.
- ► With a 101.2 rating last season, became the first quarterback in team history to post back-to-back 100-plus passer rating seasons.
- ► Became the first player in NFL history to post 4,000 yards passing in each of his first two seasons as a starter (2008-09).
- Surpassed the 10,000-yard mark for his career in 2010 at Washington in Week 5, becoming just the sixth QB in franchise history to top that mark.
- ▶Threw 70 TD passes in his first 40 career starts, a franchise record.
- ► Finished the '09 season with 4,434 passing yards, No. 2 on the franchise's single-season list behind Lynn Dickey (4,458, 1983).
- ►His passer rating of 103.2 in 2009 was the second-best single-season mark in franchise history, behind Bart Starr's 105.0 in 1966 (min. 200 attempts).
- ►In 2009, became first QB in NFL history to throw 30 or more TDs, seven or fewer INTs, and rush for five TDs in the same season.
- ► Joined Steve Young (San Francisco, 1998) as the only quarterbacks in NFL history to throw for 4,000 yards and 30 TDs and rush for 300 yards and five TDs in the same season.
- ►Has 19 career 300-yard games, 18 three-TD games and 29 zero-INT games.
- ▶Is the only QB in team history with two 400-yard passing games.
- ►In 53 career starts, has eclipsed a 100.0-plus passer rating 31 times. Set an NFL record for quarterbacks whose careers started since 1970 with 28 games with a 100-plus passer rating in his first 50 starts.
- ► His 155.4 passer rating at Cleveland in Week 7 in 2009 was the franchise's highest single-game total (min. 20 attempts), besting Brett Favre's 154.9 rating set in Oakland on Dec. 22, 2003.
- ► Has registered a passer rating over 110.0 in four consecutive games three times in his career (Weeks 3-7, 2009; Week 9, Weeks 11-13, 2010; Weeks 1-6, 2011), one of only two quarterbacks in franchise history (Bart Starr, 1966) to accomplish the feat in a single season.
- ▶Is the only NFL QB since the 1970 merger to post four straight 110-plus rating games in three straight seasons. Is the only Packers QB to record six straight 110-plus passer rating games in a single season.
- ► Is one of four QBs in Packers history to surpass the 4,000-yard mark in a season, joining Lynn Dickey (1), Brett Favre (5) and Don Majkowski (1).
- ► Has posted four or more rushing TDs each of the past three seasons (2008-10), becoming only the second Packers QB to accomplish that feat (Tobin Rote, 1954-56), and has eclipsed 300 rushing yards in back-to-back seasons, the first since Rote in 1954-56.
- ▶ His four-TD, zero-INT game vs. the N.Y. Giants last season in Week 16 was the 10th game in which he had three-or-more touchdown passes and no interceptions. That was an NFL record for the most games of that type by a quarterback within three seasons of his first NFL start, topping Kurt Warner's mark of nine from 1999-2001.
- ► With 15 career rushing TDs, is tied for No. 2 in team history (with Bart : Starr) among QBs behind only Tobin Rote (29).

#### **38 TRAMON WILLIAMS**

- ▶Led the team with a career-high 23 passes defensed in 2010.
- Starting with his first career interception in the 2007 regular-season finale, has 16 interceptions in the last 50 games.
- ▶Posted a career-high six interceptions in 2010, topping his previous career best of five in 2008.
- ► Is the only non-drafted free agent in the NFL to post four or more interceptions each of the past three seasons (2008-10).

## **21 CHARLES WOODSON**

- ►His 10 defensive touchdowns with Green Bay (nine interceptions, one fumble recovery) are a team record.
- ► With nine interception returns for scores, ranks No. 1 on Green Bay's all-time list, eclipsing the previous mark set by Herb Adderley (seven, 1961-69).
- ► For his career, has 11 INT-return TDs, which ranks tied for No. 2 in NFL history with Darren Sharper behind only Rod Woodson (12).
- ► Ranks No. 3 in the league with 432 INT return yards since 2008, trailing only Baltimore S Ed Reed (583) and teammate Nick Collins (439).
- ► His five forced fumbles this season were a career high and the most by a Packer since LB/DE Keith McKenzie posted five in 1999.
- ▶In 2009, established career highs in interceptions (9, tied league lead), and interception returns for TDs (3, tied league lead and team record), and matched a then career high with four forced fumbles.
- ► Has 50 career interceptions, 33 in 84 games since coming to Green Bay in 2006. Woodson had 17 interceptions in 106 games with Oakland.
- ► Woodson's 21 interceptions since 2008 rank tied for No. 2 (with Philadelphia CB Asante Samuel), trailing only Reed's 22.
- ▶ Became the fourth player in NFL history since sacks became an official statistic in 1982 to record at least nine interceptions and two sacks in a single season. Is the only player in NFL history to post at least seven interceptions and two sacks in back-to-back seasons.
- ►In 2009, became the first NFC player to win the conference's Defensive Player of the Month award multiple times in one season (Sept., Nov., Dec.).
- ►With nine interceptions in 2009, became only the second player in franchise history to post at least seven interceptions in three different seasons (Bobby Dillon, 1953-57).
- ►With two interceptions against Carolina in Week 2, recorded the sixth multi-interception game of his career. Five of those games have come with Green Bay.
- ▶ Became the first NFL player since sacks became an official statistic in 1982 to record two interceptions, an interception for a touchdown, a sack and a fumble recovery in the same game when he posted all of those statistics at Detroit on Thanksgiving in 2009.

# PRONUNCIATION GUIDE

<u>PLAYERS</u>
Bryan Bulagabuh-LAH-gah
Robert Francois fran-swah
Brett Goode GEWD
John Kuhn KOON
Tim Masthay MAS-tay
Ryan Pickett
Andrew Quarless
B.J. RajiRAH-jee
Derek Sherrod sher-ROD
Josh Sitton SITT-en

Vic So'oto	so-OH-toe
Tramon Williams	truh-MAHN

# COACHES

James Campen .	 KAMP-en
Tom Clements	 KLEMM-ints
Jerry Fontenot	 FON-tin-oh
Ben McAdoo	 MACK-ah-doo
Shawn Slocum	 SLOW-kumm
Mike Trgovac	 TER-guh-vac

## PACKERS PROJECTED STARTERS - OFFENSE

# WR Greg Jennings, 5-11, 198, 6th Year, Western Michigan

- ► Ranks No. 6 in the NFL with 540 receiving yards and No. 7 in the league with 35 catches this season.
- ▶ One of just five receivers in team history to post three consecutive 1,000-yard seasons and one of only four to catch 12 touchdown passes in two different years.
- ► Ranks in the top 10 in franchise history in receiving yards (8th, 5,752), receptions (7th, 357) and touchdown catches (7th, 44).
- ► Leads the NFL with 29 catches of 40-plus yards over the past four-plus seasons and leads the league with 55 receptions of 25-plus yards since 2007.

#### LT Marshall Newhouse, 6-4, 319, 2nd Year, Texas Christian

- ► Has started each of the last three games, opening at RT in place of an injured Bryan Bulaga in Weeks 4-5 and at LT in place of an injured Chad Clifton in Week 6.
- Was a gameday inactive (healthy scratch) for the first 14 contests as a rookie in 2010 before sustaining a back injury that sent him to injured reserve.
- ► Was a three-year starter at LT at Texas Christian and earned first-team All-Mountain West honors as a senior.
- ► Part of a Horned Frogs offense that ranked in the top 10 nationally in scoring (38.3), total offense (456.7 yards per game), and rushing (239.5 yards per game) in 2009.

#### LG T.J. Lang, 6-4, 318, Third Year, Eastern Michigan

- ► Has started all six games at LG this season, a career high.
- Served as reserve at tackle and guard in his second season while also seeing limited action on defense as an emergency lineman in shortyardage situations.
- ▶ Played three different positions up front during his rookie campaign, starting games at both tackle spots and becoming the first Packers rookie to start consecutive games at left tackle since Chad Clifton in 2000.
- ► Began his college career as a defensive lineman, but converted to the offensive line as a sophomore and started 36 straight games (10 at RT, 26 at LT) over his final three years.

#### C Scott Wells, 6-2, 300, 8th Year, Tennessee

- ► Started all 16 contests for the second time in his career and earned All-NFC recognition from *Pro Football Weekly* in 2010.
- ► Has played in 101 games with 90 starts during his seven-plus seasons in Green Bay, with 78 starts at center the past five-plus seasons.
- ▶ Part of an offense that ranked No. 9 in the league in total yards last season, the fifth straight year the offense has ranked in the top 10.
- ► A key blocker in Ryan Grant's back-to-back 1,200-yard rushing seasons in 2008-09, helping Grant become only the third running back in team history to accomplish that feat.

#### RG Josh Sitton, 6-3, 318, 4th Year, Central Florida

- ► Was named 2010 Offensive Lineman of the Year by the NFL Alumni Association and was selected as a Pro Bowl alternate.
- ls the only Packer on either side of the ball to not miss a snap from 2009-10. Has started 38 straight regular-season games.
- ► According to STATS LLC, did not allow a sack in 2010 and has been flagged for holding only three times since 2010.
- ► Known best for his run blocking, was a key cog in Ryan Grant's careerbest 1,253-yard season in 2009, the sixth-best single-season rushing total in franchise annals.

#### RT Bryan Bulaga, 6-5, 314, 2nd Year, Iowa

- ► Has started four games at RT this season, missing Weeks 4-5 due to a knee injury.
- ➤ Started the final 12 games of 2010 and the entire postseason at right tackle after taking over for veteran Mark Tauscher (shoulder), the most regular-season starts by a Packers rookie tackle since Tauscher's 14 in 2000.
- ▶ Named to the *Pro Football Weekly*/PFWA all-rookie team.
- ► Capped his impressive rookie season by becoming the youngest player, according to STATS LLC, to ever start in the Super Bowl (21 years, 322 days) and turned in a commendable performance against Pittsburgh pass rusher LaMarr Woodley.

# TE Jermichael Finley, 6-5, 247, 4th Year, Texas

- ▶ Is tied for No. 6 in the NFL among tight ends with 321 receiving yards and is tied for No. 4 with three TD catches this season.
- ► In 2010, led the team in receiving yards (301) and per-catch average (14.3) through four games before going down for the season with a knee injury on the second offensive snap at Washington in Week 5.
- ► In breakout 2009 campaign, posted second-most catches in a single season by a Green Bay tight end (55) and fifth-most yards (676), despite missing three games with a knee injury.
- ► Finished '09 with Green Bay playoff-record 159 receiving yards in NFC Wild Card loss at Arizona, the second-most productive game by a tight end in NFL postseason history behind San Diego's Kellen Winslow (166 yards, Jan. 2, 1982, vs. Miami).

#### WR Donald Driver, 6-0, 194, 13th Year, Alcorn State

- ▶ Ranks first on the franchise's all-time list for receptions with 710 and receiving yards (9.716).
- ► Has caught 50 or more passes in a season a franchise-best nine times, topping Lofton and Sterling Sharpe (seven each).
- ► Extended two team records in 2009 with his seventh 1,000-yard season and sixth straight. Indianapolis' Reggie Wayne was the only other player in the league to have a 1,000-yard season each of those six years (2004-09).
- ► Was credited with his fourth career Pro Bowl selection in 2010 since he would have been named to the all-star squad as an injury replacement for DeSean Jackson had the Packers not been preparing for Super Bowl XLV.

#### QB Aaron Rodgers, 6-2, 225, 7th Year, California

- ▶ Leads the NFL this season in passer rating (122.5), completion percentage (70.2), TD passes (17), yards per attempt (9.76), and ranks third in passing yards (2,031).
- ► His career passer rating of 101.2 ranks No. 1 in NFL history (min. 1,500 attempts).
- ► In 53 regular-season starts, has posted 19 games with 300-plus passing yards, 29 without an interception and 31 with a 100-plus passer rating.
- ► Posted 12,394 passing yards from 2008-10, which ranked No. 2 in league history behind only Kurt Warner (12,612, 1999-2001) for the most passing yards by a QB in his first three seasons as a starter.
- ► Became the first quarterback in NFL history to throw for more than 4,000 yards in each of his first two seasons (2008-09) as a starter.

#### RB Ryan Grant, 6-1, 222, 5th Year, Notre Dame

- ▶ Ranks No. 2 on the team with 200 yards on 48 carries (4.2 avg.), having been sidelined with a kidney injury in Week 4. Is returning from a season-ending ankle injury suffered in the 2010 season opener at Philadelphia, which ended a streak of 48 consecutive games played (51 including playoffs).
- ▶ Topped 1,200 rushing yards in both 2008 and 2009, only the third back in team history to do so in consecutive years (Ahman Green, 2001-03; Jim Taylor, 1961-62) and one of only four backs in the NFL to do so those years (Adrian Peterson, Thomas Jones, Chris Johnson).
- ➤ Surpassed 3,000 yards rushing in just 41 games with the Packers, the third fastest to do so in team history (Green, 37; John Brockington, 40), despite only rushing six times for 27 yards in his first five games with Green Bay.

#### FB John Kuhn, 6-0, 250, 6th Year, Shippensburg

- ► Has played in 68 of 70 games (75 of 77 including playoffs) during his four-plus seasons in Green Bay.
- Set or matched his career high in every offensive category in 2010.
- ▶ Only player on the team to have a rushing and receiving touchdown each of the past three seasons, and is the first Packer to achieve that feat since RB Ahman Green (2002-04).
- ► Has converted 12-of-14 opportunities (85.7 percent) on third-and-1 or fourth-and-1 since 2010.



# PACKERS PROJECTED STARTERS - DEFENSE

#### LDE Ryan Pickett, 6-2, 340, 11th Year, Ohio State

- ► Has played in 154 of a possible 166 regular-season games during his career, missing just seven contests due to injury.
- ► Leads the defensive line with 20 tackles (seven solo) this season.
- ▶ Unselfishly made the transition to left defensive end after serving as the starting nose tackle in 2009, the first year of defensive coordinator Dom Capers' 3-4 scheme. Played in 14 games with 12 starts last season, finishing with 53 tackles (27 solo), a sack, a fumble recovery and a pass defensed.
- ► Key component of Packers' No. 1-ranked rushing defense in 2009 (franchise-record 83.3 yards allowed per game), the first time in team history that Green Bay led the league in that category.

#### NT B.J. Raji, 6-2, 337, 3rd Year, Boston College

- ▶ Led all NFL nose tackles with 6½ sacks in 2010, the third most recorded by a nose tackle since 1990 (according to STATS LLC).
- ► Was the only Green Bay defensive lineman to open every game in 2010, with his career-high 66 tackles (36 solo) pacing the line. Has started 21 straight regular-season games.
- ► Selected as a Pro Bowl alternate in 2010 and was named to USA Today's All-Joe Team, which honors unheralded players in the league.
- ► Added 12 tackles, a sack, two passes defensed and an interception in the postseason, highlighted by an 18-yard INT return for a score at Chicago in the NFC Championship Game that put Green Bay up 21-7 in the eventual 21-14 victory.

#### RDE Jarius Wynn, 6-3, 285, 3rd Year, Georgia

- ► Is tied for the team lead with a career-high three sacks this season, including a career-best two at Chicago in Week 3. Ranks No. 3 among Green Bay defensive linemen with 18 tackles (12 solo) on the season.
- Saw action primarily as a down lineman in nickel in his first two seasons, but has stepped into a more significant role due to the injury of second-year DE Mike Neal.
- ► Was waived by the team in the final roster cutdown in 2010, but was re-signed by the club heading into Week 2 after DE Justin Harrell was lost for the season due to a knee injury.

#### LOLB Clay Matthews, 6-3, 255, 3rd Year, Southen California

- ► Became the first Packer since RB John Brockington (1971-72) to earn Pro Bowl recognition in each of his first two seasons in the NFL.
- Named first-team All-Pro by The Associated Press in 2010, the first Green Bay LB to earn that honor since Tim Harris in 1989. Finished second to Pittsburgh safety Troy Polamalu in the AP's Defensive Player of the Year voting.
- ► Is the only Packer (since 1982) to record a double-digit sack total in each of his first two seasons in the league.
- ► Was named NFL Defensive MVP by *Pro Football Weekly*, and also earned NFL Defensive Player of the Year recognition from *Sporting News* and NFC Defensive Player of the Year honors from the Committee of 101 in 2010.

#### BLB A.J. Hawk, 6-1, 247, 6th Year, Ohio State

- Has either led the team or finished second in tackles in each of his five seasons.
- ► Hasn't missed a game in his career, playing in all 86 contests with 83 starts. The only two non-starts came in both Minnesota games in '09 and the season opener in 2010 at Philadelphia when Packers opened in nickel defense.
- ► Tied for No. 1 among NFL linebackers in 2010 with a career-high three interceptions, and is tied for No. 1 with five interceptions over the past two seasons. Earned first career Pro Bowl selection in 2010.
- ► Has posted 664 tackles (469 solo), 10½ sacks, eight interceptions, 32 passes defensed, two forced fumbles and four fumble recoveries during his career.

#### MLB Desmond Bishop, 6-2, 238, 5th Year, California

► Leads the team with 72 tackles (58 solo) and is tied for the team lead with three sacks, which already matches his career high. Posted a career-high 20 tackles (15 solo) vs. St. Louis on Sunday, the most by a

- Packer since Hawk registered 20 at Seattle (Nov. 27, 2006).
- ► Has posted a double-digit tackle total in 10 of his last 18 starts.
- ► Started the final 12 games of the season in 2010 and finished second on the team with 121 tackles (82 solo), three sacks and an interception, all career highs.
- ▶ Led the linebackers with a career-high 10 passes defensed in 2010, the most by a Green Bay LB since John Anderson registered 15 in 1981.

#### ROLB Erik Walden, 6-2, 250, 4th Year, Middle Tennessee St.

- ► Is No. 3 among Packers linebackers with 29 tackles (16 solo) on the season.
- ► Signed by the Packers as a free agent on Oct. 27, 2010, went on to appear in nine games with two starts along with another three starts in the postseason.
- ► Earned NFC Defensive Player of the Week honors for his Week 17 performance vs. Chicago when he recorded a career-high three sacks and a career-best 16 tackles.
- Originally a sixth-round draft choice by the Dallas Cowboys in 2008, he played in a total of 28 games for Kansas City and Miami from 2008-10.

#### LCB Charles Woodson, 6-1, 202, 14th Year, Michigan

- ▶ Is tied for No. 2 in the NFL with three interceptions this season.
- ► In 2010, earned third straight and seventh career Pro Bowl bid, won first Super Bowl in his 13 seasons in the NFL.
- ► Is fied for No. 2 in NFL history (with Darren Sharper) with 11 INT returns for TDs, trailing only Rod Woodson (12).
- ► Named NFL Defensive Player of the Year by *The Associated Press* in 2009, becoming only the second Packer to win the award (DE Reggie White, 1998) and the oldest defensive back to earn the honor.
- ► In '09, posted a career-high nine interceptions, and earned NFC Defensive Player of the Month honors three times. Became first defensive player in the NFL to win a monthly award three times in the same season.

#### RCB Tramon Williams, 5-11, 191, 5th Year, Louisiana Tech

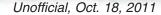
- ► Ranked No. 1 in the NFL with a combined nine interceptions (six in regular season, three in postseason) in 2010.
- ▶ Posted career highs in tackles (63), interceptions (six) and passes defensed (23) on his way to being selected to the Pro Bowl in 2010 as an injury replacement.
- ► With three interceptions during the 2010 playoffs, tied Joe Laws (1944) and Craig Newsome (1996) for the franchise single-postseason record.
- ► In Week 5 at Washington last season, he became the first player in franchise history to post a 50-yard punt return (52 yards) and a 60-yard INT return (64 yards) in the same game.

#### SS Charlie Peprah, 5-11, 203, 6th Year, Alabama

- ► Has posted four interceptions over the past 10 regular-season games, the most on the team over that span.
- ► Stepped into the starting SS spot in 2010 following rookie Morgan Burnett's season-ending knee injury in Week 4 and posted career highs in every major statistical category.
- ► Appeared in 14 games with 11 starts last season and registered 64 tackles (50 solo), two interceptions and seven passes defensed.
- ▶ Played in 37 games for the Packers from 2006-08, primarily on special teams and returned to Green Bay in 2010 after spending the second half of the 2009 season with Atlanta.

# FS Morgan Burnett, 6-1, 209, 2nd Year, Georgia Tech

- ► Is tied for No. 2 in the NFL with three interceptions. Became the first Packer to post four interceptions in his first seven games since S Chuck Cecil (1988). Is tied for No. 2 on the team with five passes defensed.
- ▶ Ranks No. 2 on the team with 49 tackles (35 solo) and is the only player on the team to record a sack, an interception, a fumble recovery and a forced fumble this season.
- ► In 2010, became only the second Packers rookie to open the season as a starter at safety since Cecil in 1988, joining teammate and three-time Pro Bowl selection Nick Collins (2005).
- ► Started the first four games of the season at SS before sustaining a season-ending knee injury vs. Detroit in Week 4.



# **OFFENSE**

WR: LT: LG: C: RG: RT:	85 74 70 63 71 75	Greg Jennings Marshall Newhouse T.J. Lang Scott Wells Josh Sitton Bryan Bulaga	89 <u>78</u> 62 62 <u>73</u> <u>78</u>	James Jones <u>Derek Sherrod</u> Evan Dietrich-Smith  Evan Dietrich-Smith <u>Ray Dominguez</u> <u>Derek Sherrod</u>	<u>18</u> 76	Randall Cobb Chad Clifton
TE:	88	Jermichael Finley	81	Andrew Quarless	83	Tom Crabtree
	00	oormonaor rimoy	<u>84</u>	D.J. Williams	<u>82</u>	Ryan Taylor
WR:	80	Donald Driver	87	Jordy Nelson	_	
QB:	12	Aaron Rodgers	10	Matt Flynn		
RB:	25	Ryan Grant	44	James Starks	<u>20</u>	Alex Green
FB:	30	John Kuhn				
				<u>DEFENSE</u>		
LDE:	79	Ryan Pickett	98	C.J. Wilson		
NT:	90	B.J. Raji	95	Howard Green		
RDE:	94	Jarius Wynn	96	Mike Neal		
LOLB:	52	Clay Matthews	59	Brad Jones	<u>97</u>	Vic So'oto
BLB:	50	A.J. Hawk	49	Robert Francois		
MLB:	55	Desmond Bishop	<u>51</u>	D.J. Smith		
ROLB:		Erik Walden	58	Frank Zombo	<u>57</u>	<u>Jamari Lattimore</u>
LCB:	21	Charles Woodson	22	Pat Lee	24	Jarrett Bush
RCB:	38	Tramon Williams	37	Sam Shields	<u>31</u>	<u>Davon House</u>
SS:	26	Charlie Peprah	<u>43</u>	M.D. Jennings		
FS:	42	Morgan Burnett	<u>43</u>	M.D. Jennings		
			<u>s</u>	PECIAL TEAMS		
K:	2	Mason Crosby	8	Tim Masthay		
P:	8	Tim Masthay	2	Mason Crosby		
H:	8	Tim Masthay	<u>18</u>	Randall Cobb		
PR:	<u>18</u>	Randall Cobb	87	Jordy Nelson	38	Tramon Williams
KR:	<u>18</u>	Randall Cobb	<u>20</u>	Alex Green	87	Jordy Nelson
					22	Pat Lee
PC:	61	Brett Goode	62	Evan Dietrich-Smith		
KC:	61	Brett Goode	62	Evan Dietrich-Smith		

## Rookies and first-year players are underlined ##

## **COACH LOCATIONS**

- ► Coaches' Box: Dom Capers (defensive coordinator), Joel Hilgenberg (offensive quality control), Scott McCurley (defensive quality control), Joe Philbin (offensive coordinator), John Rushing (asst. wide receivers/special teams) and Joe Whitt Jr. (secondary cornerbacks).
- ▶ Sideline: Edgar Bennett (wide receivers), James Campen (offensive line), Tom Clements (quarterbacks), Mike Eayrs (research and development), Jerry Fontenot (running backs), Kevin Greene (outside linebackers), Ben McAdoo (tight ends), Chad Morton (special teams assistant), Winston Moss (inside linebackers/asst. head coach), Darren Perry (secondary safeties), Shawn Slocum (special teams coordinator) and Mike Trgovac (defensive line).



# HOW THE PACKERS WERE BUILT

Year	Record	Draft (33)	Trades (1)	Free Agents (16)
1999	8-8-0	WR Donald Driver D7b		
2000	9-7-0	T Chad Clifton D2		
2001	12-4-0			
2002	12-4-0			
2003	10-6-0			
2004	10-6-0	C Scott Wells D7 (FA-04)		
2005	4-12-0	QB Aaron Rodgers D1		
2006	8-8-0	LB A.J. Hawk D1		DE Ryan Pickett (UFA)
		WR Greg Jennings D2b		CB Tramon Williams
				CB Charles Woodson (UFA)
2007	13-3-0	WR James Jones D3a	RB Ryan Grant (NYG)	
		LB Desmond Bishop D6b		
		K Mason Crosby D6c		
2008	6-10-0	WR Jordy Nelson D2a		LS Brett Goode
		CB Pat Lee D2c		
		TE Jermichael Finley D3		
		G Josh Sitton D4b		
		QB Matt Flynn D7a		
2009	11-5-0	NT B.J. Raji D1a		LB Robert Francois
		LB Clay Matthews D1b		
		G T.J. Lang D4		
		DE Jarius Wynn D6a (FA-10)		
		LB Brad Jones D7		
2010	10-6-0	T Bryan Bulaga D1		TE Tom Crabtree
		DE Mike Neal D2		C/G Evan Dietrich-Smith
		S Morgan Burnett D3		P Tim Masthay
		TE Andrew Quarless D5a		S Charlie Peprah
		T Marshall Newhouse D5b		CB Sam Shields
		RB James Starks D6		LB Erik Walden
		DE C.J. Wilson D7		LB Frank Zombo
2011	6-0-0	T/G Derek Sherrod D1		G/T Ray Dominguez
		WR Randall Cobb D2		S M.D. Jennings
		RB Alex Green D3		LB Jamari Lattimore
		CB Davon House D4		LB Vic So'oto
		TE D.J. Williams D5		
		LB D.J. Smith D6b		
		TE Ryan Taylor D7a		

Waivers (3): CB/S Jarrett Bush (from Carolina), 2006; FB John Kuhn (from Pittsburgh), 2007; NT Howard Green (from N.Y. Jets), 2010.

# **2011 REGULAR-SEASON STATISTICS**

	Packers	Opponent
TOTAL FIRST DOWNS	129	123
RUSHING	40	31
PASSING	84	86
PENALTY	5	6
3RD DOWN: MADE/ATT	40/78	30/74
3RD DOWN PCT	51.3	40.5
4TH DOWN: MADE/ATT	1/3	2/8
4TH DOWN PCT	33.3	25.0
POSSESSION AVG	32:13	27:47
TOTAL NET YARDS	2542	2302
AVG. PER GAME	423.7	383.7
TOTAL PLAYS	378	379
AVG. PER PLAY	6.7	6.1
NET YARDS RUSHING	591	504
AVG. PER GAME	98.5	84.0
TOTAL RUSHES	157	124
NET YARDS PASSING	1951	1798
AVG. PER GAME	325.2	299.7
SACKED/YARDS LOST	12/80	15/116
GROSS YARDS	2031	1914
ATT./COMPLETIONS	209/146	240/149
COMPLETION PCT	69.9	62.1
HAD INTERCEPTED	4	11
PUNTS/AVERAGE	21/41.5	23/40.0
NET PUNTING AVG	21/30.4	23/36.7
PENALTIES/YARDS	32/238	34/248
FUMBLES/BALL LOST	4/3	8/3
TOUCHDOWNS	24	13
RUSHING	5	2
PASSING	17	10
RETURNS	2	1

SCORE BY PERIODS PACKERS OPPONENTS			<b>Q1</b> 45 27	<b>Q2</b> 65 47	<b>Q3</b> 49 10	<b>Q4</b> 38 30	<b>OT</b> 0 0	<b>PTS</b> 197 114		
SCORING	TD	-Ru	-Pa	-Rt	K-PAT	FG	s	PTS		
Mason Crosby	0	0	0	0	23/23	10/10	0	53		
Greg Jennings	4	0	4	0			0	24		
Jordy Nelson	4	0	4	0			0	24		
Jermichael Finley	3	0	3	0			0	18		
James Jones	3	0	3	0			0	18		
Randall Cobb	2	0	1	1			0	12		
Donald Driver	2	0	2	0			0	12		
John Kuhn	2	2	0	0			0	12		
Aaron Rodgers	2	2	0	0			0	12		
James Starks	1	1	0	0			0	6		
Charles Woodson	1	0	0	1			0	6		
PACKERS	24	5	17	2	23/23	10/10	0	197		
OPPONENTS	13	2	10	1	12/12	8/9	0	114		
2-Pt Conversions: Packers 0-1, Opponents 0-1										

SACKS: Desmond Bishop 3, Jarius Wynn 3, Clay Matthews 2, Jarrett Bush 1.5, A.J. Hawk 1.5, Morgan Burnett 1, B.J. Raji 1, Erik Walden 1, Charles Woodson 1, PACKERS 15, OPPONENTS 12

RUSHING	No	Yds	Avg	Long	TD
James Starks	70	299	4.3	40	1
Ryan Grant	48	200	4.2	14	0
Aaron Rodgers	27	67	2.5	11t	2
Alex Green	3	11	3.7	8	0
John Kuhn	6	10	1.7	4	2
Randall Cobb	1	6	6.0	6	0
Matt Flynn	2	-2	-1.0	-1	0
PACKERS	157	591	3.8	40	5
OPPONENTS	124	504	4.1	28	2

RECEIVING		No	Yds	Avg	Long	TD
: Greg Jennings		35	530	15.1	49t	4
Jermichael Finley		23	321	14.0	39	3
Jordy Nelson		20	413	20.7	93t	4
James Jones		15	263	17.5	70t	3
James Starks		15	113	7.5	16	0
Donald Driver		12	101	8.4	16	2
Randall Cobb		9	174	19.3	61	1
Ryan Grant		7	52	7.4	15	0
John Kuhn		6	32	5.3	7	0
Tom Crabtree		2	19	9.5	15	0
D.J. Williams		1	7	7.0	7	0
: Alex Green		1	6	6.0	6	0
PACKERS		146	2031	13.9	93t	17
OPPONENTS		149	1914	12.8	62	10
:						
: INTERCEPTIONS		No	Yds	Avq	Long	TD
Charles Woodson		3	36	12.0	30t	1
Morgan Burnett		3	0	0.0	0	0
Sam Shields		2	60	30.0	60	0
Charlie Peprah		2	10	5.0	8	0
Jarrett Bush		1	35	35.0	35	Ō
PACKERS		11	141	12.8	60	1
OPPONENTS		4	17	4.3	18	0
		-				
	lo Yds				In 20 LG	Blk
	21 871			_	4 67	0
	21 871				4 67	0
OPPONENTS 2	23 920	40.0	36.7	' 1	5 53	0
PUNT RETURNS	Ret	FC	Yds	Avg	Long	TD
Randall Cobb	10	9	55	5.5	17	0
PACKERS	10	9	55	5.5	17	0
OPPONENTS	9	4	192	21.3	72t	1
KICKOFF RETURNS		No	Yds	Avg	Long	TD
Randall Cobb		10	325	32.5	108t	1
Tom Crabtree		1	11	11.0	11	0
Donald Driver		1	5	5.0	5	0
PACKERS		12	341	28.4	108t	1
OPPONENTS		19	468	24.6	57	0
FIELD GOALS	1-19	20-	20	30-39	40.40	E0.
	1-19		2 <b>9</b>  /1	30-39 7/7	<b>40-49</b> 0/0	<b>50+</b> 1/1
Mason Crosby	1/1 1/1	-	/1	7/7	0/0 <b>0/0</b>	1/1 1/1
OPPONENTS	0/0	4	1/4	4/4	0/1	0/0
: : Crosby: ( ) (37G, 19G, 34G) (37G, 280	G) ( ) (32G	, 35G, 50	6G, 30G	i) (32G)		

Crosby: ( ) (37G, 19G, 34G) (37G, 28G) ( ) (32G, 35G, 56G, 30G) (32G Opponents: (30G, 38G) (20G, 33G, 21G) (25G) (27G) ( ) (47N, 36G)

<u>PASSING</u>	Att	Cmp	Yds	Cmp%	Yds/Att	TD	TD%	Int	Int%	Long	Sack/Lost	Rating
Aaron Rodgers	208	146	2031	70.2	9.76	17	8.2	3	1.4	93t	12/80	122.5
Matt Flynn	1	0	0	0.0	0.0	0	0.0	1	100.0	-	0/0	0.0
PACKERS	209	146	2031	69.9	9.72	17	8.1	4	1.9	93t	12/80	119.9
OPPONENTS	240	149	1914	62.1	7.98	10	4.2	11	4.6	62	15/116	81.8



# **2011** REGULAR-SEASON DEFENSIVE STATISTICS

Official totals - based on coaches' film review, through Oct. 16 vs. St. Louis

	Total			Sacks/	Int/	Fum	For	Pass
<u>Player</u>	<b>Tackles</b>	Solo	<u>Asst</u>	<u>Yards</u>	<b>Yards</b>	Rec	<u>Fum</u>	<u>Def</u>
Desmond Bishop	. 72	58	14	3.0/32.0	0/0	0	1	0
Morgan Burnett	. 49	35	14	1.0/3.0	3/0	1	2	5
A.J. Hawk	. 38	25	13	1.5/14.0	0/0	0	0	3
Charlie Peprah	. 29	24	5	0.0/0.0	2/10	0	0	5
Erik Walden	. 29	16	13	1.0/13.0	0/0	0	0	1
Charles Woodson	. 26	20	6	1.0/6.0	3/36	1	0	4
Clay Matthews		16	10	2.0/7.0	0/0	0	0	4
Tramon Williams		18	3	0.0/0.0	0/0	1	0	7
Ryan Pickett		7	13	0.0/0.0	0/0	0	0	0
B.J. Raji		10	9	1.0/12.0	0/0	0	0	2
Sam Shields	. 18	16	2	0.0/0.0	2/60	0	1	7
Jarius Wynn	. 18	12	6	3.0/16.0	0/0	0	0	0
Jarrett Bush	. 12	11	1	1.5/13.0	1/35	0	0	4
C.J. Wilson		6	5	0.0/0.0	0/0	0	0	0
Nick Collins		9	1	0.0/0.0	0/0	0	1	1
Howard Green		2	4	0.0/0.0	0/0	0	0	0
Frank Zombo	. 5	4	1	0.0/0.0	0/0	0	0	0
Brad Jones	. 2	0	2	0.0/0.0	0/0	0	0	0
Totals	411	289	122	15 0/116 0	11/141	3	5	43

# **SPECIAL TEAMS**

Player	TT	FR	FF
Brad Jones	5	0	0
D.J. Smith	5	0	0
Charlie Peprah	4	0	0
Sam Shields	4	0	0
Ryan Taylor	4	0	0
Nick Collins	3	0	0
Robert Francois	3	0	0
Jamari Lattimore	3	0	0
Pat Lee	3	0	0
Tom Crabtree	2	0	0
Morgan Burnett	1	0	0
Mason Crosby	1	0	0
M.D. Jennings	1	0	0
John Kuhn	1	0	0
Tim Masthay	1	0	0
D.J. Williams	1	0	0
Totals	42	0	0

# **DEFENSIVE SCORING**

		Int	Fum	
<u>Player</u>	TD	Ret	Ret	<b>Safeties</b>
Charles Woodson	1	1	0	0
Totals	1	1	0	0

## Defensive touchdowns (1):

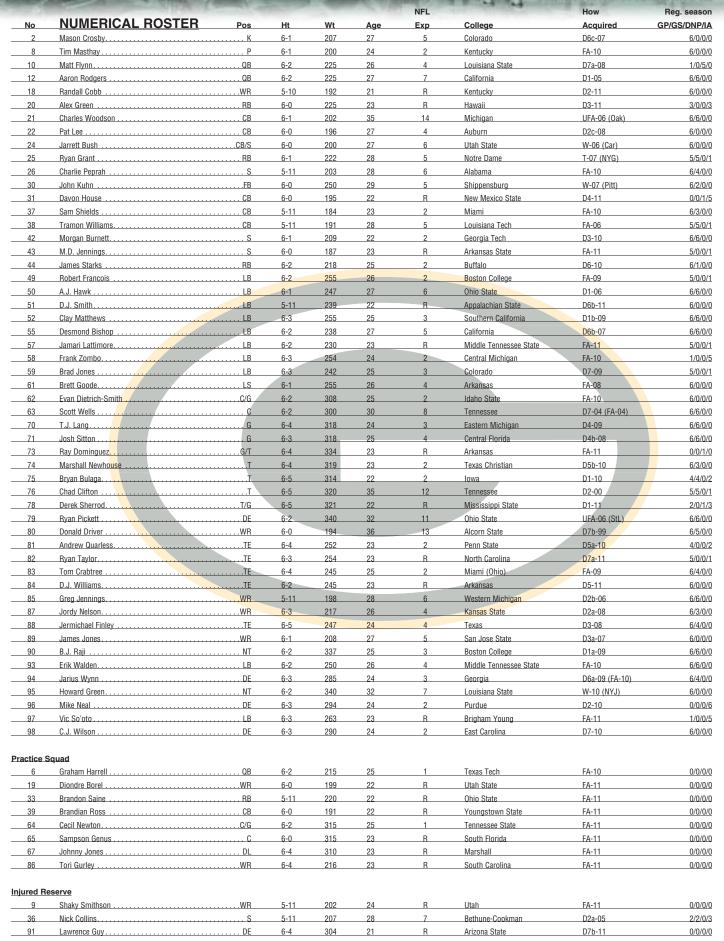
Woodson — 30-yard interception return vs. Denver (10/2)

# **MISCELLANEOUS TACKLES**

Player	<b>Tackles</b>
Tom Crabtree	 . 1
Greg Jennings	 . 1
T.J. Lang	
Jordy Nelson	
Derek Sherrod	
Totals	5

# THE DOPE SHEET (17/17

	ALDUADETICAL DOCTED	_				NFL		
No	ALPHABETICAL ROSTER		Ht	Wt	Birthdate	Ехр	College	High School Hometown
55	Bishop, Desmond	. LB	6-2	238	7/24/84	5	California	Fairfield, Calif.
75	Bulaga, Bryan	T	6-5	314	3/21/89	2	lowa	Woodstock, III.
42	Burnett, Morgan	S	6-1	209	1/13/89	2	Georgia Tech	College Park, Ga.
24	Bush, Jarrett	CB/S	6-0	200	5/21/84	6	Utah State	Vacaville, Calif.
76	Clifton, Chad	T	6-5	320	6/26/76	12	Tennessee	Martin, Tenn.
18	Cobb, Randall	.WR	5-10	192	8/22/90	R	Kentucky	Alcoa, Tenn.
83	Crabtree, Tom	TE	6-4	245	11/4/85	2	Miami (Ohio)	Carroll, Ohio
2	Crosby, Mason	K	6-1	207	9/3/84	5	Colorado	Georgetown, Texas
62	Dietrich-Smith, Evan	.C/G	6-2	308	7/19/86	2	Idaho State	Salinas, Calif.
73	Dominguez, Ray	. G/T	6-4	334	7/12/88	R	Arkansas	Bainbridge, Ga.
80	Driver, Donald	.WR	6-0	194	2/2/75	13	Alcorn State	Houston, Texas
88	Finley, Jermichael	TE	6-5	247	3/26/87	4	Texas	Diboll, Texas
10	Flynn, Matt	. QB	6-2	225	6/20/85	4	Louisiana State	Tyler, Texas
49	Francois, Robert	. LB	6-2	255	5/14/85	2	Boston College	Byfield, Mass.
61	Goode, Brett	. LS	6-1	255	11/2/84	4	Arkansas	Fort Smith, Ark.
25	Grant, Ryan	. RB	6-1	222	12/9/82	5	Notre Dame	Ramsey, N.J.
20	Green, Alex	. RB	6-0	225	6/23/88	R	Hawaii	Portland, Ore.
95	Green, Howard	. NT	6-2	340	1/12/79	7	Louisiana State	Donaldsonville, La.
50	Hawk, A.J.	. LB	6-1	247	1/6/84	6	Ohio State	Centerville, Ohio
31		. CB	6-0			R		
-	House, Davon			195	7/10/89	n6	New Mexico State	Palmdale, Calif.
85	Jennings, Greg	.WR	5-11	198	9/21/83		Western Michigan	Kalamazoo, Mich.
43	Jennings, M.D.	S	6-0	187	7/25/88	R	Arkansas State	Calhoun City, Miss.
59	Jones, Brad	. LB	6-3	242	4/1/86	3	Colorado	East Lansing, Mich.
89	Jones, James	.WR	6-1	208	3/31/84	5	San Jose State	San Jose, Calif.
30	Kuhn, John	FB	6-0	250	9/9/82	6	Shippensburg	York, Pa.
70	Lang, T.J	G	6-4	318	9/20/87	3	Eastern Michigan	Birmingham, Mich.
57	Lattimore, Jamari	. LB	6-2	230	10/6/88	R	Middle Tennessee State	Hialeah, Fla.
22	Lee, Pat	. CB	6-0	196	2/20/84	4	Auburn	Miami, Fla.
8	Masthay, Tim	P	6-1	200	3/16/87	2	Kentucky	Murray, Ky.
52	Matthews, Clay	. LB	6-3	255	5/14/86	3	Southern California	Agoura Hills, Calif.
96	Neal, Mike	. DE	6-3	294	6/26/87	2	Purdue	Merrillville, Ind.
87	Nelson, Jordy	.WR	6-3	217	5/31/85	4	Kansas State	Riley, Kan.
74	Newhouse, Mar <mark>sha</mark> ll	T	6-4	319	9/29/88	2	Texas Christian	Dallas, Texas
26	Peprah, Charlie	s	5-11	203	2/24/83	6	Alabama	Plano, Texas
79	Pickett, Ryan	. DE	6-2	340	10/8/79	11	Ohio State	Zephyrhills, Fla.
81	Quarless, Andrew	TE	6-4	252	10/6/88	2	Penn State	Uniondale, N.Y.
<u>81</u> 90	Quarless, Andrew	TE . NT	6-4 6-2	252 337	10/6/88 7/11/86	2	Penn State  Boston College	Uniondale, N.Y.  Washington Township, N.J.
	Raji, B.J.			337	7/11/86		Boston College	Washington Township, N.J.
90	Raji, B.J. Rodgers, Aaron.	. NT . QB	6-2 6-2	337 225	7/11/86 12/2/83	3	Boston College California	Washington Township, N.J. Chico, Calif.
90 12 78	Raji, B.J	. NT	6-2 6-2 6-5	337 225 321	7/11/86 12/2/83 4/23/89	3 7	Boston College California Mississippi State	Washington Township, N.J. Chico, Calif. Caledonia, Miss.
90 12 78 37	Raji, B.J	. NT . QB . T/G . CB	6-2 6-2 6-5 5-11	337 225 321 184	7/11/86 12/2/83 4/23/89 12/8/87	3 7 R 2	Boston College California Mississippi State Miami	Washington Township, N.J. Chico, Calif. Caledonia, Miss. Sarasota, Fla.
90 12 78 37 71	Raji, B.J. Rodgers, Aaron. Sherrod, Derek Shields, Sam. Sitton, Josh.	. NT . QB .T/G . CB	6-2 6-2 6-5 5-11 6-3	337 225 321 184 318	7/11/86 12/2/83 4/23/89 12/8/87 6/6/86	3 7 R 2 4	Boston College California Mississippi State Miami Central Florida	Washington Township, N.J. Chico, Calif. Caledonia, Miss. Sarasota, Fla. Pensacola, Fla.
90 12 78 37 71 51	Raji, B.J. Rodgers, Aaron Sherrod, Derek Shields, Sam. Sitton, Josh. Smith, D.J.	. NT . QB . T/G . CB G	6-2 6-2 6-5 5-11 6-3 5-11	337 225 321 184 318 239	7/11/86 12/2/83 4/23/89 12/8/87 6/6/86 2/24/89	3 7 R 2 4 R	Boston College California Mississippi State Miami Central Florida Appalachian State	Washington Township, N.J. Chico, Calif. Caledonia, Miss. Sarasota, Fla. Pensacola, Fla. Charlotte, N.C.
90 12 78 37 71 51	Raji, B.J.  Rodgers, Aaron Sherrod, Derek Shields, Sam. Sitton, Josh. Smith, D.J. So'oto, Vic	. NT . QB . T/G . CB G . LB	6-2 6-2 6-5 5-11 6-3 5-11 6-3	337 225 321 184 318 239 263	7/11/86 12/2/83 4/23/89 12/8/87 6/6/86 2/24/89 1/1/87	3 7 R 2 4	Boston College California Mississippi State Miami Central Florida Appalachian State Brigham Young	Washington Township, N.J. Chico, Calif. Caledonia, Miss. Sarasota, Fla. Pensacola, Fla. Charlotte, N.C. Carlsbad, Calif.
90 12 78 37 71 51 97 44	Raji, B.J.  Rodgers, Aaron Sherrod, Derek Shields, Sam. Sitton, Josh. Smith, D.J. So'oto, Vic Starks, James	. NT . QB .T/G . CB G . LB . LB	6-2 6-2 6-5 5-11 6-3 5-11 6-3 6-2	337 225 321 184 318 239 263 218	7/11/86 12/2/83 4/23/89 12/8/87 6/6/86 2/24/89 1/1/87 2/25/86	3 7 R 2 4 R R	Boston College California Mississippi State Miami Central Florida Appalachian State Brigham Young Buffalo	Washington Township, N.J. Chico, Calif. Caledonia, Miss. Sarasota, Fla. Pensacola, Fla. Charlotte, N.C. Carlsbad, Calif. Niagara Falls, N.Y.
90 12 78 37 71 51 97 44 82	Raji, B.J. Rodgers, Aaron Sherrod, Derek Shields, Sam. Sitton, Josh. Smith, D.J. So'oto, Vic Starks, James Taylor, Ryan	. NT . QB .T/G . CB G . LB . LB . RB	6-2 6-2 6-5 5-11 6-3 5-11 6-3 6-2 6-3	337 225 321 184 318 239 263 218 254	7/11/86 12/2/83 4/23/89 12/8/87 6/6/86 2/24/89 1/1/87 2/25/86 11/16/87	3 7 R 2 4 R R R	Boston College California Mississippi State Miami Central Florida Appalachian State Brigham Young Buffalo North Carolina	Washington Township, N.J. Chico, Calif. Caledonia, Miss. Sarasota, Fla. Pensacola, Fla. Charlotte, N.C. Carlsbad, Calif. Niagara Falls, N.Y. Winston-Salem, N.C.
90 12 78 37 71 51 97 44 82 93	Raji, B.J. Rodgers, Aaron Sherrod, Derek Shields, Sam. Sitton, Josh. Smith, D.J. So'oto, Vic Starks, James Taylor, Ryan Walden, Erik	. NT . QB . T/G . CB G . LB LB RB TE LB	6-2 6-2 6-5 5-11 6-3 5-11 6-3 6-2 6-3 6-2	337 225 321 184 318 239 263 218 254 250	7/11/86 12/2/83 4/23/89 12/8/87 6/6/86 2/24/89 1/1/87 2/25/86 11/16/87 8/21/85	3 7 R 2 4 R R R 2 R	Boston College California Mississippi State Miami Central Florida Appalachian State Brigham Young Buffalo North Carolina Middle Tennessee State	Washington Township, N.J. Chico, Calif. Caledonia, Miss. Sarasota, Fla. Pensacola, Fla. Charlotte, N.C. Carlsbad, Calif. Niagara Falls, N.Y. Winston-Salem, N.C. Dublin, Ga.
90 12 78 37 71 51 97 44 82 93 63	Raji, B.J. Rodgers, Aaron Sherrod, Derek Shields, Sam. Sitton, Josh. Smith, D.J. So'oto, Vic Starks, James. Taylor, Ryan Walden, Erik Wells, Scott.	. NT . QB T/G CB G LB RB TE LB C	6-2 6-2 6-5 5-11 6-3 5-11 6-3 6-2 6-3 6-2 6-2	337 225 321 184 318 239 263 218 254 250 300	7/11/86 12/2/83 4/23/89 12/8/87 6/6/86 2/24/89 1/1/87 2/25/86 11/16/87 8/21/85	3 7 R 2 4 R R R 2 R 4	Boston College California Mississippi State Miami Central Florida Appalachian State Brigham Young Buffalo North Carolina Middle Tennessee State Tennessee	Washington Township, N.J. Chico, Calif. Caledonia, Miss. Sarasota, Fla. Pensacola, Fla. Charlotte, N.C. Carlsbad, Calif. Niagara Falls, N.Y. Winston-Salem, N.C. Dublin, Ga. Brentwood, Tenn.
90 12 78 37 71 51 97 44 82 93 63 84	Raji, B.J. Rodgers, Aaron Sherrod, Derek Shields, Sam. Sitton, Josh. Smith, D.J. So'oto, Vic Starks, James. Taylor, Ryan Walden, Erik Wells, Scott Williams, D.J.	. NT . QB T/G CB G LB LB TE LB TE LB C TE	6-2 6-2 6-5 5-11 6-3 5-11 6-3 6-2 6-3 6-2 6-2 6-2 6-2	337 225 321 184 318 239 263 218 254 250 300 245	7/11/86 12/2/83 4/23/89 12/8/87 6/6/86 2/24/89 1/1/87 2/25/86 11/16/87 8/21/85 1/7/81	3 7 R 2 4 R R R 2 R 4 8 R	Boston College California Mississippi State Miami Central Florida Appalachian State Brigham Young Buffalo North Carolina Middle Tennessee State Tennessee Arkansas	Washington Township, N.J. Chico, Calif. Caledonia, Miss. Sarasota, Fla. Pensacola, Fla. Charlotte, N.C. Carlsbad, Calif. Niagara Falls, N.Y. Winston-Salem, N.C. Dublin, Ga. Brentwood, Tenn. Little Rock, Ark.
90 12 78 37 71 51 97 44 82 93 63 84	Raji, B.J. Rodgers, Aaron Sherrod, Derek Shields, Sam. Sitton, Josh. Smith, D.J. So'oto, Vic Starks, James. Taylor, Ryan Walden, Erik Wells, Scott. Williams, D.J.	. NT . QB T/G . CB G LB LB TE . LB C TE C TE C TE CB	6-2 6-2 6-5 5-11 6-3 5-11 6-3 6-2 6-3 6-2 6-2 6-2 5-11	337 225 321 184 318 239 263 218 254 250 300 245 191	7/11/86 12/2/83 4/23/89 12/8/87 6/6/86 2/24/89 1/1/87 2/25/86 11/16/87 8/21/85 1/7/81 9/10/88 3/16/83	3 7 R 2 4 R R R 2 R 4 8 R 5	Boston College California Mississippi State Miami Central Florida Appalachian State Brigham Young Buffalo North Carolina Middle Tennessee State Tennessee Arkansas Louisiana Tech	Washington Township, N.J. Chico, Calif. Caledonia, Miss. Sarasota, Fla. Pensacola, Fla. Charlotte, N.C. Carlsbad, Calif. Niagara Falls, N.Y. Winston-Salem, N.C. Dublin, Ga. Brentwood, Tenn. Little Rock, Ark. Napoleonville, La.
90 12 78 37 71 51 97 44 82 93 63 84 38	Raji, B.J. Rodgers, Aaron Sherrod, Derek Shields, Sam Sitton, Josh. Smith, D.J. So'oto, Vic Starks, James Taylor, Ryan Walden, Erik Wells, Scott Williams, D.J. Williams, Tramon Wilson, C.J.	. NT . QB T/G . CB G LB LB TE . LB C TE CB C	6-2 6-2 6-5 5-11 6-3 5-11 6-3 6-2 6-3 6-2 6-2 6-2 5-11 6-3	337 225 321 184 318 239 263 218 254 250 300 245 191 290	7/11/86 12/2/83 4/23/89 12/8/87 6/6/86 2/24/89 1/1/87 2/25/86 11/16/87 8/21/85 1/7/81 9/10/88 3/16/83 3/30/87	3 7 R 2 4 R R R 2 R 4 8 R 5	Boston College California Mississippi State Miami Central Florida Appalachian State Brigham Young Buffalo North Carolina Middle Tennessee State Tennessee Arkansas Louisiana Tech East Carolina	Washington Township, N.J. Chico, Calif. Caledonia, Miss. Sarasota, Fla. Pensacola, Fla. Charlotte, N.C. Carlsbad, Calif. Niagara Falls, N.Y. Winston-Salem, N.C. Dublin, Ga. Brentwood, Tenn. Little Rock, Ark. Napoleonville, La. Pinetown, N.C.
90 12 78 37 71 51 97 44 82 93 63 84 38 98	Raji, B.J. Rodgers, Aaron Sherrod, Derek Shields, Sam Sitton, Josh. Smith, D.J. So'oto, Vic Starks, James. Taylor, Ryan Walden, Erik Wells, Scott Williams, D.J. Williams, Tramon Wilson, C.J. Woodson, Charles.	. NT . QB T/G CB G LB TE LB TE C TE CB C TE CB C TE CB CB CB CB CB CB CB	6-2 6-2 6-5 5-11 6-3 5-11 6-3 6-2 6-3 6-2 6-2 6-2 6-2 6-3 6-1	337 225 321 184 318 239 263 218 254 250 300 245 191 290 202	7/11/86 12/2/83 4/23/89 12/8/87 6/6/86 2/24/89 1/1/87 2/25/86 11/16/87 8/21/85 1/7/81 9/10/88 3/16/83 3/30/87	3 7 R 2 4 R R 2 R 4 8 R 5 2	Boston College California Mississippi State Miami Central Florida Appalachian State Brigham Young Buffalo North Carolina Middle Tennessee State Tennessee Arkansas Louisiana Tech East Carolina Michigan	Washington Township, N.J. Chico, Calif. Caledonia, Miss. Sarasota, Fla. Pensacola, Fla. Charlotte, N.C. Carlsbad, Calif. Niagara Falls, N.Y. Winston-Salem, N.C. Dublin, Ga. Brentwood, Tenn. Little Rock, Ark. Napoleonville, La. Pinetown, N.C. Fremont, Ohio
90 12 78 37 71 51 97 44 82 93 63 84 38 98 21	Raji, B.J. Rodgers, Aaron Sherrod, Derek Shields, Sam Sitton, Josh. Smith, D.J. So'oto, Vic Starks, James Taylor, Ryan Walden, Erik Wells, Scott Williams, D.J. Williams, Tramon Wilson, C.J. Woodson, Charles. Wynn, Jarius.	. NT QB T/G CB G LB TE LB C TE CB C TE CB C TE CB DE CB DE CB DE	6-2 6-2 6-5 5-11 6-3 5-11 6-3 6-2 6-3 6-2 6-2 6-2 6-2 6-3 6-1 6-3	337 225 321 184 318 239 263 218 254 250 300 245 191 290 202 285	7/11/86 12/2/83 4/23/89 12/8/87 6/6/86 2/24/89 1/1/87 2/25/86 11/16/87 8/21/85 1/7/81 9/10/88 3/16/83 3/30/87 10/7/76 8/29/86	3 7 R 2 4 R R R 2 R 4 8 R 5 2 14 3	Boston College California Mississippi State Miami Central Florida Appalachian State Brigham Young Buffalo North Carolina Middle Tennessee State Tennessee Arkansas Louisiana Tech East Carolina Michigan Georgia	Washington Township, N.J. Chico, Calif. Caledonia, Miss. Sarasota, Fla. Pensacola, Fla. Charlotte, N.C. Carlsbad, Calif. Niagara Falls, N.Y. Winston-Salem, N.C. Dublin, Ga. Brentwood, Tenn. Little Rock, Ark. Napoleonville, La. Pinetown, N.C. Fremont, Ohio Lincolnton, Ga.
90 12 78 37 71 51 97 44 82 93 63 84 38 98	Raji, B.J. Rodgers, Aaron Sherrod, Derek Shields, Sam Sitton, Josh. Smith, D.J. So'oto, Vic Starks, James. Taylor, Ryan Walden, Erik Wells, Scott Williams, D.J. Williams, Tramon Wilson, C.J. Woodson, Charles.	. NT . QB T/G CB G LB TE LB TE C TE CB C TE CB C TE CB CB CB CB CB CB CB	6-2 6-2 6-5 5-11 6-3 5-11 6-3 6-2 6-3 6-2 6-2 6-2 6-2 6-3 6-1	337 225 321 184 318 239 263 218 254 250 300 245 191 290 202	7/11/86 12/2/83 4/23/89 12/8/87 6/6/86 2/24/89 1/1/87 2/25/86 11/16/87 8/21/85 1/7/81 9/10/88 3/16/83 3/30/87	3 7 R 2 4 R R 2 R 4 8 R 5 2	Boston College California Mississippi State Miami Central Florida Appalachian State Brigham Young Buffalo North Carolina Middle Tennessee State Tennessee Arkansas Louisiana Tech East Carolina Michigan	Washington Township, N.J. Chico, Calif. Caledonia, Miss. Sarasota, Fla. Pensacola, Fla. Charlotte, N.C. Carlsbad, Calif. Niagara Falls, N.Y. Winston-Salem, N.C. Dublin, Ga. Brentwood, Tenn. Little Rock, Ark. Napoleonville, La. Pinetown, N.C. Fremont, Ohio
90 12 78 37 71 51 97 44 82 93 63 84 38 98 21	Raji, B.J. Rodgers, Aaron Sherrod, Derek Shields, Sam Sitton, Josh. Smith, D.J. So'oto, Vic Starks, James Taylor, Ryan Walden, Erik Wells, Scott Williams, D.J. Williams, Tramon Wilson, C.J. Woodson, Charles. Wynn, Jarius.	. NT QB T/G CB G LB TE LB C TE CB C TE CB C TE CB DE CB DE CB DE	6-2 6-2 6-5 5-11 6-3 5-11 6-3 6-2 6-3 6-2 6-2 6-2 6-2 6-3 6-1 6-3	337 225 321 184 318 239 263 218 254 250 300 245 191 290 202 285	7/11/86 12/2/83 4/23/89 12/8/87 6/6/86 2/24/89 1/1/87 2/25/86 11/16/87 8/21/85 1/7/81 9/10/88 3/16/83 3/30/87 10/7/76 8/29/86	3 7 R 2 4 R R R 2 R 4 8 R 5 2 14 3	Boston College California Mississippi State Miami Central Florida Appalachian State Brigham Young Buffalo North Carolina Middle Tennessee State Tennessee Arkansas Louisiana Tech East Carolina Michigan Georgia	Washington Township, N.J. Chico, Calif. Caledonia, Miss. Sarasota, Fla. Pensacola, Fla. Charlotte, N.C. Carlsbad, Calif. Niagara Falls, N.Y. Winston-Salem, N.C. Dublin, Ga. Brentwood, Tenn. Little Rock, Ark. Napoleonville, La. Pinetown, N.C. Fremont, Ohio Lincolnton, Ga.
90 12 78 37 71 51 97 44 82 93 63 84 38 98 21	Raji, B.J. Rodgers, Aaron Sherrod, Derek Shields, Sam Sitton, Josh. Smith, D.J. So'oto, Vic Starks, James Taylor, Ryan Walden, Erik Wells, Scott. Williams, D.J. Williams, Tramon Wilson, C.J. Woodson, Charles. Wynn, Jarius. Zombo, Frank	. NT QB T/G CB G LB TE LB C TE CB C TE CB C TE CB DE CB DE CB DE	6-2 6-2 6-5 5-11 6-3 5-11 6-3 6-2 6-3 6-2 6-2 6-2 6-2 6-3 6-1 6-3	337 225 321 184 318 239 263 218 254 250 300 245 191 290 202 285	7/11/86 12/2/83 4/23/89 12/8/87 6/6/86 2/24/89 1/1/87 2/25/86 11/16/87 8/21/85 1/7/81 9/10/88 3/16/83 3/30/87 10/7/76 8/29/86	3 7 R 2 4 R R R 2 R 4 8 R 5 2 14 3	Boston College California Mississippi State Miami Central Florida Appalachian State Brigham Young Buffalo North Carolina Middle Tennessee State Tennessee Arkansas Louisiana Tech East Carolina Michigan Georgia	Washington Township, N.J. Chico, Calif. Caledonia, Miss. Sarasota, Fla. Pensacola, Fla. Charlotte, N.C. Carlsbad, Calif. Niagara Falls, N.Y. Winston-Salem, N.C. Dublin, Ga. Brentwood, Tenn. Little Rock, Ark. Napoleonville, La. Pinetown, N.C. Fremont, Ohio Lincolnton, Ga.
90 12 78 37 71 51 97 44 82 93 63 84 38 98 21 94	Raji, B.J. Rodgers, Aaron Sherrod, Derek Shields, Sam Sitton, Josh. Smith, D.J. So'oto, Vic Starks, James Taylor, Ryan Walden, Erik Wells, Scott. Williams, D.J. Williams, Tramon Wilson, C.J. Woodson, Charles. Wynn, Jarius. Zombo, Frank	. NT QB T/G CB G LB TE LB C TE CB C TE CB C TE CB DE CB DE CB DE DE	6-2 6-2 6-5 5-11 6-3 5-11 6-3 6-2 6-3 6-2 6-2 6-2 6-2 6-3 6-1 6-3	337 225 321 184 318 239 263 218 254 250 300 245 191 290 202 285	7/11/86 12/2/83 4/23/89 12/8/87 6/6/86 2/24/89 1/1/87 2/25/86 11/16/87 8/21/85 1/7/81 9/10/88 3/16/83 3/30/87 10/7/76 8/29/86	3 7 R 2 4 R R R 2 R 4 8 R 5 2 14 3	Boston College California Mississippi State Miami Central Florida Appalachian State Brigham Young Buffalo North Carolina Middle Tennessee State Tennessee Arkansas Louisiana Tech East Carolina Michigan Georgia	Washington Township, N.J. Chico, Calif. Caledonia, Miss. Sarasota, Fla. Pensacola, Fla. Charlotte, N.C. Carlsbad, Calif. Niagara Falls, N.Y. Winston-Salem, N.C. Dublin, Ga. Brentwood, Tenn. Little Rock, Ark. Napoleonville, La. Pinetown, N.C. Fremont, Ohio Lincolnton, Ga.
90 12 78 37 71 51 97 44 82 93 63 84 38 98 21 94 58	Raji, B.J. Rodgers, Aaron Sherrod, Derek Shields, Sam Sitton, Josh. Smith, D.J. So'oto, Vic Starks, James Taylor, Ryan Walden, Erik Wells, Scott. Williams, D.J. Williams, Tramon Wilson, C.J. Woodson, Charles. Wynn, Jarius. Zombo, Frank	. NT QB T/G CB G LB TE LB C TE CB DE DE DE LB LB LB LB C TE LB	6-2 6-2 6-5 5-11 6-3 5-11 6-3 6-2 6-3 6-2 6-2 6-2 6-2 6-3 6-1 6-3 6-1 6-3 6-3	337 225 321 184 318 239 263 218 254 250 300 245 191 290 202 285 254	7/11/86 12/2/83 4/23/89 12/8/87 6/6/86 2/24/89 1/1/87 2/25/86 11/16/87 8/21/85 1/7/81 9/10/88 3/16/83 3/30/87 10/7/76 8/29/86 3/5/87	3 7 R 2 4 R R R 2 R 4 8 R 5 2 14 3 2	Boston College California Mississippi State Miami Central Florida Appalachian State Brigham Young Buffalo North Carolina Middle Tennessee State Tennessee Arkansas Louisiana Tech East Carolina Michigan Georgia Central Michigan	Washington Township, N.J. Chico, Calif. Caledonia, Miss. Sarasota, Fla. Pensacola, Fla. Charlotte, N.C. Carlsbad, Calif. Niagara Falls, N.Y. Winston-Salem, N.C. Dublin, Ga. Brentwood, Tenn. Little Rock, Ark. Napoleonville, La. Pinetown, N.C. Fremont, Ohio Lincolnton, Ga. Sterling Heights, Mich.
90 12 78 37 71 51 97 44 82 93 63 84 38 98 21 94 58	Raji, B.J. Rodgers, Aaron Sherrod, Derek Shields, Sam Sitton, Josh. Smith, D.J. So'oto, Vic Starks, James Taylor, Ryan Walden, Erik Wells, Scott Williams, D.J. Williams, Tramon Wilson, C.J. Woodson, Charles. Wynn, Jarius. Zombo, Frank	. NT QB T/G CB LB TE LB C TE CB DE CB DE LB LB C TE LB C TE CB DE LB	6-2 6-2 6-5 5-11 6-3 5-11 6-3 6-2 6-3 6-2 6-2 6-2 6-2 6-2 6-3 6-1 6-3 6-1 6-3 6-1 6-3	337 225 321 184 318 239 263 218 254 250 300 245 191 290 202 285 254	7/11/86 12/2/83 4/23/89 12/8/87 6/6/86 2/24/89 1/1/87 2/25/86 11/16/87 8/21/85 1/7/81 9/10/88 3/16/83 3/30/87 10/7/76 8/29/86 3/5/87	3 7 R 2 4 R R R 2 R 4 8 R 5 2 14 3 2	Boston College California Mississippi State Miami Central Florida Appalachian State Brigham Young Buffalo North Carolina Middle Tennessee State Tennessee Arkansas Louisiana Tech East Carolina Michigan Georgia Central Michigan	Washington Township, N.J. Chico, Calif. Caledonia, Miss. Sarasota, Fla. Pensacola, Fla. Charlotte, N.C. Carlsbad, Calif. Niagara Falls, N.Y. Winston-Salem, N.C. Dublin, Ga. Brentwood, Tenn. Little Rock, Ark. Napoleonville, La. Pinetown, N.C. Fremont, Ohio Lincolnton, Ga. Sterling Heights, Mich.
90 12 78 37 71 51 97 44 82 93 63 84 38 98 21 94 58  Practice S	Raji, B.J. Rodgers, Aaron Sherrod, Derek Shields, Sam Sitton, Josh. Smith, D.J. So'oto, Vic Starks, James Taylor, Ryan Walden, Erik Wells, Scott Williams, D.J. Williams, Tramon Wilson, C.J. Woodson, Charles. Wynn, Jarius. Zombo, Frank Siquad Borel, Diondre. Genus, Sampson.	. NT QB T/G CB LB TE LB C TE CB DE CB DE LB CB	6-2 6-2 6-5 5-11 6-3 5-11 6-3 6-2 6-3 6-2 6-2 6-2 6-2 6-3 6-1 6-3 6-1 6-3 6-1 6-3 6-1 6-3	337 225 321 184 318 239 263 218 254 250 300 245 191 290 202 285 254	7/11/86 12/2/83 4/23/89 12/8/87 6/6/86 2/24/89 1/1/87 2/25/86 11/16/87 8/21/85 1/7/81 9/10/88 3/16/83 3/30/87 10/7/76 8/29/86 3/5/87	3 7 R 2 4 R R R 2 R 4 8 R 5 2 14 3 2	Boston College California Mississippi State Miami Central Florida Appalachian State Brigham Young Buffalo North Carolina Middle Tennessee State Tennessee Arkansas Louisiana Tech East Carolina Michigan Georgia Central Michigan Utah State South Florida	Washington Township, N.J. Chico, Calif. Caledonia, Miss. Sarasota, Fla. Pensacola, Fla. Charlotte, N.C. Carlsbad, Calif. Niagara Falls, N.Y. Winston-Salem, N.C. Dublin, Ga. Brentwood, Tenn. Little Rock, Ark. Napoleonville, La. Pinetown, N.C. Fremont, Ohio Lincolnton, Ga. Sterling Heights, Mich.  Oakley, Calif. Lake City, Fla.
90 12 78 37 71 51 97 44 82 93 63 84 38 98 21 94 58  Practice S 19 65 86	Raji, B.J. Rodgers, Aaron Sherrod, Derek Shields, Sam Sitton, Josh. Smith, D.J. So'oto, Vic Starks, James Taylor, Ryan Walden, Erik Wells, Scott Williams, D.J. Williams, Tramon Wilson, C.J. Woodson, Charles. Wynn, Jarius. Zombo, Frank  siquad Borel, Diondre. Genus, Sampson. Gurley, Tori.	. NT QB T/G CB LB TE LB C TE CB DE CB DE LB LB C TE CB DE CB DE LB C TE LB C TE	6-2 6-2 6-5 5-11 6-3 5-11 6-3 6-2 6-2 6-2 6-2 6-2 6-2 5-11 6-3 6-1 6-3 6-1 6-3 6-1 6-3	337 225 321 184 318 239 263 218 254 250 300 245 191 290 202 285 254	7/11/86 12/2/83 4/23/89 12/8/87 6/6/86 2/24/89 1/1/87 2/25/86 11/16/87 8/21/85 1/7/81 9/10/88 3/16/83 3/30/87 10/7/76 8/29/86 3/5/87	3 7 R 2 4 R R R 2 R 4 8 R 5 2 14 3 2	Boston College California Mississippi State Miami Central Florida Appalachian State Brigham Young Buffalo North Carolina Middle Tennessee State Tennessee Arkansas Louisiana Tech East Carolina Michigan Georgia Central Michigan Utah State South Florida South Carolina	Washington Township, N.J. Chico, Calif. Caledonia, Miss. Sarasota, Fla. Pensacola, Fla. Charlotte, N.C. Carlsbad, Calif. Niagara Falls, N.Y. Winston-Salem, N.C. Dublin, Ga. Brentwood, Tenn. Little Rock, Ark. Napoleonville, La. Pinetown, N.C. Fremont, Ohio Lincolnton, Ga. Sterling Heights, Mich.  Oakley, Calif. Lake City, Fla. Rock Hill, S.C.
90 12 78 37 71 51 97 44 82 93 63 84 38 98 21 94 58  Practice S 19 65 86 6	Raji, B.J. Rodgers, Aaron Sherrod, Derek Shields, Sam Sitton, Josh. Smith, D.J. So'oto, Vic Starks, James Taylor, Ryan Walden, Erik Wells, Scott. Williams, D.J. Williams, Tramon Wilson, C.J. Woodson, Charles. Wynn, Jarius. Zombo, Frank  siquad Borel, Diondre. Genus, Sampson. Gurley, Tori Harrell, Graham.	. NT QB T/G CB LB TE LB C TE CB DE LB LB C TE CB DE LB C TE CB DE LB C TE CB DE LB	6-2 6-2 6-5 5-11 6-3 5-11 6-3 6-2 6-2 6-2 6-2 6-2 5-11 6-3 6-1 6-3 6-1 6-3 6-1 6-3 6-1 6-3	337 225 321 184 318 239 263 218 254 250 300 245 191 290 202 285 254 199 315 216 215	7/11/86 12/2/83 4/23/89 12/8/87 6/6/86 2/24/89 1/1/87 2/25/86 11/16/87 8/21/85 1/7/81 9/10/88 3/16/83 3/30/87 10/7/76 8/29/86 3/5/87	3 7 R 2 4 R R R 2 R 4 8 R 5 2 14 3 2	Boston College California Mississippi State Miami Central Florida Appalachian State Brigham Young Buffalo North Carolina Middle Tennessee State Tennessee Arkansas Louisiana Tech East Carolina Michigan Georgia Central Michigan Utah State South Florida South Carolina Texas Tech	Washington Township, N.J. Chico, Calif. Caledonia, Miss. Sarasota, Fla. Pensacola, Fla. Charlotte, N.C. Carlsbad, Calif. Niagara Falls, N.Y. Winston-Salem, N.C. Dublin, Ga. Brentwood, Tenn. Little Rock, Ark. Napoleonville, La. Pinetown, N.C. Fremont, Ohio Lincolnton, Ga. Sterling Heights, Mich.  Oakley, Calif. Lake City, Fla. Rock Hill, S.C. Ennis, Texas
90 12 78 37 71 51 97 44 82 93 63 84 38 98 21 94 58  Practice S 19 65 86 6	Raji, B.J. Rodgers, Aaron Sherrod, Derek Shields, Sam Sitton, Josh. Smith, D.J. So'oto, Vic Starks, James Taylor, Ryan Walden, Erik Wells, Scott Williams, D.J. Williams, Tramon Wilson, C.J. Woodson, Charles Wynn, Jarius Zombo, Frank  siquad Borel, Diondre. Genus, Sampson. Gurley, Tori Harrell, Graham. Jones, Johnny.	. NT QB T/G CB LB TE LB C TE CB DE LB LB C TE CB DE LB C TE CB DE LB LB C TE CB DE LB LB	6-2 6-2 6-5 5-11 6-3 5-11 6-3 6-2 6-2 6-2 6-2 5-11 6-3 6-1 6-3 6-1 6-3 6-1 6-3 6-4 6-6 6-6 6-6	337 225 321 184 318 239 263 218 254 250 300 245 191 290 202 285 254 199 315 216 215 310	7/11/86 12/2/83 4/23/89 12/8/87 6/6/86 2/24/89 1/1/87 2/25/86 11/16/87 8/21/85 1/7/81 9/10/88 3/16/83 3/30/87 10/7/76 8/29/86 3/5/87 12/12/88 5/2/88 11/22/87 5/22/85 10/19/88	3 7 R 2 4 R R R 2 R 4 8 R 5 2 14 3 2	Boston College California Mississippi State Miami Central Florida Appalachian State Brigham Young Buffalo North Carolina Middle Tennessee State Tennessee Arkansas Louisiana Tech East Carolina Michigan Georgia Central Michigan Utah State South Florida South Carolina Texas Tech Marshall	Washington Township, N.J. Chico, Calif. Caledonia, Miss. Sarasota, Fla. Pensacola, Fla. Charlotte, N.C. Carlsbad, Calif. Niagara Falls, N.Y. Winston-Salem, N.C. Dublin, Ga. Brentwood, Tenn. Little Rock, Ark. Napoleonville, La. Pinetown, N.C. Fremont, Ohio Lincolnton, Ga. Sterling Heights, Mich.  Oakley, Calif. Lake City, Fla. Rock Hill, S.C. Ennis, Texas Clewiston, Fla.
90 12 78 37 71 51 97 44 82 93 63 84 38 98 21 94 58  Practice S 19 65 86 6 67 64	Raji, B.J. Rodgers, Aaron Sherrod, Derek Shields, Sam Sitton, Josh. Smith, D.J. So'oto, Vic Starks, James Taylor, Ryan Walden, Erik Wells, Scott Williams, D.J. Williams, Tramon Wilson, C.J. Woodson, Charles Wynn, Jarius Zombo, Frank  siquad Borel, Diondre. Genus, Sampson. Gurley, Tori Harrell, Graham. Jones, Johnny. Newton, Cecil	. NT QB T/G CB LB TE LB C TE CB DE LB LB C TE CB DE LB C TE CB DE LB C TE LB C TE CB DE LB	6-2 6-2 6-5 5-11 6-3 5-11 6-3 6-2 6-2 6-2 6-2 5-11 6-3 6-1 6-3 6-1 6-3 6-1 6-3 6-4 6-6 6-6 6-6 6-6 6-6 6-7 6-8 6-9 6-9 6-9 6-9 6-9 6-9 6-9 6-9	337 225 321 184 318 239 263 218 254 250 300 245 191 290 202 285 254 199 315 216 215 310 315	7/11/86 12/2/83 4/23/89 12/8/87 6/6/86 2/24/89 1/1/87 2/25/86 11/16/87 8/21/85 1/7/81 9/10/88 3/16/83 3/30/87 10/7/76 8/29/86 3/5/87 12/12/88 5/2/88 11/22/87 5/22/85 10/19/88 3/20/86	3 7 R 2 4 R R R 2 R 4 8 R 5 2 14 3 2	Boston College California Mississippi State Miami Central Florida Appalachian State Brigham Young Buffalo North Carolina Middle Tennessee State Tennessee Arkansas Louisiana Tech East Carolina Michigan Georgia Central Michigan Utah State South Florida South Carolina Texas Tech Marshall Tennessee State	Washington Township, N.J. Chico, Calif. Caledonia, Miss. Sarasota, Fla. Pensacola, Fla. Charlotte, N.C. Carlsbad, Calif. Niagara Falls, N.Y. Winston-Salem, N.C. Dublin, Ga. Brentwood, Tenn. Little Rock, Ark. Napoleonville, La. Pinetown, N.C. Fremont, Ohio Lincolnton, Ga. Sterling Heights, Mich.  Oakley, Calif. Lake City, Fla. Rock Hill, S.C. Ennis, Texas Clewiston, Fla. Atlanta, Ga.
90 12 78 37 71 51 97 44 82 93 63 84 38 98 21 94 58  Practice S 19 65 86 6 67 64 39	Raji, B.J. Rodgers, Aaron Sherrod, Derek Shields, Sam Sitton, Josh. Smith, D.J. So'oto, Vic Starks, James Taylor, Ryan Walden, Erik Wells, Scott Williams, D.J. Williams, Tramon Wilson, C.J. Woodson, Charles. Wynn, Jarius. Zombo, Frank Siquad Borel, Diondre. Genus, Sampson. Gurley, Tori Harrell, Graham Jones, Johnny. Newton, Cecil Ross, Brandian	. NT QB T/G CB LB TE LB C TE CB DE LB LB C TE CB DE LB C TE CB DE LB C TE CB DE LB C LB C LB C LB	6-2 6-2 6-5 5-11 6-3 5-11 6-3 6-2 6-2 6-2 6-2 5-11 6-3 6-1 6-3 6-1 6-3 6-1 6-3 6-1 6-3 6-2 5-11 6-3 6-1 6-3 6-2 6-2 5-11 6-3 6-2 6-2 6-2 6-2 6-2 6-2 6-2 6-2	337 225 321 184 318 239 263 218 254 250 300 245 191 290 202 285 254  199 315 216 215 310 315 191	7/11/86 12/2/83 4/23/89 12/8/87 6/6/86 2/24/89 1/1/87 2/25/86 11/16/87 8/21/85 1/7/81 9/10/88 3/16/83 3/30/87 10/7/76 8/29/86 3/5/87 12/12/88 5/2/88 11/22/87 5/22/85 10/19/88 3/20/86 9/28/89	3 7 R 2 4 R R R 2 R 4 8 R 5 2 14 3 2	Boston College California Mississippi State Miami Central Florida Appalachian State Brigham Young Buffalo North Carolina Middle Tennessee State Tennessee Arkansas Louisiana Tech East Carolina Michigan Georgia Central Michigan Utah State South Florida South Carolina Texas Tech Marshall Tennessee State Youngstown State	Washington Township, N.J. Chico, Calif. Caledonia, Miss. Sarasota, Fla. Pensacola, Fla. Charlotte, N.C. Carlsbad, Calif. Niagara Falls, N.Y. Winston-Salem, N.C. Dublin, Ga. Brentwood, Tenn. Little Rock, Ark. Napoleonville, La. Pinetown, N.C. Fremont, Ohio Lincolnton, Ga. Sterling Heights, Mich.  Oakley, Calif. Lake City, Fla. Rock Hill, S.C. Ennis, Texas Clewiston, Fla. Atlanta, Ga. Richmond, Va.
90 12 78 37 71 51 97 44 82 93 63 84 38 98 21 94 58  Practice S 19 65 86 6 67 64 39 33	Raji, B.J. Rodgers, Aaron Sherrod, Derek Shields, Sam Sitton, Josh. Smith, D.J. So'oto, Vic Starks, James Taylor, Ryan Walden, Erik Wells, Scott. Williams, D.J. Williams, Tramon Wilson, C.J. Woodson, Charles. Wynn, Jarius. Zombo, Frank Siquad Borel, Diondre. Genus, Sampson. Gurley, Tori Harrell, Graham Jones, Johnny. Newton, Cecil Ross, Brandian Saine, Brandon	. NT QB T/G CB LB TE LB C TE CB DE LB LB C TE CB DE LB C TE CB DE LB C TE CB DE LB C LB C LB C LB	6-2 6-2 6-5 5-11 6-3 5-11 6-3 6-2 6-2 6-2 6-2 5-11 6-3 6-1 6-3 6-1 6-3 6-1 6-3 6-1 6-3 6-2 5-11 6-3 6-1 6-3 6-2 6-2 5-11 6-3 6-2 6-2 6-2 6-2 6-2 6-2 6-2 6-2	337 225 321 184 318 239 263 218 254 250 300 245 191 290 202 285 254  199 315 216 215 310 315 191	7/11/86 12/2/83 4/23/89 12/8/87 6/6/86 2/24/89 1/1/87 2/25/86 11/16/87 8/21/85 1/7/81 9/10/88 3/16/83 3/30/87 10/7/76 8/29/86 3/5/87 12/12/88 5/2/88 11/22/87 5/22/85 10/19/88 3/20/86 9/28/89	3 7 R 2 4 R R R 2 R 4 8 R 5 2 14 3 2	Boston College California Mississippi State Miami Central Florida Appalachian State Brigham Young Buffalo North Carolina Middle Tennessee State Tennessee Arkansas Louisiana Tech East Carolina Michigan Georgia Central Michigan Utah State South Florida South Carolina Texas Tech Marshall Tennessee State Youngstown State	Washington Township, N.J. Chico, Calif. Caledonia, Miss. Sarasota, Fla. Pensacola, Fla. Charlotte, N.C. Carlsbad, Calif. Niagara Falls, N.Y. Winston-Salem, N.C. Dublin, Ga. Brentwood, Tenn. Little Rock, Ark. Napoleonville, La. Pinetown, N.C. Fremont, Ohio Lincolnton, Ga. Sterling Heights, Mich.  Oakley, Calif. Lake City, Fla. Rock Hill, S.C. Ennis, Texas Clewiston, Fla. Atlanta, Ga. Richmond, Va.
90 12 78 37 71 51 97 44 82 93 63 84 38 98 21 94 58  Practice S 19 65 86 6 67 64 39 33	Raji, B.J. Rodgers, Aaron Sherrod, Derek Shields, Sam Sitton, Josh. Smith, D.J. So'oto, Vic Starks, James Taylor, Ryan Walden, Erik Wells, Scott. Williams, D.J. Williams, Tramon Wilson, C.J. Woodson, Charles. Wynn, Jarius. Zombo, Frank Siquad Borel, Diondre. Genus, Sampson. Gurley, Tori Harrell, Graham Jones, Johnny. Newton, Cecil Ross, Brandian Saine, Brandon	. NT QB T/G CB LB TE LB C TE CB DE LB LB C TE CB DE LB C TE CB DE LB C TE CB DE LB C TE CB LB C TE CB LB C TE CB LB C TE C TE C TE C TE C TE C TE	6-2 6-2 6-5 5-11 6-3 5-11 6-3 6-2 6-3 6-2 6-2 6-2 6-1 6-3 6-1 6-3 6-3 6-1 6-3 6-4 6-2 6-4 6-2 6-4 6-2 6-4	337 225 321 184 318 239 263 218 254 250 300 245 191 290 202 285 254  199 315 216 215 310 315 191 220	7/11/86 12/2/83 4/23/89 12/8/87 6/6/86 2/24/89 1/1/87 2/25/86 11/16/87 8/21/85 1/7/81 9/10/88 3/16/83 3/30/87 10/7/76 8/29/86 3/5/87  12/12/88 5/2/88 11/22/87 5/22/85 10/19/88 3/20/86 9/28/89 12/14/88	3 7 R 2 4 R R R 2 R 4 8 R 5 2 14 3 2	Boston College California Mississippi State Miami Central Florida Appalachian State Brigham Young Buffalo North Carolina Middle Tennessee State Tennessee Arkansas Louisiana Tech East Carolina Michigan Georgia Central Michigan  Utah State South Florida South Carolina Texas Tech Marshall Tennessee State Youngstown State Ohio State	Washington Township, N.J. Chico, Calif. Caledonia, Miss. Sarasota, Fla. Pensacola, Fla. Charlotte, N.C. Carlsbad, Calif. Niagara Falls, N.Y. Winston-Salem, N.C. Dublin, Ga. Brentwood, Tenn. Little Rock, Ark. Napoleonville, La. Pinetown, N.C. Fremont, Ohio Lincolnton, Ga. Sterling Heights, Mich.  Oakley, Calif. Lake City, Fla. Rock Hill, S.C. Ennis, Texas Clewiston, Fla. Atlanta, Ga. Richmond, Va. Piqua, Ohio
90 12 78 37 71 51 97 44 82 93 63 84 38 98 21 94 58  Practice S 19 65 86 6 67 64 39 33	Raji, B.J. Rodgers, Aaron Sherrod, Derek Shields, Sam. Sitton, Josh. Smith, D.J. So'oto, Vic Starks, James. Taylor, Ryan. Walden, Erik Wells, Scott. Williams, D.J. Williams, D.J. Williams, Tramon Wilson, C.J. Woodson, Charles. Wynn, Jarius. Zombo, Frank  Siquad Borel, Diondre. Genus, Sampson. Gurley, Tori. Harrell, Graham. Jones, Johnny. Newton, Cecil Ross, Brandian Saine, Brandon	. NT OB	6-2 6-2 6-5 5-11 6-3 5-11 6-3 6-2 6-3 6-2 6-2 6-2 6-1 6-3 6-3 6-1 6-3 6-3 6-4 6-2 6-4 6-2 6-4 5-11	337 225 321 184 318 239 263 218 254 250 300 245 191 290 202 285 254  199 315 216 215 310 315 191 220	7/11/86 12/2/83 4/23/89 12/8/87 6/6/86 2/24/89 1/1/87 2/25/86 11/16/87 8/21/85 1/7/81 9/10/88 3/16/83 3/30/87 10/7/76 8/29/86 3/5/87 12/12/88 5/2/88 11/22/87 5/22/85 10/19/88 3/20/86 9/28/89 12/14/88	3 7 R 2 4 R R 4 8 R 5 2 14 3 2 R R 5 2 14 3 2	Boston College California Mississippi State Miami Central Florida Appalachian State Brigham Young Buffalo North Carolina Middle Tennessee State Tennessee Arkansas Louisiana Tech East Carolina Michigan Georgia Central Michigan  Utah State South Florida South Carolina Texas Tech Marshall Tennessee State Youngstown State Ohio State	Washington Township, N.J. Chico, Calif. Caledonia, Miss. Sarasota, Fla. Pensacola, Fla. Charlotte, N.C. Carlsbad, Calif. Niagara Falls, N.Y. Winston-Salem, N.C. Dublin, Ga. Brentwood, Tenn. Little Rock, Ark. Napoleonville, La. Pinetown, N.C. Fremont, Ohio Lincolnton, Ga. Sterling Heights, Mich.  Oakley, Calif. Lake City, Fla. Rock Hill, S.C. Ennis, Texas Clewiston, Fla. Atlanta, Ga. Richmond, Va. Piqua, Ohio
90 12 78 37 71 51 97 44 82 93 63 84 38 98 21 94 58  Practice S 19 65 86 6 67 64 39 33	Raji, B.J. Rodgers, Aaron Sherrod, Derek Shields, Sam Sitton, Josh. Smith, D.J. So'oto, Vic Starks, James Taylor, Ryan Walden, Erik Wells, Scott. Williams, D.J. Williams, Tramon Wilson, C.J. Woodson, Charles. Wynn, Jarius. Zombo, Frank Siquad Borel, Diondre. Genus, Sampson. Gurley, Tori Harrell, Graham Jones, Johnny. Newton, Cecil Ross, Brandian Saine, Brandon	. NT QB T/G CB LB TE LB C TE CB DE LB LB C TE CB DE LB C TE CB DE LB C TE CB DE LB C TE CB LB C TE CB LB C TE CB LB C TE C TE C TE C TE C TE C TE	6-2 6-2 6-5 5-11 6-3 5-11 6-3 6-2 6-3 6-2 6-2 6-2 6-1 6-3 6-1 6-3 6-3 6-1 6-3 6-4 6-2 6-4 6-2 6-4 6-2 6-4	337 225 321 184 318 239 263 218 254 250 300 245 191 290 202 285 254  199 315 216 215 310 315 191 220	7/11/86 12/2/83 4/23/89 12/8/87 6/6/86 2/24/89 1/1/87 2/25/86 11/16/87 8/21/85 1/7/81 9/10/88 3/16/83 3/30/87 10/7/76 8/29/86 3/5/87  12/12/88 5/2/88 11/22/87 5/22/85 10/19/88 3/20/86 9/28/89 12/14/88	3 7 R 2 4 R R R 2 R 4 8 R 5 2 14 3 2	Boston College California Mississippi State Miami Central Florida Appalachian State Brigham Young Buffalo North Carolina Middle Tennessee State Tennessee Arkansas Louisiana Tech East Carolina Michigan Georgia Central Michigan  Utah State South Florida South Carolina Texas Tech Marshall Tennessee State Youngstown State Ohio State	Washington Township, N.J. Chico, Calif. Caledonia, Miss. Sarasota, Fla. Pensacola, Fla. Charlotte, N.C. Carlsbad, Calif. Niagara Falls, N.Y. Winston-Salem, N.C. Dublin, Ga. Brentwood, Tenn. Little Rock, Ark. Napoleonville, La. Pinetown, N.C. Fremont, Ohio Lincolnton, Ga. Sterling Heights, Mich.  Oakley, Calif. Lake City, Fla. Rock Hill, S.C. Ennis, Texas Clewiston, Fla. Atlanta, Ga. Richmond, Va. Piqua, Ohio



# **TEAM STATISTICS/STARTERS**

OFFENSI	E				Fi	rst D	owns	5	Third	Fourth	Tot	al Off	ense	Net	Rushi	ing	Net Passing			QB	Punts	Punts	Pen	Fumbles	2-pt	
Date/Opp	_ 1	2	3	4 01	Tot	Ru	Pa	Pe	Downs	Downs	PI	Yds	Avg	Att	Yds	ΤĎ	Att-Com-Int	Yds	TD	Sacked	No/Avg	NetAvg	No/Yds	No-Lost	Conv	Poss
9/8 NO	21	7	7	7 0	24	10	14	0	8-12	0-0	64	399	6.2	27	103	2	35-27-0	296	3	2	4/42.5	14.5	6/48	0-0	0-0	10
9/18 at Car	0	7	16	7 0	16	5	9	2	5-12	0-1	52	419	8.1	21	124	1	30-19-0	295	2	1	3/38.7	35.0	7/57	1-1	0-0	12
9/25 at Chi	7	10	3	7 0	24	6	17	1	5-13	0-0	69	392	5.7	29	100	0	38-28-1	292	3	2	6/38.2	33.2	7/35	2-1	0-0	14
10/2 Den	14	14	14	7 0	26	7	18	1	9-13	0-1	69	507	7.3	28	111	2	39-29-2	396	4	2	1/49.0	49.0	3/27	0-0	0-0	11
10/9 at Atl	0	6	9	10 0	19	5	14	0	9-15	0-0	63	426	6.8	20	57	0	39-26-0	369	2	4	2/42.5	41.0	6/55	1-1	0-1	10
10/16 StL	3	21	0	0 0	20	7	12	1	4-13	1-1	61	399	6.5	32	96	0	28-17-1	303	3	1	5/44.4	29.2	3/16	0-0	0-0	11
10/23 at Min																										
11/6 at SD																										
11/14 Min																										
11/20 TB																										
11/24 at Det																										
12/4 at NYG	à																									
12/11 Oak																										
12/18 at KC																										
12/25 Chi																										
1/1 Det																										
SEASON	45	65	49	38 0	129	40	84	5	40-78	1-3	378	2542	6.7	157	591	5	209-146-4	1951	17	12	21/41.5	30.4	32/238	4-3	0-1	68

DEF	E	NSE	Ē					Fir	st D	owns	8	Third	Fourth	Tota	I Offe	nse	Net	Rush	ing	Net Passing			QB	Punts	Punts	Pen	Fumbles	2-pt	
Date/0	рр		1	2	3	4	ОТ	Tot	Ru	Pa	Pe	Downs	Downs	PI	Yds	Avg	Att	Yds	TD	Att-Com-Int	Yds	TD	Sacked	No/Avg	NetAvg	No/Yds	No-Lost	Conv	Poss
9/8		NO	7	10	10	7	0	27	5	20	2	9-14	0-1	73	477	6.5	21	81	0	49-32-0	396	3	3	2/49.0	36.5	3/15	2-1	0-0	10
9/18	at	Car	10	3	0	10	0	26	6	18	2	6-13	0-1	71	475	6.7	21	71	1	46-28-3	404	1	4	2/37.5	37.5	6/50	1-1	0-0	12
9/25	at	Chi	0	10	0	7	0	12	1	11	0	3-12	0-1	52	291	5.6	12	13	0	21-37-2	278	2	3	7/42.6	37.0	10/70	2-0	0-0	14
10/2		Den	3	14	0	6	0	18	5	13	0	4-11	1-1	56	384	6.9	23	119	0	32-22-3	265	3	1	2/49.0	45.5	3/24	1-1	0-1	11
10/9	at	Atl	7	7	0	0	0	18	5	11	2	5-11	0-0	55	251	4.6	22	95	1	32-18-2	156	1	1	5/37.8	37.0	5/44	0-0	0-0	10
10/16		StL	0	3	0	0	0	22	9	13	0	3-13	1-4	72	424	5.0	25	125	0	44-28-1	299	0	3	5/32.4	32.4	7/45	2-0	0-0	11
10/23	at	Min																											
11/6	at	SD																											
11/14		Min																											
11/20		TB																											
11/24	at	Det																											
12/4	at	NYG																											
12/11		Oak																											
12/18	at	KC																											
12/25		Chi																											
1/1		Det																											
SEAS	SON		27	47	10	30	0	123	31	86	6	30-74	2-8	379	2302	6.1	124	504	2	240-149-11	1798	10	15	23/40.0	36.7	34/248	8-3	0-1	68

OFFERIOR	STARTERS
OFFENSIVE	SOLANIENS

<u> </u>															
			Split End	3rd WR	<u>TE</u>	<u>LT</u>	<u>LG</u>	<u>C</u>	RG	RT	2nd TE	<u>Flanker</u>	QB	RB	FB
9/8		NO	G.Jennings	J.Nelson	J.Finley	C.Clifton	T.Lang	S.Wells	J.Sitton	B.Bulaga		D.Driver	A.Rodgers	R.Grant	
9/18	at	Car	G.Jennings		T.Crabtree	C.Clifton	T.Lang	S.Wells	J.Sitton	B.Bulaga		D.Driver	A.Rodgers	R.Grant	J.Kuhn
9/25	at	Chi	G.Jennings		J.Finley	C.Clifton	T.Lang	S.Wells	J.Sitton	B.Bulaga	T.Crabtree	D.Driver	A.Rodgers	R.Grant	
10/2		Den	G.Jennings	J.Nelson	J.Finley	C.Clifton	T.Lang	S.Wells	J.Sitton	M.Newhouse		D.Driver	A.Rodgers	J.Starks	
10/9	at	Atl	G.Jennings		J.Finley	C.Clifton	T.Lang	S.Wells	J.Sitton	M.Newhouse	T.Crabtree	D.Driver	A.Rodgers	R.Grant	
10/16		StL	G.Jennings		T.Crabtree	M.Newhouse	T.Lang	S.Wells	J.Sitton	B.Bulaga		J.Nelson	A.Rodgers	R.Grant	J.Kuhn
10/23	at	Min													
4410		0.0													

11/6 at SD 11/14 Min

11/20 TB 11/24 at Det

12/4 at NYG 12/11 Oak

12/11 Oak 12/18 at KC 12/25 Chi

1/1 Det

<u>DEFENSIVE STARTERS</u>

DEF	<u>=NS</u>	<u>IVE STA</u>	<u>ARTERS</u>												
			<u>LDE</u>	<u>NT</u>	RDE	LOLB	BLB	MLB	ROLB	3rd CB	<u>LCB</u>	RCB	SS	FS	5th LB
9/8		NO	R.Pickett	B.Raji		C.Matthews	A.Hawk	D.Bishop	E.Walden	S.Shields	C.Woodson	T.Williams	M.Burnett	N.Collins	
9/18	at	Car	R.Pickett	B.Raji	J.Wynn	C.Matthews	A.Hawk	D.Bishop	E.Walden		C.Woodson	S.Shields	M.Burnett	N.Collins	
9/25	at	Chi	R.Pickett	B.Raji		C.Matthews	A.Hawk	D.Bishop	E.Walden	S.Shields	C.Woodson	T.Williams	C.Peprah	M.Burnett	
10/2		Den	R.Pickett	B.Raji	J.Wynn	C.Matthews	A.Hawk	D.Bishop	E.Walden		C.Woodson	T.Williams	C.Peprah	M.Burnett	
10/9	at	Atl	R.Pickett	B.Raji	J.Wynn	C.Matthews	A.Hawk	D.Bishop	E.Walden		C.Woodson	T.Williams	C.Peprah	M.Burnett	
10/16		StL	R.Pickett	B.Raji	J.Wynn	C.Matthews	A.Hawk	D.Bishop	E.Walden		C.Woodson	T.Williams	C.Peprah	M.Burnett	

10/16 StL 10/23 at Min 11/6 at SD 11/14 Min 11/20 TB 11/24 at Det 12/4 at NYG 12/11 Oak 12/18 at KC 12/25 Chi

Det

1/1

# INDIVIDUAL STATISTICS, OFFENSE

<b>RUSHING</b>	R.G	arant				J.St	arks			J.	Kuhn				A.G	ireei	า			A.F	Rodge	ers		
	No	<u>Yds</u>	Avg	Lg	TD:	No	<u>Yds</u>	Avg	Lg	TD N	<u>Yds</u>	Avg	Lg	TD	No	Yds	Avg	Lg	TD:	No	Yds	Avg	Lg	TD:
9/8 NO	9	40	4.4	10	0:	12	57	4.8	17t	1:	2 5	2.5	4	13	0	(	0.0	0	0:	4	1	0.3	2	0:
9/18 at Car	6	25	4.2	9	0 :	9	85	9.4	40	0 :	1 1	1.0	- 1	1			(Inactiv	/e)	:	5	13	2.6	8	0:
9/25 at Chi	17	92	5.4	14	0 :	11	5	0.5	8	0 :	0 0	0.0	0	0			(Inactiv	/e)	:	1	3	3.0	3	0 :
10/2 Den		(1	nactiv	e)	:	13	63	4.8	22	0 :	1 3	3.0	3	0	3	11	3.7	8	0 :	9	36	4.0	11t	2:
10/9 at Atl	7	18	2.6	9	0 :	12	40	3.3	11	0 :	0 0	0.0	0	0	0	0	0.0	0	0 :	1	-1	-1.0	-1	0:
10/16 StL	9	25	2.8	6	0 :	13	49	3.8	15	0 ;	2 1	0.5	1	0	:		(Inactiv	/e)	;	7	15	2.1	9	0:
10/23 at Min					:					:									:					:
11/6 at SD					:					:									:					:
11/14 Min					:					:					:				:					:
11/20 TB					:					:									:					:
11/24 at Det					;					:									;					;
12/4 at NYG					:					:									:					:
12/11 Oak					:					:									:					:
12/18 at KC					:					:									:					:
12/25 Chi					:					:									:					:
1/1 Det										:					:				:					:
SEASON	48	200	4.2	14	0 :	70	299	4.3	40	1:	6 10	1.7	4	2	3	11	3.7	8	0 :	27	67	2.5	11t	2 :
CAREER	838	3657	4.4	66t	23 :	99	400	4.0	40	1 10	8 337	3.1	18	8	3	11	3.7	8	0 :	216	993	4.6	35	15 -

ADDITIONAL RUSHING: M.Flynn 2-(-2) vs. Den (Oct. 2), R.Cobb 1-6 vs. St.L (Oct. 16)

<b>PASSING</b>	Α	.Rodge	rs								M.Flynn							
	<u>Att</u>	Com	Pct	<u>Yds</u>	Sk/Yd	TD	Lg	<u>Int</u>	Rtng	Att		Pct	Yds	Sk/Yd	TD	Lg	Int	Rtng
9/8 NO	35	27	77.1	312	2/16	3	36	0	132.1					(Did No	t Play)			
9/18 at Car	30	19	63.3	308	1/13	2	84t	0	119.9					(Did No	t Play)			
9/25 at Chi	38	28	73.7	297	2/5	3	25	1	111.4					(Did No	t Play)			
10/2 Den	38	29	76.3	408	2/12	4	61	1	134.5	1	0	0.0	0	0/0	0	0	1	0.0
10/9 at Atl	39	26	66.7	396	4/27	2	70t	0	117.0					(Did No	t Play)			
10/16 StL	28	17	60.7	310	1/7	3	93t	1	119.6					(Did No	t Play)			
10/23 at Min																		
11/6 at SD																		
11/14 Min																		
11/20 TB																		
11/24 at Det																		
12/4 at NYG																		
12/11 Oak																		
12/18 at KC																		
12/25 Chi																		
1/1 Det																		
SEASON	208	146	70.2	2031	12/80	17	93t	3	122.5	1	0	0.0	0	0/0	0	0	1	0.0
CAREER	1819	1184	65.1	14754	136/880	104	93t	35	101.2	l 84	49	59.0	497	8/44	3	66t	4	67.4

RECE	ΞI\	/ING	<u>ì</u> D.C	Driver				J.F	inle	/			G.	Jenn	ings			J.J	ones	•			J.N	lelso	n			R.C	Cobb	)		
			No	Yds	Avq	Lq	TD	No	Yds	Avq	Lq	TD	No	Yds	Avq	Lq	TD	No	Yds	Avq	Lq	TD	No	Yds	Avg	Lq	TD	No	Yds	Avq	Lq ]	ΓD
9/8		NO	4	41	10.3	16	0	3	53	17.7	20	0	7	89	12.7	22	1:	1	1	1.0	1	0 :	6	77	12.8	36	1	2	35	17.5	32t	1
9/18 a	at	Car	1	10	10.0	10	0	5	68	13.6	39	0	2	55	27.5	49t	1 :	1	15	15.0	15	0 :	1	84	84.0	84t	1:	2	25	12.5	13	0
9/25 a	at	Chi	0	0	0.0	0	0	7	85	12.1	24	3	9	119	13.2	25	0:	4	24	6.0	13	0 :	3	40	13.3	18	0 :	1	13	13.0	13	0
10/2		Den	3	20	6.7	8t	1	3	28	9.3	16	0	7	103	14.7	43	1 :	3	48	16.0	18	1 :	5	91	18.2	50t	1 :	2	75	37.5	61	0
10/9 a	at	Atl	1	5	5.0	5	0	4	67	16.8	24	0	4	82	20.5	39	1	5	140	28.0	70t	1 :	3	17	5.7	9	0 :	2	26	13.0	16	0
10/16		StL	3	25	8.3	12	1	1	20	20.0	20	0	6	82	13.7	24	0:	1	35	35.0	35t	1 :	2	104	52.0	93t	1 :	0	0	0.0	0	0
10/23 a	at	Min															:					:					:					
11/6 a	at	SD																				:					:					
11/14		Min					- 3										:					:					;					
11/20		TB															:					:					:					
11/24 a	at	Det											:				:					:					:					
12/4 a	at	NYG					:										:					:					:					
12/11		0ak															:					:					:					
12/18 a	at	KC															:					:					:					
12/25		Chi															:					:					:					
1/1		Det					:										:					:					:					
SEASO	N		12	101	8.4	16	2	23	321	14.0	39	3	35	530	15.1	49t	4	15	263	17.5	70t	3:	20	413	20.7	93t	4	9	174	19.3	61	1
CARFE	R		710	9716	137	85t	55	105	1372	13 1	62t	10	357	5752	16 1	86t	44	164	2332	142	79t	16	120	1681	140	931	10:	9	174	193	61	1

# INDIVIDUAL STATISTICS, OFFENSE

<b>RECEIVING</b>	T.C	Crabt	ree			Α.0	Quarl	ess			R.	Taylo	or			D.	Willi	iams										
	No	Yds	Avg	Lg	TD	<u>No</u>	Yds	Avg	Lg	TD	: No	Yds	Avg	Lg	TD	No	Yds	Avg	Lg	TD: No	Yds	Avg	Lg	TD: N	lo Y	ds Av	g Lg	TD
9/8 NO	1	4	4.0	4	0	: 0	0		Ō	0	:		Inactiv			0	0	0.0	Ō	0 :		•	_	:				
9/18 at Car	0	0	0.0	0	0	: 0	0	0.0	0	0	: 0	0	0.0	0	0	0	0	0.0	0	0 :				:				
9/25 at Chi	0	0	0.0	0	0	: 0	0	0.0	0	0	: 0	0	0.0	0	0 :	0	0	0.0	0	0:				:				
10/2 Den	0	0	0.0	0	0	: 0	0	0.0	0	0	: 0	0	0.0	0	0	0	0	0.0	0	0 :				:				
10/9 at Atl	1	15	15.0	15	0	:	(	Inactiv	/e)		: 0	0	0.0	0	0	1	7	7.0	7	0 :				:				
10/16 StL	0	0	0.0	0	0	:	(	Inactiv	/e)		: 0	0	0.0	0	0	0	0	0.0	0	0 :				:				
10/23 at Min						:			,		:									:				:				
11/6 at SD						:					:									:				:				
11/14 Min						:					:									:				:				
11/20 TB						:					:									;				:				
11/24 at Det						:					:									:				:				
12/4 at NYG						:					:									:				:				
12/11 Oak						:					:									:				:				
12/18 at KC						:														:				:				
12/25 Chi						:					:									;				:				
1/1 Det						:					:									:				:				
SEASON	2	19	9.5	15	0	. 0	0	0.0	0	0	: 0	0	0.0	0	0	1	7	7.0	7	0:				- :				
CAREER	6	80	13.3	33	0	21	238	11.3	23	1	: 0	0	0.0	0	0	1	7	7.0	7	0:				:				

RECEIVING	R.G	irant				A.C	areen			J.K	Cuhn				J. S	Stark	s											
	No	<u>Yds</u>	Avg	Lg	<u>TD</u>	<u>No</u>	Yds /	Avg L	g TD	: <u>No</u>	Yds	Avg	Lg	TD :	No	<u>Yds</u>	Avg	Lg	TD No	<u>Yds</u>	Avg	Lg	<u>TD</u>	: <u>No</u>	Yds /	Αvg	Lg T	.D
9/8 NO	1	5	5	5	0	: 0	0	0.0	0 0	: 2	7	3.5	7	0	0	0	0.0	0	0:			_		:				
9/18 at Car	3	14	4.7	8	0	:	(1	nactive)	)	: 1	7	7.0	7	0	3	30	10.0	11	0 :					:				
9/25 at Chi	0	0	0.0	0	0	:	(1	nactive)	)	1	7	7.0	7	0	3	9	3.0	5	0 :					:				
10/2 Den		(	Inactiv	e)		. 0	0	0.0	0 0	: 1	5	5.0	5	0	5	38	7.6	16	0 :					:				
10/9 at Atl	1	6	6.0	6	0	1	6	6.0	6 0	: 1	6	6.0	6	0	2	19	9.5	11	0 :					:				
10/16 StL	2	27	13.5	15	0	:	(1	nactive)	)	: 0	0	0.0	0	0	2	17	8.5	9	0 :					:				
10/23 at Min						:				:									:					:				
11/6 at SD						:				:				- 3					:					:				
11/14 Min						:				:									:					:				
11/20 TB						:				:									:					:				
11/24 at Det						:				:				:					:					:				
12/4 at NYG						:				:														:				
12/11 Oak						:				:				:					:					:				
12/18 at KC										:									;					:				
12/25 Chi						:				:									:					:				
1/1 Det						:				;				:					:					:				
SEASON	7	52	7.4	15	0	: 1	6	6.0	6 0	: 6	32	5.3	7	0	15	113	7.5	16	0 :					:				_
CAREER	80	510	6.4	27	1	1	6	6.0	6 0	35	219	6.3	15	6	17	128	7.5	16	0 :					:				

<b>RUSHING</b>	A.F	Rodg	jers								R.	Grar	nt								J.5	Stark	s							
	Fire	st Ha	alf			Se	cond	d Hal	f		Fir	rst H	lalf			Se	con	d Ha	lf		Fir	st H	alf			Se	con	d Ha	lf	
	No	Yds	Avg	Lq	TD	No	Yds	Avg	Lq	TD	No	Yds	Avg	Lg	TD	No	Yds	Avg	Lq	TD:	No	Yds	Avg	Lg	TD	No	Yds	Avg	Lq	<u>TD</u>
9/8 NO	4	1	0.3	2	0	0	0	0.0	0	0	5	26	5.2	10	0	4	14	3.5	8	0 :	5	30	6.0	17t	1	7	27	3.9	9	0
9/18 at Car	3	6	2.0	4	0	2	7	3.5	8	0	3	14	3.8	9	0	3	11	3.7	6	0 :	1	6	6.0	6	0	8	79	8.9	40	0
9/25 at Chi	0	0	0.0	0	0	1	3	3.0	3	0 :	7	50	7.1	13	0	10	42	4.2	14	0 :	6	12	2.0	8	0	5	-7	-1.4	1	0
10/2 Den	5	21	4.2	11t	1	4	15	3.8	8t	1					(Inacti	ive)				:	6	26	4.3	16	0	7	37	5.3	22	0
10/9 at Atl	0	0	0.0	0	0	1	-1	-1.0	-1	0	4	13	3.3	9	. 0	3	5	1.7	8	0 :	6	30	5.0	11	0	6	10	1.7	5	0
10/16 StL	2	12	6.0	9	0	5	3	0.6	5	0	5	17	3.4	6	0	4	8	2.0	3	0 :	3	14	4.7	15	0	10	35	3.5	10	0
10/23 at Min																				:										
11/6 at SD										:	:									:										
11/14 Min																				;										
11/20 TB																				:										
11/24 at Det											:									:										
12/4 at NYG																				:										
12/11 Oak										:										:										
12/18 at KC																				:										
12/25 Chi																				:										
1/1 Det											:									;										
SEASON	14	40	2.9	11t	1	13	27	2.1	8t	1	24	120	5.0	13	0	24	80	3.3	14	0 :	27	118	4.4	17t	1	43	181	4.2	40	0

# INDIVIDUAL STATISTICS, OFFENSE

PASSING		A.Rod	gers																					
9/8 NO 9/18 at Car 9/25 at Chi 10/2 Den 10/9 at Atl 10/16 St SD 11/14 Min 11/20 TB 11/24 at Den 12/14 at NYG 12/11 Oak 12/18 at KC	1 Att 24 17 21 16 15	18 10 16 16 12		Yds 227 99 185 227 127 234	0/0 5 2/5 7 1/9 7 2/12	0	<b>Lg</b> 36 39 24 50t 39 93t	<u>Int</u> 0 0 0 0 0	Rtng 143.6 75.4 134.0 142.4 97.7 154.9			\$\frac{\text{Att}}{11} \\ 13 \\ 17 \\ 17 \\ 23 \\ 13 \\ 13 \\ \end{array}	Second Com 9 9 12 13 14 6	Half Pct 81.8 69.2 70.6 76.5 60.9 46.2	Yds 85 209 112 181 269 76	Sk/Y 1/1 1/1 0// 1/1 0// 1// 2/1 0//	8 0 3 2 0 1 3 2 5 2	22 84 25 61 70	0 1 1 1 1 0	98 151 83 124	.9 .4 .5 .9			
12/25 Chi 1/1 Det SEASON	114	83	72.8	1099	7/41	10	93t	0	132.2			94	63	67.0	932	5/3	9 7	' 84	t 3	3 110	.8			
PASSING		VI.Flyn		. 300	.,							<u> </u>		57.15		5,5	- '	- 01						
9/8 NO 9/18 at Car 9/25 at Chi 10/2 Den 10/9 at Atl 10/16 StL 10/23 at Min 11/6 at SD 11/14 Min 11/20 TB 11/24 at Det 12/4 at NYG 12/11 Oak 12/18 at KC 12/15 Chi 1/1 Det	6 Att 0	First Ha Com	<b>alf</b>	0	(Did Not F (Did Not F	Play) Play) Play) 0 Play)	0	0	0.0			1 1	econd Com	0.0	(D (D 0 (D	id Not P id Not P id Not P 0/0 id Not P id Not P	lay) lay) 0 lay)	0	1		0			
SEASON	0	0	0.0	0	0/0	- 0	0	0	0.0				- 0	0.0	0	0/0	0			0.	0			—
9/8 NO 9/18 at Car 9/25 at Chi 10/2 Den 10/9 at Atl 10/16 StL 10/23 at Min 11/6 at SD 11/14 Min 11/20 TB 11/24 at NYG 12/11 Oak 12/18 at KC 12/25 Chi 1/1 Det SEASON	First No Yd 3 3:0 0 1 1 1 1 1 1 1 1 1 1 1 1 1 1 1 1 1 1	Half	Lg 16 0 0 5 0 7t	TD 0 0 0 0 0 0 1 1	Second No Yds 1 9 1 10 0 0 0 2 15 1 5 2 18	9.0 10.0 0.0 7.5 5.0 9.0	f <u>Lg</u> 9 10 0 8t 5 12	TD 0 0 0 0 1 0 0 0 0 0 0 0 0 0 0 0 0 0 0	Firs No Y 3 4 4 1 1 1 1	nley t Half ds Avg 53 17.7 51 12.8 48 12.0 9 9.0 14 14.0 20 20.0	Lg 20 39 24 9 14 20	TD 0 0 2 0 0 0	No Yds 0 1 1 1' 3 3 2 1! 3 5 0	0 0.0 7 17.0 7 12.3	Lg 5 0 17 15 16 24 0		53 6 83 85 49 35	alf Avg 10.6 6.0 11.9 21.3 24.5 11.7	Lg 14 6 19 43 39 17	1 0 0 1 0 0	No Ye 3 3 4 4 2 3 3 4 4	ond Has Avg 6 18.0 9 49.0 6 18.0 8 6.0 3 16.5 7 15.7	<b>Lg</b> 22 49t 25 11 29t 24	TD 0 1 0 0 1 0 0
			10		1 31	0.1	12				33		9 12	0 14.0	24	•			40		13 21	3 10.0	431	
9/8 NO 9/18 at Car 9/25 at Chi 10/2 Den 10/9 at Atl 10/16 St SD 11/14 Min 11/20 TB 11/24 at DB 12/11 Oak 12/11 Oak 12/18 at KC 12/25 Chi	First No Yd 0 ( 1 1: 1 1: 1 1:	Half s Avg 0 0.0 5 15.0 3 13.0 4 14.0 8 8.0	Lg 0 15 13 15 8 35t	<b>TD</b> 0 0 0 0 0 0 1		1.0 0.0 3.7 17.0 33.0	f Lg 1 0 6 18 70t 0	<u>TD</u> 0 0 0 0 1 1 1 0	Firs No Y 3 0 1 3 2	t Half ds Avg 45 15.0 0 0.0 18 18.0 66 22.0 8 4.0 93 93.0	<b>Lg</b> 36 0 18 50t 7 93t	TD 1 0 0 1 0 1	No Yds 3 33 1 8- 2 2 2 2 1 1	nd Halls Avg 2 10.6 4 84.0 2 11.0 5 12.5 9 9.0 1 11.0	<b>Lg</b> 17	:	35 12 13 14 0	<b>Avg</b> 17.5 12.0	<b>Lg</b> 32t 12 13 14 0	TD 1 0 0 0 0 0 0 0 0 0	No Yo 0 1 1 0 1 6	end Has Avg 0 0.0 0.0 0.0 0.0 0.0 0.0 0.0 0.0 0.0	<b>Lg</b> 0	TD 0 0 0 0 0

	D.Bishop M.Burnett J.Bush N.Collins R.Francois H.Green														
D Rishon	M Rurnett J Rush	N Collins R François H Green													
9/8 NO 11 0 0-0 0-0 0 0 9/18 at Car 9 3 1-13 0-0 0 0 10/2 Den 11 2 1-8 0-0 0 10/9 at Atl 7 2 1-11 0-0 0 10/16 StL 15 5 0-0 0-0 0 0 10/23 at Min 11/6 at SD 11/14 Min 11/20 TB 11/24 at Det 12/4 at NYG 12/11 0ak 12/18 at KC	UT         A         Sk         Int         PD         UT         A         Sk         Int         PD           9         5         0-0         0-0         0         1         0         0.5-5         0-0         1           6         1         1-3         1-0         2         6         1         0-0         0-0         1           6         0         0-0         2-0         2         1         0         1-8         0-0         1           4         1         0-0         0-0         1         0         0         0-0         0-0         0         0           5         2         0-0         0-0         0         3         0         0-0         0-0         0           5         5         0-0         0-0         0         3         0         0-0         0-0         0	UT         A         Sk         Int         PD         UT         A         Sk         Int         PD         UT         A         Sk         Int         PD           6         1         0-0         0-0         0         0         0-0         0-0         0         0         0-0         0-0         0         0         0-0         0-0         0         0         0-0         0-0         0         0         0-0         0-0         0         0         0-0         0-0         0         0         0-0         0-0         0         0         0-0         0-0         0         0         0-0         0-0         0         0         0-0         0-0         0         0         0-0         0-0         0         0         0-0         0-0         0         0         0-0         0-0         0         0         0-0         0-0         0         0         0         0-0         0         0         0         0-0         0         0         0         0         0         0         0         0         0         0         0         0         0         0         0         0         0         0         0													
12/25 Chi 1/1 Det	<u> </u>														
SEASON 58 14 3-32 0-0 0	35 14 1-3 3-0 5 11 11.5-13 1-35 4	9 1 0-0 0-0 1 0 0 0-0 0-0 0 2 4 0-0 0-0 0													
CAREER 173 67 7-61 1-32 11	<u>. 47 17 1-3 4-0 6 . 59 13 1.5-13 2-38 22</u>	388 110 1-1 21-507 83 : 0 0 0-0 0-0 0 : 60 84 1-7 0-0 1													
Dillower	A House M. Innaisano	D laws Hattimana Dias													
D.House UT A Sk Int PD	A.Hawk M.Jennings UT A Sk Int PD UT A Sk Int PD	B.Jones J.Lattimore P.Lee UT A Sk Int PD: UT A Sk Int PD: UT A Sk Int PD													
9/8 NO (Inactive) 9/18 at Car (Inactive) 9/25 at Chi (Inactive) 10/2 Den (Did Not Play) 10/9 at Atl (Inactive) 10/23 at Min 11/6 at SD 11/14 Min 11/20 TB 11/24 at Det 12/4 at NYG 12/11 Oak 12/18 at KC 12/25 Chi 1/1 Det  SEASON 0 0 0-0 0-0 0	3 0 0-0 0-0 1 0 0 0-0 0-0 0  3 0 0-0 0-0 1 0 0 0-0 0-0 0  5 2 0-0 0-0 1 0 0 0-0 0-0 0  5 2 0-0 0-0 1 0 0 0-0 0-0 0  7 6 1-9 0-0 0 0 0 0 0 0-0 0-0 0  25 13 1.5-14 0-0 3 0 0 0-0 0-0 0	UT A Sk Int PD 0 0 0 0-0 0-0 0 0 0 0-0 0-0 0 0 0 0-0 0-0 0 0 0 0-0 0-0 0 0 0 0 0-0 0-0 0 0 0 0 0-0 0-0 0 0 0 0 0-0 0-0 0 0 0 0 0-0 0-0 0 0 0 0 0-0 0-0 0 0 0 0 0 0-0 0-0 0 0 0 0 0 0-0 0-0 0 0 0 0 0 0-0 0-0 0 0 0 0 0 0-0 0-0 0 0 0 0 0 0-0 0-0 0 0 0 0 0 0-0 0-0 0 0 0 0 0-0 0-0 0 0 0 0 0 0-0 0-0 0 0 0 0 0 0-0 0-0 0 0 0 0 0 0-0 0-0 0 0 0 0 0 0-0 0-0 0 0 0 0 0 0-0 0-0 0 0 0 0 0 0-0 0-0 0 0 0 0 0-0 0-0 0 0 0 0 0 0-0 0-0 0 0 0 0 0 0-0 0-0 0 0 0 0 0 0-0 0-0 0 0 0 0 0 0-0 0-0 0 0 0 0 0 0-0 0-0 0 0 0 0 0-0 0-0 0 0 0 0 0-0 0-0 0 0 0 0 0 0-0 0-0 0 0 0 0 0 0-0 0-0 0 0 0 0 0 0-0 0-0 0 0 0 0 0-0 0-0 0 0 0 0 0 0-0 0-0 0 0 0 0 0 0-0 0-0 0 0 0 0 0 0-0 0-0 0 0 0 0 0 0 0-0 0-0 0 0 0 0 0 0-0 0-0 0 0 0 0 0 0-0 0-0 0 0 0 0 0 0-0 0-0 0 0 0 0 0 0-0 0-0 0 0 0 0 0 0-0 0-0 0 0 0 0 0 0-0 0-0 0 0 0 0 0 0 0 0-0 0-0 0-0 0 0 0 0 0 0 0-0 0-0 0-0 0 0 0 0 0 0-0 0-0 0 0 0 0 0 0-0 0-0 0 0 0 0 0 0-0 0-0 0 0 0 0 0 0 0-0 0-0 0 0 0 0 0 0 0 0 0 0-0 0-0 0 0 0 0 0 0 0 0-0 0-0 0 0 0 0 0 0 0 0 0 0 0 0 0 0 0 0 0 0 0													
CAREER 0 0 0-0 0-0 0	: 169 195 10.5-79.5 8-114 32 : 0 0 0-0 0-0 0	43 27 4-25 0-0 0 0 0 0-0 0-0 0 3 1 0-0 0-0 1													
C.Matthews  9/8 NO 3 2 0-0 0-0 0  9/18 at Car 4 3 1-0 0-0 1  9/25 at Chi 4 1 0-0 0-0 0	M.Neal C.Peprah  UT A Sk Int PD UT A Sk Int PD (Inactive) 0 0 0 0 0 0 0 0 0 0 0 0 0 0 0 0 0 0 0	R.Pickett B.Raji S.Shields  UT A Sk Int PD UT A Sk													

	C.Ma	tthew	/S			M.	Neal			C.I	Pep	orah			R.	Pick	ett			B.F	laji				S.SI	hiel	ds		
9/8 NO 9/18 at Car 9/25 at Chi 10/2 Der	r 4 i 4	<b>A</b> 2 3 1	<u>Sk</u> 0-0 1-0 0-0 0-0	0-0 0-0 0-0	PD 0 1 0	<u>UT</u>	(I) (I)	Sk Int nactive) nactive) nactive)	<u>PD</u>	UT 0 2 4	<b>A</b> 0 1 0 1	<u>Sk</u> 0-0 0-0 0-0 0-0	Int 0-0 0-0 0-0 1-2	PD 0 0 1	<u>U</u> 1	F A 2 4 0 1 1 0	<b>Sk</b> 0-0 0-0 0-0 0-0	<u>Int</u> 0-0 0-0 0-0 0-0	<b>PD</b> : 0 : 0 : 0 : 0 : 0	<b>UT</b> 3 3 0 1	A 1 1 1	Sk 0-0 1-12 0-0 0-0	Int 0-0 0-0 0-0 0-0	PD 2 0 0 0 0 0 0 0 0 0 0 0 0 0 0 0 0 0 0	<b>UT</b> 5 1 3	<b>A</b> 1 0 0	<u>Sk</u> 0-0 0-0 0-0 0-0	<u>Int</u> 0-0 0-0 0-0 1-60	PD 3 0 1
10/9 at Atl 10/16 StL 10/23 at Mir	3 - 1 n	1	0-0	0-0	0		(l	nactive) nactive)		7 7	1 2	0-0	1-8 0-0	2		I 4 I 1	0-0 0-0	0-0 0-0	0	2	1 3	0-0 0-0	0-0 0-0	0:	2 5	0	0-0 0-0	0-0 1-0	1
11/6 at SD 11/14 Mir 11/20 TB 11/24 at Det 12/4 at NY	n t																		:					:					
12/11 Oak 12/18 at KC 12/25 Chi 1/1 Det	k i					· · · ·																							
SEASON CAREER	16 113	10 54 25.	<b>2-7</b> 5-163.5		4 13	0	0 3	0-0 0-0 1-9 0-0		24 84		0-0 0-0		5 14		7 13 5 389	0-0 9.5-45.5		0 31			1-12 .5-62.5	0-0 0-0	2 5	16 38	2 7		2-60 4-60	7 16

	D	.Smi	ith				۷.	So'o	to		E.	Wal	lden			Т	.Wi	Ilia	ms			C.V	Vils	on			C.W	000	dson	ı	
9/8	NO	<u>UT</u>	<u><b>A</b></u>	<u>Sk</u> 0-0	<u>Int</u> 0-0	<b>PD</b> 0	<u>UT</u>	<u>A</u>	Sk Int (Inactive)	PD	UT 4	<u>A</u>	<u>Sk</u> 1-13	<u>Int</u> 0-0	<u>PD</u>	<u>U</u>	<u>T</u> 3	<u>A</u>	<u>Sk</u> 0-0	<u>Int</u> 0-0	<u>PD</u> :	<u>UT</u>	<u><b>A</b></u>	<u>Sk</u> 0-0	<u>Int</u> 0-0	<b>PD</b> :	<u>UT</u>	<u><b>A</b></u>	<u>Sk</u> 0-0	<u>Int</u> 0-0	<u>PD</u>
	Car	Ö	Ö	0-0	0-0	0			(Inactive)		4	1	0-0	0-0	0	:	0	·(In	nactive)		` ;	1	Ö	0-0	0-0	0:	6	2	0-0	2-6	2
9/25 at	Chi	0	0	0-0	0-0	0			(Inactive)		3	2	0-0	0-0	0	:	1	0	0-0	0-0	2 :	1	1	0-0	0-0	0 :	2	1	0-0	0-0	0
	Den	0	0	0-0	0-0	0	0	0	0-0 0-0	0	1	3	0-0	0-0	0	:	5	0	0-0	0-0	0 :	2	1	0-0	0-0	0 :	4	1	0-0	1-30	1
10/9 at	Atl	0	0	0-0	0-0	0			(Inactive)		2	3	0-0	0-0	0	:	4	0	0-0	0-0	2 :	2	2	0-0	0-0	0 :	3	1	0-0	0-0	0
10/16	StL	0	0	0-0	0-0	0			(Inactive)		2	2	0-0	0-0	0	:	5	2	0-0	0-0	2 :	0	1	0-0	0-0	0 :	3	1	1-6	0-0	0
10/23 at	Min															:					:					:					
11/6 at	SD															:					:					:					
11/14	Min															:					:					:					
11/20	TB															:					:					:					
11/24 at	Det															:					:					:					
12/4 at	NYG															:					:					:					
12/11	0ak															:					:					:					
12/18 at	KC															;					:					:					
12/25	Chi															:					:					:					
1/1	Det															:					:					:					
SEASON		0	0	0-0	0-0	0	0	0	0-0 0-0	0	16	13	1-13	0-0	1	1	8	3	0-0	0-0	7 :	6	5	0-0	0-0	0	20	6	1-6	3-36	4
CAREER		0	0	0-0	0-0	0	0	0	0-0 0-0	0	35	25	4-41	0-0	2	. 15	6 3	3 2	2-13 1	6-281	70 :	18	14	1-1	0-0	0 :	729	156 1	4.5-102	50-869	180

# INDIVIDUAL STATISTICS, DEFENSE

			J.Wy	nn					F.Z	om	bo																							
			UT	Α	Sk	<u>Int</u>	PD	:	UT	Α	Sk	Int	PD	: UT	. А	S	k	Int	PD	UT	Α	Sk	Int	PD	: UT	Α	Sk	Int	PD :	UT	Α	Sk	Int F	PD
9/8	N	0V	4	<u><b>A</b></u>	1-0	0-0	0				(Inactiv			:		_				:					:									_
9/18 a	t C	Car	3	2	0-0	0-0	0	:			(Inactiv	ve)		:						:					:									
	t C	Chi	2	1	2-16		0	:			(Inactiv	,		:						:					:									
10/2		Den	2	1	0-0			:			(Inactiv	,		:						:					:									
		Atl	1	i		0-0	0	•			(Inactiv			:						:					:									
10/16		StL	'n	i	0-0			:	4	1		0-0	0	:						:					:									
10/23 a		Vin	•	•	0 0	0 0	·	:		•	0 0	0 0	0	:						:					:									
11/6 a		SD						:						:						:					:									
11/14		Vlin						:						:						:					:									
11/14		гВ						:						:						:					:									
								:						:						:					:									
		Det						:						:						:					:									
12/4 a		VYG						:						:						:					:					:				
12/11		Dak						:						:						:					:									
12/18 a		(C						:						:						:					:									
12/25	(	Chi						:						:						:					:									
1/1		Det						:						:						:					:									
SEASO	N		12	6	3-16	0-0	0	:	4	1	0-0	0-0	0	:						:					:									
CAREE	R		19	13	4.5-26.5	0-0	0		49	23	4-34	0-0	0	:						:					:									

# QUARTERBACK SACKS (15-116)

Q U I			AOILO	(10 110)
9/8		New Orleans:	(3-23)	E.Walden 1-13, J.Wynn 1-0, J.Bush 0.5-5, A.Hawk 0.5-5
9/18	at	Carolina:	(4-28)	D.Bishop 1-13, M.Burnett 1-3, C.Matthews 1-0, B.Raji 1-12
9/25	at	Chicago:	(3-24)	J.Wynn 2-16, J.Bush 1-8
10/2		Denver:	(1-8)	D.Bishop 1-8
10/10	at	Atlanta:	(1-11)	D.Bishop 1-11
10/17		St. Louis:	(3-22)	A.Hawk 1-9, C.Matthews 1-7, C.Woodson 1-6
10/24	at	Minnesota:		
10/31	at	San Diego:		
11/7		Minnesota:		
11/21		Tampa Bay:		
11/28	at	Detroit:		
12/5	at	New York Giants:		
12/12		Oakland:		
12/19	at	Kansas City:		
12/26		Chicago:		
1/2		Detroit:		
	9/8 9/18 9/25 10/2 10/10 10/17 10/24 10/31 11/7 11/21 11/28 12/5 12/12 12/19 12/26	9/8 9/18 at 9/25 at 10/2 10/10 at 10/31 at 11/7 11/21 11/28 at 12/5 at 12/12 2t/19 at 12/26	9/8         New Orleans:           9/18         at         Carolina:           9/25         at         Chicago:           10/2         Denver:         10/10           10/10         at         Atlanta:           10/24         at         Minnesota:           10/31         at         San Diego:           11/7         Minnesota:         Tampa Bay:           11/21         Tampa Bay:         Detroit:           12/5         at         New York Giants:           12/12         Oakland:         Vansas City:           12/19         at         Kansas City:           12/26         Chicago:	9/18 at Carolina: (4-28) 9/25 at Chicago: (3-24) 10/2 Denver: (1-8) 10/10 at Atlanta: (1-11) 10/17 St. Louis: (3-22) 10/24 at Minnesota: 10/31 at San Diego: 11/7 Minnesota: 11/21 Tampa Bay: 11/28 at Detroit: 12/5 at New York Giants: 12/12 Oakland: 12/19 at Kansas City: 12/26 Chicago:

# **DEFENSIVE FUMBLE STATISTICS**

FORCED FUMBLES (5)
N.Collins — (1) vs. New Orleans, Sept. 8 (M.Colston)
S.Shields — (1) vs. New Orleans, Sept. 8 (D.Henderson) M.Burnett — (1) at Carolina, Sept. 18 (S.Smith) D.Bishop — (1) vs. Denver, Oct. 2 (D.Fells) M.Burnett — (1) vs. St. Louis, Oct. 16 (S.Jackson)

## **FUMBLE RECOVERIES (3)**

T.Williams — (1) vs. New Orleans, Sept. 8 (M.Colston) C.Woodson — (1) at Carolina, Sept. 18 (S.Smith) M.Burnett — (1) vs. Denver, Oct. 2 (D.Fells)

SEASON TOTALS: (15-116) D.Bishop 3-32, J.Wynn 3-16, C.Matthews 2-7, J.Bush 1.5-13, A.Hawk 1.5-14, M.Burnett 1-3, B.Raji 1-12, E.Walden 1-13, C.Woodson 1-6

**QUARTERBACK HITS (51)** 

```
9/8
                New Orleans:
                                (10)
                                           Ć.Matthews 5, E.Walden 2, D.Bishop 1, B.Raji 1, J.Wynn 1
9/18
                                           C.Matthews 3, E.Walden 2
                     Carolina:
                                (5)
                     Chicago:
9/25
       at
                                (13)
                                           C.Matthews 6, B.Raji 2, E.Walden 2, J.Wynn 2, D.Bishop 1
10/2
                      Denver:
                                (6)
                                           C.Matthews 4, E.Walden 2
10/10
                      Atlanta:
                                (11)
                                           C.Matthews 4, E.Walden 4, J.Bush 1, A.Hawk 1, B.Raji 1
10/17
                    St. Louis:
                                           C.Matthews 4. A.Hawk 1. E.Walden 1
10/24 at
                  Minnesota:
                   San Diego:
10/31
       at
11/7
                  Minnesota:
                  Tampa Bay:
11/21
11/28
                      Detroit:
       at
12/5
            New York Giants:
       at
12/12
                     Oakland:
12/19
                 Kansas City:
12/26
                     Chicago:
                      Detroit:
```

SEASON TOTALS: (51) C.Matthews 26, E.Walden 13, B.Raji 4, J.Wynn 3, D.Bishop 2, A.Hawk 2, J.Bush 1

#### PASSES DEFENSED (43)

	JUL	.S DEI ENS	LD (4.	·
9/8		New Orleans:	(9)	S.Shields 3, B.Raji 2, J.Bush 1, E.Walden 1, T.Williams 1, C.Woodson 1
9/18	at	Carolina:	(8)	M.Burnett 2, C.Woodson 2, J.Bush 1, N.Collins 1, A.Hawk 1, C.Matthews 1
9/25	at	Chicago:	(7)	M.Burnett 2, T.Williams 2, J.Bush 1, C.Peprah 1, S.Shields 1
10/2		Denver:	(6)	C.Peprah 2, M.Burnett 1, A.Hawk 1, S.Shields 1, C.Woodson 1
10/10	at	Atlanta:	(7)	C.Peprah 2, T.Williams 2, J.Bush 1, A.Hawk 1, S.Shields 1
10/17		St. Louis:	(6)	C.Matthews 3, T.Williams 2, S.Shields 1
10/24	at	Minnesota:		
10/31	at	San Diego:		
11/7		Minnesota:		
11/21		Tampa Bay:		
11/28	at	Detroit:		
12/5	at	New York Giants:		
12/12		Oakland:		
12/19	at	Kansas City:		
12/26		Chicago:		
1/2		Detroit:		
CEAC	ONI -	TOTALO: (40) C C	latatata 7	TWilliams 7 M Downst F O Danuah F I Doub 4 O Matthews 4 O

SEASON TOTALS: (43) S.Shields 7, T.Williams 7, M.Burnett 5, C.Peprah 5, J.Bush 4, C.Matthews 4, C.Woodson 4, A.Hawk 3, B.Raji 2, N.Collins 1, E.Walden 1

# INDIVIDUAL STATISTICS, SPECIAL TEAMS

PUN	ITI	NG	٦	Γ.Mast	thay				
			No	<u>Yds</u>	Avg	<u>TB</u>	<u>In20</u>	Lg	Bk Net
9/8		NO	4	170	42.5	1	0	52	0 14.5
9/18	at	Car	3	116	38.7	0	1	47	0 35.0
9/25	at	Chi	6	229	38.2	0	1	47	0 33.2
10/2		Den	1	49	49.0	0	0	49	0 49.0
10/9	at	Atl	2	85	42.5	0	1	43	0 41.0
10/16		StL	5	222	44.4	1	1	67	0 29.2
10/23	at	Min							
11/6	at	SD							
11/14		Min							
11/20		TB							
11/24	at	Det							
12/4	at	NYG							
12/11		0ak							
12/18	at	KC							
12/25		Chi							
1/1		Det							
SEAS	ON		21	871	41.5	2	4	67	0 30.4
CARE	ER		92	3985	43.3	7	29	67	0 36.0

<b>KICKII</b>	NG	М.	Crosby		W. I . W.				
				Kickoffs					
		FG	PAT	Pts	No. Ret	ТВ	TB Pct		
9/8	NO	0/0	6/6	6	3	4	57.1		
9/18 at	Car	3/3	3/3	12	5	2	28.6		
9/25 at	Chi	2/2	3/3	9	3	3	50.0		
10/2	Den	0/0	7/7	7	5	2	28.6		
10/9 at	Atl	4/4	1/1	13	1	6	85.7		
10/16	StL	1/1	3/3	6	2	3	66.7		
10/23 at	Min								
11/6 at	SD								
11/14	Min								
11/20	TB								
11/24 at	Det								
12/4 at	NYG								
12/11	Oak								
12/18 at	KC								
12/25	Chi								
1/1	Det								
SEASON CAREER		10/10 117/147	23/23 211/212	53 562	19 317	20 67	51.3 17.1		

# **ONSIDE KICK RECOVERIES**

OWN KICKS (1/1)

Success – J.Nelson vs. Den (Oct. 2) Failed –

## **OPPONENT KICKS (0/2)**

Success -

Failed – D.Driver vs. NO (Sept. 8), D.Driver at Car (Sept. 18)

KICKOFF	F	.Cobl	b							
RETURNS	No	Yds	Avg	Lg	TD	No	Yds	Avg	Lg	<u>TD</u>
9/8 NO	2	135	67.5	108t	1	:			_	
9/18 at Car	2	48	24.0	30	0	:				
9/25 at Chi	0	0	0.0	0	0	:				
10/2 Den	2	59	29.5	30	0					
10/9 at Atl	3	67	22.3	23	0	:				
10/16 StL	1	16	16.0	16	0	:				
10/23 at Min						:				
11/6 at SD										
11/14 Min						:				
11/20 TB						:				
11/24 at Det										
12/4 at NYG						:				
12/11 Oak						:				
12/18 at KC						:				
12/25 Chi						:				
<u>1/1</u> Det						:				
SEASON	10	325	32.5	108t	1	:				
CAREER	10	325	32.5	108t	1	:				

ADDITIONAL KICKOFF RETURNS: D.Driver 1-5 at Car (Sept. 18), T.Crabtree 1-11 vs. StL (Oct. 16)

PUNT R.Cobb													
RETU	<u>JF</u>	<u>INS</u>	No	Yds	Avg	FC	Lg	TD: No	<u>Yds</u>	Avg	FC	<u>Lg</u>	<u>TD</u>
9/8		NO	1	5	5.0	0	5	0:					
9/18 a	ıt	Car	0	0	0.0	2	0	0 :					
9/25 a	ıt	Chi	5	39	7.8	2	17	0 :					
10/2		Den	2	7	3.5	0	7	0:					
10/9 a	ιt	Atl	2	4	2.0	3	3	0 :					
10/16		StL	0	0	0.0	2	0	0 ;					
10/23 a	ıt	Min						:					
11/6 a	ιt	SD						:					
11/14		Min						:					
11/20		TB						:					
11/24 a	ıt	Det						:					
12/4 a	ιt	NYG						:					
12/11		0ak						:					
12/18 a	ıt	KC						:					
12/25		Chi						:					
1/1		Det											
SEASON		10	55	5.5	9	17	0 :						
CAREER 10				55	5.5	7	17	<u> </u>					
ADDITIO	ADDITIONAL PUNT RETURNS:												

# **SPECIAL TEAMS FUMBLE STATISTICS**

FORCED FUMBLES (0)

**FUMBLE RECOVERIES (0)** 

**BLOCKED KICKS** 

**BLOCKED PUNTS** 

**BLOCKED FIELD GOALS** 

**BLOCKED PATs** 

PACKERS (0)

### **DRIVE STATISTICS**

PACKERS SCORING DRIVES (game-by-game)

	000			(94	.~ ~ <i>,</i> 9	u		
<b>Date</b>	<u>Opponent</u>	<u>Plays</u>	<u>Yards</u>	Time	Result	Qtr	Scoring Play	<b>Quarterback</b>
9/8	New Orleans	9	76	4:52	TD	1	Rodgers 7 pass to G.Jennings	Rodgers
9/8	New Orleans	6	36	3:05	TD	1	Rodgers 3 pass to Nelson	Rodgers
9/8	New Orleans	6	80	3:20	TD	1	Rodgers 32 pass to Cobb	Rodgers
9/8	New Orleans	14	80	6:38	TD	2	Starks 17 run	Rodgers
9/8	New Orleans	12	93	6:12	TD	4	Kuhn 1 run	Rodgers
9/18	at Carolina	11	80	4:50	TD	2	Kuhn 1 run	Rodgers
9/18	at Carolina	5	80	2:37	TD	3	Rodgers 49 pass to G.Jennings	Rodgers
9/18	at Carolina	4	1	1:19	FG	3	Crosby 37 field goal	Rodgers
9/18	at Carolina	8	67	3:31	FG	3	Crosby 19 field goal	Rodgers
9/18	at Carolina	7	33	4:23	FG	3	Crosby 34 field goal	Rodgers
9/18	at Carolina	2	96	0:55	TD	4	Rodgers 84 pass to Nelson	Rodgers
9/25	at Chicago	8	80	3:35	TD	1	Rodgers 6 pass to Finley	Rodgers
9/25	at Chicago	7	60	3:43	TD	2	Rodgers 7 pass to Finley	Rodgers
9/25	at Chicago	11	61	6:21	FG	2	Crosby 37 field goal	Rodgers
9/25	at Chicago	8	53	4:29	FG	3	Crosby 28 field goal	Rodgers
9/25	at Chicago	6	44	3:14	TD	4	Rodgers 10 pass to Finley	Rodgers
10/2	Denver	6	79	3:14	TD	1	Rodgers 50 pass to Nelson	Rodgers
10/2	Denver	7	53	3:32	TD	2	Rodgers 11 run	Rodgers
10/2	Denver	10	80	2:57	TD	2	Rodgers 17 pass to G.Jennings	Rodgers
10/2	Denver	12	80	6:34	TD	3	Rodgers 8 run	Rodgers
10/2	Denver	5	86	3:25	TD	3	Rodgers 16 pass to J.Jones	Rodgers
10/2	Denver	8	46	4:09	TD	4	Rodgers 8 pass to Driver	Rodgers
10/9	at Atlanta	13	70	7:00	FG	2	Crosby 32 field goal	Rodgers
10/9	at Atlanta	8	27	4:14	FG	2	Crosby 35 field goal	Rodgers
10/9	at Atlanta	8	45	3:13	FG	3	Crosby 56 field goal	Rodgers
10/9	at Atlanta	1	70	0:11	TD	3	Rodgers 70 pass to J.Jones	Rodgers
10/9	at Atlanta	7	68	2:21	TD	4	Rodgers 29 pass to G.Jennings	Rodgers
10/9	at Atlanta	12	66	6:22	FG	4	Crosby 30 field goal	Rodgers
10/16	St. Louis	9	49	4:17	FG	1	Crosby 32 field goal	Rodgers
10/16	St. Louis	5	59	1:25	TD	2	Rodgers 35 pass to J.Jones	Rodgers
10/16	St. Louis	1	93	0:13	TD	2	Rodgers 93 pass to Nelson	Rodgers
10/16	St. Louis	11	67	4:43	TD	2	Rodgers 7 pass to Driver	Rodgers

<b>Scoring-Drive</b>	Length,	Regular	Season
_	Packers	Op	ponent

<u>Length</u>	<u>TD</u>	FG	TD	FG
(minus)	0	0	0	0
0—9	0	1	0	0
10—19	0	0	0	0
20-29	0	1	0	1
30—39	1	1	1	0
40-49	2	2	0	0
50-59	2	1	0	1
60-69	3	3	2	2
70—79	3	1	4	4
80-89	8	0	5	0
90—99	3	0	0	0
SEASON	22	10	12	8

Possessions at a glance

D		Avg.	*3-Plays	Snaps/
Reg. Season	No.	<u>Snaps</u>	<u>&amp; Out</u>	<u>TD</u>
Packers	68	5.6	12	15.8
Opponent	68	5.6	14	29.2
* loce if turnover	no firet	downs or soors		

**Game-Opening Drives** 

			Pacl	cers		Opponent					
Game	е		<u>Pts</u>	FD	Yds		<b>Pts</b>	FD	Yds		
9/8		NO	7	4	76		0	0	15		
9/18	at	Car	0	0	0		7	6	85		
9/25	at	Chi	7	6	80		0	1	18		
10/2		Den	0	1	56		0	0	5		
10/9	at	Atl	0	3	46		7	6	80		
10/16		StL	3	3	49		0	2	51		
10/23	at	Min									
11/6	at	SD									
11/14		Min									
11/20		TB									
11/24	at	Det									
12/4	at	NYG									
12/11		Oak									
12/18	at	KC									
12/25		Chi									
1/1		Det									
SEAS	ON		17	17	307		14	15	254		

### Second-Half Opening Drives

			Pac	kers		Opp	onen	t
Gam	e		Pts	FD	Yds	Pts	FD	Yds
9/8		NO	0	0	7	3	5	60
9/18	at	Car	7	2	80	0	0	1
9/25	at	Chi	0	0	-1	0	0	-9
10/2		Den	7	6	71	0	3	67
10/9	at	Atl	0	0	4	0	2	21
10/16		StL	0	3	37	0	1	32
10/23	at	Min						
11/6	at	SD						
11/14		Min						
11/20		TB						
11/24	at	Det						
12/4	at	NYG						
12/11		Oak						
12/18	at	KC						
12/25		Chi						
1/1		Det						
SEASON			14	11	198	3	11	172

### **DRIVE STATISTICS**

### **YARDS-GAINED ANALYSIS**

	1st Down		1st Down 2nd Down		3rd Down 4th Down		Season		By Quarter		By Half											
	Att	<u>Yds</u>	Avg	Att	<u>Yds</u>	Avg	Att	<u>Yds</u>	Avg	Att	<u>Yds</u>	Avg	<u>Att</u>	<u>Yds</u>	Avg	<u>1st</u>	2nd	3rd	<u>4th</u>	<u>1st</u>	2nd	OT
Packers	173	1221	7.1	124	698	5.6	78	609	7.8	3	14	4.7	378	2542	6.7	587	751	728	476	1338	1204	-
Opponents	178	1139	6.4	119	729	6.1	74	427	5.8	8	7	0.9	379	2302	6.1	642	564	406	690	1206	1096	-

### **DRIVE ENGINEERING, REGULAR SEASON**

	Drives	Drives 6	ended by								Points
QB	<b>Started</b>	TD	FG	MFG	<u>PUNT</u>	BLK	DOWN	TO	SAF	CLK	Yielded
A.Rodgers	66	22	10	0	21	0	2	5	0	6	183
M.Flynn	2	0	0	0	0	0	0	1	0	1	0
Packers	68	22	10	0	16	0	2	6	0	7	183
Opponents	68	12	8	1	23	0	6	14	0	4	107

### **RED-ZONE EFFICIENCY**

	<u>Packers</u>	Opponent	<u>Season</u>
Times Penetrated Opponent 20	24	21	Drives Started
Total Scores	23	16	Average Field P
Touchdowns	14	8	Drives Started in P
Field Goals-Attempts	9-9	8-8	Scores
Touchdown Percentage		.381	Touchdowns
Scoring Percentage		.762	Field Goals
Turnovers	0	1	Missed Field G
Downs	1	3	Punts
Missed Field Goals	0	0	Turnovers
Time Ran Out	0	1	Turnover on D
Ended Not Trying To Score	0	0	Ran Out Clock.
Scores From Outside 20	9	4	Drives Started Insi
Touchdowns	8	4	
Field Goals		0	

### **AVERAGE FIELD POSITION**

AVEIGIOE I IEED I GOITIGI		
Season	<u>Packers</u>	Opponent
Drives Started	68	68
Average Field Position	.GB30	OPP27
Drives Started in Plus Territory	10	7
Scores	6	3
Touchdowns	3	2
Field Goals	3	1
Missed Field Goals	0	0
Punts	2	0
Turnovers	0	2
Turnover on Downs	0	2
Ran Out Clock	2	0
Drives Started Inside/At Own 20	14	19

### **GOAL-TO-GO SITUATIONS, REGULAR SEASON**

	Summary					GTG Plays						
	Total	<u>TD</u>	Pct	FG	MFG	TO	CLK	Plays	TD	Pct		
Packers	8	6	.750	2	0	0	0	22	6	.273		
Opponents	13	8	.615	3	0	1	1	35	8	.229		

### **MISCELLANEOUS**

### **WEEKLY INACTIVES**

9/8		New Orleans:	D.House, M.Jennings, M.Neal, D.Sherrod, V.So'oto, R.Taylor, F.Zombo
9/18	at	Carolina:	A.Green, D.House, M.Neal, D.Sherrod, V.So'oto, T.Williams, F.Zombo
9/25	at	Chicago:	N.Collins, A.Green, D.House, M.Neal, D.Sherrod, V.So'oto, F.Zombo
10/2		Denver:	B.Bulaga, N.Collins, R.Grant, B.Jones, J.Lattimore, M.Neal, F.Zombo
10/9	at	Atlanta:	B.Bulaga, N.Collins, D.House, M.Neal, A.Quarless, V.So'oto, F.Zombo
10/16		St. Louis:	A.Green, D.House, R.Francois, C.Clifton, A.Quarless, M.Neal, V.So'oto
10/23	at	Minnesota:	
11/6	at	San Diego:	
11/14		Minnesota:	
11/20		Tampa Bay:	
11/24	at	Detroit:	
12/4	at	New Yourk Giants	S:
12/11		Oakland:	
12/18	at	Kansas City:	
12/25		Chicago:	
1/1		Detroit:	
SEASO	DN T	OTALS: M.Neal	(6), D.House (5), V.So'oto (5), F.Zombo (5), N.Collins (3), A.Green (3), D.Sherrod (3), B.Bulaga

(2), A.Quarless (2), C.Clifton (1), R.Francois (1), R.Grant (1), M.Jennings (1), B.Jones (1), J.Lattimore (1), R.Taylor (1), T.Williams (1)

### **TIME SPENT IN THE LEAD**

		Packers	Packers
Oppo	nent	. In Lead	Trailing
9/8	NO	55:08	0:00
9/18	at Car	27:23	26:57
9/25	at Chi	56:25	0:00
10/2	Den	47:08	3:14
10/9	at Atl	18:53	34:22
10/16	StL	51:53	0:00
10/23	at Min		
11/6	at SD		
11/14	Min		
11/20	TB		
11/24	at Det		
12/4	NYG		
12/11	0ak		
12/18	at KC		
12/25	Chi		
1/1	Det		
SEAS	SON		64:33
SEAS	SON AVG	42:48	10:46

### **NON-OFFENSIVE SCORES**

REGULAR SEASON

Packers (1): R.Cobb 108-yard kick return vs. NO, Sept. 8; C.Woodson 30-yard interception return vs. Den, Oct. 2

Opponent (1): D.Sproles 72-yard punt return vs. NO, Sept. 8

### **TWO-POINT CONVERSIONS**

Packers (0-1):

Opponent (0-1):

### PENALTIES AND REPLAY CHALLENGES

### **PENALTY STATISTICS**

Regular Season	<b>Packers</b>	<b>Opponent</b>
Times Penalized after Offensive Gain	4	8
Gains Wiped Out, Offensive Penalties	34	143
Touchdowns Cost	0	2
Field Goals Cost	0	0
First Downs Lost	1	2
Intentional Grounding Penalties	0	0
Defensive Pass Interference, Times Flagged	1	2
Yards Given Up	8	14
Defensive 3rd/4th Down Flags (kept drive alive)	1	1
Kick/Punt Return Penalties	4	1
Return Yards Wiped Out	38	89

Touchdowns nullified — GREEN BAY (0): — OPPONENTS (2): C.Newton 18-yard pass to G.Olsen at Carolina (Sept. 18), J.Knox 89-yard punt return at Chicago (Sept. 25)

### **2011 REPLAY CHALLENGES**

### PACKERS (2/4)

<b>Date</b>	, Opp.	Initial Ruling Ruling	
9/25	at Chi	J.Peppers fumble recovery	
10/2	vs. Den	A.Rodgers 7-yard rush Overturned, A.Rodgers 8-yard rush, Touchdown	
10/2	vs. Den	A.Rodgers intercepted by J.Wilhite Upheld	
10/9	at Atl	M.Ryan 21-yard pass completion to H.Douglas Overturned, Incomplete	

### **OPPONENTS (0/0)**

Date, Opp. Initial Ruling Ruling

### **REPLAY ASSISTANT (1/2)**

Last two minutes of the nan and overtime, scoring plays									
Date.	, Opp.	Initial Ruling	Ruling						
9/18	at Car	C.Newton 3 pass to B.LaFell, TD	. Upheld						
9/25	at Chi	A.Rodgers 7 pass to J.Finley TD	. Upheld						

### 2011 REGULAR-SEASON PENALTIES ACCEPTED (32)

OFFENSE (20) — False Start (11) — T.Lang twice vs. NO (Sept. 8), twice at Chi (Sept. 25), at Atl (Oct. 9), J.Finley at Car (Sept. 18), T.Crabtree at Car (Sept. 18), J.Sitton at Chi (Sept. 25), M.Newhouse at Chi (Sept. 25), C.Clifton at Chi (Sept. 25), R.Cobb vs. StL (Oct. 16)

Holding (5) — C.Clifton at Car (Sept. 18), J.Sitton at Car (Sept. 18), at Atl (Oct. 9), B.Bulaga at Car (Sept. 18), S.Wells vs. Den (Oct. 2)

Delay of Game (2) - A.Rodgers twice at Chi (Sept. 25)

Offensive Pass Interference (1) -G.Jennings vs. Den (Oct. 2)

**Illegal Substitution (1)** — Green Bay at Atl (Oct. 9)

### DEFENSE (8) —

Offsides (2) — C.Matthews vs. NO (Sept. 8), vs. StL (Oct. 16)

Unnecessary Roughness (2) — C.Woodson vs. NO (Sept. 8), A.Hawk at Atl

Pass Interference (1) — A.Hawk vs. NO (Sept. 8)

Roughing the Passer (1) — D.Bishop at Car (Sept. 18)

Illegal Use of the Hands (2) -C.Woodson at Car (Sept. 18), E.Walden at Atl (Oct. 9)

### SPECIAL TEAMS (4) -

Illegal Block (2) — J.Kuhn vs. NO (Sept. 8), A.Green vs. Den (Oct. 2)

Unsportsmanlike Conduct (1) — Green Bay at Atl (Oct. 9)

Holding (1) — R.Taylor vs. StL (Oct. 16)

### **2011 SUPERLATIVES**

### **LONGEST RETURNS**

### **Packers**

Type	<u>Yards</u>	Opp, Date	<u>Player</u>
Kickoff	108	vs. NO, Sept. 8	R.Cobb
Interception	60	vs. Den, Oct. 2	S.Shields
Interception	35	at Atl, Oct. 9	J.Bush
Kickoff	30	vs. Den, Oct. 2	R.Cobb
Interception	30	vs. Den, Oct. 2	C.Woodson

No. of ret. 20-plus yards in length: 8 (6 kickoffs, 2 interceptions) No. of returns 40-plus yards in length: 2 (1 kickoff, 1 interception)

### Opponent

Type	<u>Yards</u>	Opp, Date	<u>Player</u>		
Punt	72	vs. NO, Sept. 8	D.Sproles		
Kickoff	57	vs. NO, Sept. 8	D.Sproles		
Punt	39	vs. StL, Oct. 16	A.Pettis		
Kickoff	37	vs. Den, Oct. 2	Q.Cosby		
Kickoff	31	vs. Den. Oct. 2	C.Vaughn		

No. of ret. 20-plus yards in length: 11 (7 kickoff, 4 punt) No. of returns 40-plus yards in length: 2 (1 kickoff, 1 punt)

### LONGEST PLAYS FROM SCRIMMAGE

Packers

raras	Opp.	Play
93t	StL	A.Rodgers to J.Nelson
84t	at Car	A.Rodgers to J.Nelson
70t	at Atl	A.Rodgers to J.Jones
61	Den	A.Rodgers to R.Cobb
50t	Den	A.Rodgers to J.Nelson

Long run:

10	at Car	J.Starks
22	Den	J.Starks
7t	NÓ	J.Starks
5	StL	J.Starks
4	at Car	.I Starks

No. plays 20-plus yards: 25 (23 pass, 2 run) No. plays 40-plus yards: 8 (7 pass, 1 run)

Opponent

Yards	Opp.	Play
62	at Car	C.Newton to S.Smith
45	StL	S.Bradford to L.Kendricks
44	Den	K.Orton to B.Lloyd
40	at Chi	J.Cutler to J.Knox
37	at Chi	J.Cutler to D.Hester

ong run

28	Den	W.McGahee
21	NO	P.Thomas
17	at Atl	J.Jones
15	at Atl	M.Turner
13	StL	S.Jackson

No. plays 20-plus yards: 30 (28 pass, 2 rush) No. plays 40-plus yards: 4 (4 pass)

### WEEKLY INDIVIDUAL STATISTICAL LEADERS

### **PACKERS WEEKLY LEADERS**

				Rush					Receiving				
			Scoring Passing	Carries		Yards	:	Receptions	Yards	Tackles (Solo)	Sacks		
9/8		New Orleans:	R.Cobb 12: A.Rodgers 312	: J.Starks	12	J.Starks	57:	G.Jennings 7	G.Jennings 89	D.Bishop 11	: 2 tied with 1		
9/18	at	Carolina:	M.Crosby 12: A.Rodgers 308	J.Starks	9	: J.Starks	85 :	J.Finley 5	J.Nelson 84	D.Bishop 9	: 4 tied with 1		
9/25	at	Chicago:	J.Finley 18: A.Rodgers 297	R.Grant	17	: R.Grant	92 :	G.Jennings 9	G.Jennings 119	D.Bishop 7	J.Wynn 2		
10/2		Denver:	A.Rodgers 12: A.Rodgers 408	J.Starks	13	: J.Starks	63 :	G.Jennings 7	G.Jennings 103	D.Bishop 11	D.Bishop 1		
10/9	at	Atlanta:	M.Crosby 13: A.Rodgers 396	J.Starks	12	: J.Starks	40 :	J.Jones 5	J.Jones 140	2 tied with 7	D.Bishop 1		
10/16		St. Louis:	4 tied with 6 : A.Rodgers 310	J.Starks	13	: J.Starks	49 :	G.Jennings 6	J.Nelson 104	D.Bishop 15	3 tied with 1		
10/23	at	Minnesota:	<u>:</u>	:		:	:		:	:	:		
10/30	at	San Diego:	:	:		:	:		:	:	:		
11/6		Minnesota:	:	:		:	:		:	:	:		
11/14		Tampa Bay:	:	:		:	:		:	:	:		
11/20	at	Detroit:	:	:			:		:	:	:		
11/24	at	N.Y. Giants:	:				:			:	:		
12/4		Oakland:				:			:	:	:		
12/11	at	Kansas City:	:	:		:	•		:	:	:		
12/18		Chicago:	:	:		:	:		:	:	:		
1/1		Detroit:		:		:	:		:	:	:		
			:	:		:	:		:	:	:		

### **OPPONENTS WEEKLY LEADERS**

			Rush					Receiving							
			Scoring	Passing	Carries		Yards	:	Reception	ns:	Yards	Tackles (Solo	)	Sacks	
9/8		New Orleans:	J.Kasay 10	D.Brees 419	M.Ingram	13	M.Ingram	40	D.Sproles	7:	D.Henderson 100	2 tied with	7	2 tied with	1
9/18	at	Carolina:	O.Mare 11	C.Newton 432	C.Newton	10	C.Newton	53	J.Stewart	8 :	S.Smith 156	J.Anderson	7	C.Johnson	1
9/25	at	Chicago:	3 tied with 6	J.Cutler 302	M.Forte	9	J.Cutler	11:	M.Forte	7:	J.Knox 84	L.Briggs	10	2 tied with	1
10/2		Denver:	E.Decker 12	K.Orton 273	: W.McGahee	15	: W.McGahee	103:	B.Lloyd	8:	B.Lloyd 136	D.Williams	7	V.Miller	2
10/9	at	Atlanta:	2 tied with 6	M.Ryan 167	M.Turner	16	M.Turner	56:	2 tied with	6:	T.Gonzalez 60	S.Weatherspoon	11	: 4 tied with	1
10/16		St. Louis:	Josh.Brown 3	S.Bradford 321	S.Jackson	18	S.Jackson	96:	G.Salas	8 :	D.Alexander 91	J.Laurinaitis	8	G.Gibson	1
10/23	at	Minnesota:			:		:	:		:				:	
10/30	at	San Diego:			:		:	:		:				:	
11/6		Minnesota:			:		:	:		:				:	
11/14		Tampa Bay:			:		:	:		:				:	
11/20	at	Detroit:			:		:	:		:				:	
11/24	at	N.Y. Giants:			:			:		:				:	
12/4		Oakland:			:									:	
12/11	at	Kansas City:						:		- :					
12/18		Chicago:					:			:				•	
1/1		Detroit:			:		:	:		:				:	

### **TURNOVER STATISTICS AND NOTES**

<u> I</u>	Aŀ	<b>(E</b> /	AW/	AY A	AN/	ALYS	SIS				
			acker Take	s	P	acker Give	rs				
1		F	١way	3	/	Aways	s			NFC	NFL
1		<u>Int</u>	<u>Fum</u>	<u>Tot</u>	<u>Int</u>	<u>Fum</u>	<u>Tot</u>	<u>Diff</u>	<u>Cum</u>	<b>Rank</b>	<u>Rank</u>
N	0	0	1	1	0	0	0	+1	+1	3t	6t
Ca		3	1	4	0	1	1	+3	+4	2t	3t
Ch	ni	2	0	2	1	1	2	0	+4	3t	5t
	ΕN	-	1	4	2	0	2	+2		3	5
At		2	0	2	0	1	1	+1	+7	3	4t
_	TL	1	0	1	1	0	1	0	+7	3	4
Mi											
_	YΕ										
SE	_										
	IN										
TE	_										
De											
	YG.										
	AK										
KC											
CI											
	ET	44	•	4.4		•	_	. 7	.40	•	4
10	otal	11	3	14	4	3	7	+7	+13	3	4
нс	OME	GA	MES U	PPER	CASE	D IN B	OLD				

Regular-Season Takeaw	ay Breako	<u>lown</u>
_	<u>Packers</u>	Opponent
Total	14	7
Interceptions	11	4
Fumble Rec	3	3
Points off Turnovers	40	17
Touchdowns	4	2
Field Goals	4	1
Didn't attempt score	1	0
REGULAR-SEASON TOUG Packers (1): C.Woodson 3 return vs. Den, Oct. 2		

2011 RECORD WHEN
When Record
+4 turnover margin0-0
+3 turnover margin1-0
+2 turnover margin1-0
+1 turnover margin2-0
even turnover margin 2-0
-1 turnover margin 0-0
-2 turnover margin 0-0
-3 turnover margin 0-0
-4 turnover margin 0-0
recording 0 takeaways 0-0
recording 1 takeaway 2-0
recording 2 takeaways 2-0
recording 3 takeaways 0-0
recording 4 takeaways 2-0
recording 5 takeaways 0-0
recording 0 giveaways 1-0
recording 1 giveaway 3-0
recording 2 giveaways 2-0
recording 3 giveaways 0-0
recording 4 giveaways 0-0
recording 5 giveaways 0-0
recording 0 interceptions 1-0
recording 1 interception 1-0
recording 2 interceptions 2-0
recording 3 interceptions 2-0
recording 4 interceptions 0-0
surrendering 0 interceptions3-0
surrendering 1 interception2-0
surrendering 2 interceptions1-0
surrendering 3 interceptions0-0
recovering 0 fumbles 3-0
recovering 1 fumble 3-0
recovering 2 fumbles 0-0
recovering 3 fumbles 0-0
losing 0 fumbles
losing 1 fumble
losing 3 fumbles
losing o fullibles

### **TAKEAWAY SUMMARY (14)**

IAN	LH	WAI JU	IVIIVIAK I (14)
9/8		New Orleans:	T.Williams (fumble recovery)
9/18	at	Carolina:	C.Woodson 3 (2 interceptions, fumble recovery), M.Burnett (interception)
9/25	at	Chicago:	M.Burnett 2 (2 interceptions)
10/2		Denver:	M.Burnett (fumble recovery), C.Peprah (interception), S.Shields (interception),
			C.Woodson (interception)
10/9	at	Atlanta:	C.Peprah (interception), J.Bush (interception)
10/16		St. Louis:	S.Shields (interception)
10/23	at	Minnesota:	
10/30	at	San Diego:	
11/6		Minnesota:	
11/14		Tampa Bay:	
11/20	at	Detroit:	
11/24	at	N.Y. Giants:	
12/4		Oakland:	
12/11	at	Kansas City:	
12/18		Chicago:	
1/1		Detroit:	

SEASON TOTALS: M.Burnett 4 (3 interceptions, fumble recovery), C.Woodson 4 (3 interceptions, fumble recovery), C.Peprah 2 (2 interceptions), S.Shields 2 (2 interceptions), J.Bush (interception), T.Williams (fumble recovery)

### **TAKEAWAY POINTS**

Pack	ers (40	))		
<u>Date</u>	Opp.	Turnover	Result	<b>Points</b>
9/8	NO	Fumble	TD	7
9/18	at Car	Interception	FG	3
9/18	at Car	Fumble	FG	3
9/18	at Car	Interception	FG	3
10/2	Den	Interception	TD	7
10/2	Den	Fumble	TD	7
10/2	Den	Interception	TD	7
10/9	at Atl	Interception	FG	3

Oppo	onent (	17)		
Date	Opp.	Turnover	Result	Points
9/18	at Car	Fumble	FG	3
9/25	at Chi	Fumble	TD	7
10/9	at Atl	Fumble	TD	7

### **GIVEAWAY SUMMARY (7)**

		11711 00	101101174144
9/8		New Orleans:	(none)
9/18	at	Carolina:	R.Cobb (fumble)
9/25	at	Chicago:	A.Rodgers (interception), J.Starks (fumble)
10/2		Denver:	A.Rodgers (interception), M.Flynn (interception)
10/9	at	Atlanta:	R.Grant (fumble)
10/16		St. Louis:	A.Rodgers (interception)
10/23	at	Minnesota:	
10/30	at	San Diego:	
11/6		Minnesota:	
11/14		Tampa Bay:	
11/20	at	Detroit:	
11/24	at	N.Y. Giants:	
12/4		Oakland:	
12/11	at	Kansas City:	
12/18		Chicago:	
1/1		Detroit:	

SEASON TOTALS: A.Rodgers (3 interceptions), R.Cobb (fumble), M.Flynn (interception), R.Grant (fumble), J.Starks (fumble)

### **PLAYER PARTICIPATION**

								_	_	<u> </u>									
NFL WEEK	1	2	3	4	5	6	7	8	9	10	11 12	13	14	16	17		eason		
<u>Player</u>	NO	at CAR	at CHI	DEN	at ATL	STL	at MIN	at SD	MIN	TB	at DET at NYG	OAK	at KC	CHI	DET		GS I		
Bishop, Desmond	MLB	MLB	MLB	MLB	MLB	MLB										6	6	0	0
Borel, Diondre	PS	PS	PS	PS	PS	PS										-	-	-	-
Bulaga, Bryan	RT	RT	RT	INA	INA	RT										4	4	0	2
Burnett, Morgan	SS	SS	FS	FS	FS	FS										6	6	0	0
Bush, Jarrett	SUB	SUB	SUB	SUB	SUB	SUB										6	0	0	0
Clifton, Chad	LT	LT	LT	LT	LT	INA										5	5	0	1
Cobb, Randall	SUB	SUB	SUB	SUB	SUB	SUB										6	0	0	0
Collins, Nick	FS	FS	INA	INA	INA	IR										2	2	0	3
Crabtree, Tom	SUB	TE	TE	SUB	TE	TE										6	4	0	0
Crosby, Mason	SUB	SUB	SUB	SUB	SUB	SUB										6	0	0	0
Dietrich-Smith, Evan		SUB	SUB	SUB	SUB	SUB										6	0	0	0
Dominguez, Ray	PS	PS	PS	PS	PS	DNP										0	0	1	0
																6			
Driver, Donald	WR	WR	WR	WR	WR	SUB										-	5	0	0
Finley, Jermichael	TE	SUB	TE	TE	TE	SUB										6	4	0	0
Flynn, Matt	DNP	DNP	DNP	SUB	DNP	DNP										1	0	5	0
Francois, Robert	SUB	SUB	SUB	SUB	SUB	INA										5	0	0	1
Genus, Sampson	PS	PS	PS	PS	PS	PS										-	-	-	-
Goode, Brett	SUB	SUB	SUB	SUB	SUB	SUB										6	0	0	0
Grant, Ryan	RB	RB	RB	INA	RB	RB										5	5	0	1
Green, Alex	SUB	INA	INA	SUB	SUB	INA										3	0	0	3
Green, Howard	SUB	SUB	SUB	SUB	SUB	SUB										6	0	0	0
Gurley, Tori	PS	PS	PS	PS	PS	PS										-	_	_	-
Guy, Lawrence	IR	IR	IR	IR	IR	IR										_	_	_	_
Harrell, Graham	PS	PS	PS	PS	PS	PS										_	_	_	_
Hawk, A.J.	BLB	BLB	BLB	BLB	BLB	BLB										6	6	0	0
House, Davon	INA	INA	INA	DNP	INA	INA										0	0	1	5
																•			
Jennings, Greg	WR	WR	WR	WR	WR	WR										6	6	0	0
Jennings, M.D.	INA	SUB	SUB	SUB	SUB	SUB										5	0	0	1
Jones, Brad	SUB	SUB	SUB	INA	SUB	SUB										5	0	0	1
Jones, James	SUB	SUB	SUB	SUB	SUB	SUB										6	0	0	0
Jones, Johnny	-	-	PS	PS	PS	PS										-	-	-	-
Kuhn, John	SUB	FB	SUB	SUB	SUB	FB										6	2	0	0
Lang, T.J.	LG	LG	LG	LG	LG	LG										6	6	0	0
Lattimore, Jamari	SUB	SUB	SUB	INA	SUB	SUB										5	0	0	1
Lee, Pat	SUB	SUB	SUB	SUB	SUB	SUB										6	0	0	0
Masthay, Tim	SUB	SUB	SUB	SUB	SUB	SUB										6	0	0	0
Matthews, Clay	LOLB	LOLB	LOLB	LOLB	LOLB	LOLB										6	6	0	0
Neal, Mike	INA	INA	INA	INA	INA	INA										0	0	0	6
Nelson, Jordy	3WR	SUB	SUB	3WR	SUB	WR										6	3	0	0
Newhouse, Marshall		SUB	SUB	RT	RT	LT										6	3	0	Ō
Newton, Cecil	-		-	-	-	PS										-	-	-	-
Peprah, Charlie	SUB	SUB	SS	SS	SS	SS										6	4	0	0
Pickett, Ryan	LDE	LDE	LDE	LDE	LDE	LDE										6	6	0	0
Quarless, Andrew		SUB	SUB	SUB	INA	INA										4	0	0	2
	SUB																		
Raji, B.J.	NT	NT OB	NT OB	NT	NT	NT										6 6	6	0	0
Rodgers, Aaron	QB	QB	QB	QB	QB	QB										O	6	0	0
Ross, Brandian	PS	PS	PS	PS	PS	PS										-	-	-	-
Saine, Brandon	PS	PS	PS	PS	PS	PS										-	-	-	-
Sherrod, Derek	INA	INA	INA	SUB	SUB	DNP										2	0	1	3
Shields, Sam	3CB	RCB	3CB	SUB	SUB	SUB										6	3	0	0
Sitton, Josh	RG	RG	RG	RG	RG	RG										6	6	0	0
Smith, D.J.	SUB	SUB	SUB	SUB	SUB	SUB										6	0	0	0
Smithson, Shaky	IR	IR	IR	IR	IR	IR										-	-	-	-
So'oto, Vic	INA	INA	INA	SUB	INA	INA										1	0	0	5
Starks, James	SUB	SUB	SUB	RB	SUB	SUB										6	1	0	0
Taylor, Ryan	INA	SUB	SUB	SUB	SUB	SUB										5	0	0	1
Walden, Erik	ROLB	ROLB	ROLB	ROLB	ROLB	ROLB										6	6	0	0
Wells, Scott	C	C	C	C	C	C										6	6	0	0
West, Chastin	PS	PS	-	-	_	-										-	-	-	-
Williams, D.J.	SUB	SUB	SUB	SUB	SUB	SUB										6	0	0	0
Williams, Tramon				RCB	RCB											5	5	0	1
	RCB	INA	RCB			RCB										•	-		-
Wilson, C.J.	SUB	SUB	SUB	SUB	SUB	SUB										6	0	0	0
Woodson, Charles	LCB	LCB	LCB	LCB	LCB	LCB			1							6	6	0	0
		DDE	CLID	DDC	DDE	DDE										^			
Wynn, Jarius Zombo, Frank	SUB	RDE INA	SUB INA	RDE INA	RDE INA	RDE SUB										6	4 0	0	0 5

STARTERS IN BOLD AT POSITION; DNP — Did not play; INA — Inactive; IR — Injured reserve; PS — Practice squad; SUB — Substitute; 5DB — started as fifth defensive back; 5LB — started as fifth linebacker; 2TE — started as second tight end; 3WR — started as third wide receiver; 3CB — started as third cornerback

### SEASON-HIGHS/W-L BREAKDOWN

### **INDIVIDUAL**

Longest Scoring Run — 17, J.Starks, Sept. 8 vs. New Orleans Longest Non-Scoring Run — 40, J.Starks, Sept. 18 at Carolina Longest Scoring Pass — 93, J.Nelson, Oct. 16 vs. St. Louis Longest Non-Scoring Pass — 61, R.Cobb, Oct. 2 vs. Denver Longest Kickoff Return — 108, R.Cobb, Sept. 8 vs. New Orleans Longest Punt Return — 17, R.Cobb, Sept. 25 at Chicago Longest Interception Return — 60, S.Shields, Oct. 2 vs. Denver Longest Punt — 67, T.Masthay, Oct. 16 vs. St. Louis Longest Field Goal — 56, M.Crosby, Oct. 9 at Atlanta Most Field Goals Made — 4, M.Crosby, Oct. 9 at Atlanta Most Field Goals Made — 4, M.Crosby, Oct. 9 at Atlanta Most Field Goals Made — 4, M.Crosby, Oct. 9 at Atlanta Most Touchdowns — 3, J.Finley, Sept. 25 at Chicago

Most Rushing Attempts — 17, R.Grant, Sept. 25 at Chicago Most Rushing Yards — 92, R.Grant, Sept. 25 at Chicago Most Passing Attempts — 39, A.Rodgers, Oct. 9 at Atlanta

Most Passing Yards — 408, A.Rodgers, Oct. 2 vs. Denver Most Touchdown Passes — 4, A.Rodgers, Oct. 2 vs. Denver

Most Receptions — 9, G.Jennings, Sept. 25 at Chicago Most Receiving Yards — 140, J.Jones, Oct. 9 at Atlanta Most Total Yards from Scrimmage — 140, J.Jones, Oct. 9 at Atlanta

Most Defensive Interceptions — 2, twice, most recently M.Burnett, Sept. 25 at Chicago Most Tackles — 20, D.Bishop, Oct. 16 vs. St. Louis Most Solo Tackles — 15, D.Bishop, Oct. 16 vs. St. Louis Most Sacks — 2, J.Wynn, Sept. 25 at Chicago Most Passes Defensed — 3, twice, most recently C.Matthews, Oct. 16 vs. St. Louis

### TEAM

Offensive Most...

First Downs — 26, Oct. 2 vs. Denver
Rushing Attempts — 32, Oct. 16 vs. St. Louis
Rushing Yards — 124, Sept. 18 at Carolina
Pass Attempts — 39, twice, most recently Oct. 9 at Atlanta
Completions — 29, Oct. 2 vs. Denver
TDs Thrown — 4, Oct. 2 vs. Denver
Int. Thrown — 2, Oct. 2 vs. Denver
Net Passing Yards — 396, Oct. 2 vs. Denver
Officeries Divers — 396, Oct. 2 vs. Denver

Offensive Plays — 69, twice, most recently Oct. 2 vs. Denver Total Offense — 507, Oct. 2 vs. Denver Time of Possession — 37:29, Sept. 25 at Chicago Turnovers — 2, twice, most recently Oct. 2 vs. Denver Fumbles — 1, three times, most recently Oct. 9 at Atlanta Fumbles Lost—1, three times, most recently Oct. 9 at Atlanta

Longest Scoring Drives

Plays — 14, Sept. 8 vs. New Orleans Yards — 96, Sept. 18 at Carolina Time — 7:00, Oct. 9 at Atlanta Shortest Scoring Drives Plays — 1 twice most recently Oct

Plays — 1, twice, most recently Oct. 16 vs. St. Louis Yards — 1, Sept. 18 at Carolina

Time — 0:11, Oct. 9 at Atlanta

Defensive Fewest...

First Downs Allowed — 12, Sept. 25 at Chicago
Rushing Att. Allowed — 12, Sept. 25 at Chicago
Rushing Yards Allowed — 13, Sept. 25 at Chicago
Pass Att. Allowed — 32, twice, most recently Oct. 9 at Atlanta
Pass Comp. Allowed — 18, Oct. 9 at Atlanta
Net Passing Yards Allowed — 156, Oct. 9 at Atlanta
Total Plays Allowed — 52, Sept. 25 at Chicago
Total Yards Allowed — 251, Oct. 9 at Atlanta

### Defensive Most...

Takeaways — 4, twice, most recently Oct. 2 vs. Denver Interceptions — 3, twice, most recently Oct. 2 vs. Denver Fumbles Forced — 1, four times, most recently Oct. 16 vs. St. Louis Fumbles Recovered — 1, three times, most recently Oct. 2 vs. Denver Passes Defensed — 9, Sept. 18 at Carolina Sacks — 4, Sept. 18 at Carolina

2011	2011 regular season			regular se	ason	2009 r	egular sea	son	1992-pre		
Home	Road	Overall :	Home	Road	Overall	: Home	Road	Overall	: Home	Road	Overall
Overall	3-0	6-0	7-1	3-5	10-6	6-2	5-3	11-5	117-38	78-78	193-116
On Grass	2-0	5-0	7-1	1-2	8-3	6-2	3-2	9-4	117-38	48-31	163-69
On Artificial Surfaces	1-0	1-0	0-0	2-3	2-3	: 0-0	2-1	2-1	: 0-0	30-47	30-47
In Open-Air Stadiums	2-0	5-0	7-1	2-3	9-4	6-2	2-2	8-4	117-38	51-48	166-86
In Indoor Stadiums	1-0	1-0	0-0	1-2	1-2	: 0-0	3-1	3-1	: 0-0	27-29	27-29
vs. Division Opponents	1-0	1-0	3-0	1-2	4-2	: 2-1	2-1	4-2	: 53-13	35-33	88-46
vs. NFC	3-0	5-0	6-0	2-4	8-4	: 5-1	4-2	9-3	91-25	60-58	149-83
vs. AFC	0-0	1-0	1-1	1-1	2-2	: 1-1	1-1	2-2	26-13	18-20	44-33
When scoring first	1-0	3-0	5-1	2-4	7-5	6-1	3-1	9-2	: 79-15	51-32	128-47
When Opponent scored first1-0	2-0	3-0	2-0	1-1	3-1	: 0-1	2-2	2-3	: 37-23	27-46	64-69
In overtime	0-0	0-0	0-1	0-1	0-2	: 0-0	0-0	0-0	5-3	1-5	6-8
When leading after first quarter	1-0	4-0	3-1	1-2	4-3	: 4-1	3-1	7-2	65-11	44-20	107-31
When leading at halftime	1-0	4-0	5-0	3-3	8-3	6-0	5-1	11-1	90-8	62-24	150-32
When leading after third quarter3-0	3-0	6-0	6-0	3-4	9-4	5-0	4-1	9-1	96-5	72-20	166-25
When trailing after first quarter	2-0	2-0	1-0	2-0	3-0	0-1	1-1	1-2	24-20	13-36	37-56
When trailing at halftime0-0	2-0	2-0	2-0	0-1	2-1	0-1	0-2	0-3	18-25	13-48	31-73
When trailing after third quarter	0-0	0-0	0-1	0-1	0-2	1-2	1-2	2-4	13-30	3-58	16-88
When tied at halftime	0-0	0-0	0-1	0-1	0-2	: 0-1	0-0	0-1	9-5	3-6	12-11
On Thursday	0-0	1-0	0-0	0-0	0-0	0-0	1-0	1-0	2-0	3-5	5-5
On Friday	0-0	0-0	0-0	0-0	0-0	: 0-0	0-0	0-0	: 0-0	1-0	1-0
On Saturday	0-0	0-0	0-0	0-0	0-0	: 0-0	0-0	0-0	: 1-0	2-0	3-0
On Sunday/Early Games	1-0	2-0	3-1	2-3	5-4	3-1	3-1	6-2	79-23	37-40	114-63
On Sunday/Late Afternoon Games	1-0	2-0	2-0	1-0	3-0	1-1	1-1	2-2	18-8	15-17	33-25
On Sunday/Night Games0-0	1-0	1-0	2-0	0-1	2-1	: 1-0	0-0	1-0	9-2	8-2	17-4
On Monday	0-0	0-0	0-0	0-1	0-1	1-0	0-1	1-1	9-5	11-14	20-19
When Packers had 100-yard rusher 0-0	0-0	0-0	0-0	0-1	0-1	: 1-0	2-0	3-0	33-8	25-8	58-16
When Packers had 100-yard receiver 2-0	2-0	4-0	5-1	1-2	6-3	· 4-0	2-3	6-3	53-14	31-28	82-42
When Packers had 300-yard passer3-0	5-0	4-0	1-1	1-2	2-3	2-0	1-2	3-2	26-11	23-15	47-26
When Opponent had 100-yard rusher 1-0	0-0	1-0	1-0	1-1	2-1	: 0-1	1-0	1-1	: 19-16	15-23	34-39
When Opponent had 100-yard receiver 2-0	1-0	3-0	2-1	0-1	2-2	2-0	0-1	2-1	34-13	20-28	54-41
When Opponent had 300-yard passer2-0	2-0	5-0	2-0	0-1	2-1	0-0	0-1	0-1	14-7	12-14	24-21
		:				•			•		

### TRANSACTIONS BY DATE

3/2	Waived LB A.J. Hawk, TE Donald Lee	9/3	Waived WR Diondre Borel,
	and S Derrick Martin		S Anthony Bratton, T Chris
3/3	Re-signed LB A.J. Hawk		Campbell, T/G Ray Dominguez, NT
3/4	Re-signed S Charlie Pepeah		Chris Donaldson, LB Ricky Elmore,
7/28	Signed WR Diondre Bore, S Anthony		C Sampson Genus, CB Josh Gordy,
	Bratton, T Ray Dominguez, C		WR Tori Gurley, QB Graham
	Sampson Genus, WR Tori Gurley,		Harrell, FB Jon Hoese, LB Cardia
	FB Jon Hoese, S M.D. Jennings, LB		Jackson, DE Eli Joseph, LB Elijah
	Elijah Joseph, LB Jamari Lattimore,		Joseph and S Anthony Levine, C/G
	CB Brandian Ross, RB Brandon		Nick McDonald, RB Dimitri Nance
	Saine, T Theo Sherman, WR Shaky		waived, CB Brandian Ross, NT Jay
	Smithson, LB Vic So'oto and WR		Ross, RB Brandon Saine, WR Kerry
	Kerry Taylor		Taylor, S/CB Brandon Underwood
7/29	Waived LB Nick Barnett, LB Brandon		and WR Chastin West; Traded
	Chillar, DE Justin Harrell, LB Brady		FB Quinn Johnson to Tennessee
	Poppinga and T Mark Tauscher		Titans for undisclosed draft choice;
	released; S Michael Greco and LB		Traded G Caleb Schlauderaff to
	Curtis Young; Signed WR Randall		New York Jets for undisclosed draft
	Cobb, TE D.J. Williams, G Caleb		choice; Placed DE Lawrence Guy
	Schlauderaff, LB D.J. Smith, LB		and WR Shaky Smithson on injured
	Ricky Elmore, TE Ryan Taylor, DE		reserve
	Lawrence Guy, DE Chris Donaldson,	9/4	Signed WR Diondre Borel, T/G Ray
	DE Elisha Joseph		Dominguez, C Sampson Genus,
7/30	Signed T Derek Sherrod, RB Alex		WR Tori Gurley, QB Graham
	Green and CB Davon House;		Harrell, CB Brandian Ross, RB
	Re-signed K Mason Crosby, TE		Brandon Saine and WR Chastin
	Spencer Havner and WR Brett	0 (0.0	West to practice squad
	Swain	9/20	WR Chastin West signed by
7/31	Re-signed FB John Kuhn	0/01	Jacksonville Jaguars
8/1	Re-signed WR James Jones	9/21	Signed DL Johnny Jones to practice
8/3	Signed LB K.C. Asiodu	10/12	squad Signed G/T Ray Dominguez to active
8/15	Waived LB Diyral Briggs	10/12	roster; Placed S Nick Collins on
8/28	Waived TE Spencer Havner, T Theo		injured reserve
	Sherman and WR Brett Swain	10/13	Signed C/G Cecil Newton to practice
8/30	Waived WR Antonio Robinson, LB	. 0, 10	squad
	K.C. Asiodu and G Adrian Battles		04000

### TRANSACTIONS BY PLAYER

Joseph, Elijah – LB

Asiodu, K.C. - LB 8/3/11 Signed 8/28/11 Waived Barnett, Nick - LB 7/29/11 Waived Battles, Adrian - G 8/28/11 Waived Borel, Diondre - WR 7/28/11 Signed 9/3/11 Waived 9/4/11 Signed to practice squad Bratton, Anthony - S 9/3/11 Waived Briggs, Diyral - LB 8/15/11 Waived Campbell, Chris - T 9/3/11 Waived Chillar, Brandon - LB 7/29/11 Waived Cobb, Randall - WR 7/29/11 Signed Collins, Nick - S 10/12/11 Placed on injured reserve Crosby, Mason - K 7/30/11 Re-signed Dominguez, Ray - T 7/28/11 Signed 9/3/11 Waived 9/4/11 Signed to practice squad 10/12/11 Signed to active roster Donaldson, Chris - DE 7/29/11 Signed 9/3/11 Waived Elmore, Ricky - LB 7/29/11 Signed

9/3/11 Waived

7/28/11 Signed

9/3/11 Waived

Genus, Sampson - C

9/4/11 Signed to practice squad

9/3/11 Waived Greco, Michael - S 7/29/11 Waived Green, Alex - RB 7/30/11 Signed Gurley, Tori - WR 7/28 /11 Signed 9/3/11 Waived 9/4/11 Signed to practice squad Guy, Lawrence – DE 7/29/11 Signed 9/3/11 Placed on injured reserve Harrell, Graham - QB 9/3/11 Waived 9/4/11 Signed to practice squad Harrell, Justin - DE 7/29/11 Waived Havner, Spencer - TE 7/30/11 Re-signed 8/28/11 Waived Hawk, A.J. - LB 3/2/11 Waived 3/3 Re-signed Hoese, Jon - FB 7/28/11 Signed 9/3/11 Waived House, Davon - CB 7/30/11 Signed Jackson, Cardia - LB 9/3/11 Waived Jennings, M.D. - S 7/28/11 Signed Johnson, Qinn - FB 9/3/11 Traded to Tennessee Titans Jones, James - WR 8/1/11 Re-signed Jones, Johnny - DL 9/21/11 Signed to practice squad

Gordy, Josh - CB

7/28/11 Signed 9/3/11 Waived Joseph, Eli - DE 7/29/11 Signed 9/3/11 Waived Kuhn, John - FB 7/31/11 Re-signed Lattimore, Jamari - LB 7/28/11 Signed Lee, Donald - TE 3/2/11 Waived Levine, Anthony - S 9/3/11 Waived Martin, Derrick - S 3/2/11 Waived McDonald, Nick - C/G 9/3/11 Waived Nance, Dimitri - RB 9/3/11 Waived Newton, Cecil - C/G 10/13/11 Signed to practice squad Peprah, Charlie - S 3/4/11 Re-signed Poppinga, Brady - LB 7/29/11 Waived Robinson, Antonio - WR 8/28/11 Waived Ross, Brandian - CB 7/28/11 Signed 9/3/11 Waived 9/4/11 Signed to practice squad Ross, Jay - NT 9/3/11 Waived Saine, Brandon - RB 7/28/11 Signed 9/3/11 Waived

9/4/11 Signed to practice squad

7/29/11 Signed 9/3/11 Traded to New York Jets Sherman, Theo - T 7/28/11 Signed 8/28/11 Waived Sherrod, Derek - T 7/30/11 Signed Smith, D.J. - LB 7/29/11 Signed Smithson, Shaky - WR 7/28/11 Signed 9/3/11 Placed on injured reserve So'oto, Vic - LB 7/28/11 Signed Swain, Brett - WR 7/30/11 Re-signed 8/28/11 Waived Tauscher, Mark - T 7/29/11 Waived Taylor, Kerry - WR 7/28/11 Signed 9/3/11 Waived Taylor, Ryan - TE 7/29/11 Signed Underwood, Brandon - S/CB 9/3/11 Waived West, Chastin - WR 9/3/11 Waived 9/4/11 Signed to practice squad 9/20/11 Signed by Jacksonville Jaguars Williams, D.J. - TE 7/29/11 Signed

Young, Curtis - LB

7/29/11 Waived

Schlauderaff, Caleb - G

### THE LAST TIME

Regular-Season Games Only

**RUSHING** 

200 Yards Rushing, Individual
BY PACKERS — Ahman Green, Dec. 28, 2003, vs. Denver (218 yards)
BY OPPONENT — Shaun Alexander, Nov. 27, 2006, at Seattle (201 yards)

100 Yards Rushing, Individual
BY PACKERS — Brandon Jackson, Oct. 10, 2010, at Washington (115 yards)
BY OPPONENT — Willis McGahee, Oct. 2, 2011, vs. Denver (103 yards)

100 Yards Rushing, Individual, One Half
 BY PACKERS — Ryan Grant, Oct. 25, 2009, at Cleveland (100 yards in second half)
 BY OPPONENT — Adrian Peterson, Nov. 9, 2008, at Minnesota (112 yards in

second half)

100 Yards Rushing and Receiving, Individual
BY PACKERS — Never
BY OPPONENT — Darrin Nelson, Nov. 13, 1983, at Minnesota (119 yards rushing, 137 receiving)

Two 100-Yard Rushers
BY PACKERS — Ryan Grant (106 yards) and DeShawn Wynn (106), Dec. 28, 2008, vs. Detroit

BY OPPONENT — Tony Dorsett (149 yards) and Robert Newhouse (101), Nov. 12, 1978, vs. Dallas at Milw.

Two 100-Yard Rushers and Two 100-Yard Receivers
BY PACKERS — Ryan Grant (106 yards) and DeShawn Wynn (106), Dec. 28, 2008, vs. Detroit, Donald Driver (111 yards) and Greg Jennings (101 yards), Dec. 28, 2008, vs. Detroit\* BY OPPONENT — Never

\*First time in NFL history

Four Touchdowns Rushing, Individual
BY PACKERS — Dorsey Levens, Jan. 2, 2000, vs. Arizona (8, 1, 5, 1 yards)
BY OPPONENT — DeAngelo Williams, Nov. 30, 2008, vs. Carolina (1, 1, 1, 1 yards)

Three Touchdowns Rushing, Individual
BY PACKERS — Ahman Green, Oct. 20, 2002, vs. Washington (24, 2, 8 yards)
BY OPPONENT — DeAngelo Williams, Nov. 30, 2008, vs. Carolina (1, 1, 1, 1 vards)

Two Touchdowns Rushing, Individual

BY PACKERS — Aaron Rodgers, Oct. 2, 2011, vs. Denver (11, 8 yards) BY OPPONENT — DeAngelo Williams, Nov. 30, 2008, vs. Carolina (1, 1, 1, 1 yards)

**PASSING** 

400 Yards Passing, Individual

BY PACKERS — Aaron Rodgers, Oct. 2, 2011, vs. Denver (408 yards) BY OPPONENT — Cam Newton, Sept. 18, 2011, at Carolina (432 yards)

300 Yards Passing, Individual
BY PACKERS — Aaron Rodgers, Oct. 16, 2011, vs. St. Louis (310 yards)
BY OPPONENT — Sam Bradford, Oct. 16, 2011, vs. St. Louis (321 yards)

Five Touchdown Passes, Individual
BY PACKERS — Brett Favre, Sept. 27, 1998, at Carolina (25, 21, 20, 4, 33 yards)
BY OPPONENT — Donovan McNabb, Dec. 5, 2004, at Philadelphia (41, 9, 41, 6, 12 yards)

Four Touchdown Passes, Individual
BY PACKERS — Aaron Rodgers, Oct. 2, 2011, vs. Denver (50, 17, 16, 8 yards)
BY OPPONENT — Brett Favre, Nov. 1, 2009, vs. Minnesota (12, 51, 2, 16 yards)

Three Touchdown Passes, Individual
BY PACKERS — Aaron Rodgers, Oct. 16, 2011, vs. St. Louis (35, 93, 7 yards)
BY OPPONENT — Kyle Orton, Oct. 2, 2011, vs. Denver (5, 33, 7 yards)

Six Interceptions Thrown, Individual

BY PACKERS — Tom O'Malley, Sept. 17, 1950, vs. Detroit BY OPPONENT — Don Horn, Sept. 26, 1971, vs. Denver at Milw.

Five Interceptions Thrown, Individual
BY PACKERS — Brett Favre, Oct. 30, 2005, at Cincinnati
BY OPPONENT — Rich Gannon, Oct. 28, 1990, vs. Minnesota at Milw.

Four Interceptions Thrown, Individual
BY PACKERS — Brett Favre, Dec. 25, 2005, vs. Chicago
BY OPPONENT — Eli Manning, Dec. 26, 2010, vs. N.Y. Giants

### **RECEIVING**

10 or More Receptions, Individual
BY PACKERS — Donald Driver, Nov. 22, 2007, at Detroit (10 receptions)
BY OPPONENT — Tony Gonzalez, Nov. 4, 2007, at Kansas City (10 receptions)

**200 Yards Receiving, Individual**BY PACKERS — Javon Walker, Sept. 26, 2004, at Indianapolis (200 yards)
BY OPPONENT — Jim Phillips, Nov. 16, 1958, vs. L.A. Rams (208 yards)

100 Yards Receiving, Individual
BY PACKERS — Jordy Nelson, Oct. 16, 2011, vs. St. Louis (104 yards)
BY OPPONENT — Brandon Lloyd, Oct. 2, 2011, vs. Denver (136 yards)

100 Yards Receiving, One Half, Individual
BY PACKERS — James Jones, Oct. 9, 2011, at Atlanta (132 yards in second

BY OPPONENT — Brandon Marshall, Oct. 17, 2010, vs. Miami (102 yards in first half)

Two 100-Yard Receivers

BY PACKERS — Greg Jennings (142 yards) and Jordy Nelson (124 yards), Dec. 26, 2010, vs. N.Y. Giants

BY OPPONENT — Steve Smith and Jonathan Stewart, Sept. 18, 2011, at Carolina (156 and 100 yards)

Four Touchdown Receptions, Individual
BY PACKERS — Sterling Sharpe, Nov. 24, 1994, at Dallas (1, 36, 30, 5 yards)
BY OPPONENT — Never

Three Touchdown Receptions, Individual
BY PACKERS — Jermichael Finley, Sept. 25, 2011, at Chicago (6, 7, 10 yards)
BY OPPONENT — Brian Westbrook, Dec. 5, 2004, at Philadelphia (9, 41, 12

Two Touchdown Receptions, Individual
BY PACKERS — Jermichael Finley, Sept. 25, 2011, at Chicago (6, 7, 10 yards)
BY OPPONENT — Eric Decker, Oct. 2, 2011, vs. Denver (5, 33 yards)

### INTERCEPTIONS

Four Interceptions, Individual

BY PACKERS — Willie Buchanon, Sept. 24, 1978, at San Diego BY OPPONENT — Never

Three Interceptions, Individual
BY PACKERS — Tom Flynn, Oct. 28, 1984, vs. Detroit
BY OPPONENT — Vencie Glenn, Dec. 27, 1992, at Minnesota

Two Interceptions, Individual

BY PACKERS — Morgan Burnett, Sept. 25, 2011, at Chicago BY OPPONENT — Jason David, Nov. 24, 2008, at New Orleans

Interception Returned for Touchdown

BY PACKERS — Charles Woodson, Oct. 2, 2011, vs. Denver (30 yards) BY OPPONENT — Kyle Arrington, Dec. 19, 2010, at New England (36 yards)

### **TOUCHDOWNS**

Five Touchdowns, Individual
BY PACKERS — Paul Hornung, Dec. 12, 1965, at Baltimore (2-, 9-, 3-yard runs; 50-, 65-yard receptions) BY OPPONENT — Never

Four Touchdowns, Individual
BY PACKERS — Dorsey Levens, Jan. 2, 2000, vs. Arizona (8-, 1-, 5-, 1-yard runs)

BY OPPONENT — DeAngelo Williams, Nov. 30, 2008, vs. Carolina (1-, 1-, 1-, 1-yard runs)

Three Touchdowns, Individual
BY PACKERS — Jermichael Finley, Sept. 25, 2011, at Chicago (6-, 7-, 10-yard receptions)

BY OPPONENT — DeAngelo Williams, Nov. 30, 2008, vs. Carolina (1-, 1-, 1-, 1-yard runs)

FIELD GOALS/PATs

Five Field Goals Made, Individual
BY PACKERS — Ryan Longwell, Sept. 24, 2000, at Arizona (38, 47, 48, 37, 22

BY OPPONENT — Jason Hanson, Nov. 27, 2003, at Detroit (42, 28, 49, 46, 32 yards)

Four Field Goals Made, Individual
BY PACKERS — Mason Crosby, Oct. 9, 2011, at Atlanta (32, 35, 56, 30 yards) BY OPPONENT — Jason Hanson, Oct. 3, 2010, vs. Detroit (39, 52, 49, 24 yards)

### THE LAST TIME

50-Yard Field Goal
BY PACKERS — Mason Crosby, Oct. 9, 2011, at Atlanta (56 yards)
BY OPPONENT — Dan Carpenter, Oct. 17, 2010, vs. Miami (53 yards)

**Blocked Field-Goal Attempt** 

BY PACKERS — Johnny Jolly, Sept. 27, 2009, at St. Louis (48-yard Josh Brown attempt)

BY OPPONENT — Jay Ratliff, Nov. 7, 2010, vs. Dallas (54-yard Mason Crosby attempt)

**Two-Point Conversion** 

BY PACKERS — Brandon Jackson, Dec. 20, 2009, at Pittsburgh (pass from Aaron Rodgers)

BY OPPONENT — Michael Clayton, Nov. 8, 2009, at Tampa Bay (pass from Josh Freeman)

Point After Touchdown Missed

BY PACKERS — Mason Crosby, Sept. 27, 2009, at St. Louis BY OPPONENT — John Kasay, Oct. 3, 2005, at Carolina (blocked, second attempt)

BIOCKED Point After Touchdown
BY PACKERS — Cullen Jenkins, Oct. 3, 2005, at Carolina (John Kasay, second attempt)

BY OPPONENT — Devin Bush, Dec. 23, 2001, vs. Cleveland (Ryan Longwell, first attempt)

**PUNTING** 

70-Yard Punt
BY PACKERS — Jon Ryan, Dec. 30, 2007, vs. Detroit (72 yards)
BY OPPONENT — Brian Moorman, Dec. 22, 2002, vs. Buffalo (84 yards)

60-Yard Punt
BY PACKERS — Tim Masthay, Oct. 16, 2011, vs. St. Louis (67 yards)
BY OPPONENT — Andy Lee, Dec. 5, 2010, vs. San Francisco (61 yards)

**Blocked Punt** 

BY PACKERS — Marcus Wilkins, Sept. 29, 2003, at Chicago (Brad Maynard, punter)

BY OPPONENT — Geno Hayes, Nov. 8, 2009, at Tampa Bay (Jeremy Kapinos, punter)

10 Punts, Individual
BY PACKERS — Jon Ryan, Nov. 19, 2006, vs. New England (10 punts; 459 yards)
BY OPPONENT — Chris Kluwe, Dec. 21, 2006, vs. Minnesota (10 punts; 434 yards)

No Punts
BY PACKERS — Dec. 17, 1989, at Chicago
BY OPPONENT — Nov. 22, 1981, at Tampa Bay

**OTHER SPECIAL TEAMS** 

Kickoff Returned for Touchdown
BY PACKERS — Randall Cobb, Sept. 8, 2011, vs. New Orleans (108 yards) BY OPPONENT — Jerry Azumah, Dec. 7, 2003, vs. Chicago (88 yards)

Punt Returned for Touchdown

BY PACKERS — Will Blackmon, Nov. 9, 2008, at Minnesota (65 yards) BY OPPONENT — Darren Sproles, Sept. 8, 2011, vs. New Orleans (72 yards)

**Blocked (Opponent) Field Goal Returned for Touchdown** 

BY PACKERS — Willie Buchanon, Dec. 17, 1972, at New Orleans (57 yards) BY OPPONENT — Shawn Springs, Nov. 1, 1999, vs. Seattle (61 yards)

BIOCKED Punt Returned for Touchdown
BY PACKERS — Tiger Greene, Dec. 2, 1990, at Minnesota (36 yards; Harry Newsome, punter)

BY OPPONENT — Ronde Barber, Nov. 8, 2009, at Tampa Bay (31 yards; Jeremy Kapinos, punter)

Recovered Own Onside Kick Attempt
BY PACKERS — Jordy Nelson, Oct. 2, 2011, vs. Denver (Mason Crosby, kicker)
BY OPPONENT — Ahmad Merritt, Sept. 29, 2003, at Chicago (Paul Edinger, kicker)

**OTHER DEFENSE** 

Shutout Posted
BY PACKERS — Oct. 31, 2010, at N.Y. Jets (9-0) BY OPPONENT — Nov. 19, 2006, vs. New England (35-0)

Fumble Returned for Touchdown

BY PACKERS — Clay Matthews, Oct. 5, 2009, at Minnesota (42 yards)
BY OPPONENT — Jermaine Phillips, Sept. 28, 2008, at Tampa Bay (38 yards)

<u>Safety Scored</u>
BY PACKERS — Team, Jan. 3, 2010, at Arizona (Reggie Wells penalized for holding in the end zone)

BY OPPONENT — Louis Delmas, Nov. 26, 2009, at Detroit (Ryan Grant tackled)

<u>Five Sacks, Individual</u>
BY PACKERS — Vonnie Holliday, Dec. 22, 2002, vs. Buffalo
BY OPPONENT — Antwan Odom, Sept. 20, 2009, vs. Cincinnati

Four Sacks, Individual
BY PACKERS — Kabeer Gbaja-Biamila, Jan. 2, 2005, at Chicago
BY OPPONENT — Jared Allen, Oct. 5, 2009, at Minnesota

Three Sacks, Individual
BY PACKERS — Erik Walden, Jan. 2, 2011, vs. Chicago
BY OPPONENT — Cameron Wake, Oct. 17, 2010, vs. Miami

**MISCELLANEOUS** 

BY PACKERS — Nov. 25, 1990, vs. Tampa Bay, at Milwaukee (County Stadium) BY OPPONENT — Dec. 14, 1997, at Carolina

Game Without Touchdown

BY PACKERS — Dec. 12, 2010, at Detroit BY OPPONENT — Oct. 16, 2011, vs. St. Louis

**50 Points, Game**BY PACKERS — 52, Oct. 9, 2005, vs. New Orleans
BY OPPONENT — 51, Nov. 24, 2008, at New Orleans

40 Points, Game
BY PACKERS — 49, Oct. 2, 2011, vs. Denver
BY OPPONENT — 51, Nov. 24, 2008, at New Orleans

500 Yards Total Offense
BY PACKERS — 507, Oct. 2, 2011, vs. Denver
BY OPPONENT — 537, Dec. 20, 2009, at Pittsburgh

Green Bay 17, Denver 17, Sept. 20, 1987, at Milwaukee

# GREEN BAY 42, NEW ORLEANS 34 Lambeau Field, Thursday, Sept. 8, 2011. Attendance: 70,555. Time: 3:09. Weather: 68° F, Humidity: 67 percent, Wind: Variable 5 mph GAME

GREEN BAY, Wis. -- A Super Bowl hangover and the MFL lockout weren't about to slow down Aaron Rodgers and the Green Bay Packers. The New Orleans Saints just couldn't keep up.

Rodgers came out on top in a memorable opening-night duel with Drew Brees, and the Packers made a goal-line stand on the final play of the

game to beat the Saints 42-34 on Thursday night.
With the Saints on the 1-yard line, Clay Matthews and safety Morgan Burnett led a swarm of Packers defenders who stopped Saints rookie running back Mark Ingram short of the goal line.

Progress and Brees had big games, but Packers rookie Randall Cobb stole the show.

Cobb, a second-round draft pick out of Kentucky, caught a touchdown from Rodgers and ran a kickoff back 108 yards for a score in the third quarter--tynia an NEL record for the longest kickoff return in history.

In the wake of a rules change designed to promote touchbacks, Cobb just decided to run one back from deep in the end zone.

Rodgers threw for 312 yards and three touchdowns, including a late touchdown to Jimmy Graham that cut the lead to 8 with 2:15 left.

Brees threw for 412 yards and three touchdowns, including a late touchdown to Jimmy Graham that cut the lead to 8 with 2:15 left.

After a Green Bay punt, Brees marched the Saints to the Packers 9-yard line and spiked the ball with 3 seconds left. Green Bay's A.J. Hawk was called for pass interference and the ball was placed at the 1.

Led by Matthews and Burnett, the Packers defense swarmed Ingram short of the goal line and the game was over.

Led by Matthews and Burnett, the Packers defense swarmed Ingram short of the goal line and the game was over.

Led by Matthews and purple admess Laforn's Packers franchise mark for career yards receiving with 9.656.

The Packers most impressive scoring play of the night came countesy of Cobb, who fielded the ball deep in the Packers end zone in the third quarry but to the tour anyway. Cobb spun off a tackling attempt by the Saints' Leigh Torrence, put his right hand down to keep his balance, then

rambled to the end zone.
Cobb's 108-yard return fied an NEL record set by New England's Ellis Hobbs in September 2007. It also was the Packers' first kickoff return for a touchdown since Allen Rossum in 2000.

Cobb's big return gave the Packers a 35-20 lead, but the game wasn't over. Darren Sproles answered with a long kickoff return of his own, and Bress drove the Saints for a 29-yard buchdown to Devery Henderson.
With a massive stage engulfing a portion of the Lambeau Field parking lot for a pregame concert, Thursday night certainly felt like a big game had come to the NRL's smallest marker. Going into the game, Greg Jennings compared it to a "mini Super Bowt."
But there wasn't anything small about the Packers' performance, proving once again that they were ready for the bright lights and a tough

OFFICIALS — Referee: Clete Blakeman (34); Line Judge: Jeff Seeman (45); Head Linesman: Tony Veteri (36); Field Judge: Buddy Horton (82); Umpire: Garth DeFelice (53); Side Judge: Greg Meyer (78); Back Judge: Terrence Miles (111); Replay Official: Dick Creed

					STARTING LINEUPS				
	New Orlea	ns Sain	ts				Green B	3ay Pack	ers
	Offense		Defe	nse			Offense		Defense
WR	12 M.Colston	LDE	8	T.McBride	WR	82	G.Jennings		79 R.Pickett
L	74 J.Bushrod	Z	66	A.Franklin	5	9/	C.Clifton		90 B.Raji
ГG	77 C.Nicks	П	86	S.Ellis	PT	20	T.Lang		52 C.Matthews
ပ	50 O.Kreutz	RDE	97	97 C.Jordan	O	63	S.Wells	BLB	50 A.Hawk
RG	73 J.Evans	SLB	52	J.Casillas	RG	71	J.Sitton		55 D.Bishop
RT	64 Z.Strief	MLB	21	J.Vilma	RT	75	B.Bulaga		93 E.Walden
世	80 J.Graham	WLB	28	S.Shanle	世	88	J.Finley		21 C.Woodson
WR	19 D.Henderson	CCB	33	J.Greer	WR	80	D.Driver		38 T.Williams
OB	9 D.Brees	RCB	22	T.Porter	WR	87	J.Nelson		42 M.Burnett
RB	23 P.Thomas	SS	41	R.Harper	QB	12	A.Rodgers		36 N.Collins
æ	45 J.Collins	S	27	M.Jenkins	RB	22	R.Grant		37 S.Shields

GREEN BAY SUBSTITUTIONS — K 2 M.Crosby, P 8 T.Masthay, WR 18 R.Cobb, RB 20 A.Green, CB 22, P.Lee, CB/S 24 J.Bush, S 26
C.Peptarh, FB 30 J.Mathn, RB 44 J.Starks, LB 49 R.Francols, LB 51 D.Smith, LB 57 J.Lattimore, LB 58 B.Jones, LS 61 B.Goode, C/G 62 E.DierrichSmith, 677 74 M.Newhouse, TE 81 A.Quarless, TE 83 T.Grabtree, TE 84 D.Williams, WR 89 J.Jones, DE 94 J.Wynn, NT 95 H.Green, DE 98 C.Wilson.

<u>DID NOT PLAY</u> — OB 10 M.Flymn.

	<b>Total</b> 34 42	22224447 7422333888		0	0	-	-	-	-	œ		
	의	Home 7 4 2 2 2 2 2 2 2 2 3 3 3 5 3 5 5 5 5 5 5 5		ᆵ	0-0	9	9	9	9	2		
	<b>L</b> 000	Visitor 0 0 0 0 0 0 0 0 0 0 0 0 0 0 0 0 0 0 0		Œ	0	0	-	0	0	-		
		<u>siy</u>		OBH FF	0	0	0	0	0	7		
	4			g	-	0	0	0	0	6		
				Sck	1-0	0-0	0-0	0-0	0.5-5	3-23		
				Ħ	4	4	4	2	-	75		
	<b>6</b> 00 €		~	틷	-	0	-	0	0	4		
			cia	A	0	-	_	0	0	9		
	<b>4</b> 10 ≥	4:52) 33) (0) 32)	j j	5	4	က	က	2	_	57		
FIELD GOALS (made ( ) & missed)	27	Play Description (Extra Point) (Drive Info) GJennings 7 Vt. pass from A.Rodgers (M. Crosby kick) (9-76, 4:52) Malson 3 yd. pass from A.Rodgers (M. Crosby kick) (6-80, 3:05) R.Mobanthar 31 yd. pass from D.Brees (J.Kasay kick) (6-80, 2:32) R.Cobb 2 Vt. pass from A.Rodgers (M.Crosby kick) (6-80, 3:20) L.Sasy 30 yd. field goal (14-71, 5:16) D.Sproles 72 yd. punk from A.Rodgers (M. Crosby kick) (0-72, 0:00) J.Starks 17 yd. nun (M.Crosby kick) (14-80, 6:38) R.Cobb 108 yd. kick return (M.Crosby kick) (0-108, 0:00) D.Henderson 29 yd. pass from D.Brees (J.Kasay kick) (3-46, 1:32) J.Graham 5 yd. pass from D.Brees (J.Kasay kick) (12-76, 3:20)	GREEN BAY DEFENSIVE STATISTICS (official		J.Wynn	B.Raji	T.Williams	C.Woodson	J.Bush	Totals		
n) S		(Dri) ers (N.C s (M.C es (J es (M.C 16) ay kic 14-8 (1	NSI	8	0	0	0	က	-	0	0	0
30AI		Open Property (1) (1) (1) (1) (1) (1) (1) (1) (1) (1)		ᆵ	0-0	9	9	9	9	9	9	0-0
<u> </u>		om A.R. om A.R. from from 14-7 (14-7 inn (N inn (N s from s from	_ 	딾	0	0	0	0	0	0	0	0
H		ass from the following the fol	BA	Ш	0	0	-	-	0	0	0	0
		ption yd. pyd. pyd. pyd. pyd. pyd. pyd. pyd. p		Sck QBH	0	-	0	0	2	0	0	2
_		escri 13 yd 13 yd 13 yd 32 yd 32 yd 32 yd 17 yr 17 yr 11 yd. m 5 y	g	Sck	9	0-0	9	9	1-13	9	.5-5	9
(36) (38)	New Orleans Saints Green Bay Packers	ay D Jenni Velsor Meac Cobb (asay Starks) Starks (asay Cobb Hendr		Þ	4	Ξ	7	9	9	9	2	2
(30	ans S y Pac			턴	0	0	0	0	-	0	0	-
	/ Orle en Ba	Time 6:29 3:37 0:19 9:44 8:55 8:45 8:40 7:00 7:20		V	2	0	-	-	2	4	_	2
	Nev	1-1-1-22288844 		5	6	Ξ	9	5	4	2	4	က
		G										
J.Kasay	VISITOR: HOME:	Team Packers Packers Saints Saints Saints Saints Packers Saints Packers Saints Packers Saints Packers Saints Packers			M.Burnett	D.Bishop	N.Collins	S.Shields	E.Walden	R.Pickett	A.Hawk	C.Matthews

RUSHING M Ingram	Ne.	New Orleans Saints ATT YDS AN	ans Sa YDS ∆	aints AVG	g <del>-</del>	ە د	٦٥	RUSHING   Starks		Green ATT	Bay I	Packer JS A	rs AVG ∆	LG T		욘-
P Thomas		5 rc	3 5	o (c	- 6	2 .	0 0	B. Grant		9 0		40	5. 4 5. 4	= =		- c
D.Sproles		0 0	-	o cc	ίrc	7	0 0	I Kirhn		00		2 10		5 4		·
D.Brees		1 —	· 63	o en	. 0	. m	0	A.Rodoers		1 4		, <del>, </del>	0.3			- c
Total		21	8	က	6	21	0	Total		27		103	3.8	17		2
IG A:	CMI	_	SKS	_		Z	R.	PASSING	ATT	CMP	S		- 우	ៗ ខ		H.
D.Brees 49 Total 49	49 49 39 53	32 419 32 419	3/23	3 G	8 8	00	112.5	A.Kodgers Total	32 32	27	312	2/16	n n	98 98	0 0	132.1
PASS RECEIVING		0	7	•		[2	£	PASS RECEIVING	S	2	5		c		,	£
D.Sproles D.Henderson		<b>~</b> 9	100		5 P. P.	38 53 73	0-	G.Jennings J.Nelson	5	- 9		•	12.7	388		<u></u>
M.Colston R.Meachem		20	708		r. 0	31t 31t	0-	D.Driver J.Finley		4 W		41 53	10.3	20		00
J.Graham P.Thomas		44	56 37		Óω	21 15	-0	R.Cobb J.Kuhn		22			3.5	321		-0
								R.Grant T.Crabtree				24+	0.0.0	ω 4 ±		000
Total		32	419	13.1	Ψ.	36	က	Total		27		312	11.6	36		⊃ო
INTERCEPTIONS Total	_	<b>9</b> °	YDS 0	∢	<b>VG</b> 0.0	<b>5</b> 0	₽°	' INTERCEPTIONS Total	SN	<b>9</b> °	VDS 0		AVG 0.0	<b>_</b> 0		<b>6</b> °
ž			AVG	NET	<b>P</b>	IN20	LG E	PUNTING	9	YDS	AVG	NET	<u>⊢</u>	B IN20	0	ГG
r.Morsteau Fotal	v <	98 7	49.0 49.0	36.5		0	23	T.Masthay	4 -	170	42.5	4 5	14.5		0 0	25
OMOLITICAL FINE	9	5	3	0,74	2	-	F	lotal Fig. Fig. 5			, ,	1	2	-	۰,	7 F
	2 ~	3 8	₹ ₹	46.0	ے د	3 5	- 5	R Cobb			ם נס	5 0	ے ر	í	n LC	ے <u>د</u>
(downed)	-	0	_	0.0	0	0	0	(downed)	ی .		0	0.0	0		0	0
(t'back)	0	0	J	0.0	0	0	0	(ťback)	٥	_	0	0.0	0		0	0
Returns	2	92	4	46.0	0	72t	-	Returns	_	_	2	2.0	0		2	0
KICK RETURNS	9	YDS	Ā	AVG	5	១	Ω	KICK RETURNS	NS NO		-	AVG	5	P	(5	2
D.Sproles	2	9/	జ	3.0	0	22	0	R.Cobb	- 4		135	67.5	0	108t	₹	-
J.Collins		<u>_</u> 0	0	0.2	0	<u>~</u> °	0 0	(ť back)	7	4	0	0.0	0		0	0
(t back) Returns	4 ω	83 0	27	27.7	0	27	00	Returns		2	135	67.5	С	108	<b>*</b> =	
		Own			ddc		Out		0				odo			Out
s	m Lost	Fum Lost Rec \		ш	Bec		TD Bds	ES	FumLost		Rec Yds	은	FF Rec	c Yds	2	Bds
M.Colston	<del>-</del> ,		0	0 0	0	0	0 0	N.Collins	0	0	0 0	0		0	0	0
D.Henderson	_	0	0		0	0	0	I.Williams S Shiolds	0 0	0 0		0 0	> <del>-</del>	- 0	0 0	0 0
Total	2	0	C	0	0	C	0	S.Silleius Total	0 0	<b>&gt;</b> C		<b>&gt;</b> C	- ~	o c	> =	<b>&gt;</b> C
	1	-	•			•			•	•		•	1	-		•

	Visitor	Home	Visitor	Home
	Saints	Packers	: Saints	Packers
TOTAL FIRST DOWNS	27	24	FGs - PATs had blocked0-0	0-0
By Rushing	2	10	: Net Punting Average36.5	14.5
By Passing	20	14	: TOTAL RETURN YARDS (not inc. kickoffs) 92	2
By Penalty	2	0	No. and Yards Punt Returns2-92	1-5
THIRD-DOWN EFFICIENCY	9-14-64% 8-12-67%	8-12-67%	No. and Yards Kickoff Returns3-83	2-135
FOURTH-DOWN EFFICIENCY	0-1-0%	%0-0-0	: No. and Yards Interception Returns0-0	0-0
TOTAL NET YARDS	477	399	PENALTIES Number and Yards3-15	
Total Offensive Plays	73	64	FUMBLES Number and Lost	0-0
Average gain per offensive play	6.5	6.2	TOUCHDOWNS	9
NET YARDS RUSHING	8	103	: Rushing0	2
Total Rushing Plays	21	27	Passing3	က
Average gain per rushing play	3.9	3.8	: Returns	-
Tackles for a loss-number and yards	1-2	2-3	: EXTRA POINTS Made-Attempts4-4	9-9
NET YARDS PASSING	396	296	Kicking Made-Attempts	4-4
Times thrown - yards lost att. to pass	3-23	2-16	: FIELD GOALS Made-Attempts2-2	0-0
Gross yards passing	419	312	: RED-ZONE EFFICIENCY	1-5-20% 4-4-100%
PASS ATT-COMP-INT	49-32-0	35-27-0	GOAL-TO-GO EFFICIENCY1-2-50	. 1-2-50% 2-2-100%
Avg gain per pass play	7.6	8.0	SAFETIES	0
KICKOFFS Number-In EZ-Touchbacks	7-6-4	7-6-4	: FINAL SCORE34	42
PUNTS Number and Average	2-49.0	4-42.5	TIME OF POSSESSION27:06	32:54
Had Blocked	0	0		

CHARLOTTE, N.C. — For the second straight week, Cam Newton threw for more than 400 yards, sidestepped pass rushers and moved the Carolir Panthers up and down the field.

Leave it to Aaron Rodgers and the Super Bowl champion Green Bay Packers to spoil Newton's home debut.

Rodgers threw for 308 yards and two scores, while the Packers withstood a 432-yard passing day from the No. 1 overall draft pick to beat the

A week after throwing for 422 yards — the most in league history by a rookie in his professional debut — Newton topped himself by throwing for a franchise single-game record. He passed for one touchdown and also ran for a 4-yard score with 37 seconds left to bring Carolina within seven, but Packers recovered the onside kick to saal the victory.
While Newton racked up the big yards, Rodges was the one to direct his team to a victory. He found Greg Jennings for a 49-yard touchdown pas

Any the Ward grant and up the Up years, more than 23 straight points to erase an early 13-0 deficit.

Then, after Clay Matthews stopped Newton a yard shy of the marker on a fourth-down run inside the 5, Rodgers found Jordy Nelson for an 84-yard brought with the first development at a work page. Straight points to erase an early 13-0 deficit.

Then, after Clay Matthews stopped Newton a yard shy of the marker on a fourth-down run inside the 5, Rodgers found Jordy Nelson for an 84-yard bound with the well at well-possession, grant and the receiver sprinted down the sideline and all the way to the end zone to push the lead to 30-16 with 2-14 left.

Newton with no to crack the 400-yard mark on the ensuing possession, finding Steve Smith deep over the middle for a 62-yard pass before capping the drive with his scorling run. He completed 28 of 46 passes and showed plenty of mobility — he made Matthews miss on tackles at least three times — and finished as Carolina's top rusher with 53 yards.

Newton couldn't have asked for a better start in his home debut in front of a crowd loudly cheering his every move and hoping he'll reverse the franchise's sagging fortunes. He threw a 3-yard touchdown pass to Brandon Lafell on his first drive. Then, after a fumbled kickoff return by Randal Cobb, Newton directed the first of two field-goal drives to take the 18-20-blead.

But Rodgers and the Packers' offense — which spent most of the first quarter on the sideline — finally got in rhythm while Newton started making

mistakes. His first came late in the second quarter by throwing to Smith in double coverage, with Woodson diving in front of Smith near the sideline f His second interception came when he tried to throw against pressure from Matthews, with Woodson jumping in front of Smith for a secon pick. On the third, Newton simply overthrew an open Legedu Naanee and the ball ended up in the arms of safety Morgan Burnett near midfield la

OFFICIALS — Referee: Alberto Riveron (57); Line Judge: Ron Phares (10); Head Linesman: Jim Mello (48); Field Judge: Steve Zimmer (33) Umpire: Scott Dawson (70); Side Judge: Jimmy DeBell (58); Back Judge: Gregory Steed (12); Replay Official: Bob Boylston

	ers	Defense	76 G.Hardy	97 T.McClain	94 S.Fua	95 C.Johnson	58 T.Davis	55 D.Connor	50 J.Anderson	20 C.Gamble	41 C.Munnerlyn	30 C.Godfrey	23 S.Martin
	na Panth		LDE	DT	Z	RDE	SLB	MLB	WLB	CCB	RCB	SS	S
	Carolina F	Offense				T.Wharton				G.0lsen	L.Naanee	C.Newton	D.Williams
			89	80	69	70	9	63	77	88	17	_	34
LINEUPS			WR	世	L	P <sub>Q</sub>	O	RG	RT	世	WR	OB	RB
STARTING													
		nse	R.Pickett	B.Raji	J.Wvnn	C.Matthews	A.Hawk	D.Bishop	E.Walden	C.Woodson	S.Shields	M.Burnett	N.Collins
		Sefe	79	8	94	52	20	22	93	7	37	45	36
	/ Packers	_	LDE	Þ	RDE	LOLB	BLB	MLB	ROLB	CCB	RCB	SS	S
	Green Ba	Offense	85 G.Jennings	76 C.Clifton	70 T.Lang	63 S.Wells	71 J.Sitton	75 B.Bulaga	83 T.Crabtree	80 D.Driver	12 A.Rodgers	25 R.Grant	30 J.Kuhn
			WR	느	F@	ပ	RG	RT	世	WR	OB	RB	巴

GREEN BAY SUBSTITUTIONS — K 2 M.Crosby, P 8 T.Masthay, WR 18 R.Cobb, CB 22 P.Lee, CB/S 24 J.Bush, S 26 C.Peprah, S 43 A.Lahamings, Bat 4J.Sarkis, LB 49 R.Farons, LB 57 J.Lattimore, LB 59 B.Jones, LS 61 B.Goode, C/G 62 E.Dierrich-Smith, G/T 4J.M.Newhouse, TE 61 A.Quarless, TE 28 R.Taylor, TE 84 D.Williams, WR 87 J.Nelson, TE 88 J.Finley, WR 89 J.Jones, NT 95 H.Green, DE 98 C.Wilson, DID NOT PLAY — Q8 10 M.Flynn. MLB WLB LCB RCB SS FS G. Hangartner B.Bell G.Olsen L. Naanee C.Newton D.Williams 35 37 36 38 MAR MB MB MB MB MB

M.Crosby		(37)	(37) (19) (34)	(34)		正	ELD	GOA	LS (r	FIELD GOALS (made () & missed) 0.Mare	(pess		(20)	(20) (33) (21)	21)					
VISITOR:	Green Bay Packers	ıy Pa	ckers							<b>=</b>  0	<b>⊘</b>			<b>6</b> 100		4	O	<b>6</b> 0	Total 30	
HOME:	Carolina Panthers	Panti	hers							10	က			0		10		0	23	
Team	Otr Time		lay [	Jesci 13 vd	iptic	n (E	xtra	Point	O O	Play Description (Extra Point) (Drive Info) 8   aFell 3 vd   ass from C Newfon (0 Mare kick) (10-85-5-40)	5.40)						Visitor	힏	Home 7	
Panthers	1 6:32		.Mare	20 y	. 프.	900	al (5-7	4,24	2 2	are men) (10 00	, 6:10)								- 65	
Panthers Packers			Kiihn	333	d. Fle.	Va	al (9-)	24, 42, 12, 12, 12, 12, 12, 12, 12, 12, 12, 1	11-80	U.Mare 33 yd. Field Goal (9-54, 4:24). I. Kirhn 1 yd. rim (M. Croshy kick) (11-80, 4:50).								٥٢.	<u> </u>	
Packers	3 12:23		Jenn	ings 4	19 yd.	pass	from	A.Roc	dgers	(M.Crosby kick)	(5-80, 2:3	37)	:	:	-		:	41	<u>ლ</u> წ	
Packers			2.5	Sby 37	, d	e d	oal	-1,	3.9			-	:	:			1	2	. <u> </u>	
Packers			0.0	sby 34	, p	egg	Soal	7-33,	4:23				: :			23		23	5 50	
Panthers			.Mare	9 21 y	d. Fie	ld Go	al (13	-77, 5	:52)			:	:	:	:	:	-	23	16	
Packers	4 2:14		Nelson	on 84	yd. Z	ass fr	om A. Mare	Rodge kirk) (	ers ( V  8-83	J.Nelson 84 yd. pass from A.Rodgers (M.Crosby kick) (2-96, 0:55)	2-96, 0:55)	:	:	:	-			300	3.5	
rallilidis	4		NG N	1	yu.	<u>.</u>	Naid	NICK)	Ŝ									3	3	
				ß	핊	N B	AY [	H	ISI	GREEN BAY DEFENSIVE STATISTICS (official)	TICS (of	ffici	a)							
	A P	E	ij	Sck	QBH	빞	Œ	Ħ	Int PD		⊃	-1°	A	日出	S	OBH FF	出	餁	Int PD	
D.Bishop	6	0	12	1-13	0	0	0	0-0	0	N.Collins		က	0	0	5		0		0-0	
C.Woodson	6 2	0	00	9	0	0	-	2-6	2	A.Hawk		_	2	0	0-0		0	0	0-0	
M.Burnett	6 1	-	7	<del>ر</del>		-	0	1-0	7	S.Shields		_	0	0	5	0	0	0	0-0	
J.Bush	6 1	0	7	9	0	0	0	0-0	-	R.Pickett		0	_	0	5		0	0	0-0-0	
C.Matthews	4 3	-	7			0	0	0-0	-	C.Wilson		_	0	0	5		0	0	0-0	
E.Walden	4	0	2			0	0	0-0	0	Totals	4	47	1	3 64	4-28		-	_	2-6 8	
J.Wynn	3 2	0	2			0	0	0-0	0											
B.Raji	3	-	4	1-12	0	0	0	0-0	0											_

moved the Carolina RUSHING		3reen E	Green Bay Packers	ers AVG	<u>e</u>	₽	BIISHING	Ŭ	Sarolina ATT	Carolina Panthers	rs AVG	<u>e</u>	F
	J.Starks R.Grant	. 6 9 I	3 8 8 8	6 4 6 4 5 5 6	94 o	000	C.Newton D.Williams		- C - C -	25 52	5.3 2.6	25 0 1	-0
A.Rodger J.Kuhn Total	હ	2 - 2	13 124	2.6 1.0 5.9	8 - 4	0	J.Stewart Total		9 21	2 7	8. 8.	2 2	0 -
PASSING A.Rodgers Total	ATT 30	CMP YDS 19 308 19 308	<b>7DS SK/YD</b> 308 1/13 308 1/13	2 2 2	<b>LG</b> 84t 84t 84t	N RT 0 119.9 0 119.9	PASSING C.Newton Total	<b>ATT CI</b> 46 46	CMP YDS 28 60.9 28 60.9	<b>SK/YD</b> 4/28	<b>TD LG</b> 1 62 1 62	<b>Z</b> ∞ ∞	<b>RT</b> 72.0 72.0
PASS R J.Finley J.Starks J.Starks G.Jenning R.Cobb J.Nelson J.Jones	PASS RECEIVING J-Innley J-Starks R-Grant R-Grant R-Gobb J-Nelson J-Jones	<b>Σ</b> Οωωωσυ	<b>XDX</b> 808 808 455 450 100	4	<b>2</b> 8 + 48 + 50 + 50 + 50 + 50 + 50 + 50 + 50 + 5	<b>6</b> 000-0-000	PASS RECEIVING J.Stewart S.Smith Bl.afell D.Williams J.Shockey L.Name G.Olsen	EIVING	<b>Ν</b> <b>Ο</b> ∞044ω01	2	<b>AVG</b> 12:5 26:0 12:3 5:8 7:0 34:0	<b>2</b> 238625888	₽00-0000
J.Nullil Total		35	419	13.1	36	⊃ ຕ	Total		28	432	15.4	62	-
INTERCEI C.Woodson M.Burnett	NTERCEPTIONS C.Woodson M.Burnett	8 2 - 2	YDS 0	<b>AVG</b> 3.0 0.0	<b>L</b> S 0 2	<b>P</b> °°°	INTERCEPTIONS	SNOIL	9	XDS	AVG	<b>5</b>	<b>E</b> 6
PUNTING T.Masthay Total	3 3 3 3 3 3 3 3 3 3 3 3 3 3 3 3 3 3 3	<b>YDS</b>	<b>AVG</b> 38.7 38.7	NET T 35.0 35.0	TB IN20	744	PUNTING J.Baker Total	NO 2 2			NET TB 37.5 0 37.5 0	≤	<b>. 2</b> 6 6
PUNT F R.Cobb Returns	PUNT RETURNS NO R.Cobb 0 Returns 0	Ç	<b>S AVG</b> 0 0.0 0.0	7 ° ° °	2	<b>£</b> 00	PUNT RETURNS A.Edwards Returns	IRNS NO	YDS = = =	<b>AVG</b> 5.5 5.5	D	<b>LG</b> 7	<b>P</b> ° °
KICK B R.Cobb D.Driver	KICK RETURNS NO R.Cobb 2 D.Driver 1 trback) 3	Y 4	<b>S AVG</b> 18 24.0 5 5.0	<u>n</u>	30 30 5	<b>P</b> • • • •	KICK RETURNS M.Goodson (t'back)	RNS NO	<b>YDS</b> 107	<b>AVG</b> 21.4 0.0	<b>5</b> 00	<b>LG</b> 24 0	<b>£</b> ° °
Returns		Š				ō	Returns	2	107	21.4	٥٥	24	٥
FUMBLES R.Cobb M.Burnett C.Woodson	ES FumLost  1 1  tt 0 0  son 0 0	8	<b>F</b> 8 <b>b</b> 7	F 0 - 0	7 ds 0 0 0 0 0 0 0 0 0 0 0 0 0 0 0 0 0 0	<b>P</b> • • •	FUMBLES S.Smith J.Senn S.Considine	FumLost 1 1 1 0 0 0 0 0	Bec 0	<b>E</b> sby 0 0 0 0 0 0 0 0 0 0 0 0 0 0 0 0 0 0 0	PR Bec	K sbY	25 6 0 0 0 0 0 0 0 0 0 0 0 0 0 0 0 0 0 0
lotal	-		0		<sup>-</sup>	ہ ا	Total	-			Visitor	~   달	- 1
IAI.	TOTAL FIRST DOWNS	গ্ৰ		Packers 16	Ба	Panthers 26	FGs - PATs had blocked	had block	 		Packers 0-0	Ра	9-0-0 0-0
9 99 9 C G G	by Passing				ဂတင	o & c	Net Punting Average	J Average . TURN YARI	S (not	inc. kick	coffs)6	" ·	0 = t
E P	THIRD-DOWN EFFICIENCY	IENCY		5-12-42%	9	469	No. and Y	No. and Yards Kickoff Returns	Returns		3-53	3 -5	107
TAL	FOURTH-DOWN EFFICIENCY TOTAL NET YARDS	CIENC	≿	0-1-0% 419		0-1-0% 475	No. and Yards Interception Return: PENALTIES Number and Yards	No. and Yards Interception Returns NALTIES Number and Yards .	tion Retu nd Yard	ms	3-6		0-0
Total Avera	Total Offensive Plays Average gain per offensive play	nsive pla	λí		8.1	6.7	FUMBLES Number and Lost TOUCHDOWNS	lumber an	d Lost				2 -
Total ₹	NET YARDS RUSHING Total Rushing Plays	<u>ত</u>			124 21	77	Rushing					- 2	
Avera	Average gain per rushing play Tackles for a loss-number and vards	ning play	vards		5.9	3.4 4. 4	Returns EXTRA POINTS Made-Attemnts	NTS Made	Attemp	<u> 4</u>		0 %	0 6
7 8	NET YARDS PASSING Times thrown - vards lost att to pass	ارون اود ا	to nace	***		404	Kicking Made-Attempts	Kicking Made-Attempts.	40000		, ch c	3 2-2	2-2
Sol	Gross yards passing	- 1001 mil	Cond Co	6		432	RED-ZONE EFFICIENCY	EFFICIENC S FFFICIENC			1-4-25%		 
g A	Avg gain per pass play	     < -	-			8.1	SAFETIES				2-1	7	° 0
2 1	NICAUTES Number in EZ-1 out in acks PUNTS Number and Average	n Ez-I Averag	oucnbac Je		3-38.7	2-37.5	TIME OF POSSESSION	NE			30		32:34
<u>a</u>	Had Blocked				ا د	o							$\neg$

**P** ° °

**മ**െ ര

**AVG** 3.7 0.2

ന ത 42

RUSHING J.Cutler M.Forte

٥٥٥٥

**2** 4 ∞ c 4

**AVG** 5.4 0.5 3.0 3.4

92 20 00

R.Grant J.Starks A.Rodgers RUSHING

 Green Bay Packers

 ATT
 YDS
 AVC

 17
 92
 5.

 11
 5
 0.

Total

Chicago Bears ATT YDS

CHICAGO — Aaron Rodgers threw for 297 yards, including three touchdown passes to Jermichael Finley, and the Packers shut down Jay Cutler and the Chicago Bears on the way to a 27-17 victory Sunday.

The stakes weren't as high as the previous meeting, when the Packers left Chicago's home field celebrating the NFC title on the way to the champlonship. Even so, they gave the Bears (1-2) more headaches in the NFL's longest-running series.

Rodgers led the charge, completing 28 of 38 passes. He threw his first interception of the season, when Brian Urlacher picked him off with the Packers leading 27-17 in the fourth quarter.

gave the Packers (3-0) a commanding 27-10 lead early in the fourth.

Greg Jennings caught nine passes for 19 yards, while Finley finished with seven receptions and 85 yards. Ryan Grant ran for 92, and Morgan Burnett intercepted Cutter twice on passes intended for Roy Williams to help the Packers remain unbeaten.

For the Bears, it was simply a brutal performance.

Their quarterback struggled in a big way and the running game was nonexistent again as Chicago dropped its second straight after an impressive win over Atlanta.

The Bears managed just 13 yards rushing. And with 12 attempts, they matched their second fewest for the second straight game.

Things were so bad against Green Bay that fans cheered sarcastically when he gained 3 yards early in the third period. But it wasn't like the quarterback was lighting things up, either.

Cuttler was 21 of 37 with two touchdowns and two interceptions and threw six straight incompletions to start the second half against a defense that allowed Drew Brees and Cam Newton to throw for more than 400. Worse, the Packers were without Pro Bowl safety Nick Collins, who suffered The Bears Took over at their 45, but two penalties -- holding by Chris Spencer and unnecessary roughness on Devin Hester for a confrontation with Sam Shields -- ended any shot at a comeback.

Rodgers hit Finley with a 6-yard TD on the game's opening drive, a 7-yarder early in the second quarter that made it 14-0, and a 10-yarder that

a season-ending neck injury the previous week.

Even so, Outler couldn't take advantage.

Ly and the nony good news for him was he stayed healthy after spending most of the second half of that NFC title game on the sideline with a knee any -- while current and former players questioned his toughness on Twitter.

While Cutler struggled, it wasn't a good game either for Williams. He was targeted four times and did not catch a pass after sitting out a game

It was a better day for Johnny Knox, who caught four passes for 84 yards, but the Packers clearly controlled this one. with a groin injury.

OFFICIALS — Referee: Mike Carey (94); Line Judge: Tim Podraza (47); Head Linesman: Dana McKenzie (8); Field Judge: Mike Weir (50); Umpire: Chad Brown (31); Side Judge: Boris Cheek (41); Back Judge: Kirk Doman (6); Replay Official: Al Jury

## STARTING LINEUPS

go Bears	Defense	LDE 71 I.Idonije		NT 75 M.Toeaina								
Chica	Offense	13 J.Knox	73 J.Webb	74 C.Williams	63 R.Garza	67 C.Spencer	68 F.Omiyale	87 K.Davis	23 D.Hester	18 D.Sanzenbacher	6 J.Cutler	22 M.Forte
		WR	5	Pl	O	RG	RT	世	WR	WR	QB	RB
Packers	Defense	LDE 79 R.Pickett	8	LOLB 52 C.Matthews	20	22	93	7	38	37	56	42
Green Bay	Offense	85 G.Jennings	9/	. 02	63	7	75	88	83	8	15	52
		WR	느	EG	ပ	RG	R	出	出	WR	QB	RB

В 

M.Crosby		(37) (28) FIELD GOALS (made ( )	() & missed	(be	(22)			
VISITOR: HOME:	Green Bay Packers Chicago Bears	Packers ears	0 7	<b>u</b>  55	<b>ന</b>  ന O	4	000	<b>Total</b> 27 17
Team Packers Packers Packers Bears Packers Bears Packers Packers Bears	Otr Time 1 11:25 2 12:00 2 8:12 2 1:51 2 0:49 3 6:32 4 12:49 4 11:46	Play Description (Extra Point) (Drive Info) Jiffiley 6 bd. Dass from A Rodgers (M.Crosby ked) Jefiley 7 kd. pass from A Rodgers (M.Crosby ked) D. Samenbache 4 kd. pass from J. Cutler (R. Gouli M. Crosby 37 vd. Field Goal (17-61, 621) M. Crosby 23 vd. Field Goal (77-73, 1/02) M. Crosby 29 vd. Field Goal (77-73, 1/02) M. Crosby 29 vd. Field Goal (8-23, 4/29) J. Finley 10 vd. pass from A Rodgers (M.Crosby K. K. Davis 32 vd. pass from J. Cutler (R. Gould Kick)	hick) (8-80, 3:35) kick) (7-60, 3:43) ould kick) (7-80, 3:43) w kick) (6-44, 3:14) kl) (1-32, 0:10)		<u>Visit.</u>		Visitor 7 14 14 17 17 17 17 17 17 17 17 17 17 17 17 17	Home 0 0 7 7 10 10

					S	GREEN	BA	<u></u>	Ш	S S	/E STATISTICS	offic offic	<u>a</u>						
	h	۷	핕	H	Sck (	3BH	出	띮	ᆵ	ŏ		Ь	V	H		Sck	BH	Ш	Ħ
D.Bishop	2	2	-	7	0-0	<del>-</del>	0	0	9	0	J.Wynn	2	-	0	8	91-	2	0	9
M.Burnett	9	0	0-0 9 0 0 9	9	0-0	0 0 0	0	0	2-0	2	C.Wilson	1 1 0	-	0	7	0-0	0 0 0	0	9
C.Matthews	4	-	4	2	0-0	9	0	0	9	0	J.Bush	-	0	0	-	<del>-</del> 9	0	0	9
E.Walden	က	2	-	2	0-0	2	0	0	9	0	R.Pickett	-	0	0	-	0-0	0	0	9
C.Peprah	4	0	-	4	9	0	0	0	9	-	T.Williams	-	0	0	-	0-0	0	0	0-0
A.Hawk	က	0	0	က	0-0	0	0	0	9	0	B.Raji	0	-	0	-	0-0	2	0	9
S.Shields	က	0	0	က	0-0	0	0	0	9	_	Totals	32	6	8	44 3	-24	3	0	5-0
C.Woodson	2	-	0	က	0-0	0	0	0	0-0	0									

0 0 0 0 0 0 **v** 

	28 26	297 2/5 297 2/5	ကက	25		111.4	J.Cutler 37 21 302 Total 37 21 302	302 3/24 302 3/24	2 2 2	<b>Z</b> 0 0	<b>RT</b> 78.9 78.9
PASS RECEIVING 3.Jennings Junes Junes Junes Melson Asson Ass	<b>8</b> 0 0 0 0 0 0 0 0 0 0 0 0 0 0 0 0 0 0 0	VDS 119 855 24 40 40 9 13 7 7	<b>AK</b> 2.2.2.1.2.0.0.7.0.0.0.7.0.0.0.0.0.0.0.0.0.0.0.0		25 25 13 13 13 13 13 13 13 13 13 13 13 13 13	<b>Q</b> 0%00000%	PASS RECEIVING NO M. Forte 7 D. Sanzenbacher 5 J. Knox D. Hester 3 H. K. Davis 11 S. Hurd 11 Total	YDS 80 27 27 84 62 32 17	<b>AVG</b> 11.4 11.4 22.1.0 20.7 32.0 17.0	<b>LG</b> 28 28 10 40 40 37 17 17 17 40	000-0 2
INTERCEPTIONS M.Burnett Total	9 8 8	<b>YDS</b>	<b>AVG</b> 0.0 0.0		<b>5</b> 00	<b>6</b> 00	INTERCEPTIONS NO B. Urlacher 1 Total 1	YDS 0	<b>AVG</b> 0.0 0.0	<b>5</b> 000	<b>£</b> ° °
<b>9</b> 9	<b>YDS</b> 229 229	<b>AVG</b> 38.2 38.2	<b>NET</b> 33.2 33.2	<b>E</b> 0 0	IN20 1	<b>LG</b> 47 47	PUNTING         NO         YDS         A           A.Podlesh         7         298         Total         7         298	<b>AVG</b> NI 42.6 3.42.6 3.	<b>NET TB</b> 37.0 0 37.0 0	<b>N20</b> 0	<b>LG</b> 49
PUNT RETURNS NO R.Cobb	5 YDS	<b>AVG</b> 7.8		2 S	<b>LG</b>	<b>6</b> 0	PUNT RETURNS NO YDS  D.Hester 1 21  J.Knox 1 9	<b>AVG</b> 21.0 9.0	5-0	<b>5</b> 27 6	٥
Seturns 5 KICK RETURNS NO	5 39 <b>VDS</b>	٩		2 <b>EC</b>	† 12 − 12 − 12 − 12 − 12 − 12 − 12 − 12 −	о <b>Б</b>	ETURNS NO YD $^2$		o- 50	21 <b>LG</b> 27	00 <b>P</b> 0
4 0		0 0	0.0	0 0	0 0	0 0	D.Hester 1 24 (t'back) 3 0 Returns 3 64	24.0	000	24 0 27	000
Fum.	Own Fum Lost Rec Yds .	Yds T	Opp TD FF Rec 0 0 0		<b>Vds TD</b>	Out 1 1D Bds	Own           FUMBLES         FumLost Rec Yds           J.Cutler         1         0         -1           R.Garza         1         0         0         0           J.Peppers         0         0         0         0         0	<b>Yds TD</b> -1 0 0 0	Opp 0 0 0 0 0 0 0 0 0 0 0 0 0 0 0 0 0 0 0	<b>7ds 7D</b>	TD Bds
-	1 0	0 0	0 0	0	0 0	0 0	5 0				
By Rushing By Passing By Passing By Passing By Panalty THIRD-DOWN EFFICIE TOTAL NET YARDS TOTAL Offensive Plays Average gain per offensive TOTAL Rushing Plays TOTAL Rushing Plays Average gain per rushin Tackles for a loss-rumb NET YARDS PASSING Times known - yards log Gross yards passing PASS ATT-COMP-INT KICKOFFS Number-In Had Blocked	BY Rushing By Passing By Passing By Passing By Panalty THIRD-DOWN EFFICIENCY TOTAL NET YARDS TOTAT OF TOTAL NET YARDS TOTAL OFFICIENCY TOTAL NET YARDS Average gain per offensive play NET YARDS RUSHING TOTAL Rushing Plays Average gain per rushing play Tackles for a loss-number and yards NET YARDS PASSING Times thrown -yards lost att. to pass Gross yards passing PASS ATT-COMP-INT KICKOFFS Number-In EZ-Touchbacks Had Blocked Had Blocked	by dyards to pass to pass to pass	<u>a</u> -5	Visitor Packers 24 24 24 17 17 17 19 29 29 29 29 29 29 29 29 29 29 29 29 29	Home 12 12 11 11 11 11 11 291 291 291 291 13 13 13 13 14 44 74 42.6	ome 12 12 11 11 11 11 125% 291 291 52 56 56 6-10 13 13 13 14 70 70 70 70 70 70 70 70 70 70	FGs - PATs had blocked  Net Punting Average TOTAL RETURN YARDS (not inc. kickoffs),  No. and Yards Punt Returns No. and Yards Punt Returns No. and Yards Interception Returns PENALTIES Number and Lost TOUCHDOWNS Rushing Returns EXTRA POINTS Made-Attempts Kicking Made-Attempts Kicking Made-Attempts FIELD GOALS Made-Attempts RED-ZONE EFFICIENCY GOAL-TO-GO EFFICIENCY SAFETIES SAFETIES TIME OF POSSESSION  111	ds sis	Visitor Packers 3.2 0.0 0.0 0.0 0.1 5.39 0.15 7.25 0.1 1.1 1.1 3.3 3.3 3.3 4.1 1.1 1.1 0.0 0.0 0.0 0.0 0.0 0.0 0.0 0	1-2-4-7-7-7-7-7-7-7-7-7-7-7-7-7-7-7-7-7-7	ante 0-0 37.0 37.0 37.0 37.0 37.0 2-2-3 0 0 0 2-2-2 2-2-2 0 0 0 0 0 0 0 0 0 0 0 0 0

Green Bay Packers ATT YDS AVG

Denver Broncos ATT YDS /

GREEN BAY, Wis. -- Aaron Rodgers still likes to remind people that he's more athletic than he sometimes gets credit for. So even on a day when he threw for a career-high 408 yards and tied a career best with four touchdown passes, Rodgers was perhaps most pleased with his two rushing touchdowns in the Green Bay Packers' 49-23 rout of the Denver Broncos on Sunday.

Rodgers had perviaps the biggest day of his career, Charles Woodson ran an interception back for a touchdown and the Packers (4-0) remain unbaaten. Green Bay and resurgent NFC North rivals Derroit are the only undefeated teams left in the NFL

Eric Decker caught a pair of touchdowns from Kylo Orton for Derver (1-3). Orton threw for 273 yards with three touchdowns and three intercep-

**GREEN BAY 49, DENVER 23** 

Backup Tim Tebow made a brief and uneventful appearance at quarterback for the Broncos early, but coach John Fox chose not to give Tebow more work when the game got out of control in the fourth quarter.
Rodgers' 408 yards passing was a regular-season career high; he threw for 423 yards in the Packers' playoff loss to Arizona in January 2010. Brongers was replaced by backup Matt Pynm late in the fourth quarter.
Packers veteran wide receiver Donald Driver left in the second quarter with an apparent left knee injury, but returned in the second half — then

caught a touchdown from Rodgers in the fourth quarter.

The Packers look a 21-3 lead on Rodgers' In-Yard touchdown scramble early in the second quarter, but the Broncos briefly got back in the game as Ofton threw a pair of second-quarter touchdowns to Decker.

Rodgers then shut the door just before halftime, throwing a 17-yard touchdown to Greg Jennings with 24 seconds left in the second quarter. The

Packers took a 28-17 lead

Driver got a big cheer from the crowd when he jogged out of the tunnel to start the second half, and the Packers went back to work.

Rodgers converted a third-and-13 situation with an 15-yard completion to James Jones, then went on to march the Packers to the Denver 8-yard line. Rodgers book off running and was tackled as he stretched the ball to the goal line, where officials ruled him just short.

Mike MCcarthy called for a replay review, and the play was ruled a touchdown. Green Bay took a 35-17 lead with 8:26 left in the third quarter. Onton put together another drive as the Bonocos fried to keep up, and appeared to find tight end Daniel Fells for a long gain near the goal line. But Fells fumbled the ball and Packers safety Morgan Burnett recovered, giving the ball back to the Packers.

Rodgers then hit Randall Cobb for a 61-yard completion as the rookle spun away from a pair of Broncos defenders, and the Packers finished the drive whith a 16-yard tolorichown hasst to Johns Bay ahead 42-17.
Woodson's 30-yard interception return for a touchdown in the first quarter was the 11th of his career, tying him with Darren Sharper for second on the NFL's all-time list -- and leaving him just one shy of the record held by Rod Woodson.

**OFFICIALS** — Referee: Scott Green (19); Line Judge: Tom Barnes (55); Head Linesman: Tom Stabile (24); Field Judge: Dyrol Prioleau (109);

Umpire: Bruce Stritesky (102); Side Judge: Larry Rose (128); Back Judge: Scott Helverson (93); Replay Official: Carl Madsen

### STARTING LINEUPS

Bay Packers	Defense		NT 90 B.Raji									FS 42 M.Burnett
Green	Offense	G.Jennings	C.Clifton	T.Lang	S.Wells	J.Sitton	M.Newhouse	J.Finley	D.Driver	J.Nelson	A.Rodgers	J.Starks
		85	9/	2	63	7	7	88	80	87	12	44
		WR	╘	EG.	ပ	RG	RT	世	WR	WR	QB	RB
	Se	R.Ayers	77 B.Bunkley	E.Dumervil	/.Miller	W.Woodvard	D.Williams	2.Vaughn	4.Goodman	3.Dawkins	3.Moore	J.Wilhite
	afen	91	77	32 E	28	25	25	#	7	20 E	26 F	29
Broncos	Δ		Þ									
Denver	Offense	84 B.Lloyd	78 R.Clady	68 Z.Beadles	50 J.Walton	73 C.Kuper	74 O.Franklin	86 D.Fells	75 C.Clark	8 K.Orton	23 W.McGahee	46 S.Larsen
		WR	ב	9	O	BG	FT	世	世	0B	RB	巴

GREEN BAY SUBSTITUTIONS— K 2 M.Crosby, P 8 T.Masthay, 0B 10 M.Flynn, WR 18 R.Cobb, RB 20 A.Green, CB 22 P.Lee, CB/S 24 J.Bush, FB 30 J.Kuhn, CB 37 S.Shields, S 43 M.Jennings, LB 49 R.Francois, LB 51 D.Smith, LS 61 B.Goode, C/G 62 E.Dietrich-Smith, T/G 78 D.Shertord, TE 41 A.Quardess, TE 82 R.Taylor, TE 83 T.Crathee, TE 84 D.Williams, WR 89 J.Jones, NT 95 H.Green, LB 97 V.Sovoto, DE 98 C.Wilson. DID NOT PLAY — CB 31 D.House. INACTIVES — RB 25 R.Grant, S 36 N.Collins, LB 57 J.Lattimore, LB 58 F.Zombo, LB 59 B.Jones, T75 B.Bulaga, DE 96 M.Neal.

## FIELD GOALS (made ( ) & missed)

(27)

M.Prater

<b>=</b> 100 0	#IC 2 # 8 10 21 6 C			0	0	0	_	0	_	7	
<b>Total</b> 23 49	Home 0 0 14 7 7 221 23 835 499 499 499		nt P	0-0	0-0	0-0	0-0	0-0	1-60	3-92	
<b>6</b> 00	23 23 23 23		Æ	0	0	0	0	0	0	·-	
O	Visitor 3 3 3 3 3 3 3 3 3 3 3 3 3 3 3 3 3 3 3		出	0	0	0	0	0	0	-	
			QBH FF	-	0	4	0	0	0	9	
<b>4</b> 9	. 557) 				0-0	0-0	0-0	0-0	9	<del>φ</del>	
			ㅂ	က	က	က	က	-	0	63	
<b>ω</b>  0 <u>4</u>			티	-	0	0	-	0	0	7	
		ā	A	-	-	2	2	-	0	2	
<b>u</b> 144			5	2	2	-	-	-	0	43	
<b>-</b> l∞4	110)  12 (6-7)  13 (3-7)  14 (16-7)  15 (16-7)  16 (16-7)  17 (16-8)  17 (16-8)  18 (16-8)  18 (16-8)  19 (16-8)  19 (16-8)  19 (16-8)  10 (16-8)  10 (16-8)	VE STATISTICS		J.Wynn	C.Wilson	C.Matthews	B.Raji	H.Green	S.Shields	Totals	
	(M.P.	2	Ö	0	-	0	-	2	-	0	0
	Alay Description (Extra Point) (Drive II) Alay Description (Extra Point) (Drive II) Alay Index 127 yi. Field Goad (17-78, 6:28) Alay Index 127 yi. Field Goad (17-53, 6:28) C. Woodson 30 yd. interception return (M.Cr. A. Rodguss I yd. yun (M.C.Croby Kick) (7-53, E. Decker 3 yd. pass from K. Orton (M. Prater, G. Jennings 17 yd. pass from K. Orton (M. Prater, G. Jennings 17 yd. pass from A. Rodgers (M. Crobo, D. Jonoss 16 yd. pass from A. Rodgers (M. Crobo, D. Driver 8 yd. pass from A. Rodgers (M. Crobo, D. Briver 8 yd. pass from A. Rodgers (M. Crobo, D. Briver 8 yd. pass from A. Rodgers (M. Crobo, D. Briver 8 yd. pass from A. Rodgers (M. Crobo, D. Briver 8 yd. pass from A. Rodgers (M. Crobo, D. Briver 8 yd. pass from A. Rodgers (M. Crobo, D. Fells 7 yd. pass from K. Orton (run failed) (		Ħ	0-0	0-0	0-0	0-0	1-2	1-30 1	0-0	0-0
	A.Cros M.Cros	ב	뜐	0	0	0	-	0	0	0	0
	(Example)	ב ב	出	-	0	0	0	0	0	0	0
	Ilay Description (Extra Meson 50 M. Prate 50 d. M. Prate 50 d. M. Muleson 50 yd. Heber 50 d. M. Muleson 50 yd. Intercep A. Modeson 30 yd. Intercep A. Modeson 30 yd. Intercep Clecker 5 yd. pass from E. Decker 5 yd. pass from M. Decker 30 yd. pass from M. Janning 37 yd. pass from M. Janning 17 yd. pass from M. Diver 8 yd.		QBH	1-8 0 1	0	0	0	0	0	0	2
	escri n 50 n 50 n 50 dson ers 1 ers 3 ers 8 ers 8 ers 8 ers 8 ers 8 ers 8 ers 8 ers 7 y 7 y 4.	5	Sck	<del>-</del>	9	9	9	9	9	9	9
s kers	ay D. Pratte Nelso Wood Wood Decke Decke Jenni Jones Fells		F	13	7	2	2	2	2	2	4
Denver Broncos Green Bay Packers			틴	0	0	0	0	0	0	0	0
ver Bı ın Bay	Time 5.22 5.08 5.08 7.21 7.21 8.26 7.46 3.02		۷	2	2	0	-	-	-	က	က
Den	######################################		5	Ξ	2	2	4	4	4	2	_
VISITOR: HOME:	Team Packers Packers Packers Packers Broncos Packers			D.Bishop	A.Hawk	T.Williams	M.Burnett	C.Peprah	C.Woodson	R.Pickett	E.Walden

0 49 33:01

... 23 2-2-100%

FIELD GOALS Made-Attempts GOAL-TO-GO EFFICIENCY FINAL SCORE

Had Blocked

	Den	/er	SOS						٥	=	Bay Packers	S			
RUSHING	ΕĄ	>		AVG	<u>۲</u>	ď	P	RUSHING		ΑΤΤ	YDS	AVG	5 D	₽	
W.McGahee	15		103	6.9	2	œ	0	J.Starks		5	63	4.8	22	0	
K.Orton			7	3.5		<b>∞</b>	0	A.Rodgers		6	36	4.0	#	2	
L.Ball	2		2	2.5		9	0	A.Green		က	Ξ	3.7	œ	_	
K.Moreno			4 -	5.0		4 -	0 0	J.Kuhn		<del>-</del> 0	ကျ	3.0	m 1	0 0	
E.Decker T.Tehow				- <del>-</del>			<b>&gt; C</b>	M.Flynn		7	7-	0.1-	_	0	
Total	23		119	5.2	2	- 82	0	Total		28	11	4.0	22	2	
IG A.	CMP		SK/YD	_	ا ا		Ä	PASSING		>	S	2		N R	
K.Urton 32	22	2/3	2/8	3	44	n	87.1	A.Kodgers M.Flynn	28 –	29 408 0 0	8 2/12 0 0/0	4 0	0	134.5	
Total 32	22	273	1/8	က	44	8	87.1	Total	39	40			61	2 120.5	
PASS RECEIVING	N.			AVG 770	۲-	(5.5	٤٥	PASS RECEIVING	NG	N <sub>v</sub>	XDS	AVG	a S	₽,	
E.Decker	വാ		200	125	.80	334	201	J.Nelson		- 121	368	18.2	, Ş		
D.rells W.McGahee	464			5.0	N	21/2	-0	J.Starks J.Jones		က က	88	7.6 16.0	2 €	>-	
M.Willis				15.0	_	ഗയ	00	J.Finley D.Driver		നസ	28	9.3	<u>e</u> #	0+	_
K.Moreno	,-,			7.0		o /~ 0	00	R.Cobb		ο Ο ·	75	37.5	9.6	-0	
L.Ball S.Larsen	-,-			0.0		ی م	00	J.Kunn		-	S	2.0	C)	0	_
Total	22			12.4	4	4	က	Total		59	408	14.1	61	4	
INTERCEPTIONS	9			AVG	Ľ	(5	욘	INTERCEPTIONS	SN	9	YDS	AVG	LG	₽	_
R.Moore			<u>م</u> د	18.0	_	ء ۾	0 0	S.Shields			9 8	0.09	9 5	0 -	_
			J	9		J	>	C.Penrah			9 <	2.0	5 ~	- C	
Total	.,		20	10.0	-	8	0	Total		. ო	95	30.7	90	· —	
ON SNITNING	VDS	AVG		NFT	E E	N20	۳	PLINTING	S	VDS A	AVG.	NET	N20	-	
						9 0	3 2	T Masthav		•		•			
				45.5	0	0	23	Total							
T RETURNS	c	Š	N S	E	_	۳	F	PIINT RETIIBNS	ON	č	2	Ē	_	ľ	
		300	0.0	-	•	, 0 0	000	R.Cobb		3 ~ ~	, w w		7 ~ ~		
		,	3	·		۰ (	° I				9		- !		
KICK RETURNS N Q.Cosby	ջ Չ ₹	<b>YDS</b>	<b>AVG</b> 28.8	ပ္	_	<b>5</b> 2 €	₽°	KICK RETURNS R.Cobb	IS NO	<b>YDS</b>	<b>AVG</b> 29.5	ნ _	<b>ဗ</b> ္ဂ	₽°	
C.Vaughn		33	31.0	0		31	0 (	(ont of bounds)		0	0.0		0	0	
(T Dack) Returns	21 12	146	0.0 29.2	00		37	00	(Tback) Returns	N 0	29	29.5	00	30 0	00	
	Ó	Own		ODD	۵		Ont		Own			ddO		Ont	
FUMBLES FumL	ost	Rec Yds	F		c Yds	F	Bds	ES	FumLo	st Rec \	Yds TD	FF Rec	Yds	TD Bds	
D.Fells 1	-	0	0 0	0	0	0 0	0	D.Bishop	0			- 0			
Total 1	-	С	0	C	0	0	C	M.Burnett Total	o c	00	00	o -	2 5	00	
	-			•	,				•			-	2	) )	
				Visitor	١	Home	<u>e</u>					Visitor	ı	Home	
				Broncos		Packers	ço					Broncos	ď	Packers	_
NOTAL FIRST DOWNS	S				<u>р</u> ч	. •	9.1	Not Burting Average	d block			0-0	0-0	0 0	
By Passing					<u>ب</u>		- 8	TOTAL BETURN YARDS (not inc. kickoffs) 20	N YAR	DS (not	inc. kic	coffs).	. 0	93.0	
By Penalty					0			No. and Yards Punt Returns	Punt Re	turns		0-0		2-7	
THIRD-DOWN EFFICIENCY	CIENC	>		4-11-36%		9-13-69%	···	No. and Yards Kickoff Returns	Kickoff	Returns .		5-146	16	2-59	
FOURTH-DOWN EFFICIENCY	HICE ,	ζ		1-1-100%	% 3	0-1-0%		No. and Yards Interception Returns	Intercer	otion Retu	rns	2-20	2 2	3-92	
Total Offensive Plays	n e			.,	384	20,2	 /0	FENALITES Number and Yards	umber a	and Yard	 S	47-5 1-1	4 -	3-27	
Average gain per offensive play	fensive	play			6.9	, _	, wi	TOUCHDOWNS					- ო	^	
NET YARDS RUSHING	Ŋ			_	119	=	Ξ.	Rushing	-	-			0	2	
Total Rushing Plays					3 23		 	Passing	:				ကဖ	4 ,	
Average gain per rusning play	sning pi	ay	_		2.5	4 +	0.4	EXTEN POINTS Works Attended			:		، د	٦ /	
NET YARDS PASSING	9 <b>5</b>	illu yalı	2	- (	265	- %	396	Kicking Made-Attemnts	Attempt	-Attemp		, 6	ر د د	7-7	
Times thrown - yards lost att. to pass	ds lost a	tt. to pa	SS		8 -	2-12		Rushing Made-Attempts	-Attemp	ts		1-0	٠-	0	
Gross yards passing	_ !				273	408	 @	FIELD GOALS Made-Attempts	Made-	Attempts	:	1-1-1-1-1		0-0	
Ava gain per page play	<b>Z</b>			32-22-3	ار ان م	39-29-2	7.	RED-ZONE EFFICIENCY				2-3-6/%	•	5-6-83%	
KICKOFFS Number-in EZ-Touchbacks	구 EZ	-Touc	backs	ςı	5-4-2	8-7-2	···	SAFETIES	5	2		. 2-2-100		0	
PUNTS Number and Average	d Aver	age		C	9.0	1-49.0	10	FINAL SCORE					23.0	49	
בטלסטום בים		,			_			TIME OF BOSS	CIOCIO	2		3.90	0	22.01	_

ATLANTA — Aaron Rodgers was down early, but hardly down and out.

In the end, the result was the same.

Another win for the Super Bowl champs in Atlanta.

Another win for the Super Bowl champs in Atlanta.

Another win for the Super Bowl champs in Atlanta.

Another win for the Super Bowl champs in Atlanta.

Another win for the Super Bowl champs in Atlanta.

Another win for the Super Bowl champs in Atlanta.

The following up on a bloward of the Falcons in last years are any 14-point hole, keeping the Packers unbeaten with a 25-14 victory Sunday night.

The indip-scoring Packers (5-0) were held without at ouchdown in the first fall by Atlanta (2-3), which was trying to make up for an embarrassing on their first two possessions. After that, the home fants had filled to Cheer about.

The facen Bay stated for three factors had the Redorga bond brown excellenged and the factors and the Body and the Super Bowl stated for three factors when the goad to 22-14 with ground the factors of the Body and the Super Bowl stated for three head to 22-14 with ground the Super Bowl stated for three factors with his fourth field goal. a 20-yarder with 1:10 remaining after Rodgers guided the Packers on another long of 22-9, and sociong play that stratished the lead to 22-14 and socional play in ange to wash in a 24-yard sociong play that stratished the lead to 22-14 and socional socional play in ange to wash in a state that the Super Bowl socional soci

OFFICIALS — Referee: Jeff Triplette (42); Line Judge: Jeff Bergman (32); Head Linesman: Phil McKinnely (110); Field Judge: Barry Anderson (20); Umpire: Jeff Rice (44); Side Judge: David Wyant (16); Back Judge: Steve Freeman (133); Replay Official: Al Hynes

## STARTING LINEUPS

	11 J.Jones LDE	72 S.Baker DT	63 J.Blalock DT	61 J.Hawley RDE	75 G.Revnolds OLB	77 T.Clabo MLB	88 T.Gonzalez LCB	84 R.White RCB	2 M.Rvan 3CB	34 O.Muahelli S	33 M.Turner S
Defense	LDE 79 R.Pickett	NT 90 B.Raji	RDE 94 J.Wvnn	LOLB 52 C.Matthews	BLB 50 A.Hawk	MLB 55 D.Bishop	ROLB 93 E.Walden	LCB 21 C.Woodson	RCB 38 T.Williams	SS 26 C.Peprah	FS 42 M Burnett
Offense	R 85 G.Jennings	76 C.Clifton	3 70 T.Lang	63 S.Wells	G 71 J.Sitton	T 74 M.Newhouse	88 J.Finley	83 T.Crabtree	R 80 D.Driver	3 12 A.Rodgers	B 25 R.Grant
	Offense	nse Offense R. Pickett WR 11 J.Jones LDE	Size         Offense           R.P.Inkett         WR 11 JJones         LDE           B.Raii         LT 72 SBaker         DT	nse         Offense           R. Pickett         WR 11 J.Jones         LDE           B. Rapii         LT 72 S.Baker         DT           J. Mryni         LG 63 J.Ballock         DT	NSE         Offense         Offense           P.Pickett         WR         11 Julones         LDE           B.Raji         LT         72 SBaker         DT           J.Wynn         LG         63 JBallook         DT           C         61 J.Hawley         RDE           Constitutions         C         61 J.Hawley	Size         Offense           R.Pickett         UR         1 JJones         LDE           R.Pickett         LT         2 SBaker         DT           J.Wynn         LG         63 JBalock         DT           C. Markettews         C         61 JHawkey         RDE           A.Hawk         RG         75 GReynolds         QLB	Offense	Size         Offense         Offense           R.Pickett         WR         11 JJones         LDE           J.Wynn         LG         53 JBallock         DT           J.Wynn         LG         63 JBallock         DT           A.Mathews         C         61 JHawley         RDE           A.Hawk         RG         75 G.Reynolds         OLB           D.Bishop         RF         77 T.Clabo         MLB           A.Hawk         R         77 T.Clabo         MLB           B.Shop         R         77 T.Clabo         LCB           A.Hadden         R         88 T.Gonzalez         LCB	Size         Offense         Dfense           R.Pickett         WR         1 JJones         LDE           J.Wynn         LG         63 JBalock         DT           C.Matthews         C         61 JHawley         RDE           D. Sishop         RT         77 TClabo         URB           D. Sishop         RF         77 TClabo         URB           E. Walden         TF         88 TGonzalez         LCB           C. Woodson         WR         84 R. White         RCB	Size         Offense         Offense           B.Raji         UR         11 Juones         LDE           J.Wynn         LG         63 J.Balanock         DT           J.Wynn         C         61 J.Hawley         RDT           A.Hawk         C         61 J.Hawley         RDT           A.Banch         R         75 G.Reynolds         OLB           B. Sistop         RT         77 T.Clabo         LMB           E.Walden         WR         88 T.Gonzalez         LCB           C.Woodson         WR         84 R.White         RCB           T.Williams         QB         2 M.Ryan         3CB	Offense         Opfense         Offense         Opfense         Opfense         Opfense         Defense           LT         76 Cultion         NT         90 BRair         PRickett         LT         72 SBaker         DT         91 Cheters           LG         70 TLang         PRD         94 JWynn         LG         53 BBalock         DT         95 LBabneaux           C         63 SWells         10 B 52 CMatthews         C         61 JHawley         RD         71 CBernmann           RG         71 JSiton         BLB         50 AHawk         RG         75 GReynolds         OLB         56 SWeltherspoor           RT         74 MNewhouse         MB         55 DBshop         RT         77 CJabo         MLB         50 CLofton           FF         88 LFinley         RG         75 GReynolds         DB Sishop         R         77 CJabo         MLB         50 CLofton           WR         80 LOrabre         RG         31 GModson         WR         84 RWhite         RG         25 DRobinson           WR         80 LOrbors         RG         21 CModson         RG         22 CMModson         22 S WMoore

GREEN BAY SUBSTITUTIONS —K 2 M.Crosby, P 8 T.Masthay, WR 18 R.Cobb, RB 20 A.Green, CB 22 P.Lee, CB/S 24 J.Bush, FB 30 J.Kuhn, CB 37 S.Shelds, S 343 M.Jennings, RB 44 J.Starks, LB 49 R.Francois, LB 51 D.Smith, LB 57 J.Lattimore, LB 59 B.Jones, LS 61 B.Goode, C/G 62 E.Dietrich-Smith, T/G 78 D.Sherrod, TE 82 R.Taylor, TE 84 D.Williams, WR 87 J.Nelson, WR 89 J.Jones, NT 95 H.Green, DE 98 C.Wilson, DID NOT PLAY — QB 10 M.Flynn. INACTIVES — CB 31 D.House, S 36 N.Collins, LB 58 F.Zombo, T 75 B.Bulaga, TE 81 A.Quarless, DE 96 M.Neal, LB 97 V.So'oto.

### FIELD GOALS (made ( ) & missed) (32) (35) (56) (30)

M.Crosby

Tota	<u></u> 2	<u> </u>
<b>Total</b> 25 14	Home 7 7 14 14 14	777
<b>D</b> 000	Visitor 0 0 3 3 9 9 9 9 9 9 9 9 9 9 9 9 9 9 9 9	25 25 25
<b>4</b> 000		
<b>m</b>  000		15.
<b>0</b>   9 /-	Usitor Info) Syant kick (13-80, 6:45). C C C C C C C C C C C C C C C C C C C	ass tailed) (1-70, 0:11). (M.Crosby kick) (7-68, 2:21). 22. 2).
100	(a) (13-80, 6	d) (1-70, 0 sby kick) (
Sreen Bay Packers Atlanta Falcons	Play Description (Extra Point) (D) R.White 5 yd, pass from M.Ryan (M.Br) M.Tumer 1 yd. run (M.Bryant kiek) M.Crosby 32 yd. Field Goal (13-70, 7:00) M.Crosby 35 yd. Field Goal (13-70, 4:14) M.Crosby 35 yd. Field Goal (13-70, 4:14)	M.Crosby 30 yd. Fleid Goal (12-66, 6:22 G.Jennings 29 yd. pass from A.Rodgers M.Crosby 30 yd. Fleid Goal (12-66, 6:22
Green Bay Pack Atlanta Falcons	Ott Time 1 8:15 2 12:26 2 5:26 2 0:08	4 4 3 3:42 4 14:51 1:10
VISITOR: HOME:	Team Falcons Falcons Packers Packers	Packers Packers Packers

official)	
SILCS	
SIAI	
GREEN BAY DEFENSIVE STATISTICS (OTTICE)	
YY DEF	
EEN BA	
<u>Y</u>	

пF	0-0	0-0	0-0	0-0	0-0	1-35	2-43	
æ	0	0	0	0	0	0		
#	0	0	0	0	0	0	0	
OBH I	0 0 0	0	-	0	0	-	Ξ	
상	2	9	9	9	9	9	Ξ	
Þ	4	4	က	2	2	0	64	
틴	0	-	0	0	0	0	က	
۷	-	2	-	0	-	0	20	
5	3 1 0 4	2	2	2	-	0	44	
	C.Woodson	C.Wilson	B.Raji	S.Shields	J.Wynn	J.Bush	Totals	
ŏ	0	7	0	-	0	0	7	0
뒫	9	$^{\circ}$	9	9	9	9	9	9
Œ	0	0	0	0	0	0	0	0
H	0	0	0	0	0	0	0	0
QBH	0	0	0	-	4	0	0	4
Sck	<del>-</del>	9	9	9	0-0	9	9	0-0
	6	œ	7	7	2	2	4	4
띹	2	0	0	0	0	0	0	0
V	2	-	2	2	က	4	0	-
5	7 2 2 9 1-11 0 0 0 0	7	2	2	2	-	4	က
		C.Peprah						

from from variety vard sps on long fr	RUSHING J.Starks R.Grant A.Rodgers  Total  PASSING ATT Arrel 29	- 0	2 Y Y Y Y Y S S S S S S S S S S S S S S	Green Bay Packers ATT VDS AV 12 40 1 1 -1 -1 20 57 20 57 22 39 4427 2 2 23 39 4427 2 2 26 305 4077 2 2	AVG 3.3 2.6 -1.0 2.9 2.9 2.9 2.9	2 ± 0 ± =	0 0 0 0 0 0 0 0 0 0 0 0 0 0 0 0 0 0 0	M. Turner J. Jones J. Snelling J. Snelling Total M. Ryan M. Ryan M. Ryan M. Ryan M. Ryan M. Ryan	ATI ATT 1 1 2 2 2 32 18	ATT ATT 16 16 1 1 2 2 2 18 167 18 18 167 18 18 18 18 18 18 18 18 18 18 18 18 18	ATT YDS 16 56 17 17 17 11 11 11 11 11 2 2 25 95  MP YDS SK/YD MP 18 167 1/11 18 17 18 18 17 18 17 18 18 18 18 18 18 18 18 18 18 18 18 18	8 AVG 3.5 17.0 11.0 3.0 2.0 4.3 1 ZB LG	LG 15 17 17 17 17 17 17 17 17 17 17 17 17 17	TR 1.55.
t was ell on orgia orgia denly stride tt try, ound	S RECEIVIN unings es son bb th tris tris trise trise trise trise ant mn ver	ž	<b>&gt;</b> '		A	24 24 24 24 24 24 24 24 24 24 24 24 24 2	<b>A</b> 0000000000000000000000000000000000	PASS RECEIVING Tignoralez Tignoralez Minite Joneling H. Douglas L.Jones E. Weems	5	<b>O</b> (0(00)0)== 0		<b>A</b> - <b>A</b> - <b>A</b> -	23 23 15 15 15 15 15 15 15 15 15 15 15 15 15	<b>P</b> - 0000
	INTERCEPTIONS J.Bush C.Peprah Total PUNTING NO T.Masthay 2	NO 2 2 2 85 85 85 85	<b>A</b> 4 4	<b>ω</b> ν ∞ ω <b>Σ</b> 4 4	AVG 35.0 8.0 0.0 0.0 41.0 0 0	LG 35 8 0 0	TD 0 0 0 1 4 5 4 3 4 3 4 3 4 3 4 3 4 3 4 3 4 3 4 3	INTERCEPTIONS Total PUNTING N M.Bosher Total	o v v ≻	NO 0 1 189 3 189 3 189 3	VDS 0 AVG N 37.8 37.8	AVG 0.0 37.0 0.7 37.0 0.0	0 0 IN20	0 LG 47
nooq	PUNT RETURNS N R.Cobb Returns	2 ° °	<b>YDS</b> 4 4	<b>AVG</b> 2.0 2.0	5000	2 ° ° °	<b>6</b> ° °	PUNT RETURNS E.Weems Returns	N	YDS 3	<b>AVG</b> 3.0 3.0	5	<b>5</b> 0 0 0	<b>P</b> 0 0
	KICK RETURNS N R.Cobb Returns	<b>ω</b> ε	79 67 67	<b>AVG</b> 22.3 22.3 22.3	<u>ក</u>	<b>LG</b> 23 23 23	<b>6</b> 0 0	KICK RETURNS E.Weems (t'back) Returns	8 - 0 -	YDS 28 0 0 28 28	<b>AVG</b> 28.0 0.0 28.0	ñ	<b>LG</b> 28 0	<b>P</b> 0 0 0
	FUMBLES Fum R.Grant 1 Total 1	Own FumLost Rec Yds 1 1 0 0	Own Rec Yds	<b>E</b> 0 0	Opp FF Rec 0 0	Yds 0	Out TD Bds 0 0	FUMBLES F B.Grimes V.Walker Total	FumLost 0 0 0 0 0 0 0 0 0 0 0 0 0	Own Bec	<b>The State of State o</b>	Opp 1 Rec 1 0 1 1	<b>F</b>	Out TD Bds 0 0 0 0 0 0 0 0 0 0 0 0 0 0 0 0 0 0 0
D 0 0 0 1 0 1 7	POTAL FIRST DOWNS By Rushing By Passing By Passing By Penalty THIRD-DOWN EFFICIENCY TOTAL NET YARDS Total Offensive Plays Average gain per offensive play NET YARDS RUSHING Total Rushing Plays Average gain per rushing play Tackes for a loss-number and yards NET YARDS PASSING Times thrown - yards lost att to pass Gross yards passing PASS ATT-COMP-INT Avg gain per pass play RICKOFFS Number-in EZ-Touchbacks Had Blocked Had Blocked	WNS ICIENCE FFICIE S S WAS WAS MIGHORITOR IND	CY INCY play and yar att. to p	ds ass	Vis 9-15-6 0-0 39-2-7 7	F. C.	Home Falcons 18 18 19 11 2 5-11.45% 0-0-0% 251 855 22 4.3 2-5 116 1-11 167 32-18-2 3-3-0 5-37.8	Visitor   Packers	I blocke erage  V VARE  V VARE	os (not urns. setums. ion Returns and Varc I Lost. ttempts tte	inc. Kic. Kic. Kic. Kic. Kic. Kic. Kic. Ki	Visitor Packers 0.0 0.0 0.0 0.1 0.24 0.55 0.0 0.0 0.0 0.0 0.0 0.0 0.0 0.0 0.	Faic. 2-2-1	Home aleons 37.0 37.0 37.0 37.0 37.0 37.0 37.0 37.0

St. Louis Rams

**Green Bay Packers** 

## **GREEN BAY 24, ST. LOUIS 3**

GREEN BAY, Wis. -- The Green Bay Packers' record remains perfect. The fact that their play has been far from flawless remains a constant source of motivation for Aaron Rodgers.

Rodgers threw three touckdowns, including a career-long 93-yarder to Jordy Nelson, and the Packers rolled to a 24-3 victory over the St. Louis Rams on 8 burdy. With Sunday 8 oss by NFC North rival Dardy 16-03 are the fast unbeaten team left in the NFL this season. Rodgers threw for 310 yards, delivering touchdowns to Nelson, James Jones and Donald Driver. Sam Radford was 28 of 44 for 321 yards with an interception for the Rams (0-5), who were coming off their bye week. Rams running back Steven

District of the Startes for 69 yards.

The Packers were wearing blue-and-gold uniforms designed to replicate a 1929 design, but Rodgers' ability to scramble out of trouble and make big plays was anything but at throwback to the days of leather helmers. Rodgers did offer a wholehearted endorsement of the third uniform earlier in the week, saying the paris were among the most comfortable football parts he dever wom.

As Rodgers kept rolling, the Packers continued to brush off a fresh batch of injuries.

Green Bay got right tackle Bryan Bulaga back from a knee injury after the 2010 first-hound pick missed the previous two games. But the Packers will have to live without veteran left tackle Chad Clifton indefinitely after he injured his harrstring in last Sunday's victory at Atlanta.

Second-year player Marshall Newhouse took over for Clifton, but the Rams couldn't get much pressure on Rodgers -- and when they did, he

simply spun away.

The Packers also were banged up at safety. Already missing Pro Bowl safety Nick Collins — out for the season after sustaining a neck injury in Meek 2 — fellow safety Mnorgan Burneth had to pily Sunday's game with a huge club on his broken right hand.

Green Bay's secondary took another blow in the third quarter when cornerback Sam Shields sustained a head injury after he picked off a Bradford pass in the end zone and was hit hard. McCarthy said Shields was still being evaluated after the game.

Trailing 3-0 and facing a fourth-and-3 play near the end of the first quarter, the Rams went for it and Bradford threw incomplete. The Packers got the ball back and gamble on fourth down as well, sloin for it on fourth-and-1 at the 50, James Starks burst through the line for a 15-yard gain. Rodgers showed his mastery of play action on the next play, faking a handoff to Starks on the right size, rolling to his left and delivering a perfect pass to Jones in the end zone for a 35-yard touchdown and 10-0 lead. After a Rams purit plimed the exters at their own? After a keep can provide a reason and the native a rambow to the wide-open Nelson for an easy score and a 17-0 lead.

Rodgers put together another drive toward the end of the second quarter, capitalizing on the threat of his running ability to finish it off. On second-and-got all the 7. Rodgers appeared to make a run for the end zone –- then pulled up and flipped the ball to Driver for a touchdown with 1:51 left before halfitime.

OFFICIALS — Referee: Ed Hochuli (85); Line Judge: Adrian Hill (29); Head Linesman: Mark Hitmer (28); Field Judge: Craig Wrolstad (4); Umpire: Richard Hall (49); Side Judge: Ronald Torbert (62); Back Judge: Don Garey (126); Replay Official: Tom Sifferman

### Defense 79 R.Pickett 90 B.Rain 52 C.Matthews 50 A.Hawk 50 B.Sishop 50 B.Sishop 93 E.Walden 21 C.Woodson 22 C.Peprah 42 M.Burnett Green Bay Packers Offense G.Jennings M.Newhouse T.Lang S.Wells S.Wells J.Stiton B.Bulaga T.Crabtree T.Crabtree A.Rodgers A.Rodgers J.Kuhn R.Grant 885 770 771 771 775 883 87 87 87 25 25 STARTING LINEUPS C.Long F.Robbins J.Bannan J.Hall B.Poppinga J.Laurinaffis C.Chamberfain J.King A.Harris C.Dahl St. Louis Rams Offense 1 B. Gibson 16 B. Jusen 63 J. Bell 62 J. Bell 62 H. Dall 77 J. Smith 77 J. Smith 77 J. Smith 87 G. Salas 87 G. Salas 87 G. Salas 98 S. Bradford 49 B. Miller 39 S. Jackson

P.Lee, CB/S 24 J.Bush, CB 37 S.Shields, S 43 E.S. LS 61 B.Goode, C/G 62 E.Dletrich-Smith, WR 80 E. 98 C.Wilson. <u>DID NOT PLAY</u> — 0B 10 M.Flynn, B 49 R.Fanroois, T/76 C.Clifton, IE 81 A.Quarless, De GREEN BAY SUBSTITUTIONS — K 2 M.Crosby, P 8 T.Masthay, WR 18 R.Cobb, C8 22 P.I. M.Jennings, RB 44 J.Starks, LB 51 D.Smith, LB 57 J.Lattimore, LB 58 F.Zombo, LB 59 B.Jones, D.Driver, TF 82 R.Taylor, TE 84 D.Williams, TE 83 J.Finley, WR 89 J.Jones, NT 95 H.Green, DE 50 G.T73 R.Dominguez, T(6 78 D.Sherrod. INACTIVES — RB 20 A.Green, CB 31 D.House, LB 496 M.Naal, LB 37 V.So'dto.

							ш	E	GOA	S	FIELD GOALS (made ( ) & missed)	(pes									
Josh.Brown			4	47WR (36)	(36)		l .				M.Crosby	Ì		(35)	<u>~</u>						
VISITOR: HOME:	St. Gre	Lou	is Ra Bay F	St. Louis Rams Green Bay Packers	ه						<b>-</b>  0 ∞	<b>2</b> 1∞15		<b>6</b> 00		4100	4 00	O	<b>b</b> 000	<b>Total</b> 3 24	<b>≅</b> 883
Team Packers Packers Packers Packers Rackers	<u>\$</u> -0000	6:53 13:53 9:11 1:51 0:03	01mmm	M.Cr J.Joi J.Ne J.Ne Josh	Hay Description (Extra Pc M.Crosby 32 yd. Field Goal (9- J.Jones 35 yd. pass from A.Rc J.Nelson 93 yd. pass from A.Ro D.Driver? yd. pass from A.Rov Josh.Brown 36 yd. Field Goal (	syd. pa 32 yd. p 3yd. p yd. pa n 36 y	Field ass from the control of the co	Soal Goal om A from / om A	National Control (Extra Point) (D M.Crosby 32 yd. Field Goal (9-49, 4-17) (J.Jones 53 yd. pass from A.Rodgers (J.Nelson 93 yd. pass from A.Rodgers (D.Driver 7 yd. pass from A.Rodgers (N Control 2	4:17) ers (N jers (I rs (M. 62, 1:	Play Description (Extra Point) (Drive Info) M.(Crosby 23, df. field Gadel (9-4), 4-17) Julones 35 yd. pass from A Rodgers (M.Crosby kick) (5-59, 1:25). Julones 36 yd. pass from A Rodgers (M. Crosby kick) (1-83, 0:13) Driver 7 yd. pass from A Rodgers (M. Crosby kick) (1-67, 4-43). Josh. Brown 36 yd. Field Goal (10-62, 1-48).	59, 1:25). -93, 0:13) -67, 4:43)				Visitor		Visitor	<b>5</b> 00000	Home 3 10 17 17 24	10 17 24 24
					G	REE	N B	AY [	)EFE	ISI	GREEN BAY DEFENSIVE STATISTICS (official)	CS (office	cial	_							
	5		-	FI		S S	Ë	Œ		G		5	۷	Έ	þ	Sck	QBH FF			Int P	٥
D.Bishop	15		5	0 20	0-0	0 0	0 0	0		0-0-0	H.Green	-	က   က	0 4	4	-   오	0		0	0-0	0
A.Hawk	7		9	<del></del>		9	0	0		0	B.Raji	-	က	0	4	9	0	0		0-0	_
M.Burnett	5		2	0	10 0-	0 0	_	0	0-0	0	J.Bush	က	0	0	က	9	0	0	0	0-0	_
C.Peprah	7		CI	0	0-0 6	0 0	0	0	0-0	0	C.Matthews	-	-	-	2	1-7	4	0	0	0-0	က
T.Williams	5		CI	0	7	0 0	0	0	0-0	2	R.Pickett	-	-	0	2	9	0	0	0	0-0	0
S.Shields	5		_	0	-G	0 0	0	0	1-0	-	C.Wilson	0	-	0	-	9	0	0	0	0-0	0
F.Zombo	4		_	0	2 0-0	0 0	0	0	0-0	0	J.Wynn	0	-	0	-	9	0	0	0	0-0	0
C.Woodson	က		_	, —	4 1-6	0 9	0	0	0-0	0	Totals	9	32	က	95	3-22	9	-	0	우	8
F Walden	0	_	٥	0	4	0	С	C	0-0	C											

PASS RECEIVING G.Salas D.Alexander L.Kendricks B.Gibson S.Jackson C.Williams		CMP 28 X N N N N N N N N N N N N N N N N N N	321 321 7	3/22 3/22 3/22 3/22 3/22 3/22 3/22 3/22	AVG 0.0 0.0 0 0 0 0 0 0 0 0 0 0 0 0 0 0 0	24 55 54 54 54 54 54 54 54 54 54 54 54 54	. 5 32 32 13 13 13 13 13 13 13 13 13 13 13 13 13	0 <b>FR</b> 76.0 <b>C</b> 0.07 <b>C</b> 0.07 <b>C</b> 0.00	A Rodgers A R.Cobb J.Kulm Total PASSING AT A Rodgers 2 Total C S.Jennings D.Driver D.Driver J.Barks J.Starks J. J. Drizer	ATT 28 28 28 IVING	CM	~ + 00 C O O O O O O O O O O O	· >	6 ~ ~	7.55 7.55 7.55 7.55 7.55 7.55 7.55 7.55	LG	<b>N N N N N N N N N N</b>
C.Williams Total INTERCEPTIONS C.Dahl Total	Š	28 <b>8</b>		321 <b>YDS</b> -3	<b>AVG</b> -3.0	, <u>,</u>	<b>LG</b> 45	° ° ° °	J.Finley Total  INTERCEPTIONS S.Shields Total	SNO		6 8	310 310 <b>70</b> 0		A V G	<b>Lo</b> 0 833	
PUNTING D.Jones Total PUNT RETURNS A.Pettis (('back) Total	NO 5 5 5 1 1 1 1 1 1 1 1 1 1 1 1 1 1 1 1	<b>9</b> 9 9	<b>S AVG</b> 2 32.4 2 32.4 <b>YDS </b> 0 0 56	<b>2</b> 8.0.0.8	32.4 T 32.4 FC 0 0 0 0 0 0 0 0 0 0 0 0 0 0 0 0 0 0	<b>m</b> o o	33 33 33 33 33 33 33 33 33 33 33 33 33	<b>L</b> 24 42 0 0 0 0 0 0 0 0 0 0 0 0 0 0 0 0 0	PUNTING T.Masthay Total PUNT RETURNS R.Cobb (Gowned) (out of bounds) Total	=	5 222 5 222 5 222 0 <b>NO Y</b>	8	VVG 44.4 44.4 A	NET 29.2 29.2 29.2 AVG 0.0 0.0 0.0 0.0 0.0 0.0 0.0 0.0 0.0 0.	FC 2	8 Z J	N20 LG 1
KICK RETURNS Q.Porter (t'back) Total	8 2 2 2 2 2 2 3 3 3 3 3 3 3 3 3 3 3 3 3		<b>YDS</b> 40 0	<b>AVG</b> 20.0 0.0 20.0	ក្ខ០០០		26 26 26 26	<b>6</b> 000	KICK RETURNS R.Cobb T.Crabtree Total		<b>8</b> 2	<b>YDS</b> 16 11 27	4	<b>AVG</b> 16.0 11.0	J	2	<b>a</b> 5 ± 5
FUMBLES F S.Jackson S.Bradford M.Hoomanawanui	FumLost 1 0 1 0 0 0 0 0 0 0 0 0 0 0 0 0 0 0 0	Own ost Rec 0 0 0 0 0 0 1 0 1 0 1 0 1	بَ بَ ﴿	<b>6</b> 0 0 0 0 0 0 0 0 0 0 0 0 0 0 0 0 0 0 0	Opp FF Rec 0 0 0 0		<b>Ads TD</b> 0 0 0 0 0 0 0 0 0 0 0 0 0 0 0 0 0 0 0	Out D Bds 0 0 1 0 0	FUMBLES M.Burnett Total	Fum Los	Lost 0	Own Bec	<b>Yds</b> 0	<b>6</b> °°°	Opp 1 Opp 1 O	<b>c Yds</b> 0 0	Out 7D Bds 0 0
TOTAL FIRST DOWNS By Rushing By Passing By Passing By Passing By Passing By Passing THIRD-DOWN EFFICIENCY TOTAL NET YARDS TOTAL NET YARDS TOTAL Offensive Plays Average gain per offensive play NET YARDS RUSHING Total Offensive Plays Average gain per rushing play Tackles for a loss-number and yards NET YARDS PASSING Times thrown - yards lost att. to pass RICKOFFS Number-In EXTOUCHDacks KICKOFFS Number-In EXTOUCHDacks KICKOFFS Number-In EXTOUCHDacks	DOWN  EFFICI N EFF ARDS e Plays per offer USS-num Scs-num ASSIN AS	S CENCY ICIEN Issive pl G G G G G G G G G G G G C C C C C C C	CY CY ay Judyard ay Judyard Couch	ls iss	1-8-1-1	1	Home 20 20 20 7 7 1-10 1-10 309 65 66 61 61 1-30 309 303 303 303 303 303 303 303 303 3	lome 20 7 7 12 12 1314 100% 399 61 61 61 61 17 17 17 10 10 10 10 10 10 10 10 10 10 10 10 10	FGs - PATs had blocked  Net Puting Average TOTAL RETURN YARDS (not inc. kickoffs) No. and Yards Punt Returns No. and Yards Interception Returns Rushing Passing Rushing Passing EXTRA POINTS Made-Attempts Kicking Made-Attempts RED-ZONE EFFICIENCY SAFFITES FIRE D GOALS Made-Attempts RED-ZONE EFFICIENCY SAFFITES FINAL SCORE FINAL SCORE	had bi. URN Y URN	ARDS : Returned to the control of th	S (no mms mus mu	ums.		Visitor  Rams  0-0-  0-0-  32.4  14.5)  2-56  1-(-3)  1-(-3)  1-(-3)  0-0-  0-0-  0-1-0%  0-1-0%		Home 29.2 29.2 29.2 2-27 1-0 0-0 0-0 0-0 3-16 0-0 3-3 3-3 3-3 1-1 1-1 1-1 1-2-5%

### **National Football League Game Summary**

NFL Copyright © 2011 by The National Football League. All rights reserved. This summary and play-by-play is for the express purpose of assisting media in their coverage of the game; any other use of this material is prohibited without the written permission of the National Football League.

Updated: 10/16/2011

Date: Sunday, 10/16/2011 St. Louis Rams at Green Bay Packers

at Lambeau Field, Green Bay, WI

**Game Day Weather** -

Game Weather: Partly cloudy

Temp: 57° F (13.9° C) Humidity: 41%, Wind: West 23-32 mph

Played Outdoor on Turf: DD GrassMaster

Officials -

Referee: Hochuli, Ed (85)

Umpire: Hall, Richard (49)

Head Linesman: Hittner, Mark (28)

Line Judge: Hill, Adrian (29)

Side Judge: Torbert, Ronald (62)

Field Judge: Wrolstad, Craig (4)

Back Judge: Carey, Don (126) Replay Official: Tom Sifferman

St. Louis Rams

### \_\_\_\_\_ Lineups -

### **Green Bay Packers**

Start Time: 12:02 PM CDT

	Offense		Defense			Offense		Defense
WR	11 B.Gibson	LDE	91 C.Long	WR	85	G.Jennings	LDE	79 R.Pickett
LT	76 R.Saffold	LDT	98 F.Robbins	LT	74	M.Newhouse	NT	90 B.Raji
LG	63 J.Bell	RDT	95 J.Bannan	LG	70	T.Lang	RDE	94 J.Wynn
С	60 Jason.Brown	RDE	96 J.Hall	С	63	S.Wells	LOLB	52 C.Matthews
RG	62 H.Dahl	SLB	51 B.Poppinga	RG	71	J.Sitton	BLB	50 A.Hawk
RT	77 J.Smith	MLB	55 J.Laurinaitis	RT	75	B.Bulaga	MLB	55 D.Bishop
TE	47 B.Bajema	WLB	57 C.Chamberlain	TE	83	T.Crabtree	ROLB	93 E.Walden
WR	87 G.Salas	LCB	21 J.King	WR	87	J.Nelson	LCB	21 C.Woodson
QB	8 S.Bradford	RCB	31 A.Harris	QB	12	A.Rodgers	RCB	38 T.Williams
FB	49 B.Miller	SS	43 C.Dahl	RB	25	R.Grant	SS	26 C.Peprah
НВ	39 S.Jackson	FS	27 Q.Mikell	FB	30	J.Kuhn	FS	42 M.Burnett

### Substitutions

K 3 Josh.Brown, P 5 D.Jones, WR 15 D.Curry, WR 18 A.Pettis, S 20 D.Stewart, CB 22 B.Jackson, RB 33 C.Williams, RB 35 Q.Porter, S 37 J.Butler, CB 38 J.Gordy, LS 44 J.McQuaide, LB 50 B.Kehl, LB 52 J.Williams, LB 56 J.Hull, DT 71 G.Gibson, G 73 A.Goldberg, WR 84 D.Alexander, TE 86 M.Hoomanawanui, TE 88 L.Kendricks, DE 92 E.Sims, DE 94 R.Quinn, DT 97 D.Scott

K 2 M.Crosby, P 8 T.Masthay, WR 18 R.Cobb, CB 22 P.Lee, CB/S 24 J.Bush, CB 37 S.Shields, S 43 M.Jennings, RB 44 J.Starks, LB 51 D.Smith, LB 57 J.Lattimore, LB 58 F.Zombo, LB 59 B.Jones, LS 61 B.Goode, C/G 62 E.Dietrich-Smith, WR 80 D.Driver, TE 82 R.Taylor, TE 84 D.Williams, TE 88 J.Finley, WR 89 J.Jones, NT 95 H.Green, DE 98 C.Wilson

**Substitutions** 

### — Did Not Play

Did Not Play

QB 4 A.Feeley, C 64 T.Wragge QB 10 M.Flynn, G/T 73 R.Dominguez, T/G 78 D.Sherrod

Not Active

**Not Active** 

WR 10 M.Sims-Walker, WR 17 N.Miller, CB 26 R.Hood, RB 34 J.Norwood, LB 59 B.Leber, TE 81 S.Spach, DE 99 C.Ah You

RB 20 A.Green, CB 31 D.House, LB 49 R.Francois, T 76 C.Clifton, TE 81 A.Quarless, DE 96 M.Neal, LB 97 V.So'oto

 Field Goals (made (	) & missed)
, ,	, ,

Josh.Brown	47WR (36)	M.Crosby			(32)		
		1	2	3	4	ОТ	Total
VISITOR:	St. Louis Rams	0	3	0	0	0	3
HOME:	Green Bay Packers	3	21	0	0	0	24

### Scoring Plays

Team	Qtr	Time	Play Description (Extra Point) (Drive Info)	Visitor	Home
Packers	1	6:53	M.Crosby 32 yd. Field Goal (9-49, 4:17)	0	3
Packers	2	13:53	J.Jones 35 yd. pass from A.Rodgers (M.Crosby kick) (5-59, 1:25)	0	10
Packers	2	9:11	J.Nelson 93 yd. pass from A.Rodgers (M.Crosby kick) (1-93, 0:13)	0	17
Packers	2	1:51	D.Driver 7 yd. pass from A.Rodgers (M.Crosby kick) (11-67, 4:43)	0	24
Rams	2	0:03	Josh.Brown 36 yd. Field Goal (10-62, 1:48)	3	24

Paid Attendance: 70,604 Time: 2:50

### St. Louis Rams vs Green Bay Packers 10/16/2011 at Lambeau Field

### **Final Individual Statistics**

	St.	Loui	s Ra	ms							(	Gree	n Ba	ıy Pa	ckers	}		
RUSHING			ATT	YDS	AVG	ì I	LG	TD	RUS	HIN	IG			ATT	YDS	AVG	LG	TD
S.Jackson			18	96	5.3	3	13	0	J.Sta	rks				13	49	3.8	15	0
C.Williams			4	24	6.0	)	13	0	R.Gra	ant				9	25	2.8	6	0
B.Gibson			1	5	5.0	)	5	0	A.Ro	dgei	rs			7	15	2.1	9	0
S.Bradford			2	0	0.0	)	0	0	R.Co	bb				1	6	6.0	6	0
									J.Kuł	n				2	1	0.5	1	0
Total			25	125	5.0	)	13	0	Total					32	96	3.0	15	0
PASSING	ATT	СМР	YDS	SK/YD	TD	LG I	N	RT	PASS	SING	3	ATT	СМР	YDS	SK/YD		G IN	RT
S.Bradford	44	28	321	3/22				76.0	A.Ro	dgei	rs	28	17	310	1/7			119.6
Total	44	28	321	3/22	0	45	1	76.0	Total			28	17	310	1/7	3 9	3 1	119.6
PASS RECEIVING		TAR		YDS			LG	TD			ECEIVING			REC		AVG	LG	TD
G.Salas		10	8	77	9.6		19	0	G.Jer		gs		10	6	82	13.7	24	0
D.Alexander		10	6	91	15.2		32	0	D.Dri				5	3	25	8.3	12	1
L.Kendricks		6	4	71	17.8		45	0	J.Nel				3	2	104	52.0	93	1
B.Gibson		10	4	43	10.8		21	0	R.Gra				2	2	27	13.5	15	0
S.Jackson		5	4	29	7.3		13	0	J.Sta	rks			2	2	17	8.5	9	0
C.Williams		3	2	10	5.0	)	9	0	J.Jon				1	1	35	35.0	35	1
									J.Finl	•			4	1	20	20.0	20	0
									D.Wi	llian	าร		1	0	0	0.0	0	0
Total		44	28	321	11.5	5	45	0	Total				28	17	310	18.2	93	3
INTERCEPTIONS			NO	YDS	AVG		_G	TD			<b>EPTIONS</b>			NO	YDS	AVG	LG	TD
C.Dahl			1	-3	-3.0		-3	0	S.Shi		3			1	0	0.0	0	0
Total			1	-3	-3.0	)	-3	0	Total					1	0	0.0	0	0
PUNTING	NO	YDS	AVG	NET		IN2		LG	PUN			NO	YDS	AVG	NET		IN20	LG
D.Jones	5	162	32.4	32.4	0	)	3	42	T.Ma		ay	5		44.4	29.2	1	1	67
Total	5	162	32.4	32.4	0	)	3	42	Total			5	222	44.4	29.2	1	1	67
<b>PUNT RETURNS</b>		NO	YDS	AVG	FC	: L	_G	TD	PUN	T R	ETURNS		NO	YDS	AVG	FC	LG	TD
A.Pettis		2	56	28.0	1	L ;	39	0	R.Co	bb			0	0	0.0	2	0	0
[OUT OF BOUNDS]		1	0	0.0	0	)	0	0	[DOV	VNE	D]		2	0	0.0	0	0	0
[TOUCHBACK]		1	0	0.0	0	)	0	0	[OUT	OF	BOUNDS]		1	0	0.0	0	0	0
Total		2	56	28.0	1	L :	39	0	Total				0	0	0.0	2	0	0
KICKOFF RETURN	S	NO	YDS	AVG	FC	: L	_G	TD	KICH	KOF	F RETURN	IS	NO	YDS	AVG	FC	LG	TD
Q.Porter		2	40	20.0	0	) :	26	0	R.Co	bb			1	16	16.0	0	16	0
[TOUCHBACK]		3	0	0.0	0	)	0	0	T.Cra	abtre	ee		1	11	11.0	0	11	0
Total		2	40	20.0	0	) :	26	0	Total				2	27	13.5	0	16	0
St. Louis R	ams																	
FUMBLES				FUM	1 LOS	ST O	WI	N-REC	YDS	TD	<b>FORCED</b>	OPP-	REC	YD	TD	OUT-B	DS	
S.Jackson					1	0		0	0	C	0		0	0	0		0	
S.Bradford					1	0		0	-16	C	0		0	0	0		1	
M.Hoomana	wanu	i		(	)	0		1	0	C	0		0	0	0		0	
Total				2	2	0		1	-16	C	0		0	0	0		1	
Green Bay	Pack	ers																
FUMBLES							WI			TD	FORCED	OPP-	REC	YD	TD	OUT-B	DS	
M.Burnett				(	)	0		0		C	) 1		0	0	0		0	
Total				(	)	0		0	0	C	) 1		0	0	0		0	

### St. Louis Rams vs Green Bay Packers 10/16/2011 at Lambeau Field

### **Final Team Statistics**

	Visitor	Home
	Rams	Packers
TOTAL FIRST DOWNS	22	20
By Rushing	9	7
By Passing	13	12
By Penalty	0	1
THIRD DOWN EFFICIENCY	3-13-23%	4-13-31%
FOURTH DOWN EFFICIENCY	1-4-25%	1-1-100%
TOTAL NET YARDS	424	399
Total Offensive Plays (inc. times thrown passing)	72	61
Average gain per offensive play	5.9	6.5
NET YARDS RUSHING	125	96
Total Rushing Plays	25	32
Average gain per rushing play	5.0	3.0
Tackles for a loss-number and yards	1-1	1-3
NET YARDS PASSING	299	303
Times thrown - yards lost attempting to pass	3-22	1-7
Gross yards passing	321	310
PASS ATTEMPTS-COMPLETIONS-HAD INTERCEPTED	44-28-1	28-17-1
Avg gain per pass play (inc.# thrown passing)	6.4	10.4
KICKOFFS Number-In End Zone-Touchbacks	2-1-0	5-4-3
PUNTS Number and Average	5-32.4	5-44.4
Had Blocked	0	0
FGs - PATs Had Blocked	0-0	0-0
Net Punting Average	32.4	29.2
TOTAL RETURN YARDAGE (Not Including Kickoffs)	53	0
No. and Yards Punt Returns	2-56	0-0
No. and Yards Kickoff Returns	2-40	2-27
No. and Yards Interception Returns	13	1-0
PENALTIES Number and Yards	7-45	3-16
FUMBLES Number and Lost	2-0	0-0
TOUCHDOWNS	0	3
Rushing	0	0
Passing	0	3
EXTRA POINTS Made-Attempts	0-0	3-3
Kicking Made-Attempts	0-0	3-3
FIELD GOALS Made-Attempts	1-2	1-1
RED ZONE EFFICIENCY	0-3-0%	1-2-50%
GOAL TO GO EFFICIENCY	0-1-0%	1-1-100%
SAFETIES	0	0
FINAL SCORE	3	24
TIME OF POSSESSION	30:41	29:19

### St. Louis Rams vs Green Bay Packers 10/16/2011 at Lambeau Field

### **Ball Possession And Drive Chart**

St.	Louis	Rams

	ti Louis	IXAIIII										
#	Time Recd	Time Lost		How Ball Obtained	Drive Began	# Play	Yds Gain	Yds Pen	Net Yds	1st Down	Last Scrm	How Given Up
1	15:00	11:10	3:50	Kickoff	SL 20	7	66	-15	51	2	GB 29	Missed FG
2	6:53	5:39	1:14	Kickoff	SL 20	3	9	-10	-1	0	SL 19	Punt
3	3:51	0:18	3:33	Punt	SL 17	8	42	0	42	3	GB 41	Downs
4	13:53	9:24	4:29	Kickoff	SL 20	 7	26	5	31	3	GB 49	Punt
5	9:11	6:34	2:37	Kickoff	SL 19	5	17	0	17	1	SL 36	Punt
6	1:51	0:03	1:48	Kickoff	SL 20	10	62	0	62	4	* GB 18	Field Goal
7	12:34	10:12	2:22	Punt	SL 24	6	32	0	32	1	GB 44	Punt
8	6:18	2:11	4:07	Punt	SL 20	10	70	0	70	4	* GB 10	Interception
9	14:34	12:21	2:13	Punt	SL 21	6	43	-5	38	2	GB 41	Punt
10	10:09	7:10	2:59	Punt	GB 37	6	27	-5	22	1	* GB 15	Downs
11	5:37	4:08	1:29	Interception	SL 49	6	15	-5	10	1	GB 34	Downs

(293) Average SL 27

Green I	3ay P	ackers
---------	-------	--------

#	Time Recd	Time Lost		How Ball Obtained	Drive Began	# Play	Yds Gain	Yds Pen	Net Yds	1st Down	Last Scrm	How Given Up
1	11:10	6:53	4:17	Missed FG	GB 37	9	49	0	49	3	* SL 14	Field Goal
2	5:39	3:51	1:48	Punt	SL 49	3	8	0	8	0	SL 41	Punt
3	0:18	13:53	1:25	Downs	GB 41	5	59	0	59	2	SL 35	Touchdown
4	9:24	9:11	0:13	Punt	GB 7	1	93	0	93	1	GB 7	Touchdown
5	6:34	1:51	4:43	Punt	GB 33	11	62	5	67	6	* SL 7	Touchdown
6	0:03	0:00	0:03	Kickoff		0	0	0	0	0		End of Half
7	15:00	12:34	2:26	Kickoff	GB 7	6	37	0	37	3	GB 44	Punt
8	10:12	6:18	3:54	Punt	GB 14	6	34	0	34	1	GB 48	Punt
9	2:11	14:34	2:37	Interception	GB 20	5	14	-5	9	1	GB 29	Punt
10	12:21	10:09	2:12	Punt	GB 12	4	18	0	18	1	GB 30	Punt
11	7:10	5:37	1:33	Downs	GB 15	3	5	0	5	0	GB 20	Interception
12	4:08	0:00	4:08	Downs	GB 42	9	20	0	20	2	SL 37	End of Game

(279) Average GB 25

### \* inside opponent's 20

Time of Possession by Quarter	1st	2nd	3rd	4th	OT	Total
<b>Visitor</b> St. Louis Rams	8:37	8:54	6:29	6:41		30:41
Home Green Bay Packers	6:23	6:06	8:31	8:19		29:19

**Kickoff Drive No.-Start Average** Rams: 5 - SL 20 Packers: 1 - GB 7

### St. Louis Rams vs Green Bay Packers 10/16/2011 at Lambeau Field

### **Final Defensive Statistics**

St. Louis Rams			Reg	jular	Defer	sive	Play	/S				S	pecia	l Te	ams	5		Misc		
	TKL	AST	СОМВ	SK	/YDS	TFL	QН	IN	PD	FF	FR	TKL	AST	FF	FR	BL	TKL	AST	FF	FR
J.Laurinaitis	5	3	8	0	0	1	0	0	0	0	0	0	0	0	0	0	0	0	0	0
Q.Mikell	6	1	7	0	0	0	0	0	0	0	0	0	0	0	0	0	0	0	0	0
C.Chamberlain	6	1	7	0	0	0	0	0	0	0	0	0	0	0	0	0	0	0	0	0
J.Hall	2	4	6	0	0	0	0	0	0	0	0	0	0	0	0	0	0	0	0	0
D.Stewart	3	2	5	0	0	0	0	0	1	0	0	1	0	0	0	0	0	0	0	0
J.Bannan	3	1	4	0	0	0	0	0	0	0	0	0	0	0	0	0	0	0	0	0
J.King	2	2	4	0	0	0	0	0	1	0	0	0	0	0	0	0	0	0	0	0
C.Dahl	3	0	3	0	0	0	0	1	1	0	0	0	0	0	0	0	0	0	0	0
D.Scott	1	2	3	0	0	0	0	0	0	0	0	0	0	0	0	0	0	0	0	0
F.Robbins	2	0	2	0	0	0	0	0	0	0	0	0	0	0	0	0	0	0	0	0
C.Long	1	1	2	0	0	0	0	0	0	0	0	0	0	0	0	0	0	0	0	0
B.Poppinga	0	2	2	0	0	0	0	0	0	0	0	0	0	0	0	0	0	0	0	0
G.Gibson	1	0	1	1	7	1	1	0	0	0	0	0	0	0	0	0	0	0	0	0
A.Harris	1	0	1	0	0	0	0	0	0	0	0	0	0	0	0	0	0	0	0	0
R.Quinn	1	0	1	0	0	0	0	0	0	0	0	0	0	0	0	0	0	0	0	0
J.Hull	0	0	0	0	0	0	0	0	0	0	0	1	0	0	0	0	0	0	0	0
M.Hoomanawanui	0	0	0	0	0	0	0	0	0	0	0	0	0	0	0	0	0	0	0	1
Total	37	19	56	1	7	2	1	1	3	0	0	2	0	0	0	0	0	0	0	1

### TKL /TK=Tackle AST /AS=Assist COMB=Combined TFL=Tackles for a Loss QH=Quarterback Hit IN=Interception PD=Pass Defense FF =Forced Fumble FR=Fumble Recovery

<b>Green Bay Packers</b>			Re	gular I	Defen	sive	Pla	ys				9	Specia	al Te	eams	S	Misc			
	TKL	AST	СОМВ	SK /	YDS	TFL	QН	IN	PD	FF	FR	TKL	AST	FF	FR	BL	TKL	AST	FF	FR
D.Bishop	9	5	14	0	0	0	0	0	0	0	0	0	0	0	0	0	0	0	0	0
A.Hawk	7	2	9	1	9	1	1	0	0	0	0	0	0	0	0	0	0	0	0	0
M.Burnett	6	3	9	0	0	0	0	0	0	1	0	0	0	0	0	0	0	0	0	0
C.Peprah	4	5	9	0	0	1	0	0	0	0	0	0	0	0	0	0	0	0	0	0
T.Williams	6	1	7	0	0	0	0	0	1	0	0	0	0	0	0	0	0	0	0	0
S.Shields	5	0	5	0	0	0	0	1	1	0	0	0	0	0	0	0	0	0	0	0
F.Zombo	3	1	4	0	0	0	0	0	0	0	0	0	0	0	0	0	0	0	0	0
C.Woodson	2	2	4	1	6	1	1	0	0	0	0	0	0	0	0	0	0	0	0	0
J.Bush	2	0	2	0	0	0	0	0	0	0	0	0	0	0	0	0	0	0	0	0
H.Green	1	1	2	0	0	0	0	0	0	0	0	0	0	0	0	0	0	0	0	0
B.Raji	1	1	2	0	0	0	0	0	0	0	0	0	0	0	0	0	0	0	0	0
C.Matthews	1	0	1	1	7	1	3	0	3	0	0	0	0	0	0	0	0	0	0	0
E.Walden	1	0	1	0	0	0	0	0	0	0	0	0	0	0	0	0	0	0	0	0
C.Wilson	1	0	1	0	0	0	0	0	0	0	0	0	0	0	0	0	0	0	0	0
R.Pickett	1	0	1	0	0	0	0	0	0	0	0	0	0	0	0	0	0	0	0	0
J.Wynn	0	1	1	0	0	0	0	0	0	0	0	0	0	0	0	0	0	0	0	0
B.Jones	0	0	0	0	0	0	0	0	0	0	0	1	0	0	0	0	0	0	0	0
T.Crabtree	0	0	0	0	0	0	0	0	0	0	0	1	0	0	0	0	0	0	0	0
T.Masthay	0	0	0	0	0	0	0	0	0	0	0	1	0	0	0	0	0	0	0	0
D.Smith	0	0	0	0	0	0	0	0	0	0	0	0	1	0	0	0	0	0	0	0
M.Jennings	0	0	0	0	0	0	0	0	0	0	0	0	1	0	0	0	0	0	0	0
G.Jennings	0	0	0	0	0	0	0	0	0	0	0	0	0	0	0	0	1	0	0	0
Total	50	22	72	3	22	4	5	1	5	1	0	3	2	0	0	0	1	0	0	0

### St. Louis Rams vs Green Bay Packers 10/16/2011 at Lambeau Field

### **First Half Summary**

PERIOD SCORES

TIME OF POSSESSION

Rams	0 3 = 3	Rams	17:31
Packers	3 21 = 24	Packers	12:29

			Scoring Plays		
Team	Qtr	Time	Play Description (Extra Point) (Drive Info)	Visitor	Home
Packers	1	6:53	M.Crosby 32 yd. Field Goal (9-49, 4:17)	0	3
Packers	2	13:53	J.Jones 35 yd. pass from A.Rodgers (M.Crosby kick) (5-59, 1:25)	0	10
Packers	2	9:11	J.Nelson 93 yd. pass from A.Rodgers (M.Crosby kick) (1-93, 0:13)	0	17
Packers	2	1:51	D.Driver 7 yd. pass from A.Rodgers (M.Crosby kick) (11-67, 4:43)	0	24
Rams	2	0:03	Josh.Brown 36 yd. Field Goal (10-62, 1:48)	3	24

	St. Louis Rams	<b>Green Bay Packers</b>
TOTAL FIRST DOWNS	13	12
First Downs Rushing-Passing-by Penalty	5 - 8 - 0	4 - 7 - 1
THIRD DOWN EFFICIENCY	1-6-17%	1-4-25%
TOTAL NET YARDS	222	271
Total Offensive Plays	38	28
NET YARDS RUSHING	70	44
NET YARDS PASSING	152	227
Gross Yards Passing	167	234
Times thrown-yards lost attempting to pass	2-15	1-7
Pass Attempts-Completions-Had Intercepted	23 - 14 - 0	15 - 11 - 0
Punts-Number and Average	3 - 34.3	1 - 25
Penalties-Number and Yards	4 - 30	1 - 5
Fumbles-Number and Lost	0 - 0	0 - 0
Red Zone Efficiency	0-1-0%	1-2-50%
Average Drive Start	SL 19	GB 34

	S	t. Lou	is Ra	ms						Gre	en Ba	y Pac	kers				
RUSHING			ATT	YDS	AV	G	LG	TD	RUSHING			ATT	YDS	AV	G	LG	TD
S.Jackson			9	48	5.	3	13	0	R.Grant			5	17	3.	4	6	0
C.Williams			3	17	5.	7	13	0	J.Starks			3	14	4.	7	15	0
B.Gibson			1	5	5.	0	5	0	A.Rodgers			2	12	6.	0	9	0
									J.Kuhn			2	1	0.	5	1	0
Total			13	70	5.	4	13	0	Total			12	44	3.	7	15	0
PASSING	ATT	СМР	YDS	SK/YD	TD	LG	IN	RT	PASSING	ATT	СМР	YDS	SK/YD	TD	LG	IN	RT
S.Bradford	23	14	167	2/15	0	45	0	83.1	A.Rodgers	15	11	234	1/7	3	93	0	154.9
Total	23	14	167	2/15	0	45	0	83.1	Total	15	11	234	1/7	3	93	0	154.9
PASS RECEIVING		TAR	REC	YDS	AV	G	LG	TD	PASS RECEIVING		TAR	REC	YDS	AV	G	LG	TD
G.Salas		5	5	38	7.	6	16	0	G.Jennings		5	3	35	11.	7	17	0
B.Gibson		8	3	35	11.	7	21	0	R.Grant		2	2	27	13.	5	15	0
D.Alexander		6	3	30	10.	0	11	0	J.Starks		2	2	17	8.	5	9	0
L.Kendricks		3	2	53	26.	5	45	0	J.Nelson		1	1	93	93.	0	93	1
S.Jackson		1	1	11	11.	0	11	0	J.Jones		1	1	35	35.	0	35	1
									J.Finley		2	1	20	20.	0	20	0
									D.Driver		2	1	7	7.	0	7	1
Total		23	14	167	11.	9	45	0	Total		15	11	234	21.	3	93	3

St. Louis Rams		Regular Defensive Plays								Special Teams					Misc					
	TKL	AST	СОМВ	SK	/ YDS	TFL	Q	IN	PD	FF	FR	TKL	AST	FF	FR	BL	TKL	AST	FF	FR
Q.Mikell	5	1	6	0	0	0	0	0	0	0	0	0	0	0	0	0	0	0	0	0
J.Laurinaitis	4	1	5	0	0	1	0	0	0	0	0	0	0	0	0	0	0	0	0	0
J.Hall	2	1	3	0	0	0	0	0	0	0	0	0	0	0	0	0	0	0	0	0
J.King	1	1	2	0	0	0	0	0	1	0	0	0	0	0	0	0	0	0	0	0
Totals:	12	4	16	0	0	1	0	0	1	0	0	0	0	0	0	0	0	0	0	0

<b>Green Bay Packers</b>	ckers Regular Defensive Plays Special 1								cial Teams Misc											
	TKL	AST	СОМВ	SK	/ YDS	TFL	QН	IN	PD	FF	FR	TKL	AST	FF	FR	BL	TKL	AST	FF	FR
D.Bishop	5	2	7	0	0	0	0	0	0	0	0	0	0	0	0	0	0	0	0	0
S.Shields	5	0	5	0	0	0	0	0	0	0	0	0	0	0	0	0	0	0	0	0
T.Williams	4	1	5	0	0	0	0	0	1	0	0	0	0	0	0	0	0	0	0	0
M.Burnett	2	3	5	0	0	0	0	0	0	0	0	0	0	0	0	0	0	0	0	0
Totals:	16	6	22	0	0	0	0	0	1	0	0	0	0	0	0	0	0	0	0	0

Play By Play First Quarter 10/16/2011

SL wins toss, elects to Receive, and GB elects to defend the South goal.

M.Crosby kicks 73 yards from GB 35 to SL -8. Q.Porter, Touchback.

### St. Louis Rams at 15:00

1-10-SL 20	(15:00) S.Jackson left guard to SL 25 for 5 yards (D.Bishop).
2-5-SL 25	(14:27) (No Huddle, Shotgun) S.Bradford pass short middle to G.Salas to SL 39 for 14 yards (D.Bishop).
	PENALTY on SL-R.Saffold, Offensive Holding, 10 yards, enforced at SL 25 - No Play.
2-15-SL 15	(13:58) S.Bradford pass short right to L.Kendricks to GB 40 for 45 yards (S.Shields).
<u>1-10-GB 40</u>	(13:22) S.Jackson left end to GB 27 for 13 yards (D.Bishop, M.Burnett).
<u>1-10-GB 27</u>	(12:55) S.Jackson left end to GB 23 for 4 yards (A.Hawk).
2-6-GB 23	(12:21) (No Huddle, Shotgun) PENALTY on SL-L.Kendricks, False Start, 5 yards, enforced at GB 23 - No Play.
2-11-GB 28	(11:59) (Shotgun) S.Bradford pass incomplete short left to B.Gibson.
	Timeout #1 by SL at 11:55.
3-11-GB 28	(11:55) (Shotgun) S.Jackson right end to GB 29 for -1 yards (C.Peprah).
4-12-GB 29	(11:15) Josh.Brown 47 yard field goal is No Good, Wide Right, Center-J.McQuaide, Holder-D.Jones.

P1 R2

### **Green Bay Packers at 11:10**

Green Day rack	cis at 11.10	
1-10-GB 37	(11:10) R.Grant left end to GB 42 for 5 yards (Q.Mikell).	
2-5-GB 42	(10:32) R.Grant right end to GB 48 for 6 yards (J.Bannan, J.Laurinaitis).	R1
<u>1-10-GB 48</u>	(9:51) (Shotgun) A.Rodgers pass short middle to J.Finley to SL 32 for 20 yards (Q.Mikell).	P2
1-10-SL 32	(9:12) R.Grant right tackle to SL 28 for 4 yards (J.Hall).	
2-6-SL 28	(8:32) (Shotgun) A.Rodgers pass short right to R.Grant to SL 16 for 12 yards (Q.Mikell).	P3
<u>1-10-SL 16</u>	(7:51) (Shotgun) A.Rodgers sacked at SL 23 for -7 yards (G.Gibson).	
	Penalty on GB-M.Newhouse, Offensive Holding, declined.	
2-17-SL 23	(7:21) (Shotgun) A.Rodgers pass incomplete short middle to D.Driver.	
3-17-SL 23	(7:17) (Shotgun) A.Rodgers pass short middle to J.Starks pushed ob at SL 14 for 9 yards (J.Laurinaitis).	
4-8-SL 14	(6:57) M.Crosby 32 yard field goal is GOOD, Center-B.Goode, Holder-T.Masthay.	

### SL 0 GB 3, 9 plays, 49 yards, 4:17 drive, 8:07 elapsed

M.Crosby kicks 66 yards from GB 35 to SL -1. Q.Porter, Touchback.

### St. Louis Rams at 6:53

1-10-SL 20	(6:53) S.Bradford pass short left to D.Alexander to SL 29 for 9 yards (T.Williams).
2-1-SL 29	(6:24) (No Huddle) S.Jackson right end to SL 29 for no gain (C.Woodson).
	PENALTY on SL-M. Hoomanawanui, Offensive Holding, 10 yards, enforced at SL 29 - No Play.
2-11-SL 19	(6:01) (Shotgun) S.Bradford pass incomplete short right to L.Kendricks (C.Matthews).
3-11-SL 19	(5:55) (Shotgun) S.Bradford pass incomplete deep middle to D.Alexander.
4-11-SL 19	(5:50) D.Jones punts 30 yards to SL 49, Center-J.McQuaide, downed by SL-C.Dahl.

### **Green Bay Packers at 5:39**

1-10-SL 49	(5:39) J.Starks left guard to GB 48 for -3 yards (J.Laurinaitis).
2-13-GB 48	(5:00) (Shotgun) A.Rodgers pass short right to G.Jennings ran ob at SL 41 for 11 yards (J.King).
3-2-SL 41	(4:30) (Shotgun) J.Kuhn right end to SL 41 for no gain (Q.Mikell).
4-2-SI 41	(3:58) T Masthay nunts 25 yards to SI 16 Center-B Goode, fair catch by A Pettis, Vard marker changed

4-2-SL 41 (3:58) T.Masthay punts 25 yards to SL 16, Center-B.Goode, fair catch by A.Pettis. Yard marker changed due to change of possesion.

### St. Louis Rams at 3:51

_		·····-	
	1-10-SL 17	(3:51) S.Bradford pass short right to L.Kendricks to SL 25 for 8 yards (D.Bishop).	
	2-2-SL 25	(3:25) (No Huddle) C.Williams left tackle to SL 28 for 3 yards (H.Green, D.Bishop).	R3
	<u>1-10-SL 28</u>	(2:49) (Shotgun) S.Bradford pass short left to G.Salas to SL 39 for 11 yards (C.Peprah).	P4
	<u>1-10-SL 39</u>	(2:13) (No Huddle) C.Williams up the middle to GB 48 for 13 yards (S.Shields, M.Burnett).	R5
	<u>1-10-GB 48</u>	(1:43) (No Huddle) C.Williams left guard to GB 47 for 1 yard (C.Peprah; H.Green).	
	2-9-GB 47	(1:06) (No Huddle, Shotgun) S.Bradford pass incomplete short left to D.Alexander (T.Williams).	
	3-9-GB 47	(1:02) (No Huddle, Shotgun) S.Bradford pass short right to G.Salas to GB 41 for 6 yards (T.Williams).	
	4-3-GB 41	(:22) (No Huddle, Shotgun) S.Bradford pass incomplete deep right to D.Alexander.	
		4.0.10	

### Green Bay Packers at 0:18

1-10-GB 41 (:18) (Shotgun) A.Rodgers pass incomplete deep middle to J.Finley.

2-10-GB 41 (:13) (Shotgun) A.Rodgers pass short left to J.Starks pushed ob at GB 49 for 8 yards (Q.Mikell).

END OF QUARTER		Time	F	irst Do	owns	Efficiencies			
	Score	Poss	R	P	X	T	3 Down	4 Down	
St. Louis Rams	0	8:37	3	2	0	5	0/3	0/1	
<b>Green Bay Packers</b>	3	6:23	1	2	0	3	0/2	0/0	

**Second Quarter** 10/16/2011 Play By Play Green Bay Packers continued. 3-2-GB 49 (15:00) (Shotgun) J.Kuhn up the middle to 50 for 1 yard (J.Hall). 4-1-50 (14:35) J.Starks right end to SL 35 for 15 yards (D.Stewart). **R**4 P5 1-10-SL 35 (14:00) A.Rodgers pass deep left to J.Jones for 35 yards, TOUCHDOWN. M.Crosby extra point is GOOD, Center-B.Goode, Holder-T.Masthay. SL 0 GB 10, 5 plays, 59 yards, 1:25 drive, 1:07 elapsed M.Crosby kicks 74 yards from GB 35 to SL -9. Q.Porter, Touchback. St. Louis Rams at 13:53 1-10-SL 20 (13:53) (Shotgun) S.Jackson left end to SL 29 for 9 yards (S.Shields). 2-1-SL 29 (13:18) S.Jackson up the middle to SL 32 for 3 yards (B.Raji; F.Zombo). **R6** 1-10-SL 32 (12:38) (No Huddle) S.Jackson left guard to SL 36 for 4 yards (C.Woodson). PENALTY on GB-C.Matthews, Defensive Offside, 5 yards, enforced at SL 32 - No Play. 1-5-SL 37 (12:17) (No Huddle, Shotgun) S.Bradford pass short left to D.Alexander to SL 48 for 11 yards (D.Bishop, **P7** M.Burnett). P8 (11:52) (No Huddle, Shotgun) S.Bradford pass short left to D.Alexander to GB 42 for 10 yards (S.Shields). <u>1-10-SL 48</u> (11:14) (No Huddle, Shotgun) S.Bradford pass short right to B.Gibson to GB 42 for no gain (A.Hawk, T.Williams). 1-10-GB 42 2-10-GB 42 (10:35) (No Huddle) S.Bradford sacked at SL 49 for -9 yards (A.Hawk). 3-19-SL 49 (10:04) (Shotgun) S.Bradford pass short left to G.Salas to GB 49 for 2 yards (S.Shields, J.Wynn). 4-17-GB 49 (9:34) D.Jones punts 42 yards to GB 7, Center-J.McQuaide, downed by SL-Q.Porter. Green Bay Packers at 9:24 1-10-GB 7 (9:24) A.Rodgers pass deep left to J.Nelson for 93 yards, TOUCHDOWN. P6 M.Crosby extra point is GOOD, Center-B.Goode, Holder-T.Masthay. SL 0 GB 17, 1 plays, 93 yards, 0:13 drive, 5:49 elapsed M.Crosby kicks 60 yards from GB 35 to SL 5. Q.Porter to SL 19 for 14 yards (D.Smith; M.Jennings). St. Louis Rams at 9:11, (1st play from scrimmage 9:05) 1-10-SL 19 (9:05) S.Jackson right end to SL 25 for 6 yards (D.Bishop; C.Peprah). 2-4-SL 25 (8:35) (No Huddle) B.Gibson left end to SL 30 for 5 yards (E.Walden, C.Woodson). **R9** 1-10-SL 30 (7:56) (No Huddle) S.Jackson left guard to SL 33 for 3 yards (C.Wilson). 2-7-SL 33 (7:18) (No Huddle, Shotgun) S.Bradford pass incomplete short right to B.Gibson. 3-7-SL 33 (7:14) (No Huddle, Shotgun) S.Bradford pass short right to G.Salas to SL 36 for 3 yards (C.Woodson). 4-4-SL 36 (6:40) D.Jones punts 31 yards to GB 33, Center-J.McQuaide, out of bounds. Green Bay Packers at 6:34 1-10-GB 33 (6:34) R.Grant right end to GB 33 for no gain (F.Robbins, J.King). 2-10-GB 33 (6:01) (No Huddle, Shotgun) A.Rodgers pass incomplete short middle to G.Jennings (J.Bannan). *X*7 PENALTY on SL-J.King, Illegal Contact, 5 yards, enforced at GB 33 - No Play. 1-10-GB 38 (5:58) (No Huddle) A.Rodgers pass short left to G.Jennings to GB 45 for 7 yards (A.Harris). (5:25) (No Huddle, Shotgun) A.Rodgers right end ran ob at GB 48 for 3 yards (J.Laurinaitis). 2-3-GB 45 R8 (5:03) (Shotgun) A.Rodgers pass short right to R.Grant to SL 37 for 15 yards (C.Chamberlain). **P**9 <u>1-10-GB 48</u> (4:21) (No Huddle) R.Grant left end to SL 35 for 2 yards (J.Hall; D.Scott). 1-10-SL 37 2-8-SL 35 (3:40) (Shotgun) A.Rodgers pass short middle to G.Jennings to SL 18 for 17 yards (C.Dahl). P10 (3:03) (No Huddle) J.Starks right end to SL 16 for 2 yards (D.Stewart; Q.Mikell). <u>1-10-SL 18</u> 2-8-SL 16 (2:30) (No Huddle) A.Rodgers pass incomplete deep left to G.Jennings (J.King). (2:25) (No Huddle, Shotgun) A.Rodgers left end to SL 7 for 9 yards (J.Laurinaitis). R11 3-8-SL 16 Two-Minute Warning 1-7-SL 7 (2:00) (Shotgun) A.Rodgers pass incomplete short right to G.Jennings. 2-7-SL 7 (1:56) (Shotgun) A.Rodgers pass short left to D.Driver for 7 yards, TOUCHDOWN. P12 M.Crosby extra point is GOOD, Center-B.Goode, Holder-T.Masthay. SL 0 GB 24, 11 plays, 67 yards, 1 penalty, 4:43 drive, 13:09 elapsed M.Crosby kicks 71 yards from GB 35 to SL -6. Q.Porter to SL 20 for 26 yards (B.Jones). St. Louis Rams at 1:51, (1st play from scrimmage 1:45) 1-10-SL 20 (1:45) (Shotgun) S.Bradford sacked at SL 14 for -6 yards (C.Woodson). 2-16-SL 14 (1:06) S.Jackson left guard to SL 20 for 6 yards (D.Bishop). Timeout #1 by GB at 01:01. 3-10-SL 20 (1:01) (Shotgun) S.Bradford pass deep middle to B.Gibson to SL 41 for 21 yards (M.Burnett, C.Woodson). P10 (:40) (No Huddle, Shotgun) S.Bradford pass incomplete short left to B.Gibson. 1-10-SL 41 2-10-SL 41 (:36) (No Huddle, Shotgun) S.Bradford pass short middle to G.Salas pushed ob at GB 43 for 16 yards (T.Williams). P11 (:28) (No Huddle, Shotgun) S.Bradford pass incomplete short right to B.Gibson. 1-10-GB 43 2-10-GB 43 (:24) (Shotgun) S.Bradford pass short middle to B.Gibson to GB 29 for 14 yards (T.Williams) [C.Matthews]. P12 Timeout #2 by SL at 00:16. 1-10-GB 29 (:16) (Shotgun) S.Bradford pass incomplete short middle to B.Gibson (C.Matthews). 2-10-GB 29 (:12) S.Bradford pass short right to S.Jackson pushed ob at GB 18 for 11 yards (M.Burnett) [C.Matthews]. P13 1-10-GB 18 (:07) Josh.Brown 36 yard field goal is GOOD, Center-J.McQuaide, Holder-D.Jones. SL 3 GB 24, 10 plays, 62 yards, 1:48 drive, 14:57 elapsed

St. Louis Rams vs Green Bay Packers at Lambeau Field

END OF QUARTER		Time	F	irst Do	owns		<b>Efficiencies</b>			
	Score	Poss	R	P	X	T	3 Down	4 Down		
St. Louis Rams	3	8:54	2	6	0	8	1/3	0/0		
Green Bay Packers	24	6:06	3	5	1	9	1/2	1/1		

St. Louis Rams vs Green Bay Packers at Lambeau Field Third Quarter 10/16/2011 Play By Play GB elects to Receive, and SL elects to defend the North goal. Josh.Brown kicks 68 yards from SL 35 to GB -3. R.Cobb to GB 13 for 16 yards (D.Stewart). PENALTY on GB-R. Taylor, Offensive Holding, 6 yards, enforced at GB 13. Penalty on GB-M.Jennings, Offensive Holding, declined. Green Bay Packers at 15:00, (1st play from scrimmage 14:55) (14:55) (Shotgun) J.Starks right guard to GB 17 for 10 yards (D.Stewart). 1-10-GB 7 R13 1-10-GB 17 (14:32) (No Huddle, Shotgun) A.Rodgers pass short right to D.Driver to GB 29 for 12 yards (J.King). P14 1-10-GB 29 (14:06) (No Huddle, Shotgun) A.Rodgers pass short left to G.Jennings to GB 44 for 15 yards (F.Robbins, P15 C.Chamberlain). (13:22) (No Huddle, Shotgun) A.Rodgers pass incomplete short middle to G.Jennings (D.Stewart). 1-10-GB 44 2-10-GB 44 (13:18) (No Huddle) J.Starks left end to GB 44 for no gain (C.Chamberlain). 3-10-GB 44 (12:44) (No Huddle, Shotgun) A.Rodgers pass incomplete short middle to J.Finley. (12:41) T.Masthay punts 32 yards to SL 24, Center-B.Goode, out of bounds. 4-10-GB 44 St. Louis Rams at 12:34 1-10-SL 24 (12:34) S.Jackson left end to SL 31 for 7 yards (F.Zombo). 2-3-SL 31 (12:06) (No Huddle) S.Jackson left guard to SL 32 for 1 yard (D.Bishop; A.Hawk). P14 3-2-SL 32 (11:24) (No Huddle, Shotgun) S.Bradford pass short middle to G.Salas to 50 for 18 yards (T.Williams). <u>1-10-50</u> (11:00) (No Huddle, Shotgun) S.Bradford pass incomplete short left to G.Salas. 2-10-50 (10:57) (No Huddle, Shotgun) S.Jackson left end pushed ob at GB 46 for 4 yards (A.Hawk). 3-6-GB 46 (10:38) (No Huddle, Shotgun) S.Bradford pass short left to S.Jackson to GB 44 for 2 yards (D.Bishop). (10:20) D.Jones punts 30 yards to GB 14, Center-J.McQuaide, fair catch by R.Cobb. 4-4-GB 44 Green Bay Packers at 10:12 1-10-GB 14 (10:12) R.Grant left end to GB 15 for 1 yard (D.Scott; B.Poppinga). 2-9-GB 15 (9:29) A.Rodgers right end to GB 16 for 1 yard (R.Quinn, B.Poppinga). (8:42) (Shotgun) A.Rodgers pass deep middle to G.Jennings to GB 40 for 24 yards (C.Dahl). P16 3-8-GB 16 1-10-GB 40 (7:59) R.Cobb right end to GB 46 for 6 yards (J.King; D.Stewart). (7:14) R.Grant left tackle to GB 48 for 2 yards (J.Bannan; J.Hall). 2-4-GB 46 Timeout #1 by GB at 06:30. 3-2-GB 48 (6:30) (Shotgun) A.Rodgers pass incomplete short right to J.Nelson. 4-2-GB 48 (6:26) T.Masthay punts 52 yards to end zone, Center-B.Goode, Touchback. St. Louis Rams at 6:18 1-10-SL 20 (6:18) (Shotgun) S.Bradford pass deep right to G.Salas to SL 39 for 19 yards (T.Williams). P15 (5:59) (No Huddle) S.Jackson right end to SL 46 for 7 yards (B.Raji). 1-10-SL 39 2-3-SL 46 (5:29) (No Huddle) S.Jackson up the middle to SL 48 for 2 yards (D.Bishop; C.Peprah). 3-1-SL 48 (5:04) (No Huddle) S.Bradford up the middle to SL 48 for no gain (R.Pickett). 4-1-SL 48 (4:42) S.Jackson left end to GB 48 for 4 yards (A.Hawk, C.Peprah). R16 <u>1-10-GB 48</u> (4:06) (No Huddle, Shotgun) S.Bradford pass deep left to D.Alexander to GB 27 for 21 yards (D.Bishop). P17 (3:33) (No Huddle, Shotgun) S.Bradford pass incomplete short right to G.Salas (C.Matthews). <u>1-10-GB 27</u> 2-10-GB 27 (3:29) S.Bradford pass short middle to C.Williams to GB 18 for 9 yards (M.Burnett). 3-1-GB 18 (2:57) (No Huddle) S.Jackson up the middle to GB 10 for 8 yards (M.Burnett). R18 1-10-GB 10 (2:21) S.Bradford pass deep left intended for D.Alexander INTERCEPTED by S.Shields at GB -7. Touchback.

R17

### **Green Bay Packers at 2:11**

1-10-GB 20	(2.11)	I Starks	left end to	GB 27	for 7	vards ((	) Mikell)
1-10-OD 20 (	(4.11)	J.Starks	ien ena to	OD 21	101 /	yarus (v	J.IVIIKCII).

2-3-GB 27 (1:32) A.Rodgers left tackle to GB 32 for 5 yards (C.Chamberlain).

 $\underline{\text{1-10-GB 32}}$  (:50) J.Starks right end to GB 34 for 2 yards (C.Chamberlain).

2-8-GB 34 (:50) PENALTY on GB-R.Cobb, False Start, 5 yards, enforced at GB 34 - No Play.

END OF QUARTER	Time	F	irst Do	wns		encies		
	Score	Poss	R	P	X	T	3 Down	4 Down
St. Louis Rams	3	6:29	2	3	0	5	2/4	1/1
<b>Green Bay Packers</b>	24	8:31	2	3	0	5	1/3	0/0

St. Louis Rams vs Green Bay Packers at Lambeau Field Fourth Quarter 10/16/2011 Play By Play Green Bay Packers continued. 2-13-GB 29 (15:00) (Shotgun) A.Rodgers pass incomplete short middle to D.Williams. 3-13-GB 29 (14:56) (Shotgun) A.Rodgers pass incomplete deep right to J.Finley. 4-13-GB 29 (14:47) T.Masthay punts 67 yards to SL 4, Center-B.Goode. A.Pettis pushed ob at SL 21 for 17 yards (T.Crabtree). St. Louis Rams at 14:34 1-10-SL 21 (14:34) (Shotgun) S.Bradford pass short left to L.Kendricks pushed ob at SL 30 for 9 yards (D.Bishop). R19 2-1-SL 30 (14:26) (No Huddle, Shotgun) C.Williams right end to SL 37 for 7 yards (A.Hawk; D.Bishop). (13:51) (No Huddle, Shotgun) S.Bradford pass deep left to D.Alexander to GB 31 for 32 yards (J.Bush). P20 1-10-SL 37 1-10-GB 31 (13:40) S.Bradford FUMBLES (Aborted) at GB 47, ball out of bounds at GB 47. 2-26-GB 47 (13:35) (Shotgun) PENALTY on SL-R.Saffold, False Start, 5 yards, enforced at GB 47 - No Play. 2-31-SL 48 (13:18) (Shotgun) S.Bradford pass short left to G.Salas to 50 for 2 yards (J.Bush). GB-J.Wynn was injured during the 3-29-50 (13:04) (Shotgun) S.Bradford pass short middle to L.Kendricks to GB 41 for 9 yards (F.Zombo). 4-20-GB 41 (12:28) D.Jones punts 29 yards to GB 12, Center-J.McQuaide, fair catch by R.Cobb. Green Bay Packers at 12:21 1-10-GB 12 (12:21) A.Rodgers pass short left to J.Nelson pushed ob at GB 23 for 11 yards (C.Chamberlain). P18 1-10-GB 23 (11:51) J.Starks right end to GB 24 for 1 yard (C.Chamberlain). 2-9-GB 24 (11:10) (Shotgun) A.Rodgers pass short right to D.Driver to GB 30 for 6 yards (D.Stewart). 3-3-GB 30 (10:28) (Shotgun) A.Rodgers pass incomplete short middle to D.Driver. 4-3-GB 30 (10:25) T.Masthay punts 46 yards to SL 24, Center-B.Goode. A.Pettis to GB 37 for 39 yards (T.Masthay). St. Louis Rams at 10:09 1-10-GB 37 (10:09) (Shotgun) S.Bradford pass short middle to D.Alexander to GB 29 for 8 yards (D.Bishop). 2-2-GB 29 (9:37) (No Huddle) S.Jackson up the middle to GB 20 for 9 yards (M.Burnett). FUMBLES (M.Burnett), recovered R21 by SL-M.Hoomanawanui at GB 19. M.Hoomanawanui to GB 19 for no gain (A.Hawk). (8:57) (No Huddle, Shotgun) S.Bradford pass incomplete short left to C.Williams. 1-10-GB 19 2-10-GB 19 (8:53) (Shotgun) S.Bradford pass short left to C.Williams to GB 18 for 1 yard (M.Burnett). (8:53) (No Huddle, Shotgun) PENALTY on SL-J.Smith, False Start, 5 yards, enforced at GB 18 - No Play. 3-9-GB 18 3-14-GB 23 (7:51) (Shotgun) S.Bradford pass short middle to B.Gibson to GB 15 for 8 yards (A.Hawk). (7:14) (No Huddle, Shotgun) S.Bradford pass incomplete short middle to L.Kendricks. 4-6-GB 15 Green Bay Packers at 7:10 1-10-GB 15 (7:10) R.Grant right end to GB 18 for 3 yards (J.Bannan). 2-7-GB 18 (6:27) R.Grant left tackle to GB 20 for 2 yards (J.Bannan, J.Hall). 3-5-GB 20 (5:45) (Shotgun) A.Rodgers pass deep middle intended for G.Jennings INTERCEPTED by C.Dahl at GB 48. C.Dahl to SL 49 for -3 yards (G.Jennings). St. Louis Rams at 5:37 1-10-SL 49 (5:37) (Shotgun) S.Jackson left tackle to GB 45 for 6 yards (F.Zombo, C.Peprah). 2-4-GB 45 (5:05) (No Huddle, Shotgun) S.Bradford pass short right to S.Jackson pushed ob at GB 32 for 13 yards (C.Peprah). P22 (4:59) (No Huddle, Shotgun) S.Bradford pass incomplete deep right to B.Gibson. 1-10-GB 32 2-10-GB 32 (4:54) (No Huddle, Shotgun) S.Bradford pass short left to S.Jackson to GB 29 for 3 yards (C.Peprah). 3-7-GB 29 (4:17) (No Huddle, Shotgun) S.Bradford pass incomplete short right to S.Jackson. 4-7-GB 29 (4:17) (No Huddle, Shotgun) PENALTY on SL-R.Saffold, False Start, 5 yards, enforced at GB 29 - No Play. 4-12-GB 34 (4:13) (Shotgun) S.Bradford sacked at GB 41 for -7 yards (C.Matthews). SL-R.Saffold was injured during the play. Yard marker changed due to change of possession. Green Bay Packers at 4:08 1-10-GB 42 (4:08) J.Starks left end to GB 44 for 2 yards (D.Scott). 2-8-GB 44 (3:25) J.Starks right end to GB 45 for 1 yard (J.Laurinaitis). Timeout #1 by SL at 03:18. P19 3-7-GB 45 (3:18) (Shotgun) A.Rodgers pass short middle to G.Jennings to SL 47 for 8 yards (C.Dahl). (2:37) J.Starks left tackle to SL 42 for 5 yards (J.Hall; J.Laurinaitis). <u>1-10-SL 47</u> Timeout #2 by SL at 02:31. (2:31) J.Starks left tackle to SL 40 for 2 yards (C.Long; J.Laurinaitis). 2-5-SL 42

R20

Timeout #3 by SL at 02:25.

3-3-SL 40 (2:25) J.Starks up the middle to SL 35 for 5 yards (C.Long).

Two-Minute Warning

<u>1-10-SL 35</u> (2:00) A.Rodgers kneels to SL 36 for -1 yards.

2-11-SL 36 (1:19) A.Rodgers kneels to SL 37 for -1 yards.

3-12-SL 37 (:40) A.Rodgers kneels to SL 38 for -1 yards.

END OF QUARTER		Time	F	irst Do	owns		Efficiencies			
	Score	Poss	R	P	X	T	3 Down	4 Down		
St. Louis Rams	3	6:41	2	2	0	4	0/3	0/2		
<b>Green Bay Packers</b>	24	8:19	1	2	0	3	2/6	0/0		

### **Miscellaneous Statistics Report**

### St. Louis Rams vs Green Bay Packers 10/16/2011 at Lambeau Field

### **Ten Longest Plays for St. Louis Rams**

Yards (	2tr	Play Start	Play Description
45	1	2-15-SL 15	(13:58) S.Bradford pass short right to L.Kendricks to GB 40 for 45 yards (S.Shields).
32	4	1-10-SL 37	(13:51) (No Huddle, Shotgun) S.Bradford pass deep left to D.Alexander to GB 31 for 32 yards (J.Bush).
21	2	3-10-SL 20	(1:01) (Shotgun) S.Bradford pass deep middle to B.Gibson to SL 41 for 21 yards (M.Burnett, C.Woodson).
21	3	1-10-GB 48	(4:06) (No Huddle, Shotgun) S.Bradford pass deep left to D.Alexander to GB 27 for 21 yards (D.Bishop).
19	3	1-10-SL 20	(6:18) (Shotgun) S.Bradford pass deep right to G.Salas to SL 39 for 19 yards (T.Williams).
18	3	3-2-SL 32	(11:24) (No Huddle, Shotgun) S.Bradford pass short middle to G.Salas to 50 for 18 yards (T.Williams).
16	2	2-10-SL 41	(:36) (No Huddle, Shotgun) S.Bradford pass short middle to G.Salas pushed ob at GB 43 for 16 yards (T.Williams).
14	2	2-10-GB 43	(:24) (Shotgun) S.Bradford pass short middle to B.Gibson to GB 29 for 14 yards (T.Williams) [C.Matthews].
13	1	1-10-GB 40	(13:22) S.Jackson left end to GB 27 for 13 yards (D.Bishop, M.Burnett).
13	1	1-10-SL 39	(2:13) (No Huddle) C.Williams up the middle to GB 48 for 13 yards (S.Shields, M.Burnett).

### **Ten Longest Plays for Green Bay Packers**

Yards (	Qtr	Play Start	Play Description
93	2	1-10-GB 7	(9:24) A.Rodgers pass deep left to J.Nelson for 93 yards, TOUCHDOWN.
35	2	1-10-SL 35	(14:00) A.Rodgers pass deep left to J.Jones for 35 yards, TOUCHDOWN.
24	3	3-8-GB 16	(8:42) (Shotgun) A.Rodgers pass deep middle to G.Jennings to GB 40 for 24 yards (C.Dahl).
20	1	1-10-GB 48	(9:51) (Shotgun) A.Rodgers pass short middle to J.Finley to SL 32 for 20 yards (Q.Mikell).
17	2	2-8-SL 35	(3:40) (Shotgun) A.Rodgers pass short middle to G.Jennings to SL 18 for 17 yards (C.Dahl).
15	2	4-1-50	(14:35) J.Starks right end to SL 35 for 15 yards (D.Stewart).
15	2	1-10-GB 48	(5:03) (Shotgun) A.Rodgers pass short right to R.Grant to SL 37 for 15 yards (C.Chamberlain).
15	3	1-10-GB 29	(14:06) (No Huddle, Shotgun) A.Rodgers pass short left to G.Jennings to GB 44 for 15 yards (F.Robbins, C.Chamberlain).
12	1	2-6-SL 28	(8:32) (Shotgun) A.Rodgers pass short right to R.Grant to SL 16 for 12 yards (Q.Mikell).
12	3	1-10-GB 17	(14:32) (No Huddle, Shotgun) A.Rodgers pass short right to D.Driver to GB 29 for 12 yards (J.King).

Touchdown So	coring Information	Offense	<b>Defense Special Teams</b>			
VISITOR:	St. Louis Rams	0	0		0	
HOME:	Green Bay Packers	3	0		0	

### **Player Scoring Information**

,	ci beering rinormation															
Club Player		TD Rush		Rec	<b>KO Punt</b>		Int Fum Misc		FG			2Pt Sfty Points				
			TD	TD	TD	TD	TD	TD	TD			Rush	Rec			
SL	Josh.Brown	0	0	0	0	0	0	0	0	1	0	0	0	0	3	
GB	J.Jones	0	0	1	0	0	0	0	0	0	0	0	0	0	6	
GB	J.Nelson	0	0	1	0	0	0	0	0	0	0	0	0	0	6	
GB	D.Driver	0	0	1	0	0	0	0	0	0	0	0	0	0	6	
GB	M.Crosby	0	0	0	0	0	0	0	0	1	3	0	0	0	6	

Possession Detail	First H	lalf	Second	Half	Game	Game		
	Visitor	Home	Visitor	Home	Visitor	Home		
Largest Lead	0	24	0	24	0	24		
Drives Leading	0	5	0	6	0	11		
Time of Possession Leading	0:00	8:12	0:00	16:50	0:00	25:02		
Largest Deficit	-24	0	-24	0	-24	0		
Drives Trailing	5	0	5	0	10	0		
Time of Possession Trailing	13:41	0:00	13:10	0:00	26:51	0:00		
Times Score Tied Up		0		0		0		
Lead Changes		1		0		1		



### 55 Desmond Bishop, LB, 5th Year, California

**2011 Season:** Entrenched starter at the 'Mack' ILB position, has opened each of the first six games and is the team's leading tackler with 72 stops (58 solo)...Has also tied his career high and is tied for the team lead with three sacks and also has a forced fumble.

- ▶vs. New Orleans Saints (9/8): Placed second on the defense with 11 tackles (all solo) and was also credited with a QB hit...Stopped RB Mark Ingram for no gain on a third-and-1 late in the third quarter...Came in unblocked behind DE Jarius Wynn, meeting Ingram at the line of scrimmage...New Orleans turned the ball over on downs on the ensuing play.
- ▶at Carolina Panthers (9/18): Led the defense with 12 tackles (nine solo) and was credited with his fifth career sack when he touched QB Cam Newton down for a 13-yard loss in the second quarter...Ran a cross blitz with fellow LB A.J. Hawk and came free outside the right tackle...LB Clay Matthews had the initial pressure on Newton, who spun away but went down before being hit by Bishop...Also contributed to a red-zone defense that allowed just two TDs in six trips during the game...Stopped RB Jonathan Stewart after a 3-yard catch to the Green Bay 2-yard line on third down early in the first quarter to force a FG...Game marked the eighth double-digit tackle outing of his career.
- ▶at Chicago Bears (9/25): Led the team in tackles with seven (five solo, one for loss), and helped key a run defense that allowed just 13 net yards on the afternoon...Shot between C and RG to help Matthews drop RB Matt Forté for a loss of a yard early in the first quarter...Solo tackle for loss was credited when he hit Forté in the backfield in a goal-line situation later in the second quarter...On the play, again filled a large hole between C and RG, wrapping up Forté at the Green Bay 4-yard line.
- ▶vs. Denver Broncos (10/2): Led the way with a season-high 13 tackles (11 solo), a sack and a key forced fumble in the Packers' 49-23 defeat of Denver...Forced fumble came in the third quarter deep inside Green Bay territory when he missed a jam at the line on Daniel Fells and was trailing the TE down the seam...Gave up a completion but caught up in time to make the tackle and strip the ball from behind; fumble was recovered by S Morgan Burnett...The offense drove 86 yards in five plays for a TD, extending the lead to 42-17...Second sack of the season came on Denver's next possession when he ran a cross blitz with Hawk and dropped QB Kyle Orton for an 8-yard loss after he'd stepped up in the pocket to avoid Matthews...Also made a successful denial of Denver's two-point conversion attempt late in the fourth quarter...Shot through the line of scrimmage and dropped RB Knowshon Moreno in the backfield to thwart the attempt and keep the score at 49-23.
- ▶at Atlanta Falcons (10/9): Paced the defense in tackles for the fourth consecutive week with nine stops (seven solo, two for loss) and his career-high tying third sack of the season...First tackle for loss came on the Falcons' opening drive when he shot through RG and RT and dropped RB Michael Turner in the backfield for a 2-yard loss...Also stopped Turner twice for no gains at the line of scrimmage...Sack came on a first-and-10 in the fourth quarter with Atlanta driving at the Green Bay 29-yard line... On the play, delayed his rush and then surged past LT Sam Baker, who had collapsed in to help block NT B.J. Raji, and dropped QB Matt Ryan for an 11-yard loss...Forced the Falcons into a second-and-21 and Ryan was intercepted on the next play by S Charlie Peprah.
- ▶vs. St. Louis Rams (10/16): Recorded a career-high 20 tackles (15 solo) for a defense that did not allow a TD for the first time in 2011...Was awarded a defensive game ball after posting the highest tackle total by a Green Bay player since Hawk tallied 20 at Seattle on Nov. 27, 2006...One of his stops came on a third-down play on the first drive of the second half when he corraled physical RB Steven Jackson after a short completion to force a punt...Helped key a red-zone defense that kept the Rams from scoring on three trips inside the 20 en route to a 24-3 Packers win.

### 75 Bryan Bulaga, T, 2nd Year, Iowa

**2011 Season:** Second-year man who exited training camp as the unquestioned starter at RT after opening the final 12 games of his rookie season and all of the postseason contests there in 2010...Started each of

the first three games of 2011 before suffering a knee injury at Chicago in Week 3 and landing on the inactive list for the first time in his career vs. Denver and at Atlanta in Weeks 4 and 5...Returned to the starting lineup at his familiar RT position in Week 6, having rehabilitated the injury.

- ▶vs. New Orleans Saints (9/8): Started at RT for an offense that generated 399 yards of offense and five scoring drives in the season opener...Offensive line yielded just two sacks in 37 dropbacks and neither was charged to him...On James Starks' 17-yard TD run late in the second quarter, sealed the backside with a sound block on his former college teammate, DT Mitch King.
- ▶at Carolina Panthers (9/18): Sound in protection once again as the unit helped the offense to a 400-yard, 30-point outing, while only yeilding one sack and not surrendering any turnovers in 52 plays...Made a great drive block on Starks' game-long 40-yard rush in the third quarter, pushing DE Greg Hardy wide to the right away from the line of scrimmage.
- ►at Chicago Bears (9/25): Started the game, but suffered a knee injury on the offense's second drive in the first guarter and did not return.
- ▶vs. Denver Broncos (10/2): Inactive after missing the practice week due to a knee sprain suffered at Chicago the week prior, the first game he's missed in his young career.
- ▶at Atlanta Falcons (10/9): Inactive (knee).
- ▶vs. St. Louis Rams (10/16): Returned to the starting lineup at RT after missing the first two games of his young career with a knee injury and helped Rodgers to another 300-yard/three TD passing day...Showed few signs of rust and had a strong outing, matched against St. Louis DE Chris Long for most of the game...Blocked out of Long on Rodgers' 35-yard play-action bootleg TD pass to WR James Jones early in the second quarter on what was a run-fake to his side...Withstood a strong bull-rush from Long, allowing Rodgers to escape to his left to find WR Donald Driver for a 7-yard TD just before halftime that put the Packers ahead 24-0.

### 42 Morgan Burnett, S, 2nd Year, Georgia Tech

**2011 Season:** Second-year safety who reclaimed his starting SS position during 2011 training camp after missing the final 12 games and playoffs of 2010 with a season-ending knee injury suffered Oct. 3 vs. Detroit... Shifted to FS following a season-ending neck injury to Nick Collins and currently ranks No. 2 on the team with 49 tackles (35 solo)...Is tied for the third-highest total on the unit with five passes defensed in addition to being tied with CB Charles Woodson for the team lead with three INTs (tied for 2nd in the NFL)...Also has a team-leading two forced fumbles, in addition to a sack and a fumble recovery.

- ▶vs. New Orleans Saints (9/8): Started his first regular-season game since Week 4 of 2010 and picked up where he left off, posting a career-high and team-leading 14 tackles (nine solo) from the SS position...Most critical tackle came on the game's final play at the goal line when he came over the top of the first wave of defenders and teamed with LB Clay Matthews to stop RB Mark Ingram from advancing as time expired, preserving the win. ▶at Carolina Panthers (9/18): Showed his dynamic array of skills throughout the game, finishing with three tackles (all solo), a sack, a forced fumble and his second career INT...Punched the ball out from WR Steve Smith following a 25-yard gain off of a deep-in in the third quarter...Pursued Smith to the sideline and when the WR tried to switch the ball to his outside hand, Burnett dislodged it forward where it was recovered by Woodson...On the following possession, made his second career INT on an overthrown ball by former Atlanta high school foe QB Cam Newton...Was in a deep zone behind WR Legedu Naanee who was running to the post when the ball sailed beyond his hands and Burnett dove at the Carolina 49 to pick it off...First career sack game on a third down near the goal line when his coverage responsibility, TE Greg Olsen, stayed in to block and he chased a rolling Newton to the right sideline, dropping him for a 3-yard loss... The Panthers would turn the ball over on downs following the ensuing fourth-down play...Became the first Packers defender since Woodson on 11/26/09 at Detroit to record a sack, INT and caused fumble in the same game.
- ▶at Chicago Bears (9/25): Led the secondary and placed second on the

defense with six tackles (all solo) and two passes defensed, also posting the first two-INT game of his young career and tied for the NFL lead when he collected his second and third picks of the season...Flashed his impressive range on the first INT with 4:21 remaining in the first quarter when he came from the hashes to haul in a deep QB Jay Cutler pass intended for WR Roy Williams along the Chicago sideline...Williams had gotten behind CB Tramon Williams following a double-move and would have had a long gain had Burnett misplayed the throw or been late to arrive...The second INT came early in the fourth quarter when he was in a zone coverage, with depth behind Williams, who was running to the post...Cutler sailed the throw and though he was running to his right, he reached back high and to his left to secure the ball before being tackled...With the two INTs, became the first Packer since S Chuck Cecil in 1988 to record four INTs in his first seven NFL games...Also teamed with Woodson to become the first Packers teammates to register two-INT games in back-to-back weeks since Cecil and CB Ron Pitts did so in Weeks 5 and 6 in 1988.

▶vs. Denver Broncos (10/2): Tallied five tackles (four solo), his first career fumble recovery and a pass defensed against the Broncos...Picked up a fumble forced by LB Desmond Bishop inside the Packers' 5-yard line in the third quarter...Returned it 10 yards and the offense went 86 yards in five plays for a TD to push the lead to 42-17...Made an excellent pre-snap read on a third down inside the red zone in the first quarter when he noticed WR Eric Decker motioning into a stack formation on the right side of the formation...Burst forward to drop the WR after a 1-yard gain to force a FG...Also nearly made another INT when he jumped a route intended for WR Brandon Lloyd, dove to get his hands on the ball, breaking up the play, but could not hang on.

▶at Atlanta Falcons (10/9): Placed second in the secondary with seven tackles (five solo) and helped limit Atlanta's dynamic pass offense to just 167 yards on 31 attempts...Helped provide coverage over the top on the explosive WR tandem of Julio Jones and Roddy White who combined for just seven catches and 66 yards (9.4 avg.) during the game.

▶vs. St. Louis Rams (10/16): Suffered a fracture in his right hand at practice during the week and played the game with a club cast...Still managed to place third on the defense with 10 tackles (five solo) and his second forced fumble of the season...Lowered his shoulder into the back of RB Steven Jackson on a fourth-quarter carry, jarring the ball loose on impact, though it was recovered by St. Louis...Was given the weekly "Big Hit" award for a shot he put on RB Cadillac Williams after a 1-yard completion two plays later in the fourth quarter, when he put a punishing hit on the back in the left flat.

### 24 Jarrett Bush, CB/S, 6th Year, Utah State

2011 Season: Versatile, aggressive defender and core special teams player has contributed in both areas in the 2011 season's earlygoing... Has appeared in all six games, playing most extensively at Carolina (Sept. 18) when the defense was without starting CB Tramon Williams...For the season, has totaled 12 tackles (11 solo), a career-high 1½ sacks and four passes defensed.

▶vs. New Orleans Saints (9/8): Played as the team's fourth CB and also on special teams...Saw extended action in the final four minutes of the fourth quarter when starter Tramon Williams suffered a shoulder injury and did not return...Posted one solo tackle and a pass defensed and was credited with his first career sack when he split one with LB A.J. Hawk on New Orleans' first drive of the fourth quarter...Sack came out of the 6-DB 'Bat' formation, when he blitzed from the slot and came through unblocked between LT Jermon Bushrod and LG Carl Nicks...Hawk came in behind him and the two dropped QB Drew Brees for a 10-yard loss, forcing a punt... Came in as an injury replacement for Williams later in the fourth and was tested on his first play...Covered WR Devery Henderson one-on-one on a corner route and made a good play on the ball when he turned and broke up the Brees pass in the end zone...Had one of the key blocks on WR Randall Cobb's NFL record-tying 108-yard KR-TD when he teamed with TE Andrew Quarless to combination block DE Junior Galette and maintained the play long enough to get Cobb into the open field...Also nearly downed a P Tim Masthay punt at the 1-yard line late in the fourth quarter, but officials determined his foot was touching the goal line when he caught the ball and

ruled it a touchback.

▶at Carolina Panthers (9/18): Saw extensive action as the nickel CB in the absence of regular starter Tramon Williams (shoulder) and recorded a career-high seven tackles (six solo) and a pass defensed during the game...Pass break-up came when he closed swiftly and batted away QB Cam Newton's pass intended for TE Greg Olsen on a quick-out in the second quarter...Also played with a continued physicality near the line of scrimmage, including a run play where he fought off a block by Olsen and dropped RB DeAngelo Williams after just a 1-yard gain in the third quarter. ▶at Chicago Bears (9/25): Appeared on seven snaps on defense, but made them count, recording the first full sack of his career and a pass defensed in his limited scrimmage action...Pass defensed came when he was in coverage of WR Dane Sanzenbacher near the goal line...Ran with the WR toward the sideline and was in position to deflect the ball when it was thrown behind the WR by QB Jay Cutler, nearly intercepting it...Sack came on a second down with 3:10 remaining in the fourth quarter when he blitzed from the right slot...Knifed his way to the inside, fighting off blocks by both RB Matt Forté and RT Frank Omiyale, closing as Cutler stepped up in the pocket to take him down for an 8-yard loss...The Bears turned it over on downs two plays later, ending any threat of a comeback in what was a 27-17 victory.

▶vs. Denver Broncos (10/2): Played sparingly on defense and did not record any statistics...Also was limited on special teams as the game featured a combined three punts between the two teams...Was part of the surprise onside kick that the Packers recovered late in the first quarter, helping TE Tom Crabtree wall off LB Nate Irving to allow WR Jordy Nelson time to secure the ball and seize the possession that ultimately resulted in a Green Bay TD.

▶at Atlanta Falcons (10/9): Appeared on defense briefly as part of the dime package, but recorded his first INT of the season on Atlanta's final drive of the fourth quarter when he picked off QB Matt Ryan...Collected the ball after it was slightly overthrown and had hit off of the hands of WR Roddy White...Made a career-long 30-yard return before going to the ground to close out the 25-14 comeback win for Green Bay.

▶vs. St. Louis Rams (10/16): Came on in relief of injured CB Sam Shields, who left the game late in the third quarter with a concussion...Appeared on 18 defensive plays in the fourth quarter, registering three solo tackles and helping to keep St. Louis from scoring a TD in the 24-3 victory.

### 76 Chad Clifton, T, 12th Year, Tennessee

**2011 Season:** Veteran protector who continues to climb the franchise's all-time list for games played and service time...Opened each of the first five games at his familiar LT post providing his usually superb pass protection as a critical piece to an offense that led the NFL in scoring through five games (34.6 ppg avg) and ranked No. 4 in total offense...Suffered a significant hamstring injury on the offense's second possession of the Week 6 game at Atlanta (Oct. 9) and did not return.

▶vs. New Orleans Saints (9/8): Became just the fourth offensive lineman in franchise history to have appeared in 160 games, starting his 155th at LT in the season opener...Consistent protection against an aggressive, blitz-happy Saints defense allowed Rodgers time to complete 27-of-35 attempts for 312 yards and three TDs...Had a good set against DE Junior Galette on Rodgers' 32-yard TD pass to WR Randall Cobb late in the first quarter, and was part of a line that allowed just two sacks in 37 dropbacks with both coming on blitzes.

▶at Carolina Panthers (9/18): Had another solid performance as part of a protection unit that yielded just one sack in 30 dropbacks and helped clear the way for a 400-yard output...Was matched primarily against DE Charles Johnson for most of the game...Sealed the backside with his block of Johnson on RB James Starks' game-long 40-yard run in the third quarter...Also had sound protection against the noted pass rusher on Rodgers' 84-yard TD pass to WR Jordy Nelson late in the fourth quarter...Also had a good set against DE Greg Hardy on Rodgers' 39-yard hookup with TE Jermichael Finley near the start of the second quarter...Hardy tried to beat him with an inside move, but the veteran held him off, allowing Rodgers time to scan the secondary and throw deep downfield.

▶at Chicago Bears (9/25): Helped create a consistent pocket against an

attacking Chicago front seven led by perennial Pro Bowl DE Julius Peppers...Helped limit Peppers to just one sack on 40 passing plays as the OL surrendered only two total during the game...Sustained a bull rush from Peppers that allowed Rodgers time to find TE Jermichael Finley for a 24-yard gain early in the second quarter...Also made a good block on DE Israel Idonije on RB Ryan Grant's game-long 14-yard run early in the fourth quarter...Teamed with LG T.J. Lang against Peppers to seal the left side of the pocket, allowing Rodgers to roll right and find Finley for a 7-yard TD early in the second quarter.

▶vs. Denver Broncos (10/2): Saw most of his snaps opposite DE Elvis Dumervil and pitched a shutout against the noted pass rusher, limiting him to just one tackle and no sacks on the afternoon...Part of a protection unit that helped the offense to a 500-yard performance and six scoring drives en route to a 49-23 victory, the highest single-game scoring output by a Green Bay team since 2005...Pinned Dumervil to the inside on a 16-yard run off by Starks off the left edge late in the first quarter...Also teamed with Lang to stay in front of Dumervil on Rodgers' 50-yard TD pass to Nelson on the following play, the offense's first TD of the game...Also worked with Lang to execute a combination block on DT Kevin Vickerson on the backside of Starks' game-long 22-yard run early in the fourth quarter.

►at Atlanta Falcons (10/9): Started the game, but sustained a hamstring injury on the offense's second possession and did not return.

▶vs. St. Louis Rams (10/16): Inactive due to the hamstring injury, missing his first contest since Week 8 of 2009.

### 18 Randall Cobb, WR, Rookie, Kentucky

**2011 Season:** A dynamic talent who has already made significant contributions both in the return game and as a WR early in his rookie season... Is No. 2 in the NFL in kickoff return average through six games at 32.5 yards per attempt, having taken back 10 kicks for 325 yards and a TD... Continues to create a role for himself amongst a deep, experienced recieving corps and has collected nine catches for 174 yards (19.3 avg.) and a TD on offense.

▶vs. New Orleans Saints (9/8): Exploded onto the NFL landscape with a memorable performance in his first professional game...Made two catches for 35 yards and returned two kickoffs for 135 yards...Offensive performance was highlighted by a 32-yard catch-and-run TD from QB Aaron Rodgers late in the first guarter that staked Green Bay to a 21-7 lead...On the TD. admitted to having run the wrong route, a slant against S Roman Harper that saw him catch the ball over the middle at the 26-yard line before knifing up the seam...Put a move on S Malcolm Jenkins at the 15 and went aerial from the 4-yard line into the end zone, becoming the first Packers WR to catch a TD pass in his first career game since Javon Walker did so on Sept. 8, 2002...On his KR-TD, caught the ball near the back of the end zone and advanced it beyond the 20-yard line where he spun out of a hit by CB Leigh Torrance...Nearly lost his footing but was held up by teammate FB John Kuhn...Fully returned to his feet and took off, going the rest of the way untouched for the score...Play tied former New England Patriot Ellis Hobbs' (Sept. 9, 2007) NFL record for the longest kickoff return in league history...Became the first player since Bill Bowman of the Detroit Lions on Sept. 26, 1954, (100-yard KO, 9-yard recept.) to score two TDs, one of them a kickoff return TD, in his NFL debut...Also marked Green Bay's first KR-TD since CB Allen Rossum had one on Nov. 19, 2000, vs. Indianapolis (92 yards) and set the franchise record for distance previously held by Al Carmichael (106, vs. Chicago Bears, Oct. 7, 1956)...Became the first Green Bay player to have both a KR-TD and touchdown reception in the same game since Wuert Engelmann on Oct. 25, 1931...At 21 years, 17 days, also became the youngest NFL player to return a kickoff for a TD since the Chicago Bears' Andy Livingston did so on Dec. 13, 1964 (20 years, 53 days).

▶at Carolina Panthers (9/18): Had two catches for 25 yards (12.5 avg.) in a reserve role on offense and was limited to just two kickoff returns for 48 yards (24.0 avg.) on special teams...Fumbled his first kickoff return of the game after slamming into the back of teammate TE Ryan Taylor after an 18-yard return in the first quarter...Had a 30-yard return in the fourth quarter on his only other opportunity.

▶at Chicago Bears (9/25): Had one catch for 13 yards, a quick-hit throw

from Rodgers at the snap that he advanced for a first down in the second quarter...Also returned five punts for 39 yards (7.8 avg.), including a career-long 17-yarder late in the first quarter...Downed all four kickoffs he received for touchbacks.

▶vs. Denver Broncos (10/2): Finished with two catches for 75 yards, including a career-long 61-yarder late in the third quarter...On the play, lined up in the right slot and ran vertically into a zone that featured LB Wesley Woodyard underneath and S Rahim Moore over the top...Hauled in a perfectly placed throw by Rodgers that cleared just over Woodyard's head, broke a tackle by converging LB Joe Mays and was clear into the secondary...Briefly stumbled after breaking the tackle, allowing veteran S Brian Dawkins time to close and catch him down the field...Play marked the longest reception by a Packers rookie since WR James Jones' 79-yard TD at Denver on Oct. 29, 2007...Joined Greg Jennings and Jordy Nelson as the first trio of Packers to each record 75 or more receiving yards in a game since Nov. 4, 2007, at Kansas City.

►at Atlanta Falcons (10/9): Tallied two catches for 26 yards (13.0 avg.), the first of which converted a key third down to keep the chains moving on the final play of the third quarter...Rodgers connected with Jennings on the ensuing first down for a 29-yard TD that extended the Packers' lead to 22-14 in an eventual 25-14 victory.

▶vs. St. Louis Rams (10/16): Registered what was his first carry as a pro, when he caught a swing pass behind the line of scrimmage and advanced it for a 6-yard gain in the third quarter...Also had one kickoff return for 16 yards.

### 36 Nick Collins, S, 7th Year, Bethune-Cookman

**2011 Season:** Three-time Pro Bowl defender who had embarked on yet another successful campaign in the secondary before suffering a season-ending neck injury in the second half of the team's Week 2 game at Carolina (Sept. 18)...Placed on injured reserve Oct. 12...At the time of his injury, had posted 10 tackles (nine solo), a forced fumble and a pass defensed for the season.

▶vs. New Orleans Saints (9/8): Started his seventh consecutive season opener and finished with seven tackles (six solo) and a forced fumble...On the Saints second offensive play with 9:37 remaining in the first quarter. came up and hit WR Margues Colston after a 12-vard gain, jarring the ball loose...Fumble was recovered by CB Tramon Williams at the New Orleans 36-yard line and the Packers offense would need just six plays to score its second TD of the quarter, extending the lead to 14-0...Forced fumble was Collins' first since Oct. 12, 2008, at Seattle... Also added a special teams tackle when he brought down FB Jed Collins after a 7-yard kickoff return. ▶at Carolina Panthers (9/18): Secondary stalwart started and recorded three tackles (all solo) and a pass defensed, but was taken off the field on a stretcher after suffering a season-ending neck injury early in the fourth quarter...On the play, came up to stop RB Jonathan Stewart following a completion in the left flat...Stewart leaped over a fallen LB A.J. Hawk, and when Collins dove headfirst, the crown of his helmet awkwardly made contact with the runner's backside and he fell motionless to the ground... Before the injury, had turned in one of his typically well-rounded performances, including on special teams where he contributed two tackles in kickoff coverage...Pass defensed came on the first play of the second quarter when he closed hard on a in-breaking route by WR Steve Smith and stepped in front of a QB Cam Newton pass, nearly making the INT in the front of the end zone...Forced a FG two plays later as part of a red-zone defense that forced three FGs and a turnover on downs during the game.

►at Chicago Bears (9/25): Inactive (neck) for the first time since Nov. 22, 2007 at Detroit.

▶vs. Denver Broncos (10/2): Inactive (neck). at Atlanta Falcons (10/9): Inactive (neck).

### **Streaks & Milestones**

- Had started 95 of a possible 98 regular-season games in career before suffering the injury at Carolina.
- With four, is tied with Johnny (Blood) McNally for fifth on the Packers' all-time list for INT returns for TDs. Needs one to tie Darren Sharper and Bobby Dillon for third.

### 83 Tom Crabtree, TE, 2nd Year, Miami (Ohio)

**2011 Season:** A core special teams player and rugged blocker who has continued to carve out his niche on a roster loaded with talent at the skill positions...Has appeared in all six games with a career-high four starts and has two catches for 19 yards and two tackles on special teams.

▶vs. New Orleans Saints (9/8): Saw action as part of various two-and-three TE sets and finished with one reception for 4 yards...Catch came on a third-and-3 late in the second quarter and the first down extended what was ultimately a 14-play, 80-yard drive that culminated with a 17-yard James Starks TD run two plays later...Also made a good block on LB Will Herring on a 10-yard run by RB Ryan Grant on the second drive of the first quarter, driving Herring completely out of the play to his side.

▶at Carolina Panthers (9/18): Started the game and also saw extensive action as part of the inverted wishbone, three-man backfield, effectively serving as a second FB and lead blocker...On Starks' game-long 40-yard rush in the third quarter, came out of the backfield to the left side of the line of scrimmage and helped seal the backside with a sturdy block of LB James Anderson, allowing Starks to come clean through the linebacker level and into the secondary.

▶at Chicago Bears (9/25): Started his second consecutive game and set the tone on the opening snap when he motioned into the backfield to serve as a lead blocker...Came through the line between RG and RT and slammed LB Nick Roach, helping to free Grant for a 13-yard gain...Also lined up at FB on Grant's game-long 14-yard run early in the fourth quarter, again coming through the right side of the offensive line, this time shielding LB Brian Urlacher, allowing Grant to get into the secondary.

▶vs. Denver Broncos (10/2): Did not have any receptions, but was productive as a blocker yet again, helping the offense rack up 507 net yards, maintaining a consistent balance between run and pass...Late in the first guarter, lined up in the backfield and made a backside cut on DE Robert Ayers, freeing Starks for a 16-yard gain off the left edge...On the following play, stayed in to block as part of an eight-man protection on QB Aaron Rodgers' 50-yard pass to WR Jordy Nelson on the offense's first TD of the afternoon...On the play, teamed with FB John Kuhn to hold off Ayers long enough for Rodgers to scan the secondary and hit Nelson in stride for the score...Also made one of the two critical blocks on the successful surprise onside kick executed by Green Bay late in the first quarter... Charged forward to block LB Nate Irving as one of only two Denver players on his side of the formation...Allowed Nelson to secure the ball behind him, yielding the Packers offense yet another possession that would result in a TD drive. ▶at Atlanta Falcons (10/9): Started for the third time in five games and contributed one catch for 15 yards...Released into the right flat on a first down play late in the second quarter and hauled in the pass from Rodgers near the sideline, advancing forward for 15 yards...Also recorded a special teams tackle, cutting down explosive return man WR Eric Weems on the

▶vs. St. Louis Rams (10/16): Started yet again, but did not record any receiving statistics...Helped get the initial push on DE Chris Long as part of a play-action run fake that resulted in a 35-yard TD pass from Rodgers to WR James Jones.

### 2 Mason Crosby, K, 5th Year, Colorado

Falcons' lone kickoff return of the game.

**2011 Season:** Reliable veteran specialist has opened the season a perfect 10-for-10 on FG attempts and has converted each of his 23 PAT tries... Dating back to Week 13 of 2010, has converted 17 consecutive FGs, and is now tied with Chris Jacke for the longest streak in team history and the second-longest current streak in the NFL (Matt Bryant - 24)...Tied his own team record (set in Week 1 of 2010) with a 56-yard FG at Atlanta (Oct. 9) and joined Oakland K Sebastian Janikowski as the only two players in the NFL to hit FGs of 56-plus yards in each of the last two seasons...Has been the benficiary of the new kickoff rules, having already boomed 17 touchbacks...Ranks No. 7 among kickers with 53 points on the season and is tied for fourth in the NFL with 20 touchbacks...Also executed a surprise onside kick in Week 4, his third consecutive success in that respect, dating back to the 2009 playoffs.

▶vs. New Orleans Saints (9/8): Converted all six of his PAT tries but did not attempt a FG...Was also the beneficiary of the new kickoff rules that have

moved the kick to the 35-yard line, banging four touchbacks, a single-game career high for the veteran.

▶at Carolina Panthers (9/18): Led the team in scoring with 12 points after converting all three of his FG attempts (37, 19, 34 yards) and all three PATs...Also boomed two touchbacks and limited the Panthers kickoff returners to a 21.4-yard average on five returns...All three of his FGs came in the third quarter and came courtesy of turnovers created by the Packers' defense...Marked the third time in his career he has hit three FGs in a quarter (also at St. Louis, 9/27/09, and vs. Detroit, 10/18/09).

▶at Chicago Bears (9/25): Converted each of his FG opportunities, connecting from both 37 and 28 yards, and was good on all three PAT tries...Also drilled three touchbacks on kickoffs and helped limit the Bears' dangerous returners to a 21.3-yard average on three returns...Has been successful on his first five FG attempts to open the season for the second consecutive year...Boomed three touchbacks...Was also credited with an assisted tackle in kickoff coverage when came up and put a hit on WR Johnny Knox, helping LB D.J. Smith finish the tackle on the opening kickoff of the second half.

▶vs. Denver Broncos (10/2): Connected on each of his career-high seven PAT tries, but did not attempt a FG...His play of the game came on a successful surprise onside kick late in the first quarter...Put perfect height and distance on the ball, spiking it high and to his right, allowing WR Jordy Nelson to camp underneath it, giving the ball back to the offense for what was a TD drive that extended the Packers' lead to 21-3...Has now converted three consecutive onside tries dating back to the 2009 Wild Card playoff at Arizona (1/10/10) and four of his last six since the start of the 2009 season. ▶at Atlanta Falcons (10/9): Continued his impressive start to the season and tied his career high with four successful FG tries on the road against the Falcons...Marked the fourth time in his career he has made four FGs in a game...Hit from 32, 25, 56 and 30 yards and made his lone PAT, accounting for 13 of the club's 25 points in the game...The 56-yard make in the third guarter tied his the team record for distance he set in Week 1 of 2010 at Philadelphia (Sept. 12) and marked the 11th conversion of 50 yards or more in his career...Also doubled his previous single-game career high for touchbacks, powering six into or beyond the Atlanta end zone, limiting Pro Bowl returner Eric Weems to just one return for 28 yards.

▶vs. St. Louis Rams (10/16): Tied Jacke's team record with his 17th consecutive FG conversion, a 32-yard make in the first quarter that kicked off 24 straight point by the Packers en route to a 24-0 halftime lead...Was a perfect 3-for-3 on PAT tries and boomed three touchbacks while limiting St. Louis' returners to 40 yards on just two returnable kicks (20.0 avg.).

### -Streaks & Milestones

- His 509 points from 2007-10 ranked No. 2 in NFL record books for a player in his first four seasons, trailing only New England K Stephen Gostkowski, who had 513 from 2006-09.
- Has 11 FGs of 50 yards or more in his career, and 16 games with three or more FGs.
- Reached 505 points after 63 career games (after the 15th game of 2010), the second-fastest player to hit the 500-mark in club history behind only RB Paul Hornung (60 contests).
- In his career, is 116-of-146 (79.4) on FGs, and 208-of-209 on PATs.

### 62 Evan Dietrich-Smith, C/G, 2nd Year, Idaho State

**2011 Season:** Young veteran who returned to action this regular season after making his initial NFL debut when he made the team as a non-drafted free agent in 2009...Has appeared in all six games on special teams and serves as the top backup at the interior OL positions.

▶vs. New Orleans Saints (9/8) - vs. St. Louis Rams (10/16): Saw action on special teams as part of the protection unit for placements.

### 73 Ray Dominguez, G/T, Rookie, Arkansas

**2011 Season:** Non-drafted free agent who was signed to the team's practice squad after being released at the conclusion of training camp... Spent the first five weeks of the regular season on the practice squad and was signed to the active roster on Oct. 12 to provide depth at both the quard and tackle positions.

▶vs. St. Louis Rams (10/16): Was active on gameday, but was one of three

players who did not appear in the game.

### 80 Donald Driver, WR, 13th Year, Alcorn State

**2011 Season:** With a stranglehold on the receiving pages of the franchise's record book, he continues to further his footprint in team history with every passing reception...Has started five of six games and recorded 12 catches for 101 yards (8.4 avg.) and two TDs.

▶vs. New Orleans Saints (9/8): Started at WR and made four catches for 41 yards (10.3 avg.), tying WR James Lofton for the franchise's all-time receiving yardage record with 9,656 career yards...With his second reception of the game, an 8-yard grab in the first quarter, he became the first player in franchise history to record 700 career catches and just the 33rd player in NFL history to reach the mark...A member of the 'hands' team, used his still exceptional leaping skills to snare an onside kick attempt by K John Kasay with 2:15 remaining in the game to preserve the possession for Green Bay.

▶at Carolina Panthers (9/18): Became the franchise's all-time receiving yardage leader with a 10-yard reception in the third quarter...Thought he had taken ownership of the record two plays previously, but had a 14-yard catch called back due to a holding at the line of scrimmage...Helped preserve the victory for the second consecutive week when as a member of the onside kick return team, he leapt to snag a high onside kick by K Olindo Mare and actually returned it five yards...The Packers kneeled on the ball on the ensuing play to win the game 30-23.

►at Chicago Bears (9/25): Appeared in the game but did not record a reception for just the third time in his last 145 regular-season games.

▶vs. Denver Broncos (10/2): Started and finished with three catches for 20 yards (6.7 avg.), including an 8-yard TD to cap the Packers' scoring with 7:46 to play in the fourth quarter...Left the game with 12:18 remaining in the second quarter after he was inadvertently kicked by S Brian Dawkins at the end of QB Aaron Rodgers' 11-yard rushing TD that put Green Bay ahead 21-3...Was accidentally kicked in the knee and was taken in for X-rays...Returned to the game at the start of the second half, and scored his 54th career receiving TD to extend the Packers lead to 49-17 late in the final period...On the play, wiggled between LB Wesley Woodyard and S Rahim Moore, making himself small between their zones and going to the ground to catch a bullet from Rodgers for his first TD of the season... Joined Greg Jennings, James Jones and Jordy Nelson as the first WR quartet in franchise history to each record a TD in a game, the first group to do so in the NFL since the 1991 season.

at Atlanta Falcons (10/9): Battled back from the injury suffered the previous week and started at WR, recording one catch for 5 yards.

▶vs. St. Louis Rams (10/16): Overcame an early drop to finish second on the team with three catches for 25 yards (8.3 avg.) and the 55th TD reception of his career just before halftime...On the TD, lined up in the left slot from the 7-yard line...Was double-covered in the end zone by S Craig Dahl and CB Justin King, but both players bit up on a scrambling Rodgers, leaving Driver to separate behind them, where the QB hit him for the score to extend Green Bay's lead to 24-0.

### **Streaks & Milestones**

- The club's all-time leading receiver, now has a team-record 710 catches during his career for 9,716 yards and 55 TDs...The yardage total now ranks No. 1 ahead of James Lofton for the most in team annals...Also ranks fourth all-time in team history in TD receptions.
- Ranks fourth in club history with 22 career 100-yard receiving games.
- Has reached 50 catches each of the last nine seasons a team record
   and had over 1,000 yards receiving in six straight seasons (2004-09).
- Ranks first in receptions (340) and yards (4,662) at Lambeau Field.
- Has now also surpassed Lofton for No. 2 all-time in team history for total yards from scrimmage (9,903; 217 rush, 9,686 rec.) and trails only RB Ahman Green (11,048; 8,322 rush, 2,726 rec.).
- A four-time Pro Bowl selection who was credited with an appearance in 2010 despite missing the game to participate in Super Bowl XLV.

### 88 Jermichael Finley, TE, 4th Year, Texas

**2011 Season:** An athletic, explosive playmaker who has returned to the field following a season-ending knee injury in 2010...Presents match up

problems for opposing coordinators and players alike given his exceptional size and speed, and has at times become the focus of opposing defensive schemes early in the 2011 season...Has started five of the first six games and ranks second on the team with 23 catches for 321 yards (14.0 avg.) and three TDs.

▶vs. New Orleans Saints (9/8): Returned to action for the first time since Week 5 of 2010, starting at TE and making three catches for 53 yards (17.7 avg.)...All three of his catches went for first downs...Game-long 20-yard catch came on a back-shoulder throw from QB Aaron Rodgers against S Roman Harper, who had run with him down the numbers.

▶at Carolina Panthers (9/18): Led the team in receiving with five catches for 68 yards (13.6 avg.) on the afternoon...Made four of his catches for 51 yards on the team's 11-play, 80-yard TD drive early in the second quarter, their first scoring series of the game...Two of them kept the chains moving on critical third downs, including his long catch of 39 yards deep down the field...On the play, a third-and-7 from the Green Bay 23, released vertically up the seam into an eight-man zone coverage, but broke off his route to work back to the right side of the field toward Rodgers...Caught the ball in front of S Jordan Pugh for a 39-yard gain, his longest reception in the regular season since a 62-yard TD at Minnesota, 10/5/09...Nearly had another of his acrobatic TDs on a fade pattern in the end zone in the third quarter, leapt to secure the ball over CB Captain Munnerlyn, but did not control the ball all the way through after hitting the ground, and it was ruled incomplete.

▶at Chicago Bears (9/25): Started and finished with seven catches for 85 yards (12.1 avg.) and a career-high three TDs against the rival Bears... Became just the second TE in franchise history to catch three TD passes in a single game, joining Keith Jackson, who did so on 9/1/96 at Tampa Bay...Game marked the second multi-TD game of his career (vs. Baltimore, 12/7/09)...First TD came on the team's opening drive of the game when he was split out wide to the left of the formation...Chicago was flagged for offsides, but he stuck with his route, freezing S Brandon Meriweather with a juke move near the goal line, and cutting to the inside to haul in a 6-yard throw from Rodgers to give Green Bay the early lead...Had his game-long 24-yard catch come on a back-shoulder throw early in the second quarter when he was motioned out wide to the right and ran vertically against S Craig Steltz...Two plays later, cashed in for his second TD to put the Packers up 14-0...On that play, lined up in the right slot and thought it was a called run...Came off the ball attempting to block LB Lance Briggs, but looked back to see Rodgers scrambling to his side and disengaged from Briggs just in time to make a diving catch at the goal line, falling into the end zone...Final TD came early in the fourth quarter when he was again split out wide to the right, releasing inside of CB Tim Jennings on a fade to the end zone...Caught the ball behind Steltz, who was late getting over, to extend the Packers lead to 27-10...Five of his seven receptions in the game went for 10 yards or more, and the only two that did not were his 6 and 7-yard TDs...Now has 21 catches for 270 yards (12.9 avg.) and three TDs in his last three games against Chicago.

▶vs. Denver Broncos (10/2): Started the game and despite not having a gaudy statistical performance - three catches for 28 yards (9.3 avg.) - his presence was felt as the focus of Denver's defensive game plan from a coverage standpoint...Drew a double team that allowed WR Greg Jennings to go uncovered and untouched for a 17-yard TD just before halftime...On the play, lined up wide to the right opposite CB Cassius Vaughn, but attracted help in the form of S Brian Dawkins who charged too far over to the sideline, allowing Jennings a free path to the end zone down the seam...Also showed his continued refinement of chip-blocking techniques, leveling DE Elvis Dumervil before going out on his route on a third-and-13 during the opening drive of the second half...On the play, Rodgers found WR James Jones for a gain of 18 yards on what was an eventual TD drive...Finley was awarded the 'Big Hit' honor for the week from the coaching staff for his effort on the play.

►at Atlanta Falcons (10/9): Had an up-and-down day from a receiving stand point, but hung tough and finished tied for second on the team with four catches for 67 yards (16.8 avg.)...Three of his four catches went for first downs on third-down plays, two of them third-and-longs.

▶vs. St. Louis Rams (10/16): Started and finished with one catch for 20 yards,

a reception he made on the offense's opening drive of the game...Also helped create the hole used by RB James Starks on his game-long 15-yard run on a fourth-and-1 early in the second quarter...Pushed S Quintin Mikell to the outside, creating a large hole through left tackle for Starks to convert the first down...Rodgers hit WR James Jones on the following play for a 35-yard TD.

### 10 Matt Flynn, QB, 4th Year, Louisiana State

**2011 Season:** A developing passer enjoying his fourth season as Aaron Rodgers' primary understudy, but appears primed to be a starter at the pro level...Has appeared in just one game in 2011 and his only pass attempt was bobbled and intercepted...Threw three TDs and posted a 100.2 passer rating in his first professional start in Week 15 of 2010 at New England in the absence of an injured Rodgers (concussion), and appears ready to do the same in 2011 if called upon.

- ▶vs. New Orleans Saints (9/8) at Chicago Bears (9/25): Active, but did not appear in the game.
- ▶vs. Denver Broncos (10/2): Saw his first game action of the season when he came on in relief of Rodgers late in the fourth quarter of a 49-23 victory... Was the victim of bad luck when his only pass attempt carromed off the fingertips of WR Randall Cobb and was intercepted by S Rahim Moore.
- ▶at Atlanta Falcons (10/9): Active, but did not appear in the game.
- ▶vs. St. Louis Rams (10/16): Active, but did not appear in the game.

### 49 Robert Francois, LB, 2nd Year, Boston College

**2011 Season:** Versatile reserve LB who has spent time at both inside and outside LB positions during his career in Green Bay...Figures in on the various special teams units where he has posted three tackles in five games in 2011.

- ►vs. New Orleans Saints (9/8): Opened the season on the active roster for the first time in his career and dressed...Saw action on special teams, but did not record any statistics.
- ▶at Carolina Panthers (9/18): Played on special teams, recording his first tackle of the season in the third phase when he teamed with fellow LB Brad Jones to take down RB Mike Goodson at the Carolina 17-yard line in the fourth quarter.
- ▶at Chicago Bears (9/25): Active, but appeared only on special teams...Made the tackle on the team's first kickoff of the game in the first quarter... Fought off a block from TE Kyle Adams and dropped WR Devin Hester at Chicago's 22-yard line...Also had a decleat block on LS Patrick Mannelly on WR Randall Cobb's 17-yard punt return late in the first quarter, winning the team's "Big Hit" Award for the week.
- ▶vs. Denver Broncos (10/2): Posted one tackle in kickoff coverage when he brought down WR Quan Cosby at the Denver 22-yard line in the fourth quarter.
- ▶at Atlanta Falcons (10/9): Appeared in the game on special teams but did not record any statistics.
- ▶vs. St. Louis Rams (10/16): Inactive.

### 61 Brett Goode, LS, 4th Year, Arkansas

**2011 Season:** Dependable specialist who has performed flawlessly in each of the team's 53 regular-season games and the postseason since being signed on the eve of the 2008 season...Has served as the point man for each of K Mason Crosby's 10 successful FG attempts to start the season, in addition to the seven he made to close the 2010 regular season, which is now tied with Chris Jacke for the most consecutive FGs made in team history (17, 1993).

- ightharpoonup vs. New Orleans Saints (9/8): Opened his fourth consecutive regular season as the team's snapper...Snapped for all six PATs and four punts during the game.
- ▶at Carolina Panthers (9/18): Snapped for all of the placements and punts, including Crosby's three successful FGs (37, 19, 34 yards) during the game.
- ▶at Chicago Bears (9/25): Snapped for both of Crosby's successful FGs (from both 37 and 28 yards) and was also a helpful coverage player on punts where the unit downed three and forced a fair catch, limiting the Bears to just two returns.

- ▶vs. Denver Broncos (10/2): Was successful on the operation of all of Crosby's career-high seven PAT tries and on the lone punt attempt by P Tim Masthay.
- ►at Atlanta Falcons (10/9): Delivered on each of Crosby's career-high tying four FGs, including his franchise-record-tying 56-yarder in the third quarter
- ▶vs. St. Louis Rams (10/16): Overcame what was a particularly windy day with gusts over 30 mph, snapping for all five punts, three extra points, and Crosby's franchise-record-tying 17th consecutive FG conversion, a 32-yard make that opened the game's scoring with 6:53 remaining in the first quarter.

### 25 Ryan Grant, RB, 5th Year, Notre Dame

**2011 Season:** Returned to the team after missing the final 15 games and postseason due to an injury (ankle) in 2010 and looks to have resumed his hard-charging form...Has started each of the five games in which he has appeared, carrying 39 times for 175 yards (4.5 avg.) and catching five passes for 25 yards (5.0 avg.), as one-half of an imposing running back tandem that also features second-year man James Starks.

- ▶vs. New Orleans Saints (9/8): Returned to the field for the first time in almost a year after suffering a season-ending ankle injury in the 2010 season opener at Philadelphia (Sept. 12)...Started the game and carried nine times for 40 yards (4.4 avg.) with a long run of 10 yards...Successfully picked up a blitz ing S Roman Harper on QB Aaron Rodgers' game-long 36-yard completion to WR Jordy Nelson on the offense's opening drive of the first quarter...The drive culminated with a 7-yard TD pass to WR Greg Jennings three plays later.
- ▶at Carolina Panthers (9/18): Carried six times for 25 yards (4.2 avg.) and also added three catches for 14 yards (4.7 avg.), helping to provide balance for what was ultimately a 419-yard offensive output on the afternoon...Combined with RB James Starks, the duo produced 15 carries for 110 yards (7.3 avg.) against the Carolina defense, the offense's first 100-plus yard net rushing output of the young season.
- ▶at Chicago Bears (9/25): Led a productive rushing effort, carrying 17 times for a season-high 92 yards (5.4 avg.), his highest single-game yardage total since the end of the 2009 season when he posted 97 yards in a win over Seattle (12/27/09)...Established the run right away against a formidable Chicago front seven when he charged through the line for a 13-yard gain on the game's opening play...Had five carries of more than 10 yards, three of them coming over a four-play stretch on the offense's second drive of the third quarter, including his game-long 14-yarder...The drive culminated with a 28-yard K Mason Crosby field goal that put Green Bay ahead 20-10.
- ►vs. Denver Broncos (10/2): Inactive with a kidney injury suffered late in the game against Chicago a week prior.
- ▶at Atlanta Falcons (10/9): Started at RB, but carried just seven times for 18 yards (2.6 avg.) and had one reception for six yards...Lost a fumble on a carry on the offense's first possession when CB Brent Grimes hit him right on the ball...Play broke a career-long streak of 333 rushing attempts without losing a fumble, one that dated back to the 2008 season finale (vs. Detroit, 12/28/08)...Was helpful in protection throughout the game, including when he picked up a blitzing CB Kelvin Hayden on Rodgers' 70-yard TD to WR James Jones late in the third quarter that gave Green Bay its first lead at 15-14.
- ▶vs. St. Louis Rams (10/16): Carried nine times for 25 yards (2.8 avg.) and made two catches for 27 yards (13.5 avg.), including a season-long 15-yarder on a second-quarter scoring drive.

### 20 Alex Green, RB, Rookie, Hawaii

**2011 Season:** A promising young weapon who continues to adapt to the rigors of the pro game, but has seen his role increase each week following an early-season Achilles injury...Has appeared in three games, seeing time on special teams and as the No. 3 RB on offense.

▶vs. New Orleans Saints (9/8): Saw action in his professional contest, mostly on special teams...Made a good block on WR Randall Cobb's NFL record-tying 108-yard KR-TD, walling off S Isa Abdul-Quddus just long enough to allow Cobb a lane to run through at the beginning of the return...Also

caught the action at the tail end of the return and finished off DE Junior Galette, who was still trailing the play.

- ►at Carolina Panthers (9/18): Listed as a gameday inactive after suffering an Achilles injury in practice on Sept. 16.
- ▶at Chicago Bears (9/25): Inactive.
- ▶vs. Denver Broncos (10/2): Returned to the gameday lineup in the absence of the injured Ryan Grant (kidney), serving as the top backup at RB and seeing time on special teams during the game...Saw his first action from scrimmage as a pro late in the fourth quarter when the team began resting its starters...Carried three times for 11 yards (3.7 avg.), ripping off an 8-yard run through the left side on his first carry.
- ▶at Atlanta Falcons (10/9): Appeared in the game, mostly on special teams but also briefly on offense where he recorded his first reception as a pro, a 6-yard gain to convert a key third-and-2 late in the first half...Drive resulted in the then-trailing Packers' second FG of the game, tightening the score to 14-6 just before halftime of what was eventually a 25-14 victory.
- ▶vs. St. Louis Rams (10/16): Inactive.

### 95 Howard Green, NT/DE, 7th Year, Louisiana State

**2011 Season:** Massive, well-traveled veteran continues to provide bulk and depth up front for the NFL's No. 5-ranked run defense through six games...Has appeared in each game, having recorded six tackles (two solo) as a reserve DL, while also serving as an interior protector and rusher on the placement units.

- ▶vs. New Orleans Saints (9/8): Active, but played only sparingly as the Packers employed their nickel defense featuring only two down linemen for most of the game.
- ►at Carolina Panthers (9/18): Saw limited snaps for the second consecutive week with the defense in nickel for most of the game.
- ▶at Chicago Bears (9/25): Dressed but appeared only on placement rushes and protections as he did not see any time on defense.
- ▶vs. Denver Broncos (10/2): Appeared on a season-high 17 plays, making two tackles (one solo).
- ▶at Atlanta Falcons (10/9): Saw action on seven defensive snaps, but did not record any statistics...Served as part of the protection unit on each of K Mason Crosby's career-high tying four FGs, including his franchise record-tying 56-yarder in the third quarter.
- ▶vs. St. Louis Rams (10/16): Was particularly productive in limited action, being credited with a season-high four tackles (one solo) in 10 plays as part of a defense that did not give up a TD during the game...Occupied two blockers on LB A.J. Hawk's second-quarter sack when Hawk twisted around Green to drop QB Sam Bradford for a 9-yard loss.

### 50 A.J. Hawk, LB, 6th Year, Ohio State

**2011 Season:** Defensive signal caller and consistent defender who has opened all six games at the 'Buck' LB position and is tied for third on the defense with 38 tackles (25 solo), three passes defensed and 1½ sacks.

- ▶vs. New Orleans Saints (9/8): Started at BLB and recorded five tackles (four solo) in the season opener...Also was featured on a variety of blitzes and was credited with a half-sack and three pressures...Half-sack came on a third-and-4 on New Orleans' first drive of the fourth quarter...Initially attempted to penetrate the line through its right side but with too much traffic, twisted around past LG Carl Nicks and teamed with CB/S Jarrett Bush to drop QB Drew Brees for a 10-yard loss, forcing a punt.
- ▶at Carolina Panthers (9/18): Started at BLB and was credited with three tackles (one solo) and a pass defensed...Broke up a QB Cam Newton pass intended for WR Legedu Naanee over the middle inside the Green Bay 5-yard line late in the fourth guarter.
- ►at Chicago Bears (9/25): Posted three tackles (all solo), contributing to a stingy run defense that yielded just 13 yards on 12 attempts (1.1 avg.), tied for the fourth-lowest total in team history...Made a third-down stop on RB Matt Forté after a 9-yard completion late in the third quarter...Initially dropped into a deep zone coverage, but changed directions to come up and tackle the elusive RB short of a first down to force a punt...The offense would score on the ensuing drive to extend the lead to 27-10.
- ▶vs. Denver Broncos (10/2): Made seven tackles (five solo) and deflected a pass that resulted in an INT for S Charlie Peprah in the fourth quarter...On

the play, was in coverage of WR Eric Decker and delivered a hit just as the WR tried to haul in the pass, jarring it loose...The ball carromed up into the air and was secured by Peprah, allowing Green Bay to run out the remaining 1:54 on the clock...Also crossed with fellow ILB Desmond Bishop on a cross blitz in the third quarter, occupying blockers to free Bishop for an 8-yard sack.

- ▶at Atlanta Falcons (10/9): Matched his previous week total with seven tackles (five solo), also recording a QB hit and a pass defensed as part of a defense that did not allow a single point beyond the 12:29 mark of the second quarter...Also helped limit RB Michael Turner to just 56 rushing yards on 16 carries (3.5 avg.), including just 20 on six tries in the second half.
- ▶vs. St. Louis Rams (10/16): Had one of his most active, productive games of recent memory, recording a season-high 13 tackles (seven solo, one for loss) and his first full sack of the season, keying a defense that did not give up a TD for the first time in 2011...Made impactful plays on back-to-back snaps early in the second quarter...On the first, a first-down play at the Green Bay 42-yard line, dropped in coverage and tackled WR Brandon Gibson for no gain at the line of scrimmage after he'd slipped free of CB Tramon Williams' grasp...On the following play, used a delayed rush to the inside, twisting around DT Howard Green, who was engaged with two blockers...Found a huge gap in the middle of the protection and buried QB Sam Bradford for a 9-yard loss to force a third-and-long and an eventual punt...Also had another pressure just before halftime when he twisted with DE Jarius Wynn, shooting past LG Jacob Bell and into the pocket where Bradford was forced to throw the ball away.

### 31 Davon House, CB, Rookie, New Mexico State

**2011 Season:** Rookie fourth-round draft pick who missed parts of training camp and the regular season with injuries...Dressed for the first time in Week 4 vs. Denver (Oct. 2), but has yet to appear in a game.

- ▶vs. New Orleans Saints (9/8): Inactive...Was held out during the practice week due to an ankle injury suffered in the preseason finale vs. Kansas City (Sept. 1).
- ▶at Carolina Panthers (9/18): Inactive.
- ▶at Chicago Bears (9/25): Inactive.
- ▶vs. Denver Broncos (10/2): Active for the first time in his young career, but did not appear in the game.
- ▶at Atlanta Falcons (10/9): Inactive.
- ▶vs. St. Louis Rams (10/16): Inactive.

### 85 Greg Jennings, WR, 6th Year, Western Michigan

- **2011 Season:** Standout WR who has picked up where he left off with a similar output and productivity that he showed in the second half of 2010 and throughout the team's extended postseason run...Has started each of the first six games and has registered a team-leading 35 catches for 530 yards (15.1 avg.) and four TDs...Yardage total ranks fourth in the NFC and sixth in the NFL...Has five catches of 25 or more yards through six games.
- ▶vs. New Orleans Saints (9/8): Opened the 2011 season with a bang, posting a team-leading seven catches and 89 yards, also adding a TD...Made his 41st career TD catch, a seven-yard score, to cap the offense's opening drive of the game in the first quarter...TD came when he was split out left in single coverage against CB Patrick Robinson, releasing to the outside at the snap and catching a perfect back-shoulder throw from QB Aaron Rodgers...Executed a similiar, albeit longer play later in the third quarter against CB Jabari Greer...Ran vertically after being split to the right side of the formation and looked back to haul in the 22-yard pass as he fell to the ground away from the defender...Made the catch despite being interfered with on the play, a penalty that was declined.
- ▶at Carolina Panthers (9/18): Finished the game with two catches for 55 yards, the second of which was a 49-yard TD reception on the fifth play of the second half...On the play, gained an inside release on CB Chris Gamble and was passed off to the responsibility of S Jordan Pugh...Ran vertically with Pugh outside the hashes, losing the safety when he faked to outside and cut inward toward the post...Hauled in the pass inside the 5-yard line and trotted into the end zone for the 42nd time in his career...Has now been on the receiving end of 27 TDs from Rodgers, and their next connection will move the duo into 10th place all time among the most productive TD combinations in team history...Helped produced the game's longest rush

later in the third quarter when his collision with S Sherrod Martin pushed the safety just beyond RB James Starks' running lane, allowing him to break into the secondary for a 40-yard gain...Also made a jarring block to help fellow WR Jordy Nelson finish his 84-yard TD that sealed the game for the Packers in the closing minutes of the fourth quarter...Came from the opposite side of the field to get a perfect angle on CB Captain Munnerlyn, who was pursuing Nelson...Leveled Munnerlyn from the side, allowing Nelson to go the final 25 yards and put the Packers ahead 30-16 with 2:26 remaining.

▶at Chicago Bears (9/25): Set a new career high with nine catches for 119 yards (13.2 avg.), consistently finding holes in the Bears' noted Cover-2 zone coverages...Stormed out of the gate with catches of 12, 19, 11 and 19 yards on the opening series of the game, accounting for 61 yards on an 80-yard scoring drive that culminated with a 6-yard TD from Rodgers to TE Jermichael Finley...Had six of his catches in the first quarter alone, the most by a Packer since WR Sterling Sharpe recorded the same number vs. Denver on 10/10/93...His game-long 25-yard catch came on a crossing route he ran from the left slot against CB D.J. Moore early in the fourth quarter...The game marked the 20th 100-yard performance of his career, tying WR Antonio Freeman for No. 5 all-time in franchise history, and the 119-yard output moved him past WR Carroll Dale (5,422) and into ninth place all-time on the team's career receiving yardage list.

▶vs. Denver Broncos (10/2): Started and recorded his 21st career 100-yard receiving game, collecting seven catches for 103 yards (14.7 avg.) and a TD...Kicked off the festivities on the offense's first drive of the game in the first quarter when he ran vertically from the left slot past CB Jonathan Wilhite and S Rahim Moore, hauling in a 43-yard pass from Rodgers to the Denver 21-yard line...Catch marked his league-leading 29th of more than 40 yards since 2007, and he joined Nelson and WR Randall Cobb as the first trio of Packers to eclipse the 75-yard mark in the same game since Nov. 4, 2007...Scored a 17-yard TD with 24 seconds remaining before halftime, when he took advantage of a blown coverage and trotted into the end zone untouched, putting Green Bay ahead 28-17 at the intermission... Joined Donald Driver, James Jones and Nelson as the first WR quartet in team history to all score TDs in the same game, also becoming the first group to accomplish the feat in the NFL since the 1991 season.

▶at Atlanta Falcons (10/9): Finished with four catches for 82 yards (20.5 avg.) and a TD, scoring on a 29-yard catch-and-run at the start of the fourth quarter to put Green Bay ahead 22-14, a lead it would never relinquish... On the TD, beat a jam near the line of scrimmage by CB Brent Grimes, breaking toward the middle of the field underneath what was a two-deep safety zone by the Falcons...Caught the ball from Rodgers at the 17-yard line, cutting across the field to evade S Thomas DeCoud and then racing up the opposite sideline past CB Dunta Robinson and S James Sanders before diving into the end zone from the 3-yard line...Marked the 29th time he and Rodgers have connected for a TD, tying them with Brett Favre/Bubba Franks and Arnie Herber/Don Hutson as the ninth-highest total in team history...With his final catch, the 351st of his career, surpassed RB Ahman Green for sole possession of seventh place all-time in team history for career receptions.

▶vs. St. Louis Rams (10/16): Led the offense with six catches for 82 yards (13.7 avg.), with a long of 24...Was held out of the end zone for just the second time in the season's first six games, but made his presence felt with three catches resulting in first downs during the game.

### Streaks & Milestones

- In 2010, became the fifth player in team history to post three straight 1,000-yard receiving seasons, joining WRs James Lofton, Sterling Sharpe, Antonio Freeman, and Donald Driver...His total of 1,265 in 2010 was the 12th highest in club history.
- Has 5,752 yards on 357 receptions (16.1 avg.) in his career...Ranks 8th in team record books in yardage and is seventh in catches.
- Of his 44 career TD catches, 17 have been at least 40 yards in length.

### 43 M.D. Jennings, S, Rookie, Arkansas State

**2011 Season:** Non-drafted free agent player who made the club out of training camp as the team's No. 4 safety...Has been a regular on the gameday roster following the season-ending neck injury to veteran S Nick

Collins, having participated exclusively on special teams in Weeks 2-6.

- ▶vs. New Orleans Saints (9/8): Inactive.
- ►at Carolina Panthers (9/18): Made his NFL debut, appearing only on special teams, but did not record any statistics.
- ▶at Chicago Bears (9/25): Saw action on special teams, nearly blocking a third-quarter punt when he came through clean between C and LG and dove in front of P Adam Podlesh, narrowly missing contact with the ball.
- ▶vs. Denver Broncos (10/2): Appeared in the game on special teams, but did not record any statistics.
- ►at Atlanta Falcons (10/9): Appeared in the game on special teams, but did not record any statistics.
- ▶vs. St. Louis Rams (10/16): Appeared in the game on special teams, and was credited with his first career special teams tackle when he helped LB D.J. Smith bring down RB Quinn Porter inside the Rams' 20-yard line on a second-quarter kickoff return.

### **59** Brad Jones, LB, 3rd Year, Colorado

**2011 Season:** Reserve OLB and productive special teams player, has appeared in four games and is tied for the team lead with five special teams tackles.

▶vs. New Orleans Saints (9/8): Appeared in the game, but was limited to special teams duty and did not record any statistics.

- ▶at Carolina Panthers (9/18): Saw 11 plays on defense, recording two assisted tackles...One of his tackles came early in the second quarter when he stacked TE Jeremy Shockey on a run to his side and joined LB Desmond Bishop in stopping RB DeAngelo Williams after a 1-yard gain...Also posted a team-high three special teams tackles for the third time in his career (also at St. Louis 9/27/09, and vs. Detroit 10/18/09)...Made two tackles on the kickoff team and one in punt coverage, including when he teamed with TE Ryan Taylor to drop WR Armanti Edwards after a 7-yard punt return in the first quarter...Also combined with fellow LB Robert Francois to stop RB Mike Goodson at the Carolina 17-yard line on a fourth quarter kickoff.
- ▶at Chicago Bears (9/25): Saw action on special teams and was credited for a tackle in punt coverage when he stopped WR Devin Hester following a 21-yard return in the first quarter...In coverage on both punts and kickoffs, helped limit Bears' explosive returners to just two punt returns netting 30 yards (15.0 avg.) and three kickoff returns for 64 yards (21.3 avg.).
- ▶vs. Denver Broncos (10/2): Inactive after missing the week of practice with a hamstring injury suffered at Chicago a week prior.
- ►at Atlanta Falcons (10/9): Appeared in the game on special teams, but did not record any statistics.
- ►vs. St. Louis Rams (10/16): Played on special teams, and maintained his tie for the team lead, by adding his fifth coverage tackle of the season on a second-quarter kickoff.

### 89 James Jones, WR, 5th Year, San Jose State

**2011 Season:** Another of the talented, maturing weapons in Green Bay's offensive stable, he adds depth and big-play ability to a dynamic receiving corps...Has appeared in all six games and ranks fourth on the team with 15 catches for 263 yards (17.5 avg.) and three TDs, having seen his breakout 2011 performance come in Week 5 at Atlanta, where he led the team with five catches for 140 yards (28.0 avg.) and a TD.

▶vs. New Orleans Saints (9/8): Played in the game, but recorded just one catch for 1 yard.

- ►at Carolina Panthers (9/18): Saw action on offense, making a 15-yard catchand-run on the offense's opening drive of the game, his lone reception.
- ▶at Chicago Bears (9/25): Had a season-best four catches for 24 yards (6.0 avg.), with a long catch of 13...Made a good block on CB Tim Jennings after lining up wide to the right and seeing QB Aaron Rodgers connect with WR Randall Cobb at the snap of the ball near the line of scrimmage...Block gave Cobb a lane as he picked up 13 yards on the play.
- ▶vs. Denver Broncos (10/2): Made his most significant receiving contributions of the season with three catches for 48 yards (16.0 avg.) and his first TD of 2011, a 16-yard strike from Rodgers late in the third quarter...On the play, released to the outside against CB André Goodman but curved the route back in toward the post, catching the ball from Rodgers just shy of the end line in the back of the end zone...Joined Driver, Jennings and Jordy

Nelson as the first WR quartet in team history to each score a TD in the same game, and became the first group to do it for any team in the NFL since the 1991 season (Houston Oilers).

▶at Atlanta Falcons (10/9): Led the team in receiving with a career-high 140 yards on five catches (28.0 avg.), including a 70-yard TD, his fourth TD of more than 65 yards in his career...On the play, released from the right slot and found himself matched in one-on-one coverage against S Thomas DeCoud deep in the secondary...Turned DeCoud around with a move to the inside, catching the ball from Rodgers inside the Atlanta 45-yard line and going the rest of the way for the TD to give Green Bay its first lead, 15-14...Yardage output bested his previous career high of 132 yards at Jacksonville. Dec. 14, 2008.

▶vs. St. Louis Rams (10/16): Finished with just one catch, but made it count as the reception went for a 35-yard TD in the second quarter...On the play, lined up to the right against CB Justin King and dragged a backside post across the hashes in-step with a bootlegging Rodgers, who had rolled to his left...Separated from King near the end zone and hauled in a perfect ball from Rodgers beyond the goal line, the offense's first TD of the game and first of three consecutive TD drives of the quarter...Play marked the third consecutive game in which he has caught a TD pass, the first and longest such streak of his career.

### 30 John Kuhn, FB, 6th Year, Shippensburg

**2011 Season:** Steady veteran utility player who continues to produce both as a blocker, ball carrier and receiver on offense, and also as a core player on special teams...Has appeared in all six games, with two starts at FB, having carried 6 times for 10 yards (1.7 avg.), having converted each of his two third-and-1 rushing opportunities and adding six catches for 32 yards (5.3 avg.).

▶vs. New Orleans Saints (9/8): Short-yardage hammer carried twice for five yards in the season opener, scoring the team's final points on a 1-yard TD with 11:50 remaining in the fourth quarter...Took the handoff from QB Aaron Rodgers and charged forward between C and RG, going untouched into the end zone for his seventh career rushing TD...Also added two receptions for seven yards...On special teams, made one of the plays of the game when he helped keep WR Randall Cobb from hitting the ground after spinning out of a hit on a third quarter kick return...Held Cobb up and redirected his balance, allowing him to advance the ball another 70-plus yards for a TD, tying the NFL record with a 108-yard KR-TD.

▶at Carolina Panthers (9/18): Started at FB and made his typically impactful, if not always publicized contributions on both offense and special teams... Continued to be a productive weapon near the goal line, again scoring on a 1-yard run up the middle for the team's first points in the second quarter...Also had a pair of good blocks on explosive plays...The first came on RB James Starks' 40-yard jaunt in the third quarter...Out of a three-man backfield with TE Tom Crabtree also serving as a FB, led the way through the right side of the line, covering up LB Thomas Davis and allowing Starks to make his way into the secondary untouched...On Rodgers' 84-yard TD pass to WR Jordy Nelson late in the fourth quarter, stayed in to block on a play-action fake to Starks and teamed with the RB to pick up a blitzing S Charles Godfrey...The score put Green Bay ahead 30-16 with 2:26 remaining...Also added one reception for seven yards.

▶at Chicago Bears (9/25): Had one catch for 7 yards and was an integral part of the blocking unit that cleared the way for RB Ryan Grant's 92-yard day...Consistently made it to the linebacker level to joust with standout LBs Lance Briggs and Brian Urlacher...Made a good block on Urlacher on an 11-yard run by Grant early in the third quarter...Was also credited with a tackle in punt coverage when he helped bring down the explosive WR Devin Hester, who the unit limited to just one return during the game. ▶vs. Denver Broncos (10/2): Had one carry for 3 yards and one reception for 5 yards, also contributing as a blocker on key plays through the game... Stayed in as part of an eight-man protection on Rodgers' 50-yard TD strike to Nelson, and teamed with TE Tom Crabtree to wall off DE Robert Ayers to give Rodgers time to throw downfield...Lone carry came on a third-and-1 that he successfully converted in the third quarter, leading to a Rodgers 8-yard TD run two plays later...Also had an excellent lead block on standout LB D.J. Williams on Starks' game-long 22-yard run in the

fourth quarter.

▶at Atlanta Falcons (10/9): Made one catch for 6 yards, but did not carry the ball...Stayed in to protect against a 5-man pressure on a first-and-10 late in the third quarter, picking up a blitzing LB Curtis Lofton, allowing Rodgers to find WR James Jones for a 70-yard TD that put the Packers ahead 15-14, their first lead of the game...Also picked up LB Stephen Nicholas following a play-action fake on Rodgers' 29-yard TD hookup with WR Greg Jennings.

▶vs. St. Louis Rams (10/16): Carried the ball twice in short-yardage situations, gaining just a yard on the two combined rushes...As usual, was dependable as a blocker and early in the in the second quarter, spun and flattened LB James Laurinaitis in the hole between LG and LT, freeing Starks for his game-long 15-yard carry...Rodgers found WR James Jones for a 35-yard TD on the following play, the Packers' first TD of the game.

### 70 T.J. Lang, G. 3rd Year, Eastern Michigan

**2011 Season:** First-year starter at LG regarded as a physical player with good athleticism and the nastiness required to play on the interior at the pro level...Has held his own in his first six games, blocking for the league's No. 1-ranked scoring offense (32.8 ppg.), No. 4 yardage offense (423.7 ypg.) and No. 1-rated passer (122.5).

▶vs. New Orleans Saints (9/8): Made his first career start at LG, also his first start at any position since late in the 2009 season when he filled in at LT... Had a solid performance up front, helping the unit generate 399 yards of total offense and score 35 of the team's 42 points, the second most in a season opener in franchise history...Made one of his better plays in protection when he picked up a blitzing LB Jonathan Casillas to allow QB Aaron Rodgers time to hit WR Randall Cobb for a 32-yard catch-and-run TD later in the first quarter...Also executed a good block on RB James Starks' 17-yard TD run in the second quarter, quickly making his way out to the second level to account for LB Jonathan Vilma, allowing Starks additional time to break tackles and score.

▶at Carolina Panthers (9/18): Fared well on the interior for the second consecutive week, helping protect for another 300-yard passing day by Rodgers and a 5.9-yard average per carry in the running game...Made a sound block on NT Sione Fua on Starks' game-long 40-yard carry in the third quarter...C Scott Wells passed Fua off and he successfully spun him away from the play, allowing Starks to come through the line untouched.

▶at Chicago Bears (9/25): Helped clear the way for a 392-yard output, producing a balance between both run and pass against the formidable Chicago defense...Line allowed just two sacks of Rodgers in 40 dropbacks and also created consistent running lanes for RB Ryan Grant to rush for 92 yards on 17 carries (5.4 avg.)...Made an excellent block at the second level on LB Lance Briggs on Grant's game-long 14-yard run early in the third quarter...Also had an impressive blitz pick-up on Rodgers' 24-yard completion to TE Jermichael Finley early in the second quarter...At the snap, helped C Scott Wells with DT Anthony Adams, but turned to pick up a blitzing LB Brian Urlacher, allowing Rodgers just enough time to release the ball.

▶vs. Denver Broncos (10/2): Part of a protection unit that allowed for 507 yards of total offense and six TD drives en route to a 49-23 victory over Denver...Line yielded just two sacks in 40 dropbacks (none of which were charged to him) and also blocked for a healthy 4.0-yard average per carry in the run game...Had a pair of blocks on Starks' game-long 22-yard run early in the fourth quarter, starting in combination with Clifton against DT Kevin Vickerson and extending to the LB level to block LB Von Miller, freeing Starks into the secondary.

▶at Atlanta Falcons (10/9): Helped maintain continuity for an OL that played most of the game with young backups at each of the tackle positions due to injuries to starters Bryan Bulaga and Clifton...Admirable performance allowed Rodgers to complete 26-of-39 for 396 yards and two TDs in a come-from-behind 25-14 road win over the Falcons...Had a nice play in protection when he teamed with Wells to block DT Peria Jerry on Rodgers' 70-yard TD pass to WR James Jones...Also contributed to another scoring play when he walled off DT Jonathan Babineaux on Rodgers' 29-yard TD pass to WR Greg Jennings on the first play of the fourth quarter.

▶vs. St. Louis Rams (10/16): Had yet another sound day in protection, allow-

ing Rodgers to throw for 300 yards and three TDs while only being sacked once on the afternoon...Blocked out on DE James Hall, allowing LT Marshall Newhouse to pick up a blitzing LB Chris Chamberlain on Rodgers' career-long 93-yard TD to WR Jordy Nelson in the second quarter...Play marked the fourth longest completion in team history.

### 57 Jamari Lattimore, LB, Rookie, Middle Tennessee State

- **2011 Season:** An upside prospect and one of three non-drafted free agents to make the club out of training camp...Put together an impressive preseason after making the conversion from collegiate DE to OLB... Has appeared in five games, almost exclusively on special teams, having recorded three tackles on the various coverage units.
- ▶vs. New Orleans Saints (9/8): The first non-drafted rookie to see game action for the Packers in 2011, made his NFL debut on special teams in the season opener...Made an excellent block on WR Randall Cobb's NFL record-tying 108-yard KR-TD, when he flattened LB Will Herring at the beginning of the return...Also appeared on the coverage units but did not record any statistics.
- ►at Carolina Panthers (9/18): Appeared on special teams, notching his first career tackle on the game's opening kickoff, when he weaved his way through traffic and off of a block to drop RB Mike Goodson at the Carolina 15-yard line.
- ▶at Chicago Bears (9/25): Made two tackles in kickoff coverage and was awarded a special teams game ball as he helped limit the Bears returners to a 21.3-yard average on three returns...Fought his way through a double team on the team's first kickoff of the first quarter, forcing his way into the return path of WR Devin Hester who tried to hurdle him and was tackled by LB Robert Francois...Following the Packers final TD early in the fourth quarter, covered the ensuing kickoff and came through clean to drop WR Johnny Knox at the Chicago 17-yard line after only a 13-yard return...Also saw his first scrimmage action of the season on the final three plays of the game when LB Clay Matthews was removed (coach's decision).
- ▶vs. Denver Broncos (10/2): Inactive (shoulder).
- ►at Atlanta Falcons (10/9): Returned to action, appearing exclusively on special teams, but did not record any statistics as the Falcons were limited to just two returns (one punt, one KO) during the game.
- ►vs. St. Louis Rams (10/16): Appeared in the game on special teams but did not record any statistics.

### 22 Pat Lee, CB, 4th Year, Auburn

- 2011 Season: Maturing defender who provides depth in the secondary and is a regular on special teams...Has played in all six games, primarily on special teams where he has recorded two tackles on the coverage units. ▶vs. New Orleans Saints (9/8): Saw most of his playing time on special teams, but was also used on 12 defensive snaps late in the game following an injury to CB Tramon Williams (shoulder)
- ►at Carolina Panthers (9/18): Played exclusively on special teams and did not record any statistics.
- ▶at Chicago Bears (9/25): As a gunner in punt coverage, played a critical role in allowing just two returns during the game as the unit downed three kicks and forced a fair catch...Downed a 45-yard, third-quarter punt by P Tim Masthay at the Chicago 2-yard line late in the third quarter.
- ▶vs. Denver Broncos (10/2): Appeared in the game on special teams, making two tackles in kickoff coverage, and also playing an integral role on a successful surprise onside kick attempt late in the first quarter...On the play, charged forward from the right side of the kickoff formation, effectively blocking S Quinton Carter and knocking him far enough backwards that WR Jordy Nelson was able to secure the ball and retain possession for Green Bay...The offense went 53 yards in seven plays for a TD to extend the lead to 21-3.
- ▶at Atlanta Falcons (10/9): Appeared in the game, strictly on special teams and shared a tackle on Atlanta's lone punt return.
- ▶vs. St. Louis Rams (10/16): Appeared in the game on special teams but did not record any statistics.

### 8 Tim Masthay, P, 2nd Year, Kentucky

- **2011 Season:** Second-year specialist who continues to find his groove early in 2011 after a strong stretch run in 2010...Has had more limited opportunities in the 2011 season's earlygoing given the success of the NFL's top scoring offense, but has punted 21 times for 871 yards, a 41.5-yard gross average (30.4-yard net), dropping four inside the 20.
- ▶vs. New Orleans Saints (9/8): Punted four times for 170 yards and a 42.5-yard average, but saw his net numbers decimated by a 72-yard TD return by RB Darren Sproles...With 1:16 remaining in the fourth quarter, had a near-perfect end-over-end kick caught by CB/S Jarrett Bush at the NO 1-yard line, but Bush's foot was touching the goal line and the play was ruled a touchback.
- ▶at Carolina Panthers (9/18): Punted three times for 116 yards (38.7 avg., 35.0 net), with a long of 47...Pinned the Panthers at their own 13-yard line on a second quarter punt that was fair caught by WR Armanti Edwards... Kick was his first to be downed inside the 20-yard line on the young season and the ensuing drive resulted in an INT by CB Charles Woodson.
- ▶at Chicago Bears (9/25): Had a productive day, limiting Chicago to just two returns, while having three punts downed and forcing a fair catch...Used mostly Aussie-style kicks, emphasizing hang time to allow the coverage unit time to get down the field to contain the explosive Devin Hester... In total, punted six times for 229 yards (38.2 avg.) and a net average of 33.2...His lone inside-the-20 kick came in the third quarter when CB Pat Lee downed a 45-yarder at the Chicago 2-yard line.
- ▶vs. Denver Broncos (10/2): Due to the offensive profiency that resulted in six TD drives, was limited to a regular-season career-low one punt for 49 yards.
- ▶at Atlanta Falcons (10/9): Punted twice, only one of which was returned by explosive Pro Bowl return man Eric Weems, who gained just 3 yards on his lone attempt...Other kick was fair caught by Weems at the Atlanta 16-yard line, beginning a drive that ultimately resulted in an INT for Green Bay...Also served flawlessly as the holder for K Mason Crosby's careerhigh tying four FGs, including his franchise record-tying 56-yarder in the third quarter.
- ▶vs. St. Louis Rams (10/16): Punted five times for 222 yards (44.4 avg.), including a career-long 67-yarder in the fourth quarter that was the longest by a Green Bay player since Jon Ryan's 72-yarder vs. Detroit on Dec. 30, 2007...First punt was downed inside the St. Louis 20-yard line for a fair catch in the first quarter...Also recorded his first special teams tackle of the season when he took down WR Austin Pettis after a 39-yard return early in the fourth quarter.

### 52 Clay Matthews, LB, 3rd Year, Southern California

- **2011 Season:** Dynamic All-Pro defender who has continued to punish opposing offenses in 2011, both as a pass rusher and against the run, where he has made a noticeable impact as part of the league's No. 5-ranked rushing defense...Despite being limited in practice since Week 3, has started all six games at LOLB and has 26 tackles (16 solo), two sacks and four passes defensed.
- ▶vs. New Orleans Saints (9/8): Started at his familiar LOLB post, recording five tackles (three solo, one for loss), and was a integral part of a short-yardage defensive stand to help preserve a victory in the season opener for the second consecutive year...Was also credited with five QB hits and a pressure by the coaching staff...Tackle for loss came on an impressive play when he beat what was a designed double team...Got a strong initial punch on RT Zach Strief, freeing himself up to bounce TE David Thomas backwards and then met RB Mark Ingram in the backfield for a 2-yard loss...Forced a turnover on downs late in the third quarter when he made a move to beat Strief, penetrating the backfield and teaming with DE Jarius Wynn to pressure QB Drew Brees into throwing the ball away on fourth down...On the game's final play, got clear of T Charles Brown and fought off a block from Thomas to lay the initial hit on Ingram at the goal line...Got help from S Morgan Burnett, stopping Ingram's progress as time expired and preserving the win.
- ▶at Carolina Panthers (9/18): Finished the game with seven tackles (four solo, one for loss), a sack and a pass defensed, again making one of the game's more impactful plays when he forced a turnover on downs with a

critical tackle in the fourth quarter...Fourth-down stop came with Carolina threatening for the game-tying score inside the Green Bay 10-yard line... On fourth-and-4, spun his way toward the back of the pocket, forcing QB Cam Newton to step forward...Disengaged from a block by RT Byron Bell as Newton stepped up to run, chasing the QB down and tackling him after a 3-yard gain, short of the first down...The Packers assumed possession and on the second play of the ensuing drive, QB Aaron Rodgers hit WR Jordy Nelson for an 84-yard TD to extend the lead to 30-16... Was credited with a zero-yard sack when in the fourth quarter, he played a containment technique designed to keep the elusive Newton in the pocket...Chased the QB to the sideline where he was run out of bounds for no gain... Saw his pass defensed come in the third quarter when he jumped up at the line of scrimmage to knock down a Newton pass intended for TE Jeremy Shockey... The next play, a third-and-long, Newton was intercepted by S Morgan Burnett...Part of a stingy red-zone defense that yielded just two TDs in six trips, stuffed a stretch run to his side early in the first quarter...On the play, fought off a block from Shockey and dropped RB DeAngelo Williams for a loss of two yards at the Green Bay 15, forcing a FG two plays later... Was not awarded the sack but was the first to pressure Newton when he came free on a third-down rush in the second quarter...The QB spun away from him, but slipped and was touched down by LB Desmond Bishop for a loss of 13 yards that forced a punt.

▶at Chicago Bears (9/25): Despite not recording a sack, was a menace against the run from the opening whistle and was one of the most active members of a front seven that limited Chicago to 13 yards on 12 rushing attempts (1.1 avg.), tied for the fourth-lowest single-game net yardage total in franchise history....Was credited with five tackles (all solo, four for loss) and six QB hits...Set the tone for what was a dominating performance up front when on the Bears' first play from scrimmage, he shot off the ball unblocked into the backfield, slipping past and beating pulling LG Chris Williams inside to engulf RB Matt Forté for a 1-yard loss...Also beat RT Frank Omiyale to the inside to help trip up Forté four plays later, teaming with Bishop for another 1-yard loss...Later in the first guarter, similar to the first play of the game, immediately identified a run and exploded across the line unblocked, again beating a pulling Williams and TE Kellen Davis to wrap up Forté and slam the RB for a 4-yard loss...Early in the fourth quarter, stunted between C and RG, drawing a holding penalty against RG Chris Spencer...Two plays later, chased QB Jay Cutler out of bounds after a 2-yard gain to force a third-and-long and a subsequent punt on fourth

▶vs. Denver Broncos (10/2): Credited with three tackles (one solo) and four QB hits despite once again being the focus of Denver's various protection schemes...Late in the third quarter, finally came free on a rush when he invaded the pocket before RB Knowshon Moreno could get over to pick him up...Just missed QB Kyle Orton, who stepped up at the last moment, but was ultimately sacked by Bishop for a loss of 8 yards.

▶at Atlanta Falcons (10/9): Did not trigger the sack column, but once again made significant contributions that helped dictate the positive outcome of the game...Tallied four tackles (three solo) and four QB hits, helping to shut out the Falcons throughout the second half, limiting them to just 251 total yards for the game...With Green Bay trailing 14-3 in the second quarter, drew a holding call against RT Tyson Clabo that negated a 47-yard completion from QB Matt Ryan to WR Harry Douglas...The penalty forced a third-and-20 and the Falcons punted two plays later, the start of Green Bay's comeback...Clabo was also flagged later in the third quarter for an illegal use of the hands that extended a third-and-2 to a third-and-12 and led to a punt...Registered one of his QB hits on Charlie Peprah's fourth-quarter INT, when he stunted inside of RG Garrett Reynolds and pressured Ryan into putting too much on the ball, allowing Peprah to tip it to himself and secure it for a critical turnover late in the game.

▶vs. St. Louis Rams (10/16): Credited with two tackles (one solo), a career-high three passes defensed and his second sack of the season in the team's 24-3 defeat of St. Louis...Also drew a holding call on TE Michael Hoomanawanui on a rush by RB Steven Jackson in the first quarter, that extended the down and distance on a drive that resulted in a punt... Recorded his first pass defensed when he dropped in coverage against TE Lance Kendricks in the first quarter...Broke hard on QB Sam Bradford's

throw and nearly intercepted the ball in the right flat, but was shoved by Kendricks at the last moment, jarring the ball out of his grasp...Second pass break-up came late in the second quarter on a blitz when he penetrated the middle of the line and deflected a Bradford pass intended for WR Brandon Gibson...Made his career-high third deflection late in the third quarter when he jumped at the line after bull-rushing RT Jason Smith and batted down another Bradford pass...Registered his first sack since Week 2 on the Rams' final drive of the game after he lined up on the inside and darted past LG Jacob Bell to drop Bradford for a 7-yard loss that resulted in a turnover on downs and allowed Green Bay to run out the remaining clock

### 96 Mike Neal, DE, 2nd Year, Purdue

**2011 Season:** Powerful physical specimen who flashed immense potential in brief action as a rookie in 2010, suffered a knee injury during training camp and has yet to appear in a regular-season game in his second season.

▶vs. New Orleans Saints (9/8): Inactive...Practiced on a limited basis during the week, recovering from of a knee injury suffered during a non-contact drill during training camp.

▶at Carolina Panthers (9/18): Inactive...Underwent surgery on his injured knee during the week and was ruled out for the game.

▶at Chicago Bears (9/25) - vs. St. Louis Rams (10/16): Inactive.

### 87 Jordy Nelson, WR, 4th Year, Kansas State

**2011 Season:** Ascending fourth-year receiver who has continued to come into his own as a key piece in the team's vertical-passing attack in 2011...Has developed a knack for the big play in the season's earlygoing, and his 20.7-yard average per reception ranks No. 2 in the NFL behind Carolina's Steve Smith (21.1) among players with more than 15 catches... Has already tied the single-season franchise record by posting two TDs of more than 80 yards...Ranks third on the team with 20 catches for 413 yards (20.7 avg.) and a career-high four TDs.

▶vs. New Orleans Saints (9/8): Picked up close to where he left off in Super Bowl XLV, making a regular-season career-high six catches for 77 yards and a TD...Set the tone early with a game-long 36-yard catch on the offense's opening drive to set up a TD three plays later...With S Roman Harper blitzing, got an outside release in one-on-one coverage against CB Patrick Robinson and ran a 'go' route vertically up the left sideline...Gained just enough separation to haul in a perfect pass from QB Aaron Rodgers for what was the Packers' longest completion of the game...On the following possession, found a soft spot in an 8-man coverage and caught a 3-yard TD in front of Harper in the right side of the end zone to put Green Bay ahead 14-0, his seventh career TD catch in the regular season...Also was on the field for WR Randall Cobb's NFL record-tying 108-yard KR-TD and executed a continuous side-by-side block on Harper for almost the entire final third of the return.

▶at Carolina Panthers (9/18): Made his lone reception a memorable one, with a career-long 84-yard catch-and-run TD in the waning minutes of the fourth quarter as the Packers tried to preserve a narrow 23-16 lead...With 2:26 remaining, responded to an audible by Rodgers out of a running play, instead running a skinny post inside of CB Captain Munnerlyn, catching the ball near the hashes at the Green Bay 29-yard line, before cutting to the outside past S Sherrod Martin who had lost his footing early in the play...Raced ahead of the two trailing defenders, but was nearly caught by Munnerlyn at the Carolina 25, before getting an assist in the form of a tremendous block by Jennings and ran the rest of the way to extend the lead to 30-16, the ultimate difference in the game...Play marked his second 80-plus yard TD in his last four regular season games (80-yd TD vs. New York Giants, 12/26/10), and was third of Rodgers' career to span that distance.

►at Chicago Bears (9/25): Registered three catches for 40 yards (13.3 avg.), two of which went for first downs...Long catch of 18 yards converted a third-and-7 in the second quarter on a drive that ended with a 37-yard FG by K Mason Crosby.

▶vs. Denver Broncos (10/2): Finished second on the team with five catches for 91 yards and his career-high third TD of the season against the Broncos...

Kicked off what an impressive scoring performance by the offense with the team's first TD late in the first quarter...On the play, a first-and-10 from midfield, came in motion from left to right and on a play-action bootleg. got past both CB Cassius Vaughn and S Brian Dawkins running to the post, catching a perfectly placed ball from Rodgers at the 2-yard line and going into the end zone for the 50-yard score...Joined Jennings and Cobb as the first Packers trio to each post 75 or more receiving yards in the same game since Nov. 4, 2007, at Kansas City...Joined Driver, Jennings and Jones as the first Green Bay WR foursome to each score a TD in a single game, marking the first time it had been done by any team since the 1991 season...Also impacted the game on special teams when as a part of the kickoff coverage team, he recovered a surprise onside kick following CB Charles Woodson's 30-yard INT-TD late in the first guarter...Lined up wide to the right of the kickoff formation, coming off the ball to camp under a high kick by K Mason Crosby...Made sure he was the requisite 10 yards from the 35-yard line point of origin and secured the ball at the 46-yard line...Green Bay would take full advantage of the additional possession, marching 53 yards in seven plays for a TD to extend the lead to 21-3.

▶at Atlanta Falcons (10/9): Finished with three catches for 17 yards (5.7 avg.).

▶vs. St. Louis Rams (10/16): Became the first player in the NFL to post two 80-plus vard TD catches in 2011 with a career-long 93-yard catch-and-run in the second quarter...Added another catch later in the game to finish with two for 104 yards (52.0 avg.) and the TD...On the play, lined up wide to the left of the formation, releasing to the inside of veteran CB Al Harris... Executed a double-move when he faked to the inside to bluff a slant in concert with a Rodgers pump-fake that drew Harris, and then took off vertically to the outside...Slowed to catch the underthrown ball at the Green Bay 34, cutting inside of converging S Darian Stewart who then collided with a pursuing Harris, taking both players off of their feet and sending Nelson off to the races for the fourth-longest completion in franchise history...Play made him the first player since the AFL-NFL merger in 1970 to score three 80-plus yard TDs over an eight-game stretch dating back to his 80-yard TD in Week 16 of 2010 vs. New York...The game marked the second 100-yard outing of his career and his two 80-plus yard TDs in 2011 tied the franchise record for most in a single season...Now trails only Jennings (four) in the team record book for 80-plus yard TD catches in a career.

### 74 Marshall Newhouse, T, 2nd Year, Texas Christian

**2011 Season:** Developing, naturally gifted young lineman who has performed well in more extended duty at both tackle positions when injuries have hit the offensive line...Has appeared in all six games, starting Weeks 4 and 5 at RT in the absence of Bryan Bulaga (knee)...Switched to LT on the second series of Week 5 at Atlanta when veteran Chad Clifton suffered a significant hamstring injury and looks to remain in the starting lineup throughout Clifton's rehabilitation, having started his first pro game at LT vs. St. Louis in Week 6.

- ▶vs. New Orleans Saints (9/8): Made his regular-season NFL debut after being listed as an inactive for the first 15 games of his rookie season before being placed on injured reserve...Dressed as the top backup at both T positions but saw action only on special teams as part of the placement protection units.
- ▶at Carolina Panthers (9/18): Participated for the second consecutive week,but played only on special teams.
- ▶at Chicago Bears (9/25): Came on in relief of an injured Bryan Bulaga eight minutes into the game and played the duration of the contest at RT, the first regular-season scrimmage action of his career...Acquitted himself well against an attacking Chicago front seven, helping the line allow just two sacks in 40 dropbacks, on what was a 392-yard day for the offense... On QB Aaron Rodgers' 24-yard completion to TE Jermichael Finley early in the second quarter, he withstood a spin move by DE Nick Reed, holding his ground to maintain a clean pocket...Also played well in the run game, where RB Ryan Grant rushed for 92 yards on 17 carries (5.4 avg.)...Made a good block on DE Israel Idonije on a 13-yard Grant run in the second quarter.
- ▶vs. Denver Broncos (10/2): Made his first career start in the absence of the

injured Bulaga (knee), and drew the task of often facing rookie phenom Von Miller...Was able to neutralize Miller on several plays en route to the offense posting 507 net yards and six scoring drives en route to a 49-23 defeat of the Broncos...Drove Miller wide and deep past the pocket creating part of what was a massive rushing lane between RG and RT for Rodgers to run through for his 11-yard TD early in the second quarter...Also had a good block on Miller on Rodgers' 61-yard completion to WR Randall Cobb late in the third quarter...Also made a good block on DE Derrick Harvey on RB James Starks' game-long 22-yard run in the fourth quarter, moving the defender wide to the right away fromt he hole.

▶at Atlanta Falcons (10/9): Started at RT but made the difficult in-game switch to LT on the offense's second possession when veteran LT Chad Clifton went down with a hamstring injury...Rookie Derek Sherrod came on at RT and Newhouse switched to LT, where he started 38 games as a collegian...The two young players played well given the hostile environment and difficult game circumstances (trailing 14-0, second quarter) in which they were forced to adjust...Consistent protection allowed Rodgers to complete 26-of-39 for 396 yards, the fourth-highest single-game passing output in a road game in franchise history...Had a good set against DT Vance Walker on Rodgers' 70-yard TD to WR James Jones in the third quarter that gave the Packers a 15-14 lead, their first of the contest.

▶vs. St. Louis Rams (10/16): Made his first career start at LT in place of the injured Clifton, affording himself well yet again while often matched against veteran DE James Hall in what was another 300-yard/three-TD passing effort by Rodgers...On Rodgers' 93-yard TD pass to WR Jordy Nelson in the second quarter, he pushed Hall to the inside at the snap and then fanned back to pick up a blitzing LB Chris Chamberlain, giving Rodgers time to complete the ball deep down the field.

### 26 Charlie Peprah, S, 6th Year, Alabama

**2011 Season:** Cerebral, reliable veteran defender who has again found himself in the starting lineup due to injuries in the back end...Came on in relief of an injured Nick Collins (neck) at Carolina in Week 2 and has started the ensuing four games at SS with Morgan Burnett moving over to FS... Has appeared in all six games and posted 29 tackles (24 solo), five passes defensed and has already matched his career high of two INTs from 2010.

- ▶vs. New Orleans Saints (9/8): Saw action only on special teams and did not record any statistics.
- ▶at Carolina Panthers (9/18): Posted an assisted tackle in kickoff coverage on special teams and was pressed into action for the final 21 defensive plays after an injury to Collins (neck)...Finished with three tackles (two solo) in the aftermath of the injury helping the Packers secure the win...Injury thrusted him back into a starting role, similar to the 2010 season when he took over as the starter at SS after a season-ending injury to Burnett in Week 4 and spent the remainder of the regular season and playoffs as a regular in the secondary.
- ▶at Chicago Bears (9/25): Started at SS and saw his first extended action from scrimmage of the young season, appearing on 48 plays and registering four tackles (all solo, one for loss) and a pass defensed on the afternoon.
- ▶vs. Denver Broncos (10/2): Started and recorded five tackles (four solo), two passes defensed and his first INT of the season, late in the fourth quarter... INT came on a deflection when LB A.J. Hawk broke up a pass intended for WR Eric Decker and the ball carromed up into the air...Peprah secured it and returned it 2 yards, giving him three INTs in his last six regular-season starts
- ▶at Atlanta Falcons (10/9): Finished with a secondary-leading eight tackles and two passes defensed, adding his career-high tying second INT of the season in the fourth quarter...On the play, had help over the top on a vertical seam route by TE Tony Gonzalez...Tipped a slightly overthrown ball by QB Matt Ryan in the air to himself and adjusted to secure it for the INT, protecting what was at the time a one-possession 22-14 Packers lead...The offense ended the ensuing possession with a FG by K Mason Crosby that extended the lead to 25-14, putting the game out of reach.
- ►vs. St. Louis Rams (10/16): Placed second in the secondary with nine tackles (seven solo, one for loss), as the defense kept St. Louis out of the end zone for the entire game...Made a strong play in run support when he

came up to drop powerful RB Steven Jackson for a 1-yard loss on a third down on the game's opening drive...Play forced a 47-yard FG attempt by K Josh Brown that was no good, kicking off what was a first-half shutout by the defense.

### 79 Ryan Pickett, DE/NT, 11th Year, Ohio State

**2011 Season:** Sturdy, veteran anchor of the defensive front who rotates between DE and NT as a critical cog in the NFL's No. 5-ranked run defense (84.0 avg.)...Has started each of the first six games and leads the defensive line with 20 tackles (seven solo).

- ▶vs. New Orleans Saints (9/8): Had a productive day, often splitting time with DE Jarius Wynn as the down lineman opposite NT B.J. Raji...Led the defensive line with six tackles (two solo) and was part of the swarm at the goal line that stopped RB Mark Ingram's progress and sealed the win as time expired...On the play, shot underneath RT Zach Strief to clear a lane for LB Clay Matthews and S Morgan Burnett to apply the hit to Ingram.
- ▶at Carolina Panthers (9/18): Started at LDE and recorded an assisted tackle, helping to hold the Panthers to just 71 yards on 21 carries (3.4-yard avg.)...53 of those yards came on scrambles or designed runs by QB Cam Newton, but Carolina's RB tandem of Jonathan Stewart and DeAngelo Williams were limited to a mere 18 yards on 11 carries (1.6-yard avg.)... Appeared on 34 plays before he suffered a foot injury in the second half and did not return.
- ▶at Chicago Bears (9/25): Started and finished with one tackle, but made significant, if not statistically glamorous contributions occupying blockers up front as the run defense yielded just 13 yards on 12 carries (1.1 avg.)... Lone tackle went for a loss when he lined up over the nose and shed C Roberto Garza as he moved laterally down the line of scrimmage before corraling RB Matt Forté for a 2-yard loss early in the third quarter.
- ▶vs. Denver Broncos (10/2): Started at LDE and made a season-high five tackles (two solo) up front.
- ►at Atlanta Falcons (10/9): Led the defensive line with five tackles (one solo) and was an integral part in helping to limit the effectiveness of standout RB Michael Turner, who finished with 56 yards on his 16 carries (3.5 avg.), including just 20 rushing yards in the second half.
- ▶vs. St. Louis Rams (10/16): Saw action on 31 plays in what was an excellent collective defensive performance against the team with which he spent the first five years of his career...Credited with two tackles (one solo) as part of a defense that forced five punts, three turnovers on downs, a missed FG and an INT en route to a 24-3 Packers' win.

### 81 Andrew Quarless, TE, 2nd Year, Penn State

2011 Season: Promising young TE who has made noticeable strides with his blocking and plays regularly as part of various two-TE sets or out of the backfield in more of a FB role...Played in each of the first four games, but suffered a knee injury in Week 4 and was inactive at Atlanta in Week 5. ▶vs. New Orleans Saints (9/8): Saw action both as a reserve on offense, where he was featured in the various multiple TE sets, and also on special teams...Most significant special teams contribution came on WR Randall Cobb's NFL record-tying 108-yard KR-TD in the third quarter...Teamed with CB/S Jarrett Bush to combo block DE Junior Galette at the beginning of the runback...The duo maintained the block cleanly for a significant amount of time, allowing Cobb to regain his footing and speed past the defender untouched to go an additional 70 yards for the score.

- ▶at Carolina Panthers (9/18): Did not have any receiving statistics, but was effective once again as a blocker...Stayed in to protect on QB Aaron Rodgers' 49-yard TD to WR Greg Jennings on the first drive of the second half...Held his block against DE Greg Hardy following a play-action fake, allowing Rodgers time to find Jennings deep down the field to give Green Bay its first lead of the game...Also lined up as part of a three-man backfield on the Packers final drive of the fourth quarter, serving as a lead blocker for RB James Starks...Smashed LB James Anderson on the left side of the line of scrimmage, effectively sealing the backside to allow Starks a 12-yard gain...Rodgers hit WR Jordy Nelson for an 84-yard TD on the subsequent play to put Green Bay ahead 30-16.
- ►at Chicago Bears (9/25): Appeared in spot duty on offense and again contributed as a blocker...Stayed in to help protect against a Chicago pressure

on the opening drive of the game...Teamed with T Chad Clifton to block DE Julius Peppers, giving Rodgers time to find Jennings for a 19-yard gain on what was an eventual TD drive.

- ▶vs. Denver Broncos (10/2): Played on both offense and special teams, but saw more limited action as the offense instead used multiple-WR sets.
- ▶at Atlanta Falcons (10/9): Inactive (knee).
- ▶vs. St. Louis Rams (10/16): Inactive.

### 90 B.J. Raji, NT, 3rd Year, Boston College

**2011 Season:** Thrid-year big man who keys the league's No. 5-ranked rushing defense and is also a force as a pass rusher...Has started each of the first six games and has 19 tackles (10 solo), a sack and two passes defensed to his credit.

- ▶vs. New Orleans Saints (9/8): Started and displayed his impressive physical conditioning by appearing on 67 of the unit's 76 defensive plays against the fast-tempo New Orleans offense...Credited with four tackles (three solo) and a pass defensed...Pass defensed came late in the fourth quarter with the Saints at the GB 5-yard line...Jumped up to deflect a QB Drew Brees pass intended for WR Devery Henderson in the end zone...Was also part of the goal line stand at the end of the game, pushing forward inside of G Jahri Evans to force RB Mark Ingram outside and into the grasp of LB Clay Matthews and S Morgan Burnett, short of the goal line as time expired.
- ▶at Carolina Panthers (9/18): Started at NT and made four tackles (three solo, one for loss) and his first sack of the young season...Set the tone for what would be a strong defensive day inside the red zone when he shot through C and LG, shedding C Ryan Kalil, to drop RB Jonathan Stewart for a 2-yard loss at the Green Bay 3-yard line on Carolina's opening drive...On his sack, clubbed his way past LG Travelle Wharton, beating him up the field and tripping up QB Cam Newton for a 12-yard loss...Helped hold the Panthers formidable RB duo of Jonathan Stewart and DeAngelo Williams to a combined 18 yards on 11 carries (1.6 avg.) during the game.
- ▶at Chicago Bears (9/25): Appeared on 46 plays and recorded an assisted tackle as part of a defensive front that tied the fourth-lowest net rushing yardage total allowed in franchise history (13 yards) against the rival Bears...Teamed with fellow linemen Ryan Pickett and Jarius Wynn to consistently tie up blockers to free up linebackers to make plays...Was also credited with two QB hits during the game.
- ▶vs. Denver Broncos (10/2): Tallied three tackles (one solo, one for loss) in the Packers' 49-23 win...Tackle for loss came early in the first quarter when he shed LG Zane Beadles and dropped QB Tim Tebow for a 1-yard loss in the backfield on a shotgun QB-keeper.
- ▶at Atlanta Falcons (10/9): Registered three tackles and a QB hit, and his work up front allowed inside LBs Desmond Bishop and A.J. Hawk to combine for 16 tackles for a defense that pitched a shutout after the 12:29 mark of the second quarter...Run defense was again stout, limiting Pro Bowl RB Michael Turner to just 56 yards on 16 carries (3.5 avg.), his second lowest output of the season to that point.
- ▶vs. St. Louis Rams (10/16): Totaled four tackles (one solo) as part of a defense that did not allow a TD for the first time in 2011...Helped consume enough blocks to allow Bishop and Hawk to combine for 33 tackles, including Bishop's career-high 20, the most by a Green Bay player in almost five years...Defense forced five punts, three turnovers on downs, an INT and a missed FG in the 24-3 win.

### 12 Aaron Rodgers, QB, 7th Year, California

**2011 Season:** An early-season MVP candidate who has stormed out of the gate in a statistically dominating fashion, leading the franchise to a 6-0 record for the first time since 1965...Named the NFC's Player of the Month for September 2011 after opening the season by leading the Packers to a 3-0 record and completing 74-of-103 (71.8 pct.) passes for 917 yards, eight TDs and one INT...With each passing game, continues his assault on the franchise's single-game and single-season record books, while gradually climbing in various career categories during what is just his fourth season as the starter...For the season, has completed 146-of-208 attempts for 2,031 yards and 17 TDs against just three INTs, a cumulative passer rating of 122.5...Ranks No. 1 in the NFL in completion percentage (70.2),

passer rating and TD passes...Also ranks fourth in both completions and yards at the controls of the league's top scoring offense.

▶vs. New Orleans Saints (9/8): Named the NFC's Offensive Player of the Week after kicking off the season with yet another outstanding passing performance against an aggressive, pressure-oriented New Orleans defense...Finished the game 27-of-35 for 312 yards and three TDs with no interceptions...The game marked his 15th with more than 300 passing yards and his 132.1 QB rating was the 26th time he has been over 100 in that respect...The 312 passing yards were the most by a Green Bay QB in a season opener since Favre's 333 vs. Oakland on Sept. 12, 1999... Appeared to be locked-in from the opening gun as he completed 14-of-15 attempts for 188 yards and three TDs in the first quarter, becoming just the second QB in NFL history to throw three TDs in the first quarter of a season opener (joining Buffalo's Jack Kemp - Sept. 13, 1964)...The yardage mark for the quarter was also his personal best in any quarter of any game in his career...Had his game-long completion to WR Jordy Nelson on the game's opening drive, stepping up in the face of a seven-man pressure to deliver a near-perfect ball to Nelson down the left sideline for a 36-yard gain...Also showed his continued mastery of the back-shoulder throw, particularly with WR Greg Jennings, hitting the receiver for a 7-yard TD to cap the opening drive and also for a 22-yard gain later in the contest...Led a 14-play, 80-yard drive that spanned 6:36 later in the second quarter and was punctuated by a 17-yard TD run by RB James Starks...Also directed a 12-play, 93-yard drive between the third and fourth quarters that ended with a 1-yard TD plunge by FB John Kuhn to put Green Bay ahead 42-27, the ultimate difference in the game...Rodgers was 6-of-6 for 77 yards on

▶at Carolina Panthers (9/18): Became the first QB in franchise history to throw for 300 or more yards in the first two games of a season when he finished the game 19-of-30 for 308 yards and two TDs, leading the team to a gritty victory in its first road contest of the year...Completed 9-of-13 attempts for 209 yards and two TDs in the second half, the first coming on a near-perfect 49-yard connection with Jennings on the fifth play of the third quarter...Ran a play-action fake to the left side of the formation to RB Ryan Grant, turning to roll back to the right and patienty scanning the field before firing deep, hitting Jennings in stride inside the 5-yard line for the score, putting Green Bay ahead 14-13... Sealed the game with an 84-yard TD to Jordy Nelson in the waning minutes of the fourth quarter that put the Packers up 30-16 with just 2:26 remaining...On the play, audibled out of a designed run, instead play-faking to RB James Starks and delivering the ball to Nelson who was running to the post...Nelson hauled it in at the 29-yard line and went the rest of the way for the game-deciding score... Posted a 119.9 passer rating, the 27th time he has started and eclipsed the 100-plus plateau.

▶at Chicago Bears (9/25): Led five scoring drives in a 27-17 road win against the division rival Bears...Completed 28-of-38 for 297 yards, three TDs and his first INT of the season...Connected with TE Jermichael Finley on all three TD passes, making him the second TE in team history to score three times in a single game (Keith Jackson, 9/1/96)...Came out firing on the opening drive of the game, completing 6-of-8 for 67 yards and a 6-yard TD to Finley in the back of the end zone on an defensive offsides free play... Second TD came early in the second quarter, when he scrambled out of the right side of the pocket to avoid pressure, pump-faked LB Brian Urlacher and then threw across his body to hit Finley at the goal line to put Green Bay ahead 14-0...Ended the Packers' scoring when he found Finley for a 10-yard TD early in the fourth quarter...Identified a blown coverage as S Craig Steltz was late reacting to Finley being passed off on a fade route in the right side of the end zone...Threw an excellent ball that the big TE went up and got to extend the lead to 27-10 in the final period...With his 111.4 rating (the 28th of his career over the 100.0 mark), he broke Tony Romo's record for the most 100-plus passer rating performances in a QB's first 50 starts (since 1970).

▶vs. Denver Broncos (10/2): Had arguably the most statistically dominant performance in his three-plus years as a starter, accounting for six TDs (four passing, two rushing) and netting a career-high 408 yards passing on 29-of-38 attempts...Became the first QB in NFL history to ever throw for 400 yards, four TDs and also have two rushing TDs in a single game...

Also became the first QB in franchise history to eclipse the 400-yard mark on more than one occasion (404 vs. New York Giants, 12/26/10) and now owns two of the five 400-plus passing performances in team annals...Led the offense to TDs on six of its nine possessions, including five out of six TD drives between the late first and third quarters...Opened the season with QB ratings exceeding 110.0 in each of the first four games, becoming the first QB in NFL history to have streaks of four straight 110.0-plus games in three consecutive seasons...First points of the game came late in the first quarter from midfield, when he ran a play-action bootleg from to his right and found Nelson streaking toward the post ahead of two defenders...Hit the WR in stride near the goal line for the 50-yard TD...Took advantage of a surprise onside kick recovery following a 30-yard INT-TD by CB Charles Woodson, and led the offense on a seven-play, 53-yard drive that culminated with his 11-yard rushing TD to put Green Bay ahead 21-3... On the play, a five-wide shotgun spread formation, identified a gaping hole in the middle of Denver's defense, pump faked to the right corner and took off for the goal line, absorbing a hit from S Brian Dawkins as he crossed into the end zone...Connected with Jennings on a 17-yard scoring strike just before halftime...Made it his first-career multi-rushing TD game when he again scrambled in for an 8-yard TD on the opening drive of the second half, extending the ball across the goal line as he was tackled to extend the lead to 35-17...Completed 5-of-7 passes for 62 yards on the 12-play, 80-yard series that burned 6:34 off the clock... Score marked the 15th rushing TD of his career, moving him past Favre and into a tie with Bart Starr for second place all time in team history among QBs...Made another excellent throw when he hit WR James Jones for a 16-yard TD with 1:16 remaining in the third quarter to put Green Bay ahead 42-17...Saw Jones release to the outside and ran over the top of CB André Goodman to the back of the end zone...With Goodman turned, Rodgers placed the ball where only Jones could catch it just shy of the end-line in the back of the end zone for the score...Point total was the highest by the franchise in a regular-season game since Oct. 9, 2005

▶at Atlanta Falcons (10/9): Put on yet another impressive passing display. this time on the road in the hostile, emotionally charged Georgia Dome where he dissected the Falcons in the Divisional playoff round less than nine months prior...Completed 26-of-39 attempt for 396 yards and two TDs, tying a team record by distributing the ball to 12 different recievers... Guided the offense to 25 unanswered points after falling behind 14-0 early in the second quarter...Overcame an early fumble by RB Ryan Grant on the offense's opening drive and also the departure of veteran LT Chad Clifton (hamstring) to lead the unit to scores on five of the next six possessions (3) FG, 2 TD)...Passing yardage total was the fourth highest in a road contest in team history and his 1,721 yards through five games are the most ever by a Green Bay QB to start a season...Threw for 269 yards in the second half, the most by a Packers QB in a second half since 1991...Also posted a rating of 117.0, making him the first QB since the AFL-NFL merger in 1970 to start a season with five 110-plus rating games...Gave the team its first lead when he found Jones deep down the middle and placed a perfect throw beyond S Thomas DeCoud that Jones finished for a 70-yard TD...Play marked Rodgers' eighth 70-plus yard completion since 2008, tying him with New Orleans' Drew Brees for the most in the NFL over that span...Threw his 100th TD as a starter to Jennings on the first play of the fourth quarter in just his 52nd career start, setting a new franchise record and tying him with Dallas' Tony Romo as fastest to reach the milestone among active QBs...On the play, hit Jennings over the middle underneath a two-deep safety zone and watched the WR take it the rest of the way for a 29-yard TD, the 29th time the two have connected for a TD in their careers. ▶vs. St. Louis Rams (10/16): Matched his single-season career high by notching his fifth 300-yard passing performance in the first six games, completing 17-of-28 attempts for 310 yards and three TDs with one INT...Numbers were particularly impressive factoring the adverse wind conditions that had a noticeable effect on the game with gusts as high as 30 mph...Finished with a QB rating of 119.6, becoming the first QB since the AFL-NFL merger to have six-straight 110-plus passer rating games to start a season and also tied his career-high for 110-plus rating games in an entire season (2009, 2010)...Engineered consecutive scoring drives on three consecutive second guarter possesssions, rifling all three of his TD passes in the frame

to stake the Packers to a 24-0 halftime lead...Game marked the second time in his career that he has thrown three TDs in a single quarter, having also done so in the first guarter of the season opener vs. New Orleans... First TD pass came early in the quarter when he ran a play-action fake to Starks and bootlegged out to the left, before planting and throwing to the end zone where Jones had come free on a backside post...Delivered a perfect strike that Jones caught in stride just beyond the goal line for the game's first TD...Saw his career-long completion come on a 93-yard hook-up with Nelson with 9:11 remaining in the second guarter...On the play, pump-faked a slant to Nelson to bait veteran CB AI Harris on what was a double-move to a go-route deep to the outside...Nelson caught it at the Green Bay 34-yard line and took it the distance to extend the lead to 17-0... Final TD came just before halftime when he bought time by scrambling out of the pocket to his left on a play that originated from the Rams' 7-vard line...Drew both S Craig Dahl and CB Justin King away from their coverage assignment with his threat to run, and stepped away from the closing defenders to hit Driver - whom they'd strayed from - in the end zone to put the Packers ahead 24-0.

### 78 Derek Sherrod, T, Rookie, Mississippi State

**2011 Season:** Club's top selection in the 2011 NFL Draft, a long, rangy prospect with good physical tools and an impressive academic resume who has been thrust into action due to injuries at the tackle positions... Was inactive for the first three contests but saw the field for the first time in Weeks 4 and 5, playing extensively at Atlanta (Oct. 9) when veteran T Chad Clifton was lost for the game to a hamstring injury on the offense's second possession.

- ▶vs. New Orleans Saints (9/8): Inactive.
- ▶at Carolina Panthers (9/18): Inactive.
- ▶at Chicago Bears (9/25): Inactive.
- ▶vs. Denver Broncos (10/2): Dressed for the first time in his young career due to the absence of the injured Bryan Bulaga (knee), and entered the game late in the fourth guarter in place of Clifton (coaches' decision, rest).
- ►at Atlanta Falcons (10/9): Saw his most extensive action of the season after Clifton exited on the offense's second series with a significant hamstring injury...Was slotted in at RT with second-year man Marshall Newhouse shifting over to LT...Played the rest of the game at RT in a hostile road environment, helping the offense to scores on five of the ensuing six possessions (3 FGs, 2 TDs), posting 25 unanswered points en route to a 25-14 victory...On QB Aaron Rodgers' 70-yard TD to WR James Jones, blocked DE Lawrence Sidbury to the inside, allowing Rodgers time to hit Jones deep in the secondary to put Green Bay ahead 15-14.
- ▶vs. St. Louis Rams (10/16): Dressed for the game as the top backup at each tackle post, but did not see any game action.

### 37 Sam Shields, CB, 2nd Year, Miami

2011 Season: A young talent with exceptional speed and developing coverage skills who placed a stranglehold on the defense's nickel CB position as a rookie in 2010... Has appeared in all six games with three starts, posting 18 tackles (16 solo), is tied for the team lead with seven passes defensed and has tied his career high of his rookie season with two INTs. ▶vs. New Orleans Saints (9/8): Saw extensive action as the Packers spent most of the game in their nickel defense against the Saints' wide-open passing attack...Started the game and appeared on 72 plays, finishing with new career highs in both tackles (six, five solo) and passes defensed (three), also forcing his first career fumble...One of his pass break-ups came on the first play of the Saints' two-minute drive at the end of the first half when he ran step for step in man coverage with New Orleans' speedster WR Devery Henderson on a go-route down the sideline... Turned to the ball and deflected it away, nearly making the interception...Another came in coverage of a WR Robert Meachem slant early in the fourth quarter as he closed quickly and got an arm in to bat the ball away...Recorded his first career forced fumble when he stripped Henderson's following a 9-yard gain in the third quarter and ball rolled out of bounds... Made one of the more unsung plays of the game on special teams, serving as the 'safety' on the kickoff coverage team...Again showed his impressive speed by coming from the opposite side of the field to track down RB Darren Sproles and

run him out of bounds following a 57-yard return in the third quarter, likely saving a TD as the last line of defense.

▶at Carolina Panthers (9/18): Started at RCB in the absence of the injured Williams (shoulder), recording a solo tackle.

▶at Chicago Bears (9/25): Resumed his nickel CB role upon Williams' return to the starting lineup, but opened the game as the defense came out in its familiar 5-DB personnel grouping...Registered three solo tackles and a pass defensed...Broke up a fourth-down pass intended for WR Johnny Knox in the fourth quarter to force a turnover on downs, keeping the score 27-17 and essentially sealing the win for Green Bay...On the play, quickly closed on Knox's in-breaking route and wrapped the WR up as the ball arrived, jarring it loose and keeping him from making the reception...Also drew a 15-yard personal foul against WR Devin Hester late in the fourth quarter after the two sparred following the end of a play...Maintained his composure and came up big on the following play when he made a nice open-field tackle of RB Matt Forté on a third-and-long to force a punt.

▶vs. Denver Broncos (10/2): Had an up-and-down day in coverage against premier WR Brandon Lloyd, but scored a victory for himself with an INT early in the fourth quarter...On the play, was in single coverage on Lloyd, briefly biting on a fake to the outside, but recovering in time to close on the ball and jump to haul it in inside the Green Bay 5-yard line...Circled through the end zone and used his speed to bring it out and advance it for a career-long 60-yard return to the Denver 46-yard line...Possession led to an eight-play, 46-yard TD drive that culminated with a 8-yard TD pass from QB Aaron Rodgers to WR Donald Driver to extend the Packers' lead to 49-23.

▶at Atlanta Falcons (10/9): Finished with two tackles (both solo) in what was arguably his most consistent performance of the young season...Was matched often with rookie phenom Julio Jones and helped limit the WR to just one catch for 16 yards...Atlanta receivers as a whole combined for just 10 catches for 86 yards (8.6 avg.) and the Falcons' gross passing total of 167 yards was a season-low for the defense...Pass defensed came when he was matched in man-coverage against Jones on a vertical route down the left sideline...Jumped to break up the pass, knocking the ball away despite a distinct height advantage for the WR.

▶vs. St. Louis Rams (10/16): Tied his career-high set in the season opener with six tackles (five solo) and also matched his career-best from his rookie season by recording his second INT...INT came when he thwarted a Rams' red-zone drive late in the third quarter by capitalizing on good position and an underthrown ball to pick off a QB Sam Bradford fade in the end zone late in the third quarter...Play was particularly impressive given that he was matched against WR Danario Aleander who holds a distinct height advantage at six-foot-five...The play was bittersweet because while attempting to return the ball out of the end zone, he ran horizontally and was side-swiped by WR Brandon Gibson, who delivered a punishing hit that caused Shields to suffer a concussion and he did not return to the game.

### 71 Josh Sitton, G. 4th Year, Central Florida

**2011 Season:** Powerful, consistent blocker has evolved into one of the top players at his position across the league and is beginning to receive the appropriate recognition for his steady play...Has started all six games at RG and has now started 44 straight including playoffs dating back to the 2008 season finale...Integral part of the blocking unit for the league's No. 1-ranked scoring offense (32.8 ppg.) and No. 4 yardage offense (423.7 ypg.).

▶vs. New Orleans Saints (9/8): Helped pave the way for an excellent offensive performance that saw the unit rack up 399 total yards while allowing just two sacks to the Saints' aggressive defense...Helped control the line of scrimmage against a formidable interior defensive line as the Packers' two primary ball-carriers, RB Ryan Grant and RB James Starks, combined for 97 yards on 21 carries (4.6 avg.)...Made an outstanding pair of blocks on Starks' 17-yard TD toward the end of the second quarter...Started with a combination block with T Bryan Bulaga on DT Mitch King, but quickly moved to the second level where he cut down LB Jonathan Casillas on the backside, allowing Starks to ultimately go in for the score.

►at Carolina Panthers (9/18): Part of a protection unit that allowed QB Aaron Rodgers to be sacked just once, as the offense posted 419 net yards in

its first road outing of the season...Made a pair of excellent blocks on Starks' game-long 40-yard run in the third quarter...With Starks knifing between he and C Scott Wells, he started out with in concert with Wells to combination-block DT Terrell McClain briefly before getting out on LB Dan Connor, sealing him to help spring Starks for the explosive gain...Also fanned back to help Bulaga on DE Charles Johnson on an outside rush on the offense's first scoring drive during the second quarter...Protection allowed Rodgers time to find TE Jermichael Finley downfield for a 39-yard gain on third down.

▶at Chicago Bears (9/25): Part of an offensive line that cleared the way for a 392-yard offensive output and controlled the Bears' aggressive defensive front for most of the game...Had a pair of good blocks on RB Ryan Grant's 13-yard run on the game's first play...Started in combination with Wells on DT Matt Toeaina, but disengaged to move out to the second level on LB Brian Urlacher...Also made a sealing block on LB Lance Briggs on another 13-yard cutback run by Grant in the second quarter...Blocked down on DT Anthony Adams on Grant's game-long 14-yard carry in the third quarter and the RB finished with 92 yards on 17 carries (5.4 avg.) for the game.

▶vs. Denver Broncos (10/2): Played a critical role in helping pave the way for an offense that totaled more than 500 yards and six TD drives against the Broncos...Helped create time for Rodgers to pass for more than 400 yards for the second time in his career and only be sacked twice in 40 dropbacks (neither of which were charged to Sitton)...Helped create the enormous rushing lane on Rodgers' 11-yard TD run early in the second quarter when he pushed DT Brodrick Bunkley to the inside, creating a gaping hole between RG and RT...Also blocked LB Joe Mays on Starks' game-long 22-yard run early in the fourth quarter.

▶at Atlanta Falcons (10/9): Helped clear the way for another 400-plus net yardage day, despite the OL being without each of its starting tackles for most of the game...Created consistent time for Rodgers to complete 26-of-39 attempts for 396 yards, the fourth-highest passing output on the road in franchise history.

▶vs. St. Louis Rams (10/16): Played the entire game despite suffering an ankle injury at Atlanta the week before and being limited in practice throughout the week...Helped keep Rodgers upright for the balance of the game, as the line yielded just one sack in 28 pass attempts, their second one-sack outing of the season (also at Carolina)...Made a sturdy block on DT Justin Bannan on Rodgers' 93-yard TD pass to WR Jordy Nelson in the second quarter...Allowed Rodgers to throw for 300 yards for the fifth time in the season's first six games.

### 51 D.J. Smith, LB, Rookie, Appalachian State

**2011 Season:** Instinctive, productive collegiate defender who was been an immediate contributor on special teams in his first professional season...Has appeared in all six contests and is tied for the team lead with five tackles on the coverage units.

▶vs. New Orleans Saints (9/8): As expected, made a statistical impact on special teams in his first pro contest, posting a team-high two special teams tackles against the Saints...First tackle came in kickoff coverage when he slipped beneath a block and dropped RB Darren Sproles at the New Orleans 17-yard line...Also caught Sproles following a 20-yard punt return, preventing an even more explosive gain.

▶at Carolina Panthers (9/18): Returned to his native Charlotte in just his second NFL game, appearing on special teams, recording a tackle in kickoff coverage when he corraled RB Mike Goodson on a third-quarter return at the Carolina 23-yard line.

▶at Chicago Bears (9/25): Recorded his fourth special teams tackle of the season on the opening kickoff of the second half when he spun off a block by LB Brian Iwuh and tackled WR Johnny Knox at the Chicago 26-yard line...Helped contain the Bears explosive return game to a 21.3-yard average on kickoffs and only two returnable punts on the afternoon.

▶vs. Denver Broncos (10/2): Appeared in the game, but did not record any

►at Atlanta Falcons (10/9): Appeared in the game, but with the Falcons posting a combined two returns between both punts and kickoffs, he did not record any tackle statistics.

▶vs. St. Louis Rams (10/16): Played on special teams and notched his fifth

coverage tackle when he dropped RB Quinn Porter at the Rams' 19-yard line on a second-quarter kickoff return.

### 97 Vic So'oto, LB, Rookie, Brigham Young

**2011 Season:** Non-drafted, converted DE who made the club out of training camp after coming on strong with excellent performances in the final two preseason games...Has appeared in one game in the season's earlygoing, seeing time strictly on special teams.

▶vs. New Orleans Saints (9/8): Inactive...Suffered a back injury during the week of preparation and was held out of action.

▶at Carolina Panthers (9/18): Inactive.

▶at Chicago Bears (9/25): Inactive.

▶vs. Denver Broncos (10/2): Made his professional debut, appearing on special teams and for one play late in the game on defense, but did not record any statistics.

►at Atlanta Falcons (10/9): Inactive. ►vs. St. Louis Rams (10/16): Inactive.

### 44 James Starks, RB, 2nd Year, Buffalo

**2011 Season:** Physical young runner who has combined with veteran Ryan Grant to spearhead the rushing attack for the NFL's No. 4-ranked yardage offense (423.7 ypg)...Has played in all six games, with his first regular-season start coming vs. Denver in Week 4...For the season, has 70 carries for 299 yards (4.3 avg.) and a TD to go with 15 catches for 113 yards (7.5 avg.).

▶vs. New Orleans Saints (9/8): Led the team with 57 yards on 12 carries (4.8) and his first career regular-season TD, showing both the power and elusiveness that made him a helpful contributor during the team's playoff run in 2010...Highlight play came on his 17-yard TD to cap a 14-play, 80-yard drive later in the second quarter...Knifed into the left side of the line of scrimmage, working his way to the second level where he stepped over a diving S Malcolm Jenkins and then took on S Roman Harper, dragging him the rest of the way into the end zone...Teamed with fellow RB Ryan Grant to provide balance (combined 21 carries, 97 yards, 4.6 avg.) for the Packers' proficient passing attack.

▶at Carolina Panthers (9/18): Carried nine times for a regular-season careerhigh 85 yards (9.4 avg.), also adding three catches for 30 yards in the passing game (10.0 avg.)...Saw his career-long rush come on the offense's third drive of the second half, racing 40 yards on a first-down run...Lined up behind TE Tom Crabtree and FB John Kuhn as part of a three-man backfield...Took the handoff and exploded between C and RG, wiggling through the second level past LB Dan Connor and S Sherrod Martin and into the open field before being run out of bounds at the Carolina 28-yard line after the gain of 40...The carry marked the longest by a Green Bay player since Brandon Jackson's 71-yard run at Washington in Week 5 of 2010...Also had an important run with the offense buried deep inside its own territory late in the fourth guarter...Green Bay took over at its own 4-yard line following a turnover of downs...His 12-yard carry on first down allowed the offense sufficient breathing room for Rodgers to check to a pass and hit WR Jordy Nelson for an 84-yard TD on the following play...On the throw to Nelson, teamed with FB John Kuhn to pick up a blitzing S Charles Godfrey from the right side of the formation.

▶at Chicago Bears (9/25): Made three catches for 9 yards (3.0 avg.) and carried 11 times for just five yards against Chicago...Did make a good play in protection when he helped pick up a blitzing S Brandon Meriweather as part of a six-man pressure on the offense's opening drive of the game... Block allowed Rodgers time to find WR Greg Jennings for a gain of 19 yards on what was an eventual TD drive that gave Green Bay the early lead. ▶vs. Denver Broncos (10/2): Made his first career regular-season start in the absence of an injured Grant (kidney) and carried 13 times for 63 yards (4.8 avg.), also notching new career highs in both catches and yards, collecting five for 38 (7.6 avg.) in the passing game...Made his career-long 16-yard catch-and-run on a 16-yarder during a two-minute drive to close out the first half...On the play, made a chip block on LB Von Miller, but released to catch the ball from Rodgers and take it up field for the long gain...Rodgers found WR Greg Jennings on the following play for a 17-yard TD to put

Green Bay ahead 28-17 going into halftime...Game-long 22-yard run came

early in the fourth quarter when he stormed through the right side of line and into the secondary on the well-blocked play.

- ▶at Atlanta Falcons (10/9): Led the team in rushing with 12 carries for 40 yards (3.3 avg.), also contributing in the passing game where he posted two catches for 19 yards (9.5 avg.)...Helped the offense score on five of six possessions in the second and fourth quarters as part of a 25-unanswered point output en route to a 25-14 victory.
- ▶vs. St. Louis Rams (10/16): Carried a team-high 13 times for 49 yards (3.8 yards) and had two catches for 17 yards (8.5 avg.)...Game-long 15-yard run came through LG and LT early in the second quarter, and the subsequent first down resulted in a 35-yard TD from Rodgers to WR James Jones.

### 82 Ryan Taylor, TE, Rookie, North Carolina

**2011 Season:** Seventh-round draft pick who made the team after an impressive training camp and preseason...Has made an immediate impact as a core player on each of the special teams units, bringing an aggressiveness and physicality that made him a force in the third phase in college.

- ▶vs. New Orleans Saints (9/8): Inactive.
- ▶at Carolina Panthers (9/18): As expected, made his presence felt immediately on special teams upon returning to his home state for his professional debut...Set the tone on the opening kickoff when he slammed into LB Omar Gaither and ran him back a number of yards, destroying the return lane for RB Mike Goodson, allowing LB Jamari Lattimore to make an easy tackle at Carolina's 15-yard line...Also made two tackles of his own, one each on the kickoff and punt coverage units...Shared a tackle with LB Brad Jones on a 7-yard punt return by WR Armanti Edwards in the first quarter and added an additional assist in kickoff coverage.
- ▶at Chicago Bears (9/25): Played exclusively on special teams and did not record any statistics...Made a good block on TE Kyle Adams at the start of WR Randall Cobb's 17-yard punt return late in the first quarter, pushing him past the point where Cobb caught the ball.
- ▶vs. Denver Broncos (10/2): Appeared on special teams, sharing a tackle on the opening kickoff with fellow rookie TE D.J. Williams, when the pair corraled WR Quan Cosby at the Denver 16-yard line.
- ►at Atlanta Falcons (10/9): Played on special teams, helping limit the Falcons to a total of just two returns of both punts and kickoffs combined...Was credited with a tackle on WR Eric Weems lone kickoff return of the contest. ►vs. St. Louis Rams (10/16): Appeared in the game, only on special teams but did not record any statistics.

### 93 Erik Walden, LB, 4th Year, Middle Tennessee State

- **2011 Season:** A mid-season pick-up in 2010 who has started the first six games of 2011 at ROLB opposite Clay Matthews...For the season, is tied for fourth on the defense with 29 tackles (16 solo), a sack and a pass defensed...Reported to training camp in impressive shape, having bulked up in an effort to improve against the run and has done so as part of the league's No. 5-ranked rushing defense through the first six weeks.
- ▶vs. New Orleans Saints (9/8): Opened the regular season as a starter for the first time in his pro career and answered the bell with six tackles (four solo), a sack and a pass defensed against the Saints...Sack came on a critical third-and-2 from the Green Bay 7-yard line...Came through unblocked on a rush from the ROLB position in an apparent miscommunication by the New Orleans OL...Dropped QB Drew Brees for a 13-yard loss, limiting the Saints to a 38-yard FG on fourth down...Pass deflection came in coverage of athletic TE Jimmy Graham...Carried Graham down the seam and dove to deflect the pass from Brees on a drive that ultimately ended with a punt. ▶at Carolina Panthers (9/18): Again started at ROLB, seeing time on 66 plays and recording five tackles (four solo) and two QB hits...Part of a front that was particularly stingy against the run throughout the game, allowing the Panthers RB tandem of Jonathan Stewart and DeAngelo Williams a mere
- ▶at Chicago Bears (9/25): Made five tackles (four solo, one for loss) from his ROLB post, helping to set the edge for a run defense that allowed just 13 yards on 12 carries (1.1 avg.) during the game...Tackle for loss came on a run to his side that saw him stack TE Kellen Davis at the line of scrimmage, free up an arm, and bring down RB Matt Forté a 1-yard loss, despite still

18 yards on 11 carries (1.6 avg.).

- being somewhat engaged in the block...Was also credited with two QB hits. **vs. Denver Broncos (10/2):** Started and finished with four tackles (three solo) and two QB hits.
- ►at Atlanta Falcons (10/9): Returned to his native state and posted five tackles (two solo) and a season-high four QB hits for a defense that did not yield a single point after the 12:29 mark of the second quarter.
- ►vs. St. Louis Rams (10/16): Started at ROLB, but rotated regularly with LB Frank Zombo, who returned to the lineup for the first time in 2011... Finished with four tackles (two solo) and a QB hit...Also drew a hold on LT Rodger Saffold on the second play from scrimmage that negated a 14-yard completion from QB Sam Bradford to WR Greg Salas.

### 63 Scott Wells, C, 8th Year, Tennessee

**2011 Season:** Consistent starter at C who is the point man for the operation of the league's No.1-ranked scoring offense through five games...Has started each game so far this season, helping the offense rank No. 4 in the NFL at 423.7 yards per game, while the offensive line has allowed only 12 sacks through the first six games.

- ▶vs. New Orleans Saints (9/8): Had one of his finest games in the season opener, directing all of the line calls and protections against the exotic blitz schemes presented by the Saints' aggressive defense...Helped pave the way for 399 yards of total offense and five scoring drives, helping the team to 42 points, the second most in a season opener in franchise history...Made an excellent block on RB James Starks'17-yard TD run in the second quarter, sealing DT Sedrick Ellis and allowing Starks to work his way through the line and ultimately into the end zone.
- ▶at Carolina Panthers (9/18): Had another strong performance inside and was an instrumental cog in some of the game's biggest plays...On the first drive of the third quarter, he flattened NT Sione Fua on a play-action runfake to the left side...QB Aaron Rodgers rolled back the right and found WR Greg Jennings for a 49-yard TD on the play to put the Packers up 14-13... Made blocks on both DT Terrell McClain and Fua on Starks' game-long 40-yard carry in the third quarter...Started on Fua, but finished McClain on a well-blocked play by the entire line that saw Starks power through the large crease created by he and RG Josh Sitton...Also was perfect with the snap operation in the team's first road game of the young season.
- ▶at Chicago Bears (9/25): Had a strong performance in a difficult road environment against a talented Chicago DL/LB group...Did not have an errant snap and helped the offense maintain a balance en route to 392 net yards on the day...Teamed with Sitton on the game's first play to block DT Matt Toeaina when RB Ryan Grant steamed forward for 13 yards on an eventual TD drive...Also flattened DT Anthony Adams on a 10-yard run by Grant in the third quarter.
- ▶vs. Denver Broncos (10/2): Help clear the way for the most prolific offensive performance to date this season, a 500-yard net output and six TD drives against Denver...Allowed Rodgers to become the first QB in NFL history to throw for 400-plus yards, four TDs and have two rushing TDs in the same game...Made a good block on DT Ryan McBean on Starks' game-long 22-yard run early in the fourth quarter, helping to create a lane through C and RG...Line allowed just two sacks in 40 dropbacks and allowed for a 4.0-yard per carry average in the run game (111 yards on 28 attempts).
- ▶at Atlanta Falcons (10/9): Helped maintain communication and cohesiveness up front in a hostile environment, even though the line played the bulk of the game without either of its starting tackles...Created time for Rodgers to throw for 396 yards and two TDs, the fourth-highest yardage output by a Green Bay QB on the road in team history...Offense scored 25 unanswered points between the second and fourth quarters, embarking on five scoring drives in six possessions after the team fell behind 14-0...Teamed with LG T.J. Lang to block DT Peria Jerry on Rodgers' 70-yard TD pass to WR James Jones in the third quarter.
- ▶vs. St. Louis Rams (10/16): Part of an OL that helped Rodgers eclipse the 300-yard plateau for the fifth time in the season's first six games, while being sacked just once...Offense scored TDs on three consecutive scoring drives in the second quarter to mount a 24-0 halftime lead...Made a good block when he flattened DT Justin Bannan on Starks' game-long 15-yard run to convert a fourth-and-1 early in the second quarter...Rodgers threw a 35-yard TD to Jones on the ensuing first down.

### 84 D.J. Williams, TE, Rookie, Arkansas

**2011 Season:** An accomplished collegiate pass-catcher and fifth-round draft choice who was one of five tight ends to make the club's opening day roster in 2011...Has appeared in all six games as a regular on special teams and saw his most extensive playing time on offense in Week 5 at Atlanta when fellow reserve TE Andrew Quarless missed the game due to injury.

▶vs. New Orleans Saints (9/8): Made his NFL debut both on special teams and on offense as part of various multiple-TE sets, but did not record any

▶at Carolina Panthers (9/18): Saw action strictly on special teams and did not record any statistics.

▶at Chicago Bears (9/25): Again played only on special teams.

▶vs. Denver Broncos (10/2): Recorded his first career special teams tackle when on the game's opening kickoff, he teamed with fellow rookie TE Ryan Taylor to bring down WR Quan Cosby at the Denver 16-yard line.

▶at Atlanta Falcons (10/9): Saw his most extensive playing time of the season in the absence of an inactive Quarless (knee) and made his first reception as a pro, a 7-yard completion in the second guarter...On the play, made an impressive chip block, leveling DE Lawrence Sidbury before releasing to the right side to haul in the pass from QB Aaron Rodgers.

▶vs. St. Louis Rams (10/16): Played on special teams and also saw action once again on offense with Quarless listed a gameday inactive...Did not record any receiving statistics or tackles on the coverage units.

### 38 Tramon Williams, CB, 5th Year, Louisiana Tech

2011 Season: Standout cover man who has battled a shoulder injury in the season's earlygoing, but appears to be close to returning to full health...For the season, has started all five games in which he has played and posted 21 tackles (18 solo)...Is tied for the team lead with seven passes defensed.

▶vs. New Orleans Saints (9/8): Finished with four tackles (three solo, one for loss) a fumble recovery and a pass defensed in the season opener... Displayed his now well-known nose for the football when he recovered a WR Marques Colston fumble that was forced by S Nick Collins on the Saints' second play from scrimmage...Recovery was the fourth of his career...Tackle for loss came on the Saints' first possession of the second quarter when he attacked the line of scrimmage to drop Colston for a loss of a yard after a quick completion...Broke hard on a deep-in route intended for Colston in the first guarter, deflecting the ball and nearly making the INT...Left the game early later in the fourth guarter after suffering a shoulder injury, and did not return.

▶at Carolina Panthers (9/18): Saw his streak of 65 consecutive games played come to an end when the shoulder injury he suffered late in the season opener forced him to the inactive list for the first time in his career.

▶at Chicago Bears (9/25): Returned to the lineup after missing the first game of his career and made his presence felt in the secondary, appearing on all 54 defensive plays and finishing with one solo tackle and two passes defensed...Prevented a TD on his first pass break-up when he identified a quick slant to WR Roy Williams near the goal line in the second quarter... Arrived at the same time as the ball and collided with the WR to jar it loose. ▶vs. Denver Broncos (10/2): Appeared on all 59 defensive plays and finished

with five tackles (all solo).

▶at Atlanta Falcons (10/9): Posted four tackles (all solo) and two passes defensed in what was the secondary's best performance of the young season...Helped contain Atlanta WRs to a combined 86 yards on 10 catches (8.6 avg.)...Impactful pass defensed came on what was a critical challenge by head coach Mike McCarthy in the fourth quarter...Forced WR Harry Douglas out of bounds after what was initially ruled a 21-yard completion on a third-and-7...Play was overturned when replays showed the WR did not maintain possession all the way through before landing out of bounds...Decision led to a punt.

▶vs. St. Louis Rams (10/16): Had a season-high seven tackles (five solo) and two passes defensed...Made two plays on a first-quarter drive to help force a turnover on downs...Saw his first pass defensed come when he jumped a short route to WR Danario Alexander and dove in to nearly intercept the ball, knocking it away...Two plays later on a fourth-and-3, had blanket coverage on Alexander on a go-route down the right sideline and the pass went incomplete turning the possession over to the Packers offense.

### 98 C.J. Wilson, DE, 2nd Year, East Carolina

2011 Season: Reserve defensive lineman who provides depth in the rotation up front and also on special teams where he serves in both placement protection and rush...For the season, has played in all six games, registering 11 tackles (six solo).

▶vs. New Orleans Saints (9/8): Saw action but was limited to just a handful of snaps on defense and did not register any statistics...The Packers spent most of the game with only two defensive linemen on the field in an attempt to defend the Saints' spread passing attack.

▶at Carolina Panthers (9/18): Saw action on 13 plays on defense and also contributed on special teams...Recorded one tackle.

▶at Chicago Bears (9/25): Appeared in a reserve role on defense and tallied two tackles (one solo).

▶vs. Denver Broncos (10/2): Saw his most extensive playing time of the season, appearing on 20 plays and making three tackles (two solo) in reserve duty.

▶at Atlanta Falcons (10/9): Finished with a season-high four tackles (two solo, one for loss) as part of a defensive front that helped limit powerful Falcons RB Michael Turner to just 56 yards on 16 carries (3.5 avg.) during the game...Impressive tackle for loss came on the first play of Atlanta's second possession late in the first quarter, when he fought off of a block by veteran TE Reggie Kelly and corraled Turner for a 3-yard loss in the

▶vs. St. Louis Rams (10/16): Appeared on 28 plays, rotating regularly with DE Jarius Wynn and finished with an assisted tackle.

### 21 Charles Woodson, CB, 14th Year, Michigan

2011 Season: Veteran stalwart CB and jack-of-all-trades in the secondary, has continued to make game-changing, momentum-turning plays in what is his sixth season in Green Bay... Has started all six games, posting 26 tackles (20 solo), tying for the team lead with three INTs, also adding a sack and four passes defensed...INT total ranks No. 2 in the NFL.

▶vs. New Orleans Saints (9/8): Joined FS Nick Collins as the only two players on the field for every defensive play...Posted two tackles and a pass defensed, playing primarily as the slot CB in the team's nickel defense... Broke up a QB Drew Brees pass intended for WR Margues Colston on a third down during the Saints' first drive of the second guarter, forcing a FG. ▶at Carolina Panthers (9/18): Started and spent most of the game on the outside away from his familiar slot position in the absence of CB Tramon Williams...Rose the occasion with a trio of takeaway plays that ultimately turned the tide in Green Bay's favor...The three takeaway plays came in a span of four Carolina possessions between the second and third quarters that helped the Packers turn a 13-7 deficit into a 20-13 lead...Recorded eight tackles (six solo), two INTs and a fumble recovery, the sixth two-INT and third three-takeaway game of his brilliant career...At 34 years, 346 days old, became the oldest Green Bay player to record a two INT game since Tom Brown did so at Tampa Bay on 12/3/89 at 36 years, 321 days old...The first INT came with 3:11 remaining in the second guarter...Passed WR Steve Smith off to FS Nick Collins who was playing a deep zone, but quickly identified the receiver running a corner route...Knowing he had Collins deep, he ran full speed vertically before darting toward the sideline underneath Smith, undercutting the route and diving to intercept rookie QB Cam Newton at the Green Bay 36-yard line...Stung the Panthers again two possessions later early in the third quarter...This time, trailed Smith on a shallow crossing route, waiting for the perfect time to burst in front of the WR to pick off the high throw by Newton at the Carolina 25, returning it 5 yards before being wrestled out of bounds by Smith...Play marked the 49th INT of his career...On the next possession gave a completion to Smith on a deep-in, but pursued the play to the opposite sideline where SS Morgan Burnett dislodged the football and Woodson recovered it, the 10th fumble recovery of his career.

▶at Chicago Bears (9/25): Returned to his position in the slot with WIlliams back in the lineup on the outside and played all 54 defensive snaps...Also saw time at safety in some of the team's various sub-packages in the absence of the injured Nick Collins (neck)...Finished with three tackles (two solo), and his support in the run game from the slot helped the defense post what tied for the fourth-lowest single-game net rushing total in franchise history (13 yards on 12 attempts, 1.1 avg.).

▶vs. Denver Broncos (10/2): Finished with five tackles (four solo) and an INT that he returned 30 yards for a TD in the first quarter...The INT was the landmark 50th of his career as he became just the 37th player in league history to eclipse the half-century mark...Play served as the 11th INT-TD of his career, moving him into a tie for second place all-time behind only Rod Woodson (12)...Now has six straight seasons with an INT-TD, further extending the NFL record he set last year, as no player has ever had more than four...On the play, changed the coverage just before the snap, taking the trailing WR Eric Decker into the flat out of a stack formation...Identified the route and broke hard on QB Kyle Orton's throw, undercutting the route and securing the ball at the 30-yard line before charging ahead to the end zone to push Green Bay's lead to 14-3 late in the first quarter.

▶at Atlanta Falcons (10/9): Posted four tackles (three solo) and helped contain Atlanta's explosive pass offense to just 167 yards on 31 attempts... The Falcons' talented receiving trio of TE Tony Gonzalez, WR Julio Jones and WR Roddy White combined for just 13 catches for 126 yards (9.7 avg.) against the Green Bay secondary and were held off the scoreboard completely in the second half.

▶vs. St. Louis Rams (10/16): Recorded four tackles (three solo) and his first sack of the season, as part of a defense that kept St. Louis out of the end zone for the balance of the game...One of his tackles was a third-down stop of WR Greg Salas after a 3-yard gain in the second quarter that forced a punt...The Green Bay offense scored for the third consecutive time on the ensuing possession to extend the lead to 24-0...Registed the 14½ sack of his career on the Rams' next drive, a two-minute, no-huddle series just before halftime...On the play, knifed between RT and RG and fought off a block by RB Steven Jackson to drop QB Sam Bradford for a 6-yard loss.

### 94 Jarius Wynn, DE, 3rd Year, Georgia

**2011 Season:** Developing young veteran who has been pressed into starting duty in place of the injured Mike Neal (knee) in the season's earlygoing...Has appeared in all six games with four starts, having recorded career highs with 18 tackles (12 solo) and three sacks from the DE position...Sack total is tied with LB Desmond Bishop for the team lead.

▶vs. New Orleans Saints (9/8): Had arguably his finest performance as a pro, seeing extended playing time in the absence of Neal (knee) and tallying a then career-high four tackles (all solo, including one for loss) and a sack... On his sack, came from a standing position outside of LT Jermon Bushrod, delaying his rush to the outside and then working back in to drop QB Drew Brees at the line of scrimmage...Tackle for loss came on an equally impressive play where he fought off an initial block by LG Carl Nicks, identified a screen pass to RB Darren Sproles, quickly attacking it and hitting the ball-carrier for a loss of four yards...Also made back-to-back plays to force a turnover on downs late in the third quarter...On third-and-1, got significant push on TE David Thomas at the line, allowing Bishop to fly in untouched to make the hit on RB Mark Ingram, stopping him for no gain...On the ensuing fourth-down attempt, shed a cut block by Thomas and pressured Brees along with LB Clay Matthews, forcing a throw-away that led to New Orleans' surrendering of the possession.

▶at Carolina Panthers (9/18): Started his first career game, at RDE, with the defense opening in its base 3-4 alignment...Saw action on a career-high 59 plays and topped his previous week's career-high output with a personal-best five tackles (three solo) on the afternoon...Committed to improving against the run, he shed G Geoff Hangartner and dropped RB Jonathan Stewart after a gain of 1 yard on a second-down play in the first quarter, forcing a third-and-long...Part of a stingy front that allowed the Panthers' notable RB tandem of Stewart and DeAngelo Williams to rush for just 18 yards on 11 carries (1.6 avg.) during the game.

▶at Chicago Bears (9/25): The team's leading sack-man through three games, posted the first two-sack game of his career against the rival Bears...First sack came on a first down at the beginning of the third quarter, when he lined up as the RDE in the base 3-4 front...Came through unblocked as part of a 5-man pressure and took down QB Jay Cutler for

an 8-yard loss...The play created both a second- and third-and-long and an eventual punt...Made his second sack just two drives later, when he lined up outside the shoulder of LT J'Marcus Webb and used an upfield rush... Used his momentum and leverage to shove Webb aside and create separation, then changing direction to move forward into the pocket to drop Cutler for another 8-yard loss...Was credited with three tackles (two solo) during the game and doubled his previous career sack total (1½ between 2009-10) three games into the young season.

▶vs. Denver Broncos (10/2): Finished with three tackles (two solo, one for loss) on the afternoon...Tackle for loss came on Denver's the final drive of the game when he fought off a block from G Chris Kuper and dropped RB Lance Ball for a 1-yard loss.

►at Atlanta Falcons (10/9): Started and saw action on 33 plays, posting two tackles (one solo) as part of a defense that held the Falcons to just 251 total yards of offense, including 108 in the second half when they were kept off the scoreboard entirely.

▶vs. St. Louis Rams (10/16): Saw action on 33 plays while rotating with DE C.J. Wilson and was credited with one assisted tackle...Helped the defense force five punts and three turnovers on downs and freed up LBs A.J. Hawk and Bishop to combine for 33 tackles on the afternoon.

### 58 Frank Zombo, LB, 2nd Year, Central Michigan

**2011 Season:** Second-year LB who was competing to start at the ROLB position opposite Clay Matthews during the 2011 training camp when he suffered a broken scapula in warm-ups prior to the second exhibition contest vs. Arizona (Aug. 19)...Spent the remainder of the preseason and the first three weeks of the regular season rehabilitating his injury before returning to practice in Week4 leading up to the Denver game...Made his 2011 debut vs. St. Louis in Week 6, but hyperextended his knee during the game and could miss additional time.

▶vs. New Orleans (9/8) - at Atlanta Falcons (10/9): Inactive with shoulder blade injury suffered during the preseason.

▶vs. St. Louis Rams (10/16): Returned to the lineup for the first time since Week 2 of the preseason, making his regular-season debut in rotation with LB Erik Walden at the ROLB position...Appeared on 34 defensive plays and finished with five tackles (four solo) as part of a defense that kept the opponent out of the end zone for the first time in 2011.