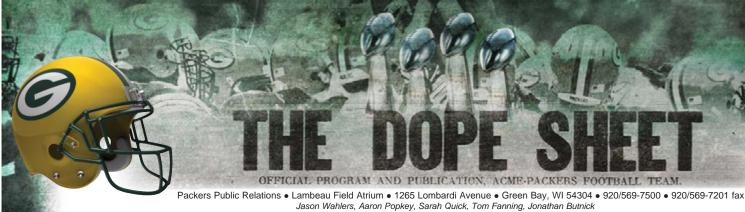


# PACKERS WEEKLY MEDIA INFORMATION PACKET

GREEN BAY PACKERS AT SAN DIEGO CHARGERS SUNDAY, NOVEMBER 6, 2011 @ 3:15 PM CST - QUALCOMM STADIUM



VOL. XIII; NO. 16

# GREEN BAY, NOV. 1, 2011

WEEK 9

GREEN BAY (7-0) AT SAN DIEGO (4-3) Sunday, Nov. 6 ● Qualcomm Stadium ● 3:15 p.m. CST

# PACKERS VISIT SAN DIEGO FOR FIRST TIME SINCE 2003

Green Bay comes out of its bye with a road contest against the San Diego Chargers this Sunday, the team's first visit to San Diego since 2003 and only its sixth in franchise history.

► The Packers have won five straight games in the series, including a 31-24 victory over the Chargers at Lambeau Field on Sept. 23, 2007, the last meeting between the two franchises.



- ▶Green Bay's .889 overall winning percentage (8-1) in the series is its highest against any NFL opponent.
- ►The Packers have a 5-0 record all-time at San Diego. Green Bay is one of only two teams in the league (Atlanta, 5-0) to have an undefeated record in San Diego (min. three games).
- ► Green Bay has a 5-0 record against AFC West clubs under Head Coach Mike McCarthy, the only division that the Packers have an unblemished mark against since 2006.
- ►The Packers are off to a 7-0 start for the **first time since 1962** and only the fifth time in franchise history.
- ▶ The four previous 7-0 starts in team history (1929-31, 1962) all resulted in NFL titles for the Packers.
- ► Green Bay is only the fourth defending Super Bowl champion to start the following season 7-0 (1990 San Francisco 49ers, 1998 Denver Broncos and 2007 Indianapolis Colts).
- ▶ Including playoffs, the Packers have won **13 straight games**, the longest winning streak in team history. That tops the previous mark of 12 games from 1961-62.
- ► The Packers' streak of nine consecutive wins in the regular season (2010-11) is tied for No. 3 in franchise annals behind only 11-game streaks in 1928-29 and 1961-62.
- ▶ This is the second regular-season winning streak of eight or more games during McCarthy's tenure. Green Bay had an eight-game winning streak from 2006-07.
- ► Under McCarthy, the Packers are 4-1 in the game following their bye. Green Bay has a 30-19 (.612) overall record after the bye since '06.

# **ROAD WARRIORS**

On Sunday, Green Bay will be looking to get off to just its fourth 4-0 start on the road in the last 70 seasons.

- ▶ One of those fast starts came under the guidance of McCarthy, as the Packers also got off to a 4-0 start away from Lambeau Field in 2007. The only other 4-0 road starts over the past 70 seasons came in '62 and '72.
- ►Including playoffs, the Packers have won seven straight road contests and nine of their last 12. That .750 road winning percentage over that span is tied for No. 1 in the NFL with Atlanta (6-2) and Detroit (6-2).
- Green Bay is one of only three teams in the league with an undefeated road record this season (Detroit, 4-0; San Francisco, 3-0).
- ▶The Packers' string of success away from home will be put to the test this Sunday. The Chargers have won 17 of their last 21 regular-season games at Qualcomm Stadium, an .810 winning percentage that is tied for No. 3 in the NFL over that span.

#### WITH THE CALL

FOX Sports, now in its 18th season as an NFL network television partner, will broadcast the game to a regional audience.

▶ Play-by-play man Thom Brennaman and color analyst Brian Billick will have the call from the broadcast booth with Laura Okmin reporting from the sidelines.



- ► Milwaukee's WTMJ (620 AM), airing Green Bay games since 1929, heads up the 52-station Packers Radio Network, with Wayne Larrivee (play-by-play) and two-time Packers Pro Bowler Larry McCarren (color) calling the action. The duo enters its 13th season of broadcasts together across the Packers Radio Network, which covers 43 markets in five states.
- ► Westwood One radio will air the game across the country. **Kevin Kugler** (play-by-play) and **Mark Malone** (analyst) will call the action. **Scott Graham** hosts pregame and halftime shows.
- ► The broadcast is also available on Sirius Satellite Radio (Channel 85, WTMJ feed) as part of the network's NFL Sunday Drive.
- ▶ DIRECTV subscribers can watch the game in HD on Channel 715.

PRESEASON		
Date	Opponent Time	TV
Sat., Aug. 13	at Cleveland Browns L, 17-27	(57,077)
Fri., Aug. 19	ARIZONA CARDINALS (Gold Pkg.) W, 28-20	(67,688)
	(Midwest Shrine Game)	
Fri., Aug. 26	at Indianapolis Colts	(65,285)
Thu., Sept. 1	KANSAS CITY CHIEFS	(67,555)
	(Bishop's Charities Game)	

# **REGULAR SEASON**

Date	Opponent Time	
Thu., Sept. 8	NEW ORLEANS SAINTS	(70,555)
Sun., Sept. 18	at Carolina Panthers	(73,167)
Sun., Sept. 25	at Chicago Bears	(62,339)
Sun., Oct. 2	DENVER BRONCOS (Gold Pkg.) W, 49-23	(70,529)
Sun., Oct. 9	at Atlanta Falcons	(69,576)
Sun., Oct. 16	ST. LOUIS RAMS	(70,604)
Sun., Oct. 23	at Minnesota Vikings	(63,946)
Sun., Oct. 30	Open Date	
Sun., Nov. 6	at San Diego Chargers 3:15 p.m.	FOX
Mon., Nov. 14	MINNESOTA VIKINGS 7:30 p.m.	ESPN
Sun., Nov. 20	TAMPA BAY BUCCANEERS (Gold Pkg.) *12 noon	FOX
Thu., Nov. 24	at Detroit Lions	FOX
Sun., Dec. 4	at New York Giants *3:15 p.m.	FOX
Sun., Dec. 11	OAKLAND RAIDERS *12 noon	CBS
Sun., Dec. 18	at Kansas City Chiefs*12 noon	FOX
Sun., Dec. 25	CHICAGO BEARS 7:20 p.m.	NBC
Sun., Jan. 1	DETROIT LIONS *12 noon	FOX

# \*—Start time and broadcast may shift due to NFL flexible scheduling NFL POSTSEASON DATES

Jan.	7-8	AFC and NFC Wild Card Playoffs
Jan.	14-15	AFC and NFC Divisional Playoffs
Jan.	22	AFC and NFC Championship Games
Jan.	29	AFC-NFC Pro Bowl at Aloha Stadium, Honolulu
Feb.	5Super Bowl	XLVI at Lucas Oil Stadium, Indianapolis, Indiana





# PACKERS AT CHARGERS - WEEK 9

## **ON ALL CYLINDERS**

Coming out of their bye week, the Packers find themselves in familiar territory as one of the most productive offenses in the league.

► Through Week 8, Green Bay ranks **No. 4 in the NFL** in total offense:

<u>Team</u>	Yards Per Game
1. Philadelphia	449.3
2. New Orleans	444.1
3. New England	437.1
4. Green Bay	423.3
5. Carolina	415.1

- ► The Packers have registered at least 390 yards of total offense in each game this season, the **first time in franchise history** they have accomplished that feat in seven straight games at any point in a season.
- ► Green Bay is the **only team in the league** to post 390 yards or more in every game this season. The last NFL team to register 390-plus yards in each of the first seven games of the season was the 2007 New England Patriots.
- ► The Packers rank No. 3 in the NFL this season with an average of 323.4 passing yards per game:

<u>Team</u>	Passing Yards Per Game
1. New Orleans	326.8
2. New England	324.7
3. Green Bay	323.4
4. N.Y. Giants	287.6
5. Carolina	285.5

► Green Bay **leads the NFL** in yards per play at 6.76, more than a yard over its 5.73-yard average in 2010 (No. 6 in NFL):

<u>Team</u> 1. Green Bay	<u>Yards Per Play</u> 6.76
2. New England	6.64
3. Philadelphia	6.61
4. Carolina	6.41
5. New Orleans	6.19

► The Packers are on pace for 6,773 total yards this season. A look at the top team marks in franchise history (two have come during Head Coach **Mike McCarthy's** tenure):

<u>Season</u>	Total Yards
1. 2004	6,357
2. 1983	6,172
3. 2009	6,065
4. 2007	5,931
5. 2003	5,798

- ▶ In each of the previous five seasons under McCarthy, the offensive play-caller, the Packers have finished in the top 10 in total offense. New Orleans is the only other team to accomplish the feat over that span.
- ► Wth an average of 358.1 yards per game, Green Bay checked in at No. 9 in the team offensive rankings in 2010.
- ► That included the No. 5 passing offense at 257.8 yards per contest, following up an average of 261.3 net passing yards per game in 2009. It was the first time in franchise history that the Packers have averaged 250.0 net passing yards in back-to-back seasons.

#### PUT IT ON THE BOARD

Seven games into the season, the Packers are off to one of their most prolific scoring starts in franchise history (since 1921):

<u>Season</u>	Points Through Seven Games
1. 1942	241
2. 2011	230
3. 1996	227
4. 1961	222

- ► The Packers have outscored their opponents 230-141 this season, an 89-point differential that ranks No. 2 in the NFL behind only Detroit's 92-point margin (239-147).
- ► Green Bay checks in at **No. 1 in the league** through Week 8 with an average of 32.9 points per game.

<u>Team</u>	Points Per Game
1. Green Bay	32.9
2. New Orleans	32.5
3. Buffalo	30.1
4. Detroit	29.9
5. New England	28.9

- ► The Packers have scored at least 24 points in each game this season, the **first time in franchise history** (since entering the NFL in 1921) that Green Bay has accomplished that feat.
- ▶The last time that the Packers scored 24-plus points in seven straight games in a single season came in 2007 (seven straight, Weeks 9-15). The franchise record for a single season is eight consecutive 24-point games in 1963 (Sept. 22-Nov. 10).
- ► Green Bay is the **only team in the league** to score at least 24 points in each game this season.
- ► The Packers posted 42 points in their Week 1 win over New Orleans. That point total was the second most in franchise history in a season opener (since 1921).
- ► The Packers' 49 points in Week 4 vs. Denver were the most since Oct. 9, 2005 (52 vs. New Orleans), and gave Green Bay two 40-point games in the first four contests, a franchise first (since 1921).
- ► Green Bay has gotten off to some fast starts this season by scoring at least 24 points in the first half in three games this season. That is the most by the Packers in a single season since 1994 (also three games). Green Bay is tied for No. 2 in the NFL with 123 first-half points.
- ► Under Head Coach **Mike McCarthy**, the Packers have a 32-2 mark (.941) in the regular season when they score 30 or more points.

Points Scored	Record Since 2006
30-plus	32-2
20-29	15-16
10-19	6-9
0-9	2-5

► The Packers have finished in the top 10 in the league in scoring each of the past four seasons (2007-10), highlighted by a franchise-record 461 points in 2009. The team's 1,703 points from 2007-10 were the most in franchise history over a four-year span.

# **PACKERS AT CHARGERS - WEEK 9**

#### AT THE HELM

Having led Green Bay to the playoffs in three of his five seasons as head coach, **Mike McCarthy** joined Vince Lombardi and Mike Holmgren as the only coaches to guide the Packers to a Super Bowl win with a victory over Pittsburgh last season in Super Bowl XLV.

- ► McCarthy led the Packers to a Super Bowl win in his fifth season in Green Bay, the same point that Holmgren led the Packers for the first time to the NFL title game in 1996.
- ► McCarthy joined Pittsburgh's Bill Cowher (2005) as the only Super Bowlwinning coaches to lead their respective teams to three road wins as the No. 6 seed in the postseason en route to a world title.
- ► The Packers' 21-14 win at Chicago last season was their second NFC Championship Game appearance in four seasons, the only team in the conference to do so over that span.
- ►Including playoffs, McCarthy has a 60-34 record since taking over as head coach in 2006, a .638 winning percentage that ranks No. 5 among current NFL head coaches (minimum 50 games):

Coach	Winning Pct.
1. Mike Tomlin, PIT	.688 (55-25)
2. John Harbaugh, BAL	.661 (41-21)
3. Mike Smith, ATL	.649 (37-20)
4. Bill Belichick, NE/CLE	.641 (182-102)
5. Mike McCarthy, GB	.638 (60-34)

- ► Since taking over as head coach in 2006, McCarthy has a 55-32 regularseason record (.632) and a 5-2 mark (.714) in the postseason.
- ► McCarthy's .714 winning percentage in the playoffs is tied for No. 1 among active NFL head coaches, matching the mark of Belichick (15-6) and Tomlin (5-2). McCarthy trails only the legendary Lombardi (9-1, .900) for the top postseason winning percentage in franchise annals. With the five postseason wins, McCarthy trails only Lombardi and Holmgren (nine each) for the most in Packers history.
- ►With 60 overall wins, McCarthy ranks No. 4 in team history:

<u>Coach</u>	Overall Wins
1. Curly Lambeau, 1921-49	212
2. Vince Lombardi, 1959-67	98
3. Mike Holmgren, 1992-98	84
4. Mike McCarthy, 2006-	60
5. Mike Sherman, 2000-05	59

► A look at where the Packers rank in winning percentage and wins since 2009 (including postseason):

<u>Team</u>	Winning Pct.
1t. Green Bay	.727 (32-12)
1t. New Orleans	.727 (32-12)
3. New England	.707 (29-12)

<u>Team</u>	Overall Wins
1t. Green Bay	32
1t. New Orleans	32
3t. New England	29
3t. Pittsburgh	29
5t. Baltimore, N.Y, Jets	28

#### **SPREAD THE WEALTH**

The Packers made history last season with three wide receivers (**Greg Jennings**, **Donald Driver** and **James Jones**) each hitting the 50-catch plateau for the first time in franchise history, and Green Bay appears to be well on its way to another balanced aerial attack in 2011.

- ▶ Through Week 7, all five of Green Bay's wide receivers (Jennings, 42; Jordy Nelson, 24; Jones, 19; Driver, 13; Randall Cobb, 11) have at least 11 catches. The Packers are the only team in the league this season to have that many wide receivers catch 11 or more passes.
- ▶ In the Week 4 victory over Denver, Jennings, Nelson, Driver and Jones all had TD catches, the first time in franchise history that four different wide receivers caught TD passes in the same game.
- ▶ The last time an NFL team had four different listed wide receivers catch touchdown passes in the same game was on **Oct. 27, 1991**, when the Houston Oilers' foursome of Drew Hill, Haywood Jeffires, Ernest Givins and Tony Jones all caught TD passes against the Cincinnati Bengals.
- ► Green Bay had three different wideouts (Jennings, 103; Nelson, 91; Cobb, 75) hit the 75-yard mark against the Broncos in Week 4. The last time three Packers wide receivers accomplished that feat came on Sept. 23, 2007, vs. San Diego (Jennings, Driver, Jones).
- ▶ Jennings, Jones and Nelson have all had 90-plus receiving yards in one or more games this season, the **sixth straight season** that Green Bay has had three different wide receivers post 90-yard games on the season.
- ► Among the wide receivers, Jennings leads the way with 677 receiving yards with Nelson (465) and Jones (326) checking in behind him. The Packers are one of only **three teams in the NFL** (Dallas, Philadelphia) to have three different wide receivers with at least 325 receiving yards this season.
- ►The Packers' wide receivers have accounted for 1,762 receiving yards this season, good for No. 1 in the NFL:

<u>Team</u> 1. Green Bay	Rec. Yards from WRs 1,762
2. Pittsburgh	1,742
3. Philadelphia	1,505
4. New England	1,436
5. New Orleans	1,371

<u>Team</u>	Rec. TDs from WRs
1. Green Bay	15
2. Detroit	13
3t. New Orleans, Pittsburgh	10

▶ Jennings' 79-yard TD catch at Minnesota was the 10th reception of 70-plus yards by the Packers since 2008. Jennings and Nelson each have three 70-yard catches and Driver and Jones each have two over that span.

<u>Team</u>	70-yard catches (since '08)
1. Green Bay	10
2. New Orleans	8
3t. Arizona, Dallas	7

▶ In Week 5 at Atlanta, the Packers **tied a franchise record** with 12 different players catching a pass in the game. It matched the number posted at Oakland on Dec. 22, 2003. Ironically, the last time an NFL team had 12 or more players catch a pass in a game was in the Packers' win over the Raiders in '03.



# PACKERS AT CHARGERS - WEEK 9

# **KEEPING THE CHAINS MOVING**

Green Bay's offense utilized a strong finish in 2010 to finish in the top 10 in the league on third down for the fourth straight season, and they haven't wasted any time getting off to a guick start in 2011.

► Through Week 8, the Packers are converting at a 48.8-percent clip on third down:

<u>Team</u> 1. New Orleans	Third-Down Conversion Rate 56.3 (63-112)
2. San Diego	52.6 (51-97)
3. Pittsburgh	50.9 (54-106)
4. New England	50.6 (40-79)
5. Green Bay	48.8 (42-86)

- ►In the 42-34 season-opening win over the Saints, the Packers converted 8-of-12 (66.7 percent) third-down opportunities.
- ▶In Week 4, the Packers bested that effort by converting 9-of-13 third-down chances vs. Denver. The 69.2 conversion rate was the best single-game performance in the regular season since the Packers were successful on 71.4 percent of their opportunities (10-of-14) vs. Cleveland on Sept. 18, 2005.
- ▶In the Packers' win at Atlanta in Week 5, they converted on 9-of-15 (60.0 percent) opportunities on third down, the best mark by a visiting team at the Georgia Dome since Tampa Bay posted a 61.3 conversion rate (8-of-13) in Week 9 last season.
- ► What has been impressive about the third-down play this season is that the offense has been solid in the category no matter what the distance is.
- ► Green Bay ranks No. 13 in the league on third-and-short (less than 4 yards) with a 64.3 conversion rate (18-of-28). That is an improvement thus far from 2010 when the Packers ranked No. 21 in the league in that category at 53.8 percent (42-of-78).
- ► On third-and-medium (4-6 yards), the Packers rank No. 13 in the league at 46.7percent (7-of-15).
- ► As far as where they rank in the league, the Packers have been at their best on third-and-long (more than 6 yards). Green Bay checks in at No. 3 in the NFL at 39.5 percent (17-of-43).
- ▶In the second half of the 2010 season, the Packers converted at a 46.8-percent clip (52-of-111) on third down, helping them finish No. 8 in the NFL at 41.5 percent after converting at a 35.1-percent rate in the first half of the season.
- ▶That was the fourth straight season that the Packers finished in the top 10 in the category, one of only four teams in the league to do so over that span (New Orleans, New England, Indianapolis).
- ► Over the past 15 regular-season games, the Packers have converted at a 50 percent-or-better clip on third down in seven of those contests (6-1 in those games).
- ▶ OB **Aaron Rodgers** ranks No. 2 in the NFL with an 111.3 passer rating this season on third down (see page 8 for more).
- ►A look at where Green Bay's offense ranks in the NFL on third down since 2009:

<u>Team</u>	Third-Down Conversion Rate
1. New Orleans	48.9 (257-526)
2. New England	46.7 (225-482)
3. San Diego	46.2 (226-489)
4. Green Bay	45.1 (230-510)
5. Indianapolis	44.5 (223-501)

#### **BIG-PLAY WAYS**

In his fourth NFL season, WR **Jordy Nelson** has posted one of the most productive stretches of his NFL career.

- ► Nelson ranks No. 2 on the team with 465 receiving yards and checks in at No. 3 on the squad with 24 receptions this season.
- ►In Week 6 vs. St. Louis, Nelson moved into a tie for the No. 2 spot in franchise history for the most 80-yard TD catches with the third of his career. His teammate, WR **Greg Jennings**, holds the career franchise mark with four 80-yard TD catches.
- ► What makes Nelson's accomplishment even more impressive is that all three of those touchdown catches came over an eight-game span in the regular season (Week 16, 2010-Week 6, 2011).
- ►According to the Elias Sports Bureau, Nelson is the only NFL player since the 1970 AFL-NFL merger to have three 80-yard TD catches over an eight-game span in the regular season.
- ► Nelson's career-long 93-yard TD catch in Week 6 vs. St. Louis was the fourth-longest catch in franchise history and the longest since WR Robert Brooks' 99-yard TD catch at Chicago on Sept. 11, 1995.
- ► With two TD grabs of 80-plus yards already this season, Nelson has tied the single-season franchise record held by Billy Howton (1952), Antonio Freeman (1998), Donald Driver (2002) and Jennings (2007).
- ► Nelson's other 80-yard TD catches over that span came vs. the N.Y. Giants in Week 16 last season (80 yards) and this season at Carolina in Week 2 (84 yards).
- Nelson's 19.4-yard receiving average ranks No. 2 in the NFL among players with at least 20 receptions.

Player 1. Steve Smith, CAR 2. Jordy Nelson, GB 2. Mike Wallace, PIT 4. DeSean Jackson, PHI 5. Victor Cruz, NYG	Receiving Avg. 20.0 19.4 18.6 18.0 17.8
5. Victor Cruz, NYG	17.8

#### **PLENTY OF 70-YARDERS**

On the Packers' opening drive of the second half at Minnesota in Week 7, QB **Aaron Rodgers** connected with wide-open WR Greg Jennings for a 79-yard TD, kicking off a third quarter that saw Green Bay outscore the Vikings, 20-0. For Rodgers, it was his third straight game with a touchdown pass of at least 70 yards.

- ► According to the Elias Sports Bureau, Rodgers became just the **third quarterback since the 1970 AFL-NFL merger** to throw a 70-yard TD pass in three consecutive games, joining Cowboys QB Craig Morton (Oct. 25-Nov. 8, 1970) and Saints QB Drew Brees (Dec. 12-26, 2004).
- ►In Week 5 at Atlanta, Rodgers completed a 70-yard TD pass to WR James Jones, and in Week 6 vs. St. Louis, Rodgers connected with WR Jordy Nelson for a career-long 93-yard TD strike.
- ▶Rodgers leads the NFL with his four passes of 70-plus yards this season, and has 10 completions of 70-plus yards since taking over as the starter in 2008.
- ► His 10 passes of 70-plus yards since '08 lead the NFL over that span, with Brees checking in at No. 2 with eight completions of 70-plus yards.
- ▶On his league-leading 20 TD passes this season, Rodgers is averaging 30.3 yards per TD throw, which ranks **No. 1 in the NFL** among QBs with 10 or more TD passes.

# THE DOPE ON THIS WEEK'S OPPONENT:

Packers vs. Chargers:

All-time regular season: 8-1-0

All-time, in San Diego:

5-0-0

Streaks: The Packers have won each of the last five meetings.

Last meeting, regular season:

Sept. 23, 2007, at Lambeau Field; Packers won, 31-24

Last meeting, at San Diego:

Dec. 14, 2003, at Qualcomm Stadium; Packers won, 38-21

# **COACHES CAPSULES**

**Mike McCarthy:** 59-34-0, .634, (incl. 5-2 postseason); 6th NFL season **Norv Turner:** 107-112-1, .489, (incl. 4-4 postseason); 14th NFL season

Head to Head: McCarthy 1-0

vs. Opponent: McCarthy 1-0 vs. Chargers; Turner 0-1 vs. Packers

**MIKE McCarthy**...Is in sixth year as the Packers' 14th head coach.

- ► Having led Green Bay to the playoffs three of his five seasons with the team, he joined Vince Lombardi and Mike Holmgren as the only coaches to guide the Packers to a Super Bowl title with a win over Pittsburgh in Super Bowl XLV.
- ► His .714 winning percentage (5-2) in the postseason is tied for first among active NFL head coaches, matching the mark of New England's Bill Belichick (15-6) and Pittsburgh's Mike Tomlin (5-2).
- ► One of only two coaches, along with New Orleans' Sean Payton, to have his offense ranked in the top 10 in total yardage each of the last five seasons.
- ► Was named Packers head coach on Jan. 12, 2006, his first head-coaching job after 13 years as an NFL assistant.
- ► Honored as the 2007 Motorola NFL Coach of the Year and NFL Alumni Coach of the Year.
- ▶ Became the first Packers coach since Lombardi to lead the team to a championship game in his second season.

**NORV TURNER**...Is in fifth year as the Chargers' 14th head coach.

- ► Has the top overall winning percentage (48-29, .623) and top regularseason winning percentage (45-26, .634) in team history.
- ► Led the Chargers to three straight AFC West titles in his first three seasons.
- ▶ Previously served as the head coach in Washington (1994-2000) and Oakland (2004-05). In 14 seasons as a head coach, this will be only his second meeting with the Packers (2007).
- Was a part of two Super Bowl championship teams in Dallas (1992-93) when he served as the Cowboys' offensive coordinator. Spent 13 seasons as an NFL assistant coach, including seven of them as an offensive coordinator (Dallas, 1991-93; San Diego, 2001; Miami, 2002-03; San Francisco, 2006).

# THE PACKERS-CHARGERS SERIES

- ►The two teams have met just nine times in the regular season in a series that dates back to 1970, the year of the AFL-NFL merger.
- ► The Packers have won five straight and eight of the last nine meetings, including a 5-0 mark in San Diego. Green Bay's only loss in the city came in Super Bowl XXXII to the Denver Broncos.
- ► Chargers were the hosts for the Packers' first-ever appearance on *Monday Night Football*, on Oct. 12, 1970. The Packers won, 22-20, on a 14-yard Dale Livingston field goal with 3:39 remaining.
- ► Their second meeting, in Lambeau Field in 1974, was won by the Packers, 34-0, and became Dan Devine's final victory in his four-year tenure as Green Bay head coach.
- ▶One of the more bizarre contests in Packers history was played in San

Diego on Sept. 14, 1978. With a temperature of 102 degrees at kickoff (tied for the highest in Packers history), the teams combined for 18 sacks, including 10 by the Chargers. The Packers also created 11 turnovers - five interceptions (four by Willie Buchanon to tie a league record) and six fumble recoveries - in a 24-3 Green Bay victory.

# **NOTABLE CONNECTIONS**

Packers QB Aaron Rodgers is a native of Chico, Calif., and will be making his first-ever start in his home state...Other California natives on Green Bay's roster include LB Desmond Bishop (Fairfield), CB/S Jarrett Bush (Vacaville), C/G Evan Dietrich-Smith (Salinas), CB Davon House (Palmdale), WR James Jones (San Jose), LB Clay Matthews (Agoura Hills)...Packers LB Vic So'oto is from Carlsbad, which is near San Diego... Packers outside linebackers coach Kevin Greene played for the L.A. Rams when Chargers head coach Norv Turner coached on the staff there... Turner succeeded Packers head coach Mike McCarthy as offensive coordinator in San Francisco in 2006 after McCarthy was named head coach by the Packers...Packers CB Charles Woodson played for Turner in Oakland when he was the head coach of the Raiders from 2004-05... McCarthy coached with Chargers strength and conditioning coach Jeff Hurd in Kansas City...Chargers defensive coordinator Greg Manusky played for the Chiefs when McCarthy was on the staff there...Packers secondary-safeties coach Darren Perry spent the 1999 season with the Chargers but did not play that season due to a neck injury...Perry coached on the staff in Cincinnati when Chargers LB Takeo Spikes played for the Bengals...Packers college scout Sam Seale played CB for the Chargers for four seasons (1988-91)...Chargers LB Na'il Diggs was a fourth-round draft choice of the Packers in 2000 and played six seasons in Green Bay (2000-05)...Chargers linebackers coach John Pagano coached in New Orleans with Packers quarterbacks coach Tom Clements and both were on the staff when Packers running backs coach Jerry Fontenot played for the Saints...Packers LB Brad Jones and K Mason Crosby played at Colorado when Chargers asst. strength and conditioning coach Vernon Stephens was on the staff there...Chargers offensive line coach Mike Sullivan coached at the University of Miami when Packers asst. head coach/inside LBs Winston Moss played for the Hurricanes...Sullivan also coached at Western Michigan when Packers WR Greg Jennings was a senior there...Chargers asst. head coach/secondary Steve Wilks coached at Notre Dame when Packers RB Ryan Grant played for the Fighting Irish...Packers secondary-cornerbacks coach Joe Whitt Jr. coached in Atlanta with Chargers running backs coach Ollie Wilson...Packers defensive quality control coach Scott McCurley and Chargers LB Gerald Hayes were teammates at the University of Pittsburgh...Former college teammates include Packers DE Ryan Pickett and Diggs (Ohio State), Rodgers and Chargers CB Dante Hughes (California), Packers WR Jordy Nelson and Chargers T Jeromey Clary (Kansas State), Packers DE Jarius Wynn and Chargers LB Darryl Gamble and S Paul Oliver (Georgia), Packers NT B.J. Raji and Chargers DT Antonio Garay (Boston College), Packers CB Pat Lee and Chargers G/T Tyronne Green and T Marcus McNeill (Auburn), Packers QB Matt Flynn and Chargers RB Jacob Hester (LSU), Matthews and Chargers CB Shareece Wright (Southern California), and Packers TE Ryan Taylor and Chargers DT Cam Thomas (North Carolina).

#### LAST MEETING, REGULAR SEASON

Sept. 23, 2007, at Lambeau Field; Packers won, 31-24

- ► With the Packers trailing 21-17, WR Greg Jennings caught a 57-yard TD pass from QB Brett Favre with just over two minutes remaining to put Green Bay up for good. The TD pass was the 420th of Favre's career, which tied Dan Marino for the all-time NFL record.
- ► Favre threw three TD passes on the afternoon, along with 369 yards on 28-of-45 passing.
- ► WR Donald Driver led the offense with 126 receiving yards on six catches (21.0 avg.), including a TD grab in the second quarter.
- After Jennings' touchdown put the Packers up by three points, LB Nick Barnett intercepted a Philip Rivers pass and returned it 38 yards to the San Diego 2. RB Brandon Jackson went in from the 1-yard line, putting Green Bay up 31-21.



# PACKERS AT CHARGERS - WEEK 9

# **RODGERS ROLLING**

Seven games into the 2011 campaign, QB **Aaron Rodgers** is off to one of the finest starts by a quarterback in NFL history.

- ► Rodgers has connected on 171-of-239 passes (71.5 percent) for 2,372 yards and 20 TDs with three interceptions for a 125.7 passer rating.
- ►He is the first quarterback in NFL history to post 2,300 passing yards and 20 TDs in the first seven games of the season.
- ► His passing yardage total ranks **No. 1 in franchise history** through the first seven games of the season.
- ▶ Rodgers' 20 TDs through seven games rank No. 2 in franchise annals behind only Brett Favre's 21 in 1996. Favre went on to throw a singleseason franchise-record 39 TD passes that season.
- ► Rodgers' 125.7 passer rating **through seven games** ranks No. 3 since the 1970 AFL-NFL merger:

<u>Quarterback</u>	Passer Rating
1. Tom Brady, NE, 2007	137.9
2. Kurt Warner, STL, 1999	125.9
3. Aaron Rodgers, GB, 2011	125.7

- ► In Week 7 at Minnesota, Rodgers threw for 335 yards, his sixth 300yard game of the season, a career high. He is the first QB in team history to register six 300-yard efforts in the first seven games of a season.
- ► Rodgers is just the sixth NFL quarterback to register six 300-yard performances in the opening seven games. Steve Young (1998), Kurt Warner (2000), Rich Gannon (2002), Peyton Manning (2009) and Drew Brees (2011) are the only other signal-callers to accomplish that feat.
- ► With the six 300-yard passing games already this season, Rodgers is just one shy of matching the franchise record:

<u>Quarterback</u>	300-Yard Games
1t. Brett Favre, 1995	7
1t. Brett Favre, 2007	7
3t. Aaron Rodgers, 2011	6
3t. Don Majkowski, 1989	6
3t. Brett Favre, 1999	6

► Rodgers has posted a 110-plus passer rating in every game this season, which already tops his career high (six in both 2009 and 2010), and also puts him on the verge of tying the team record:

<u>Quarterback</u>	110-Rating Games
1. Brett Favre, 2007	8
2. Aaron Rodgers, 2011	7
3t. Aaron Rodgers, 2009, 2010; three ot	hers 6

- ► Rodgers has connected on 408-of-577 passes (70.7 percent) for 5,377 yards, 45 TDs and just seven INTs for a **120.8 passer rating over his past 18 starts (including playoffs)**. Green Bay has a 16-2 record in those games.
- ► The Packers have averaged 27.2 points per game in Rodgers' 54 career starts, **No. 2 among NFL QBs** since 1950 (min. 50 starts):

Quarterback	Points Per Game
1. Philip Rivers, SD	27.6
2. Aaron Rodgers, GB	27.2
3t. Otto Graham, CLE	27.1
3t. Norm Van Brocklin, LA/PHI	27.1

► A look at where Rodgers ranks in the NFL this season:

<u>Quarterback</u> 1. Aaron Rodgers, GB	Passer Rating 125.7
2. Tom Brady, NE	104.4
3. Eli Manning, NYG	102.1

<u>Quarterback</u>	<b>Touchdowns</b>
1. Aaron Rodgers, GB	20
2t. Drew Brees, NO; Matthew Stafford,	DET 19
3. Tom Brady, NE	18

<u>Quarterback</u> 1. Aaron Rodgers, GB	Yards/Attempt 9.92
2. Eli Manning, NYG	8.83
3. Tom Brady, NE	8.68

<b>Quarterback</b>	<b>Completion Pct.</b>
1. Aaron Rodgers, GB	71.5
2. Drew Brees, NO	70.6
3. Ryan Fitzpatrick, BUF	67.7

<u>Quarterback</u>	Passing Yards Per Game
1. Drew Brees, NO	343.3
2. Aaron Rodgers, GB	338.9
3. Tom Brady, NE	337.3

<u>Quarterback</u>	INT Pct.
1. Sam Bradford, STL	1.0
2. Alex Smith, SF	1.1
3. Aaron Rodgers, GB	1.3

- ▶ Rodgers posted a regular-season career-high 408 passing yards in Green Bay's 49-23 win over Denver in Week 4. He became the first QB in team history to record two 400-yard passing games, and now has two of the top four single-game marks in franchise annals.
- ► Against Denver, Rodgers matched his career high with four TD passes and added a career-best two rushing TDs. He became the **first QB in team history** to post four passing TDs/two rushing TDs in a game.
- ► Even more noteworthy, Rodgers became the **first quarterback in NFL history** to register 400 passing yards/four passing TDs/two rushing TDs in a game, according to the Elias Sports Bureau.
- ▶ Including playoffs, Rodgers has posted 10 games with 300 yards passing/three TDs/zero INTs since taking over as the starter in 2008, more than any other quarterback in the league over that span.
- ▶ With two TD passes at Atlanta in Week 5, Rodgers hit the 100-TD mark as a starter. He accomplished that feat in his 52nd career start, besting the previous franchise mark of 59 starts by Favre. Among active QBs, Rodgers tied with Cowboys QB Tony Romo for the fewest starts needed to hit the 100-TD mark as a starter.
- ► When he hit the 100-TD mark for his career, Rodgers had thrown just 34 interceptions to that point, the **fewest in NFL history** by a player at the time he threw his 100th career TD pass, according to Elias:

INTs at 100th TD 34
43 44

# PACKERS AT CHARGERS - WEEK 9

## **SEVEN DOWN**

Rodgers has etched his name in the NFL record book by posting a 110-plus passer rating in each game this season.

- ► Rodgers is the **first NFL quarterback** to start a season with seven straight 110-rating games since the AFL-NFL merger in 1970. No other QB has done it in more than five games to start a season.
- ► With a 146.5 rating at Minnesota in Week 7, Rodgers became the **first quarterback in franchise history** to post seven straight 110-plus passer rating games in a single season. No other Green Bay quarterback has posted more than five straight 110-rating games in a season.
- ► Rodgers' streak of seven 110-rating games is **tied for the No. 1 mark** in a single season in NFL history. 49ers QB Steve Young also posted seven straight 110-rating games in 1994.
- ► This marks the third straight season that Rodgers has recorded a stretch of four (or more) straight 110-plus passer rating games at some point in the season.
- ▶ Rodgers is the **first NFL quarterback** to accomplish that feat in three straight seasons since the AFL-NFL merger in 1970. No other NFL signal-caller over the past 42 seasons has ever posted four straight 110-rating games in back-to-back seasons, let alone three straight like Rodgers has registered.
- ► Including the postseason, Rodgers has recorded a 110-plus passer rating in 15 of his last 18 starts.
- ► With seven 110-rating games this season, Rodgers has already topped his career single-season high of six (2009, 2010). Favre holds the single-season franchise record with eight 110-rating games in 2007.
- ▶ By posting six games with a 110-plus passer rating in each of the last three seasons, Rodgers joins Young (1992-94) as the **only quarter-backs since the 1970 merger** with at least six 110-rating games in three consecutive seasons.
- ► A look at where Rodgers ranks among NFL quarterbacks in 110-rating games during the regular season since 2009:

Quarterback	110-rating games
1. Aaron Rodgers, GB	19
2. Ben Roethlisberger, PIT	15
3. Tom Brady, NE	14

# TAKING HIS PLACE AMONG THE GAME'S BEST

Rodgers surpassed the 1,500-attempt plateau for his career last season, the benchmark to qualify for passer rating in the NFL record book.

► Rodgers has completed 1,209-of-1,850 passes (65.4 percent) in his career for 15,095 yards and 107 touchdowns with 35 interceptions for a 101.9 passer rating in the regular season, **No. 1 in NFL history**.

<b>Quarterback</b>	Career Passer Rating
1. Aaron Rodgers, GB	101.9
2. Steve Young, TB/SF	96.8
3. Tom Brady, NE	95.7
4. Philip Rivers, SD	95.6
5. Peyton Manning, IND	94.9

- ►With a passer rating of 101.2 in 2010, Rodgers became the **first quarterback in franchise history** to record a 100-plus passer rating in back-to-back seasons (103.2 in 2009).
- ► Rodgers joined Rivers as the only NFL signal-callers to register a 100plus rating in each of the past two seasons, and Rodgers' combined rating of 102.3 in 2009-10 ranked No. 3 in the league behind Brady

(103.1) and Rivers (103.0).

- ▶ Rodgers has thrown just 34 interceptions in his three-plus seasons as a starter, a 1.9 interception percentage that leads the league over that span among quarterbacks with 40 or more starts.
- ► A look at where Rodgers ranks in NFL history in career interception percentage:

Quarterback	Career Int. Pct.
1. Aaron Rodgers, GB	1.9
2. Neil O'Donnell, PIT/NYJ/CIN/T	EN 2.1
3. Donovan McNabb, PHI/WAS/I	MIN 2.2

- ►With 3,922 passing yards in 2010, Rodgers brought his total in three seasons as a starter to 12,394. That ranked **No. 2 in NFL history** behind only Kurt Warner (12,612, 1999-2001) for the most passing yards by a QB in his first three seasons as a starter.
- ►In 2009, Rodgers threw for 4,434 yards as he became the first QB in NFL history to throw for more than 4,000 yards in each of his first two seasons as a starter.
- ▶In 54 regular-season career starts, Rodgers has eclipsed the century mark in passer rating 32 times and recorded 20 games of 300-plus yards. His 28 games with a 100-plus passer rating in his first 50 starts set an NFL record among quarterbacks whose careers began since 1970, topping the previous mark of 27 held by Dallas QB Tony Romo.
- ► Where Rodgers ranks among active NFL quarterbacks since he took over as the starter in 2008:

<u>Quarterback</u>	Passing Yards
1. Drew Brees, NO	16,823
2. Philip Rivers, SD	15,057
3. Aaron Rodgers, GB	14,766
<u>Quarterback</u>	Passing TDs
1. Drew Brees, NO	120
2. Aaron Rodgers, GB	106
3. Philip Rivers, SD	99
<u>Quarterback</u>	Passer Rating
1. Tom Brady, NE	103.2
2. Aaron Rodgers, GB	102.9
3. Philip Rivers, SD	100.4
<u>Quarterback</u>	Yards/Attempt
1. Philip Rivers, SD	8.54
2. Aaron Rodgers, GB	8.24
3. Michael Vick, PHI	8.08
Quarterback	25-yard passes
1. Aaron Rodgers, GB	128
2. Drew Brees, NO	126
3. Philip Rivers, SD	121
<u>Quarterback</u>	Rushing TDs
1. Aaron Rodgers, GB	15
2. Michael Vick, PHI	11
3. Mark Sanchez, NYJ	8





# THIRD DOWN IS THE CHARM

Through Week 8, QB Aaron Rodgers has connected on 42-of-62 passes (67.7 percent) for 565 yards and four TDs with one INT on third down. His passer rating of 111.3 on third down ranks **No. 2 in the NFL**:

<u>Quarterback</u>	Passer Rating on 3rd Down
1. Drew Brees, NO	133.5
2. Aaron Rodgers, GB	111.3
3. Ben Roethlisberger, PIT	108.2

- ▶ Over the final seven games in 2010 (missed Week 15 at New England), Rodgers was No. 2 in the NFL with a 133.7 passer rating on third down, trailing only New England's Tom Brady (136.3) over that span.
- ▶In '09, Rodgers ranked No. 1 in the NFL in passer rating on third down at 133.5. No other quarterback in the league threw for as many yards (1,710) or touchdowns (14) on third down as Rodgers, and his passer rating was the best in the NFL since Kurt Warner's 137.3 rating in 1999 with St. Louis.
- ► In 54 career starts, Rodgers has posted a 100-plus passer rating on third down in 30 of those contests.
- ► A look at some of Rodgers' numbers on third down since 2009:

Passer Rating 115.1 109.1 107.2
<u>Passing TDs</u> 35 <b>29</b> 26
Yards/Attempt 9.28 8.66 8.51

# **COOL UNDER FIRE**

QB **Aaron Rodgers** was one of the most effective passers in the league the past two seasons against the blitz, and that strong play has continued.

- ►According to STATS LLC, Rodgers posted a career-high (min. 10 attempts) passer rating of 151.6 against the blitz (when a defender not lined up on the line of scrimmage rushes the QB, or more than four players rush the QB) in Week 1 vs. New Orleans.
- ▶Rodgers connected on 14-of-18 passes (77.8 percent) for 207 yards and two TDs against the Saints. The 151.6 rating topped his previous personal best of 130.4 at Minnesota on Nov. 21, 2010.
- ► The 151.6 rating was the third-best one by a Green Bay QB since 1993 (min. 10 attempts), according to STATS, trailing only Brett Favre's 158.3 rating at Oakland (Dec. 22, 2003) and his 155.9 rating at Carolina (Sept. 27, 1998)
- ► Rodgers posted a 155.8 rating in Week 5 at Atlanta (8-of-9, 168 yards, TD), but fell one attempt short of the required 10 attempts to qualify.

- ► Through Week 8, Rodgers ranks No. 1 in the NFL against the blitz with a 133.5 passer rating (45-63, 833 yards, five TDs, one INT).
- ► A glance at where some of Rodgers' numbers against the blitz rank this season:

Quarterback 1. Aaron Rodgers, GB 2. Tom Brady, NE 3. Alex Smith, SF	Passer Rating 133.5 127.4 126.3
<ul><li>Quarterback</li><li>1. Tarvaris Jackson, SEA</li><li>2. Aaron Rodgers, GB</li><li>3. Tom Brady, NE</li></ul>	Completion Pct. 73.3 71.4 70.9
Quarterback 1. Aaron Rodgers, GB 2. Matt Hasselbeck, TEN 3. Tom Brady, NE	Yards/Attempt 13.22 10.32 10.08 * min. 35 attempts

- ▶ Rodgers ranked **No. 1 in the league** last season (min. 100 attempts) with a 104.5 passer rating against the blitz, completing 111-of-167 attempts (66.5 percent) for 1,503 yards and 11 touchdowns with five interceptions.
- ▶In 2009, Rodgers ranked No. 2 in the NFL with a 112.7 rating, just a shade below Saints QB Drew Brees' 112.9 mark. Rodgers threw for 1,699 yards and 11 TDs with three INTs on 125-of-180 passing (69.4 percent).
- ▶Rodgers ranks No. 1 in the league with a 113.0 passer rating against the blitz since 2009. He is No. 1 in yards per attempt (9.84) and No. 3 in TDs (27).

# **IN THE ZONE**

Since 2008, Rodgers ranks **No. 1** in the NFL among active quarterbacks (min. 100 attempts) with a 107.4 passer rating in the red zone. He has thrown 66 TD passes with just one INT as a starter.

► A look at where Rodgers ranks in three red-zone categories since 2008 among active quarterbacks (min. 100 attempts):

<u>Quarterback</u>	Red-Zone Rating
1. Alex Smith, SF	107.5
2. Aaron Rodgers, GB	107.4
3. Peyton Manning, IND	105.6
3. I eyton manning, mb	105.0

<u>Quarterback</u>	Red-Zone TDs
1. Drew Brees, NO	80
2t. Aaron Rodgers, GB	66
2t. Peyton Manning, IND	66

<u>Quarterback</u> 1. Aaron Rodgers, GB	Red-Zone Completion Pct. 61.63
2. Peyton Manning, IND	61.23
3. Drew Brees, NO	61.19

# **PACKERS AT CHARGERS - WEEK 9**

# JENNINGS FLASHES HOT HANDS

In 2010, **Greg Jennings** was one of the most productive receivers in the NFL over the final 11 games on his way to earning Pro Bowl recognition for the first time in his career, and he hasn't skipped a beat this season.

- ▶Through seven games, Jennings leads the team in receptions (42), receiving yards for (677) and receiving TDs (five). His reception total is the best of his career through seven games and the yardage tally is second-best behind only his 685 yards in the first seven games of 2008. Jennings went on to register career bests in catches (80) and receiving yards (1,292) that season.
- ► Jennings ranks No. 7 in the NFL in receptions and No. 6 in the league in receiving yardage through Week 8:

<u>Player</u>	Receptions
1. Wes Welker, NE	57
2. Darren Sproles, NO	51
3. Jimmy Graham, NO	49
4. Calvin Johnson, DET	47
5. Steve Smith, CAR	46
6. Mike Wallace, PIT	43
7. Greg Jennings, GB	42

<u>Player</u>	Receiving Yards
1. Steve Smith, CAR	918
2. Wes Welker, NE	824
3. Calvin Johnson, DET	804
4. Mike Wallace, PIT	800
5. Jimmy Graham, NO	713
6. Greg Jennings, GB	677

► Last season, Jennings registered 1,082 yards and nine TDs on 62 receptions (17.5 avg.) in the final 11 games, an average of 98.4 receiving yards per contest. A look at where Jennings ranks in the NFL since Week 6 last season:

Player 1. Mike Wallace, PIT 2. Greg Jennings, GB 3. Calvin Johnson, DET	Receiving Yards 1,846 1,759 1,633
Player 1t. Roddy White, ATL 1t. Wes Welker, NE 3. Jason Witten, DAL 4. Reggie Wayne, IND 5t. Greg Jennings, GB 5t. Stevie Johnson, BUF	Receptions 117 117 114 107 104
Player 1. Calvin Johnson, DET 2. Dwayne Bowe, KC 3. Greg Jennings, GB	Receiving TDs 19 18 14
Player 1. Mike Wallace, PIT 2. Greg Jennings, GB 3. DeSean Jackson, PHI	25-Yard Catches 23 22 16

- ▶ Jennings posted a career-high three TD receptions in Green Bay's 31-3 win at Minnesota last season in Week 11, becoming the first Packer since WR Javon Walker (Sept. 26, 2004) to record three TD catches in a game.
- ▶Jennings became just the third Packer in team history to post seven catches/150 yards receiving/three receiving TDs in the same game, joining Walker (Sept. 26, 2004) and WR Antonio Freeman (Dec. 20, 1998).
- ► The Minnesota game in Week 11 last season was Jennings' fifth straight with six or more receptions as he became the first Packer since Sharpe in 1993 to post six or more catches in five straight games.
- ▶ Jennings is one of only four players in team history (Sharpe, Freeman, Billy Howton) to catch at least 12 TD passes in a season twice in a Packers uniform (2007, 2010).
- ▶Jennings' 86-yard score against Miami last season in Week 6 marked a career long for him. It was the fourth 80-yard reception of Jennings' career, moving him into the No. 1 spot in the franchise record books.
- ► Among players with 80-plus receptions since 2010, Jennings ranks **No. 3 in the NFL** in receiving average at 16.5 yards per catch.
- ►When it comes to scoring passes, Jennings has an eye-popping average during his career. Of his 45 career touchdown catches in the regular season, 18 (40.0 percent) have been at least 40 yards in length. He has a staggering average of 32.3 yards per TD catch.
- ► A look at where some of Jennings' numbers over the past four-plus seasons stack up against active NFL players:

Player 1. Greg Jennings, G 2. DeSean Jackson, PHI 3. Andre Johnson, HOU	40-yard catches (since '07) B 30 23 22
<u>Player</u>	25-Yard Catches (since '07)
1. Greg Jennings, G	B 57
2. Steve Smith, CAR	55
3. Larry Fitzgerald, ARI	47
Player	TD catches (since '07)
1. Calvin Johnson, DET	44
2. Larry Fitzgerald, ARI	43
3. Greg Jennings, G	B 42
<u>Player</u>	Receiving Yards (since '07)
<u>Player</u> 1. Reggie Wayne, IND	Receiving Yards (since '07) 5,761
	. ,
1. Reggie Wayne, IND	5,761
1. Reggie Wayne, IND 2. Larry Fitzgerald, ARI	5,761 5,672
1. Reggie Wayne, IND 2. Larry Fitzgerald, ARI 3. Andre Johnson, HOU	5,761 5,672 5,563
Reggie Wayne, IND     Larry Fitzgerald, ARI     Andre Johnson, HOU     Roddy White, ATL	5,761 5,672 5,563 5,551 5,360
<ol> <li>Reggie Wayne, IND</li> <li>Larry Fitzgerald, ARI</li> <li>Andre Johnson, HOU</li> <li>Roddy White, ATL</li> <li>Wes Welker, NE</li> </ol>	5,761 5,672 5,563 5,551 5,360 <b>B 5,267</b>
<ol> <li>Reggie Wayne, IND</li> <li>Larry Fitzgerald, ARI</li> <li>Andre Johnson, HOU</li> <li>Roddy White, ATL</li> <li>Wes Welker, NE</li> <li>Greg Jennings, G</li> </ol>	5,761 5,672 5,563 5,551 5,360
<ol> <li>Reggie Wayne, IND</li> <li>Larry Fitzgerald, ARI</li> <li>Andre Johnson, HOU</li> <li>Roddy White, ATL</li> <li>Wes Welker, NE</li> <li>Greg Jennings, G</li> </ol>	5,761 5,672 5,563 5,551 5,360 <b>B 5,267</b> <u>Receiving Avg. (since '07)*</u> 18.2
<ol> <li>Reggie Wayne, IND</li> <li>Larry Fitzgerald, ARI</li> <li>Andre Johnson, HOU</li> <li>Roddy White, ATL</li> <li>Wes Welker, NE</li> <li>Greg Jennings, G</li> </ol> Player <ol> <li>DeSean Jackson, PHI</li> </ol>	5,761 5,672 5,563 5,551 5,360 <b>B 5,267</b> <u>Receiving Avg. (since '07)*</u> 18.2
<ol> <li>Reggie Wayne, IND</li> <li>Larry Fitzgerald, ARI</li> <li>Andre Johnson, HOU</li> <li>Roddy White, ATL</li> <li>Wes Welker, NE</li> <li>Greg Jennings, G</li> <li>Player</li> <li>DeSean Jackson, PHI</li> <li>Devery Henderson, N</li> </ol>	5,761 5,672 5,563 5,551 5,360 <b>B 5,267</b> Receiving Avg. (since '07)* 18.2 0 18.2 17.3
<ol> <li>Reggie Wayne, IND</li> <li>Larry Fitzgerald, ARI</li> <li>Andre Johnson, HOU</li> <li>Roddy White, ATL</li> <li>Wes Welker, NE</li> <li>Greg Jennings, G</li> <li>Player</li> <li>DeSean Jackson, PHI</li> <li>Devery Henderson, N</li> <li>Vincent Jackson, SD</li> </ol>	5,761 5,672 5,563 5,551 5,360 <b>B 5,267</b> Receiving Avg. (since '07)* 18.2 0 18.2 17.3

# PACKERS AT CHARGERS - WEEK 9

# A PERFECT START

K **Mason Crosby** placed his name atop the franchise record book in Week 7 when he connected on a 39-yard field goal in the second quarter at Minnesota.

►With the field goal, Crosby broke Chris Jacke's franchise record for the most consecutive field goals made in team history. Crosby now has made 21 straight field goals dating back to last season:

<u>Kicker</u>	Consecutive FGs Made
1. Mason Crosby, 2010-11	21
2. Chris Jacke, 1993	17
3. Chris Jacke, 1989-90	15

- ► Crosby has connected on all 14 field-goal attempts this season. He is one of only five kickers in the NFL to not miss a field goal this season.
- ► Crosby's string of 21 straight field goals ranks No. 2 in the NFL among current streaks behind only Atlanta's Matt Bryant (27).
- ►It wasn't the only franchise mark that Crosby set on Sunday at Minnesota. He drilled a 58-yard field goal in the third quarter, the longest field goal in team history.
- ► That topped the previous franchise mark of 56 yards set by Crosby at Philadelphia in 2010 and earlier this season in Atlanta in Week 5. The 58-yarder was also the longest ever by a Minnesota opponent.
- ► Crosby is the only kicker in the NFL with three field goals of 56 or more yards since 2010.
- ► With 15 points at Minnesota in Week 7, Crosby matched his single-game career high (at Kansas City, Nov. 4, 2007; at St. Louis, Dec. 16, 2007).
- ► Crosby is **tied for No. 4** among kickers this season with 68 points and ranks No. 6 in the league with 24 touchbacks.

#### FINDING FINLEY

Through the first four games last season, TE **Jermichael Finley** appeared poised to set franchise records for receptions and receiving yards by a tight end.

- ► Finley caught 21 passes for 301 yards (14.3 avg.) in the opening four contests in 2010, with the yardage total ranking No. 2 among NFL tight ends behind only San Diego's Antonio Gates (386).
- ►But on the second play from scrimmage in Week 5 at Washington, Finley sustained a season-ending knee injury attempting to tackle Redskins S Kareem Moore, who had recovered a Green Bay fumble.
- ▶In 2011, a healthy Finley has picked up where he left off last season, ranking second on the team with 25 receptions for 334 yards (13.4 avg.) and four TDs. With the four TDs, Finley ranks tied for No. 3 among NFL tight ends this season:

Tight End	TD Catches
1. Scott Chandler, BUF	6
2t. Jimmy Graham, NO	5
2t. Rob Gronkowski, NE	5
4t. Jermichael Finley, GB	4
4t. Three players	4

▶Three of those scores came at Chicago in Week 3 as Finley **became** just the second tight end in franchise history to catch three TD passes in a game. He joined Keith Jackson, who accomplished the feat on Sept. 1, 1996, at Tampa Bay.

- ► Finley was also the first NFL tight end to post a three-TD game since Gronkowski did so in Week 10 last season. Finley is the only NFL tight end to catch three TD passes in a game so far this season.
- ► Finley ranks No. 11 among NFL tight ends with the 334 receiving yards this season.
- ▶By going over the 300-yard mark already in 2011 for the third straight season, Finley becomes the first Packers TE to do so since Bubba Franks (2000-02).
- ►Over his last 19 regular-season games, Finley has caught 84 passes for 1,051 yards (12.5 avg.) and nine TDs. He has posted five games with seven-plus receptions over that span.
- ▶ Despite missing three games with a knee injury in 2009, Finley posted the second-most catches (55) and fifth-most yards (676) by a tight end in team history.
- ► He finished off the 2009 season with a Green Bay playoff-record 159 receiving yards in an NFC Wild Card loss at Arizona, the second-most productive game by a tight end in NFL postseason history behind San Diego's Kellen Winslow (166 yards, Jan. 2, 1982, vs. Miami).
- ► Also in 2009, Finley tied single-game franchise marks by a tight end in the regular season with 128 receiving yards (at Minnesota, Week 4) and nine receptions at Pittsburgh (Week 15). He matched the reception mark in 2010 with nine grabs at Chicago in Week 3.

#### **PACKERS IN WEEKLY 2011 TEAM RANKINGS NFL Offense NFL Defense** After **Total** Week Opp. **Total** Rush **Pass** Rush **Pass** NO 29T at Car at Chi DEN 15T at Atl STI at Min (bve) at SD MIN TB at Det at NYG OAK at KC CHI DET Packers in 2010 Packers in 2009 Packers in 2008 Packers in 2007 Packers in 2006 Packers in 2005 Packers in 2004 Packers in 2003 Packers in 2002 Packers in 2001 Packers in 2000 Packers in 1999 Packers in 1998 Packers in 1997 Packers in 1996 Packers in 1995 Packers in 1994 Packers in 1993 Packers in 1992

# **PACKERS AT CHARGERS - WEEK 9**

## PRODUCTION APLENTY INSIDE THE 20

Green Bay had one of the most efficient red-zone offenses in the league in 2010, and the Packers are off to another solid start in that area again this season.

- ► Through Week 8, the Packers rank No. 8 in the NFL in red-zone efficiency at 57.1 percent (16-28).
- ► Green Bay has scored points on 27 of 28 red-zone trips, a 96.4 percent scoring mark that ranks **No. 2 in the NFL**.
- ►In the season opener, the Packers moved inside the Saints' 20-yard line four times on the evening, and scored touchdowns on each of those possessions.
- ► The last time the Packers had registered a 100-percent conversion rate in the red zone (min. three drives) also came against the Saints, when they got into the end zone on all four drives at New Orleans on Nov. 24, 2008.
- ▶Green Bay scored TDs on five of its six trips inside the 20 in Week 4 vs. Denver.
- ▶In 2010, Green Bay ranked No. 6 in the league with a touchdown efficiency of 60.4 percent in the red zone. That was the Packers' best conversion rate since finishing No. 2 in the NFL at 65.4 percent in 2003.
- ►It marked the third straight top-10 finish in the category for the Packers, as they checked in at No. 9 in 2009 (54.8) and No. 6 in 2008 (60.4).
- ► Of the Packers' four best TD-efficiency marks in the red zone since 1995, two have come under Head Coach **Mike McCarthy**:

Season	Red-Zone TD Efficiency
1. 1995	66.7 (40-60)
2. 2004	65.4 (34-52)
3t. 2010	60.4 (32-53)
3t. 2008	60.4 (29-48)

►Green Bay was the only team in the NFC and one of three teams in the NFL (Indianapolis and Tennessee) to finish in the top 10 in red-zone efficiency each year from 2008-10. Here is a look at the best combined red-zone touchdown efficiency marks in the NFL since 2008:

<u>Team</u>	Red-Zone TD Efficiency
1. Indianapolis	65.2 (116-178)
2. Tennessee	60.4 (87-144)
3. Green Bay	58.3 (109-187)
4. Arizona	58.5 (103-176)
5. Detroit	58.0 (80-138)

## **OUTSIDE THE ZONE**

In addition to their red-zone success, the Packers have also displayed a high level of production outside that area.

►Through Week 8, the Packers are No. 2 in the league in scoring outside the red zone:

<u>Team</u>	Points Outside Red Zone
1. Detroit	81
2. Green Bay	71
3. Dallas	63
4. Oakland	58
5. Houston	55

► Green Bay is tied for the league lead in touchdowns outside the red zone this season:

Team 1t. Green Bay	TDs Outside Red Zone 9
1t. Detroit	9
3t. Houston	7
3t. N.Y. Giants	7
5t. Three teams	6

- ►In 2010, the Packers were tied for No. 14 in the league with 100 points outside the red zone on the season.
- ▶Under Head Coach **Mike McCarthy**, the Packers have finished in the top five in scoring outside the red zone two times. In 2007, Green Bay checked in at No. 2 in the league with 150 points, and in 2009, ranked No. 3 with 134 points on the season.

# **QUITE THE START**

In Week 1 against the Saints, rookie WR **Randall Cobb** became the first player born in the 1990s to play in an NFL game, but that was just one of several notable achievements for the second-round draft pick out of Kentucky in his professional debut.

- ► Cobb's 108-yard kickoff return for a TD in the third quarter **tied the NFL record**, matching the mark set by New England's Ellis Hobbs against the N.Y. Jets on Sept. 9, 2007.
- ► It also **set a franchise record**, topping the mark of 106 yards by Al Carmichael (vs. Chicago, Oct. 7, 1956).
- ► Cobb became the first Packer to return a kickoff for a touchdown since Allen Rossum registered a 92-yarder for a score vs. Indianapolis on Nov. 19, 2000.
- ► It was Cobb's second trip to the end zone in his debut, having scored on a 32-yard reception in the second quarter.
- ► Cobb became the first Packer since WR Javon Walker (vs. Atlanta, Sept. 8, 2002) to catch a touchdown pass in his first career game.
- ► According to the Elias Sports Bureau, Cobb became just the **second**NFL player to register a touchdown reception and a kickoff return for a score in his pro debut, joining Detroit's Bill Bowman (9-yard reception, 100-yard kickoff return, vs. Chicago on Sept. 26, 1954).
- Cobb became the first Packer since Wuert Engelmann (vs. Providence, Oct. 25, 1931) to post a kickoff return TD and a receiving TD in the same game.
- ► According to Elias, Cobb (21 years, 17 days) was the **youngest NFL player** to return a kickoff for a TD since Chicago's Andy Livingston (20 years, 53 days) on Dec. 13, 1964, vs. Minnesota.
- ► Cobb ranks **No. 2 in the league** in kickoff return average this season:

Player  1. Joe McKnight, NYJ	Kickoff Return Avg. 40.0
2. Randall Cobb, GB	<b>30.5</b> 29.8
3. Ted Ginn Jr., SF	29.0

- ► Cobb posted a career-high 75 yards receiving vs. Denver in Week 4, the most by a Green Bay rookie WR since James Jones' 75 yards at Detroit on Nov. 22, 2007.
- ► Cobb has caught 11 passes this season for 187 yards (17.0 avg.) and a touchdown.
- ► He posted a career-long 42-yard punt return at Minnesota, becoming the first rookie and the third player in team history to post a 100-yard kickoff return and a 40-yard punt return in the same season (Al Carmichael, 1955; Roell Preston, 1998).



## THE PRODUCTION CONTINUES

CB Charles Woodson enjoyed the finest season of his career in 2009, his first year in the 3-4 scheme, made his presence felt once again in 2010. and is off to yet another productive start this season.

▶Through Week 8, Woodson ranks No. 1 in the NFL with five interceptions.

1t. Charles Woodson, GB  1t. Eric Weddle, SD  3t. Five players  4	,	<u> </u>
---	---	----------

- ▶In the Week 7 win at Minnesota, he intercepted QB Christian Ponder two times on the afternoon, Woodson's seventh multi-INT game of his career and his sixth in a Green Bay uniform. He also picked off two passes at Carolina in Week 2 this season.
- ►With the six multi-INT games as a Packer, Woodson is tied for No. 4 in franchise annals:

Player 1. Bobby Dillon, 1952-59 2. Don Hutson, 1935-45 3. Herb Adderley, 1961-69 4t. Charles Woodson, 2006-11	Multi-INT Games 12 8 7 6
4t. Charles Woodson, 2006-11	6
4t. LeRoy Butler, 1990-2001	6

▶In the Week 4 win over Denver, Woodson picked off QB Kyle Orton and returned the interception 30 yards for a TD, his 11th career INT return for a TD to move into a tie for the No. 2 spot in NFL history:

<u>Player</u>	Interception TDs
1. Rod Woodson, 1987-2003	12
2t. Charles Woodson, 1998-2011	11
2t. Darren Sharper, 1997-2010	11

▶The INT for a score against Denver gave Woodson 12 defensive scores for his career, which ties him for No. 3 in NFL annals:

<u>Player</u>	<b>Defensive TDs</b>
1t. Rod Woodson, 1987-2003	13 (12 INT, 1 FR)
1t. Darren Sharper, 1997-2010	13 (11 INT, 2 FR)
3t. Charles Woodson, 1998-2011	12 (11 INT, 1 FR)
3t. Aeneas Williams, 1991-2004	12 (9 INT, 3 FR)

- ►Woodson has now returned an INT for a touchdown in six straight seasons (2006-11), becoming the first player in NFL history to do so. No other NFL player has accomplished the feat in more than four consecutive seasons.
- ► Woodson's nine interceptions for TDs since 2006 rank No. 1 in the league over that span, more than double the total of the nine players tied for the No. 2 spot with four each.
- ► Woodson's nine interception TDs over the past six seasons (2006-11) are tied for the most by a player over a six-year period in NFL history, matching the mark of Houston Oilers safety Ken Houston, who actually recorded nine INT touchdowns over a five-year period (1967-71).

- ►With his first INT for a TD coming in his rookie season of 1998, the time from Woodson's first INT TD to his most recent spans 14 seasons (1998-2011). That ranks tied for No. 3 in NFL history behind only Rod Woodson (1987-2002) and Deion Sanders (1990-2004), according to the Elias Sports Bureau.
- ► His INT return for a score against the Broncos was his ninth career with the Packers, further extending his franchise record. Adderley ranks No. 2 in team annals (seven, 1961-69)
- ▶It was also Woodson's 10th defensive TD (nine INTs, one fumble return) in a Green Bay uniform, which further extended his franchise mark.
- ▶ He led the Packers with a career-high five forced fumbles in 2010. He was the only defensive back in the NFL to register four forced fumbles each season in 2009 and 2010.
- ►Woodson is the only Packers defensive back since 1994 to record four forced fumbles in a season, and he has done it twice.
- ► Woodson achieved the highest individual honor bestowed upon a defensive player, taking home The Associated Press Defensive Player of the Year award in 2009. He also was named an AP first-team All-Pro.
- ►Woodson's INT return for a TD in Week 4 last season against the Lions was the third straight year that he had returned an INT for a TD against Detroit. He became the first player in NFL history to return an interception for a TD in three consecutive seasons against the same team.
- ► Woodson registered two sacks in 2010, his third straight season with two-plus sacks. He became only the second defensive back in franchise history to accomplish that feat, joining Butler (1996-98).
- ▶In 2009, Woodson became the fourth player in NFL history since sacks became an official statistic to record at least nine interceptions and two sacks in a single season.
- ▶There's no doubt Woodson's career has undergone a revitalization since coming to Green Bay. He now has 52 career interceptions, which is second among active NFL players. Of his interceptions, 35 have come in 85 games with Green Bay. In 106 games with the Raiders, he had 17.

look at where Woodson ranks in several categories since 2008:	
Player  1. Charles Woodson, GB  2. Ed Reed, BAL	Interceptions 23 22
3. Asante Samuel, PHI  Player  1. Charles Woodson, GB  2t. Three players	21 Interception TDs 7 4
Player 1. Ed Reed, BAL 2. Charles Woodson, GB 3. Nick Collins, GB	INT Return Yards 583 <b>458</b> 439
<u>Defensive Back</u> 1. Roman Harper, NO 1t. Charles Woodson, GB 3t. Two players	<u>Sacks</u> 9.0 <b>8.0</b> 7.0
Defensive Back  1. Charles Tillman, CHI 2. Oshiomogho Atogwe, WAS  3t. Charles Woodson, GB  3t. Roman Harper, NO  3t. Bernard Pollard, BAL	Forced Fumbles 15 11 10 10 10

# PACKERS AT CHARGERS - WEEK 9

## **PICKING PACK**

For the sixth straight season, Green Bay finds itself among the league leaders in interceptions.

►Through Week 8, Green Bay is tied for No. 2 in the NFL with 13 interceptions:

<u>Team</u>	Interceptions
1. Buffalo	14
2t. Green Bay	13
2t. Kansas City	13
4t. Detroit	11
4t. N.Y. Jets	11

- ▶The Packers have finished in the top 10 in the league in interceptions in every season under Head Coach Mike McCarthy. Last season, Green Bay checked in at No. 2 with 24 interceptions, and in 2009, the Packers led the league with 30 interceptions.
- ►The Packers' 54 interceptions in 2009-10 were the most by the team over a two-year period since Green Bay registered the same number from 1966-67.
- ► Green Bay recorded 22 interceptions in 2008 (tied for No. 3), 19 in 2007 (tied for No. 6) and 23 in 2006 (No. 3).
- ▶The Packers have had four different players with at least two interceptions this season. CB **Charles Woodson** leads the team and the league with five interceptions, and S **Morgan Burnett** checks in at No. 2 on the squad with three INTs. S **Charlie Peprah** and CB **Sam Shields** have each picked off two passes.
- ► The Packers and Bills are the only two teams in the league to have four players with two or more interceptions.
- ► A look at where Green Bay ranks among several categories **since 2008**:

<u>Team</u>	<u>Interceptions</u>
1. Green Bay	89
<ol><li>Baltimore</li></ol>	74
3. Philadelphia	71
<u>Team</u>	INT Return Yardage
1. Green Bay	1,647
2. Baltimore	1,222
3. Tennessee	1,154
<u>Team</u>	Interception TDs
1. Green Bay	13
2. Baltimore	11
3. Buffalo	10
<u>Team</u>	INT return average
1. New Orleans	20.6
2. Arizona	20.6
3. N.Y. Jets	20.2
3. Kansas City	19.9
5. Detroit	18.7
6. Green Bay	18.5

# **KEEPING THEM OUT**

Since 2010, the Packers have been one of the best defenses in the league when it comes to keeping their opponents out of the end zone.

- ►This season, Green Bay ranks No. 9 in the league in scoring defense at 20.1 points per game.
- ►The Packers ranked No. 2 in the league in scoring defense last season, allowing the opposition an average of just 15.0 points per game, as they trailed only Pittsburgh (14.5) in the category.
- ► Since 2010, the Green Bay ranks No. 3 in the league in scoring defense at 16.6 points per game.
- ► Including last year's playoffs, the Packers have allowed 17 or fewer points in more than half their games (14-of-27).
- ► Green Bay allowed just 24 TDs last season, the fewest by the Packers since 19 in 1996, and that total was No. 2 in the NFL behind only the Steelers (22).
- ► The No. 2 scoring ranking last season was the Packers' best mark since they finished No. 1 in the league in that category during the 1996 Super Bowl season (13.1 per game).
- ► Green Bay finished No. 5 in the NFL in overall defense in 2010, allowing an average of 309.1 yards per game, and No. 5 in the league in passing defense at 194.2 yards per game.
- ►With the No. 5 ranking last season and a No. 2 ranking in 2009, the Packers finished in the top five in overall defense in consecutive seasons for the first time since 1968-69.
- ► Green Bay allowed just six rushing TDs in 2010, which ranked No. 3 in the NFL. The Packers' 11 rushing TDs given up from 2009-10 were the fewest in a two-year span in team history.
- ►Under defensive coordinator **Dom Capers**, the Packers thrived in their new 3-4 scheme in 2009, finishing No. 1 against the run and No. 5 against the pass. The previous top ranking in franchise history in run defense came in 1972, when the team finished No. 2.
- ► A glance at where the Packers rank in the NFL in some key statistical categories **since 2010**:

Team	Points Allowed Per Game
1. Pittsburgh	15.5
2. Baltimore	16.5
3. Green Bay	16.6
_	
<u>Team</u>	Opponent Passer Rating
1. Green Bay	71.4
2. N.Y. Jets	72.2
3. Baltimore	73.4
Team	Rushing TDs Allowed
1. Baltimore	7
2t. Green Bay	9
2t. San Francisco	9
Zt. Gair Francisco	ŭ
<u>Team</u>	<u>Interceptions</u>
1. Green Bay	37
2. New England	34
3t. Atlanta, Philadelphia	31
_	
<u>Team</u>	<u>Sacks</u>
1. N.Y. Giants	72
2t. Pittsburgh, Detroit	68
4. Green Bay	64





#### MAKING THEM PAY AFTER TAKING IT AWAY

The Packers were one of the most productive team in the league over the past three seasons when it came to converting turnovers into points, and they have picked up where they left off through seven games this season.

▶Through Week 8, Green Bay ranks No. 7 in the NFL in takeaway points:

<u>Team</u>	Takeaway Points (2011)
1. Detroit	88
2. Buffalo	82
3. Houston	66
4. Baltimore	62
5. New Orleans	53
6. Atlanta	48
7. Green Bay	46

► A look at the top teams in the league in points off of takeaways over the past three-plus seasons:

Team Takeaway Points (Since 2008	
1. Green Bay	422
2. Baltimore	389
3t. New England	348
3t. Philadelphia	348

- ► The Packers have been especially productive at Lambeau Field, having scored points off a turnover in 18 of their last 21 home games.
- ► Green Bay finished No. 5 in the NFL with 111 points off of takeaways last season, the Packers' third straight top-5 ranking in the category. The Packers were the **only team in the NFL** to finish in the top 5 in points off of takeaways each season from 2008-10.
- ▶Green Bay ranks No. 4 in the league this season with a plus-8 turnover differential.
- ►The Packers posted a plus-10 turnover ratio on the season in 2010 (No. 4 in NFL).
- ▶ The Packers have posted at least three INTs for TDs in each of the last three seasons. That is the first time in franchise history that Green Bay has accomplished that feat. The Packers have posted at least three INTs for TDs in four of the first five seasons under Head Coach Mike McCarthy.
- ► Green Bay posted 30 INTs and 10 fumble recoveries in 2009, which it turned into 141 points. The 40 takeaways led the NFL, and the 141 points scored off those takeaways tied New Orleans for most in the NFL.
- ►The 30 interceptions led the league and was the team's highest singleseason total since 1981, when it also had 30.
- ▶ During McCarthy's tenure, the Packers have a 41-6 (.872) regularseason record when they come out ahead in the game in turnover ratio, and a 6-20 (.231) record when they lose the takeaway battle. Under McCarthy, Green Bay is 22-3 (.880) when its turnover margin is plus-2 or better.

Turnover Margin	GB Record Since 2006
minus-3 or worse	0-2 (.000)
minus-2	1-7 (.125)
minus-1	5-11 (.313)
even	8-6 (.571)
plus-1	19-3 (.864)
plus-2	10-1 (.909)
plus-3 or more	12-2 (.857)

<u>Team</u>	Turnover Margin (Since 2006)
<ol> <li>New England</li> </ol>	plus-61
2. Green Bay	plus-53
3. San Diego	plus-38

Team Total Takeaways Since 2008	
1. Green Bay	114
<ol><li>Philadelphia</li></ol>	111
<ol><li>Baltimore</li></ol>	109
4t. N.Y. Jets	107
4t. Chicago	107

▶Green Bay is tied for No. 3 in the league this season in total takeaways:

<u>Team</u>	Total Takeaways
1t. Buffalo	18
1t. Detroit	18
3t. Green Bay	16
3t. Three teams	16

#### LOCKING IT DOWN

One area Green Bay's defense showed notable improvement in last season was in the red zone, a facet of its defense that has continued to be strong in 2011.

►Through Week 8, Green Bay ranks No. 7 in the NFL in red-zone defense:

<u>Team</u>	Opp. Red-Zone TD Pct.
1. San Francisco	31.6 (6-19)
2. Detroit	37.9 (11-29)
3. Atlanta	38.5 (10-26)
4. Minnesota	39.3 (11-28)
5t. Tampa Bay	40.0 (10-25)
5t. Washington	40.0 (10-25)
7. Green Bay	43.5 (10-23)

- ► Green Bay has allowed its opponents an average of 4.04 points per redzone trip, which is good for **No. 7 in the league**.
- ▶ Opponents have scored 18 times on 23 red-zone opportunities this season (10 touchdowns, eight field goals). That 78.3 scoring percentage ranks No. 3 in the NFL behind only Houston (71.4) and Seattle (77.8).
- ►In 2009, the Packers ranked No. 28 in the league in red-zone defense at 60.9 percent. But in 2010, Green Bay jumped 16 places in the league rankings, finishing at No. 12 in the category at 48.4 percent.
- ► That marked the best red-zone percentage by a Green Bay defense since 2003 (39.1 percent).
- ► Green Bay got off to a fast start this season by allowing just three TDs on 11 opponent red-zone trips in the opening two games (New Orleans, 1-of-5; Carolina 2-of-6).
- ►In the Week 6 win over St. Louis, the Packers did not give up a touchdown on the Rams' three red-zone opportunities, allowing just three points on the afternoon and also forcing a turnover in the red zone.

# PACKERS AT CHARGERS - WEEK 9

## **NOT IN A GIVING MOOD**

In 2009, the Packers set a franchise mark with a league-low 16 giveaways, and they have been one of the best teams in the league since then at taking care of the ball.

▶ Over the past two-plus seasons, Green Bay has turned the ball over just 46 times, No. 2 in the league over that span:

<u>Team</u>	Total Giveaways Since 2009
1. New England	42
2. Green Bay	46
3t. Atlanta	54
3t. Houston	54

- ►The 22 giveaways in 2010 brought the Packers' three-year total (2008-10) to just 59 turnovers. That was the fewest over a three-year span by the Packers since the NFL went to a 16-game schedule in 1978, besting the previous mark of 67 from 1994-96.
- ► Since taking over as the starting quarterback in 2008, **Aaron Rodgers** has recorded 30 games without an interception. In those games, the Packers have a 24-6 (.800 record).
- ▶If the Packers don't commit a turnover, they're almost guaranteed to win. They have now won 45 of 49 games (.918) playing turnover-free football since a loss at Dallas, Nov. 18, 1996. Green Bay's only losses in such games during that stretch came three times against Minnesota, twice in Minneapolis (2005, '08) and once at home (2009), and in Week 15 in 2009 at Pittsburgh.
- ► Green Bay is 21-3 (.875) in the regular season under Head Coach **Mike**McCarthy when it doesn't commit a turnover.
- ►Including playoffs, the Packers have won 49 of their last 53 games when they don't turn the ball over.

Giveaways in game	GB Record Since 2006
None	21-3 (.875)
One	16-8 (.667)
Two	13-11 (.542)
Three-plus	5-10 (.333)

#### **PICKING IT UP**

In 2010, S **Morgan Burnett** had his promising rookie campaign cut short when he sustained a season-ending knee injury in Week 4.

► Seven games into his second season, Burnett finds himself tied for No. 3 in the league in interceptions among safeties:

<u>Safety</u>	Interceptions	
1. Eric Weddle, SD	5	
2. George Wilson, BUF	4	
3t. Morgan Burnett, GB	3	
3t. Kam Chancellor, SEA	3	
3t. Kurt Coleman, PHI	3	
3t. Thomas DeCoud, ATL	3	
3t. Amari Spievey, DET	3	

►With his three interceptions in the first three games this season and one last year, Burnett became the first Packer to register four interceptions in his first seven games since S Chuck Cecil in 1988.

- ▶Burnett posted a career-high two interceptions at Chicago in Week 3. Combined with Woodson's two-INT game in Week 2 at Carolina, the tandem became the first Packers to do so in back-to-back games since Cecil (Week 5) and CB Ron Pitts (Week 6) in 1988.
- ▶ Burnett is the only player on the team to have a sack, an interception, a forced fumble and a fumble recovery this season.
- ▶ Last season, Burnett became only the second Packers rookie to open the season as a starter at safety since Cecil did so in 1988, joining teammate and three-time Pro Bowl selection Nick Collins (2005).
- ▶Through Week 8, Burnett ranks No. 2 on the team with 53 tackles (38 solo), and has five passes defensed.

#### **BREAKING DOWN THE 53**

It's a balanced roster for the Packers, which holds 25 offensive players, 25 defensive players and three specialists.

- ► Of the 53 players on Green Bay's roster, 32 of them (60.4 percent) were drafted by the Packers.
- ► With eight non-drafted free agents on the roster having started their career with Green Bay, 40 of the 53 players (75.5 percent) began their pro career with the Packers.
- ▶ Seven of the team's draft picks from 2011 made the team, and for the second straight season, so did three non-drafted free agents (S M.D. Jennings, LB Jamari Lattimore and LB Vic So'oto). A pair of non-drafted rookies, G/T Ray Dominguez and RB Brandon Saine, were recently elevated from the practice squad.
- ► More than half the players (29) on Green Bay's roster entered the league as a sixth-round or seventh-round pick or as an undrafted player.
- ► Of the 53 players on the roster, 46 of them (86.8 percent) are 28 years old or younger.
- ▶ For the sixth straight season, the Packers' roster was one of the five youngest teams in the league (based on Kickoff Weekend rosters). This season, Green Bay checked in tied for No. 3 with an average age of 25.74, trailing only Tampa Bay (25.17) and Seattle (25.72).
- ► The Packers were the youngest team in the league for four straight seasons (2006-09) before checking in at No. 5 in 2010 (25.92).

GREEN BAY'S ROSTER	
BY AGE	
21-24	23 players
25-28	23 players
29-32	4 players
33-plus	3 players
BY EXPERIENCE	
R/1	11 players
2-3	18 players
4-5	13 players
6-9	7 players
10-plus	4 players
BY DRAFT ROUND	
1st	8 players
2nd/3rd	9 players
4th/5th	7 players
6th/7th	13 players
Undrafted	16 players

# PACKERS AT CHARGERS - WEEK 9

## FINDING HIS WAY TO THE QUARTERBACK

Despite sitting out Green Bay's Week 6 matchup last season vs. Miami due to a hamstring injury, the first time he missed a game in his career, LB **Clay Matthews** finished No. 2 in the NFC and No. 4 in the NFL with 13.5 sacks in 2010.

- ► Matthews was named to his second straight Pro Bowl last season and was named NFL Defensive MVP by *Pro Football Weekly*/PFWA. He also earned NFC Defensive Player of the Year recognition from *Sporting News* and the Committee of 101.
- ► He received first-team All-Pro honors from *The Associated Press*, the first Packer LB to earn that recognition since Tim Harris in 1989. Matthews finished second to only Pittsburgh S Troy Polamalu in the *AP* Defensive Player of the Year voting.
- ►With a sack of QB Jon Kitna in the second quarter in Week 9 against Dallas, Matthews became the first Packer since the stat became official in 1982 to register a double-digit sack total in each of his first two seasons in the NFL.
- ► Matthews also posted his first career interception in Week 9, and returned the pick 62 yards for a TD on his way to earning NFC Defensive Player of the Week honors for the third time in his career. It was the second TD of his career, and both of his scores have come in primetime games. Matthews returned a fumble 42 yards for a TD in 2009 at Minnesota (Week 4) on *Monday Night Football*.
- ▶ According to the Elias Sports Bureau, Matthews became the **first NFL player** since sacks became an official statistic in 1982 to register double-digit sacks and a defensive TD in each of his first two seasons in the NFL.
- ► With three sacks against the Buffalo Bills in Week 2, Matthews became the first Packer to post three sacks in back-to-back games since it became an official league statistic in 1982.
- ►The performance vs. Buffalo came a week after Matthews registered a career-high three sacks in the Packers' 27-20 season-opening victory at Philadelphia.
- ► Matthews was named NFC Defensive Player of the Week for Week 2, and he also won the award last season for his two-sack outing vs. Baltimore in Week 13 on MNF.
- ► Matthews' six sacks in the first two games of 2010 were the most ever by a Packer to start a season.
- ► Matthews' six sacks over a two-game span rank second in team history behind only Bryce Paup, who recorded 6.5 sacks in Weeks 3-4 in 1991. Paup posted 4.5 sacks vs. Tampa Bay on Sept. 15, and then followed that up with two more the next week at Miami on Sept. 22.
- ►His 33 sack yards vs. Buffalo were the most by a Packer since DE Reggie White's 35 on two sacks vs. Minnesota on Oct. 22, 1995. Matthews ranked No. 2 in the league with 93.5 sack yards on the season, trailing only Dallas LB DeMarcus Ware (110.5).
- ► Matthews forced two fumbles in 2010, including a strip of RB Brandon Jacobs that halted a Giants' drive with New York trailing 31-17 in the third quarter in Week 16.
- ▶ With two sacks of Falcons QB Matt Ryan in the Divisional contest, Matthews became the **first player in team history** (since 1982) to post at least one sack in each of his first three career postseason games. With 4.5 career sacks in the postseason, Matthews already ranks No. 2 in team playoff annals behind only DE Reggie White (eight).
- ► Matthews' 3.5 sacks last postseason were the most in franchise history (since 1982) in a single postseason.
- ▶In 37 career regular-season games played, Matthews has posted two or more sacks in a game five times. All five of those two-sack games came

- in Matthews' first 18 games in a Packers uniform, breaking White's franchise mark of four in his first 18 games with Green Bay (1993-94).
- ► A look at where Matthews' sack total in his first 20 games ranked in NFL annals:

<u>Player</u> 1. Clay Matthews, GB	<u>Sacks</u> 17.0	
2t. Leslie O'Neal, SD 2t. John Abraham, NYJ	16.5 16.5	

- ► In 2009, Matthews set a Packers rookie record with 10 sacks on his way to earning Pro Bowl honors, the first Green Bay rookie to be named to the all-star game since Hall of Fame WR James Lofton in 1978.
- ► Here is a look at where Matthews' sack total ranks since entering the league in 2009:

<u>Player</u>	<u>Sacks</u>
1. DeMarcus Ware, DAL	38.5
2. Jared Allen, MIN	38.0
<ol><li>LaMarr Woodley, PIT</li></ol>	32.5
4. Tampa Hali, KC	29.0
5. Dwight Freeney, IND	28.0
6t. Clay Matthews, GB	26.5
6t. Trent Cole, PHI	26.5

#### THE MAN IN THE MIDDLE

With injuries along the defensive line in 2010, NT **B.J. Raji** was called upon to step up his play and his snap count in his second year in the league, and he responded in a big way.

- ▶ Raji **led all NFL nose tackles** with 6.5 sacks in 2010, including four in the final five games. That included a career-high two-sack performance at New England in Week 15.
- ► Raji leads all NFL nose tackles in sacks since 2010:

Nose tackle	<u>Sacks</u>
1. B.J. Raji, GB	8.5
2. Kyle Williams, BUF	5.5
3. Jay Ratliff, DAL	4.5

- ▶ Raji rarely comes off the field for Green Bay, having taken nearly 90 percent of the defensive snaps through Week 7. He ranks No. 1 among nose tackles this season with two sacks.
- ►After playing in 14 games with one start as a rookie in 2009, Raji was the only Green Bay defensive lineman to open every game in 2010. His career-high 66 tackles (36 solo) led the line.
- ► A Pro Bowl alternate, Raji was named to *USA Today's* All-Joe Team, which honors unheralded players in the league.
- ► With an 18-yard interception return for a touchdown in the NFC Championship Game at Chicago, Raji became the first defensive lineman to post an INT for a score in franchise playoff history.
- ► According to STATS, Raji's 6.5 sacks in 2010 were the third most in a single season among NFL nose tackles since 1990:

Nose tackle	<u>Sacks</u>	
1. Jay Ratliff, DAL, 2008	7.5	
2. Ken Clarke, MIN, 1990	7.0	
3. B.J. Raji, GB, 2010	6.5	

# PACKERS AT CHARGERS - WEEK 9

## **OUT OF THE BREAK**

The opening drive of the second half can help set the tone for either side of the ball, and for the second straight season, the Packers have been one of the most productive teams in the league in that area.

► In seven games this season, the Packers have outscored their opponents 69-10 in the third quarter, a 59-point differential that ranks No. 2 in the league:

<u>Team</u>	Third-Quarter Scoring Differential
1. Detroit	+63 (79-16)
2. Green Bay	+59 (69-10)
3. New Orleans	+27 (57-30)
4. Seattle	+26 (36-10)
5. Buffalo	+25 (52-27)

- ► In 2010, Green Bay finished No. 2 in the NFL in third-quarter scoring differential at plus-74, outscoring its opponents 110-36. That trailed only San Diego, who posted a 76-point margin (107-31) in the third quarter.
- ► The Packers have been efficient on their opening drives in the second half, scoring three touchdowns in the first seven games:

<u>Team</u>	Points On First Poss. of 2nd Half
1. Carolina	28
2. Houston	24
<ol><li>New Orleans</li></ol>	23
4t. Green Bay	21
4t. Four teams	21

- ► Green Bay tied for No. 7 in the NFL in 2010 with 37 points on the opening possession of the second half, which topped the Packers' mark of 20 points in 2009 (No. 20 in the NFL).
- ►The high mark under Head Coach Mike McCarthy came in 2007, when Green Bay tied for No. 3 in the league with 50 points on opening second-half drives.
- ► Green Bay's defense has done its part as well coming out of halftime, allowing just three points in seven games this season:

<u>Team</u>	Points On First Poss. of 2nd Half
1t. Green Bay	3
1t. Seattle	3
3t. Cleveland	6
3t. Kansas City	6

- ▶ The Packers ranked No. 1 in the NFL in 2010 with just three points allowed on opening second-half drives. According to STATS LLC, that was the best mark posted by Green Bay since the statistic began to be recorded in 1995.
- ► Green Bay has forced two turnovers on opening second-half drives this season (one interception, one fumble recovery).
- ► The defense registered five takeaways (three INTs, two fumble recoveries) on the opening second-half drives in 2010, which was tied for No. 2 in the NFL behind only Atlanta (six).

## **MASTERFUL EFFORT**

P **Tim Masthay** registered one of the finest performances by a Green Bay punter in team history in Week 7 in the Packers' 33-27 win at Minnesota.

- ► Masthay only punted three times on the afternoon, but he registered career highs (min. three attempts) in gross average (59.3) and net average (55.3).
- ►His 59.3-yard gross average was the best by a Green Bay punter with three or more attempts since Don Chandler registered a 59.7-yard average on three punts vs. San Francisco on Oct. 10, 1965.
- ► Masthay's 55.3-yard net average was the best by a Packers punter with three or more attempts since the NFL began tracking net punting average in 1976.
- ►The net average registered by Masthay on Sunday was the third best by an NFL punter in a game (min. three attempts) since 1976, according to the Elias Sports Bureau:

Punter, Opponent	Net Avg.
1. Rohn Stark (IND), vs. HOU (9/13/92)	59.5
2. Sam Koch (BAL), at MIA (10/19/08)	55.7
3. Tim Masthay (GB), at MIN (10/23/11)	55.3

- ► Masthay has recorded a punt of 65 yards or more in each of the last two games. He is the first Green Bay punter to do so in back-toback games since Chandler did so in 1965.
- ► Over the last four games, Masthay has posted a 48.3-yard gross average and a 40.3-yard net average on 11 punts.
- ►In 2010, Masthay's first year in the league, he finished the season with a 37.64-yard net average, the best in team history (since 1976). It topped Jon Ryan's mark of 37.60 set in 2007.


#### **RACKING UP TACKLES**

LB **Desmond Bishop** moved into the starting lineup for the final 12 regular-season games and all four postseason contests in 2010, and has been one of the most productive members of Green Bay's defense ever since.

- ▶Through seven games, Bishop ranks No. 1 on the team with 84 tackles (69 solo), 31 more than the next-closest defender. He also is tied for the team lead with three sacks, which matches his career high set in 2010.
- ▶ Bishop has either led the team in tackles or tied for the team lead in every game this season.
- ▶Bishop has posted five double-digit tackle games this season, high-lighted by a career-high 20 stops (15 solo) vs. St. Louis in Week 5. That was the most by a Packer since LB A.J. Hawk registered 20 at Seattle (Nov. 27, 2006).
- ► Bishop has recorded a double-digit tackle total in 11 of the last 19 games.
- ► With his current average of 12 tackles per game, Bishop is **on pace for 192 tackles** this season. That would rank No. 2 in team history since the Packers began recording defensive statistics in 1975:

<u>Player</u>	<u>Tackles</u>
1. Nick Barnett, 2005	194
2. Mike Douglass, 1981	180
3. Rich Wingo, 1979	166

▶Bishop finished second on the team with a career-high 121 tackles (82 solo) in 2010. He led the linebackers with a career-best 10 passes defensed, the most by a Green Bay linebacker since John Anderson registered 15 in 1981.





Green Bay is off to just its third 4-0 start on the road in the last 49 seasons, with two of those coming under Head Coach **Mike McCarthy** (2007).

- ► The Packers have been able to stay above the .500 mark on the road during McCarthy's tenure, a notable achievement in the National Football League.
- ► Since 2006, McCarthy's first season as the head coach in Green Bay, only 12 of 32 NFL teams have regular-season road records above .500.

<u>Team</u>	W-L record	Pct.	
New England	31-13-0	.705	
N.Y. Giants	28-15-0	.651	
Indianapolis	28-17-0	.622	
Philadelphia	26-17-1	.602	
New Orleans	27-18-0	.600	
Green Bay	25-19-0	.568	
Dallas	25-19-0	.568	
Pittsburgh	24-20-0	.545	
San Diego	24-20-0	.545	
Chicago	22-21-0	.512	
N.Y. Jets	22-21-0	.512	
Tennessee	22-21-0	.512	

# **296 AND COUNTING**

Another packed house at Lambeau Field against the Rams in Week 5 brought the stadium's consecutive sellouts streak to 296 games (280 regular season, 16 playoffs).

- ► The Week 7 crowd in 2010 of 71,107 vs. Minnesota was the third-largest regular-season crowd in Lambeau Field history.
- ►The league's longest-tenured stadium, Lambeau Field is hosting its 55th season of football this year. A total of 566,362 fans made their way through the turnstiles in the eight home contests in 2010.
- ► Across American professional sports, only Boston's Fenway Park (1912) and Chicago's Wrigley Field (1914) have longer tenures.

#### THE LAMBEAU ADVANTAGE

The crown jewel of the National Football League, Lambeau Field has long been known as one of the tougher venues to play in, particularly during the harsh Wisconsin winter.

- ▶ Re-establishing home-field advantage after a 4-4 mark in 2008 was one of the goals of 2009, and with the Packers finishing 6-2 at home, they accomplished that goal. Green Bay followed that up with a 7-1 mark at Lambeau Field in 2010.
- ► Head Coach **Mike McCarthy** stated consistently upon his arrival in Green Bay that one of the team's goals would be to reclaim the mystique of playing at Lambeau Field. Mission accomplished. The team is 29-8 (.784) at home over the past 37 regular-season games, good for No. 1 in the NFC and No. 3 in the NFL over that span.
- ► Since Ron Wolf and Mike Holmgren began the revitalization of the franchise in 1992, Green Bay owns the best home record in the NFL. A look at the top regular-season home W-L records since the '92 season:

<u>Team</u> <b>Green Bay</b> Pittsburgh New England	W-L record 117-38-0 113-42-1 107-48-0	<u>Pct.</u> . <b>755</b> .728 .690
Denver Baltimore (since '96)	107-49-0	.686 .681

#### **HOME COOKING**

PACKERS AT CHARGERS - WEEK 9

The Packers' win over Dallas at Lambeau in November 2009 was the first step to a 7-1 finish and a playoff berth for Green Bay.

► Since that Week 10 victory over the Cowboys in '09, the Packers have been one of the best teams in the league at home. Green Bay's lone defeat since then came to Miami last season in Week 6 when the Packers fell to the Dolphins in overtime.

Team New England Green Bay Baltimore San Diego	W-L record 15-0-0 14-1-0 14-2-0 13-2-0	Pct. 1.000 . <b>933</b> .875
San Diego	13-2-0	.867

#### IN THE FREE-AGENCY ERA

Talk of unrestricted free agency in the early '90s led many to forecast tough times for the small-town Green Bay Packers.

- ► However, Green Bay has remained among the most successful teams since the advent of free agency in 1993. The Packers have won 10 or more games 10 times since '93 and captured seven division crowns.
- ► A look at the most successful teams in the free-agency era:

Team New England	W-L since '93 190-105-0	<u>Pct.</u> .644	Playoff berths
Pittsburgh	187-108-1	.633	12
Green Bay	186-109-0	.631	13
Indianapolis	174-122-0	.588	13
Denver	168-127-0	.569	8

# IN THE LEAGUE RANKINGS, 2011







GREEN BAY (Team)		SAN DIEGO (Team)	
			<u>NFL</u>
Turnover Margin (+8) 3	4	Turnover Margin (-5) 12	25T
Points Scored (32.9) 1	1	Points Scored (23.0)	15
Points Allowed (20.1) 4	9	Points Allowed (24.2) 10	16
Total Offense (423.3) 3	4	Total Offense (399.4) 2	6
Rushing (99.9)11	24	Rushing (116.0)8	13
Passing (323.4) 2	3	Passing (283.4) 2	6
Total Defense (391.0) 14	28	Total Defense (303.6) 6	6
vs. Rush (102.1)5	10	vs. Rush (117.7)9T	17T
vs. Pass (288.9)16	31	vs. Pass (185.9)4	4
Third-Down Offense (48.8%) 2	5	Third-Down Offense (52.6%) 1	2
Third-Down Defense (43.3%)11	22	Third-Down Defense (45.0%). 13	28
Red-Zone Offense (57.1%)3	8	Red-Zone Offense (42.9%)14	26
Red-Zone Defense (43.5%)7	7	Red-Zone Defense (36.4%)11	22
GREEN BAY (Individual)		SAN DIEGO (Individual)	
Category NFC	<u>NFL</u>	<u>Category</u> <u>AFC</u>	<u>NFL</u>
Rushing: Starks (374) 12	24	Rushing: Mathews (509)5	10
Passing: Rodgers (125.7)1	1	Passing: Rivers (80.7)9	19
Receptions: Jennings (42)4	7	Receptions: Mathews (30) 17T	36T
Rec. Yds.: Jennings (677) 4	6	Rec. Yds.: Jackson (472) 10	21
Sacks: Three players (3.0) 24T	38T	Sacks: Barnes/Phillips (3.0) 15T	38T
Interceptions: Woodson (5) 1	1T	Interceptions: Weddle (5) 1	1T

# SCHEDULE NOTES

2011 OPPO	NENTS	2011 Record	NFL Offense	Rank Defens
	at Atlanta Falcons	.(4-3)	17	19
	at Carolina Panthers	.(2-6)	5	17
	Chicago Bears	.(4-3)	16	23T
	Denver Broncos	.(2-5)	27	20
	Detroit Lions	.(6-2)	13	12
	at Kansas City Chiefs	.(4-3)	24	22
	Minnesota Vikings	.(2-6)	18	21
	New Orleans Saints	.(5-3)	2	15
	at New York Giants	.(5-2)	11	16
	Oakland Raiders	.(4-3)	12	25
	St. Louis Rams	.(1-6)	28	30
	at San Diego Chargers	.(4-3)	6	6
	at Tampa Bay Buccaneers.	.(4-3)	15	29

# A GLANCE AT THE SCHEDULE

The Green Bay Packers began the 2011 season at home against the New Orleans Saints. The matchup of the last two Super Bowl winners marked the first time in franchise history that the Packers opened their season on a Thursday night.

- ► The Packers went on the road in Week 2 to take on Carolina, the first of back-to-back road games for Green Bay. It was the second straight season that Green Bay played two contests away from Lambeau Field in the first three weeks.
- ► For the second straight season, the Packers visited Soldier Field in Week 3 to take on the Chicago Bears, a rematch of the 2010 NFC Championship Game.
- ► Green Bay faced another 2010 playoff foe in Week 5 when it traveled to Atlanta for a Sunday night contest against the Falcons on NBC. It was the Packers' third game against an NFC South opponent in the first five weeks
- ► The Packers will host Minnesota in Week 10 on ESPN's *Monday Night Football*. 2011 marks the 19th consecutive season the Packers have appeared on *MNF*, the NFC's longest streak (Denver, 20).
- ► For the third time in Head Coach **Mike McCarthy's** tenure, the Packers will travel to Detroit for a Thanksgiving Day matchup. Green Bay won the previous two Thanksgiving meetings (2007, 2009) under McCarthy.
- ▶ With the MNF game against Minnesota and the Thanksgiving game at Detroit, the Packers will have three games in an 11-day span. Green Bay has some recent experience with a stretch similar to that, having won three contests in 12 days in 2009 (Nov. 15-26).
- ▶ Both of the Packers' December road games will be played outdoors in potential cold-weather conditions with visits to the N.Y. Giants (Week 13) and the Kansas City Chiefs (Week 15).
- ► Green Bay finishes the regular season with back-to-back home contests for the second straight season. The only other time the Packers have finished with two home games in consecutive seasons was 1922-23.
- ► For just the second time in franchise annals, the Packers will play on Christmas. Green Bay will host Chicago in prime time on NBC. The only other Christmas game in Packers history also came against the Bears (2005) at Lambeau Field.
- ►The Packers will be the first NFL team to play on Thanksgiving, Christmas and New Year's Day in the same season, with all three games coming against divisional foes.
- Green Bay closes against an NFC North opponent for the fifth time in the past six seasons, this time against Detroit.
- ► By opening at home and ending the season with two games at Lambeau Field, the Packers play just five times in front of the home crowd in the 107 days in between Sept. 8 and Dec. 25.
- ► Thirteen games are slated for Sunday this season, with two Thursday night contests and one on Monday night. Only six games are scheduled for noon (CT) starts with five games currently slated for 3:15 p.m. (CT).



# 2011 HONOR ROLI



#### **WR Randall Cobb**

Pepsi NFL Rookie of the Week - Week 1 (vs. New Orleans)

#### K Mason Crosby

NFC Special Teams Player of the Week - Week 5 (at Atlanta)

NFC Special Teams Player of the Week - Week 7 (at Minnesota)

#### QB Aaron Rodgers

NFC Offensive Player of the Week - Week 1 (vs. New Orleans)

NFC Offensive Player of the Month - September

NFC Offensive Player of the Week - Week 4 (vs. Denver)

FedEx Air NFL Player of the Week - Week 4 (vs. Denver) FedEx Air NFL Player of the Week - Week 5 (at Atlanta)

FedEx Air NFL Player of the Week - Week 6 (vs. St. Louis)

FedEx Air NFL Player of the Week - Week 7 (at Minnesota)

# **STREAKS & MILESTONES**

#### **76 CHAD CLIFTON**

- ► Has played in 164 career games, including 159 starts. Is one of only 15 players and four offensive linemen in team history to play 160 career games in a Green Bay uniform. Now trails only Forrest Gregg (187) for most games played by an offensive lineman in franchise history.
- ► Has started 127 of the last 135 games since returning from a serious pelvic injury that ended his 2002 season.

#### **2 MASON CROSBY**

- ► His 509 career points (2006-2010) ranked No. 2 in NFL history for the most points scored by a player in his first four seasons, trailing only New England K Stephen Gostkowski (513, 2006-09).
- ► Holds the NFL record for most points scored by a player in his first three seasons (397), breaking the mark held by Gostkowski (388, 2006-08).
- ► Set a franchise record with a 58-yard field goal in Week 7 at Minnesota, eclipsing the mark of 56 yards he held (Week 1 at Philadelphia, 2010; Week 5 at Atlanta, 2011).
- ► For his career, has hit 79-of-87 field goals (90.8 percent) from 39 yards and closer.
- ► Has hit 27-of-38 field goals (71.1 percent) from 40-49 yards.
- ► Has hit 11-of-22 field goals (50.0 percent) from 50-plus yards.
- ► Ranks No. 5 in team annals with 577 career points, having surpassed Jim Taylor (546) at Atlanta in Week 5.
- ► Has made 21 straight field goals, the longest streak in franchise history as he eclipsed Chris Jacke's mark of 17 (1993) in Week 7 at Minnesota.

#### **80 DONALD DRIVER**

- ► Has 9,722 career receiving yards, which ranks No. 1 on the franchise's all-time list. Surpassed James Lofton (9.656) at Carolina in Week 2.
- ► Surpassed Sterling Sharpe (595) in 2009 to become the franchise's alltime leader in receptions. Driver now has 711 career catches.
- ► Had a reception in 133 consecutive games, besting the franchise's previous long streak of Sharpe's 103 (1988-94), before not catching a pass in Week 7 last season against Minnesota.
- ► In 2010, had 50-plus receptions for the ninth time, extending his franchise record. Lofton and Sharpe each had seven seasons with 50-plus catches.
- ►Is the all-time leading receiver at Lambeau Field, with 4,687 career receiving yards at the stadium.
- ► Also is Lambeau Field's all-time leader in receptions with 343.
- ► Topped the 1,000-yard receiving mark for a seventh overall season and sixth consecutive in 2009, extending his own team record in each category.
- ► Ranks No. 2 in team annals with 24 TD catches at Lambeau Field, trailing only WR Antonio Freeman (36) in the stadium's history.
- ► Has 22 career 100-yard receiving games, No. 4 in team history. Needs two more games to equal No. 3 Don Hutson (24) on the all-time list.
- ► With 55 career TD receptions, joins Hutson (99), Sharpe (65), Freeman (57) and Max McGee (50) as the only Packers with 50 career TD catches.
- ► Ranks No. 2 all-time in yards from scrimmage with 9,939, moving past James Lofton (9,901) in Week 4 vs. Denver.

#### **50 A.J. HAWK**

- ► Has played in all 87 games in his career, including 84 starts, and has posted 26 double-digit tackle games.
- ▶ Posted a career-high three interceptions in 2010, a total that also was tied for No. 1 among NFL LBs.
- ►In 2009, was one of only 10 NFL linebackers to record at least 85 tackles, two interceptions and a sack.
- ► Has led the team in tackles three times during his career (2006, 2008, 2010).

#### **85 GREG JENNINGS**

- ► With 12 TD receptions in 2010, joined Sterling Sharpe, Antonio Freeman and Billy Howton as the only Packers to post 12-plus TD catches in two seasons
- ▶ By eclipsing the 1,000-yard receiving mark last season, became the fifth player in team history to post three straight 1,000-yard receiving seasons, joining Lofton, Sharpe, Freeman and Driver.
- ► His four career catches of 80-plus yards are a franchise record.
- ► His 30 catches of 40-plus yards since 2007 lead all NFL players.
- ► Had 147 receiving yards in Week 7 at Minnesota for his 22nd career 100yard game, which moved him into a tie for the No. 4 spot in franchise history with Donald Driver.
- ►In Week 16 last season against the Giants, surpassed 5,000 career receiving yards in his 74th career game, making him the fourth fastest to 5,000 yards receiving in team annals.
- ►Ranks No. 8 in team history with 5,899 career receiving yards.
- ► Ranks No. 7 in franchise annals with 364 career catches. Surpassed Ahman Green (350) at Atlanta in Week 5.
- ► Is No. 7 in team history with 45 TD catches. Surpassed Billy Howton (43) at Atlanta in Week 5.

# **52 CLAY MATTHEWS**

- ►His 17 sacks in his first 20 games were the most by an NFL player to start his career, eclipsing the mark of 16.5 set by Leslie O'Neal (1986, 1988) and John Abraham (2000-01).
- ▶ Is the first NFL player since sacks became an official stat in 1982 to post a double-digit sack total and a defensive TD in each of his first two seasons in the league.
- ▶ First player in franchise annals to post 10-plus sacks in each of his first two years in the NFL.
- ► Ranks No. 13 in team history with 24.5 career sacks. Needs a half-sack to surpass No. 12 Sean Jones (24.5) and 1.5 sacks to surpass No. 11 Robert Brown (25.5).
- ► Became first player in team history since sacks became an official league statistic in 1982 to post back-to-back

three-sack games (Weeks 1-2, 2010).

- ► Is tied for No. 6 in the NFL with 26.5 sacks since 2009.
- ► Set franchise rookie record with 10 sacks in 2009.



Two years after he co-founded the Packers with Curly Lambeau, George Calhoun began writing a piece called The Dope Sheet, which served as the official press release and game program from 1921-24.

# STREAKS & MILESTONES

# **12 AARON RODGERS**

- ▶ Ranks No. 1 in NFL history with a 101.9 career passer rating.
- ► With a 101.2 rating last season, became the first quarterback in team history to post back-to-back 100-plus passer rating seasons.
- ▶ Became the first player in NFL history to post 4,000 yards passing in each of his first two seasons as a starter (2008-09).
- ► Surpassed the 10,000-yard mark for his career in 2010 at Washington in Week 5, becoming just the sixth QB in franchise history to top that mark.
- ▶Threw 70 TD passes in his first 40 career starts, a franchise record.
- ► Finished the '09 season with 4,434 passing yards, No. 2 on the franchise's single-season list behind Lynn Dickey (4,458, 1983).
- ►His passer rating of 103.2 in 2009 was the second-best single-season mark in franchise history, behind Bart Starr's 105.0 in 1966 (min. 200 attempts).
- ►In 2009, became first QB in NFL history to throw 30 or more TDs, seven or fewer INTs, and rush for five TDs in the same season.
- ► Joined Steve Young (San Francisco, 1998) as the only quarterbacks in NFL history to throw for 4,000 yards and 30 TDs and rush for 300 yards and five TDs in the same season.
- ►Has 20 career 300-yard games, 19 three-TD games and 30 zero-INT games.
- ▶Is the only QB in team history with two 400-yard passing games.
- ►In 54 career starts, has eclipsed a 100.0-plus passer rating 32 times. Set an NFL record for quarterbacks whose careers started since 1970 with 28 games with a 100-plus passer rating in his first 50 starts.
- ► His 155.4 passer rating at Cleveland in Week 7 in 2009 was the franchise's highest single-game total (min. 20 attempts), besting Brett Favre's 154.9 rating set in Oakland on Dec. 22, 2003.
- ► Has registered a passer rating over 110.0 in four consecutive games three times in his career (Weeks 3-7, 2009; Week 9, Weeks 11-13, 2010; Weeks 1-7, 2011), one of only two quarterbacks in franchise history (Bart Starr, 1966) to accomplish the feat in a single season.
- ► Is the only NFL QB since the 1970 merger to post four straight 110-plus rating games in three straight seasons. Is the only Packers QB to record seven straight 110-plus passer rating games in a single season.
- ► Is one of four QBs in Packers history to surpass the 4,000-yard mark in a season, joining Lynn Dickey (1), Brett Favre (5) and Don Majkowski (1).
- ► Has posted four or more rushing TDs each of the past three seasons (2008-10), becoming only the second Packers QB to accomplish that feat (Tobin Rote, 1954-56), and has eclipsed 300 rushing yards in backto-back seasons, the first since Rote in 1954-56.
- ▶His four-TD, zero-INT game vs. the N.Y. Giants last season in Week 16 was the 10th game in which he had three-or-more touchdown passes and no interceptions. That was an NFL record for the most games of that type by a quarterback within three seasons of his first NFL start, topping Kurt Warner's mark of nine from 1999-2001.
- ► With 15 career rushing TDs, is tied for No. 2 in team history (with Bart : Starr) among QBs behind only Tobin Rote (29).

#### **38 TRAMON WILLIAMS**

- ▶Led the team with a career-high 23 passes defensed in 2010.
- Starting with his first career interception in the 2007 regular-season finale, has 16 interceptions in the last 50 games.
- ▶Posted a career-high six interceptions in 2010, topping his previous career best of five in 2008.
- ► Is the only non-drafted free agent in the NFL to post four or more interceptions each of the past three seasons (2008-10).

# **21 CHARLES WOODSON**

- ►His 10 defensive touchdowns with Green Bay (nine interceptions, one fumble recovery) are a team record.
- ► With nine interception returns for scores, ranks No. 1 on Green Bay's all-time list, eclipsing the previous mark set by Herb Adderley (seven, 1961-69).
- ► For his career, has 11 INT-return TDs, which ranks tied for No. 2 in NFL history with Darren Sharper behind only Rod Woodson (12).
- ► Ranks No. 2 in the league with 458 INT return yards since 2008, trailing only Baltimore S Ed Reed (583).
- ►His five forced fumbles in 2010 were a career high and the most by a Packer since LB/DE Keith McKenzie posted five in 1999.
- ▶In 2009, established career highs in interceptions (9, tied league lead), and interception returns for TDs (3, tied league lead and team record), and matched a then career high with four forced fumbles.
- ► Has 52 career interceptions, 35 in 85 games since coming to Green Bay in 2006. Woodson had 17 interceptions in 106 games with Oakland.
- ►Woodson's 23 interceptions since 2008 rank No. 1 in the NFL.
- ▶ Became the fourth player in NFL history since sacks became an official statistic in 1982 to record at least nine interceptions and two sacks in a single season. Is the only player in NFL history to post at least seven interceptions and two sacks in back-to-back seasons.
- ►In 2009, became the first NFC player to win the conference's Defensive Player of the Month award multiple times in one season (Sept., Nov., Dec.).
- ►With nine interceptions in 2009, became only the second player in franchise history to post at least seven interceptions in three different seasons (Bobby Dillon, 1953-57).
- ► With two interceptions against Carolina in Week 2, recorded the sixth multi-interception game of his career. Five of those games have come with Green Bay.
- ▶ Became the first NFL player since sacks became an official statistic in 1982 to record two interceptions, an interception for a touchdown, a sack and a fumble recovery in the same game when he posted all of those statistics at Detroit on Thanksgiving in 2009.

# **PRONUNCIATION GUIDE**

# PLAYERSBryan Bulaga.buh-LAH-gahRobert Francoisfran-swahBrett GoodeGEWDJohn KuhnKOONTim MasthayMAS-tayRyan Pickett.PICK-ettAndrew QuarlessQUAR-lissB.J. RajiRAH-jeeDerek Sherrodsher-RODJosh SittonSITT-en

Vic So'oto	so-OH-toe
Tramon Williams	truh-MAHN

# **COACHES**

James Campen	 	 KAMP-en
Tom Clements	 	 KLEMM-ints
Jerry Fontenot	 	 FON-tin-oh
Ben McAdoo .	 	 . MACK-ah-doo
Shawn Slocum	 	 . SLOW-kumm
Mike Trgovac .	 	 TER-guh-vac



# PACKERS STARTERS - OFFENSE

# WR Greg Jennings, 5-11, 198, 6th Year, Western Michigan

- ► Ranks No. 6 in the NFL with 677 receiving yards and No. 7 in the league with 42 catches this season.
- ► Leads the NFL with 30 catches of 40-plus yards since 2007 and leads the league with 57 receptions of 25-plus yards over that span.
- ▶ One of just five receivers in team history to post three consecutive 1,000-yard seasons and one of only four to catch 12 touchdown passes in two different years.
- ► Ranks in the top 10 in franchise history in receiving yards (8th, 5,899), receptions (7th, 364) and touchdown catches (7th, 45).

#### LT Marshall Newhouse, 6-4, 319, 2nd Year, Texas Christian

- ► Has started each of the last four games, opening at RT in place of an injured Bryan Bulaga in Weeks 4-5 and at LT in place of an injured Chad Clifton in Weeks 6-7.
- ► Was a gameday inactive (healthy scratch) for the first 14 contests as a rookie in 2010 before sustaining a back injury that sent him to injured reserve.
- ► Was a three-year starter at LT at Texas Christian and earned first-team All-Mountain West honors as a senior.
- ► Part of a Horned Frogs offense that ranked in the top 10 nationally in scoring (38.3), total offense (456.7 yards per game), and rushing (239.5 yards per game) in 2009.

#### LG T.J. Lang, 6-4, 318, Third Year, Eastern Michigan

- ► Has started all seven games at LG this season, a career high.
- Served as reserve at tackle and guard in his second season while also seeing limited action on defense as an emergency lineman in shortyardage situations.
- ▶ Played three different positions up front during his rookie campaign, starting games at both tackle spots and becoming the first Packers rookie to start consecutive games at left tackle since Chad Clifton in 2000.
- ▶ Began his college career as a defensive lineman, but converted to the offensive line as a sophomore and started 36 straight games (10 at RT, 26 at LT) over his final three years.

#### C Scott Wells, 6-2, 300, 8th Year, Tennessee

- ► Started all 16 contests for the second time in his career and earned All-NFC recognition from *Pro Football Weekly* in 2010.
- ► Has played in 102 games with 91 starts during his seven-plus seasons in Green Bay, with 79 starts at center the past five-plus seasons.
- ▶ Part of an offense that ranked No. 9 in the league in total yards last season, the fifth straight year the offense has ranked in the top 10.
- ► A key blocker in Ryan Grant's back-to-back 1,200-yard rushing seasons in 2008-09, helping Grant become only the third running back in team history to accomplish that feat.

## RG Josh Sitton, 6-3, 318, 4th Year, Central Florida

- ► Was named 2010 Offensive Lineman of the Year by the NFL Alumni Association and was selected as a Pro Bowl alternate.
- ► Is the only Packer on either side of the ball to not miss a snap from 2009-10. Has started 39 straight regular-season games.
- ► According to STATS LLC, did not allow a sack in 2010 and has been flagged for holding only three times since 2010.
- ► Known best for his run blocking, was a key cog in Ryan Grant's careerbest 1,253-yard season in 2009, the sixth-best single-season rushing total in franchise annals.

#### RT Bryan Bulaga, 6-5, 314, 2nd Year, Iowa

- ► Has started five games at RT this season, missing Weeks 4-5 due to a knee injury.
- ► Started the final 12 games of 2010 and the entire postseason at right tackle after taking over for veteran Mark Tauscher (shoulder), the most regular-season starts by a Packers rookie tackle since Tauscher's 14 in 2000.
- ▶ Named to the *Pro Football Weekly*/PFWA all-rookie team.
- ▶ Capped his impressive rookie season by becoming the youngest player, according to STATS LLC, to ever start in the Super Bowl (21 years, 322 days) and turned in a commendable performance against Pittsburgh pass rusher LaMarr Woodley.

# TE Jermichael Finley, 6-5, 247, 4th Year, Texas

- ▶ Is tied for No. 4 in the NFL among tight ends four TD catches this season. Ranks No. 2 on the team with 25 receptions.
- ► In 2010, led the team in receiving yards (301) and per-catch average (14.3) through four games before going down for the season with a knee injury on the second offensive snap at Washington in Week 5.
- ► In breakout 2009 campaign, posted second-most catches in a single season by a Green Bay tight end (55) and fifth-most yards (676), despite missing three games with a knee injury.
- ► Finished '09 with Green Bay playoff-record 159 receiving yards in NFC Wild Card loss at Arizona, the second-most productive game by a tight end in NFL postseason history behind San Diego's Kellen Winslow (166 yards, Jan. 2, 1982, vs. Miami).

#### WR Donald Driver, 6-0, 194, 13th Year, Alcorn State

- ► Ranks first on the franchise's all-time list for receptions (711) and receiving yards (9,722).
- ► Has caught 50 or more passes in a season a franchise-best nine times, topping Lofton and Sterling Sharpe (seven each).
- ► Extended two team records in 2009 with his seventh 1,000-yard season and sixth straight. Indianapolis' Reggie Wayne was the only other player in the league to have a 1,000-yard season each of those six years (2004-09).
- ► Was credited with his fourth career Pro Bowl selection in 2010 since he would have been named to the all-star squad as an injury replacement for DeSean Jackson had the Packers not been preparing for Super Bowl XLV.

#### QB Aaron Rodgers, 6-2, 225, 7th Year, California

- ▶ Leads the NFL this season in passer rating (125.7), completion percentage (71.5), TD passes (20), yards per attempt (9.92), and ranks No. 2 in passing yards per game (338.9).
- ► His career passer rating of 101.9 ranks No. 1 in NFL history (min. 1,500 attempts).
- ▶ In 54 regular-season starts, has posted 20 games with 300-plus passing yards, 30 without an interception and 32 with a 100-plus passer rating.
- ► Posted 12,394 passing yards from 2008-10, which ranked No. 2 in league history behind only Kurt Warner (12,612, 1999-2001) for the most passing yards by a QB in his first three seasons as a starter.
- ▶ Became the first quarterback in NFL history to throw for more than 4,000 yards in each of his first two seasons (2008-09) as a starter.

#### RB Ryan Grant, 6-1, 222, 5th Year, Notre Dame

- ► Ranks No. 2 on the team with 229 yards on 57 carries (4.0 avg.), having been sidelined with a kidney injury in Week 4. Is returning from a season-ending ankle injury suffered in the 2010 season opener at Philadelphia, which ended a streak of 48 consecutive games played (51 including playoffs).
- ▶ Topped 1,200 rushing yards in both 2008 and 2009, only the third back in team history to do so in consecutive years (Ahman Green, 2001-03; Jim Taylor, 1961-62) and one of only four backs in the NFL to do so those years (Adrian Peterson, Thomas Jones, Chris Johnson).
- ➤ Surpassed 3,000 yards rushing in just 41 games with the Packers, the third fastest to do so in team history (Green, 37; John Brockington, 40), despite only rushing six times for 27 yards in his first five games with Green Bay.

#### FB John Kuhn, 6-0, 250, 6th Year, Shippensburg

- ► Has played in 69 of 71 games (75 of 77 including playoffs) during his four-plus seasons in Green Bay.
- ► Set or matched his career high in every offensive category in 2010.
- ▶ Only player on the team to have a rushing and receiving touchdown each of the past four seasons, and is the first Packer to achieve that feat since RB Ahman Green (2001-04).
- ► Has converted 12-of-14 opportunities (85.7 percent) on third-and-1 or fourth-and-1 since 2010.

# **PACKERS STARTERS - DEFENSE**

#### LDE Ryan Pickett, 6-2, 340, 11th Year, Ohio State

- ► Has played in 155 of a possible 167 regular-season games during his career, missing just seven contests due to injury.
- ► Tied for the lead on the defensive line with 25 tackles (11 solo).
- ▶ Unselfishly made the transition to left defensive end after serving as the starting nose tackle in 2009, the first year of defensive coordinator Dom Capers' 3-4 scheme. Played in 14 games with 12 starts last season, finishing with 53 tackles (27 solo), a sack, a fumble recovery and a pass defensed.
- ► Key component of Packers' No. 1-ranked rushing defense in 2009 (franchise-record 83.3 yards allowed per game), the first time in team history that Green Bay led the league in that category.

#### NT B.J. Raji, 6-2, 337, 3rd Year, Boston College

- ▶ Led all NFL nose tackles with 6½ sacks in 2010, the third most recorded by a nose tackle since 1990 (according to STATS LLC).
- ► Was the only Green Bay defensive lineman to open every game in 2010, with his career-high 66 tackles (36 solo) pacing the line. Has started 23 straight regular-season games.
- ► Selected as a Pro Bowl alternate in 2010 and was named to USA Today's All-Joe Team, which honors unheralded players in the league.
- ► Added 12 tackles, a sack, two passes defensed and an interception in the postseason, highlighted by an 18-yard INT return for a score at Chicago in the NFC Championship Game that put Green Bay up 21-7 in the eventual 21-14 victory.

# RDE Jarius Wynn, 6-3, 285, 3rd Year, Georgia

- ► Is tied for the team lead with a career-high three sacks this season, including a career-best two at Chicago in Week 3. Ranks No. 3 among Green Bay defensive linemen with 18 tackles (12 solo) on the season.
- Saw action primarily as a down lineman in nickel in his first two seasons, but has stepped into a more significant role due to the injury of second-year DE Mike Neal.
- ► Was waived by the team in the final roster cutdown in 2010, but was re-signed by the club heading into Week 2 after DE Justin Harrell was lost for the season due to a knee injury.

#### LOLB Clay Matthews, 6-3, 255, 3rd Year, Southen California

- ▶ Became the first Packer since RB John Brockington (1971-72) to earn Pro Bowl recognition in each of his first two seasons in the NFL.
- Named first-team All-Pro by The Associated Press in 2010, the first Green Bay LB to earn that honor since Tim Harris in 1989. Finished second to Pittsburgh safety Troy Polamalu in the AP's Defensive Player of the Year voting.
- ► Is the only Packer (since 1982) to record a double-digit sack total in each of his first two seasons in the league.
- ► Was named NFL Defensive MVP by *Pro Football Weekly*, and also earned NFL Defensive Player of the Year recognition from *Sporting News* and NFC Defensive Player of the Year honors from the Committee of 101 in 2010.

## BLB A.J. Hawk, 6-1, 247, 6th Year, Ohio State

- Has either led the team or finished second in tackles in each of his five seasons.
- ► Hasn't missed a game in his career, playing in all 87 contests with 84 starts. The only two non-starts came in both Minnesota games in '09 and the season opener in 2010 at Philadelphia when Packers opened in nickel defense.
- ► Tied for No. 1 among NFL linebackers in 2010 with a career-high three interceptions, and is tied for No. 1 with five interceptions over the past two seasons. Earned first career Pro Bowl selection in 2010.
- ► Has posted 670 tackles (474 solo), 10½ sacks, eight interceptions, 32 passes defensed, two forced fumbles and four fumble recoveries during his career.

#### MLB Desmond Bishop, 6-2, 238, 5th Year, California

► Leads the team with 84 tackles (69 solo) and is tied for the team lead with three sacks, which already matches his career high. Posted a career-high 20 tackles (15 solo) vs. St. Louis in Week 6, the most by a Packer since Hawk registered 20 at Seattle (Nov. 27, 2006).

- ► Has posted a double-digit tackle total in 11 of his last 19 starts.
- ➤ Started the final 12 games of the season in 2010 and finished second on the team with 121 tackles (82 solo), three sacks and an interception, all career highs.
- ► Led the linebackers with a career-high 10 passes defensed in 2010, the most by a Green Bay LB since John Anderson registered 15 in 1981.

# ROLB Erik Walden, 6-2, 250, 4th Year, Middle Tennessee St.

- ls No. 3 among Packers linebackers with 35 tackles (19 solo) on the season.
- ► Signed by the Packers as a free agent on Oct. 27, 2010, went on to appear in nine games with two starts along with another three starts in the postseason.
- ► Earned NFC Defensive Player of the Week honors for his Week 17 performance vs. Chicago when he recorded a career-high three sacks and a career-best 16 tackles.
- Originally a sixth-round draft choice by the Dallas Cowboys in 2008, he played in a total of 28 games for Kansas City and Miami from 2008-10.

#### LCB Charles Woodson, 6-1, 202, 14th Year, Michigan

- ► Is tied for the NFL lead with five interceptions this season and ranks No. 1 in the NFL with 23 interceptions since 2008.
- ► In 2010, earned third straight and seventh career Pro Bowl bid, won first Super Bowl in his 13 seasons in the NFL.
- ► Is fied for No. 2 in NFL history (with Darren Sharper) with 11 INT returns for TDs, trailing only Rod Woodson (12).
- ▶ Named NFL Defensive Player of the Year by *The Associated Press* in 2009, becoming only the second Packer to win the award (DE Reggie White, 1998) and the oldest defensive back to earn the honor.
- ► In '09, posted a career-high nine interceptions, and earned NFC Defensive Player of the Month honors three times. Became first defensive player in the NFL to win a monthly award three times in the same season.

# RCB Tramon Williams, 5-11, 191, 5th Year, Louisiana Tech


- ▶ Is No. 2 on the team this season with nine passes defensed.
- ► Ranked No. 1 in the NFL with a combined nine interceptions (six in regular season, three in postseason) in 2010.
- ▶ Posted career highs in tackles (63), interceptions (six) and passes defensed (23) on his way to being selected to the Pro Bowl in 2010 as an injury replacement.
- ► With three interceptions during the 2010 playoffs, tied Joe Laws (1944) and Craig Newsome (1996) for the franchise single-postseason record.

# SS Charlie Peprah, 5-11, 203, 6th Year, Alabama

- ► Has posted four interceptions over the past 11 regular-season games. Ranks No. 4 on the team this season with 35 tackles (30 solo).
- ► Stepped into the starting SS spot in 2010 following rookie Morgan Burnett's season-ending knee injury in Week 4 and posted career highs in every major statistical category.
- ► Appeared in 14 games with 11 starts last season and registered 64 tackles (50 solo), two interceptions and seven passes defensed.
- ▶ Played in 37 games for the Packers from 2006-08, primarily on special teams and returned to Green Bay in 2010 after spending the second half of the 2009 season with Atlanta.

#### FS Morgan Burnett, 6-1, 209, 2nd Year, Georgia Tech

- ► Is tied for No. 3 in the NFL among safeties with three INTs. Became the first Packer to post four interceptions in his first seven games since S Chuck Cecil (1988).
- ► Ranks No. 2 on the team with 53 tackles (38 solo) and is the only player on the team to record a sack, an interception, a fumble recovery and a forced fumble this season.
- ►In 2010, became only the second Packers rookie to open the season as a starter at safety since Cecil in 1988, joining teammate and three-time Pro Bowl selection Nick Collins (2005).
- Started the first four games of the season at SS before sustaining a season-ending knee injury vs. Detroit in Week 4.
- ► In just three seasons at Georgia Tech, intercepted 14 passes, two shy of the school's career record.



			N I		
U	П	ᆮ	N	2	ᆮ

WR:	85	Greg Jennings	89	James Jones	<u>18</u>	Randall Cobb
LT:	74	Marshall Newhouse	<u>78</u>	Derek Sherrod	76	Chad Clifton
LG:	70	T.J. Lang	62	Evan Dietrich-Smith		
C:	63	Scott Wells	62	Evan Dietrich-Smith		
RG:	71	Josh Sitton	<u>73</u>	Ray Dominguez		
RT:	75	Bryan Bulaga	<u>78</u>	Derek Sherrod		
TE:	88	Jermichael Finley	81	Andrew Quarless	83	Tom Crabtree
			<u>84</u>	D.J. Williams	<u>82</u>	Ryan Taylor
WR:	80	Donald Driver	87	Jordy Nelson		
QB:	12	Aaron Rodgers	10	Matt Flynn		
RB:	25	Ryan Grant	44	James Starks	<u>33</u>	Brandon Saine
FB:	30	John Kuhn				
				<u>DEFENSE</u>		
LDE:	79	Ryan Pickett	98	C.J. Wilson		
NT:	90	B.J. Raji	95	Howard Green		
RDE:	94	Jarius Wynn	96	Mike Neal		
LOLB:	52	Clay Matthews	59	Brad Jones	<u>97</u>	Vic So'oto
BLB:	50	A.J. Hawk	49	Robert Francois		
MLB:	55	Desmond Bishop	<u>51</u>	D.J. Smith		
ROLB:	93	Erik Walden	58	Frank Zombo	<u>57</u>	Jamari Lattimore
LCB:	21	Charles Woodson	24	Jarrett Bush	22	Pat Lee
RCB:	38	Tramon Williams	37	Sam Shields	<u>31</u>	Davon House
SS:	26	Charlie Peprah	<u>43</u>	M.D. Jennings		
FS:	42	Morgan Burnett	<u>43</u>	M.D. Jennings		
			CI	DECIAL TEAMS		
				PECIAL TEAMS		
K:	2	Mason Crosby	8	Tim Masthay		
P:	8	Tim Masthay	2	Mason Crosby		
H:	8	Tim Masthay	<u>18</u>	Randall Cobb		
PR:	<u>18</u>	Randall Cobb	87	Jordy Nelson	38	Tramon Williams
KR:	<u>18</u>	Randall Cobb	87	Jordy Nelson	22	Pat Lee
PC:	61	Brett Goode	62	Evan Dietrich-Smith		
KC:	61	Brett Goode	62	Evan Dietrich-Smith		

## Rookies and first-year players are underlined ##

# **COACH LOCATIONS**

- ► Coaches' Box: Dom Capers (defensive coordinator), Joel Hilgenberg (offensive quality control), Scott McCurley (defensive quality control), Joe Philbin (offensive coordinator), John Rushing (asst. wide receivers/special teams) and Joe Whitt Jr. (secondary cornerbacks).
- ▶ Sideline: Edgar Bennett (wide receivers), James Campen (offensive line), Tom Clements (quarterbacks), Mike Eayrs (research and development), Jerry Fontenot (running backs), Kevin Greene (outside linebackers), Ben McAdoo (tight ends), Chad Morton (special teams assistant), Winston Moss (inside linebackers/asst. head coach), Darren Perry (secondary safeties), Shawn Slocum (special teams coordinator) and Mike Trgovac (defensive line).

# THE DOPE SHEET (YATA

# HOW THE PACKERS WERE BUILT

1999   8-8-0	Year	Record	Draft (32)	Trades (1)	Free Agents (17)
12-4-0     12-4-0	1999	8-8-0	WR Donald Driver D7b		
12-4-0     12-4-0	2000	9-7-0	T Chad Clifton D2		
2003   10-6-0     2004   10-6-0     C   Scott Wells D7 (FA-04)     2005   4-12-0   OB Aaron Rodgers D1     DE Ryan Pickett (UFA)   WR Greg Jennings D2b   CB Tramon Williams   CB Charles Woodson (UFA)   CB Charles Woodson (UFA)	2001	12-4-0			
2004   10-6-0   C   Scott   Wells DT   (FA-04)	2002	12-4-0			
2005	2003	10-6-0			
2006         8-8-0         LB A.J. Hawk D1 WR Greg Jennings D2b         DE Ryan Pickett (UFA) CB Tramon Williams CB Charles Woodson (UFA)           2007         13-3-0         WR James Jones D3a LB Desmond Bishop D6b K Mason Crosby D6c         RB Ryan Grant (NYG)         LS Brett Goode           2008         6-10-0         WR Jordy Nelson D2a CB Pat Lee D2c TE Jermichael Finley D3 G Josh Sitton D4b OB Matt Flynn D7a         LS Brett Goode           2009         11-5-0         NT B.J. Raji D1a LB Clay Matthews D1b G T.J. Lang D4 DE Jarius Wynn D6a (FA-10) LB Brad Jones D7         LB Robert Francois           2010         TB Tynn Bulaga D1 DE Mike Neal D2 S Morgan Burnett D3 TE Andrew Quarless D5a T Marshall Newhouse D5b RB James Starks D6 DE C.J. Wilson D7         TE Tom Crabtree C/G Evan Dietrich-Smith S Charlie Peprah T Marshall Newhouse D5b RB James Starks D6 DE C.J. Wilson D7         DE Frank Zombo           2011         7-0-0         TG Derek Sherrod D1 WR Randall Cobb D2 GB Davon House D4 TE D.J. Williams D5 LB D.J. Smith D6b         S M.D. Jennings B B Brandon Saine LB Vic So'oto	2004	10-6-0	C Scott Wells D7 (FA-04)		
WR Greg Jennings D2b	2005	4-12-0	QB Aaron Rodgers D1		
13-3-0	2006	8-8-0	LB A.J. Hawk D1		DE Ryan Pickett (UFA)
13-3-0   WR James Jones D3a   RB Ryan Grant (NYG)			WR Greg Jennings D2b		CB Tramon Williams
LB Desmond Bishop D6b K Mason Crosby D6c  2008					CB Charles Woodson (UFA)
K Mason Crosby D6c	2007	13-3-0	WR James Jones D3a	RB Ryan Grant (NYG)	
2008   6-10-0   WR Jordy Nelson D2a   LS Brett Goode			LB Desmond Bishop D6b		
CB Pat Lee D2c TE Jermichael Finley D3 G Josh Sitton D4b QB Matt Flynn D7a  2009 11-5-0 NT B.J. Raji D1a LB Clay Matthews D1b G T.J. Lang D4 DE Jarius Wynn D6a (FA-10) LB Brad Jones D7  2010 10-6-0 T Bryan Bulaga D1 DE Mike Neal D2 S Morgan Burnett D3 TE Andrew Quarless D5a T Marshall Newhouse D5b RB James Starks D6 DE C.J. Wilson D7  2011 7-0-0 T/G Derek Sherrod D1 WR Randall Cobb D2 CB Davon House D4 TE D.J. Williams D5 RB Brandon Saine LB DJ. Smith D6b LB Vic So'oto			K Mason Crosby D6c		
TE Jermichael Finley D3	2008	6-10-0	WR Jordy Nelson D2a		LS Brett Goode
G Josh Sitton D4b QB Matt Flynn D7a  2009 11-5-0 NT B.J. Raji D1a LB Clay Matthews D1b G T.J. Lang D4 DE Jarius Wynn D6a (FA-10) LB Brad Jones D7  2010 10-6-0 T Bryan Bulaga D1 TE Tom Crabtree DE Mike Neal D2 S Morgan Burnett D3 TE Andrew Quarless D5a T Marshall Newhouse D5b RB James Starks D6 DE C.J. Wilson D7 LB Frank Zombo  2011 7-0-0 T/G Derek Sherrod D1 WR Randall Cobb D2 CB Davon House D4 TE D.J. Williams D5 LB D.J. Smith D6b LB Vic So'oto			CB Pat Lee D2c		
DB Matt Flynn D7a			TE Jermichael Finley D3		
2009 11-5-0 NT B.J. Raji D1a LB Clay Matthews D1b G T.J. Lang D4 DE Jarius Wynn D6a (FA-10) LB Brad Jones D7  2010 10-6-0 T Bryan Bulaga D1 DE Mike Neal D2 S Morgan Burnett D3 TE Andrew Quarless D5a T Marshall Newhouse D5b RB James Starks D6 DE C.J. Wilson D7  2011 7-0-0 T/G Derek Sherrod D1 WR Randall Cobb D2 CB Davon House D4 TE D.J. Williams D5 LB D.J. Smith D6b LB Vic So'oto			G Josh Sitton D4b		
LB Clay Matthews D1b G T.J. Lang D4 DE Jarius Wynn D6a (FA-10) LB Brad Jones D7  2010 10-6-0 T Bryan Bulaga D1 DE Mike Neal D2 S Morgan Burnett D3 TE Andrew Quarless D5a T Marshall Newhouse D5b RB James Starks D6 DE C.J. Wilson D7 LB Frank Zombo  2011 7-0-0 T/G Derek Sherrod D1 WR Randall Cobb D2 CB Davon House D4 TE D.J. Williams D5 RB Brandon Saine LB Vic So'oto			QB Matt Flynn D7a		
G T.J. Lang D4 DE Jarius Wynn D6a (FA-10) LB Brad Jones D7  2010 10-6-0 T Bryan Bulaga D1 DE Mike Neal D2 S Morgan Burnett D3 TE Andrew Quarless D5a T Marshall Newhouse D5b T Marshall Newhouse D5b RB James Starks D6 DE C.J. Wilson D7 LB Frank Zombo  2011 7-0-0 T/G Derek Sherrod D1 WR Randall Cobb D2 CB Davon House D4 TE D.J. Williams D5 LB D.J. Smith D6b LB Vic So'oto	2009	11-5-0	NT B.J. Raji D1a		LB Robert Francois
DE Jarius Wynn D6a (FA-10) LB Brad Jones D7  2010 10-6-0 T Bryan Bulaga D1 TE Tom Crabtree DE Mike Neal D2 C/G Evan Dietrich-Smith S Morgan Burnett D3 P Tim Masthay TE Andrew Quarless D5a S Charlie Peprah T Marshall Newhouse D5b CB Sam Shields RB James Starks D6 LB Erik Walden DE C.J. Wilson D7 LB Frank Zombo  2011 7-0-0 T/G Derek Sherrod D1 G/T Ray Dominguez WR Randall Cobb D2 S M.D. Jennings CB Davon House D4 LB Jamari Lattimore TE D.J. Williams D5 RB Brandon Saine LB D.J. Smith D6b LB Vic So'oto			LB Clay Matthews D1b		
LB Brad Jones D7  2010 10-6-0 T Bryan Bulaga D1 TE Tom Crabtree DE Mike Neal D2 C/G Evan Dietrich-Smith S Morgan Burnett D3 P Tim Masthay TE Andrew Quarless D5a S Charlie Peprah T Marshall Newhouse D5b CB Sam Shields RB James Starks D6 LB Erik Walden DE C.J. Wilson D7 LB Frank Zombo  2011 7-0-0 T/G Derek Sherrod D1 G/T Ray Dominguez WR Randall Cobb D2 S M.D. Jennings CB Davon House D4 LB Jamari Lattimore TE D.J. Williams D5 RB Brandon Saine LB D.J. Smith D6b LB Vic So'oto			G T.J. Lang D4		
2010 10-6-0 T Bryan Bulaga D1 TE Tom Crabtree  DE Mike Neal D2 C/G Evan Dietrich-Smith S Morgan Burnett D3 P Tim Masthay TE Andrew Quarless D5a S Charlie Peprah T Marshall Newhouse D5b CB Sam Shields RB James Starks D6 LB Erik Walden DE C.J. Wilson D7 LB Frank Zombo  2011 7-0-0 T/G Derek Sherrod D1 G/T Ray Dominguez WR Randall Cobb D2 S M.D. Jennings CB Davon House D4 LB Jamari Lattimore TE D.J. Williams D5 RB Brandon Saine LB D.J. Smith D6b LB Vic So'oto			DE Jarius Wynn D6a (FA-10)		
DE Mike Neal D2  S Morgan Burnett D3  TE Andrew Quarless D5a  T Marshall Newhouse D5b  RB James Starks D6  DE C.J. Wilson D7  LB Frank Zombo  T/G Derek Sherrod D1  WR Randall Cobb D2  CB Davon House D4  TE D.J. Williams D5  LB D.J. Smith D6b  C/G Evan Dietrich-Smith  P Tim Masthay  F Tim Masthay  S Charlie Peprah  CB Sam Shields  LB Erik Walden  LB Frank Zombo  G/T Ray Dominguez  S M.D. Jennings  CB Davan House D4  TE D.J. Williams D5  RB Brandon Saine  LB Vic So'oto			LB Brad Jones D7		
S Morgan Burnett D3 TE Andrew Quarless D5a T Marshall Newhouse D5b CB Sam Shields RB James Starks D6 DE C.J. Wilson D7 LB Frank Zombo T/G Derek Sherrod D1 WR Randall Cobb D2 CB Davon House D4 TE D.J. Williams D5 LB D.J. Smith D6b P Tim Masthay LB Sam Shields LB Frank Zombo	2010	10-6-0	T Bryan Bulaga D1		TE Tom Crabtree
TE Andrew Quarless D5a  T Marshall Newhouse D5b  RB James Starks D6  DE C.J. Wilson D7  LB Frank Zombo  T/G Derek Sherrod D1  WR Randall Cobb D2  WR Randall Cobb D2  CB Davon House D4  TE D.J. Williams D5  LB D.J. Smith D6b  S Charlie Peprah  CB Sam Shields  LB Erik Walden  LB Frank Zombo  G/T Ray Dominguez  S M.D. Jennings  LB Jamari Lattimore  RB Brandon Saine  LB Vic So'oto			DE Mike Neal D2		C/G Evan Dietrich-Smith
T Marshall Newhouse D5b  RB James Starks D6  DE C.J. Wilson D7  LB Frank Zombo  T/G Derek Sherrod D1  WR Randall Cobb D2  WR Randall Cobb D2  CB Davon House D4  TE D.J. Williams D5  LB Vic So'oto  CB Sam Shields  LB Erik Walden  LB Frank Zombo  G/T Ray Dominguez  S M.D. Jennings  LB Jamari Lattimore  RB Brandon Saine  LB Vic So'oto			S Morgan Burnett D3		P Tim Masthay
RB James Starks D6 DE C.J. Wilson D7 LB Frank Zombo  T/G Derek Sherrod D1 WR Randall Cobb D2 CB Davon House D4 TE D.J. Williams D5 LB D.J. Smith D6b LB Vic So'oto			TE Andrew Quarless D5a		S Charlie Peprah
DE C.J. Wilson D7  LB Frank Zombo  T/G Derek Sherrod D1  WR Randall Cobb D2  CB Davon House D4  TE D.J. Williams D5  LB D.J. Smith D6b  LB Vic So'oto			T Marshall Newhouse D5b		CB Sam Shields
2011 7-0-0 T/G Derek Sherrod D1 G/T Ray Dominguez WR Randall Cobb D2 S M.D. Jennings CB Davon House D4 LB Jamari Lattimore TE D.J. Williams D5 RB Brandon Saine LB D.J. Smith D6b LB Vic So'oto			RB James Starks D6		LB Erik Walden
WR Randall Cobb D2  CB Davon House D4  TE D.J. Williams D5  LB D.J. Smith D6b  S M.D. Jennings  LB Jamari Lattimore  RB Brandon Saine  LB Vic So'oto			DE C.J. Wilson D7		LB Frank Zombo
CB Davon House D4  TE D.J. Williams D5  RB Brandon Saine  LB D.J. Smith D6b  LB Vic So'oto	2011	7-0-0	T/G Derek Sherrod D1		G/T Ray Dominguez
TE D.J. Williams D5  LB D.J. Smith D6b  RB Brandon Saine  LB Vic So'oto			WR Randall Cobb D2		S M.D. Jennings
LB D.J. Smith D6b LB Vic So'oto			CB Davon House D4		LB Jamari Lattimore
			TE D.J. Williams D5		RB Brandon Saine
					LB Vic So'oto
			TE Ryan Taylor D7a		

Waivers (3): CB/S Jarrett Bush (from Carolina), 2006; FB John Kuhn (from Pittsburgh), 2007; NT Howard Green (from N.Y. Jets), 2010.



	Packers	Opponent
TOTAL FIRST DOWNS	154	145
RUSHING	46	39
PASSING	100	99
PENALTY	8	7
3RD DOWN: MADE/ATT	42/86	39/90
3RD DOWN PCT	48.8	43.3
4TH DOWN: MADE/ATT	1/3	2/8
4TH DOWN PCT	33.3	25.0
POSSESSION AVG	32:12	27:48
TOTAL NET YARDS	2963	2737
AVG. PER GAME	423.3	391.0
TOTAL PLAYS	438	444
AVG. PER PLAY	6.8	6.2
NET YARDS RUSHING	699	715
AVG. PER GAME	99.9	102.1
TOTAL RUSHES	182	154
NET YARDS PASSING	2264	2022
AVG. PER GAME	323.4	288.9
SACKED/YARDS LOST	16/108	17/118
GROSS YARDS	2372	2140
ATT./COMPLETIONS	240/171	273/163
COMPLETION PCT	71.3	59.7
HAD INTERCEPTED	4	13
PUNTS/AVERAGE	24/43.7	27/40.0
NET PUNTING AVG	24/33.5	27/35.7
PENALTIES/YARDS	38/282	43/339
FUMBLES/BALL LOST	5/4	8/3
TOUCHDOWNS	27	16
RUSHING	5	3
PASSING	20	12
RETURNS	2	1

SCORE BY PERIODS PACKERS OPPONENTS			<b>Q1</b> 52 34	<b>Q2</b> 71 57	<b>Q3</b> 69 10	<b>Q4</b> 38 40	<b>OT</b> 0 0	PTS 230 141
SCORING	TD	-Ru	-Pa	-Rt	K-PAT	FG	s	PTS
Mason Crosby	0	0	0	0	26/26	14/14	0	68
Greg Jennings	5	0	5	0			0	30
Jermichael Finley	4	0	4	0			0	24
Jordy Nelson	4	0	4	0			0	24
James Jones	3	0	3	0			0	18
John Kuhn	3	2	1	0			0	18
Randall Cobb	2	0	1	1			0	12
Donald Driver	2	0	2	0			0	12
Aaron Rodgers	2	2	0	0			0	12
James Starks	1	1	0	0			0	6
Charles Woodson	1	0	0	1			0	6
PACKERS	27	5	20	2	26/26	14/14	0	230
OPPONENTS	16	3	12	1	15/15	10/11	0	141
2-Pt Conversions: Packers	s O-1	, Op	pon	ents 0-1	1			

SACKS: Desmond Bishop 3, Clay Matthews 3, Jarius Wynn 3, B.J. Raji 2, Jarrett Bush 1.5, A.J. Hawk 1.5, Morgan Burnett 1, Erik Walden 1, Charles Woodson 1, PACKERS 17, OPPONENTS 16

RUSHING	No	Yds	Avg	Long	TD
James Starks	83	374	4.5	40	1
Ryan Grant	57	229	4.0	14	0
Aaron Rodgers	29	75	2.6	11t	2
Alex Green	3	11	3.7	8	0
John Kuhn	7	11	1.6	4	2
Randall Cobb	1	1	1.0	1	0
Matt Flynn	2	-2	-1.0	-1	0
PACKERS	182	699	3.8	40	5
OPPONENTS	154	715	4.6	54	3

: RECEIVING		No	Yds	Avq	Long	TD
Greg Jennings		42	677	16.1	79t	5
Jermichael Finley		25	334	13.4	39	4
Jordy Nelson		24	465	19.4	93t	4
James Jones		19	326	17.2	70t	3
James Starks		18	137	7.6	16	0
Donald Driver		13	107	8.2	16	2
		11	187	17.0	61	1
Randall Cobb		7	52	7.4	15	0
Ryan Grant		7	34	7.4 4.9	7	0
John Kuhn						-
Tom Crabtree		2	19	9.5	15	0
Andrew Quarless		1	21	21.0	21	0
D.J. Williams.		1	7	7.0	7	0
Alex Green		1	6	6.0	6	0
PACKERS		171	2372	13.9	93t	20
OPPONENTS		163	2140	13.1	72	12
INTERCEPTIONS		No	Yds	A	1	TD
				Avg	Long	
Charles Woodson		5	62	12.4	30t	1
Morgan Burnett		3	0	0.0	0	0
Sam Shields		2	60	30.0	60	0
Charlie Peprah		_	10	5.0	8	0
Jarrett Bush		1	35	35.0	35	0
PACKERS		13	167	12.8	60	1
OPPONENTS		4	17	4.3	18	0
	Vde	-				-
PUNTING No	Yds	Avg	Net	тв і	n 20 LG	Blk
PUNTING No Tim Masthay 24	1049	<b>Avg</b> 43.7	<b>Net</b> 33.5	<b>TB</b> 1	n <b>20 LG</b> 7 67	<b>Blk</b> 0
PUNTING         No           Tim Masthay         24           PACKERS         24	1049 <b>1049</b>	<b>Avg</b> 43.7 <b>43.7</b>	Net 33.5 <b>33.5</b>	TB   2   2	n 20 LG 7 67 7 67	Blk 0 0
PUNTING No Tim Masthay 24	1049	<b>Avg</b> 43.7	Net 33.5 <b>33.5</b>	<b>TB</b> 1	n <b>20 LG</b> 7 67	<b>Blk</b> 0
PUNTING         No           Tim Masthay         24           PACKERS         24           OPPONENTS         27	1049 1049 1081	Avg 43.7 43.7 40.0	Net 33.5 <b>33.5</b> <b>35.7</b>	TB   2   2   1	n 20 LG 7 67 7 67 6 53	Blk 0 0 0
PUNTING         No           Tim Masthay         24           PACKERS         24           OPPONENTS         27           PUNT RETURNS	1049 1049 1081 Ret	Avg 43.7 43.7 40.0 FC	Net 33.5 33.5 35.7 Yds	TB   2   2   1   Avg	n 20 LG 7 67 7 67 6 53 Long	Bik 0 0 0
PUNTING         No           Tim Masthay         24           PACKERS         24           OPPONENTS         27           PUNT RETURNS           Randall Cobb	1049 1049 1081 Ret 12	Avg 43.7 43.7 40.0 FC	Net 33.5 <b>33.5</b> <b>35.7</b> Yds 97	TB   2   2   1   Avg   8.1	n 20 LG 7 67 7 67 6 53 Long 42	Bik 0 0 0 TD 0
PUNTING         No           Tim Masthay         24           PACKERS         24           OPPONENTS         27           PUNT RETURNS           Randall Cobb           PACKERS	1049 1049 1081 Ret 12 12	Avg 43.7 43.7 40.0 FC 11	Net 33.5 33.5 35.7 Yds 97 97	TB   2   2   1   Avg   8.1   8.1	n 20 LG 7 67 7 67 6 53 Long 42 42	Bik 0 0 0 TD 0
PUNTING         No           Tim Masthay         24           PACKERS         24           OPPONENTS         27           PUNT RETURNS           Randall Cobb	1049 1049 1081 Ret 12	Avg 43.7 43.7 40.0 FC	Net 33.5 <b>33.5</b> <b>35.7</b> Yds 97	TB   2   2   1   Avg   8.1	n 20 LG 7 67 7 67 6 53 Long 42	Bik 0 0 0 TD 0
PUNTING         No           Tim Masthay         24           PACKERS         24           OPPONENTS         27           PUNT RETURNS           Randall Cobb           PACKERS           OPPONENTS	1049 1049 1081 Ret 12 12	Avg 43.7 43.7 40.0 FC 11	Net 33.5 33.5 35.7 Yds 97 97	TB 1 2 2 1 1 Avg 8.1 8.1 18.5	in 20 LG 7 67 7 67 6 53 Long 42 42 72t	Bik 0 0 0 TD 0
PUNTING         No           Tim Masthay         24           PACKERS         24           OPPONENTS         27           PUNT RETURNS           Randall Cobb           PACKERS	1049 1049 1081 Ret 12 12	Avg 43.7 43.7 40.0 FC 11 11	Net 33.5 33.5 35.7 Yds 97 97 204	TB   2   2   1   Avg   8.1   8.1	n 20 LG 7 67 7 67 6 53 Long 42 42 72t Long	Bik 0 0 0 TD 0 1
PUNTING         No           Tim Masthay         24           PACKERS         24           OPPONENTS         27           PUNT RETURNS           Randall Cobb           PACKERS           OPPONENTS           KICKOFF RETURNS	1049 1049 1081 Ret 12 12	Avg 43.7 43.7 40.0 FC 11 11 4	Net 33.5 33.5 35.7 Yds 97 97 204 Yds	TB 1 2 2 1 1 Avg 8.1 8.1 18.5 Avg	in 20 LG 7 67 7 67 6 53 Long 42 42 72t	BIk 0 0 0 TD 0 1 TD
PUNTING         No           Tim Masthay         24           PACKERS         24           OPPONENTS         27           PUNT RETURNS           Randall Cobb           PACKERS           OPPONENTS           KICKOFF RETURNS           Randall Cobb           Tom Crabtree	1049 1049 1081 Ret 12 12 11	Avg 43.7 43.7 40.0 FC 11 11 4 No 13	Net 33.5 33.5 35.7 Yds 97 97 204 Yds 396 11	TB 1 2 2 1 1 Avg 8.1 8.1 18.5 Avg 30.5 11.0	n 20 LG 7 67 7 67 6 53 Long 42 42 72t Long 108t 11	Bik 0 0 0 TD 0 1 TD 1 0
PUNTING         No           Tim Masthay         24           PACKERS         24           OPPONENTS         27           PUNT RETURNS           Randall Cobb         PACKERS           OPPONENTS         WICKOFF RETURNS           Randall Cobb         Tom Crabtree           Donald Driver         Donald Driver	1049 1049 1081 Ret 12 12 11	Avg 43.7 43.7 40.0 FC 11 11 4 No 13 1	Net 33.5 33.5 35.7 Yds 97 97 204 Yds 396 11 5	TB   1   2   2   1	n 20 LG 7 67 7 67 6 53 Long 42 42 72t Long 108t 11 5	Bik 0 0 0 TD 0 1 TD 1 0 0 0 0
PUNTING         No           Tim Masthay         24           PACKERS         24           OPPONENTS         27           PUNT RETURNS           Randall Cobb           PACKERS           OPPONENTS           KICKOFF RETURNS           Randall Cobb           Tom Crabtree	1049 1049 1081 Ret 12 12 11	Avg 43.7 43.7 40.0 FC 11 11 4 No 13 1	Net 33.5 33.5 35.7 Yds 97 97 204 Yds 396 11	TB 1 2 2 1 1 Avg 8.1 8.1 18.5 Avg 30.5 11.0	n 20 LG 7 67 7 67 6 53 Long 42 42 72t Long 108t 11	Bik 0 0 0 TD 0 1 TD 1 0
PUNTING No Tim Masthay 24 PACKERS 24 OPPONENTS 27 PUNT RETURNS Randall Cobb PACKERS OPPONENTS  KICKOFF RETURNS Randall Cobb Tom Crabtree Donald Driver PACKERS OPPONENTS.	1049 1049 1081 Ret 12 12 11	Avg 43.7 43.7 40.0 FC 11 11 4 No 13 1 1 15	Net 33.5 33.5 35.7 Yds 97 204 Yds 396 11 5 412	TB   1   2   2   1	n 20 LG 7 67 7 67 6 53 Long 42 42 72t Long 108t 11 5 108t	Blk 0 0 0 TD 0 1 TD 1 0 0 1 1
PUNTING         No           Tim Masthay         24           PACKERS         24           OPPONENTS         27           PUNT RETURNS           Randall Cobb           PACKERS           OPPONENTS           KICKOFF RETURNS           Randall Cobb           Tom Crabtree           Donald Driver           PACKERS           OPPONENTS           FIELD GOALS	1049 1049 1081 Ret 12 12 11	Avg 43.7 43.7 40.0 FC 11 11 4 No 13 1 15 22	Net 33.5 33.5 35.7 Yds 97 97 204 Yds 396 11 5 412 544	TB 1 2 2 1 1 Avg 8.1 8.1 18.5 Avg 30.5 11.0 5.0 27.5 24.7 0-39	n 20 LG 7 67 7 67 6 53 Long 42 42 72t Long 108t 11 5 108t 57	Blk 0 0 0 TD 0 1 TD 1 0 0 1 0 0 50+
PUNTING         No           Tim Masthay         24           PACKERS         24           OPPONENTS         27           PUNT RETURNS         Randall Cobb           PACKERS         OPPONENTS           KICKOFF RETURNS         Randall Cobb           Tom Crabtree         Donald Driver           PACKERS         OPPONENTS           FIELD GOALS         Mason Crosby	1049 1049 1081 Ret 12 12 11	Avg 43.7 43.7 40.0 FC 11 11 4 No 13 1 1 15 22	Net 33.5 33.5 35.7 Yds 97 204 Yds 396 11 5 412 544	TB I 2 2 1 1 Avg 8.1 8.1 18.5 Avg 30.5 11.0 5.0 27.5 24.7 0-39 8/8	n 20 LG 7 67 7 67 6 53 Long 42 42 72t Long 108t 11 5 108t 57 40-49 1/1	Blk 0 0 0 TD 0 1 TD 1 0 0 1 0 50+ 2/2
PUNTING	1049 1049 1081 Ret 12 12 11 1-19 1/1 1/1	Avg 43.7 43.7 40.0 FC 11 11 4 No 13 1 1 15 22 20-2 2	Net 33.5 33.5 35.7 Yds 97 97 204 Yds 396 11 5 412 544 29 3	TB 1 2 2 1 1 Avg 8.1 8.1 18.5 Avg 30.5 11.0 27.5 24.7 0-39 8/8 8/8	n 20 LG 7 67 7 67 6 53 Long 42 42 72t Long 108t 11 5 108t 57 40-49 1/1 1/1	Bik 0 0 0 TD 0 1 1 TD 1 0 0 1 0 50+ 2/2 2/2
PUNTING         No           Tim Masthay         24           PACKERS         24           OPPONENTS         27           PUNT RETURNS         Randall Cobb           PACKERS         OPPONENTS           KICKOFF RETURNS         Randall Cobb           Tom Crabtree         Donald Driver           PACKERS         OPPONENTS           FIELD GOALS         Mason Crosby	1049 1049 1081 Ret 12 12 11	Avg 43.7 43.7 40.0 FC 11 11 4 No 13 1 1 15 22 20-2 2	Net 33.5 33.5 35.7 Yds 97 204 Yds 396 11 5 412 544	TB I 2 2 1 1 Avg 8.1 8.1 18.5 Avg 30.5 11.0 5.0 27.5 24.7 0-39 8/8	n 20 LG 7 67 7 67 6 53 Long 42 42 72t Long 108t 11 5 108t 57 40-49 1/1	Blk 0 0 0 TD 0 1 TD 1 0 0 1 0 50+ 2/2

Crosby: ( ) (37G, 19G, 34G) (37G, 28G) ( ) (32G, 35G, 56G, 30G) (32G) (39G, 45G, 24G, 58G) Opponents: (30G, 38G) (20G, 33G, 21G) (25G) (27G) ( ) (47N, 36G) (52G, 46G)

<u>PASSING</u>	Att	Cmp	Yds	Cmp%	Yds/Att	TD	TD%	Int	Int%	Long	Sack/Lost	Rating
Aaron Rodgers	239	171	2372	71.5	9.92	20	8.4	3	1.3	93t	16/108	125.7
Matt Flynn	1	0	0	0.0	0.0	0	0.0	1	100.0	-	0/0	0.0
PACKERS	240	171	2372	71.3	9.88	20	8.3	4	1.7	93t	16/108	123.5
OPPONENTS	273	163	2140	59.7	7.84	12	4.4	13	4.8	72	17/118	79.3

# THE DOPE SHEET (YELL)

# **2011 REGULAR-SEASON DEFENSIVE STATISTICS**

Official totals - based on coaches' film review, through Oct. 23 at Minnesota

#### **Total** Sacks/ Int/ Fum For **Pass** <u>Player</u> Tackles Solo <u>Asst</u> **Yards Yards** Rec <u>Fum</u> **Def** Desmond Bishop ..... 69 15 3.0/32.0 0/0 0 Morgan Burnett..... 38 15 1.0/3.0 3/0 5 44 30 14 1.5/14.0 0/0 0 0 3 Charlie Peprah ..... 35 30 5 0.0/0.0 2/10 0 0 5 Erik Walden..... 19 16 1.0/13.0 0/0 35 0 0 Charles Woodson . . . . . . . . . 25 1.0/6.0 5/62 0 10 Clay Matthews ..... 32 22 10 3.0/9.0 0/0 0 0 5 0.0/0.0 0/0 25 11 14 0 0 0 B.J. Raji ..... 25 12 13 2.0/12.0 0/0 0 0 2 20 Tramon Williams..... 23 3 0.0/0.0 0/0 1 0 9 18 16 0.0/0.0 2/60 0 18 12 6 3.0/16.0 0/0 0 0 0 Jarrett Bush ..... 14 13 1.5/13.0 1/35 0 0 6 13 6 0.0/0.0 0/0 0 0 0 7 Nick Collins..... 10 9 1 0.0/0.0 0/0 0 1 Howard Green..... 2 5 0.0/0.0 0/0 0 0 0 Frank Zombo..... 4 0.0/0.0 0/0 0 0 0 0 2 0.0/0.0 0/0 0 0 0 339 17.0/118.0 475 13/167 5 54 Totals..... 136 3

# SPECIAL TEAMS

Dlover	TT	ED	
<u>Player</u>	11	<u>rn</u>	ᄄ
D.J. Smith	6	0	0
Brad Jones	5	0	0
Pat Lee	4	0	0
Charlie Peprah	4	0	0
Sam Shields	4	0	0
Ryan Taylor	4	0	0
Nick Collins	3	0	0
Robert François	3	0	0
Jamari Lattimore	3	0	0
Tom Crabtree	2	0	0
D.J. Williams	2	0	0
Morgan Burnett	1	0	0
Mason Crosby	1	0	0
M.D. Jennings	1	0	0
John Kuhn	1	0	0
Tim Masthay	1	0	0
Jordy Nelson	1	0	0
Vic So'oto	1	0	0
Totals	47	0	0

# **DEFENSIVE SCORING**

		Int	Fum	
<u>Player</u>	TD	Ret	Ret	<u>Safeties</u>
Charles Woodson	1	1	0	0
Totals	1	1	0	0

# Defensive touchdowns (1):

Woodson — 30-yard interception return vs. Denver (10/2)

# **MISCELLANEOUS TACKLES**

Player	<b>Tackles</b>
Tom Crabtree	. 1
Greg Jennings	
T.J. Lang	
Jordy Nelson	
Derek Sherrod	
Totals	

						NFL		
No	ALPHABETICAL ROSTER.	Pos	Ht	Wt	Birthdate	Exp	College	High School Hometown
55	Bishop, Desmond	LB	6-2	238	7/24/84	5	California	Fairfield, Calif.
75	Bulaga, Bryan	T	6-5	314	3/21/89	2	Iowa	Woodstock, III.
42	Burnett, Morgan	S	6-1	209	1/13/89	2	Georgia Tech	College Park, Ga.
24	Bush, Jarrett	CB/S	6-0	200	5/21/84	6	Utah State	Vacaville, Calif.
76	Clifton, Chad	T	6-5	320	6/26/76	12	Tennessee	Martin, Tenn.
18	Cobb, Randall	WR	5-10	192	8/22/90	R	Kentucky	Alcoa, Tenn.
83	Crabtree, Tom	TE	6-4	245	11/4/85	2	Miami (Ohio)	Carroll, Ohio
2	Crosby, Mason	K	6-1	207	9/3/84	5	Colorado	Georgetown, Texas
62	Dietrich-Smith, Evan	C/G	6-2	308	7/19/86	2	Idaho State	Salinas, Calif.
73	Dominguez, Ray	G/T	6-4	334	7/12/88	R	Arkansas	Bainbridge, Ga.
80	Driver, Donald	WR	6-0	194	2/2/75	13	Alcorn State	Houston, Texas
88	Finley, Jermichael	TE	6-5	247	3/26/87	4	Texas	Diboll, Texas
10	Flynn, Matt	QB	6-2	225	6/20/85	4	Louisiana State	Tyler, Texas
49	Francois, Robert	LB	6-2	255	5/14/85	2	Boston College	Byfield, Mass.
61	Goode, Brett	LS	6-1	255	11/2/84	4	Arkansas	Fort Smith, Ark.
25	Grant, Ryan	RB	6-1	222	12/9/82	5	Notre Dame	Ramsey, N.J.
95	Green, Howard	NT	6-2	340	1/12/79	7	Louisiana State	Donaldsonville, La.
50	Hawk, A.J	LB	6-1	247	1/6/84	6	Ohio State	Centerville, Ohio
31	House, Davon	CB	6-0	195	7/10/89	R	New Mexico State	Palmdale, Calif.
85	Jennings, Greg	WR	5-11	198	9/21/83	6	Western Michigan	Kalamazoo, Mich.
43	Jennings, M.D	S	6-0	187	7/25/88	R	Arkansas State	Calhoun City, Miss.
59	Jones, Brad.	LB	6-3	242	4/1/86	3	Colorado	East Lansing, Mich.
89	Jones, James	WR	6-1	208	3/31/84	5	San Jose State	San Jose, Calif.
30	Kuhn, John	FB	6-0	250	9/9/82	6	Shippensburg	York, Pa.
70	Lang, T.J.	G	6-4	318	9/20/87	3	Eastern Michigan	Birmingham, Mich.
57	Lattimore, Jamari	LB	6-2	230	10/6/88	R	Middle Tennessee State	Hialeah, Fla.
22	Lee, Pat	CB	6-0	196	2/20/84	4	Auburn	Miami, Fla.
<u> </u>	Masthay, Tim	Р	6-1	200	3/16/87	2	Kentucky	Murray, Ky.
52						3		
96	Matthews, Clay	LB	6-3 6-3	255 294	5/14/86	2	Southern California	Agoura Hills, Calif.
		WR			6/26/87		Purdue	Merrillville, Ind.
87	Nelson, Jordy		6-3	217	5/31/85	4	Kansas State	Riley, Kan.
74	Newhouse, Marshall	T	6-4	319	9/29/88	2	Texas Christian	Dallas, Texas
26	Peprah, Charlie	S	5-11	203	2/24/83	6	Alabama	Plano, Texas
79	Pickett, Ryan	DE	6-2	340	10/8/79	11	Ohio State	Zephyrhills, Fla.
81	Quarless, Andrew	TE	6-4	252	10/6/88	2	Penn State	Uniondale, N.Y.
90	Raji, B.J	NT	6-2	337	7/11/86	3	Boston College	Washington Township, N.J.
12	Rodgers, Aaron	QB	6-2	225	12/2/83	7	California	Chico, Calif.
33	Saine, Brandon	RB	5-11	220	12/14/88	R	Ohio State	Piqua, Ohio
78	Sherrod, Derek	T/G	6-5	321	4/23/89	R	Mississippi State	Caledonia, Miss.
37	Shields, Sam	CB	5-11	184	12/8/87	2	Miami	Sarasota, Fla.
71	Sitton, Josh	G	6-3	318	6/6/86	4	Central Florida	Pensacola, Fla.
51	Smith, D.J.	LB	5-11	239	2/24/89	R	Appalachian State	Charlotte, N.C.
97	So'oto, Vic	LB	6-3	263	1/1/87	R	Brigham Young	Carlsbad, Calif.
44	Starks, James	RB	6-2	218	2/25/86	2	Buffalo	Niagara Falls, N.Y.
82	Taylor, Ryan	TE	6-3	254	11/16/87	R	North Carolina	Winston-Salem, N.C.
93	Walden, Erik	LB	6-2	250	8/21/85	4	Middle Tennessee State	Dublin, Ga.
63	Wells, Scott	C	6-2	300	1/7/81	8	Tennessee	Brentwood, Tenn.
84	Williams, D.J.	TE	6-2	245	9/10/88	R	Arkansas	Little Rock, Ark.
38	Williams, Tramon	CB	5-11	191	3/16/83	5	Louisiana Tech	Napoleonville, La.
98	Wilson, C.J	DE	6-3	290	3/30/87	2	East Carolina	Pinetown, N.C.
21	Woodson, Charles	CB	6-1	202	10/7/76	14	Michigan	Fremont, Ohio
94	Wynn, Jarius	DE	6-3	285	8/29/86	3	Georgia	Lincolnton, Ga.
58	Zombo, Frank	LB	6-3	254	3/5/87	2	Central Michigan	Sterling Heights, Mich.
							-	
Practice S	Gauad							
19	Borel, Diondre	WR	6-0	199	12/12/88	R	Utah State	Oakley, Calif.
64	Fenaroli, Paul	C/G	6-2	300	9/2/89	R	Stony Brook	Monroe, Conn.
65	Genus, Sampson.	C	6-0	315	5/2/88	R	South Florida	Lake City, Fla.
86	Gurley, Tori		6-4	216	11/22/87	R	South Carolina	Rock Hill, S.C.
6	Harrell, Graham.	QB	6-2	215	5/22/85	n1	Texas Tech	Ennis, Texas
67	Jones, Johnny.	DL	6-4	310	10/19/88	R	Marshall	Clewiston, Fla.
34	· · · · · · · · · · · · · · · · · · ·				3/27/87	<u>к</u> 1	Tennessee State	
	Levine, Anthony	S	5-11	199		1 R		Winston-Salem, N.C.
39	Ross, Brandian	∪¤	6-0	191	9/28/89	К	Youngstown State	Richmond, Va.
Indiana d P	2000							
Injured Re		0	F 44	007	0/40/00	-	Dathura October	0.1.40713
36	Collins, Nick		5-11	207	8/16/83	7	Bethune-Cookman	Oct. 12 (neck)
20	Green, Alex	RB	6-0	225	6/23/88	R	Hawaii	Oct. 31 (knee)
91	Guy, Lawrence		6-4	304	3/17/90	R	Arizona State	Sept. 3 (concussion)
9	Smithson, Shaky	WR	5-11	202	8/23/87	R	Utah	Sept. 3 (shoulder)

# THE DOPE SHEET TYPE

		できる	1000	-	CHROLIN	NFL	是我们的时候。 1000年	How	Reg. season
No	NUMERICAL ROSTER	Pos	Ht	Wt	Age	Exp	College	Acquired	GP/GS/DNP/IA
2	Mason Crosby	K	6-1	207	27	5	Colorado	D6c-07	7/0/0/0
8	Tim Masthay	P	6-1	200	24	2	Kentucky	FA-10	7/0/0/0
10	Matt Flynn	QB	6-2	225	26	4	Louisiana State	D7a-08	1/0/6/0
12	Aaron Rodgers	QB	6-2	225	27	7	California	D1-05	7/7/0/0
18	Randall Cobb	WR	5-10	192	21	R	Kentucky	D2-11	7/0/0/0
21	Charles Woodson		6-1	202	35	14	Michigan	UFA-06 (Oak)	7/7/0/0
22	Pat Lee	CB	6-0	196	27	4	Auburn	D2c-08	7/0/0/0
24	Jarrett Bush	CB/S	6-0	200	27	6	Utah State	W-06 (Car)	7/1/0/0
25	Ryan Grant	RB	6-1	222	28	5	Notre Dame	T-07 (NYG)	6/6/0/1
26	Charlie Peprah	S	5-11	203	28	6	Alabama	FA-10	7/5/0/0
30	John Kuhn		6-0	250	29	5	Shippensburg	W-07 (Pitt)	7/2/0/0
31	Davon House	CB	6-0	195	22	R	New Mexico State	D4-11	1/0/1/5
33	Brandon Saine	RB	5-11	220	22	R	Ohio State	FA-11	0/0/0/0
37	Sam Shields	CB	5-11	184	23	2	Miami	FA-10	6/3/0/1
38	Tramon Williams	CB	5-11	191	28	5	Louisiana Tech	FA-06	6/6/0/1
42	Morgan Burnett	S	6-1	209	22	2	Georgia Tech	D3-10	7/7/0/0
43	M.D. Jennings.	S	6-0	187	23	R	Arkansas State	FA-11	6/0/0/1
44	James Starks	RB	6-2	218	25	2	Buffalo	D6-10	7/1/0/0
49	Robert Francois	LB	6-2	255	26	2	Boston College	FA-09	5/0/0/2
50	A.J. Hawk	LB	6-1	247	27	6	Ohio State	D1-06	7/7/0/0
51	D.J. Smith.	LB	5-11	239	22	R	Appalachian State	D6b-11	7/0/0/0
52	Clay Matthews	LB	6-3	255	25	3	Southern California	D1b-09	7/7/0/0
55	Desmond Bishop		6-2 6-2	238	27	5	California	D6b-07	7/7/0/0
57	Jamari Lattimore	LB	6-3	230	23	R 2	Middle Tennessee State	FA-11	5/0/0/2
58		LB		254	24		Central Michigan	FA-10	1/0/0/6
59	Bratt Coods	LS	6-3	242	25	<u>3</u>	Colorado	D7-09	6/0/0/1
<u>61</u>	Brett Goode		6-1 6-2	255	<u>27</u> 25	2	Arkansas Idaho State	FA-08 FA-10	7/0/0/0
63	Evan Dietrich-Smith		6-2	308 300	30	2 8		D7-04 (FA-04)	7/0/0/0
70		G	6-4	318	24	3	Tennessee Eastern Michigan	D7-04 (FA-04)	7/7/0/0
71	T.J. Lang	G	6-3	318	25	3	Central Florida	D4b-08	7/7/0/0 7/7/0/0
73	Ray Dominguez	G/T	6-4	334	23	R	Arkansas	FA-11	0/0/1/1
74	Marshall Newhouse	т	6-4	319	23	2	Texas Christian	D5b-10	7/4/0/0
75	Bryan Bulaga.	T	6-5	314	22	2	lowa	D1-10	5/5/0/2
76	Chad Clifton	J	6-5	320	35	12	Tennessee	D2-00	5/5/0/2
78	Derek Sherrod	T/G	6-5	321	22	R	Mississippi State	D1-11	2/0/2/3
79	Rvan Pickett	DE	6-2	340	32	11	Ohio State	UFA-06 (StL)	7/7/0/0
80	Donald Driver	WR	6-0	194	36	13	Alcorn State	D7b-99	7/6/0/0
81	Andrew Quarless.	TE	6-4	252	23	2	Penn State	D5a-10	5/0/0/2
82	Rvan Taylor.	ТЕ	6-3	254	23	 R	North Carolina	D7a-11	6/0/0/1
83	Tom Crabtree	TE	6-4	245	26	2	Miami (Ohio)	FA-09	7/5/0/0
84	D.J. Williams.	TE	6-2	245	23	R	Arkansas	D5-11	7/0/0/0
85	Greg Jennings	WR	5-11	198	28	6	Western Michigan	D2b-06	7/7/0/0
87	Jordy Nelson	WR	6-3	217	26	4	Kansas State	D2a-08	7/3/0/0
88	Jermichael Finley	TE	6-5	247	24	4	Texas	D3-08	7/5/0/0
89	James Jones	WR	6-1	208	27	5	San Jose State	D3a-07	7/0/0/0
90	B.J. Raji	NT	6-2	337	25	3	Boston College	D1a-09	7/7/0/0
93	Erik Walden	LB	6-2	250	26	4	Middle Tennessee State	FA-10	7/7/0/0
94	Jarius Wynn	DE	6-3	285	24	3	Georgia	D6a-09 (FA-10)	7/4/0/0
95	Howard Green	NT	6-2	340	32	7	Louisiana State	W-10 (NYJ)	7/0/0/0
96	Mike Neal	DE	6-3	294	24	2	Purdue	D2-10	0/0/0/7
97	Vic So'oto	LB	6-3	263	23	R	Brigham Young	FA-11	2/0/0/5
98	C.J. Wilson	DE	6-3	290	24	2	East Carolina	D7-10	7/0/0/0
Practice S	Squad								
6	Graham Harrell	QB	6-2	215	25	1	Texas Tech	FA-10	0/0/0/0
19	Diondre Borel	WR	6-0	199	22	R	Utah State	FA-11	0/0/0/0
34	Anthony Levine	S	5-11	199	24	1	Tennessee State	FA-11	0/0/0/0
39	Brandian Ross	CB	6-0	191	22	R	Youngstown State	FA-11	0/0/0/0
64	Paul Fenaroli		6-2	300	22	R	Stony Brook	FA-11	0/0/0/0
65	Sampson Genus	C	6-0	315	23	R	South Florida	FA-11	0/0/0/0
67	Johnny Jones	DL	6-4	310	23	R	Marshall	FA-11	0/0/0/0
86	Tori Gurley	WR	6-4	216	23	R	South Carolina	FA-11	0/0/0/0
1									
Injured Re		MD	F 4.	000	0.4	D	Litab	FA 44	0.10.10.10
9	Shaky Smithson	WR	5-11	202	24	R R	Utah	FA-11 D3-11	0/0/0/0
20 36	Alex Green Nick Collins		6-0 5-11	225 207	23 28	К 7	Hawaii Bethune-Cookman	D3-11 D2a-05	4/0/0/3 2/2/0/3
91	Lawrence Guy	DE	6-4	304	21	/ R	Arizona State	D7b-11	0/0/0/0
- 31		DE	U-4	JU4	41		AIIZUIIA ULALE	וו־מוע	0/0/0/0

# **TEAM STATISTICS/STARTERS**

OF	EI	NSI	Ε					Fir	st D	owns	S	Third	Fourth	To	tal Off	ense	Net	Rushi	ng	Net I	Pass	sing			QB	Punts	Punts	Pen	Fumbles	2-pt	
Date/0	рр		_ 1	2	3	4	ОТ	Tot	Ru	Pa	Pe	Downs	Downs	PI	Yds	Avg	Att	Yds	ΤĎ	Att-	Com	-Int	Yds	TD S	Sacked	No/Avg	NetAvg	No/Yds	No-Lost	Conv	Poss
9/8		NO	21	7	7	7	0	24	10	14	0	8-12	0-0	64	399	6.2	27	10	32	35	27	0	296	3	2	4/42.5	14.5	6/48	0-0	0-0	10
9/18	at	Car	0	7	16	7	0	16	5	9	2	5-12	0-1	52	419	8.1	21	124	1	30	19	0	295	2	1	3/38.7	35.0	7/57	1-1	0-0	12
9/25	at	Chi	7	10	3	7	0	24	6	17	1	5-13	0-0	69	392	5.7	29	100	0	38	28	1	292	3	2	6/38.2	33.2	7/35	2-1	0-0	14
10/2		Den	14	14	14	7	0	26	7	18	1	9-13	0-1	69	507	7.3	28	111	2	39	29	2	396	4	2	1/49.0	49.0	3/27	0-0	0-0	11
10/9	at	Atl	0	6	9	10	0	19	5	14	0	9-15	0-0	63	426	6.8	20	57	0	39	26	0	369	2	4	2/42.5	41.0	6/55	1-1	0-1	10
10/16		StL	3	21	0	0	0	20	7	12	1	4-13	1-1	61	399	6.5	31	90	0	29	18	1	309	3	1	5/44.4	29.2	3/16	0-0	0-0	11
10/23	at	Min	7	6	20	0	0	25	6	16	3	2-8	0-0	60	421	7.0	26	114	0	30	24	0	307	3	4	3/59.3	55.3	6/44	1-1	0-0	11
11/6	at	SD																													
11/14		Min																													
11/20		TB																													
11/24	at	Det																													
12/4	at	NYG	i																												
12/11		0ak																													
12/18	at	KC																													
12/25		Chi																													
1/1		Det																													
SEAS	SON		52	71	69	38	0	154	46	100	8	42-86	1-3	438	2963	6.8	182	699	5	240	171	4	2264	20	16	24/43.7	33.5	38/282	5-4	0-1	79
																				-											

DEF	EI	NSE	Ξ					Fir	st D	owns	;	Third	Fourth	Tota	al Offe	nse	Net	Rushi	ng	Net I	Pass	ing			QB	Punts	Punts	Pen	Fumbles	2-pt	
Date/C			_ 1	2	3	4	ОТ	Tot	Ru	Pa	Pe	Downs	Downs	PI	Yds	Avg	Att	Yds	ΤĎ	Att-	Com	-Int	Yds	TD:	Sacked	No/Avg	NetAvg	No/Yds	No-Lost	Conv	Poss
9/8		NO	7	10	10	7	0	27	5	20	2	9-14	0-1	73	477	6.5	21	81	0	49	32	0	396	3	3	2/49.0	36.5	3/15	2-1	0-0	10
9/18	at	Car	10	3	0	10	0	26	6	18	2	6-13	0-1	71	475	6.7	21	71	1	46	28	3	404	1	4	2/37.5	37.5	6/50	1-1	0-0	12
9/25	at	Chi	0	10	0	7	0	12	1	11	0	3-12	0-1	52	291	5.6	12	13	0	21	37	2	278	2	3	7/42.6	37.0	10/70	2-0	0-0	14
10/2		Den	3	14	0	6	0	18	5	13	0	4-11	1-1	56	384	6.9	23	119	0	32	22	3	265	3	1	2/49.0	45.5	3/24	1-1	0-1	11
10/9	at	Atl	7	7	0	0	0	18	5	11	2	5-11	0-0	55	251	4.6	22	95	1	32	18	2	156	1	1	5/37.8	37.0	5/44	0-0	0-0	1
10/16		StL	0	3	0	0	0	22	8	14	0	3-13	1-4	72	424	5.0	24	118	0	45	29	1	306	0	3	5/32.4	32.4	7/45	2-0	0-0	1
10/23	at	Min	7	10	0	10	0	22	9	12	1	9-16	0-0	65	435	6.7	31	218	1	32	13	2	217	2	2	4/40.3	29.8	9/91	0-0	0-0	11
11/6	at	SD																													
11/14		Min																													
11/20		TB																													
11/24	at	Det																													
12/4	at	NYG																													
12/11		0ak																													
12/18	at	KC																													
12/25		Chi																													
1/1		Det																													
SEAS	ON		34	57	10	40	0	145	39	99	7	39-90	2-8	444	2737	6.2	154	715	3	273	163	13	2022	12	17	27/40.0	35.7	43/339	8-3	0-1	79

OFFENSIVE	CTADTEDC
OFFERSIVE	SIANIENS

<del></del>															
			Split End	3rd WR	<u>TE</u>	<u>LT</u>	<u>LG</u>	<u>C</u>	RG	RT	2nd TE	<u>Flanker</u>	<u>QB</u>	<u>RB</u>	<u>FB</u>
9/8		NO	G.Jennings	J.Nelson	J.Finley	C.Clifton	T.Lang	S.Wells	J.Sitton	B.Bulaga		D.Driver	A.Rodgers	R.Grant	
9/18	at	Car	G.Jennings		T.Crabtree	C.Clifton	T.Lang	S.Wells	J.Sitton	B.Bulaga		D.Driver	A.Rodgers	R.Grant	J.Kuhn
9/25	at	Chi	G.Jennings		J.Finley	C.Clifton	T.Lang	S.Wells	J.Sitton	B.Bulaga	T.Crabtree	D.Driver	A.Rodgers	R.Grant	
10/2		Den	G.Jennings	J.Nelson	J.Finley	C.Clifton	T.Lang	S.Wells	J.Sitton	M.Newhouse		D.Driver	A.Rodgers	J.Starks	
10/9	at	Atl	G.Jennings		J.Finley	C.Clifton	T.Lang	S.Wells	J.Sitton	M.Newhouse	T.Crabtree	D.Driver	A.Rodgers	R.Grant	
10/16		StL	G.Jennings		T.Crabtree	M.Newhouse	T.Lang	S.Wells	J.Sitton	B.Bulaga		J.Nelson	A.Rodgers	R.Grant	J.Kuhn
10/23	at	Min	G.Jennings		J.Finley	M.Newhouse	T.Lang	S.Wells	J.Sitton	B.Bulaga		D.Driver	A.Rodgers	R.Grant	J.Kuhn
11/6	at	SD													

11/14 Min 11/20 TB

11/24 at Det 12/4 at NYG 12/11 Oak

12/18 at KC 12/25 Chi 1/1 Det

# **DEFENSIVE STARTERS**

			LDE	NT	RDE	LOLB	BLB	MLB	<b>ROLB</b>	3rd CB	LCB	RCB	SS	FS	5th LB
9/8		NO	R.Pickett	B.Raji		C.Matthews	A.Hawk	D.Bishop	E.Walden	S.Shields	C.Woodson	T.Williams	M.Burnett	N.Collins	
9/18	at	Car	R.Pickett	B.Raji	J.Wynn	C.Matthews	A.Hawk	D.Bishop	E.Walden		C.Woodson	S.Shields	M.Burnett	N.Collins	
9/25	at	Chi	R.Pickett	B.Raji		C.Matthews	A.Hawk	D.Bishop	E.Walden	S.Shields	C.Woodson	T.Williams	C.Peprah	M.Burnett	
10/2		Den	R.Pickett	B.Raji	J.Wynn	C.Matthews	A.Hawk	D.Bishop	E.Walden		C.Woodson	T.Williams	C.Peprah	M.Burnett	
10/9	at	Atl	R.Pickett	B.Raji	J.Wynn	C.Matthews	A.Hawk	D.Bishop	E.Walden		C.Woodson	T.Williams	C.Peprah	M.Burnett	
10/16		StL	R.Pickett	B.Raji	J.Wynn	C.Matthews	A.Hawk	D.Bishop	E.Walden		C.Woodson	T.Williams	C.Peprah	M.Burnett	
10/23	at	Min	R.Pickett	B.Raji		C.Matthews	A.Hawk	D.Bishop	E.Walden	J.Bush	C.Woodson	T.Williams	C.Peprah	M.Burnett	
11/6	at	CD.													

11/6 at SD 11/14 Min 11/20 TB 11/24 at Det 12/4 at NYG

12/11 Oak 12/18 at KC 12/25 Chi 1/1 Det

# INDIVIDUAL STATISTICS, OFFENSE

RUSHING	R.G	arant				J.St	arks				J.K	uhn				A.G	reen				A.F	Rodge	ers		
	No	<u>Yds</u>	Avg	Lg	<u>TD</u> :	No	<u>Yds</u>	Avg	Lg	TD:	No	<u>Yds</u>	Avg	Lg	TD:	<u>No</u>	<u>Yds</u>	Avg	Lg	TD:	No	Yds	Avg	Lg	TD:
9/8 NO	9	40	4.4	10	0 :	12	57	4.8	17t	1	2	5	2.5	4	1 :	0	0	0.0	0	0 :	4	1	0.3	2	0 :
9/18 at Car	6	25	4.2	9	0 :	9	85	9.4	40	0 :	1	1	1.0	1	1 :		(	Inactiv	e)	:	5	13	2.6	8	0 :
9/25 at Chi	17	92	5.4	14	0 :	11	5	0.5	8	0 :	0	0	0.0	0	0 :		(	Inactiv	e)	:	1	3	3.0	3	0 :
10/2 Den		(	Inactive	9)	:	13	63	4.8	22	0 :	1	3	3.0	3	0:	3	11	3.7	8	0:	9	36	4.0	11t	2:
10/9 at Atl	7	18	2.6	9	0 :	12	40	3.3	11	0 :	0	0	0.0	0	0 :	0	0	0.0	0	0 :	1	-1	-1.0	-1	0 :
10/16 StL	9	25	2.8	6	0 :	13	49	3.8	15	0 :	2	1	0.5	1	0 :		(	Inactiv	e)	:	7	15	2.1	9	0 :
10/23 at Min	9	29	3.2	8	0 :	13	75	5.8	20	0 :	1	1	1.0	1	0 :	0	0	0.0	0	0 :	2	8	4.0	9	0:
11/6 at SD					:					:					:					:					:
11/14 Min					:					:					:					:					:
11/20 TB					:					:					:					:					:
11/24 at Det					:					:					:					:					:
12/4 at NYG					:					:					:					:					:
12/11 Oak					:					:					:					:					:
12/18 at KC					:					:					:					:					:
12/25 Chi					:					:					:					:					:
1/1 Det					:					:					:					:					:
SEASON	57	229	4.0	14	0 :	83	374	4.5	40	1 :	7	11	1.6	4	2 :	3	11	3.7	8	0 :	29	75	2.6	11t	2:
CAREER	847	3686	4.4	66t	23 :	112	475	4.2	40	1 3	09	338	3.1	18	8 :	3	11	3.7	8	0 :	218	1001	4.6	35	15:

ADDITIONAL RUSHING: M.Flynn 2-(-2) vs. Den (Oct. 2), R.Cobb 1-1 at Min (Oct. 23)

PASSING		A.Rodge									l.Flynn							
	Att	Com	Pct	<u>Yds</u>	Sk/Yd	TD	Lg	<u>Int</u>	Rtng	<u>Att</u>	<u>Com</u>	Pct	<u>Yds</u>	Sk/Yd	TD	<u>Lg</u>	<u>Int</u>	Rtng
9/8 NC		27	77.1	312	2/16	3	36	0	132.1					(Did Not				
9/18 at Ca	ır 30	19	63.3	308	1/13	2	84t	0	119.9					(Did Not	t Play)			
9/25 at Ch	ni 38	28	73.7	297	2/5	3	25	1	111.4					(Did Not	Play)			
10/2 De	en 38	29	76.3	408	2/12	4	61	1	134.5	1	0	0.0	0	0/0	0	0	1	0.0
10/9 at At	I 39	26	66.7	396	4/27	2	70t	0	117.0					(Did Not	Plav)			
10/16 St		18	62.1	310	1/7	3	93t	1	119.6					(Did Not				
10/23 at Mi		24	80.0	335	4/28	3	79t	0	146.5					(Did Not				
11/6 at SE														(=:=::=	,			
11/14 Mi																		
11/20 TB																		
11/24 at De																		
12/4 at NY	/G																	
12/11 Oa	ak																	
12/18 at KC																		
12/25 Ch	ni																	
1/1 De	et																	
SEASON	239	171	71.5	2372	16/108	20	93t	3	125.7	1	0	0.0	0	0/0	0	0	1	0.0
CAREER	1850	1209	65.4	15095	140/908	107	93t	35	101.9	84	49	59.0	497	8/44	3	66t	4	67.4

RECEIVING	ECEIVING D.Driver J.Finley  No Yds Avg Lg TD No Yds Avg						,		:	G.	Jenn	ings		:	J.J	ones	\$		:	J.N	lelsoi	n		:	R.G	Cobb	)			
	No	Yds	Avq	Lq	TD:	No	Yds	Avq	Lq	TD :	No	Yds	Avq	Lq	TD:	No	Yds	Avq	Lq	TD:	No	Yds	Avq	Lq	TD:	No	Yds	Avq	Lq :	TD
9/8 NO	4	41	10.3	16	0 :	3	53	17.7	20	0	7	89	12.7	22	1 :	1	1	1.0	1	0 :	6	77	12.8	36	1:	2	35	17.5	32t	1
9/18 at Car	1	10	10.0	10	0:	5	68	13.6	39	0	2	55	27.5	49t	1:	1	15	15.0	15	0 :	1	84	84.0	84t	1 :	2	25	12.5	13	0
9/25 at Chi	0	0	0.0	0	0 :	7	85	12.1	24	3	9	119	13.2	25	0 :	4	24	6.0	13	0 :	3	40	13.3	18	0 :	1	13	13.0	13	0
10/2 Den	3	20	6.7	8t	1:	3	28	9.3	16	0	7	103	14.7	43	1:	3	48	16.0	18	1 :	5	91	18.2	50t	1:	2	75	37.5	61	0
10/9 at Atl	1	5	5.0	5	0 :	4	67	16.8	24	0	4	82	20.5	39	1 :	5	140	28.0	70t	1 :	3	17	5.7	9	0 :	2	26	13.0	16	0
10/16 StL	3	25	8.3	12	1 :	1	20	20.0	20	0	6	82	13.7	24	0 :	1	35	35.0	35t	1:	2	104	52.0	93t	1:	1	6	6.0	6	0
10/23 at Min	1	6	6.0	6	0 :	2	13	6.5	11	1	7	147	21.0	79t	1 :	4	63	15.8	27	0 :	4	52	13.0	16	0 :	1	7	7.0	7	0
11/6 at SD					:										:					:					;					
11/14 Min					:										:					:					:					
11/20 TB					:										:					:					:					
11/24 at Det					:															:					:					
12/4 at NYG					:										:					:					:					
12/11 Oak					:						:				:					:					:					
12/18 at KC					:										:					:					:					
12/25 Chi					:					:	:				:					:					:					
1/1 Det					:										:					:					:					
SEASON	13	107	8.2	16	2 :	25	334	13.4	39	4	42	677	16.1	79t	5 :	19	326	17.2	70t	3 :	24	465	19.4	93t	4	11	187	17.0	61	1
CAREER	711	9722	13.7	85t	55	107	1385	12.9	62t	11	364	5899	16.2	86t	45	168	2395	14.3	79t	16	124	1733	14.0	93t	10	11	187	17.0	61	1

# INDIVIDUAL STATISTICS, OFFENSE

<b>RECEIVING</b>	T.C	Crabt	ree			A.Quarless D: No Yds Avg Lg TD						Taylo	or			D.	Will	iams			R.G	Grant	t			J.	Stark	(S		
	No	Yds	Avq	Lq	TD	No	Yds	Avq	Lq	TD	: <u>No</u>	Yds	Avq	Lq	TD	No	Yds	Avq	Lq	TD:	No	Yds	Avq	Lq	TD:	No	Yds	Avq	Lq :	TD
9/8 NO	1	4	4.0	4	0	: 0	0	0.0	Ō	0	:	(	Inactive	9)		0	0	0.0	Ō	0 :	1	5	5	5	0:	0	0	0.0	Ō	0
9/18 at Car	0	0	0.0	0	0	. 0	0	0.0	0	0	: 0	0	0.0	0	0	0	0	0.0	0	0 :	3	14	4.7	8	0 :	3	30	10.0	11	0
9/25 at Chi	0	0	0.0	0	0	: 0	0	0.0	0	0	: 0	0	0.0	0	0	0	0	0.0	0	0:	0	0	0.0	0	0:	3	9	3.0	5	0
10/2 Den	0	0	0.0	0	0	: 0	0	0.0	0	0	: 0	0	0.0	0	0	0	0	0.0	0	0 :		(	Inactiv	e)	:	5	38	7.6	16	0
10/9 at Atl	1	15	15.0	15	0	:	(	Inactiv	ve)		: 0	0	0.0	0	0	1	7	7.0	7	0:	1	6`	6.0	´ 6	0:	2	19	9.5	11	0
10/16 StL	0	0	0.0	0	0	:		Inactiv	ve)		: 0	0	0.0	0	0	0	0	0.0	0	0 :	2	27	13.5	15	0:	2	17	8.5	9	0
10/23 at Min	0	0	0.0	0	0	1	21	21.0	Ź1	0	: 0	0	0.0	0	0	0	0	0.0	0	0 :	0	0	0.0	0	0:	3	24	8.0	13	0
11/6 at SD						:					:									:					:					
11/14 Min						:					:									:					:					
11/20 TB						:					:					:				:					:					
11/24 at Det						:					:									:					:					
12/4 at NYG						:					:									:					:					
12/11 Oak						:					:									:					:					
12/18 at KC						:					:									:					:					
12/25 Chi						:					:					:				:					:					
1/1 Det						:					:									:					:					
SEASON	2	19	9.5	15	0	1	21	21.0	21	0	: 0	0	0.0	0	0	1	7	7.0	7	0 :	7	52	7.4	15	0 :	18	137	7.6	16	0
CAREER	6	80	13.3	33	0	22	259	11.8	23	1	: 0	0	0.0	0	0	1	7	7.0	7	0:	80	510	6.4	27	1:	20	152	7.6	16	0

REC	Έľ	VING	A.G	ireer	1			J.ł	Cuhn																						
			No	Yds	Avg	Lg	TD	: No	Yds	Avg	Lg	TD	No	Yds	Avg	Lg	TD I	No	Yds	Avg	Lg	TD	: No	Yds	Avg	Lg	TD	No	Yds A	vg L	g TD
9/8		NO	0	0	0.0	0	0	: 2	7	3.5	7	0	:			_					_		:			_		:			_
9/18	at	Car			(Inactive	)		: 1	7	7.0	7	0	:				:						:					:			
9/25	at	Chi			Inactive	)		: 1	7	7.0	7	0	:				:						:					:			
10/2		Den	0	0	0.0	0	0	: 1	5	5.0	5	0	:				:						:					:			
10/9	at	Atl	1	6	6.0	6	0	: 1	6	6.0	6	0	:				:						:					:			
10/16		StL			(Inactive	)		: 0	0	0.0	0	0	:				:						:					:			
10/23	at	Min	0	0	0.0	0	0	: 1	2	2.0	2t	1	:				:						:					:			
11/6	at	SD						:					;				:						:					:			
11/14		Min						:					:				:						:					:			
11/20		TB						:					:				:						:					:			
11/24	at	Det						:					:				:						:					:			
12/4	at	NYG						:					:				:						:					:			
12/11		Oak						:					:				:						:					:			
12/18	at	KC						:					:				:						:					:			
12/25		Chi						:					:				:						:					:			
1/1		Det						:					:				:						:					:			
SEAS	ON		1	6	6.0	6	0	: 7	34	4.9	7	1	:				:						:					:			
CARE	ER		1	6	6.0	6	0	36	221	6.1	15	7	:				:						:					:			

<b>RUSHING</b>	A.R	odg	ers								R.	Gran	ıt								J.\$	Stark	s							
	Firs	st Ha	ılf			Se	cond	d Hal	f		Fir	st H	alf			Se	con	d Ha	lf		Fir	rst H	alf			Se	con	d Ha	lf	
	No Y	/ds /	Avg	Lg	TD	No	Yds	Avg	Lg	TD:	No	<u>Yds</u>	Avg	Lg	TD	No	Yds	Avg	Lg	TD:	No	Yds	Avg	Lg	TD	No	Yds	Avg	Lg	TD
9/8 NO	4	1	0.3	2	0	0	0	0.0	Ō	0 :	5	26	5.2	10	0	4	14	3.5	8	0	5	30	6.0	17t	- 1	7	27	3.9	9	0
9/18 at Car	3	6	2.0	4	0	2	7	3.5	8	0:	3	14	3.8	9	0	3	11	3.7	6	0 :	1	6	6.0	6	0	8	79	8.9	40	0
9/25 at Chi	0	0	0.0	0	0	1	3	3.0	3	0 :	7	50	7.1	13	0	10	42	4.2	14	0 :	6	12	2.0	8	0	5	-7	-1.4	1	0
10/2 Den	5	21	4.2	11t	1	4	15	3.8	8t	1 :					(1	nactiv	e)			:	6	26	4.3	16	0	7	37	5.3	22	0
10/9 at Atl	0	0	0.0	0	0	1	-1	-1.0	-1	0 :	4	13	3.3	9	0	3	5	1.7	8	0 :	6	30	5.0	11	0	6	10	1.7	5	0
10/16 StL	2	12	6.0	9	0	5	3	0.6	5	0 :	5	17	3.4	6	0	4	8	2.0	3	0:	3	14	4.7	15	0	10	35	3.5	10	0
10/23 at Min	0	0	0.0	0	0	2	8	4.0	9	0:	4	18	4.5	8	0	5	11	2.2	4	0 :	4	18	4.5	16	0	9	57	6.3	20	0
11/6 at SD										:										:										
11/14 Min										:										:										
11/20 TB										:										:										
11/24 at Det										:										:										
12/4 at NYG										:										:										
12/11 Oak										:										:										
12/18 at KC										:										:										
12/25 Chi										:										:										
1/1 Det										:										:										
SEASON 14	40	2.9	11t	1	15	35	2.3	9	1	28	138	4.9	13	0	29	91	3.1	14	0	31 :	136	4.4	17t	1	52	238	4.6	40	0	

# INDIVIDUAL STATISTICS, OFFENSE

<u>PASSING</u>	A.Rod	gers							ı												
9/8 NO 9/18 at Car 9/25 at Chi 10/2 Den 10/16 StL 10/23 at Min 11/6 at SD 11/14 Min 11/20 TB 11/24 at Det 12/4 at NYG 12/11 Oak 12/18 at KC 12/12 Chi 1/1 Det	First F Att Com 24 18 17 10 21 16 21 16 16 12 15 11 20 17	75.0 58.8 76.2 76.2 75.0 73.3	Yds 227 99 185 227 127 234 197	Sk/Yd 1/8 0/0 2/5 1/9 2/12 1/7 2/17	3 0 2	<b>Lg</b> 9 36 39 24 50t 39 93t 26	Int 0 143 0 75 0 134 0 143 0 134 0 142 0 97 0 154 0 124	.6 .4 .0 .4 .7		Att 11 13 17 17 23 14 10	Second Com 9 9 12 13 14 7 7	Half Pct 81.8 69.2 70.6 76.5 60.9 50.0 70.0	Yds 85 209 112 181 269 82 138	Sk/Yd 1/8 1/13 0/0 1/3 2/15 0/0 2/11	0 2 1 2 2	Lg 22 84t 25 61 70t 24 79t	Int 0 0 1 1 0 1 0 0 0 0 0 0 0 0 0 0 0 0 0	Rtng 98.9 151.4 83.5 124.9 130.5 38.4 152.1			
SEASON	134 100	74.6	1296	9/58	11	93t	0 131	.9		105	71	67.6	1076	7/50	9	84t	3	117.8			
9/8 NO 9/18 at Car 9/25 at Chi 10/2 Den 10/9 at Atl 10/16 StL 10/23 at Min 11/6 at SD 11/14 Min 11/20 TB 11/24 at Det 12/4 at Det 12/11 Oak 12/18 at KC 12/25 Chi 1/1 Det SEASON	M.Flyn First H Att Com	lalf <u>Pct</u>	( ( 0 (	Sk/Yd (Did Not P (Did Not P (Did Not P (Did Not P (Did Not P (Did Not P	rlay) rlay) rlay) O rlay)	<b>Lg !</b>		0		1 1	Second Com 0	0.0	(D (D (D (D	Sk/Yd id Not Pla id Not Pla id Not Pla 0/0 id Not Pla id Not Pla id Not Pla	y) y) y) 0 y) y)	<b>Lg</b> 0	<u>Int</u> 1	0.0			
		0.0		0/0			0 0					0.0		0/0				0.0			
9/8 NO 9/18 at Car 9/25 at Chi 10/2 Den 10/9 at Atl 10/16 StL 10/23 at Min 11/6 at SD 11/14 Min 11/20 TB 11/24 at NYG 12/11 Oak 12/18 at KC 12/18 at KC 12/25 Chi 1/1 Det SEASON	G D.Driver First Half No Yds Avg 3 32 10.7 0 0 0.0 1 5 5.0 0 0 0.0 1 7 7.0 0 0 0.0 1 7 7.0 0 0 0.0	16 0 0 5 0 7t 0		0 0 2 15 1 5 2 18 1 6	Avg 9.0 10.0 0.0 7.5 5.0 9.0 6.0	Lg 9 10 0 8t 5 12 6	FTD No. 3 0 4 1 1 1 0 1 1 0 1 1	Finley rst Half Yds Avg 53 17.7 51 12.8 48 12.0 9 9.0 14 14.0 20 20.0 11 11.0	Lg 20 39 24 9 14 20 11	TD 0 0 2 0 0 0	No Yd: 0 1 1 3 3 2 1 3 5 0 1	0 0.0 7 17.0 7 12.3 9 9.5 3 17.1 0 0.0 2 2.0		Fir No No 1 1 7 7 0 2 0 3 1 6	53 1 6 83 1 85 2 49 2 35 1 68 1	If vg 0.6 6.0 11.9 11.3 14.5 1.7 1.3	Lg : 14 6 19 43 39 17 26	TD N 1 0 0 1 0 0 0 0 0 0 0 0 0	1 49 2 36 3 18 2 33 3 47 1 79	Avg 18.0 49.0 18.0 6.0 16.5 15.7 79.0	f Lg TD 22 0 49t 1 25 0 11 0 29t 1 24 0 79t 1
		16	<u> </u>	8 63	7.9	12		206 13.7	33		10 12	0 12.0	27	2 : 28	373 1	5.5	70		7 230 /	21.0	751 3
9/8 NO 9/18 at Car 9/25 at Chi 10/2 Den 10/9 at Atl 10/16 Stl. 10/23 at Min 11/6 at SD 11/14 Min 11/20 TB 11/24 at NYG	G J.Jones  First Half  No Yds Avg 0 0 0.0 1 15 15.0 1 13 13.0 1 14 14.0 1 8 8.0 1 35 35.0 2 31 15.5	Lg 0 0 15 13 15 8 35t 16		4 132 0 0	1.0 0.0 3.7 17.0		F	0 0.0 18 18.0 66 22.0 8 4.0 93 93.0	Lg 36 0 18 50t 7 93t 16	TD 1 0 0 1 0 1 0	No Yd 3 3 1 8 2 2 2 2 1 1 1 1	nd Ha <u>s</u> <u>Avg</u> 2 10.6 4 84.0 2 11.0 5 12.5 9 9.0 1 11.0 5 15.0			35 1 12 1 13 1 14 1 0	7.5 2.0 3.0	<b>Lg</b> 32t 12 13 14 0 0 7	TD N 1 0 0 0 0 0	1 13 0 0 1 61		f Lg TD 0 0 13 0 0 0 61 0 16 0 6 0

#### **INDIVIDUAL STATISTICS, DEFENSE** N.Collins **D.Bishop** M.Burnett J.Bush **R.Francois** H.Green <u>Sk</u> 0-0 <u>Sk</u> 0-0 <u>UT</u> <u>UT</u> 9 $\begin{array}{cc} \underline{\textbf{Sk}} & \underline{\textbf{Int}} \\ 0\text{-}0 & 0\text{-}0 \end{array}$ **Sk** 0.5-5 <u>UT</u> <u>**A**</u> 9/8 NO 9/18 at Car 3 1-13 0-0 6 1-3 1-0 6 1 0-0 0-0 3 0 0-0 0-0 0 0 0-0 0-0 0 0-0 2 1 0 0 0 9/25 at Chi 5 2 0-0 0-0 0 6 0 0-0 2-0 0 1-8 0-0 (Inactive) 0 0 0-0 0-0 0 0 0 0-0 0-0 0 0: 10/2 Den 11 1-8 0-0 0 4 0-0 0-0 0 0 0-0 0-0 0 (Inactive) 0 0 0-0 0-0 0-0 0-0 0 10/9 at Atl 1-11 0-0 0 5 2 5 0-0 0-0 0 0 0-0 1-35 (Inactive) 0 0 0-0 0-0 0: 0 0 0-0 0-0 0 10/16 StL 15 5 0-0 0-0 0 5 0-0 0-0 3 0 0-0 0-0 0 (Injured Reserve) (Inactive) 3 0-0 0-0 0 10/23 at Min 0-0 0-0 0 3 0-0 0-0 2 0 0-0 0-0 2 (Injured Reserve) (Inactive) 0 1 0-0 0-0 0 11/6 at SD 11/14 Min 11/20 TB 11/24 at Det 12/4 at NYG 12/11 Oak 12/18 at KC 12/25 Chi Det 69 15 3-32 0-0 0 38 15 SEASON 1-3 3-0 0 0 0-0 0-0 0: 2 5 0-0 CAREER 184 68 7-61 1-32 11 : 50 18 1-3 4-0 0 0 0-0 0-0 0: 60 85 1-7 0-0 **D.House** J.Lattimore A.Hawk M.Jennings **B.Jones** P.Lee A Sk Int PD : **UT** 0 0 <u>UT</u> $\begin{array}{ccc} \underline{\textbf{Sk}} & \underline{\textbf{Int}} & \underline{\textbf{PD}} \\ 0.5\text{-}5 & 0\text{-}0 & 0 \end{array}$ <u>UT</u> A Sk II (Inactive) Int PD <u>UT</u> 0 <u>Int</u> <u>PD</u> 0-0 **PD** 0 <u>UT</u> **PD** 0 NO 9/8 0-0 0-0 2 9/18 at Car (Inactive) 1 2 1 0 0-0 Ó-0 0 0 0-0 0-0 0 0 0 0-0 0-0 0 0-0 0-0 0 0 1 1 0 0 at Chi (Inactive) 0 0-0 0-0 0 0 0-0 0 0 0-0 0-0 n 0-0 0-0 0-0 9/25 3 0-0 0 0 0 0: 0 0-0 0 (Did Not Play) 2 2 0-0 0-0 0 0 0-0 (Inactive) 0-0 10/2 Den 0-0 0 (Inactive) 0 0-0 0 5 at Atl 0 0 0 0 0 0-0 0 : Ō Ō 0-0 0-0 0 0 0-0 0-0 0 0-0 0-0 0 : 0-0 0-0 0-0 10/9 (Inactive) 0 0 0 6 1-9 0-0 0 0 0-0 0-0 0 0 0-0 0 0-0 0-0 n 0-0 0-0 0 10/16 Stl (Inactive) 0-0 0 0-0 0-0 0 0 0-0 0 at Min 0-0 0-0 0 0-0 0-0 (Inactive) 10/23 11/6 at SD 11/14 Min 11/20 TB 11/24 at Det 12/4 at NYG 12/11 0ak 12/18 at KC 12/25 Chi 1/1 SEASON 0 0 2 0-0 0-0 0 0 0 0-0 0-0 0 : 0 0 0-0 0-0 0 CAREER 0 0 0 0-0 0-0 0: 3 1 0-0 0-0 **C.Matthews** M.Neal C.Peprah R.Pickett B.Raji S.Shields UT A S. (Inactive) **Sk** Int 0-0 Sk Int PD : UT o <u>Sk</u> 0-0 <u>UT</u> 3 **PD** 0 <u>UT</u> 2 <u>UT</u> 5 Int PD 3 9/8 9/18 at Car 3 1-0 0-0 (Inactive) 2 1 0-0 0-0 0 0 0-0 0-0 0 1 1-12 0-0 0-0 0 at Chi 0-0 0-0 0 (Inactive) 0 0-0 0-0 0-0 0-0 0-0 0 : 0 : 0 : 0 : 0 : 0-0 0-0 0-0 1-2 2 3 0-0 0-0 2 0-0 0-0 10/2 Den 0 (Inactive) 1-60 0-0 0-0 0-0 2 0-0 10/9 at Atl 0 (Inactive) 1 0-0 1-8 2 1 4 0-0 0 1 0-0 0 0-0 1 10/16 StL 1-7 0-0 3 (Inactive) 0-0 0-0 0 0-0 0-0 0 3 0-0 0-0 1-0 1-2 6 10/23 at Min 0-0 0-0 0-0 1-0 (Inactive) 11/6 at SD 11/14 Min 11/20 TB 11/24 at Det 12/4 at NYG 12/11 Oak 12/18 at KC 12/25 Chi 1/1 0:30 5 0-0 2-10 5:11 14 0-0 0-0 0:12 13 2-12 0-0 2:16 2 0-0 2-60 SEASON 22 10 3-9 0-0 0 0 0-0 0-0 5 0 : 90 30 0-0 3-10 14 :379 390 9.5-45.5 0-0 31 : 72 559.5-62.5 0-0 119 54 26.5-165.5 1-62 CAREER 2 3 1-9 0-0 5 38 7 0-0 4-60 16 D.Smith V.So'oto E.Walden T.Williams C.Wilson C.Woodson **<u>A</u>** 2 1-13 1 0-0 <u>**A**</u> <u>Sk</u> 0-0 **PD** 0 Sk Int PD : <u>UT</u> 4 <u>Int</u> 0-0 <u>Sk</u> 0-0 <u>Int</u> 0-0 <u>PD</u> 9/8 0 0 0-0 0-0 (Inactive) 4 0-0 0 (Inactive) 0 0-0 0-0 0 6 0-0 9/18 at Car 0 2-6 at Chi 0 0 0-0 0-0 0 (Inactive) 3 2 0-0 0-0 n 0-0 0-0 0-0 0-0 n 9/25 0 2 0-0 0 0-0 10/2 Den 0 0 0-0 0-0 0 0 0-0 0-0 0 3 0-0 0 5 0-0 0 0-0 0-0 0 0-0 1-30 0 : 3 0-0 4 2 10/9 at Atl 0-0 0-0 0 (Inactive) 2 0-0 0 0 0-0 0-0 2 0-0 0-0 0-0 0-0 0 (Inactive) 2 5 0-0 2 0 10/16 Stl n 0 0-0 0-0 0 2 0-0 0-0 n 2 0-0 1 0-0 0-0 0 : 1-6 0-0 0 1 0 0 : 3 10/23 at Min 0-0 0-0 N 0-0 0-0 3 0-0 0 0-0 0-0 0-0 0-0 n : 0-0 6 0-0 11/6 at SD 11/14 Min 11/20 TR 11/24 at Det 12/4 at NYG 12/11 0ak

0 19 16 1-13 0-0 1 20 3 0-0 0-0 9 7 6 0-0 0-0

2 158 33 2-13 16-281 72 19 15

0: 25 7 1-6 5-62 10

O: 734 157 14.5-102 52-895 186

1-1 0-0

12/18 at KC 12/25

SEASON

CAREER

Chi

0-0 0-0 0

0-0 0-0

0 0

0 0 0-0 0-0

0-0 0-0

0 : 38 28 4-41 0-0

# **INDIVIDUAL STATISTICS, DEFENSE**

		J.W	ynn					F.Z	oml	00																				
		UT	Α	Sk	Int	PD	: 1	UT	Α	Sk	Int	PD	: UT	Α	Sk	In	<u>PD</u>	: UT	Α	Sk	Int P	רט: כ	ГА	Sk	Int	PD :	UT	Α	Sk	Int PD
9/8	NO	<u>UT</u> 4	<u><b>A</b></u>	1-0	0-0	0				Inactiv	e)		: -	_				: -	_			- :			_	:		_		
9/18 at	Car	3	2	0-0	0-0	0	:		ì	Inactiv	e)		:					:				:				:				
9/25 at	Chi	2	1	2-16	0-0	0	:			Inactiv			:					:				:								
10/2	Der		1	0-0		Ō				Inactiv			:					:				:								
10/9 at		1	1		0-0	0	•			Inactiv			:					:				:								
10/16	StL	'n	i	0-0		0		4	1 \	0-0		0	:					:				:								
10/23 at			0		0-0	0		•	٠,	Inactiv		•	:					:				:								
11/6 at			U	0 0	0 0	U	:		(	iiiuotiv	0)		:					:				:								
11/14	Mir						:						:					:				:				:				
11/20	TB	'					:						:					:				:				:				
11/24 at							:						:					:				:				:				
12/4 at							:						:					:				:				:				
12/4 at							:						:					:				:								
	Oal	Κ.					:						:					:				:				:	:			
12/18 at							:						:					:				:								
12/25	Chi						:						:					:				:								
1/1	Det						:						<u>:                                    </u>					:				_:								
SEASON		12		3-16		0		4	1	0-0	0-0							:				:								
CAREER	₹	19	13	4.5-26.5	0-0	0		49	23	4-34	0-0	0	:					<u>:</u>				_:_				:				

# **QUARTERBACK SACKS (17-118)**

				-/
9/8		New Orleans:	(3-23)	E.Walden 1-13, J.Wynn 1-0, J.Bush 0.5-5, A.Hawk 0.5-5
9/18	at	Carolina:	(4-28)	D.Bishop 1-13, M.Burnett 1-3, C.Matthews 1-0, B.Raji 1-12
9/25	at	Chicago:	(3-24)	J.Wynn 2-16, J.Bush 1-8
10/2		Denver:	(1-8)	D.Bishop 1-8
10/10	at	Atlanta:	(1-11)	D.Bishop 1-11
10/17		St. Louis:	(3-22)	A.Hawk 1-9, C.Matthews 1-7, C.Woodson 1-6
10/24	at	Minnesota:	(2-2)	C.Matthews 1-2, B.Raji 1-0
10/31	at	San Diego:	, ,	·
11/7		Minnesota:		
11/21		Tampa Bay:		
11/28	at	Detroit:		
12/5	at	New York Giants:		
12/12		Oakland:		
12/19	at	Kansas City:		
12/26		Chicago:		

# **DEFENSIVE FUMBLE STATISTICS**

FORCED FUMBLES (5)
N.Collins — (1) vs. New Orleans, Sept. 8 (M.Colston) S.Shields — (1) vs. New Orleans, Sept. 8 (D.Henderson) M.Burnett — (1) at Carolina, Sept. 18 (S.Smith) D.Bishop — (1) vs. Denver, Oct. 2 (D.Fells) M.Burnett — (1) vs. St. Louis, Oct. 16 (S.Jackson)

# **FUMBLE RECOVERIES (3)**

T.Williams — (1) vs. New Orleans, Sept. 8 (M.Colston) C.Woodson — (1) at Carolina, Sept. 18 (S.Smith) M.Burnett — (1) vs. Denver, Oct. 2 (D.Fells)

SEASON TOTALS: (17-118) D.Bishop 3-32, C.Matthews 3-9, J.Wynn 3-16, B.Raji 2-12, J.Bush 1.5-13, A.Hawk 1.5-14, M.Burnett 1-3, E.Walden 1-13, C.Woodson 1-6

**QUARTERBACK HITS (59)** 

Detroit:

1/2

```
Ć.Matthews 5, E.Walden 2, D.Bishop 1, B.Raji 1, J.Wynn 1
9/8
                New Orleans:
                                 (10)
9/18
                                            C.Matthews 3, E.Walden 2
                     Carolina:
                                 (5)
9/25
                     Chicago:
                                            C.Matthews 6, B.Raji 2, E.Walden 2, J.Wynn 2, D.Bishop 1
       at
                                 (13)
10/2
                      Denver:
                                            C.Matthews 4, E.Walden 2
10/10
                      Atlanta:
                                 (11)
                                            C.Matthews 4, E.Walden 4, J.Bush 1, A.Hawk 1, B.Raji 1
10/17
                    St. Louis:
                                 (6)
                                            C.Matthews 4, A.Hawk 1, E.Walden 1
10/24
                  Minnesota:
                                           E.Walden 4, C.Mattews 3, A.Hawk 1
10/31
       at
                   San Diego:
11/7
                  Minnesota:
11/21
                  Tampa Bay:
11/28
                      Detroit:
       at
12/5
            New York Giants:
       at
12/12
                     Oakland:
12/19
       at
                 Kansas City:
12/26
                     Chicago:
                      Detroit:
```

SEASON TOTALS: (59) C.Matthews 29, E.Walden 17, B.Raji 4, A.Hawk 3, J.Wynn 3, D.Bishop 2, J.Bush 1

# PASSES DEFENSED (54)

```
9/8
                New Orleans:
                                            S.Shields 3, B.Raji 2, J.Bush 1, E.Walden 1, T.Williams 1, C.Woodson 1
                                 (9)
9/18
                     Carolina:
                                 (8)
                                            M.Burnett 2, C.Woodson 2, J.Bush 1, N.Collins 1, A.Hawk 1, C.Matthews 1
9/25
                     Chicago:
                                            M.Burnett 2, T.Williams 2, J.Bush 1, C.Peprah 1, S.Shields 1
10/2
                      Denver:
                                 (6)
                                            C.Peprah 2, M.Burnett 1, A.Hawk 1, S.Shields 1, C.Woodson 1
                                 (7)
                                            C.Peprah 2, T.Williams 2, J.Bush 1, A.Hawk 1, S.Shields 1
10/10
        at
                      Atlanta:
10/17
                    St. Louis:
                                            C.Matthews 3, T.Williams 2, S.Shields 1
10/24
                   Minnesota:
                                            C.Woodson 6, J.Bush 2, T.Williams 2, C.Matthews 1
10/31
                   San Diego:
11/7
                   Minnesota:
11/21
                  Tampa Bay:
11/28
        at
                      Detroit:
12/5
             New York Giants:
        at
12/12
                     Oakland:
12/19
        at
                  Kansas City:
12/26
                     Chicago:
                      Detroit:
```

SEASON TOTALS: (54) C.Woodson 10, T.Williams 9, S.Shields 7, J.Bush 6, M.Burnett 5, C.Matthews 5, C.Peprah 5, A.Hawk 3, B.Raji 2, N.Collins 1, E.Walden 1

### INDIVIDUAL STATISTICS, SPECIAL TEAMS

PUN	ITI	NG	1	Γ.Mast	thay					
			No	<u>Yds</u>	Avg	<u>TB</u>	<u>In20</u>	Lg	Bk	Net
9/8		NO	4	170	42.5	1	0	52	0	14.5
9/18	at	Car	3	116	38.7	0	1	47	0	35.0
9/25	at	Chi	6	229	38.2	0	1	47	0	33.2
10/2		Den	1	49	49.0	0	0	49	0	49.0
10/9	at	Atl	2	85	42.5	0	1	43	0	41.0
10/16		StL	5	222	44.4	1	1	67	0	29.2
10/23	at	Min	3	178	59.3	0	3	65	0	55.3
11/6	at	SD								
11/14		Min								
11/20		TB								
11/24	at	Det								
12/4	at	NYG								
12/11		Oak								
12/18	at	KC								
12/25		Chi								
1/1		Det								
SEAS	ON		24	1049	43.7	2	7	67	0	33.5
CARE	ER		95	4163	43.8	7	32	67	0	36.6

KIC	KII	<u>NG</u>	M.	Crosby				
				_			ickof	
			FC	DAT	Dto	No.	TD	TB
0.70		NO	<u>FG</u>	PAT	Pts	Ret	TB	Pct
9/8		NO	0/0	6/6	6	3	4	57.1
9/18	at	Car	3/3	3/3	12	5	2	28.6
9/25	at	Chi	2/2	3/3	9	3	3	50.0
10/2		Den	0/0	7/7	7	5	2	28.6
10/9	at	Atl	4/4	1/1	13	1	6	85.7
10/16		StL	1/1	3/3	6	2	3	66.7
10/23	at	Min	4/4	3/3	15	3	4	57.1
11/6	at	SD						
11/14		Min						
11/20		TB						
11/24	at	Det						
12/4	at	NYG						
12/11		Oak						
12/18	at	KC						
12/25		Chi						
1/1		Det						
SEAS			14/14 121/151	26/26 214/215	68 577	22 320	24 71	52.2 17.8

### ONSIDE KICK RECOVERIES

### OWN KICKS (1/1)

Success – J.Nelson vs. Den (Oct. 2) Failed –

### **OPPONENT KICKS (0/2)**

Success -

Failed – D.Driver vs. NO (Sept. 8), D.Driver at Car (Sept. 18)

KICKOFF	R	.Cobl	b							
<b>RETURNS</b>	No	Yds	Avg	Lg	TD	No	Yds	Avg	Lg	<u>TD</u>
9/8 NO	2	135	67.5	108t	1	:			_	
9/18 at Car	2	48	24.0	30	0	:				
9/25 at Chi	0	0	0.0	0	0	:				
10/2 Den	2	59	29.5	30	0	:				
10/9 at Atl	3	67	22.3	23	0	:				
10/16 StL	1	16	16.0	16	0	:				
10/23 at Min	3	71	23.7	31	0	:				
11/6 at SD						:				
11/14 Min						:				
11/20 TB						:				
11/24 at Det						:				
12/4 at NYG						:				
12/11 Oak						:				
12/18 at KC						:				
12/25 Chi						:				
<u>1/1</u> Det						:				
SEASON	13	396	30.5	108t	1	:				
CAREER	13	396	30.5	108t	1	:				

ADDITIONAL KICKOFF RETURNS: D.Driver 1-5 at Car (Sept. 18), T.Crabtree 1-11 vs. StL (Oct. 16)

PUNT	F	R.Cob	b								
<b>RETURN</b>	<u>S</u> <u>No</u>	Yds	Avg	FC	Lg	TD: No	<u>Yds</u>	Avg	FC	Lg	TD
9/8 NO	1	5	5.0	0	5	0 :					
9/18 at Car	. 0	0	0.0	2	0	0 :					
9/25 at Chi	5	39	7.8	2	17	0 ;					
10/2 Der	1 2	7	3.5	0	7	0 :					
10/9 at Atl	2	4	2.0	3	3	0 :					
10/16 StL	. 0	0	0.0	2	0	0 :					
10/23 at Mir	1 2	42	21.0	2	42	0 :					
11/6 at SD						:					
11/14 Mir	1					:					
11/20 TB						:					
11/24 at Det						:					
12/4 at NY	G					:					
12/11 Oal	<					:					
12/18 at KC						:					
12/25 Chi						:					
1/1 Det						<u>:</u>					
SEASON	12	97	8.1	11	42	0 :					
CAREER	12	97	8.1	11	42	0 :					

### **SPECIAL TEAMS FUMBLE STATISTICS**

FORCED FUMBLES (0)

**FUMBLE RECOVERIES (0)** 

**BLOCKED KICKS** 

**BLOCKED PUNTS** 

**BLOCKED FIELD GOALS** 

**BLOCKED PATs** 

PACKERS (0)

### **DRIVE STATISTICS**

PACKERS SCORING DRIVES (game-by-game)

PACKERS SCURING DRIVES (game-by-game)										
		<u>Yards</u>	Time	Result	Qtr	Scoring Play	<b>Quarterback</b>			
New Orleans	9	76	4:52	TD	1	Rodgers 7 pass to G.Jennings	Rodgers			
New Orleans	6	36	3:05	TD	1	Rodgers 3 pass to Nelson	Rodgers			
New Orleans	6	80	3:20	TD	1	Rodgers 32 pass to Cobb	Rodgers			
New Orleans	14	80	6:38	TD	2	Starks 17 run	Rodgers			
New Orleans	12	93	6:12	TD	4	Kuhn 1 run	Rodgers			
							Rodgers			
at Carolina						0 1	Rodgers			
						, ,	Rodgers			
at Carolina	8				3	Crosby 19 field goal	Rodgers			
at Carolina					3	, ,	Rodgers			
at Carolina					4	Rodgers 84 pass to Nelson	Rodgers			
at Chicago						Rodgers 6 pass to Finley	Rodgers			
•							Rodgers			
•						, ,	Rodgers			
	8				3	, ,	Rodgers			
	6				4		Rodgers			
							Rodgers			
Denver						Rodgers 11 run	Rodgers			
Denver						Rodgers 17 pass to G.Jennings	Rodgers			
Denver							Rodgers			
Denver							Rodgers			
							Rodgers			
						, ,	Rodgers			
						, ,	Rodgers			
at Atlanta						, ,	Rodgers			
at Atlanta					3	• .	Rodgers			
at Atlanta	-				4		Rodgers			
					4		Rodgers			
							Rodgers			
							Rodgers			
						• .	Rodgers			
						Rodgers 7 pass to Driver	Rodgers			
	-						Rodgers			
						, ,	Rodgers			
						, ,	Rodgers			
	2	80	0:51	TD	3	Rodgers 79 pass to G.Jennings	Rodgers			
	4	32	2:19	TD	3	Rodgers 2 pass to Finley	Rodgers			
at Minnesota	8	39	4:44		3	Crosby 24 field goal	Rodgers			
at Minnesota	4	-5	1:59	FG	3	Crosby 58 field goal	Rodgers			
	Opponent New Orleans New Orleans New Orleans New Orleans New Orleans Are Orleans Are Orleans Are Orleans Are Orleans Are Orleans Are Carolina Are Chicago Are Chicago Are Chicago Are Chicago Are Chicago Denver Denver Denver Denver Denver Denver Denver Denver Are Atlanta Are Atlanta Are Atlanta Are Atlanta	Opponent         Plays           New Orleans         9           New Orleans         6           New Orleans         14           New Orleans         12           at Carolina         11           at Carolina         4           at Carolina         8           at Carolina         7           at Carolina         2           at Chicago         8           at Chicago         11           at Chicago         8           at Chicago         6           Denver         6           Denver         7           Denver         10           Denver         5           Denver         5           Denver         5           Denver         8           at Atlanta         13           at Atlanta         13           at Atlanta         1           at Atlanta         1           at Atlanta         1           at Atlanta         1           at Atlanta         12           St. Louis         5           St. Louis         1           st. Louis         1	Opponent         Plays         Yards           New Orleans         9         76           New Orleans         6         36           New Orleans         14         80           New Orleans         12         93           at Carolina         11         80           at Carolina         4         1           at Carolina         4         1           at Carolina         7         33           at Carolina         2         96           at Chicago         8         80           at Chicago         7         60           at Chicago         8         53           at Chicago         8         53           at Chicago         8         53           at Chicago         6         44           Denver         7         53           Denver         7         53           Denver         10         80           Denver         12         80           Denver         5         86           Denver         8         46           at Atlanta         13         70           at Atlanta         13         70<	Opponent         Plays         Yards         Time           New Orleans         9         76         4:52           New Orleans         6         36         3:05           New Orleans         14         80         6:38           New Orleans         12         93         6:12           at Carolina         11         80         4:50           at Carolina         4         1         1:19           at Carolina         8         67         3:31           at Carolina         7         33         4:23           at Carolina         2         96         0:55           at Chicago         8         80         3:34           at Chicago         8         80         3:35           at Chicago         7         60         3:43           at Chicago         8         53         4:29           at Chicago         8         53	Opponent         Plays         Yards         Time         Result           New Orleans         9         76         4:52         TD           New Orleans         6         36         3:05         TD           New Orleans         14         80         6:38         TD           New Orleans         12         93         6:12         TD           at Carolina         11         80         4:50         TD           at Carolina         5         80         2:37         TD           at Carolina         4         1         1:19         FG           at Carolina         8         67         3:31         FG           at Carolina         7         33         4:23         FG           at Carolina         2         96         0:55         TD           at Chicago         8         80         3:35         TD           at Chicago         7         60         3:43         TD           at Chicago         8         53         4:29         FG           at Chicago         8         53         4:29         FG           at Chicago         8         53         4:29	Opponent         Plays         Yards         Time         Result         Qtr           New Orleans         9         76         4:52         TD         1           New Orleans         6         36         3:05         TD         1           New Orleans         14         80         6:38         TD         2           New Orleans         12         93         6:12         TD         4           at Carolina         11         80         4:50         TD         2           at Carolina         4         1         1:19         FG         3           at Carolina         4         1         1:19         FG         3           at Carolina         8         67         3:31         FG         3           at Carolina         2         96         0:55         TD         4           at Chicago         8         80         3:35         TD         1           at Chicago         7         60         3:43         TD         2           at Chicago         8         53         4:29         FG         3           at Chicago         8         53         4:29         FG	Opponent         Plays Yards         Time New Orleans         Result         Qtr         Scoring Play Nodgers 7 pass to G.Jennings           New Orleans         6         36         3:05         TD         1         Rodgers 3 pass to G.Jennings           New Orleans         6         80         3:20         TD         1         Rodgers 3 pass to Cobb           New Orleans         14         80         6:38         TD         2         Starks 17 run           New Orleans         12         93         6:12         TD         4         Kuhn 1 run           at Carolina         11         80         4:50         TD         2         Kuhn 1 run           at Carolina         5         80         2:37         TD         3         Rodgers 49 pass to G.Jennings           at Carolina         4         1         1:19         FG         3         Crosby 37 field goal           at Carolina         8         67         3:31         FG         3         Crosby 37 field goal           at Chicago         8         80         3:35         TD         1         Rodgers 84 pass to Nelson           at Chicago         7         60         3:43         TD         2         Rodgers 7 p			

Scoring-Drive Length, Regular Season											
Packers Opponent											
<u>Length</u>	<u>TD</u>	FG	<u>TD</u>	FG							
(minus)	0	1	0	0							
0—9	0	1	0	0							
10—19	0	0	0	0							
20—29	0	1	0	1							
30—39	2	2	1	0							
40—49	2	2	0	1							
50—59	2	3	1	2							
60—69	3	3	2	2							
70—79	3	1	5	4							
80—89	9	0	5	0							
90—99	4	0	1	0							
SEASON	25	14	15	10							

Possessions at a glance

		Avg.	*3-Plays	Snaps/
Reg. Season	No.	Snaps	& Out	TD
Packers	79	5.5	13	16.2
Opponent	79	5.6	16	27.8
*—less if turnover	no first	downs or score		

**Game-Opening Drives** 

		•	Pac	kers		Opponent					
Gam	e		Pts	FD	Yds		Pts	FD	Yds		
9/8		NO	7	4	76		0	0	15		
9/18	at	Car	0	0	0		7	6	85		
9/25	at	Chi	7	6	80		0	1	18		
10/2		Den	0	1	56		0	0	5		
10/9	at	Atl	0	3	46		7	6	80		
10/16		StL	3	3	49		0	2	51		
10/23	at	Min	7	6	91		7	2	73		
11/6	at	SD									
11/14		Min									
11/20		TB									
11/24	at	Det									
12/4	at	NYG									
12/11		Oak									
12/18	at	KC									
12/25		Chi									
1/1		Det									
SEAS	ON		24	23	398		21	17	327		

### **Second-Half Opening Drives**

			Pac	kers		Opponent					
Gam	e		<u>Pts</u>	FD	<u>Yds</u>		<b>Pts</b>	FD	Yds		
9/8		NO	0	0	7		3	5	60		
9/18	at	Car	7	2	80		0	0	1		
9/25	at	Chi	0	0	-1		0	0	-9		
10/2		Den	7	6	71		0	3	67		
10/9	at	Atl	0	0	4		0	2	21		
10/16		StL	0	3	37		0	1	32		
10/23	at	Min	7	1	80		0	0	5		
11/6	at	SD									
11/14		Min									
11/20		TB									
11/24	at	Det									
12/4	at	NYG									
12/11		0ak									
12/18	at	KC									
12/25		Chi									
1/1		Det									
SEAS	ON		21	12	278		3	12	177		

### **DRIVE STATISTICS**

### **YARDS-GAINED ANALYSIS**

	1st Down					3rd Down		4th D	4th Down		Season		By Quarter				By Half					
	Att	<u>Yds</u>	Avg	Att	<u>Yds</u>	Avg	Att	<u>Yds</u>	Avg	Att	<u>Yds</u>	Avg	<u>Att</u>	<u>Yds</u>	Avg	<u>1st</u>	2nd	3rd	<u>4th</u>	<u>1st</u>	2nd	OT
Packers	205	1443	7.0	144	899	6.2	86	607	7.1	3	14	4.7	438	2963	6.8	706	848	860	549	1554	1409	-
Opponents	207	1377	6.7	139	816	5.9	90	537	6.0	8	7	0.9	444	2737	6.2	763	654	510	810	1417	1320	-

### **DRIVE ENGINEERING, REGULAR SEASON**

	Drives	Drives ended by												
QB	Started	TD	FG	MFG	<u>PUNT</u>	BLK	DOWN	TO	SAF	CLK	<u>Yielded</u>			
A.Rodgers	77	25	14	0	24	0	2	5	0	7	183			
M.Flynn	2	0	0	0	0	0	0	1	0	1	0			
Packers	79	25	14	0	24	0	2	6	0	8	183			
Opponents	79	15	10	1	27	0	6	16	0	4	107			

### **RED-ZONE EFFICIENCY**

<u>Pack</u>	ers Opponent
Times Penetrated Opponent 20	23
Total Scores	18
Touchdowns	10
Field Goals-Attempts	8-8
Touchdown Percentage	.435
Scoring Percentage	.783
Turnovers	1
Downs	3
Missed Field Goals	0
Time Ran Out	1
Ended Not Trying To Score0	0
Scores From Outside 20	7
Touchdowns9	5
Field Goals	2

### **AVERAGE FIELD POSITION**

AVERMOETTEED TOOTTON		
Season	<b>Packers</b>	Opponent
Drives Started	79	79
Average Field Position	.GB30	OPP26
Drives Started in Plus Territory	13	7
Scores	9	3
Touchdowns	4	2
Field Goals	5	1
Missed Field Goals	0	0
Punts	2	0
Turnovers	0	2
Turnover on Downs	0	2
Ran Out Clock	2	0
Drives Started Inside/At Own 20	16	19

### **GOAL-TO-GO SITUATIONS, REGULAR SEASON**

	Summary							GTG Plays .		
	<u>Total</u>	TD	Pct	FG	MFG	TO	CLK	<u>Plays</u>	TD	Pct
Packers	11	8	.727	3	0	0	0	29	8	.276
Opponents	15	10	.667	3	0	1	1	38	10	.263

### **MISCELLANEOUS**

### **WEEKLY INACTIVES**

9/8		New Orleans:	D.House, M.Jennings, M.Neal, D.Sherrod, V.So'oto, R.Taylor, F.Zombo
9/18	at	Carolina:	A.Green, D.House, M.Neal, D.Sherrod, V.So'oto, T.Williams, F.Zombo
9/25	at	Chicago:	N.Collins, A.Green, D.House, M.Neal, D.Sherrod, V.So'oto, F.Zombo
10/2		Denver:	B.Bulaga, N.Collins, R.Grant, B.Jones, J.Lattimore, M.Neal, F.Zombo
10/9	at	Atlanta:	B.Bulaga, N.Collins, D.House, M.Neal, A.Quarless, V.So'oto, F.Zombo
10/16		St. Louis:	C.Clifton, R.Francois, A.Green, D.House, M.Neal, A.Quarless, V.So'oto
10/23	at	Minnesota:	C.Clifton, R.Dominguez, R.Francois, J.Lattimore, M.Neal, S.Shields, F.Zombo
11/6	at	San Diego:	
11/14		Minnesota:	
11/20		Tampa Bay:	
11/24	at	Detroit:	
12/4	at	New Yourk Giant	S:
12/11		Oakland:	
12/18	at	Kansas City:	
12/25		Chicago:	
1/1		Detroit:	

SEASON TOTALS: M.Neal (7), F.Zombo (6), D.House (5), V.So'oto (5), N.Collins (3), A.Green (3), D.Sherrod (3), B.Bulaga (2), C.Clifton (2), R.Francois (2), J.Lattimore (2), A.Quarless (2), R.Dominguez (1), R.Grant (1), M.Jennings (1), B.Jones (1), S.Shields (1), R.Taylor (1), T.Williams (1)

### TIME SPENT IN THE LEAD

Орро	Packers Trailing		
9/8	NO	55:08	0:00
9/18	at Car		26:57
9/25	at Chi		0:00
10/2	Den		3:14
10/9	at Atl		34:22
10/16	StL		0:00
10/23	at Min		17:58
11/6	at SD		17.00
11/14	Min		
,	TB		
11/24			
12/4	NYG		
12/11	0ak		
,	at KC		
	Chi		
	B 1		
1/1 CE 4 6	Det		00.01
SEAS			82:31
SEAS	SON AVG	41:43	11:47

### **NON-OFFENSIVE SCORES**

REGULAR SEASON

Packers (1): R.Cobb 108-yard kick return vs. NO, Sept. 8; C.Woodson 30-yard interception return vs. Den, Oct. 2

Opponent (1): D.Sproles 72-yard punt return vs. NO, Sept. 8

### **TWO-POINT CONVERSIONS**

Packers (0-1):

Opponent (0-1):

### PENALTIES AND REPLAY CHALLENGES

### **PENALTY STATISTICS**

Regular Season	<b>Packers</b>	Opponent
Times Penalized after Offensive Gain	4	9
Gains Wiped Out, Offensive Penalties	34	150
Touchdowns Cost	0	2
Field Goals Cost	0	0
First Downs Lost	1	2
Intentional Grounding Penalties	0	0
Defensive Pass Interference, Times Flagged	1	4
Yards Given Up	8	43
Defensive 3rd/4th Down Flags (kept drive alive)	1	2
Kick/Punt Return Penalties	5	3
Return Yards Wiped Out	50	98

Touchdowns nullified — GREEN BAY (0): — OPPONENTS (2): C.Newton 18-yard pass to G.Olsen at Carolina (Sept. 18), J.Knox 89-yard punt return at Chicago (Sept. 25)

### **2011 REPLAY CHALLENGES**

### PACKERS (2/4)

<b>Date</b>	, Opp.	Initial Ruling Ruling	
9/25	at Chi	J.Peppers fumble recovery Upheld	
10/2	vs. Den	A.Rodgers 7-yard rush Overturned, A.Rodgers 8-yard rush, Touchdown	
10/2	vs. Den	A.Rodgers intercepted by J.Wilhite Upheld	
10/9	at Atl	M.Ryan 21-yard pass completion to H.Douglas Overturned, Incomplete	

### OPPONENTS (0/0) Date, Opp. Initial Ruling

\_

Ruling

### **REPLAY ASSISTANT (2/3)**

Last two minutes of the half and overtime, scoring plays											
	Date,	Opp.	Initial Ruling	Ruling							
	9/18	at Car	C.Newton 3 pass to B.LaFell TD	Upheld							
	9/25	at Chi	A.Rodgers 7 pass to J.Finley TD	Upheld							
	10/23	at Min	C.Ponder 73 pass to M.Jenkins TD Overturned, down at Green	Bay one							

### 2011 REGULAR-SEASON PENALTIES ACCEPTED (38)

### OFFENSE (24)

False Start (13) — T.Lang twice vs. NO (Sept. 8), twice at Chi (Sept. 25), at Atl (Oct. 9), J.Finley at Car (Sept. 18), at Min (Oct. 23), T.Crabtree at Car (Sept. 18), J.Sitton at Chi (Sept. 25), M.Newhouse at Chi (Sept. 25), C.Clifton at Chi (Sept. 25), R.Cobb vs. StL (Oct. 16), B.Bulaga at Min (Oct. 23)

Holding (5) — C.Clifton at Car (Sept. 18), J.Sitton at Car (Sept. 18), at Atl (Oct. 9), B.Bulaga at Car (Sept. 18), S.Wells vs. Den (Oct. 2)

**Delay of Game (3)** — A.Rodgers twice at Chi (Sept. 25), at Min (Oct. 23)

Offensive Pass Interference (1) — G.Jennings vs. Den (Oct. 2)

Illegal Substitution (1) — Green Bay at

Illegal Shift (1) — G.Jennings at Min (Oct. 23)

### **DEFENSE** (9)

Offsides (2) — C.Matthews vs. NO (Sept. 8), vs. StL (Oct. 16)

Unnecessary Roughness (2) — C.Woodson vs. NO (Sept. 8), A.Hawk at Atl (Oct. 9)

Pass Interference (1) — A.Hawk vs. NO (Sept. 8)

Roughing the Passer (2) — D.Bishop at Car (Sept. 18), C.Matthews at Min (Oct. 23)

Illegal Use of the Hands (2) — C.Woodson at Car (Sept. 18), E.Walden at

### **SPECIAL TEAMS** (5)

**Illegal Block (3)** — J.Kuhn vs. NO (Sept. 8), A.Green vs. Den (Oct. 2), M.Jennings at Min (Oct. 23)

Unsportsmanlike Conduct (1) — Green Bay at Atl (Oct. 9)

Holding (1) — R.Taylor vs. StL (Oct. 16)

### **2011 SUPERLATIVES**

### **LONGEST RETURNS**

### **Packers**

Type	<u>Yards</u>	Opp, Date	<u>Player</u>
Kickoff	108	vs. NO, Sept. 8	R.Cobb
Interception	60	vs. Den, Oct. 2	S.Shields
Interception	35	at Atl, Oct. 9	J.Bush
Punt	42	at Min, Oct. 23	R.Cobb
Kickoff	31	at Min. Oct. 23	R.Cobb

No. of ret. 20-plus yards in length: 11 (7 kickoffs, 3 interceptions, 1 punt) No. of returns 40-plus yards in length: 3 (1 kickoff, 1 interception, 1 punt)

### Opponent

Type	<u>Yards</u>	Opp, Date	Player
Punt	72	vs. NO, Sept. 8	D.Sproles
Kickoff	57	vs. NO, Sept. 8	D.Sproles
Punt	39	vs. StL, Oct. 16	A.Pettis
Kickoff	37	vs. Den, Oct. 2	Q.Cosby
Kickoff	31	vs. Den, Oct. 2	C.Vaughn

No. of ret. 20-plus yards in length: 13 (9 kickoff, 4 punt) No. of returns 40-plus yards in length: 2 (1 kickoff, 1 punt)

### **LONGEST PLAYS FROM SCRIMMAGE**

Yards	Opp.	Play
93t	StL	A.Rodgers to J.Nelson
84t	at Car	A.Rodgers to J.Nelson
79t	at Min	A.Rodgers to G.Jennings
70t	at Atl	A.Rodgers to J.Jones
61	Den	A.Rodgers to R.Cobb

Long run: 40 at 0 22 Dei 20 at 1 17t NO 15 StL J.Starks J.Starks J.Starks J.Starks J.Starks at Car Den at Min NO StL

No. plays 20-plus yards: 31 (28 pass, 3 run) No. plays 40-plus yards: 9 (8 pass, 1 run)

 
 Opponent Yards

 72
 at N

 62
 at N

 45
 StL

 44
 Den
 at Min at Car at Min at Car at Min StL Den Play
C.Ponder to M.Jenkins
C.Newton to S.Smith
A.Peterson
S.Bradford to L.Kendricks
K.Orton to B.Lloyd

Long run: 54 at M 29 at M 28 Den 25 at M 21 NO at Min at Min at Min Den at Min NO A.Peterson A.Peterson W.McGahee A.Peterson P.Thomas

No. plays 20-plus yards: 37 (32 pass, 5 rush) No. plays 40-plus yards: 6 (5 pass, 1 rush)

### WEEKLY INDIVIDUAL STATISTICAL LEADERS

### **PACKERS WEEKLY LEADERS**

	Rush				Receivin	Receiving										
			Scoring	Passing	Carries		Yards	:	Reception	ns :	Yards		Tackles (So	olo)	Sacks	
9/8		New Orleans:	R.Cobb 12	: A.Rodgers 312	: J.Starks	12	J.Starks	57	G.Jennings	7	G.Jennings	89 :	D.Bishop	11	2 tied with	1
9/18	at	Carolina:	M.Crosby 12	: A.Rodgers 308	: J.Starks	9	: J.Starks	85	J.Finley	5	J.Nelson	84:	D.Bishop	9	4 tied with	1
9/25	at	Chicago:	J.Finley 18	: A.Rodgers 297	: R.Grant	17	: R.Grant	92	G.Jennings	9	G.Jennings	119 :	D.Bishop	7	J.Wynn	2
10/2		Denver:	A.Rodgers 12	: A.Rodgers 408	: J.Starks	13	: J.Starks	63	G.Jennings	7	G.Jennings	103 :	D.Bishop	11	D.Bishop	1
10/9	at	Atlanta:	M.Crosby 13	: A.Rodgers 396	: J.Starks	12	J.Starks	40	J.Jones	5	J.Jones	140:	2 tied with	7	D.Bishop	1
10/16		St. Louis:	4 tied with 6	: A.Rodgers 316	: J.Starks	13	J.Starks	49	G.Jennings	6	J.Nelson	104 :	D.Bishop	15	3 tied with	1
10/23	at	Minnesota:	M.Crosby 15	: A.Rodgers 335	: J.Starks	13	J.Starks	75	G.Jennings	7	G.Jennings	147	D.Bishop	11	2 tied with	1
10/30	at	San Diego:		:	:		:	:		:		:				
11/6		Minnesota:		:	:		:	:		:		:			:	
11/14		Tampa Bay:		:	:		:					:			:	
11/20	at	Detroit:		:	:										:	
11/24	at	N.Y. Giants:			:										•	
12/4		Oakland:		•	:		:					:				
12/11	at	Kansas City:		:	:		:					:				
12/18		Chicago:		:	:		:					:				
1/1		Detroit:		:	:		:	:				:				
				:	:		:	:		:		:			:	

### **OPPONENTS WEEKLY LEADERS**

Detroit:

1/1

			Rush						Receiving								
			Scoring	<b>Passing</b>		<b>Carries</b>		Yards	:	Receptio	ns:	Yards	:	Tackles (Solo	)	Sacks	
9/8		New Orleans:	J.Kasay 10	D.Brees	419	M.Ingram	13	M.Ingram	40 :	D.Sproles	7:	D.Henderson 1	00 :	2 tied with	7	2 tied with	1
9/18	at	Carolina:	O.Mare 11:	C.Newton	432	C.Newton	10	C.Newton	53 :	J.Stewart	8:	S.Smith 1	56	J.Anderson	7	C.Johnson	1
9/25	at	Chicago:	3 tied with 6:	J.Cutler	302	M.Forte	9	J.Cutler	11:	M.Forte	7:	J.Knox	84 :	L.Briggs	10	2 tied with	1
10/2		Denver:	E.Decker 12:	K.Orton	273	W.McGahee	15	W.McGahee	103:	B.Lloyd	8:	B.Lloyd 1	36 :	D.Williams	7	V.Miller	2
10/9	at	Atlanta:	2 tied with 6:	M.Ryan	167	M.Turner	16	M.Turner	56:	2 tied with	6:	T.Gonzalez	60 :	S.Weatherspoon	11	: 4 tied with	1
10/16		St. Louis:	Josh.Brown 3:	S.Bradford	321 :	S.Jackson	18	S.Jackson	96:	G.Salas	8 :	D.Alexander	91 :	J.Laurinaitis	8	G.Gibson	1
10/23	at	Minnesota:	R.Longwell 9:	C.Ponder	219	A.Peterson	24	A.Peterson	175:	V.Shiancoe	4 :	M.Jenkins 1	11 :	A.Allen	9	J.Allen	2
10/30	at	San Diego:			:				:		:		:			:	
11/6		Minnesota:			:			:	:		:		:			:	
11/14		Tampa Bay:	:					•	:		:		:			:	
11/20	at	Detroit:	:		:				:		:		:			:	
11/24	at	N.Y. Giants:			:			•	:				:			:	
12/4		Oakland:						•			:		:			•	
12/11	at	Kansas City:							:		:		:			:	
12/18		Chicago:									:					•	

### **TURNOVER STATISTICS AND NOTES**

<b>TAKE</b>	<b>AW</b>	AY A	AN/	ALYS	SIS				
P	ackei	'S	P	ackei	's				
	Take			Give					
	Aways	S	/	<b>Away</b> s	s			NFC	NFL
<u>Int</u>	<u>Fum</u>	<u>Tot</u>	<u>Int</u>	<u>Fum</u>	<u>Tot</u>	Diff	<u>Cum</u>	<u>Rank</u>	<u>Rank</u>
NO 0	1	1	0	0	0	+1	+1	3t	6t
Car 3	1	4	0	1	1	+3	+4	2t	3t
Chi 2	0	2	1	1	2	0	+4	3t	5t
DEN 3	1	4	2	0	2	+2		3	5
Atl 2	0	2	0	1	1	+1	+7	3	4t
STL 1	0	1	1	0	1	0	+7	3	4
Min 2	0	2	0	1	0	+1	+8	2t	3t
BYE -	-	-	-	-	-	-	-	3	4
SD									
MIN									
TB									
Det									
NYG									
OAK									
KC									
CHI									
DET									
Total 13	3	16	4	4	8	+8	+16	3	4

Regular-Season Takeaw	ay Break	down
	<b>Packers</b>	Opponent
Total	16	8
Interceptions	13	4
Fumble Rec	3	4
Points off Turnovers	46	24
Touchdowns	4	3
Field Goals	6	1
Didn't attempt score	1	0
REGULAR-SEASON TOUG Packers (1): C.Woodson 3 return vs. Den, Oct. 2		

2011 RECORD WHEN
When Record
+4 turnover margin0-0
+3 turnover margin1-0
+2 turnover margin1-0
+1 turnover margin3-0
even turnover margin 2-0
-1 turnover margin 0-0
-2 turnover margin 0-0
-3 turnover margin 0-0
-4 turnover margin 0-0
recording 0 takeaways 0-0
recording 1 takeaway 2-0
recording 2 takeaways 3-0
recording 3 takeaways 0-0
recording 4 takeaways 2-0
recording 5 takeaways 0-0
recording 0 giveaways 1-0
recording 1 giveaway 4-0
recording 2 giveaways 2-0
recording 3 giveaways 0-0
recording 4 giveaways 0-0
recording 5 giveaways 0-0
recording 0 interceptions 1-0
recording 1 interception 1-0
recording 2 interceptions 3-0
recording 3 interceptions 2-0
recording 4 interceptions 0-0
surrendering 0 interceptions4-0
surrendering 1 interception2-0
surrendering 2 interceptions1-0
surrendering 3 interceptions0-0
recovering 0 fumbles 4-0
recovering 1 fumble 3-0
recovering 2 fumbles 0-0
recovering 3 fumbles 0-0
losing 0 fumbles 3-0
losing 1 fumble4-0
losing 2 fumbles 0-0
losing 3 fumbles 0-0

### **TAKEAWAY SUMMARY (16)**

HOME GAMES UPPERCASED IN BOLD

IAN	<u>LA</u>	WAY 30	<u>IVIIVIARY (10)</u>
9/8		New Orleans:	T.Williams (fumble recovery)
9/18	at	Carolina:	C.Woodson 3 (two interceptions, fumble recovery), M.Burnett (interception)
9/25	at	Chicago:	M.Burnett 2 (two interceptions)
10/2		Denver:	M.Burnett (fumble recovery), C.Peprah (interception), S.Shields (interception),
			C.Woodson (interception)
10/9	at	Atlanta:	C.Peprah (interception), J.Bush (interception)
10/16		St. Louis:	S.Shields (interception)
10/23	at	Minnesota:	C.Woodson 2 (two interceptions)
10/30	at	San Diego:	
11/6		Minnesota:	
11/14		Tampa Bay:	
11/20	at	Detroit:	
11/24	at	N.Y. Giants:	
12/4		Oakland:	
12/11	at	Kansas City:	
12/18		Chicago:	
1/1		Detroit:	

SEASON TOTALS: C.Woodson 6 (five interceptions, fumble recovery), M.Burnett 4 (three interceptions, fumble recovery), C.Peprah 2 (two interceptions), S.Shields 2 (two interceptions), J.Bush (interception), T.Williams (fumble recovery)

### **GIVEAWAY SUMMARY (8)**

9/8		New Orleans:	(none)
9/18	at	Carolina:	R.Cobb (fumble)
9/25	at	Chicago:	A.Rodgers (interception), J.Starks (fumble)
10/2		Denver:	A.Rodgers (interception), M.Flynn (interception)
10/9	at	Atlanta:	R.Grant (fumble)
10/16		St. Louis:	A.Rodgers (interception)
10/23	at	Minnesota:	R.Cobb (fumble)
10/30	at	San Diego:	
11/6		Minnesota:	
11/14		Tampa Bay:	
11/20	at	Detroit:	
11/24	at	N.Y. Giants:	
12/4		Oakland:	
12/11	at	Kansas City:	
12/18		Chicago:	
1/1		Detroit:	
		· · - <b></b>	

<u>SEASON TOTALS</u>: A.Rodgers (three interceptions), R.Cobb (two fumbles), M.Flynn (interception), R.Grant (fumble), J.Starks (fumble)

### **TAKEAWAY POINTS**

ers (46	5)			
Opp.	Turnover		Result	<b>Points</b>
NO	Fumble		TD	7
at Car	Interception		FG	3
at Car	Fumble		FG	3
at Car	Interception		FG	3
Den	Interception		TD	7
Den	Fumble		TD	7
Den	Interception		TD	7
at Atl	Interception		FG	3
at Min	Interception		FG	3
at Min	Interception		FG	3
	Opp. NO at Car at Car at Car Den Den Den at Atl at Min	NO Fumble at Car Interception at Car Fumble at Car Interception Den Interception Den Interception at Atl Interception at Min Interception	NO Fumble at Car Interception at Car Interception Den Interception Den Fumble Den Interception at Atl Interception at Min Interception	Opp.         Turnover Fumble         Result           NO         Fumble         TD           at Car         Interception         FG           at Car         Interception         FG           Den         Interception         TD           Den         Fumble         TD           Den         Interception         TD           Den         Interception         FG           at Atl         Interception         FG           at Min         Interception         FG

### Opponent (24)

<u>Date</u>	Opp.	Turnover	Result	<u>Points</u>
9/18	at Car	Fumble	FG	3
9/25	at Chi	Fumble	TD	7
10/9	at Atl	Fumble	TD	7
10/23	at Min	Fumble	TD	7

### **PLAYER PARTICIPATION**

NFL WEEK	1	2	3	4	5	6	7	8	9	10	11 12	13		16			ason		
<u>Player</u>	NO	at CAR	at CHI	DEN	at ATL	STL	at MIN	at SD	MIN	TB	at DET at NY	G OAI	K at KC	CHI	DET		<u>GS</u> D		
Bishop, Desmond	MLB	MLB	MLB	MLB	MLB	MLB	MLB									7	7	0	0
Borel, Diondre	PS	PS	PS	PS	PS	PS	PS									-	-	-	-
Bulaga, Bryan	RT	RT	RT	INA	INA	RT	RT									5	5	0	2
Burnett, Morgan	SS	SS	FS	FS	FS	FS	FS									7	7	0	0
Bush, Jarrett	SUB	SUB	SUB	SUB	SUB	SUB	3CB									7	1	0	0
Clifton, Chad	LT	LT	LT	LT	LT	INA	INA									5		0	2
Cobb, Randall	SUB	SUB	SUB	SUB	SUB	SUB	SUB									7	0	0	0
Collins, Nick	FS	FS	INA	INA	INA	IR	IR									2	2	0	3
Crabtree, Tom	SUB	TE	TE	SUB	TE	TE	SUB									7	4	0	0
Crosby, Mason	SUB	SUB	SUB	SUB	SUB	SUB	SUB									7	0	0	0
Dietrich-Smith, Evan	n SUB	SUB	SUB	SUB	SUB	SUB	SUB									7	0	0	0
Dominguez, Ray	PS	PS	PS	PS	PS	DNP	INA									0		1	1
Driver, Donald	WR	WR	WR	WR	WR	SUB	WR									7		0	0
Finley, Jermichael	TE	SUB	TE	TE	TE	SUB	TE									7	5	0	0
Flynn, Matt	DNP	DNP	DNP	SUB	DNP	DNP	DNP									1	0	6	0
Francois, Robert	SUB	SUB	SUB	SUB	SUB	INA	INA									5	0	0	2
Genus, Sampson	PS	PS	PS	PS	PS	PS	PS									-	-	-	-
Goode, Brett	SUB	SUB	SUB	SUB	SUB	SUB	SUB									7	0	0	0
Grant, Ryan	RB	RB	RB	INA	RB	RB	RB									6	6	0	1
Green, Alex	SUB	INA	INA	SUB	SUB	INA	SUB									4	0	0	3
Green, Howard	SUB	SUB	SUB	SUB	SUB	SUB	SUB									7	0	0	0
Gurley, Tori	PS	PS	PS	PS	PS	PS	PS									-	-	-	-
Guy, Lawrence	IR	IR	IR	IR	IR	IR	IR									-	-	-	-
Harrell, Graham	PS	PS	PS	PS	PS	PS	PS									-	-	-	-
Hawk, A.J.	BLB	BLB	BLB	BLB	BLB	BLB	BLB									/	7	0	0
House, Davon	INA	INA	INA	DNP	INA	INA	SUB									1	0	1	5
Jennings, Greg	WR	WR	WR	WR	WR	WR	WR									/	7	0	0
Jennings, M.D.	INA	SUB	SUB	SUB	SUB	SUB	SUB									6 6	0	0	1
Jones, Brad Jones, James	SUB SUB	SUB SUB	SUB SUB	INA SUB	SUB SUB	SUB SUB	SUB SUB									7	0	0	1
Jones, Johnny	-	-	PS	PS	PS	PS	PS									-	0	0	0
Kuhn, John	SUB	FB	SUB	SUB	SUB	FB	FB									7	3	0	0
Lang, T.J.	LG	LG	LG	LG	LG	LG	LG									7	7	0	0
Lattimore, Jamari	SUB	SUB	SUB	INA	SUB	SUB	INA									5	0	0	2
Lee, Pat	SUB	SUB	SUB	SUB	SUB	SUB	SUB									7	0	0	0
Masthay, Tim	SUB	SUB	SUB	SUB	SUB	SUB	SUB									7	0	0	0
Matthews, Clay	LOLB	LOLB	LOLB	LOLB	LOLB	LOLB	LOLB									7	7	0	0
Neal, Mike	INA	INA	INA	INA	INA	INA	INA									0	0	0	7
Nelson, Jordy	3WR	SUB	SUB	3WR	SUB	WR	SUB									7	3	0	0
Newhouse, Marshal	II SUB	SUB	SUB	RT	RT	LT	LT									7	4	0	0
Newton, Cecil	-	-	-	-	-	PS	PS									-	-	-	-
Peprah, Charlie	SUB	SUB	SS	SS	SS	SS	SS									7	5	0	0
Pickett, Ryan	LDE	LDE	LDE	LDE	LDE	LDE	LDE									7	7	0	0
Quarless, Andrew	SUB	SUB	SUB	SUB	INA	INA	SUB									5	0	0	2
Raji, B.J.	NT	NT	NT	NT	NT	NT	NT									7	7	0	0
Rodgers, Aaron	QB	QB	QB	QB	QB	QB	QB									7	7	0	0
Ross, Brandian	PS	PS	PS	PS	PS	PS	PS									-	-	-	-
Saine, Brandon	PS	PS	PS	PS	PS	PS	PS									-	-	-	-
Sherrod, Derek	INA	INA	INA	SUB	SUB	DNP	DNP									2	0	2	3
Shields, Sam	3CB	RCB	3CB	SUB	SUB	SUB	INA									6	3	0	1
Sitton, Josh	RG	RG	RG	RG	RG	RG	RG									7	7	0	0
Smith, D.J.	SUB	SUB	SUB	SUB	SUB	SUB	SUB									1	0	0	0
Smithson, Shaky	IR	IR	IR	IR	IR INA	IR	IR									2	0	0	5
So'oto, Vic	INA	INA SUB	INA	SUB RB	SUB	INA	SUB SUB									7	1	0	0
Starks, James	SUB INA	SUB	SUB SUB	SUB	SUB	SUB SUB	SUB									6		0	1
Taylor, Ryan Walden, Erik	ROLB	ROLB	ROLB	ROLB	ROLB	ROLB	ROLB									7	7	0	0
Wells, Scott	C	C	C	C	C	C	C									7	7	0	0
West, Chastin	PS	PS	-	-		-	-									-	-	-	-
Williams, D.J.	SUB	SUB	SUB	SUB	SUB	SUB	SUB									7	0	0	0
Williams, Tramon	RCB	INA	RCB	RCB	RCB	RCB	RCB									6	-	0	1
Wilson, C.J.	SUB	SUB	SUB	SUB	SUB	SUB	SUB									7		0	Ö
Woodson, Charles	LCB	LCB	LCB	LCB	LCB	LCB	LCB									7	7	0	0
Wynn, Jarius	SUB	RDE	SUB	RDE	RDE	RDE	SUB									7		0	0
Zombo, Frank	INA	INA	INA	INA	INA	SUB	INA									1	0	0	6
STARTERS IN B	OLD AT	POSITIO	N; DNP-	<ul><li>Did not</li></ul>	play; INA -	<ul> <li>Inactive</li> </ul>	; IR — Inji	ired reserv	re; PS — F	Practice so	quad; SUB — Subs	titute; 5D	B — started a	s fifth def	fensive back;	5LB -	– sta	rted a	s fifth

STARTERS IN BOLD AT POSITION; DNP — Did not play; INA — Inactive; IR — Injured reserve; PS — Practice squad; SUB — Substitute; 5DB — started as fifth defensive back; 5LB — started as fifth linebacker; 2TE — started as second tight end; 3WR — started as third wide receiver; 3CB — started as third cornerback

### SEASON-HIGHS/W-L BREAKDOWN

### **INDIVIDUAL**

Longest Scoring Run — 17, J.Starks, Sept. 8 vs. New Orleans Longest Non-Scoring Run — 40, J.Starks, Sept. 18 at Carolina Longest Scoring Pass — 93, J.Nelson, Oct. 16 vs. St. Louis Longest Non-Scoring Pass — 61, R.Cobb, Oct. 2 vs. Denver Longest Kickoff Return — 108, R.Cobb, Sept. 8 vs. New Orleans Longest Punt Return — 42, R.Cobb, Oct. 23 at Minnesota Longest Interception Return — 60, S.Shields, Oct. 2 vs. Denver Longest Punt — 67, T.Masthay, Oct. 16 vs. St. Louis Longest Field Goal - 58, M.Crosby, Oct. 23 at Minnesota Most Field Goals Attempted — 4, twice, most recently M.Crosby, Oct. 23 at Minnesota

Most Field Goals Made — 4, twice, most recently M.Crosby, Oct. 23 at Minnesota Most Touchdowns — 3, J.Finley, Sept. 25 at Chicago

Most Rushing Attempts - 17, R.Grant, Sept. 25 at Chicago Most Rushing Yards — 92, R.Grant, Sept. 25 at Chicago Most Passing Attempts - 39, A.Rodgers, Oct. 9 at Atlanta

Most Passing Yards — 408, A.Rodgers, Oct. 2 vs. Denver Most Touchdown Passes - 4, A.Rodgers, Oct. 2 vs. Denver

Most Receptions — 9, G.Jennings, Sept. 25 at Chicago Most Receiving Yards — 147, G.Jennings, Oct. 23 at Minnesota Most Total Yards from Scrimmage — 147, G.Jennings, Oct. 23 at Minnesota

Most Defensive Interceptions - 2, three times, most recently C.Woodson, Oct. 23 at Minnesota Most Tackles — 20, D.Bishop, Oct. 16 vs. St. Louis Most Solo Tackles — 15, D.Bishop, Oct. 16 vs. St. Louis Most Sacks — 2, J.Wynn, Sept. 25 at Chicago

Most Passes Defensed — 6, C. Woodson, Oct. 23 at Minnesota

### TEAM

Offensive Most...

First Downs - 26, Oct. 2 vs. Denver Rushing Attempts — 32, Oct. 16 vs. St. Louis Rushing Yards —124, Sept. 18 at Carolina
Pass Attempts — 39, twice, most recently Oct. 9 at Atlanta

Completions - 29, Oct. 2 vs. Denver TDs Thrown — 4, Oct. 2 vs. Denver Int. Thrown — 2, Oct. 2 vs. Denver

Net Passing Yards — 396, Oct. 2 vs. Denver

Offensive Plays — 69, twice, most recently Oct. 2 vs. Denver Total Offense — 507, Oct. 2 vs. Denver

Time of Possession — 37:29, Sept. 25 at Chicago

Turnovers — 2, twice, most recently Oct. 2 vs. Denver

Fumbles — 1, four times, most recently Oct. 23 at Minnesota

Fumbles Lost-1, four times, most recently Oct. 23 at Minnesota

Longest Scoring Drives

Plays — 14, Sept. 8 vs. New Orleans Yards — 96, Sept. 18 at Carolina Time — 7:00, Oct. 9 at Atlanta

Shortest Scoring Drives

Plays - 1, twice, most recently Oct. 16 vs. St. Louis

Yards — -5, Oct. 23 at Minnesota Time — 0:11, Oct. 9 at Atlanta

Defensive Fewest...

First Downs Allowed — 12, Sept. 25 at Chicago Rushing Att. Allowed — 12, Sept. 25 at Chicago Rushing Yards Allowed — 13, Sept. 25 at Chicago Pass Att. Allowed — 32, three times, most recently Oct. 23 at Minnesota Pass Comp. Allowed — 13, Oct. 23 at Minnesota Net Passing Yards Allowed - 156, Oct. 9 at Atlanta

Total Plays Allowed — 52, Sept. 25 at Chicago Total Yards Allowed — 251, Oct. 9 at Atlanta

### Defensive Most...

Takeaways — 4, twice, most recently Oct. 2 vs. Denver Interceptions - 3, twice, most recently Oct. 2 vs. Denver Fumbles Forced — 1, four times, most recently Oct. 16 vs. St. Louis Fumbles Recovered — 1, three times, most recently Oct. 2 vs. Denver Passes Defensed — 9, twice, most recently Oct. 23 at Minnesota Sacks — 4, Sept. 18 at Carolina

201	1 regular se	eason	2010	regular se	ason	2009 r	egular sea	son	1992-pr	esent	
Home	Road	Overall:	Home	Road	Overall	: Home	Road	Overall	: Home	Road	Overall
Overall	4-0	7-0	7-1	3-5	10-6	6-2	5-3	11-5	117-38	80-78	195-116
On Grass3-0	2-0	5-0	7-1	1-2	8-3	6-2	3-2	9-4	117-38	45-31	162-69
On Artificial Surfaces	2-0	2-0	0-0	2-3	2-3	0-0	2-1	2-1	0-0	33-47	33-47
In Open-Air Stadiums	2-0	5-0	7-1	2-3	9-4	: 6-2	2-2	8-4	: 117-38	50-48	167-86
In Indoor Stadiums0-0	2-0	2-0	0-0	1-2	1-2	: 0-0	3-1	3-1	: 0-0	28-29	28-29
vs. Division Opponents0-0	2-0	2-0 :	3-0	1-2	4-2	: 2-1	2-1	4-2	: 53-13	36-33	90-46
vs. NFC	4-0	6-0 :	6-0	2-4	8-4	· 5-1	4-2	9-3	91-25	60-58	151-83
vs. AFC	0-0	1-0	1-1	1-1	2-2	: 1-1	1-1	2-2	: 26-13	18-20	44-33
When scoring first	1-0	3-0 :	5-1	2-4	7-5	6-1	3-1	9-2	79-15	50-32	129-47
When Opponent scored first1-0	3-0	4-0 :	2-0	1-1	3-1	: 0-1	2-2	2-3	37-23	28-46	65-69
In overtime	0-0	0-0 :	0-1	0-1	0-2	: 0-0	0-0	0-0	5-3	1-5	6-8
When leading after first quarter	1-0	4-0	3-1	1-2	4-3	÷ 4-1	3-1	7-2	: 65-11	43-20	108-31
When leading at halftime	1-0	4-0	5-0	3-3	8-3	: 6-0	5-1	11-1	90-8	61-24	151-32
When leading after third quarter3-0	4-0	7-0 :	6-0	3-4	9-4	÷ 5-0	4-1	9-1	96-5	72-20	168-25
When trailing after first quarter0-0	2-0	2-0	1-0	2-0	3-0	: 0-1	1-1	1-2	24-20	13-36	37-56
When trailing at halftime0-0	3-0	3-0	2-0	0-1	2-1	: 0-1	0-2	0-3	18-25	14-48	32-73
When trailing after third quarter	0-0	0-0	0-1	0-1	0-2	1-2	1-2	2-4	13-30	3-58	16-88
When tied at halftime	0-0	0-0	0-1	0-1	0-2	0-1	0-0	0-1	9-5	3-6	12-11
On Thursday	0-0	1-0	0-0	0-0	0-0	0-0	1-0	1-0	2-0	3-5	5-5
On Friday	0-0	0-0 :	0-0	0-0	0-0	: 0-0	0-0	0-0	: 0-0	1-0	1-0
On Saturday	0-0	0-0 :	0-0	0-0	0-0	: 0-0	0-0	0-0	: 1-0	2-0	3-0
On Sunday/Early Games	1-0	2-0	3-1	2-3	5-4	3-1	3-1	6-2	79-23	36-40	115-63
On Sunday/Late Afternoon Games	2-0	3-0	2-0	1-0	3-0	1-1	1-1	2-2	: 18-8	16-17	34-25
On Sunday/Night Games0-0	1-0	1-0	2-0	0-1	2-1	: 1-0	0-0	1-0	9-2	8-2	17-4
On Monday	0-0	0-0	0-0	0-1	0-1	1-0	0-1	1-1	9-5	11-14	20-19
When Packers had 100-yard rusher	0-0	0-0	0-0	0-1	0-1	: 1-0	2-0	3-0	33-8	25-8	58-16
When Packers had 100-yard receiver 2-0	3-0	5-0	5-1	1-2	6-3	· 4-0	2-3	6-3	: 53-14	31-28	84-42
When Packers had 300-yard passer3-0	3-0	6-0	1-1	1-2	2-3	: 2-0	1-2	3-2	26-11	23-15	49-26
When Opponent had 100-yard rusher	1-0	2-0	1-0	1-1	2-1	0-1	1-0	1-1	: 119-16	16-23	35-39
When Opponent had 100-yard receiver 2-0	2-0	4-0	2-1	0-1	2-2	2-0	0-1	2-1	34-13	21-28	55-41
When Opponent had 300-yard passer 2-0	2-0	4-0	2-0	0-1	2-1	0-0	0-1	0-1	14-7	11-14	25-21
		:									

### TRANSACTIONS BY DATE

3/2 Waived LB A.J. Hawk, TE Donald Lee 9/3 and S Derrick Martin 3/3 Re-signed LB A.J. Hawk 3/4 Re-signed S Charlie Pepeah Signed WR Diondre Borel, S Anthony 7/28 Bratton, T Ray Dominguez, C Sampson Genus, WR Tori Gurley, FB Jon Hoese, S M.D. Jennings, LB Elijah Joseph, LB Jamari Lattimore, CB Brandian Ross, RB Brandon Saine, T Theo Sherman, WR Shaky Smithson, LB Vic So'oto and WR Kerry Taylor 7/29 Waived LB Nick Barnett, LB Brandon Chillar, DE Justin Harrell, LB Brady Poppinga and T Mark Tauscher released; S Michael Greco and LB Curtis Young; Signed WR Randall Cobb, TE D.J. Williams, G Caleb Schlauderaff, LB D.J. Smith, LB Ricky Elmore, TE Ryan Taylor, DE 9/4 Lawrence Guy, DE Chris Donaldson, DE Elisha Joseph Signed T Derek Sherrod, RB Alex 7/30

Green and CB Davon House: Re-signed K Mason Crosby, TE Spencer Havner and WR Brett 9/20 9/21

7/31 Re-signed FB John Kuhn Re-signed WR James Jones 8/1 8/3 Signed LB K.C. Asiodu Waived LB Diyral Briggs 8/15 Waived TE Spencer Havner, T Theo 8/28 Sherman and WR Brett Swain

Waived WR Antonio Robinson, LB 8/30 K.C. Asiodu and G Adrian Battles Waived WR Diondre Borel, S 10/31 Anthony Bratton, T Chris Campbell, T/G Ray Dominguez, NT Chris Donaldson, LB Ricky Elmore, C Sampson Genus, CB Josh Gordy, WR Tori Gurley, QB Graham Harrell, FB Jon Hoese, LB Cardia Jackson, DE Eli Joseph, LB Elijah Joseph and S Anthony Levine, C/G Nick McDonald, RB Dimitri Nance waived, CB Brandian Ross, NT Jay Ross, RB Brandon Saine, WR Kerry Taylor, S/CB Brandon Underwood and WR Chastin West; Traded FB Quinn Johnson to Tennessee Titans for undisclosed draft choice: Traded G Caleb Schlauderaff to New York Jets for undisclosed draft choice; Placed DE Lawrence Guy and WR Shaky Smithson on injured reserve Signed WR Diondre Borel, T/G Ray

Dominguez, C Sampson Genus, WR Tori Gurley, QB Graham Harrell, CB Brandian Ross, RB Brandon Saine and WR Chastin West to practice squad

WR Chastin West signed by Jacksonville Jaguars

Signed DL Johnny Jones to practice squad

10/12

10/13

Signed G/T Ray Dominguez to active roster; Placed S Nick Collins on injured reserve

Signed C/G Cecil Newton to practice squad

Signed RB Brandon Saine to active roster; Placed RB Alex Green on injured reserve; Signed S Anthony Levine and C./G Paul Fenaroli to practice squad; Waived C/G Cecil Newton from practice squad

### TRANSACTIONS BY PLAYER

Asiodu, K.C. - LB 8/3/11 Signed 8/28/11 Waived Barnett, Nick - LB 7/29/11 Waived Battles, Adrian - G 8/28/11 Waived Borel, Diondre - WR 7/28/11 Signed 9/3/11 Waived 9/4/11 Signed to practice squad Bratton, Anthony - S 9/3/11 Waived Briggs, Diyral - LB 8/15/11 Waived Campbell, Chris - T 9/3/11 Waived Chillar, Brandon - LB 7/29/11 Waived Cobb, Randall - WR 7/29/11 Signed Collins, Nick - S 10/12/11 Placed on injured reserve (neck) Crosby, Mason - K 7/30/11 Re-signed Dominguez, Ray - T 7/28/11 Signed 9/3/11 Waived 9/4/11 Signed to practice squad 10/12/11 Signed to active roster Donaldson, Chris - DE 7/29/11 Signed 9/3/11 Waived Elmore, Ricky - LB 7/29/11 Signed

Waived

Signed

Waived 9/4/11 Signed to practice squad

10/31/11 Signed to practice squad

Fenaroli, Paul - C/G

Genus, Sampson - C

9/3/11

7/28/11

9/3/11

Gordy, Josh – CB 9/3/11 Waived Greco, Michael - S 7/29/11 Waived Green, Alex - RB 7/30/11 Signed 10/31/11 Placed on injured reserve (knee) Gurley, Tori - WR 7/28 /11 Signed 9/3/11 Waived 9/4/11 Signed to practice squad Guy, Lawrence - DE 7/29/11 Signed 9/3/11 Placed on injured reserve (concussion) Harrell, Graham - QB Waived 9/3/11 9/4/11 Signed to practice squad Harrell, Justin - DE 7/29/11 Waived Havner, Spencer - TE 7/30/11 Re-signed 8/28/11 Waived Hawk, A.J. - LB 3/2/11 Waived 3/3/11 Re-signed Hoese, Jon - FB 7/28/11 Signed 9/3/11 Waived House, Davon - CB 7/30/11 Signed Jackson, Cardia - LB 9/3/11 Waived Jennings, M.D. - S 7/28/11 Signed Johnson, Quinn - FB 9/3/11 Traded to Tennessee Titans Jones, James - WR 8/1/11 Re-signed

Jones, Johnny – DL

9/21/11 Signed to practice squad

7/28/11 9/3/11 Waived Joseph, Eli – DE 7/29/11 Signed Waived 9/3/11 Kuhn, John - FB 7/31/11 Re-signed Lattimore, Jamari - LB 7/28/11 Signed Lee, Donald - TE 3/2/11 Waived Levine, Anthony - S 9/3/11 Waived 10/31/11 Signed to practice squad Martin, Derrick - S 3/2/11 Waived McDonald, Nick - C/G 9/3/11 Waived Nance, Dimitri - RB 9/3/11 Waived Newton, Cecil - C/G 10/13/11 Signed to practice squad 10/31/11 Released from practice squad Peprah, Charlie - S 3/4/11 Re-signed Poppinga, Brady - LB Waived 7/29/11 Robinson, Antonio - WR 8/28/11 Waived Ross, Brandian - CB 7/28/11 Signed 9/3/11 Waived 9/4/11 Signed to practice squad Ross, Jay - NT 9/3/11 Waived Saine, Brandon - RB 7/28/11 Signed 9/3/11 Waived 9/4/11 Signed to practice squad 10/31/11 Signed to active roster

Joseph, Elijah – LB Schlauderaff, Caleb - G Signed 7/29/11 Signed 9/3/11 Traded to New York Jets Sherman, Theo - T 7/28/11 Signed 8/28/11 Waived Sherrod, Derek - T 7/30/11 Signed Smith, D.J. - LB 7/29/11 Signed Smithson, Shaky - WR 7/28/11 Signed 9/3/11 Placed on injured reserve (shoulder) So'oto, Vic - LB 7/28/11 Signed Swain, Brett - WR 7/30/11 Re-signed 8/28/11 Waived Tauscher, Mark - T 7/29/11 Waived Taylor, Kerry - WR 7/28/11 Signed 9/3/11 Waived **Taylor, Ryan – TE** 7/29/11 Signed Underwood, Brandon - S/CB 9/3/11 Waived West, Chastin - WR 9/3/11 Waived 9/4/11 Signed to practice squad 9/20/11 Signed by Jacksonville Jaguars Williams, D.J. - TE 7/29/11 Signed Young, Curtis - LB 7/29/11 Waived

### THE LAST TIME

Regular-Season Games Only

**RUSHING** 

200 Yards Rushing, Individual
BY PACKERS — Ahman Green, Dec. 28, 2003, vs. Denver (218 yards)
BY OPPONENT — Shaun Alexander, Nov. 27, 2006, at Seattle (201 yards)

100 Yards Rushing, Individual
BY PACKERS — Brandon Jackson, Oct. 10, 2010, at Washington (115 yards)
BY OPPONENT — Adrian Peterson, Oct. 23, 2011, at Minnesota (175 yards)

100 Yards Rushing, Individual, One Half
BY PACKERS — Ryan Grant, Oct. 25, 2009, at Cleveland (100 yards in second half)
BY OPPONENT — Adrian Peterson, Oct. 23, 2011, at Minnesota (106 yards in

second half)

100 Yards Rushing and Receiving, Individual
BY PACKERS — Never
BY OPPONENT — Darrin Nelson, Nov. 13, 1983, at Minnesota (119 yards rushing, 137 receiving)

Two 100-Yard Rushers
BY PACKERS — Ryan Grant (106 yards) and DeShawn Wynn (106), Dec. 28, 2008, vs. Detroit

BY OPPONENT — Tony Dorsett (149 yards) and Robert Newhouse (101), Nov. 12, 1978, vs. Dallas at Milw.

Two 100-Yard Rushers and Two 100-Yard Receivers
BY PACKERS — Ryan Grant (106 yards) and DeShawn Wynn (106), Dec. 28, 2008, vs. Detroit, Donald Driver (111 yards) and Greg Jennings (101 yards), Dec. 28, 2008, vs. Detroit\* BY OPPONENT — Never

\*First time in NFL history

Four Touchdowns Rushing, Individual
BY PACKERS — Dorsey Levens, Jan. 2, 2000, vs. Arizona (8, 1, 5, 1 yards)
BY OPPONENT — DeAngelo Williams, Nov. 30, 2008, vs. Carolina (1, 1, 1, 1 yards)

Three Touchdowns Rushing, Individual
BY PACKERS — Ahman Green, Oct. 20, 2002, vs. Washington (24, 2, 8 yards)
BY OPPONENT — DeAngelo Williams, Nov. 30, 2008, vs. Carolina (1, 1, 1, 1 vards)

Two Touchdowns Rushing, Individual

BY PACKERS — Aaron Rodgers, Oct. 2, 2011, vs. Denver (11, 8 yards) BY OPPONENT — DeAngelo Williams, Nov. 30, 2008, vs. Carolina (1, 1, 1, 1 yards)

**PASSING** 

400 Yards Passing, Individual

BY PACKERS — Aaron Rodgers, Oct. 2, 2011, vs. Denver (408 yards) BY OPPONENT — Cam Newton, Sept. 18, 2011, at Carolina (432 yards)

300 Yards Passing, Individual
BY PACKERS — Aaron Rodgers, Oct. 23, 2011, at Minnesota (335 yards)
BY OPPONENT — Sam Bradford, Oct. 16, 2011, vs. St. Louis (321 yards)

Five Touchdown Passes, Individual
BY PACKERS — Brett Favre, Sept. 27, 1998, at Carolina (25, 21, 20, 4, 33 yards)
BY OPPONENT — Donovan McNabb, Dec. 5, 2004, at Philadelphia (41, 9, 41, 6, 12 yards)

Four Touchdown Passes, Individual
BY PACKERS — Aaron Rodgers, Oct. 2, 2011, vs. Denver (50, 17, 16, 8 yards)
BY OPPONENT — Brett Favre, Nov. 1, 2009, vs. Minnesota (12, 51, 2, 16 yards)

Three Touchdown Passes, Individual
BY PACKERS — Aaron Rodgers, Oct. 23, 2011, at Minnesota (2, 79, 2 yards)
BY OPPONENT — Kyle Orton, Oct. 2, 2011, vs. Denver (5, 33, 7 yards)

Six Interceptions Thrown, Individual

BY PACKERS — Tom O'Malley, Sept. 17, 1950, vs. Detroit BY OPPONENT — Don Horn, Sept. 26, 1971, vs. Denver at Milw.

Five Interceptions Thrown, Individual
BY PACKERS — Brett Favre, Oct. 30, 2005, at Cincinnati
BY OPPONENT — Rich Gannon, Oct. 28, 1990, vs. Minnesota at Milw.

Four Interceptions Thrown, Individual
BY PACKERS — Brett Favre, Dec. 25, 2005, vs. Chicago
BY OPPONENT — Eli Manning, Dec. 26, 2010, vs. N.Y. Giants

### **RECEIVING**

10 or More Receptions, Individual
BY PACKERS — Donald Driver, Nov. 22, 2007, at Detroit (10 receptions)
BY OPPONENT — Tony Gonzalez, Nov. 4, 2007, at Kansas City (10 receptions)

**200 Yards Receiving, Individual**BY PACKERS — Javon Walker, Sept. 26, 2004, at Indianapolis (200 yards)
BY OPPONENT — Jim Phillips, Nov. 16, 1958, vs. L.A. Rams (208 yards)

100 Yards Receiving, Individual
BY PACKERS — Greg Jennings, Oct. 23, 2011, at Minnesota (147 yards)
BY OPPONENT — Michael Jenkins, Oct. 23, 2011, at Minnesota (111 yards)

100 Yards Receiving, One Half, Individual
BY PACKERS — James Jones, Oct. 9, 2011, at Atlanta (132 yards in second

BY OPPONENT — Brandon Marshall, Oct. 17, 2010, vs. Miami (102 yards in first half)

Two 100-Yard Receivers

BY PACKERS — Greg Jennings (142 yards) and Jordy Nelson (124 yards), Dec. 26, 2010, vs. N.Y. Giants

BY OPPONENT — Steve Smith and Jonathan Stewart, Sept. 18, 2011, at Carolina (156 and 100 yards)

Four Touchdown Receptions, Individual
BY PACKERS — Sterling Sharpe, Nov. 24, 1994, at Dallas (1, 36, 30, 5 yards)
BY OPPONENT — Never

Three Touchdown Receptions, Individual
BY PACKERS — Jermichael Finley, Sept. 25, 2011, at Chicago (6, 7, 10 yards)
BY OPPONENT — Brian Westbrook, Dec. 5, 2004, at Philadelphia (9, 41, 12

Two Touchdown Receptions, Individual
BY PACKERS — Jermichael Finley, Sept. 25, 2011, at Chicago (6, 7, 10 yards)
BY OPPONENT — Eric Decker, Oct. 2, 2011, vs. Denver (5, 33 yards)

### INTERCEPTIONS

Four Interceptions, Individual

BY PACKERS — Willie Buchanon, Sept. 24, 1978, at San Diego BY OPPONENT — Never

Three Interceptions, Individual
BY PACKERS — Tom Flynn, Oct. 28, 1984, vs. Detroit
BY OPPONENT — Vencie Glenn, Dec. 27, 1992, at Minnesota

Two Interceptions, Individual

BY PACKERS — Charles Woodson, Oct. 23, 2011, at Minnesota BY OPPONENT — Jason David, Nov. 24, 2008, at New Orleans

Interception Returned for Touchdown

BY PACKERS — Charles Woodson, Oct. 2, 2011, vs. Denver (30 yards) BY OPPONENT — Kyle Arrington, Dec. 19, 2010, at New England (36 yards)

### **TOUCHDOWNS**

Five Touchdowns, Individual
BY PACKERS — Paul Hornung, Dec. 12, 1965, at Baltimore (2-, 9-, 3-yard runs; 50-, 65-yard receptions) BY OPPONENT — Never

Four Touchdowns, Individual
BY PACKERS — Dorsey Levens, Jan. 2, 2000, vs. Arizona (8-, 1-, 5-, 1-yard runs)

BY OPPONENT — DeAngelo Williams, Nov. 30, 2008, vs. Carolina (1-, 1-, 1-, 1-yard runs)

Three Touchdowns, Individual
BY PACKERS —Jermichael Finley, Sept. 25, 2011, at Chicago (6-, 7-, 10-yard receptions)

BY OPPONENT — DeAngelo Williams, Nov. 30, 2008, vs. Carolina (1-, 1-, 1-, 1-yard runs)

FIELD GOALS/PATs

Five Field Goals Made, Individual
BY PACKERS — Ryan Longwell, Sept. 24, 2000, at Arizona (38, 47, 48, 37, 22

BY OPPONENT — Jason Hanson, Nov. 27, 2003, at Detroit (42, 28, 49, 46, 32 yards)

Four Field Goals Made, Individual

BY PACKERS — Mason Crosby, Oct. 23, 2011, at Minnesota (39, 45, 24, 58

BY OPPONENT — Jason Hanson, Oct. 3, 2010, vs. Detroit (39, 52, 49, 24 yards)

### THE LAST TIME

50-Yard Field Goal

BY PACKERS — Mason Crosby, Oct. 23, 2011, at Minnesota (58 yards) BY OPPONENT — Ryan Longwell, Oct. 23, 2011, at Minnesota (52 yards)

BIOCKED Field-Goal Attempt
BY PACKERS — Johnny Jolly, Sept. 27, 2009, at St. Louis (48-yard Josh Brown attempt)

BY OPPONENT — Jay Ratliff, Nov. 7, 2010, vs. Dallas (54-yard Mason Crosby attempt)

<u>Two-Point Conversion</u>
BY PACKERS — Brandon Jackson, Dec. 20, 2009, at Pittsburgh (pass from Aaron Rodgers)

BY OPPONENT — Michael Clayton, Nov. 8, 2009, at Tampa Bay (pass from Josh Freeman)

<u>Point After Touchdown Missed</u>
BY PACKERS — Mason Crosby, Sept. 27, 2009, at St. Louis
BY OPPONENT — John Kasay, Oct. 3, 2005, at Carolina (blocked, second attempt)

BIOCKED Point After Touchdown
BY PACKERS — Cullen Jenkins, Oct. 3, 2005, at Carolina (John Kasay, second

BY OPPONENT — Devin Bush, Dec. 23, 2001, vs. Cleveland (Ryan Longwell, first attempt)

**PUNTING** 

70-Yard Punt
BY PACKERS — Jon Ryan, Dec. 30, 2007, vs. Detroit (72 yards)
BY OPPONENT — Brian Moorman, Dec. 22, 2002, vs. Buffalo (84 yards)

<u>60-Yard Punt</u>
BY PACKERS — Tim Masthay, Oct. 23, 2011, at Minnesota (65 yards)
BY OPPONENT — Andy Lee, Dec. 5, 2010, vs. San Francisco (61 yards)

BY PACKERS — Marcus Wilkins, Sept. 29, 2003, at Chicago (Brad Maynard, punter)

BY OPPONENT — Geno Hayes, Nov. 8, 2009, at Tampa Bay (Jeremy Kapinos, punter)

10 Punts, Individual
BY PACKERS — Jon Ryan, Nov. 19, 2006, vs. New England (10 punts; 459 yards)
BY OPPONENT — Chris Kluwe, Dec. 21, 2006, vs. Minnesota (10 punts; 434 yards)

No Punts
BY PACKERS — Dec. 17, 1989, at Chicago
BY OPPONENT — Nov. 22, 1981, at Tampa Bay

OTHER SPECIAL TEAMS

Kickoff Returned for Touchdown
BY PACKERS — Randall Cobb, Sept. 8, 2011, vs. New Orleans (108 yards)
BY OPPONENT — Jerry Azumah, Dec. 7, 2003, vs. Chicago (88 yards)

Punt Returned for Touchdown
BY PACKERS — Will Blackmon, Nov. 9, 2008, at Minnesota (65 yards)
BY OPPONENT — Darren Sproles, Sept. 8, 2011, vs. New Orleans (72 yards)

Blocked (Opponent) Field Goal Returned for Touchdown
BY PACKERS — Willie Buchanon, Dec. 17, 1972, at New Orleans (57 yards)
BY OPPONENT — Shawn Springs, Nov. 1, 1999, vs. Seattle (61 yards)

**Blocked Punt Returned for Touchdown** 

BY PACKERS — Tiger Greene, Dec. 2, 1990, at Minnesota (36 yards; Harry Newsome, punter)

BY OPPONENT — Ronde Barber, Nov. 8, 2009, at Tampa Bay (31 yards; Jeremy Kapinos, punter)

Recovered Own Onside Kick Attempt

BY PACKERS — Jordy Nelson, Oct. 2, 2011, vs. Denver (Mason Crosby, kicker) BY OPPONENT — Ahmad Merritt, Sept. 29, 2003, at Chicago (Paul Edinger, kicker)

OTHER DEFENSE

Shutout Posted
BY PACKERS — Oct. 31, 2010, at N.Y. Jets (9-0)
BY OPPONENT — Nov. 19, 2006, vs. New England (35-0)

Fumble Returned for Touchdown
BY PACKERS — Clay Matthews, Oct. 5, 2009, at Minnesota (42 yards)
BY OPPONENT — Jermaine Phillips, Sept. 28, 2008, at Tampa Bay (38 yards)

<u>Safety Scored</u> BY PACKERS — Team, Jan. 3, 2010, at Arizona (Reggie Wells penalized for holding in the end zone)

BY OPPONENT — Louis Delmas, Nov. 26, 2009, at Detroit (Ryan Grant tackled)

Five Sacks, Individual

BY PACKERS — Vonnie Holliday, Dec. 22, 2002, vs. Buffalo BY OPPONENT — Antwan Odom, Sept. 20, 2009, vs. Cincinnati

Four Sacks, Individual
BY PACKERS — Kabeer Gbaja-Biamila, Jan. 2, 2005, at Chicago
BY OPPONENT — Jared Allen, Oct. 5, 2009, at Minnesota

Three Sacks, Individual

BY PACKERS — Erik Walden, Jan. 2, 2011, vs. Chicago BY OPPONENT — Cameron Wake, Oct. 17, 2010, vs. Miami

**MISCELLANEOUS** 

No Penalties
BY PACKERS — Nov. 25, 1990, vs. Tampa Bay, at Milwaukee (County Stadium)
BY OPPONENT — Dec. 14, 1997, at Carolina

Game Without Touchdown

BY PACKERS — Dec. 12, 2010, at Detroit BY OPPONENT — Oct. 16, 2011, vs. St. Louis

50 Points, Game
BY PACKERS — 52, Oct. 9, 2005, vs. New Orleans
BY OPPONENT — 51, Nov. 24, 2008, at New Orleans

40 Points, Game
BY PACKERS — 49, Oct. 2, 2011, vs. Denver
BY OPPONENT — 51, Nov. 24, 2008, at New Orleans

500 Yards Total Offense

BY PACKERS — 507, Oct. 2, 2011, vs. Denver BY OPPONENT — 537, Dec. 20, 2009, at Pittsburgh

Tie Game Green Bay 17, Denver 17, Sept. 20, 1987, at Milwaukee

# GREEN BAY 42, NEW ORLEANS 34 Lambeau Field, Thursday, Sept. 8, 2011. Attendance: 70,555. Time: 3:09. Weather: 68° F, Humidity: 67 percent, Wind: Variable 5 mph GAME

GREEN BAY, Wis. -- A Super Bowl hangover and the NFL lockout weren't about to slow down Aaron Rodgers and the Green Bay Packers. The New Orleans Saints just couldn't keep up.

Rodgers came out on top in a memorable opening-night duel with Drew Brees, and the Packers made a goal-line stand on the final play of the

game to beat the Saints 42-34 on Thursday night.
With the Saints on the 1-yard line, Clay Matthews and safety Morgan Burnett led a swarm of Packers defenders who stopped Saints rookie running back Mark Ingram short of the goal line.

Progress and Brees had big games, but Packers rookie Randall Cobb stole the show.

Cobb, a second-round draft pick out of Kentucky, caught a touchdown from Rodgers and ran a kickoff back 108 yards for a score in the third quarter--tynia an NEL record for the longest kickoff return in history.

In the wake of a rules change designed to promote touchbacks, Cobb just decided to run one back from deep in the end zone.

Rodgers threw for 312 yards and three touchdowns, including a late touchdown to Jimmy Graham that cut the lead to 8 with 2:15 left.

Brees threw for 412 yards and three touchdowns, including a late touchdown to Jimmy Graham that cut the lead to 8 with 2:15 left.

After a Green Bay punt, Brees marched the Saints to the Packers 9-yard line and spiked the ball with 3 seconds left. Green Bay's A.J. Hawk was called for pass interference and the ball was placed at the 1.

Led by Matthews and Burnet, the Packers defense swarmed Ingram short of the goal line and the game was over.

Led by Matthews and Burnet, the Packers defense swarmed Ingram short of the goal line and the game was over.

Led by Matthews and Driver, who tied James Lefton's Packers franchise mark for carer yards receiving with 9.656.

The Packers most impressive scoring play of the night came courtesy of Cobb, who fielded the ball deep in the Packers end zone in the third quarry but the contract and an another packers end zone in the third packers.

rambled to the end zone.
Cobb's 108-yard return tied an NEL record set by New England's Ellis Hobbs in September 2007. It also was the Packers' first kickoff return for a touchdown since Allen Rossum in 2000.

Cobb's big return gave the Packers a 35-20 lead, but the game wasn't over. Darren Sproles answered with a long kickoff return of his own, and Bress drove the Saints for a 29-yard buchdown to Devery Henderson.
With a massive stage engulfing a portion of the Lambeau Field parking lot for a pregame concert, Thursday night certainly felt like a big game had come to the NRL's smallest marker. Going into the game, Greg Jennings compared it to a "mini Super Bowt."
But there wasn't anything small about the Packers' performance, proving once again that they were ready for the bright lights and a tough

OFFICIALS — Referee: Clete Blakeman (34); Line Judge: Jeff Seeman (45); Head Linesman: Tony Veteri (36); Field Judge: Buddy Horton (82); Umpire: Garth DeFelice (53); Side Judge: Greg Meyer (78); Back Judge: Terrence Miles (111); Replay Official: Dick Creed

## STARTING LINEUPS

### Green Bay Packers Green Bay Packers Anse LDE 79 R. Pickett NT 90 B.Rail LOLB 52 C. Matthews BLB 56 D. Hawk MLB 55 D. Bishop ROB 93 E. Walden LCB 38 T. Williams S 42 W. Multimett S 42 W. M. Burnett S 36 W. D. W. Burnett S 42 W. M. Burnett S 42 W. Burnett S 42 W. Burnett S 54 L. W. Burnett S 54 L. W. Burnett S 6 L. Bush S 7 S. Shields J. Bush Jennings Clifton J.Sitton B.Bulaga J.Finley D.Driver J.Nelson A.Rodgers Offense Lang Wells WR WR THE GRAND GR J.Greer T.Porter R.Harper M.Jenkins SLB MLB WLB LCB RCB SS FS Offense M.Colston 74 J.Bushrod 74 J.Bushrod 77 C.Nicks 70 C.Nicks 73 J.Evans 80 J.Graham 19 D.Henderson 9 D.Brees 23 P.Thomas 45 J.Collins

GREEN BAY SUBSTITUTIONS — K 2 M.Crosby, P 8 T.Masthay, WR 18 R.Cobb, RB 20 A.Green, CB 22, P.Lee, CB/S 24 J.Bush, S 26 C.Peptach, FB 30 J.Mathn, RB 44 J.Satrks, LB 49 R.Fancols, LB 51 D.Smith, LB 57 J.Lattimore, LB 59 B.Jones, LS 61 B.Goode, C/G 62 E.Dietrich-Smith, 677 74 M.Newhouse, TE 81 A.Quarless, TE 83 T.Crabtree, TE 84 D.Williams, WR 89 J.Jones, DE 94 J.Wynn, NT 95 H.Green, DE 98 C.Wilson, DID NOT PLAY — 08 10 M.Fynn.

	P	Hon	Ħ	9	9	9	9	9	오	
	<b>H</b> 00	10	Æ	0	0	-	0	0	-	
	O <sub>1</sub>	Visitor 0 0 0 0 0 0 0 0 0 0 0 0 0 0 0 0 0 0 0	H	0	0	0	0	0	7	
	4  -		QBH FF	-	0	0	0	0	6	
	411/1/	Visito		9	0-0	0-0	0-0	0.5-5	3-23	
			E	4	4	4	2	10	75 3	
	<b>6</b> 0 √		Ę	-	0	_	0	0	4	
		ia)	Α	0	-	-	0	0	8	
	<b>u</b> 10 ≻	52)	5	4	က	က	2	-	22	
ਰ	= .	6, 4:4 3:053 3:20) 3:20) 5. (1:35 5. (c	_							
FIELD GOALS (made ( ) & missed)	<u>1</u>	Play Description (Extra Point) (Drive Info)   Usition		J.Wynn	B.Raji	T.Williams	C.Woodson	J.Bush	Totals	
S (m		(Driv (R.C. (M.C.	Ö	0	0	0	က	_	0	0
OAL		Joint) Sodgers J. Breedgers J. S. 1, 5:11 J. 6:2 Crosk D. Brees (1, 5:1) J. 6:2 Crosk J. 6:2 Crosk J. 6:2 J. 7	Int	0-0	0-0	0-0	9	0-0	9	0-0
D.		A.Roc A.Roc A.Roc A.Roc A.Roc 14-77 Irr (J 14-60 In (M. D.Br	Æ		0	0	0	0	0	0
E		(Extraction in the control of the co			0	_	_	0	0	0
		d. pas pass pass yd. p yd. p pass rield d. pur field field M. kick 9 yd. n (M. pass pass	Sck QBH FF	0	_	0	0	2	0	0
		Scrip 18 7 y 3 yd. 3 yd. 3 yd. 7 yd. 7 2 yd. 7 2 yd. 7 2 yd. 7 2 yd. 8 yd. 2 yd. 7 2 yd. 7 2 yd. 7 2 yd. 7 2 yd. 8 yd. 7 2 yd. 7 2 yd. 7 2 yd. 8 yd. 7 2 yd. 7 2 yd. 8 yd. 7 2 yd. 7 2 yd. 8 yd. 7 2 yd. 8 yd. 7 2 yd. 8 yd. 7 2 yd. 8 yd. 8 yd. 8 yd. 8 yd. 8 yd. 8 yd. 9 yd.	엉	9-0	오	오	0-0	13	오	2-2
(38)	nts	nning Son (Sache Sache Say 3 Say 3 S	S		-	2	9	9		5 0.5-5
(30) (38)	New Orleans Saints Green Bay Packers	J. Karchan	FLT	0	0	0	0	_	0	0
	orlean Bay		A	2	0	-	-	2	4	_
	Jew C	Tine 10:12 6:29 3:37 0:19 9:44 8:55 2:05 8:45 7:00 11:52	_	6	=	9	2	4	2	4
		<u>L000000044</u>	_							
J.Kasav	VISITOR: HOME:	Team Packers Packers Packers Saints Saints Saints Saints Packers Saints Packers Saints Packers Saints Saints		M.Burnett	D.Bishop	N.Collins	S.Shields	E.Walden	R.Pickett	A.Hawk

Green Bay Packers	HUSHING ALL YUS A	J.Starks 12 5/ 4.8	R.Grant 9 40 4.4	J.Kuhn 2 5 2.5	A.Rodgers	Total 27 103 3.8	0 - dr d2/0 od/, dr0	ALL CMP YDS SI	igers 35 27 312 2/16 3 36		PASS RECEIVING NO YDS AVG	. Nelson 6 77 128	D.Driver 4 41 10.3	J.Finley 3 53	K.Cobb	q	J.Jones 1.0	Total 27 312	-	10tal	PUNTING NO YDS AVG NET TB IN20	T.Masthay 4 170 42.5 14.5 1	Total 4 170 42.5 14.5 1	PUNT RETURNS NO YDS AVG FC LG	5.0	0 0.0 0 0,0	0.0 0 0.0	2.0 0	KICK RETURNS NO YDS AVG FC LG	R.Cobb 2 135 67.5 0 1	(t'back) 4 0 0.0 0		Returns 2 135 67.5 0 108t		FUMBLES Fum Lost Rec Yds TD FF	O N Collins O O O O O O O O	
	-				3 0		3	בי פר	0	36 0 112.5	F			31t	15 0			36	LG TD		B IN20 LG	1 0 53	1 0 53	LG TD	72t 1	0	0	72t 1	LG TD		7 0	0 0	22		Yds TD		0 0 0
Saints	∢				3 3.0		f	، ⊆	n	3/23 3	٩		13.5		37 14.0 37 9.3			419 13.1	S AVG		Ξ		36.5	Œ.		0.0		46.0 0	AVG FC			0.0		ddo	단	c	0
New Orleans Saints				2		21 8	Š	20.5		419	NO.				4 4			32 41	NO YDS	0	1		98 49.0	YDS	92	0		35	YDS	9/	7		83	Own	Fum Lost Rec Yds		0
N	ROSHING	M.Ingram	P.Thomas	D.Sproles	D.Brees	Total	ļ	I W 5	es	Total 49	PASS RECEIVING	D. Henderson	M.Colston	R.Meachem	J.Granam P.Thomas			Total	INTERCEPTIONS	lotal	PUNTING	T.Morstead 2	Total 2	PUNT RETURNS NO	D.Sproles 2	_	(t'back) 0	Returns 2	KICK RETURNS NO	D.Sproles 2	J.Collins 1	(t'back) 4	Returns 3		FUMBLES Fum Co	1 1 0 - loton	M.Colston 1

	Visitor	Home	Visitor	r Home
	Saints	Packers	: Saints	s Packers
TOTAL FIRST DOWNS	27	24	FGs - PATs had blocked0-0	0-0
By Rushing	2	10	Net Punting Average36.5	5 14.5
By Passing	20	14	: TOTAL RETURN YARDS (not inc. kickoffs) 92	2
By Penalty	2	0	No. and Yards Punt Returns	2 1-5
THIRD-DOWN EFFICIENCY	9-14-64% 8-12-67%	8-12-67%	No. and Yards Kickoff Returns3-83	3 2-135
FOURTH-DOWN EFFICIENCY	0-1-0%	%0-0-0	: No. and Yards Interception Returns0-(	0-0
TOTAL NET YARDS	477	333	: PENALTIES Number and Yards3-15	5 6-48
Total Offensive Plays	73	64	FUMBLES Number and Lost	0-0
Average gain per offensive play	6.5	6.2	TOUCHDOWNS	9
NET YARDS RUSHING	8	103	: Rushing	0 2
Total Rushing Plays	21	27	Passing 3	3
Average gain per rushing play	3.9	3.8	: Returns	-
Tackles for a loss-number and yards	1-2	2-3	: EXTRA POINTS Made-Attempts4-4	1 6-6
NET YARDS PASSING	396	296	Kicking Made-Attempts4-4	4-4
Times thrown - yards lost att. to pass	3-23	2-16	: FIELD GOALS Made-Attempts2-2	0-0
Gross yards passing	419	312	: RED-ZONE EFFICIENCY	1-5-20% 4-4-100%
PASS ATT-COMP-INT	49-32-0	35-27-0	GOAL-TO-GO EFFICIENCY	1-2-50% 2-2-100%
Avg gain per pass play	7.6	8.0	SAFETIES	0
KICKOFFS Number-In EZ-Touchbacks	7-6-4	7-6-4	: FINAL SCORE 34	1 42
PUNTS Number and Average	2-49.0	4-42.5	TIME OF POSSESSION	32:54
Had Blocked	0	0		

0----8

0

9 0

0 2 9

2

2

က

C.Matthews

CHARLOTTE, N.C. — For the second straight week, Cam Newton threw for more than 400 yards, sidestepped pass rushers and moved the Carolina Panthers up and down the field.

Leave it to Aaron Rodgers and the Super Bowl champion Green Bay Packers to spoil Newton's home debut.

Rodgers threw for 308 yards and two scores, while the Packers withstood a 432-yard passing day from the No. 1 overall draft pick to beat the

Panthers 30-23 on Sunday

A week after throwing for 422 yards — the most in league history by a rookie in his professional debut — Newton topped himself by throwing for a frankliss single-game record. He passed for one touchdown and also ran for a 4-yard score with 37 seconds left to bring Carolina within seven, but the Packers recovered the onside kick to seal the victory seal the victory seal the victory seal the victory was the one to direct his team to a victory. He found Greg Jennings for a 49-yard touchdown pass While Newton racked up the big yards, Rodgers was the one to direct his team to a victory. He found Greg Jennings for a 49-yard touchdown pass

White were found and the comparation of the control of the control

mistakes. His first came late in the second quarter by throwing to Smith in double coverage, with Woodson diving in front of Smith near the sideline for

His second interception came when he tried to throw against pressure from Matthews, with Woodson jumping in front of Smith for a second pick. On the third, Newton simply overthrew an open Legedu Naanee and the ball ended up in the arms of safety Morgan Burnett near midfield late

OFFICIALS — Referee: Alberto Riveron (57); Line Judge: Ron Phares (10); Head Linesman: Jim Mello (48); Fleld Judge: Steve Zimmer (33); Umpire: Scott Dawson (70); Side Judge: Jimmy DeBell (58); Back Judge: Gregory Steed (12); Replay Official: Bob Boylston

	Carolina Panthers		S.Smith LDE	J.Shockey DT	J.Gross NT	70 T.Wharton RDE 95 C.Johnson	R.Kalil SLB	G.Hangartner MLB	B.Bell WLB	CCB	RCB	SS	FS
STARTING LINEUPS			WR	世	5	Fe	O	RG	RT	世	WR	QB	RB
	y Packers	Defense				LOLB 52 C.Matthews							
	Green Ba	Offense	82	9/	70	C 63 S.Wells	71	75	83	80	12	25	30
			>	5	⊐	S	æ	<u>~</u>	<del> </del>	>	ō	Æ	出

GREEN BAY SUBSTITUTIONS — K 2 M.Crosby, P 8 T.Masthay, WR 18 R.Cobb, CB 22 P.Lee, CB/S 24 J.Bush, S 26 C.Peprah, S 43 Aramings, R8 44 J.Stark, L8 48 R.Francis, LB 51 D.Smith, LB 57 J.Lattimore, LB 59 B.Jones, LS 61 B.Goode, Cl/G 82 E.Dietrich-Smith, G/T 44 M.Newhouse, TE 81 A.Quarless, TE 82 R.Taylor, TE 84 D.Williams, WR 87 J.Nelson, TE 88 J.Finley, WR 89 J.Jones, NT 95 H.Green, DE 98 C.Wilson, DID NOT PLAY — 08 10 M.Fynn.

		<b>Total</b> 30 23	<b>A</b>
		<b>6</b> 00	Visitor   0   0   0   0   0   0   0   0   0
			A B B B B B B B B B B B B B B B B B B B
		<b>4</b>	Sc k O O O O O O O O O O O O O O O O O O
(24)	-		
(20) (33) (21)	(00)	<b>ധ</b> ര് 0	Cial ) 0 0 0 0 0 0 0 0 0 0 0 0 0 0 0 0 0 0 0
(20	3		iii
		<b>⊘</b>   ~ ∞	<del> </del>
FIELD GOALS (made ( ) & missed)		<del>-</del> 100	Play Description (Extra Point) (Drive Info)
30 AL			Play Description (Extra Point) (D B. Lafe 13 34, pass from C. Mevuon (J L. Mana 13 34, pass from C. Mevuon (J L. Mana 13 34, relad Goal (9-54, 2-4), L. Mana 13 34, relad Goal (9-54, 2-4), L. Mana 13 34, relad Goal (9-54, 3-4), M. Crosby 19 34, relad Goal (14-77, 5-52), O. Mare 12 14, relad Goal (14-77, 5-52), O. Mare 14, relad Goal (14-77, 5-72), O. Mare 14, rela
9			C.Nee
뿝			Trom from the from th
			iption (E iption
34)	5		Play Description  Olarle 19 30, pass 10, pass 10
(37) (19) (34)	5	ckers	Lizafel Lizafe
(37)	5	Green Bay Packers Carolina Panthers	<b>1</b> 00404004
		een B rolina	Time 16:32 10:22 10:22 10:22 10:22 10:23 10:37 1
		రొల	<b>2</b> 600 60 60 60 4 4 4 4 4 4 4 4 4 4 4 4 4
M.Grosby	50000	VISITOR: HOME:	I dearn Parthers Parthers Parckers Packers Pac

RUSHING	ชิ `	reen B	Green Bay Packers ATT YDS AN	ckers AVG	ي و	2	₽	RUSHING		Carolina ATT	Carolina Panthers ATT YDS A	ers AVG	د ا		욘
Starks		σ	85		Δ.	40		C. Newton		-	73	7.	i -	12	
R.Grant		ာ ဟ	3 2		10.1	ρ σ: F	0 0	D.Williams		5 10	8 5	9.5	-	ر د د	- 0
A.Rodgers		2	13		9.	0	0	J.Stewart		9	2	, eo		2.0	0
J.Kuhn		-	_		1.0	-	-								
Total		21	124		6.6	40	-	Total		51	71	3.4	_	12	-
Α		>	(C)	_		Z	F	PASSING		CMP YDS	O)	0 TD	rg		H
A.Rodgers Total	S S	95 50 50 50 50 50 50 50 50 50 50 50 50 50	308 1/13	2 2	841	00	119.9	C.Newton Total	46 46	28 60.9	60.9 4/28		62	თ ო	72.0
S RECEIVIN	5 5	<b>O</b> 100	>	,		ୁ <b>ସ</b> ଞ୍=	F	PASS RECEIVING J. Stewart S. Smith	VING		Z		_	,	e°°
R.Grant G.Jennings R.Cobb J.Nelson		-1212	255 84 84 84		4.7 27.5 12.5 84.0	49t 13 84t	0-0-	BLaFell D.Williams J.Shockey L.Naanee		4400	23 4 4 5 8 7 8 7 8	12.3 18.7 7.0	.,	83 83 83	-000
J.Jones D.Driver J.Kuhn			507		0.00	202	000	G.Olsen		-	34	34.0	.,	4	0
Total		32	419		3.1	36	က	Total		28	432	15.4	0	62	-
INTERCEPTIONS C.Woodson M.Burnett		8 0 -	<b>YDS</b>		AVG 3.0 0.0	<b>LG</b>	<b>E</b> ° °	INTERCEPTIONS	SNO	9	YDS	AVG	٦	LG	5
Total		က	9		5.0	2	0	Total		0	0	0.0		0	0
PUNTING N.T.Masthay Total	გ <sup>ო ო</sup>	YDS , 116 , 116	<b>AVG</b> 38.7 38.7	35.0 35.0	<b>B</b> 0 0	IN20 1	<b>5</b> 47 47	<b>PUNTING</b> J.Baker Total	<b>9</b> 8 8	<b>YDS /</b> 75 75	<b>AVG</b> 37.5 37.5	NET 1 37.5 37.5	<b>E</b> 0 0	N20 	<b>2</b> 9 9
PUNT RETURNS R.Cobb	ž	YDS		<b>AVG</b>	ე ~	<b>5</b> 0	₽°	PUNT RETURNS A.Fdwards	ž	YDS	٨	O -		_ Z	<b>P</b> °
Returns	0	0		0.0	1 62	0	0	Returns	2 1	Ξ	5.5	. T			0
KICK RETURNS	8 0	YDS	•	AVG 6	ნ <sub>c</sub>	<b>P</b>	P°	KICK RETURNS	ž	YDS	AVG	ĭ		ے د	<b>P</b> <sup>c</sup>
D.Driver	v — c	0.01		2.0	000	5 20	000	(t'back)	2 2			0 0		0 74	0 0
(r back) Returns	ကက	53	_	0.0 17.7	00	30 0	00	Returns	5	107	21.4	4 0	_	24	0
ES	FumLost	§ e	γds	Б. Щ.	Opp FF Rec	Yds T	9 B	FUMBLES	FumLost	Own	ğ	ш	op ec Yds	₽,	Out Bds
R.Cobb M.Burnett	- 0	- 0	0 0	0 0	0 0	00	00	S.Smith J.Senn	- 0	- 0	00	0 -	00		0 0
C.Woodson	0	0	0	0	0	Ψ.		S.Considine	0	0 0	0	0	<del>.</del>	0 0	0
Total	-	0		0	-	<del>-</del>		Total	-				-		0
					11:-14										

	Visitor	Home	Visitor	Home
	Packers Panthers	anthers	Packers Panthers	anthers
TOTAL FIRST DOWNS	16	26	FGs - PATs had blocked0-0	0-0
By Rushing	2	9	Net Punting Average35.0	37.5
By Passing	6	 82	TOTAL RETURN YARDS (not inc. kickoffs) 6	=
By Penalty	2	2	No. and Yards Punt Returns	2-11
THIRD-DOWN EFFICIENCY 5	5-12-42% 6-13-46%	-13-46%	No. and Yards Kickoff Returns3-53	5-107
FOURTH-DOWN EFFICIENCY	0-1-0%	0-1-0%	No. and Yards Interception Returns3-6	0-0
TOTAL NET YARDS	419	475	PENALTIES Number and Yards7-57	9-20
Total Offensive Plays	25	7	FUMBLES Number and Lost1-1	-
Average gain per offensive play	0.1	6.7	TOUCHDOWNS	2
NET YARDS RUSHING	124	7	Rushing1	-
Total Rushing Plays	21	21	Passing 2	-
Average gain per rushing play	5.9	3.4	Returns 0	0
Tackles for a loss-number and yards	1-2	2-4	EXTRA POINTS Made-Attempts3-3	2-2
NET YARDS PASSING	295	404	Kicking Made-Attempts3-3	2-2
Times thrown - yards lost att. to pass	1-13	4-28	FIELD GOALS Made-Attempts3-3	3-3
Gross yards passing	308	432	RED-ZONE EFFICIENCY1-4-25%	2-6-33%
PASS ATT-COMP-INT	30-19-0	46-28-3	<b>GOAL-TO-GO EFFICIENCY</b> 1-2-50%	2-4-50%
Avg gain per pass play	9.2	8.1	SAFETIES	0
KICKOFFS Number-In EZ-Touchbacks	7-7-2	6-4-3	FINAL SCORE30	23
PUNTS Number and Average	3-38.7	2-37.5	TIME OF POSSESSION27:26	32:34
Had Blocked	0	0		

**6**00

മ <sub>രെ</sub>

**AVG** 3.7 0.2

ന ത 42

RUSHING J.Cutler M.Forte

20000

**2** 4 ∞ c 4

**AVG** 5.4 0.5 3.0 3.4

92 20 00

R.Grant J.Starks A.Rodgers RUSHING

 Green Bay Packers

 ATT
 YDS
 AVC

 17
 92
 5.

 11
 5
 0.

Total

Chicago Bears ATT YDS

CHICAGO — Aaron Rodgers threw for 297 yards, including three touchdown passes to Jermichael Finley, and the Packers shut down Jay Cutler and the Chicago Bears on the way to a 27-17 victory Sunday.

The stakes weren't as high as the previous meeting, when the Packers left Chicago's home field celebrating the NFC title on the way to the champlonship. Even so, they gave the Bears (1-2) more headaches in the NFL's longest-running series.

Rodgers led the charge, completing 28 of 38 passes. He threw his first interception of the season, when Brian Urlacher picked him off with the Packers leading 27-17 in the fourth quarter.

The Bears Took over at their 45, but two penalties -- holding by Chris Spencer and unnecessary roughness on Devin Hester for a confrontation with Sam Shields -- ended any shot at a comeback.

Rodgers hit Finley with a 6-yard TD on the game's opening drive, a 7-yarder early in the second quarter that made it 14-0, and a 10-yarder that

gave the Packers (3-0) a commanding 27-10 lead early in the fourth.

Greg Jennings caught nine passes for 19 yards, while Finley finished with seven receptions and 85 yards. Ryan Grant ran for 92, and Morgan Burnett intercepted Cutter twice on passes intended for Roy Williams to help the Packers remain unbeaten.

For the Bears, it was simply a brutal performance.

Their quarterback struggled in a big way and the running game was nonexistent again as Chicago dropped its second straight after an impressive win over Atlanta.

The Bears managed just 13 yards rushing. And with 12 attempts, they matched their second fewest for the second straight game.

Things were so bad against Green Bay that fans cheered sarcastically when he gained 3 yards early in the third period. But it wasn't like the quarterback was lighting things up, either.

Cuttler was 21 of 37 with two touchdowns and two interceptions and threw six straight incompletions to start the second half against a defense that allowed Drew Brees and Cam Newton to throw for more than 400. Worse, the Packers were without Pro Bowl safety Nick Collins, who suffered

78.9 78.9 70.0 0 0 0 0 0 0 0

AVG AVG 11.4 11.4 11.4 21.0 20.7 32.0 17.0

**SK/YD** 3/24 3/24

ATT CMP YDS S 37 21 302 37 21 302

**PASSING** J.Cutler Total

IN RT 1 111.4 1 111.4 Z

**LG** 25 25 25

**6** ~ ~

**SK/YD** 2/5 2/5

CMP YDS S 28 297 28 297

ATT 888

PASSING A.Rodgers **Fotal**  9

28 28 10 40 37 37 17 40 40

**YDS**80
87
87
84
62
32
17

PASS RECEIVING M.Forte D.Sanzenbacher J.Knox D.Hester K.Davis S.Hurd

**2**0m00000m

AVG 13.2 13.2 12.1 13.0 13.0 7.0 7.0

**202** 119 85 40 13 13

80 0 × 4 8 8 − − 8

PASS RECEIVING
G.Jennings
J.Finley
J.Jones
J.Nelson
J.Starks
R.Cobb
J.Kluth a season-ending neck injury the previous week.

Even so, Outler couldn't take advantage. In the second half of the second half of that NFC title game on the sideline with a knee Androt the only good news for tim was he stayed healthy after spending most of the second half of the sideline with a knee and the current and former players questioned his toughness on Twitter. While Cutler struggled, it wasn't a good game either for Williams. He was targeted four times and did not catch a pass after sitting out a game While Cutler struggled, it wasn't a good game either for Williams. He was targeted four times and did not catch a pass after sitting out a game

It was a better day for Johnny Knox, who caught four passes for 84 yards, but the Packers clearly controlled this one with a groin injury.

OFFICIALS — Referee: Mike Carey (94); Line Judge: Tim Podraza (47); Head Linesman: Dana McKenzie (8); Field Judge: Mike Weir (50); Umpire: Chad Brown (31); Side Judge: Boris Cheek (41); Back Judge: Kirk Doman (6); Replay Official: Al Jury

STARTING LINEUPS

yo Bears	Defense							WLB 55 L.Briggs				
Chicag	Offense	13 J.Knox	73 J.Webb	74 C.Williams	63 R.Garza	67 C.Spencer	68 F.Omiyale	87 K.Davís	23 D.Hester	18 D.Sanzenbacher	6 J.Cutler	22 M.Forte
		WR	5	5T	0	RG	RT	11	WR	WR	QB	RB
ay Packers	Defense							LCB 21 C.Woodson				
Green Ba	Offense	82	9/	2	63	7	75	88 J.Finley	83	80	12	25
		WR		<u>5</u>	ပ	RG	R	出	世	WR	QB	RB

В 

		<b>Total</b> 27 17	Home 2 2 2 2 2 2 2 2 2 2 2 2 2 2 2 2 2 2 2
		000	Visitor 7 7 1 4 1 1 1 1 1 1 1 1 1 1 1 1 1 1 1 1
		4 /	
	(22)	<b>ന</b>  ന O	VISIT 433 (VISIT 433) (VISIT 434) (VISIT 44)
ed)	1	<b>u</b>   22	3:35) 3:43) -80, 3:48) ., 3:14)
FIELD GOALS (made ( ) & missed)	R.Gould	<u>†</u> 7 0 0	tra Point) (Drive Into) A Rodgers (M. Crasby Keik) (8-80, 3:35) A Rodgers (M. Crasby Keik) (7-80, 3:43) A Rodgers (M. Crasby Keik) (7-80, 3:43) all (7-18, 10.21) all (7-73, 1.22)
=	(37) (28)	Green Bay Packers Chicago Bears	Play Description (E) J. Finley 6 yd, pass from J. Finley 7 yd, pass from D. Saracenbacher 4 yd, p M. Crosby, 37 yd, Field 6 M. Crosby, 28 yd, Field 6 M. Crosby, 28 yd, Field 6 J. Finley 10 yd, pass fron K. Dawis 32 yd, pass fron K. Dawis 32 yd, pass fron K. Dawis 32 yd, pass fron
		Green B Chicago	Otr Time 1 11:25 2 12:00 2 8:12 2 1:51 2 0:49 3 6:32 4 12:49
	M.Crosby	VISITOR: HOME:	Team Packers Packers Bears Packers Bears Packers Packers Bacars Bacars

				<b>-</b>	GREEN	M N	BA	Z DE	Ē	<u>\</u> S	E STATISTICS	(offic	<u>a</u>						
	Ы	٧	TFLT	S	엉	BH	H		In F	٥		5	4	Ħ	ㅂ	Sck	QBH	Ш	ᆵ
D.Bishop	2	2	5 2 1 7 0-0	7 0	9	1 0 0	0		9	0	J.Wynn	2 1 0 3 2	-	0	8	91-	2 0 0	0	9
M.Burnett	9	0	0	0 9	9	0	0		2-0	2	C.Wilson	-	-	0	2	0-0	0	0	0-0
C.Matthews	4	-	4	5 0	9	9	0		9	0	J.Bush	-	0	0	-	<del>-</del> 9	0	0	0-0
E.Walden	က	2	-	5 0	9	2	0		9	0	R.Pickett	-	0	0	-	0-0	0	0	0-0
C.Peprah	4	0	-	4	오	0	0		9	_	T.Williams	-	0	0	-	0-0	0	0	0-0
A.Hawk	က	0	0	3	9	0	0		9	0	B.Raji	0	-	0	-	0-0	7	0	0-0
S.Shields	က	0	0	3	9	0	0		9	_	Totals	32	6	œ	44 3	-24	3	0	2-0
C.Woodson	2	-	0	3 0	0-0	0	0		0-0	0									

INTERCEPTIONS M.Burnett	<b>N</b> 2 2	XDX 0		AVG 0.0	<b>5</b> 0	<b>P</b> °	INTERCEPTIONS B.Urlacher	S NO	YDS	<b>AVG</b> 0.0	_	<u>ე</u> 0	<b>6</b> 0
lotal	N		_	0.0	0	0	Total	-	0	0.0		0	0
PUNTING NO T.Masthay 6 Total 6	<b>YDS</b> 229 229	<b>AVG</b> 38.2 38.2	33.2 33.2 33.2	<b>T TB</b> 2 0	IN20 1	<b>LG</b> 47 47	PUNTING A.Podlesh Total	NO YDS 7 298 7 298	<b>AVG</b> 42.6 42.6	NET T 37.0 37.0	<b>E</b> 0 0	<b>N20</b> 0	<b>LG</b>
PUNT RETURNS N R.Cobb	NO 5	YDS A	<b>AVG</b> 7.8	2 <sup>2</sup>	<b>LG</b>	₽°	PUNT RETURNS D.Hester	NO YDS	21 21.0	ŭ	_	2 <sup>2</sup> 2	<b>P</b> • •
Returns KICK RETURNS N	2 P	39 AV	7.8 <b>AVG</b>	2 <b>G</b>	<u></u> ⊏	° £	(downed) Returns	- 82 <b>2</b>	- 4	000 6		2°0 و	° ° ° £
		:	0.0	00	00		J.Knox D.Hester (t'back) Returns	N — ∞ ∞				27 24 0 27	
FUMBLES Fum J.Starks 1	O Lost R	Own Fum Lost Rec Yds 7	<b>ਰ</b> 0	Opp FF Rec	Yds 0	Out TD Bds	FUMBLES Fi J.Cutler R.Garza J.Peppers	Ow Lost Re	2 -1 TE	Opp Opp O 0 0 0 0 0 0 0 0 0 0 0 0 0 0 0 0 0 0 0			Out 0 0 0 0 0 0 0 0 0 0 0 0 0 0 0 0 0 0 0
Total 1	-	0 0	0	0 0	0	0 0	Total	2 0	2 - 0	0 0	<del>-</del>	0	0
TOTAL FIRST DOWNS By Bushing By Passing By Penatly THIRD-DOWN EFFICIENCY FOURTH-DOWN EFFICIENCY TOTAL NET YARDS Total Offensive Plays	WNS ICIENC FFICIEI	,Y NCY	2,	Packers 24 24 6 17 17 17 15-13-38% 0-0-0% 392 69	4-6	Bears 12 12 11 11 0 0 2-25% 2-91 52	FGs - PATS had blocked         Packers           Net Punting Average         32.           TOTAL RETURN YARDS (not inc. kickoffs)         39.           No. and Yards Pull Returns         5-39.           No. and Yards Kickoff Returns         0-0.           No. and Yards Kickoff Returns         2-0.           PENALTIES Number and Yards         7-35.           FUIM BLES Number and Yards         7-35.	blocked arage I YARDS (n	not inc. ki	Packers	ckers 0-0 33.2 s)39 5-39 2-0 2-0	Bears 0-0 37.0 30 2-30 2-30 3-64 1-0 1-0	37.0 37.0 30 30 30 30 30 30 30 30 30 30 30 30 30
Average gain per offensive play  NET YARDS RUSHING  Total Rushing Plays	ffensive	play		5.7 100 29	2 0 6	5.6 5.5	TOUCHDOWNS Rushing				- m o m	1	0000
Average gain per rushing play Tackles for a loss-number and yards NET VARDS PASSING Times thrown yards lost att. to pass Gross yards passing PASS ATT-COMP-INT	ushing p number a iING ds lost a ig	lay and yards att. to pass		3.4 6-13 292 292 297 38-28-1	37-2	1.1 6-10 278 3-24 302 21-2	Returns EXTRA POINTS Made-Attempts Kicking Made-Attempts FIELD GOALS Made-Attempts RED-ZONE EFFICIENCY GOAL-TO-GO EFFICIENCY	Made-Atter ttempts fade-Attem CIENCY	mpts	3-3 3-5 3-60%	3-3 3-3 -60%	0 2-2 2-2 1-1 1-2-50% 1-2-50%	2-2 2-2 1-1 0%
Avg gain per pass play KICKOFFS Number-In EZ-Touchbacks PUNTS Number and Average Had Blocked	play r-In EZ nd Aver	-Touchb	acks	7.3 6-5-3 6-38.2 0	4-7	7.0 4-4-4 7-42.6 0	SAFETIES FINAL SCORE TIME OF POSSESSION	NOISS		37	27	22:31	31

GREEN BAY, Wis. -- Aaron Rodgers still likes to remind people that he's more athletic than he sometimes gets credit for. So even on a day when he threw for a career-high 408 yards and tied a career best with four touchdown passes, Rodgers was perhaps most pleased with his two rushing touchdowns in the Green Bay Packers' 49-23 rout of the Denver Broncos on Sunday.

Rodgers had perhaps the biggest day of his career, Charles Woodson ran an interception back for a touchdown and the Packers (4-0) remain unbaaten. Green Bay and resurgent NFC North rivals Detroit are the only undeteated teams left in the NFL.

Eric Decker caught a pair of touchdowns from Kyle Orton for Denver (1-3). Orton threw for 273 yards with three touchdowns and three intercep-

**GREEN BAY 49, DENVER 23** 

tions.
Backup Tim Tebow made a brief and uneventful appearance at quarterback for the Broncos early, but coach John Fox chose not to give Tebow more work when the game got out of control in the fourth quarter.
Rodgers 408 yards passing was a regular-season career high; he threw for 423 yards in the Packers' playoff loss to Arizona in January 2010. Rodgers was replaced by backup Mart Finn tale in the fourth quarter.
Rodgers was replaced by backup Mart Finn tale in the fourth quarter.
Packers veteran wide receive Donald Driver left in the second quarter with an apparent left knee injury, but returned in the second half — then

caught a touchdown from Rodgers in the fourth quarter.

The Packers took 21-21 slead on Rodgers' 1-1/ard touchdown scramble early in the second quarter, but the Broncos briefly got back in the game as Ofron threw a pair of second-quarter touchdowns to Decker.

Rodgers then shut the door just before halftime, throwing a 17-yard touchdown to Greg Jennings with 24 seconds left in the second quarter. The

Packers took a 28-17 lead

Driver got a big cheer from the crowd when he jogged out of the tunnel to start the second half, and the Packers went back to work.

Rodgers converted at Intir-and-12 situation with an 18-yerd completion to James Jones, Lither went on to march the Packers to the Denver 8-yard line. Rodgers took off running and was tackled as he stretched the ball to the goal line, where officials ruled him just short.

Mike McCarthy called for a replay review, and the play was ruled a touchdown. Green Bay took a 35-17 lead with 8:26 left in the third quarter. Onton put together another drive as the Benonesor wired to keep but, and appearated to find tight end Daniel Fells for a long gain near the goal line. But Fells timpled the ball and Packers safety Morgan Burnett recovered, giving the ball back to the Packers.

Rodgers then hit Randall Cobb for a 61-yard completion as the rookie spun away from a pair of Broncos defenders, and the Packers finished the drive with a feyard touchdown pass to Jones to but Green Bay ahead 42-17.

Woodsson's 30-yard interception return for a touchdown in the first quarter was the 11th of his career, tying him with Darren Sharper for second on the NFL's all-time list -- and leaving him just one shy of the record held by Rod Woodson.

OFFICIALS — Referee: Scott Green (19); Line Judge: Tom Barnes (55); Head Linesman: Tom Stabile (24); Field Judge: Dyrol Prioleau (109); Umpire: Bruce Stritesky (102); Side Judge: Larry Rose (128); Back Judge: Scott Helverson (93); Replay Official: Carl Madsen

## STARTING LINEUPS

Bay Packers	Defense	LDE 79 R.Pickett			LOLB 52 C.Matthews							
Green	Offense	G.Jennings	C.Clifton	T.Lang	S.Wells	J.Sitton	M.Newhouse	J.Finley	D.Driver	J.Nelson	A.Rodgers	J.Starks
		85	9/	2	63	7	7	88	8	87	7	4
		WR	L	EG	ပ	RG	R	世	WR	WR	QB	RB
		S	tlev	ervil	_	odvard	ams	hn	lman	kins	re	te
	esue	R.Aver	B.Bunk	E.Dum	V.Mille	W.W00	D.Willi	C.Vaug	A.G000	B.Dawl	R.M00	29 J.Wilhite
	Defe	6	77	92	28	25	22	4	7	20	26	29
Broncos					SLB							
Denver	se.	Lloyd	Clady	Z.Beadles	J.Walton	C.Kuper	0.Franklin	D.Fells	C.Clark	8 K.Orton	W.McGahee	S.Larsen
	Offens	84 B.	78 R	89	20	73	74	98	75	00	23	46

GREEN BAY SUBSTITUTIONS — K 2 M.Crosby, P 8 T.Masthay, OB 10 M.Flynn, WR 18 R.Cobb, RB 20 A.Green, CB 22 P.Lee, CB/S 24 J.Bsh. FB 30 J.Klinn, CB 37 S.Shields, S 43 M.Jennings, LB 49 R.Francois, LB 51 D.Smith, LS 61 B.Goode, C/G 52 E.Dierrich-Smith, T/G 78 D.Sherrod, TE 81 A.Quarless, TE 82 R.Taylor, TE 83 T.Crabtree, TE 84 D.Williams, WR 89 J.Jones, MT 95 H.Green, LB 97 V.Sovoto, DE 98 C.Wilson. DDID NOTP PLAY — CB 31 D.House. INACTIVES — RB 25 R.Grant, S 36 N.Collins, LB 57 J.Jattimore, LB 58 F.Zombo, LB 59 B.Jones, T 75 B.Bulaga, DE 96 M.Nael.

### FIELD GOALS (made ( ) & missed)

(27)

M.Prater

<b>Total</b> 23 49	Home 0 0 0 0 0 0 0 0 0 0 0 0 0 0 0 0 0 0 0		0-0	0-0-0	0-0-0		0-0-0	1-60 1	3-92 7	
<b>6</b> 00	Visitor 3 3 3 3 3 3 3 3 3 3 3 3 3 3 3 3 3 3 3	H		0	0 (	0 (	0	0	_	
	> : : : : : : : : : : : : : : : : : : :	QBH FF	_	_	-	_	_	_	<u>_</u>	
4 9 7				0	, O	0	0	0	8	
		S	Ö	Ö	9	Ö	<u></u>	0-0		
<b>ω</b> 10 4			-	0	0	-		0	2 63	
	<u>a</u>	A	_	_	2	2	_	0	8	
	2:57)	닠	2	2	-	<del>-</del>	-	0	43	
<b>⋈</b> 44	1:51) 1:51) 1:580, 2:57 (10-80, 2:57) 16, 4:09) 1.CS (offici	_							•	
<del>-</del> 1∞4	Play Description (Extra Point) (Drive Into)  J. Malson 50 vd. refer 60 del (12-78, 6:28)  J. Malson 50 vd. pass from ARodgers (M.Crosby kick) (6-78, 3:14)  A. Modeson 10 vd. interception Harden (M.Crosby kick) (A-69, 1:51)  E. Decker 5 vd. pass from K. Orton (M. Prater kick) (4-69, 1:51)  E. Decker 5 vd. pass from K. Orton (M. Prater kick) (4-69, 1:51)  E. Decker 5 vd. pass from K. Orton (M. Prater kick) (4-69, 1:57)  E. Decker 5 vd. pass from M. Arodgers (M.Crosby kick) (1-80, 2:57)  J. Johns 16 vd. pass from A. Rodgers (M. Crosby kick) (1-86, 3:25)  D. Diriver 8 vd. pass from A. Rodgers (M. Crosby kick) (8-86, 4-09)  D. Felis 7 vd. pass from A. Rodgers (M. Crosby kick) (8-86, 4-09)  D. Felis 7 vd. pass from K. Orton (run failed) (12-78, 4:44).		J.Wynn	C.Wilson	C.Matthews	B.Raji	H.Green	S.Shields	Totals	
	CK) (728) St. (N. P. CK) (128) St. (M. P. CK) (128)	O.	0	-	0	-	7	-	0	0
	Point) (Dri (12-78, 6:28) (12-78, 6:28) (12-78, 6:28) (10-78) (10-78) (10-78) (11-78)	Ħ	0-0	0-0	0-0	0-0	1-2	1-30	0-0	0-0
	itra Pon A. (17) on A. (17) on A. (17) on A. (17) on K. (17) on K. (17) on A. R. (17) on A. (17) on A. R. (17) on A. (		0		0	-	0	0	0	0
	n (E) ass from (N) ass from (N) ss from (N) ss from (N) ss from (N) ss from from (N) ss from from (N) ss from (N)	비	-	0	0	0	0	0	0	0
	May Description (Extra MP Prater 27 vd. Field Goal (MP Prater 27 vd. Field Goal (MP Prater 23 vd. Field Goal (MP Prater 23 vd. Field Say vd. Poss from K. E. Decker 5 vd. pass from K. E. Decker 5 vd. pass from K. A. Rodgers 8 vd. run (M.Cr. A. Rodgers 8 vd. run (M.Cr. A. Rodgers 8 vd. run (M.Cr. A. Lones 16 vd. pass from A. D. Driver 8 vd. pass from A. D. Fells 7 vd. pass from K. D. Fells 7 v	g	1-8 0 1	0	0	0	0	0	0	2
	Descriter 27 on 50	Sck	<del>-</del>	9	9	9	9	9	9	0-0
os ckers	A. Prad A. Prad A. Rod A. Rod	빔	13	7	2	Ŋ	2	2	2	4
3ronc ay Pa		Έ	0	0	0	0	0	0	0	0
Denver Broncos Green Bay Packers	Time 5:22 5:28 6:50 0:50 0:50 0:24 0:24 0:24 1:12 7:46 3:02	Α	2	2	0	_	_	_	œ	က
gë	<u>f</u> 000000044	5	Ξ	ĽΩ	נא	4	4	4	CV	_
VISITOR: HOME:	Team Brontoos Brontoos Packers Packers Packers Packers Brontoos Brontoos Packers		D.Bishop	A.Hawk	T.Williams	M.Burnett	C.Peprah	C.Woodson	R.Pickett	E.Walden

	욘	0	2		0 0	0	2	<b>RT</b>	0.0	120.5	<b>6</b>	4	<b>6</b> 0-0-	g	49	<b>6</b> 00	<b>P</b> • • • •	Bds 0
								<u>1</u> 3. <u>1</u> 3.		2 12(					0 0	45.0.0	<b>6</b> 0000	<b>P</b> • • •
	٦ ا	22	≓	Φ.	m T	<del>-</del>	22	_		_	<b>2</b> 43 55 55 55 55 55 55 55 55 55 55 55 55 55	61	<b>LG</b> 80 30 30 40 80 80 80 80 80 80 80 80 80 80 80 80 80	IN20		LG 7	9000g	<b>Yds</b> 0
١,	G	4.8	4.0	3.7	3.0		4.0	2 E		61	<b>@</b> ~ ′ ′ ′ ′ ′ ′ ′ ′ ′ ′ ′ ′ ′ ′ ′ ′ ′ ′	<del>-</del> -	4VG 60.0 30.0 2.0 30.7	18	0 0	ပ္မ	ပ္မ	Opp Rec
ers	AVG	4	4	က	m T	-	4	0 <sup>2</sup>		4	AVG 14.7 18.7 16.0 9.3 9.7 9.7 5.0	14.1	<b>AVG</b> 60.0 30.0 2.0 30.7	Ä	49.0	<b>48</b> 10 10	20027	F - 0
Pac	YDS	63	36	=	ကျ	7-	Ξ	<b>SK/YD</b> 2/12	0/0	2/12	703 103 38 38 48 48 20 20 75	408	<b>YDS</b> 60 30 2 92	G	49.0	<b>AVG</b> 3.5	AVG 29.5 0.0 0.0 29.5	T sbY
Ba		~	6	ო .	<del>-</del> c	NI.	~	<b>YDS</b>		408		6	0	AVG		YDS	<b>YDS</b> 59 0 0 0 0 0 0 0 0 0 0 0 0 0 0 0 0 0 0	<b>Rec Yc</b>
Gree	F	13		.,		•	28	CMP YDS 29 408	0 8	53	Z 0≻ಬಡಬಟಟ್ಲ	29	<b>δ</b> ∞	YDS	49			
								ATT 38	- 8	33	5		S	9		S NO	ž	Own FumLost
								•			SEIVI		Į į			D N N N N N N N N N N N N N N N N N N N	TURN ids)	<b>-</b>
1	RUSHING	ks	lgers	en	_ :			PASSING A.Rodaers	, E		PASS RECEIVING G.Jennings J.Nelson J.Starks J.Jones J.Finley R.Cobb		INTERCEPTIONS 3.Shields C.Woodson C.Peprah	JNG	thay	PUNT RETURNS R.Cobb Returns	KICK RETURNS 3.Cobb out of bounds) t'back) Returns	FUMBLES D.Bishop M.Burnett
	RUS	J.Starks	A.Rodgers	A.Green	J.Kuhn	M.rlyIII	Total	PASSING A.Rodgers	M.Flynn	lotal	PASS F G.Jennin J.Nelson J.Starks J.Jones J.Finley D.Driver R.Cobb	Total	INTERCI S.Shields C.Woodsc C.Peprah Total	PUNTING	T.Masthay Total	PUNT I R.Cobb Returns	R.Cobb (out of b (t'back) Returns	FUMBLE D.Bishop M.Burnett
	_	0	0	0	0 0	0 0	0				200-00000		<b>P</b> °°°°	<u> </u>	53	<b>e</b> °°	<b>£</b> 0000	Out 0
Ι'	_							<b>RT</b>		87.1	-		-		4, 4,	-	-	Out TD Bds
9	១	28	œ	9 .	ላ ፣		28	≅∾		m	<b>2</b> 4£22558	4	<b>2</b> 2 8 8 8 9 8 9 9 9 9 9 9 9 9 9 9 9 9 9 9	IN20	0 0	<b>LG</b>	<b>LG</b> 37 31 31 0	Yds
	_							<b>2</b> 4		44				띰	0 0	ပ္ပ	ပ္မ	Opp Bec 0
١	AVG	6.9	3.5	2.5	7.0	0. 1-	5.2	₽ ∾		n	AKG 0.71-1-1-1-1-1-1-1-1-1-1-1-1-1-1-1-1-1-1-	12.4	<b>AVG</b> 18.0 2.0 10.0	NET	45.5	_	_	<b>H</b> 0
Denver Broncos	YDS	103	7	د	4 -		119	SKYD	9	1/8	256 256 259 259 250 77 8	273	<b>YDS</b> 18 2			<b>AVG</b> 0.0 0.0	<b>AVG</b> 28.8 31.0 0.0 29.2	<b>6</b> 0
er Br	⋝	_					_	YDS S	1	2/3	<b>≻</b> ⁻	W	>	AVG	49.0	YDS 0	7DS 115 31 0 146	o Y dgs
اچا	¥	12	7	2	7		23	CMP Y		77	<b>S</b> ∞™∨∨	22	8 2	YDS	86	¥	¥	Own st Rec
ු පී ද	٧													-		0-0	04-25	0
ے ا	۷									35	(5			9	2 2	ž	<b>8</b> 4 + 6 6	튁
e :	⋖							ATT CI	6	35	SIVING		SNOI	9	2 2	ž		Own FumLost Rec Yds 7
		W.McGahee	K.Orton		K.Moreno	Decker F.Tebow				32	PASS RECEIVING BLIOyd E.Llocker D.Fells W.W.Gahee M.Willis K.Woreno K.Woreno L.Ball		INTERCEPTIONS R.Moore J.Wilhite Total	PUNTING NO	3.Colquitt 2 Fotal 2		KICK RETURNS NG Q.Cosby C.Vaughn (t'back)	FUMBLES FumL D.Fells 1

	Visitor	Home	Visitor	r Home
	Broncos	Packers	: Broncos	Packers
TOTAL FIRST DOWNS	18	26	FGs - PATs had blocked0-0	
By Rushing	5	7	: Net Punting Average45.5	5 49.0
By Passing	13	9	: TOTAL RETURN YARDS (not inc. kickoffs) 20	
By Penalty	0	-	No. and Yards Punt Returns	
THIRD-DOWN EFFICIENCY	4-11-36% 9-13-69%	9-13-69%	: No. and Yards Kickoff Returns5-146	6 2-59
FOURTH-DOWN EFFICIENCY	1-1-100%	0-1-0%	: No. and Yards Interception Returns2-20	
TOTAL NET YARDS	384	202	PENALTIES Number and Yards3-24	
Total Offensive Plays	26	69	FUMBLES Number and Lost	0-0
Average gain per offensive play	6.9	7.3	: TOUCHDOWNS	3 7
NET YARDS RUSHING	119	#	Rushing	0 2
Total Rushing Plays	23	28	Passing	3 4
Average gain per rushing play	5.2	4.0	: Returns	0
Tackles for a loss-number and yards	2-5	Ţ	EXTRA POINTS Made-Attempts2-3	3 7-7
NET YARDS PASSING	265	396	Kicking Made-Attempts2-2	2 7-7
Times thrown - yards lost att. to pass	4-8	2-12	: Rushing Made-Attempts	0-0
Gross yards passing	273	408	: FIELD GOALS Made-Attempts1-1	0-0
PASS ATT-COMP-INT	32-22-3	39-29-2	RED-ZONE EFFICIENCY 2-3-67%	% 2-6-83%
Avg gain per pass play	8.0	9.7	<b>GOAL-TO-GO EFFICIENCY</b>	2-2-100% 1-1-100%
KICKOFFS Number-In EZ-Touchbacks	5-4-2	8-7-2	SAFETIES	0 0
PUNTS Number and Average	2-49.0	1-49.0	FINAL SCORE 23	3 49
Had Blocked	0	0	: TIME OF POSSESSION26:59	9 33:01

ATLANTA – Aaron Rodgers was down early, but hardly down and out.

In the end, the result was the same.
Another win for the Super Bowl champs in Atlanta
Another win for the Super Bowl champs in Atlanta
Another win for the Super Bowl champs in Atlanta
Another win for the Super Bowl champs in Atlanta
Another win for the Super Bowl champs in Atlanta
Another win for the Super Bowl champs in Atlanta
Another win for the Super Bowl champs in Atlanta
Another win for the Super Bowl champs in Atlanta
Another Ackers unbeaten with a 25-14 victory Sunday night
The Indip-scoring Packers (5-0) were held without at ouchdown in the first half by Atlanta (2-3), which was trying to make up for an embarrassing
4-8-1 fost to feen Bay was fathed for three factors had the factors had the factors had the factors had the factors had been every the factors had been for Super Another A

OFFICIALS — Referee: Jeff Triplette (42); Line Judge: Jeff Bergman (32); Head Linesman: Phil McKinnely (110); Field Judge: Barry Anderson (20); Umpire: Jeff Rice (44); Side Judge: David Wyant (16); Back Judge: Steve Freeman (133); Replay Official: Al Hynes

STARTING LINEUPS

### R.Edwards G.Peters J.Bablineaux K.Biermann S.Weatherspoon C.Lofton B.Grimes D.Robinson C.Owens W.Moore Defense 93 R.Edwar 94 C.Peters 95 J.Babine 71 K.Bierm 56 S.Weath 50 C.Loffor 20 B.Grime 22 C.Owen 23 W.Moor 25 W.Moor 25 W.Moor Atlanta Falcons J.Jones S.Baker J.Balock J.Hawley G.Reynolds T.Clabo T.Gonzalez R.White M.Ryan Offense 11 72 72 72 73 74 75 75 75 73 33 33 33 Offense 8 Calmings 76 Collinon 70 TLang 83 SWells 71 J.Sitten 74 M.Newhouse 88 J.Finley 88 J.Finley 89 D.Driver 12 A.Rodgers 25 R.Grant

GREEN BAY SUBSTITUTIONS—K 2 M.Crosby, P 8 T.Masthay, WR 18 R.Cobb, RB 20 A.Green, CB 22 P.Lee, CB/S 24 J.Bush, FB 30 J.Kuhn, CB 37 S.Sheids, S 43 M.Jennings, RB 44 J.Starks, LB 49 R.Francois, LB 51 D.Smith, LB 57 J.Lattimore, LB 59 B.Jones, LS 61 B.Goode, C/G 62 E.Delrich-Smith, T/G 78 D.Sherrod, TE 82 R.Taylor, TE 84 D.Williams, WR 87 J.Nelson, WR 89 J.Jones, NT 95 H.Green, DE 98 C.Wilson, DID NOT PLAY — 08 10 M.Flynn, INACTIVES — CB 31 D.House, S 36 N.Collins, LB 58 F.Zombo, T 75 B.Bulaga, TE 81 A.Quarless, DE 96 M.Neal, LB 97 V.So'oto.

	<b>Total</b> 25 14	Home 7
	<b>6</b> 00	Visitor 0 0 0 0 0 0 0 0 0 0 0 0 0 0 0 0 0 0 0
	<b>4</b> 100	Uprive Info) Wisito Bryant kick/ (13-80, 6:45). Uo(0, 6:05) Wisito Wisit
	<b>ന</b> തഠ	
( <del>p</del> )	<b>N</b> 19 1~	6:45)
) & misse	7 0	) (13-80, 6:- ) (13-80, 6:- ) (1-70, 0:1 sby kick) (7
FIELD GOALS (made ( ) & missed) (32) (35) (56) (30)	Green Bay Packers Atlanta falcons	Qtr Time         Play Description (Extra Point) (Drive Info)         Visitor           1         81.5         R/White 5 du Jass from M.Ryan (M.Byant kick) (13-80, 6:45).         Visitor           2         12.26         M.Tumer 1 yd. un (M.Byant kick) (10-66, 6:05).         0.0           2         5.26         M.Corsby 35 yd. Field Goal (13-70, 7:00).         3           2         0.08         M.Corsby 35 yd. Field Goal (18-77, 7:14).         3           3         5.28         M.Corsby 56 yd. Field Goal (14-5, 51.3).         9           3         3.4         Junner 70 yd. pass from A.Rodgers (pass filled) (1-70, 0.11).         15           4         14.51         G.Jemings 29 yd. pass from A.Rodgers (M.Crosby kick) (7-68, 22.1).         25           4         1:10         M.Grosby 30 yd. Field Goal (12-66, 6:22).         25
M.Crosby	VISITOR: HOME:	Team Falcons Falcons Packers Packers Packers Packers Packers

	Ö	0	0	0	-	0	-	7	
	Ħ	0-0	0-0	0-0	0-0	0-0	1-35	243	
	H	0	0	0	0	0	0	0	
	H	0	0	0	0	0	0	0	
	QBH	0 0 0	0	-	0	0	-	Ξ	
	Sck	9	9	0-0	0-0	9	9	두	
	Þ	4	4	က	2	2	0	64	
	Ħ	0	-	0	0	0	0	က	
ial)	۷	-	2	-	0	-	0	8	
(offic	5	3 1 0 4 0-0	2	2	2	-	0	44	
GREEN BAY DEFENSIVE STATISTICS		_				J.Wynn			
NSI	ŏ	0	2	0	-	0	0	2	0
ĒFE	Ħ	9-0	φ-	9	9	9-0	9-0	9-	9
7	田	0	0	0	0	0	0	0	0
BA	出	0	0	0	0	0	0	0	0
EEN	QBH	0	0	0	-	4	0	0	4
R	Sck	<del>-</del>	0-0	0-0	0-0	0-0	0-0	0-0	9
	H	6	œ	7	7	2	2	4	4
	틴	2	0	0	0	0	0	0	0
	۷	2	-	2	2	က	4	0	-
	5	7 2 2 9 1-11 0 0 0 0	7	2	2	2	-	4	က
		D.Bishop	C.Peprah	M.Burnett	A.Hawk	E.Walden	R.Pickett	T.Williams	C.Matthews

RUSHING	ATT Day	홄	s VVG	5	6	RUSHING	₹ 4	ıta l	Falcons	AVG	5	Ð
J.Starks R.Grant A.Rodgers	7 2	40 18 19	3.3 -1.0	F 6 T	000	M.Turner J.Jones J.Rodgers M.Ryan		9 1 8		3.5 17.0 11.0 3.0	9 1 1 2	-000
Total	20	22	2.9	Ξ	0	J.Snelling Total		1 22	2 95	2.0	2 47	0 +
PASSING ATT A.Rodgers 39 Total Total Judies	COMP YDS 26 28 396 28 396 29 396 29 396 29 396 29 396 29 39 4 4 4 4 4 4 4 4 4 4 4 4 4 4 4 4 4 4	<b>SK/YD</b> 4/27 4/27 4/27 <b>YDS</b> 140 82 66 67 17 7 66 66 66	2 2 704 28 28 30 704 29 20 704 705 704 705 704 705 705 705 705 705 705 705 705 705 705	ZOO	## 17.0 0.711 0.712 0.000 0.00	SING an an S RECEIVI rzalez ite lling uglass es ens	2 Z	YDS 167 167 167 167	·· >	- 4	_	F. 55.1 - 1.55.5 - 1.55.0 0 0 0 0 0 0 0 0 0 0 0 0 0 0 0 0 0
lotal	56		15.2	9	2	lotal		<del>0</del>	167	6.3	23	-
NTERCEPTIONS J.Bush C.Peprah Total PUNTING NO T.Masthay 2 Total	NO 2 4 4 4 4 4 4 4 4 4 4 4 4 4 4 4 4 4 4	YDS AVG 35 35.5 8 8.8 43 0.0 42.5 41.0 42.5 41.0	AVG 35.0 8.0 0.0 1.0 0.1	100 1 1 1 1 1 1 1 1 1 1 1 1 1 1 1 1 1 1	<b>5</b> 0 0 0 0 0 0 0 0 0 0 0 0 0 0 0 0 0 0 0	INTERCEPTIONS  Total PUNTING N M.Bosher Total	5 5 7	3 3 <b>3 3 3 3 3 3 3 3 3</b>	<u>α</u> 0	AVG 0.0 NET TB 37.0 0.0 37.0	0 0 IN20	1D 0 47 47 47
PUNT RETURNS N R.Cobb Returns	NO YDS 2 4 4 4 4 4	<b>AVG</b> 2.0 2.0	ပ္မက္က	<b>5</b> 000000000000000000000000000000000000	e°°	PUNT RETURNS E.Weems Returns	М 	<b>YDS</b>	<b>AVG</b> 3.0 3.0	Ö	<b>5</b> °°°	<b>6</b> 0
KICK RETURNS N R.Cobb Returns	NO YDS 3 67 3 67	<b>AVG</b> 22.3 22.3	ပို ၀	<b>LG</b> 23 23 23	<b>£</b> ° °	KICK RETURNS E.Weems (t'back) Returns	<b>8</b> - 0 -	<b>YDS</b> 28 0 28	<b>AVG</b> 28.0 0.0 28.0	ñ	<b>LG</b> 28 0 28	<b>6</b> 000
FUMBLES Fum R.Grant 1 Total 1	Own FumLost Rec Yds 1 1 0 0	<b>6</b> °°	Opp FF Rec	<b>Yds TD</b> 0 0	Out TD Bds 0 0	FUMBLES Fu B.Grimes V.Walker Total	FumLost 0 0 0 0 0 0 0 0 0 0 0 0	Own Rec Yd 0 0	<b>a</b> 0 0 0 0 0 0 0 0 0 0 0 0 0 0 0 0 0 0 0	Opp 1 Rec 1	t sby	Out 10 Bds 0 0 0 0 0 0 0 0 0 0 0 0 0 0 0 0 0 0 0
By Rushing By Passing By Passing By Passing By Penalty By Penalty By Penalty TOTAL NET YARDS TOTAL NET YARDS Average gain per fushing play Average gain per fushing play Total Rushing Plays Average gain per rushing play Tackles for a loss-number and yards Times thrown - yards lost att. to pass Gross yards passing PASS ATT-COMP-INT Avg gain per pass play KICKOFFS Number and Average Had Bincked	VNS  ICIENCY FFICIENCY S friciency S frici	ards passs <b>chbacks</b>	Visitor Packers 19 19 19 19 19 10 9-15-60% 0-0-06 53 63 83 83 83 83 85 0 7-7-6 0 0 0 0 0 0 0 0 0 0 0 0 0 0 0 0 0 0 0	Falco 0-0-0-0-0-0-0-0-0-0-0-0-0-0-0-0-0-0-0-	ons 18 18 18 11 11 12 145% 146% 146% 146 146 146 148-2 147 148-2 148-2 148-2 148-2 148-2 148-2 148-2 148-3 148-2 148-3	Visitor	blocker age YARDS WARDS WINT Better Control of the control Con	S (not in turns	S S S S S S S S S S S S S S S S S S S	Visitor Packers: 0-0. 0-0. 3-67 2-43 3-67 2-43 3-67 2-6-55 2-6-55 2-7 3-6-7 3-6-7 3-6-7 3-6-7 3-6-7 3-6-7 3-6-7 3-6-7 3-6-7 3-7 3-7 3-7 3-7 3-7 3-7 3-7 3-7 3-7 3	Home	forme cons 3 0.0 37.0 37.0 37.0 37.0 37.0 37.0 37.0

St. Louis Rams

Green Bay Packers

## GREEN BAY 24, ST. LOUIS 3

GREEN BAY, Wis. -- The Green Bay Packers' record remains perfect. The fact that their play has been far from flawless remains a constant source of motivation for Aaron Rodgers.

Rodgers threw three touchdowns, including a career-long 93-yarder to Jordy Nelson, and the Packers rolled to a 24-3 victory over the St. Louis Rams on Sunday With Sounday to Sos by NFO North rwal Darchit, the Packers (6.0) are the last unbeaten team left in the NFL this season. Rodgers threw for 310 yards, delivering buchdowns to Nelson, James Jones and Donald Driver. Sam Ruaddord was 28 of 44 for 321 yards with an interception for the Rams (0-5), who were coming off their bye week. Rams running back Steven

District of the Startes for 89 yards.

The Packers were wearing blue-and-gold uniforms designed to replicate a 1929 design, but Rodgers' ability to scramble out of trouble and make big plays were wearing blue-and-gold uniforms designed to replicate a 1929 design, but Rodgers' ability to scramble out of trouble and make big plays was anything but a throwback to the days of leather helmets. Rodgers did offer a wholehearted endorsement of the third uniform earlier if week, saying the pants were among the most comfortable foodball pants he'd ever worn. As Rodgers kept rolling, the Packers continued to brush off a fresh batch of injuries. Green Bay got right tackle Bryan Bulaga back from a kneen injury after the 2010 first-round pick missed the previous two games. But the Packers will have to like without veteran left tackle Chard Clifton indefinitely after the 2010 first-round pick missed the previous two games. But the Packers will have to like without veteran left tackle Chard Clifton, but the Rams couldn't get much pressure on Rodgers -- and when they did, the

Simply spuri away.

The Packers size to were banged up at safety. Already missing Pro Bowl safety Nick Collins – out for the season after sustaining a neck injury in Packers size to were banged up at safety. Already missing Pro Bowl safety Nick Collins – out for the season after sustaining a neck injury in Week 2 – fellow safety Morgan Burnett nat to play Suriday's sagme withit a huge club on his broken right hand.

Green Bay's secondary took another blow in the third quarter when connerhack Sam Shields sustained a head injury after he picked off a Bradford pass in the end zone and was hith and. McCarthy said Shields was still being evaluated after the game.

Trailing 3-a and facing a fourth-and-3 play near the end of the first quarter, the Rams went for if and Bradford threw incomplete. The Packers got the beal back and gambled on forth down as well, going for it on fourth-and-1 at the 50, James Starks burst through the line for a 15-yard quintent on the next play, Taking on the facing a handoff to Starks on the right side, rolling play to Nelson. Rodgers got were an open single the packers at liter rown. A Rodgers got the best of former teammate AI Harris on his big play to Nelson. Rodgers got the velection for an easy score and a 17-0 lead.

Rodgers put loggers by the play and the first of the wide-open Nelson for an easy score and a 17-0 lead.

Rodgers put logger by Rodgers got the second quarter, capitalizing on the threat of his running ability to finish to fit. On second-and-goal at the 7, Rodgers appeared to make a run for the end zone -- then pulled up and flipped the ball to Driver for a touchdown with 1:51 left before halfitme.

OFFICIALS — Referee: Ed Hochuli (85); Line Judge: Adrian Hill (29); Head Linesman: Mark Hitmer (28); Field Judge: Craig Wrolstad (4); Umpire: Richard Hall (49); Side Judge: Ronald Torbert (62); Back Judge: Don Garey (126); Replay Official: Tom Sifferman

### Defense 79 R.Pickett 90 B.Rain 52 C.Matthews 50 A.Hawk 50 B.Sishop 50 B.Sishop 93 E.Walden 21 C.Woodson 22 C.Peprah 42 M.Burnett Green Bay Packers Offense G.Jennings M.Newhouse T.Lang S.Wells S.Wells J.Stiton B.Bulaga T.Crabtree T.Crabtree A.Rodgers A.Rodgers J.Kuhn R.Grant 885 770 771 771 775 883 87 87 87 25 25 STARTING LINEUPS C.Long F.Robbins J.Bannan J.Hall B.Poppinga J.Laurinaffis C.Chamberfain J.King A.Harris C.Dahl St. Louis Rams Offense 1 B. Gibson 16 B. Jusen 63 J. Bell 62 J. Bell 62 H. Dall 77 J. Smith 77 J. Smith 77 J. Smith 87 G. Salas 87 G. Salas 87 G. Salas 98 S. Bradford 49 B. Miller 39 S. Jackson

P.Lee, CB/S 24 J.Bush, CB 37 S.Shields, S 43 ES LS 61 B.Goode, C/G 62 E.Dletrich-Smith, WR 80 E 98 C.Wilson. <u>DID NOT PLAY</u> — 0B 10 M.Flynn, B 49 R.Fanroois, 17 76 C.Ulfton, IE 81 A.Quarless, DE GREEN BAY SUBSTITUTIONS — K 2 M.Crosby, P 8 T.Masthay, WR 18 R.Cobb, C8 22 P.I. M.Jennings, RB 44 J.Starks, LB 51 D.Smith, LB 57 J.Lattimore, LB 58 F.Zombo, LB 59 B.Jones, D.Driver, TF 82 R.Taylor, TE 84 D.Williams, TE 83 J.Finley, WR 89 J.Jones, NT 95 H.Green, DE 50 G.T73 R.Dominguez, T(6 78 D.Sherrod. INACTIVES — RB 20 A.Green, CB 31 D.House, LB 496 M.Naal, LB 37 V.So'dto.

		<b>Total</b> 3 24	10 17 24 24		D	0	-	-	က	0	0	0	œ	
		입	Home 3 10 17 24 24		Ħ	0-0	0-0	0-0	0-0	0-0	0-0	0-0	우	
		<b>H</b> 00	30000 F			0				0	0	0	0	
		O	Visitor		H	0	0	0	0	0	0	0	-	
		400			QBH	0	0	0	4	0	0	0	9	
		400					9	0-0	1-7	9-0	0-0	0-0	-52	
	_				H	4	4	က	2	2	-	-	95 3	
	(32)	<b>m</b>  00			Ę	0	0	0	-	0	0	0	က	
				ial)	Ø	က	က	0	-	-	-	-	32	
		21 31 <b>12</b>		offic	5	-	-	က	-	-	0	0	9	
FIELD GOALS (made ( ) & missed)	M.Crosby	<b>-</b> 10 m	ive Info) 1.Crosby kick) (5-59, M.Crosby kick) (1-93, C.Crosby kick) (11-67, 48).	GREEN BAY DEFENSIVE STATISTICS (official)								J.Wynn		
LS (			and (Drive 9, 4:17) gers (M.Cr dgers (M.Cr gers (M.Cr 0-62, 1:48)	SN	PD	0	0	0	0	2	_	0-0-0	0	0
GOA			M.Crosby 32 yd. Fleid Goal (9-49, 4:17). M.Crosby 32 yd. Fleid Goal (9-49, 4:17). J.Jones 58 yd. pass from A.Rodgers (N. Melson 33 yd. pass from A.Rodgers (N. D. Durver 7 yd. pass from A.Rodgers (M. Durver 7 yd. pass from A.Rodgers (M. Josh. Brown 36 yd. Fleid Goal (10-62, 1).	Ë				0-0	0-0	0-0	1-0	0-0	0-0	0-0
			Goal (Goal on A. on A. F	<b>}</b>		0	0	0	0	0	0	0	0	0
正			Field ass from the second ass from the second as fr	N B/	QBH FF	0	0	-	0	0	0	0	0	0
			2 yd. pg. yd. pg. yd. pa. yd. pa. yd. pa. 136 y	빏	QB	0	_	0	0	0	0	0	0	_
	36)		Sby 3 ss 35 on 93 er 7 y	5	Sck	0-0	6-	2	2	9	2	9	9	9
	47WR (36)	St. Louis Rams Green Bay Packers	Play Description (Extra Per M.Crosby 32 yd. Field Goal (9-1, J.Johoes 55 yd. pass from A.R. D.Driver 7 yd. pass from A.B. D.Driver 7 yd. pass from A.Ro Josh Brown 36 yd. pass from A.Ro Josh Brown 36 yd. Field Goal		FLTT	- 20	13	유	6	7	9	- 5	4	4
	47	s Rai			H		~		0	0	_		_	٥.
		Loui een B	6:53 13:53 9:11 1:51 0:03		A		~		~			_	~	01
		ૹ૽ૼૹ૽	<b>8</b> -0000		5	=	,-	Δ,	,-	Δ,	Δ,	7	.,	.,
	Josh.Brown	VISITOR: HOME:	Team Packers Packers Packers Packers Packers			D.Bishop	A.Hawk	M.Burnett	C.Peprah	T.Williams	S.Shields	F.Zombo	C.Woodson	E.Walden

ATT YDS AVG LG 13 49 3.8 15 9 25 2.8 6 7 15 2.1 9 1 6 6.0 6 2 1 0.5 1 32 96 3.0 15	ATT CMP YDS SKYD TD LG IN RT 28 17 310 1/7 3 93t 1 119.6 28 17 310 1/7 3 93t 1 119.6	NG NO YDS AVG LG 6 82 13.7 24 2 104 52.0 31 2 27 17 85.9 91 1 35 35.0 351 1 31 31 31 31 1 31 31 31 31	NS NO YDS AVG LG 1 0 0.0 0 1 0 0.0 0	NO         YDS         AVG         NET         TB         IN20           5         222         44,4         29,2         1         1           5         222         44,4         29,2         1         1	IS NO VDS AVG FC LG 0 0 00 2 0 1 0 0.0 0 0 1 0 0.0 0 0 0 0 0 0 0 0 0 0	S NO YDS AVG FC LG 1 16 16.0 0 16 1 11 11.0 0 11 2 27 13.5 0 16	Own         Opp         Out           FunLost Rec Yds TD FF Rec Yds TD Bds         0	Visitor         Home           Rams         Packers           Net Purting Average         0-0           TOTAL RETURN YARDS (not inc. kickoffs)         32,4         29,2           No. and Yards Purt Returns         2-56         0-0           No. and Yards (kickoffs Returns         2-40         2-27           No. and Yards (kickoff Returns         1-(-3)         1-0           PENALTIES Number and Vards         7-45         3-16           FUMBLES Number and Lost         2-0         0-0           Rushing         0         3           Rushing         0         3           Ricking Made-Attempts         0-0         3-3           Kicking Made-Attempts         0-3-3         3-4           FIELD GOALS Made-Attempts         0-3-3         3-4           FIELD GOALS Made-Attempts         0-3-6         1-2-50%           SAFETIES         0-1-0%         1-1-100%           SAFETIES         0         0-1-0%         1-2-50%           FINAL SCORE         3-3         29-19
RUSHING J.Starks R.Grant A.Rodgers R.Cobb J.Kuhn Total	<b>PASSING</b> A.Rodgers Total	PASS RECEIVING G.Jemings D.Driver J.J.Niscon R.Grant J.Starks J.Jones J.Finley Total	INTERCEPTIONS S.Shields Total	PUNTING T.Masthay Total	PUNT RETURNS R.Cobb (downed) (out of bounds) Total	KICK RETURNS R.Cobb T.Crabtree Total	FUMBLES M.Burnett Total	FGS - PATS had blocked  Net Punting Average TOTAL RETURN VARDS (IN COTAL RETURN VARDS (IN COTAL RETURN VARDS (IN COTAL RETURN VARDS (IN COTAL RETURN RETURN RETURN RETURN RED-ZONE EFFICIENCY GOAL-TO-GO EFFICIENCY GOAL-TO-GO EFFICIENCY GOAL-TO-GO EFFICIENCY SAFETIES  FINAL SCORE  TIME OF POSSESSION
<b>5</b>	IN RT 1 76.0 1 76.0	<b>5. 6. 6. 6. 6. 6. 6. 6. 6</b>	LG TD	IN20 LG 3 42 3 42	<b>10</b> 00 00 00 00 00 00 00 00 00 00 00 00 0	LG TD 26 0 0 26 0	Out Yds TD Bds 0 0 0 0 0 1 0 0 0	Home 20 21 21 12 12 14-13-31% 1-1-100% 39 61 65 96 32 30 1-7 1-7 1-7 1-7 1-7 1-7 1-7 1-7 1-7 1-7
5.3 L 5.3	<b>D TD LG</b> 0 45 0 45	AV. 9.60 9.60 17.72 7.33 8.00 7.11 7.33	<b>AVG</b> -3.0	<b>NET TB I</b> 32.4 0 32.4 0	Ü-00-	T 000	Opp FF Rec 0 0 0 0	Nistron  Rams 22 22 23 3-13-23% 1-4-25% 1-4-25% 1-25 5-29 5-29 3-22 44-28-1 6-4-28-1 6-4-28-1 6-4-28-1 6-4-28-1 6-4-28-1 6-4-28-1 6-4-28-1
ATT YDS 18 96 4 24 1 5 2 0 25 125	AP YDS SK/YD 28 321 3/22 28 321 3/22	NO YDS 6 917 4 77 4 71 4 43 2 10 28 321	NO YDS	<b>YDS AVG</b> 162 32.4 162 32.4	YDS AVG 56 28.0 0 0.0 56 28.0	<b>YDS AVG</b> 40 20.0 0 0.0 40 20.0	Dwn Rec Yds TI 0 0 0 16 11 0	NCY IENCY IVE play IVE play IVE play IVE and yards St aft. to pass St aft. to pass
RUSHING S.Jackson C.Williams E.Gibson S.Bradford Total	PASSING         ATT CMP           S.Bradford         44         28           Total         44         28	PASS RECEIVING G.Salas G.Salas D.Alexander L.Kendricks B.Gibson S.Jarkson C.Williams	INTERCEPTIONS C.Dahl Total	PUNTING         NO YI           D.Jones         5 1           Total         5 1	A.Pettis 2 (out of bounds) 1 (t'back) 1 Total	KICK RETURNS NO Q.Porter 2 (t'back) 3 Total 2	FUMBLES FumLost S.Jackson 1 0 S.Bradford 1 0 M.Hoomanawanui 0 0 Total 2 0	By Rushing By Passing By Passing By Panalty THIRD-DOWN EFFICIENCY TOTAL NET YARDS TOTAL NET WARDS TOTAL NOWN yards lost aft to pass Gross yards passing TOTAL NOW - yards lost aft. to pass Gross yards passing TOTAL NOW - WARDS NOW - WASS ATT-COMP-INT Avg gain per pass play KICKOFFS Number-in EZ-Touchbacks Under Now - yards lost aft. To pass Gross yards passing TOTAL NUMBER NOW - WARDS

Green Bay Packers

Minnesota Vikings

MINNEAPOLIS — Despite the disparate records, Aaron Rodgers and the Packers found plenty of competition from Christian Ponder in the fearless rooke's first start for the Wikings.

Rodgers was up for the challenge again, and the defending Super Bowl champions still didn't flinch. Rodgers kept Green Bay unbeaten with three J. Start Rodgers was up for the challenge again, and the defending Super Bowl champions still didn't flinch. Rodgers kept Green Bay unbeaten with three Louddowns and 356 yards passing, holding off Minmesota 33-27 on Sunday.

Rodgers was up for the challenge again, and the defending Super Bowl challenge. Rodgers kept Green Bay unbeaten with three J. Rodgers to the Rodgers and the Challenge Woodson, who almost grabbed a couple more interceptions, but he kept the Vikings of Rodgers was picked off Viver in the Interception of the Wikings of Packers with the Mason Crossy had four field goals for the Packers. Including a franchise record 56-yarder, one of many delights among some anxious moments for the Housands of Packers rais in attendance who made the trip across the border.

Inis rivally is still farce, as evidenced by a couple of early skirmishes.

Inis rivally is still farce, as evidenced by a couple of early skirmishes.

Lang a swift kick to the groin area, a caught-on-camera personal four lithat (draw a penalty and is likely to bring Robison a fine.

Ponder want 13 of 75. Unit in never looked raited and infinished with 219 yards and two touchdowns. Ponder also rain the accordary at full strength, and they weren't even close to that. Safety Jamarca Santord was recovering from a concussion. Althore Windley deman as accordary at full strength, and they weren't even close to that. Safety Jamarca Santord was recovering from a concussion. Althore Windley was all in the solution with a stiff never seed fictively enter this year. This usually right rivalry hasn't been this building but they key is not rich feen Bay is gueen the building but they key to rich the Vikings were in the building, but they k

OFFICIALS — Referee: Peter Morelli (135), Line Judge: John Hussey (35); Head Linesman: Mark Baltz (26); Fleld Judge: Jon Lucivansky (89); Umpire: Butch Hannah (40); Side Judge: Don Carlsen (39); Back Judge: Rob Vernatchi (75); Replay Official: Tommy Moore

	ota Vikings	Defense									RCB 23 C.Griffin		
	Minneso	Offense	84 M.Jenkins	74 C.Johnson	76 S.Hutchinson	61 J.Berger	64 A.Herrera	71 P.Loadholt	81 V.Shiancoe	12 P.Harvin	19 D.Aromashodu	7 C.Ponder	28 A.Peterson
STARTING LINEUPS			WR	5	97	ပ	RG	RT	2	WR	3WR	OB	里
	Packers	Defense									3CB 24 J.Bush		
	Green Bay	Offense	85 G.Jennings	74 M.Newhouse	70 T.Lang	63 S.Wells	71 J.Sitton	75 B.Bulaga	88 J.Finley	80 D.Driver	12 A.Rodgers	30 J.Kuhn	25 R.Grant
			WB		P	ပ	BG	F	出	WB	OB OB	æ	88

GREEN BAY SUBSTITUTIONS—K 2 M.Crosby, P 8 T.Masthay, WR 18 R.Cobb, RB 20 A.Green, CB 22 P.Lee, CB 31 D.House, S 43 M.Jennings, RB 44 J.Starks, LB 51 D.Smith, LB 59 B.Jones, LS 61 B.Goode, C/G 62 E.Dietrich-Smith, TE 81 A.Quarless, TE 82 R.Taylor, TE 83 T.Crathere, TF 84 O.Williams, WR 87 J.Meison, WR 89 J.Jones, DE 94 J.Wym, NT 99 H.Green, LB 97 V.So'rot, DE 98 C.Wilson, DD NOT PLAY — 08 10 M.Flynn, T/G 78 D.Sherrod. INACTIVES — CB 37 S.Shields, LB 99 R.Fancois, LB 57 J.Lattimore, LB 58 F.Zombo, GT 73 R.Dominguez, T 76 C.Clifton, DE 96 M.Neal.

FIELD GOALS (made ( ) & missed)
B.Longwell (52) (46) M.Crosby (39) (45) (24) (58)

M.Crosby (39)	n.crosby (39) (43) (24) (38)	_							r	1.Longwell (32) (46)	_						ļ		
VISITOR: HOME:	Green Bay Packers Minnesota Vikings	ay Pac ta Vik	kers								<b>0</b> 100 C		0 20 <b>19</b>		4100		<b>-</b> 000	<b>Total</b> 33 27	<b>1</b> 333
Team	Otr Time	颪	ay D	escri	Play Description (Extra Point) (Drive Info)	Ext	a Po	int)	Drive	Info)						Š	Visitor	Home	اله
Vikings	1 13:58	>:	Shian	coe 2	yd. pa	ss froi	۳. ۲.	onde	G.E.	. Shiancoe 2 yd. pass from C.Ponder (R.Longwell kick) (3-73, 1:02)	1:02)	-	:			-	10		
Packers	1 8:34	∹.	Kuhn	2 yd. I	oass tr	om A.	Rodg	ers ()	Cros	J.Kuhn 2 yd. pass from A.Rodgers (M.Crosby kick) (9-91, 5:24	÷)	:	:	-		:	`:	1	
Vikings	2 11:43	ď.	Peter	son 1	A.Peterson 1 yd. run (R.Longwell kick) (7-50,	H.	ongwe	= K	(7-5	0, 3:39)	1	-	:	-		1	`;	_,	4.
Packers	2 4:55	≥1	.Cros	by 39	yd. Fle	0 G05	Ė	59,6	.48)		1	:	:	-		1	29	- 1	41
Vikings	2 0:55	œ	Long	well 52	2 yd. Fi	eld G	Jal (1	1-46,	4:00)		:	-	:	-		:	29	_ ;	_ 1
Packers	2 0:00	Σ	.Cros	by 45	yd. Fie	d G02	I (7-5	3,0,5	(2)			-	:	-	-	-			_
Packers	3 14:09	G.	Jenni	ngs 79	yd.p	ass fr	om A.	Rodg	ers (M	.Crosby kick) (2-80	0.51	:	:	-		:	. 20	_	
Packers	3 10:29	=	Finley	2 yd.	pass fi	.om A	.Rodg	Jers (1	M.Cros	by kick) (4-32, 2:1	6)	-	:	-		:	. 27		
Packers	3 3:18	≥	.Cros	by 24	yd. Fie	d G02	8-8) 18-80	39, 4:7	.:	M.Crosby 24 yd. Field Goal (8-39, 4:44)	:	-	:	:		-	90		_
Packers	3 0:18	≥	.Cros	by 58	yd. Fie	1d G02	l (4	5, 1:5	6		-	-	:			:	33		
Vikings	4 13:48	œ	Long	well 46	R.Longwell 46 yd. Field Goal (5-52, 1:30)	eld G	oal (5	-52, 1	:30):		1	-	:			:	8		ر ا
Vikings	4 7:49	Σ	Jenki	ns 24	yd. pa	ss fro	m C.F	onde	r (R.L	M.Jenkins 24 yd. pass from C.Ponder (R.Longwell kick) (10-93, 4:41)	3, 4:41	:	:			-	33		_
				GR	EEN	BA	, DE	H	SIVE	GREEN BAY DEFENSIVE STATISTICS (official)	(offi	cial)							
	M A	Ĕ	티	Sck	QBH FF			nt P			5	۷	틴	S H		QBH FF			
D.Bishop	=	-	15	9	0		0	0-0	0	M.Burnett	က	-	0	4		0			0
C.Matthews	0 9	2	9	1-2	က			0-0	_	J.Bush	2	0	0	2 0		0	0		2
C.Peprah	0 9	0	9	9	0	0	0	0-0	0	T.Williams	2	0	-	2 0	0-0	0	0	0-0	2
A.Hawk	5	0	9	9	-	0	0	0-0	0	C.Wilson	-	-	0	2 0	0 0-	0	0	0-0	0
C.Woodson	5	0	9	9	0	0	0 2	-56	9	H.Green	0	-	0	1	0 0-	0	0	0-0	0
E.Walden	3	0	9	9	4	0	0	0-0	0	Totals	20	14	4	64 2	-5 8	0	0	2-26 1	_
B.Raji	2 4	0	9	9	0	0	0	0-0	0										
R.Pickett	4	0	2	0-0	0	0	0	으	0										

705 AVG LG 175 7.3 54 31 7.8 12 8 4.0 6 4 4.0 4 218 7.0 54	DS SKYD TD IG IN RT 219 22 2 592 2 5	<b>YDS AVG LG</b> 0 0.0 0	AVG         NET         TB         IN20         LG           40.3         29.8         0         1         49           40.3         29.8         0         1         49	AVG FC LG TD 60 0 0 0 0 0 0 0 0 0 0 0 0 0 0 0 0 0 0	<b>AVG FC LG TD</b> 27.5 0 28 0 0 0 0 0 0 0 0 0 0 0 0 0 0 0 0 0	Opp Out  Vds TD FF Rec Yds TDBds 0 0 0 1 0 0 0 0 0 1 0 0 0	Visitor Home Packers Vikings 0-0 0-0 0-0 0-0 10-0 0-0
RUSHING ATT A.Peterson C.Ponder P.Havin T.Gerhart Total	PASSING	INTERCEPTIONS NO Total 0	PUNTING NO YDS 6 C.Kluwe 4 161 Total 4 161	PUNT RETURNS         NO         YDS           M.Sherels         1         1           (downed)         1         0           Returns         2         12	KICK RETURNS         NO         YDS           P.Harvin         2         55           L.Booker         1         21           (*back)         4         0           Returns         3         76	Own FUMBLES FumLost Rec T.Gerhart 0 0 0 Total 0 0	Pack  FGs - PATs had blocked  Net Punting Average  Not and Yards Punt Returns  No and Yards Punt Returns  No and Yards Punt Returns  No and Yards Interception Returns  PENALTIES Number and Lost  TOUCHDOWNS  Rushing  Passing  Passing  Ricking Made-Attempts  Ricking Made-Attempts  RICKING MAGE MAGE MATER  RICKING MAGE ATTER  RICKING MAGE ATTEMPTS  PELD GOAL S MAGE-ATTEMPTS  PELD GOAL S MAGE-ATTEMPTS  2-4-
<b>P</b> • • • • • • • • • • • • • • • • • • •	N N N H H 146.5 0 146.5 1 TD 1	<b>P</b> • •	<b>6</b> 5	<b>P</b> 0	<b>Q</b> 0 0	Out 10 00 0 0 0 0 0 0 0 0 0 0 0 0 0 0 0 0	Home 22 22 29 19 19 10 11 12 11 12 12 12 13 13 13 13 13 14 15 16 16 17 18 18 18 18 18 18 18 18 18 18 18 18 18
AVG LG 5.8 20 3.2 8 4.0 9 1.0 1 4.4 20	TD LG III	<b>AVG LG</b> 13.0 25 13.0 25	NET TB IN20 55.3 0 3 55.3 0 3	FC LG 2 42 2 42	FC CG 31 0 0 15 0 15 0 15 0 15 0 15 0 15 0 15	Opp FF Rec Yds 0 0 0	Visitor Packers VI 6 6 16 16 16 16 16 16 16 16 16 16 16 16
75 75 29 8 8 1 1	7DS SK/VD 335 4/28 335 4/28 4/28 7DS 147 63 52 24 13 7 7 7 6 6 3 335 335 335 335	<b>YDS</b> 26 26	<b>AVG</b> 59.3 59.3	<b>YDS AVG</b> 42 21.0 42 21.0	<b>YDS AVG</b> 71 23.7 0 0.0	Own Rec Yds TD 0 0 0 0 0 0	NCY NCY play and yards and yards
417 13 9 9 9 1 1 1 1 1 1 1 1 1 1 1 1 1 1 1 1 1	T CMP 24 24 24 24 24 24 24 24 24 24 24 24 24	ONS NO	3 178 3 178	<b>9</b> 8	<b>9</b> ຕ ຕ	O FumLost F	By Rushing By Passing By Passing By Passing By Penalty THIRD-DOWN EFFICIENCY TOTAL NET YARDS TOTAL NET YARDS TOTAL NET YARDS TOTAL NET YARDS TOTAL RETHORNEY AVARGE gain per offensive plays Average gain per ushing play Total Rushing Plays Average qain per ushing play Total Rushing Plays
RUSHING J.Starks R.Grant A.Rodgers R.Cobb J.Kuhn Total	A-Rodgers 34 A-Rodgers 33 Total A-Bass RECEIVING G-Jennings J-Jones J-	INTERCEPTIONS C.Woodson Total	<b>PUNTING</b> T.Masthay Total	PUNT RETURNS R.Cobb Returns	KICK RETURNS R.Cobb (t'back) Returns	<b>FUMBLES</b> R.Cobb Total	TOTAL FIRST DOWNS By Rushing By Passing By Passing By Penalty THIRD-DOWN EFFICIE FOURTH-DOWN EFFICIE TOTAL NET YARDS TOTAL Griensive Plays Average gain per offensive Total Rushing Plays Average gain per urshing Total Rushing Plays Average gain per valving Total Rushing Plays

### National Football League Game Summary

NFL Copyright © 2011 by The National Football League. All rights reserved. This summary and play-by-play is for the express purpose of assisting media in their coverage of the game; any other use of this material is prohibited without the written permission of the National Football League. Updated: 10/23/2011

Date: Sunday, 10/23/2011 Start Time: 3:15 PM CDT

### **Green Bay Packers at Minnesota Vikings**

at Mall of America Field at HHH Metrodome, Mpls, Mn

- Game Day Weather -

Played on Turf: UBU Speed Seried S5M

Temp: 68° F (20.0° C)

Outdoor Weather: 55,

Officials -

Referee: Morelli, Peter (135) Umpire: Hannah, Butch (40) Head Linesman: Baltz, Mark (26) Line Judge: Hussey, John (35) Side Judge: Carlsen, Don (39) Field Judge: Lucivansky, Jon (89)

Back Judge: Vernatchi, Rob (75) Replay Official: Moore, Tommy

### Lineups -

### **Green Bay Packers** Minnesota Vikings Offense Defense Offense Defense WR 85 G.Jennings LDE 79 R.Pickett WR 84 M.Jenkins LDE 96 B.Robison LT 74 M.Newhouse NT 90 B.Raji LT 74 C.Johnson NT 92 R.Ayodele LG 70 T.Lang 3CB 24 J.Bush LG 76 S.Hutchinson UT 93 K.Williams LOLB 52 C.Matthews RDE 69 J.Allen C 63 S.Wells C 61 J.Berger RG 71 J.Sitton BLB 50 A.Hawk RG 64 A.Herrera SLB 52 C.Greenway RT 75 B.Bulaga MLB 55 D.Bishop RT 71 P.Loadholt MLB 56 EJ.Henderson TE 88 J.Finley ROLB 93 E.Walden TE 81 V.Shiancoe WLB 50 E.Henderson WR 12 P.Harvin WR 80 D.Driver LCB 21 C.Woodson LCB 21 A Allen QB 12 A.Rodgers RCB 38 T.Williams QB 7 C.Ponder RCB 23 C.Griffin RB 25 R.Grant SS 26 C.Peprah WR 19 D.Aromashodu SS 25 Ty.Johnson FB 30 J.Kuhn FS 42 M.Burnett HB 28 A.Peterson FS 39 H.Abdullah

### Substitutions

### **Substitutions**

K 2 M.Crosby, P 8 T.Masthay, WR 18 R.Cobb, RB 20 A.Green, CB 22 P.Lee, CB 31 D.House, S 43 M.Jennings, RB 44 J.Starks, LB 51 D.Smith, LB 59 B.Jones, LS 61 B.Goode, C/G 62 E.Dietrich-Smith, TE 81 A.Quarless, TE 82 R.Taylor, TE 83 T.Crabtree, TE 84 D.Williams, WR 87 J.Nelson, WR 89 J.Jones, DE 94 J.Wynn, NT 95 H.Green, LB 97 DT 90 F.Evans, DE 97 E.Griffen, DT 98 L.Guion, DT 99 C.Ballard V.So'oto, DE 98 C.Wilson

P 4 C.Kluwe, K 8 R.Longwell, RB 27 L.Booker, RB 32 T.Gerhart, CB 35 M.Sherels, CB 36 B.Burton, S 37 E.Frampton, TE 40 J.Kleinsasser, S 41 M.Raymond, RB 44 R.D'Imperio, LS 46 C.Loeffler, LB 51 L.Dean, LB 55 K.Onatolu, C 63 B.Fusco, TE 82 K.Rudolph, WR 85 G.Camarillo,

Did Not Play Did Not Play -

QB 10 M.Flynn, T/G 78 D.Sherrod

QB 5 D.McNabb, QB 14 J.Webb, LB 57 X.Adibi, T 79 P.Brown

Not Active

Not Active

CB 37 S.Shields, LB 49 R.Francois, LB 57 J.Lattimore, LB 58 F.Zombo, G/T 73 R.Dominguez, T 76 C.Clifton, DE 96 M.Neal

CB 26 A.Winfield, CB 31 C.Cook, S 33 J.Sanford, C 65 J.Sullivan, T 75 D.Love, WR 87 B.Berrian, DE 91 D.Reed

			Field Goa	ls (made ( ) & mis	ssed) ——				
M.Crosby			(39) (45) (24) (58)	R.Longwell			(52) (46)		
				1	2	3	4	ОТ	Total
VISITOR:	Gre	een Bay	Packers	7	6	20	0	0	33
HOME:	Mir	nesota '	Vikings	7	10	0	10	0	27
				Scoring Plays —					
Team	Qtr	Time	Play Description (Extra Point)	(Drive Info)				Visito	or Home
Vikings	1	13:58	V.Shiancoe 2 yd. pass from C.Pon	der (R.Longwell kick	(3-73, 1:0	2)			0 7
Packers	1	8:34	J.Kuhn 2 yd. pass from A.Rodgers	(M.Crosby kick) (9-	91, 5:24)				7 7
Vikings	2	11:43	A.Peterson 1 yd. run (R.Longwell	kick) (7-50, 3:39)					7 14
Packers	2	4:55	M.Crosby 39 yd. Field Goal (11-59	9, 6:48)				1	0 14
Vikings	2	0:55	R.Longwell 52 yd. Field Goal (11-	46, 4:00)				1	0 17
Dackers	2	0.00	M Crosby 45 vd. Field Goal (7-53	0.55)				1	3 17

M.Crosby 45 yd. Field Goal (7-53, 0:55) 14:09 G.Jennings 79 yd. pass from A.Rodgers (M.Crosby kick) (2-80, 0:51) 20 17 Packers 3 Packers 10:29 J.Finley 2 yd. pass from A.Rodgers (M.Crosby kick) (4-32, 2:19) 27 17 3:18 M.Crosby 24 yd. Field Goal (8-39, 4:44) 30 17 **Packers** 0:18 M.Crosby 58 yd. Field Goal (4--5, 1:59) **Packers** 3 33 17 20 Vikinas 4 13:48 R.Longwell 46 yd. Field Goal (5-52, 1:30) 33 7:49 M.Jenkins 24 yd. pass from C.Ponder (R.Longwell kick) (10-93, 4:41) 33 27 Vikings Paid Attendance: 63.946 Time: 3:05

### Green Bay Packers vs Minnesota Vikings 10/23/2011 at Mall of America Field at HHH Metrodome

### **Final Individual Statistics**

Gr	ee	n Ba	y Pac	kers					Minr	neso	ta Vil	kings			
RUSHING			ATT	YDS	AVG	LG	TD	RUSHING			ATT	YDS	AVG	LG	TD
J.Starks			13	75	5.8	20	0	A.Peterson			24	175	7.3	54	1
R.Grant			9	29	3.2	8	0	C.Ponder			4	31	7.8	12	0
A.Rodgers			2	8	4.0	9	0	P.Harvin			2	8	4.0	6	0
R.Cobb			1	1	1.0	1	0	T.Gerhart			1	4	4.0	4	0
J.Kuhn			1	1	1.0	1	0								
Total			26	114	4.4	20	0	Total			31	218	7.0	54	1
PASSING A	TT	СМР	YDS	SK/YD	TD LC	i IN	RT	PASSING	ATT	СМР	YDS	SK/YD	TD L	GIN	RT
A.Rodgers	30	24	335	4/28	3 79	9 01	46.5	C.Ponder	32	13	219	2/2	2 7		59.2
Total	30	24	335	4/28	3 79	9 0 1	46.5	Total	32	13	219	2/2	2 7	2 2	59.2
PASS RECEIVING		TAR			AVG	LG	TD	PASS RECEIVING		TAR	REC	YDS		LG	TD
G.Jennings		10	7	147	21.0	79	1	V.Shiancoe		8	4	45	11.3	22	1
J.Jones		4	4	63	15.8	27	0	M.Jenkins		8	3	111	37.0	72	1
J.Nelson		4	4	52	13.0	16	0	G.Camarillo		3	2	35	17.5	19	0
J.Starks		4	3	24	8.0	13	0	P.Harvin		3	2	15	7.5	9	0
J.Finley		2	2	13	6.5	11	1	D.Aromashodu		5	1	13	13.0	13	0
A.Quarless		1	1	21	21.0	21	0	A.Peterson		1	1	0	0.0	0	0
R.Cobb		2	1	7	7.0	7	0	L.Booker		2	0	0	0.0	0	0
D.Driver		1	1	6	6.0	6	0	R.D'Imperio		1	0	0	0.0	0	0
J.Kuhn		1	1	2	2.0	2	1	K.Rudolph		1	0	0	0.0	0	0
[Unidentified]		1	0	0	0.0	0	0								
Total		30	24	335	14.0	79	3	Total		32	13	219	16.8	72	2
INTERCEPTIONS			NO		AVG	LG	TD	INTERCEPTIONS			NO	YDS	AVG	LG	TD
C.Woodson			2	26	13.0	25	0								
Total			2	26	13.0	25	0	Total			0	0	0	0	0
PUNTING I	NO	YDS	AVG	NET	TB I	N20	LG	PUNTING	NO	YDS	AVG	NET	ТВ	N20	LG
T.Masthay	3	178	59.3	55.3	0	3	65	C.Kluwe	4	161	40.3	29.8	0	1	49
Total	3	178	59.3	55.3	0	3	65	Total	4	161	40.3	29.8	0	1	49
PUNT RETURNS		NO	YDS	AVG	FC	LG	TD	PUNT RETURNS		NO	YDS	AVG	FC	LG	TD
R.Cobb		2	42	21.0	2	42	0	M.Sherels		2	12	6.0	0	10	0
								[DOWNED]		1	0	0.0	0	0	0
Total		2	42	21.0	2	42	0	Total		2	12	6.0	0	10	0
KICKOFF RETURNS		NO	YDS	AVG	FC	LG	TD	KICKOFF RETURN	IS	NO	YDS	AVG	FC	LG	TD
R.Cobb		3	71	23.7	0	31	0	P.Harvin		2	55	27.5	0	28	0
[TOUCHBACK]		3	0	0.0	0	0	0	L.Booker		1	21	21.0	0	21	0
								[TOUCHBACK]		4	0	0.0	0	0	0
Total		3	71	23.7	0	31	0	Total		3	76	25.3	0	28	0
Green Bay P	ack	ers													
FUMBLES				FUN	I LOST	OWN	N-REC	YDS TD FORCED	OPP-	REC	YD	TD (	OUT-B	DS	
R.Cobb				•	1 1		0	0 0 0		0	0	0		0	
Total					1 1		0	0 0 0		0	0	0		0	
Minnesota V	/ikir	ngs													
FUMBLES				FUN	I LOST	OWN	N-REC	YDS TD FORCED	OPP-	REC	ΥD	TD (	OUT-B	DS	
T.Gerhart				(	0 0		0	0 0 0		1	0	0		0	
Total				(	0 0		0	0 0 0		1	0	0		0	

### Green Bay Packers vs Minnesota Vikings 10/23/2011 at Mall of America Field at HHH Metrodome

### **Final Team Statistics**

	Visitor	Home
	Packers	Vikings
TOTAL FIRST DOWNS	25	22
By Rushing	6	9
By Passing	16	12
By Penalty	3	1
THIRD DOWN EFFICIENCY	2-8-25%	9-16-56%
FOURTH DOWN EFFICIENCY	0-0-0%	0-0-0%
TOTAL NET YARDS	421	435
Total Offensive Plays (inc. times thrown passing)	60	65
Average gain per offensive play	7.0	6.7
NET YARDS RUSHING	114	218
Total Rushing Plays	26	31
Average gain per rushing play	4.4	7.0
Tackles for a loss-number and yards	5-9	3-7
NET YARDS PASSING	307	217
Times thrown - yards lost attempting to pass	4-28	2-2
Gross yards passing	335	219
PASS ATTEMPTS-COMPLETIONS-HAD INTERCEPTED	30-24-0	32-13-2
Avg gain per pass play (inc.# thrown passing)	9.0	6.4
KICKOFFS Number-In End Zone-Touchbacks	7-7-4	6-6-3
PUNTS Number and Average	3-59.3	4-40.3
Had Blocked	0	0
FGs - PATs Had Blocked	0-0	0-0
Net Punting Average	55.3	29.8
TOTAL RETURN YARDAGE (Not Including Kickoffs)	68	12
No. and Yards Punt Returns	2-42	2-12
No. and Yards Kickoff Returns	3-71	3-76
No. and Yards Interception Returns	2-26	0-0
PENALTIES Number and Yards	6-44	9-91
FUMBLES Number and Lost	1-1	0-0
TOUCHDOWNS	3	3
Rushing	0	1
Passing	3	2
EXTRA POINTS Made-Attempts	3-3	3-3
Kicking Made-Attempts	3-3	3-3
FIELD GOALS Made-Attempts	4-4	2-2
RED ZONE EFFICIENCY	2-4-50%	2-2-100%
GOAL TO GO EFFICIENCY	2-3-67%	2-2-100%
SAFETIES	0	0
FINAL SCORE	33	27
TIME OF POSSESSION	32:06	27:54

### **Green Bay Packers vs Minnesota Vikings**

### 10/23/2011 at Mall of America Field at HHH Metrodome

### **Ball Possession And Drive Chart**

G	reen Ba	ay Pack	ers								
#	Time Recd	Time Lost	Time How Bal Poss Obtaine		# Play	Yds Gain	Yds Pen	Net Yds	1st Down	Last Scrm	How Given Up
1	13:58	8:34	5:24 Kickoff	GB 9	9	91	0	91	6	* MIN 2	Touchdown
2	4:14	1:19	2:55 Punt	GB 15	5	28	0	28	2	GB 43	Punt
3	11:43	4:55	6:48 Kickoff	GB 20	11	54	5	 59	4	* MIN 21	Field Goal
4	0:55	0:00	0:55 Kickoff	GB 20	7	43	10	53	4	MIN 27	Field Goal
5	15:00	14:09	0:51 Kickoff	GB 20	2	80	0	80	1	GB 21	Touchdown
6	12:48	10:29	2:19 Punt	MIN 32	4	37	-5	32	2	* MIN 2	Touchdown
7	8:02	3:18	4:44 Intercep	tion MIN 45	8	20	19	39	2	* MIN 6	Field Goal
8	2:17	0:18	1:59 Intercep	tion MIN 35	4	-5	0	-5	0	MIN 40	Field Goal
9	13:48	12:30	1:18 Kickoff	GB 31	3	0	0	0	0	GB 31	Punt
10	7:49	5:26	2:23 Kickoff	GB 15	4	19	0	19	1	GB 34	Punt
11	2:30	0:00	2:30 Punt	GB 20	7	54	-5	49	3	MIN 30	End of Game

(338) Average GB 31

N	linneso	ta Vikin	igs									
#	Time Recd	Time Lost		How Ball Obtained	Drive Began	# Play	Yds Gain	Yds Pen	Net Yds	1st Down	Last Scrm	How Given Up
1	15:00	13:58	1:02	Kickoff	MIN 27	3	73	0	73	2	* GB 2	Touchdown
2	8:34	4:14	4:20	Kickoff	MIN 25	7	31	0	31	2	GB 44	Punt
3	1:19	0:22	0:57	Punt	MIN 5	3	6	0	6	0	MIN 11	Punt
4	0:22	11:43	3:39	Muffed Punt	50	7	50	0	50	5	* GB 1	Touchdown
5	4:55	0:55	4:00	Kickoff	MIN 20	11	51	-5	46	3	GB 34	Field Goal
6	14:09	12:48	1:21	Kickoff	MIN 20	3	5	0	5	0	MIN 25	Punt
7	10:29	8:02	2:27	Kickoff	MIN 20	6	20	0	20	1	MIN 40	Interception
8	3:18	2:17	1:01	Kickoff	MIN 20	3	25	0	25	1	MIN 45	Interception
9	0:18	13:48	1:30	Kickoff	MIN 20	5	52	0	52	1	GB 28	Field Goal
10	12:30	7:49	4:41	Punt	MIN 7	10	88	5	93	5	GB 24	Touchdown
11	5:26	2:30	2:56	Punt	MIN 2	9	34	0	34	2	MIN 36	Punt

(216) Average MIN 20

*	inside	opponent's	s 20
---	--------	------------	------

Time of Possession by Quarter	1st	2nd	3rd	4th	ОТ	Total
Visitor Green Bay Packers	8:19	7:43	9:53	6:11		32:06
Home Minnesota Vikings	6:41	7:17	5:07	8:49		27:54

Kickoff Drive No.-Start Average Packers: 6 - GB 19 Vikings: 7 - MIN 22

### Green Bay Packers vs Minnesota Vikings 10/23/2011 at Mall of America Field at HHH Metrodome

### **Final Defensive Statistics**

Green Bay Packers			Reg	gular	Defer	sive	Play	/S				S	pecia	l Te	ams	;		Misc		
	TKL	AST	сомв	SK	/YDS	TFL	QH	IN	PD	FF	FR	TKL	AST	FF	FR	BL	TKL	AST	FF	FR
D.Bishop	6	2	8	0	0	0	0	0	0	0	0	0	0	0	0	0	0	0	0	0
C.Peprah	7	0	7	0	0	0	0	0	0	0	0	0	0	0	0	0	0	0	0	0
C.Matthews	4	2	6	1	2	2	1	0	1	0	0	0	0	0	0	0	0	0	0	0
A.Hawk	2	4	6	0	0	1	0	0	0	0	0	0	0	0	0	0	0	0	0	0
C.Woodson	3	1	4	0	0	0	0	2	3	0	0	0	0	0	0	0	0	0	0	0
M.Burnett	3	0	3	0	0	0	0	0	0	0	0	0	0	0	0	0	0	0	0	0
R.Pickett	3	0	3	0	0	0	0	0	0	0	0	0	0	0	0	0	0	0	0	0
B.Raji	1	2	3	1	0	0	1	0	0	0	0	0	0	0	0	0	0	0	0	0
J.Bush	2	0	2	0	0	0	0	0	1	0	0	0	0	0	0	0	0	0	0	0
T.Williams	2	0	2	0	0	1	0	0	1	0	0	0	0	0	0	0	0	0	0	0
E.Walden	1	1	2	0	0	0	1	0	0	0	0	0	0	0	0	0	0	0	0	0
C.Wilson	1	0	1	0	0	0	0	0	0	0	0	0	0	0	0	0	0	0	0	0
J.Nelson	0	0	0	0	0	0	0	0	0	0	0	1	0	0	0	0	0	0	0	0
R.Taylor	0	0	0	0	0	0	0	0	0	0	0	1	0	0	0	0	0	0	0	0
P.Lee	0	0	0	0	0	0	0	0	0	0	0	1	0	0	0	0	0	0	0	0
D.Smith	0	0	0	0	0	0	0	0	0	0	0	1	0	0	0	0	0	0	0	0
D.Williams	0	0	0	0	0	0	0	0	0	0	0	1	0	0	0	0	0	0	0	0
Total	35	12	47	2	2	4	3	2	6	0	0	5	0	0	0	0	0	0	0	0

### TKL /TK=Tackle AST /AS=Assist COMB=Combined TFL=Tackles for a Loss QH=Quarterback Hit IN=Interception PD=Pass Defense FF =Forced Fumble FR=Fumble Recovery

Minnesota Vikings			Re	gular l	Defer	nsive	Pla	ys					Specia	al Te	am	s		Misc	:	
	TKL	AST	сомв	SK /	YDS	TFL	QΗ	IN	PD	FF	FR	TKL	AST	FF	FR	BL	TKL	AST	FF	FR
A.Allen	9	2	11	0	0	0	0	0	1	0	0	0	0	0	0	0	0	0	0	0
C.Greenway	5	6	11	0	0	0	0	0	0	0	0	0	0	0	0	0	0	0	0	0
J.Allen	3	3	6	2	17	3	3	0	0	0	0	0	0	0	0	0	0	0	0	0
M.Sherels	4	1	5	1	2	1	1	0	0	0	0	0	0	0	0	0	0	0	0	0
H.Abdullah	4	1	5	0	0	0	0	0	0	0	0	0	0	0	0	0	0	0	0	0
E.Henderson	2	3	5	0	0	0	0	0	0	0	0	0	0	0	0	0	0	0	0	0
F.Evans	2	3	5	0	0	1	0	0	0	0	0	0	0	0	0	0	0	0	0	0
C.Griffin	3	1	4	0	0	0	0	0	0	0	0	0	0	0	0	0	0	0	0	0
EJ.Henderson	0	3	3	0	0	0	0	0	0	0	0	0	0	0	0	0	0	0	0	0
Ty.Johnson	2	0	2	0	0	0	0	0	0	0	0	0	0	0	0	0	0	0	0	0
B.Robison	2	0	2	0	0	1	0	0	0	0	0	0	0	0	0	0	0	0	0	0
K.Williams	1	1	2	0	0	0	0	0	0	0	0	0	0	0	0	0	0	0	0	0
E.Griffen	1	0	1	1	9	1	1	0	0	0	0	2	1	0	0	0	0	0	0	0
TEAM	1	0	1	0	0	1	0	0	0	0	0	0	0	0	0	0	0	0	0	0
K.Onatolu	0	0	0	0	0	0	0	0	0	0	0	1	0	0	0	0	0	0	0	0
E.Frampton	0	0	0	0	0	0	0	0	0	0	0	0	1	0	0	0	0	0	0	0
T.Gerhart	0	0	0	0	0	0	0	0	0	0	0	0	0	0	1	0	0	0	0	0
C.Ponder	0	0	0	0	0	0	0	0	0	0	0	0	0	0	0	0	1	0	0	0
Total	39	24	63	4	28	8	5	0	1	0	0	3	2	0	1	0	1	0	0	0

### Green Bay Packers vs Minnesota Vikings 10/23/2011 at Mall of America Field at HHH Metrodome

### **First Half Summary**

						ГП	31	•	all	J	ui	1111	110	ıı y											
		PE	RIOD	SCOR	ES								Т	IME	OF PC	SSE	SSIO	N							
Packers			7	6 =	13				Packe	ers	6				16:0	)2									
Vikings			7	10 =	= 17				Vikin	gs					13:5	8									
									Scori	-	g Pl	ays	<u>s</u> —												—
			-	-	tion (Ex																	Vis		Hom	
Vikings					yd. pass f				_														0 7		7
Packers Vikings	1 2				oass from yd. run (F		-		-			91, :	5:24,	)									7		7 14
Packers	2				yd. Field (	_				٥.٥	7)												10		14
Vikings	2				yd. Field 2 yd. Field																		10		17
Packers	2		_		yd. Field (																		13		17
														G	reen	Вау	Pac			Mii	nne	sota	Viki	•	
TOTAL FIRST I First Down		n-Pacc	ing-by l	Penalty													2 - 12	16					5	12 7 - 0	
THIRD DOWN E		-	sirig-by i	Chaity													1-3-3						3-6-		
TOTAL NET YA																		216						211	
Total Offer		/S																30						30	
NET YARDS RU																		36	6					87	
NET YARDS PA	ASSING																	180	)					124	
Gross Yar	ds Passin	ıg																197	7					126	
Times thro	wn-yards	lost at	ttemptin	g to pa	ss												2	2-17	7					1-2	
Pass Attempts	-Complet	ions-F	lad Inte	rcepte	d												20 - 17	7 - (	)				14 - 8	8 - 0	
Punts-Number		-															1	- 49	9					- 34	
Penalties-Num																		- 19						- 50	
Fumbles-Numb		ost																<b>1 -</b> 1						0 - 0	
Red Zone Effic	•																1-2-						2-2-10		
Average Drive	Start				_													B 16					IVIII	N 25	
		Gre	en Ba	y Pa												Mir	nes			ings					_
RUSHING				ATT	YDS	AVG		LG	TD		RUS								ATT	YDS		VG	LG	Т	D
R.Grant				4	18	4.5		8	0		A.Pe								11	69		6.3	29		1
J.Starks				4	18	4.5		16	0		P.Ha								2	8		4.0	6		0
											C.Po								1	6		6.0	6 4		0
Total				8	36	4.5		16	0		T.Ge Tota		ι						1 15	4 87		4.0 5.8	4 29		0
TOTAL				0				10	U		TOta								13	01		5.6	29		
PASSING		ATT	CMP	YDS	SK/YD		LG I		RT		PAS					ATT	CMF			SK/Y			3 IN		RT
A.Rodgers		20	17	197	2/17	1	26		124.4		C.Po		r			14	8		126	1/				111	
Total		20	17	197	2/17	1	26	0	124.4		Tota	ıl				14	8	3	126	1/:	2	1 72	2 0	111	.0
PASS RECEIVI	NG		TAR	REC	YDS	AVG		LG	TD					VING	i		TAF		REC	YDS		VG	LG		D
G.Jennings			6	6	68 37	11.3 12.3		26	0		M.Je							3 3	2	87 15		3.5 7.5	72 9		0
J.Nelson J.Jones			2	2	31	15.5		16 16	0		V.Sh							ა 2	2	11		7.5 5.5	9		1
J.Starks			3	2	20	10.0		13	0				.ue ishod	lu .				3	1	13		3.0	13		0
A.Quarless			1	1	21	21.0		21	0		A.Pe			u				ა 1	1	(		0.0	0		0
J.Finley			1	1	11	11.0		11	0		L.Bo							2	0			0.0	0		0
R.Cobb			2	1	7	7.0		7	0		2.20	Onto							ŭ			0.0	Ū		Ŭ
J.Kuhn			1	1	2	2.0		2	1																
Total			19	17	197	11.6		26	1		Tota	ıl					14	4	8	126	) 1	5.8	72		1
Green Bay I	Packers	s			Regul	ar De	efens	sive	e Pla	ys	;				Spe	cial	Tea	ms	S			Mis	C		
		TI	KL AS	с со	МВ	SK /	YDS	TF	L Q	П	N I	PD	FF	FR	TKL	AS	ST I	FF	FR	BL	TKL	AST	r FF	FR	!
C.Matthews			3	2	5	1	2		1 1		0	0	0	0	0		0	0	0	0	0		0 0	(	)
C.Peprah			4	0	4	0	0		0 0		0	0	0	0	0		0	0	0	0	0		0 0	(	)
D.Bishop			2	1	3	0	0		0 0		0	0	0	0	0		0	0	0	0	0		0 0	(	0
A.Hawk			2	1	3	0	0		1 0		0	0	0	0	0		0	0	0	0	0		0 0	(	0
Totals:			11	4	15	1	2		2 1		0	0	0	0	0		0	0	0	0	0		0 0		)
Minnesota Vik	ings				Regi	ular De	efens	ive	Plays						-	Spec	ial Te	am	ıs			Mis			_
		TI	KL AS	т сс			YDS		L QH	П	N I	PD	FF	FR	TKL	AS		FF	FR	BL	TKL	AS		FR	!
A.Allen			6	2	8	0	0		0 0		0	1	0	0	0		0	0	0	0	0		0 0	(	)
C.Griffin			3	1	4	0	0		0 0		0	0	0	0	0		0	0	0	0	0		0 0	(	)
J.Allen			3	0	3	2	17		3 3		0	0	0	0	0		0	0	0	0	0		0 0	(	0
H.Abdullah			2	1	3	0	0		0 0		0	0	0	0	0		0	0	0	0	0		0 0	(	0
Totals:			11	4	10	2	17		2 2		^	4	^	^	١ ٨		^	^	^	_	^				٠.

3 3 0 1 0 0

0 0 0

0 0 0 0

Totals:

**First Ouarter** Play By Play 10/23/2011 GB wins the coin toss and elects to defer. MIN elects to Receive, and GB elects to defend the north goal. M.Crosby kicks 66 yards from GB 35 to MIN -1. P.Harvin to MIN 27 for 28 yards (J.Nelson). Minnesota Vikings at 15:00, (1st play from scrimmage 14:55) (14:55) C.Ponder pass deep left to M.Jenkins for 73 yards, TOUCHDOWN. 1-10-MIN 27 P1 Play Challenged by Replay Assistant and REVERSED. C.Ponder pass deep left to M.Jenkins to GB 1 for 72 yards (C.Peprah). 1-1-GB 1 (14:34) L.Guion reported in as eligible. A.Peterson right guard to GB 2 for -1 yards (A.Hawk). 2-2-GB 2 P2 (14:04) C.Ponder pass short right to V.Shiancoe for 2 yards, TOUCHDOWN. R.Longwell extra point is GOOD, Center-C.Loeffler, Holder-C.Kluwe. GB 0 MIN 7, 3 plays, 73 yards, 1:02 drive, 1:02 elapsed R.Longwell kicks 68 yards from MIN 35 to GB -3. R.Cobb to GB 18 for 21 yards (E.Frampton; E.Griffen). GB-A.Green was injured during the play. His return is Probable. PENALTY on GB-M.Jennings, Illegal Block Above the Waist, 9 yards, enforced at GB 18. Green Bay Packers at 13:58, (1st play from scrimmage 13:54) 1-10-GB 9 (13:54) (Shotgun) R.Grant up the middle to GB 9 for no gain (E.Henderson). 2-10-GB 9 (13:16) (Shotgun) A.Rodgers pass short right to J.Finley to GB 20 for 11 yards (C.Greenway). P1 1-10-GB 20 (12:36) A.Rodgers pass short right to J.Nelson to GB 34 for 14 yards (A.Allen). P2 (12:04) (Shotgun) R.Grant right end to GB 42 for 8 yards (H.Abdullah; A.Allen). 1-10-GB 34 2-2-GB 42 (11:28) R.Grant right end to GB 49 for 7 yards (C.Griffin). R3 (10:57) A.Rodgers pass deep right to G.Jennings to MIN 25 for 26 yards (H.Abdullah). P4 1-10-GB 49 (10:10) A.Rodgers pass short middle to J.Jones to MIN 9 for 16 yards (Ty.Johnson). P5 1-10-MIN 25 (9:25) (Shotgun) A.Rodgers pass short right to R.Cobb to MIN 2 for 7 yards (A.Allen). 1-9-MIN 9 2-2-MIN 2 (8:39) A.Rodgers pass short left to J.Kuhn for 2 yards, TOUCHDOWN [J.Allen]. P6 M.Crosby extra point is GOOD, Center-B.Goode, Holder-T.Masthay. GB 7 MIN 7, 9 plays, 91 yards, 5:24 drive, 6:26 elapsed M.Crosby kicks 67 yards from GB 35 to MIN -2. P.Harvin to MIN 25 for 27 yards (R.Taylor). Minnesota Vikings at 8:34, (1st play from scrimmage 8:29) 1-10-MIN 25 (8:29) A.Peterson up the middle to MIN 29 for 4 yards (A.Hawk). (7:49) C.Ponder pass short right to D.Aromashodu to MIN 42 for 13 yards (J.Bush). P3 2-6-MIN 29 (7:10) A.Peterson left guard to GB 49 for 9 yards (C.Woodson; C.Matthews). 1-10-MIN 42 2-1-GB 49 (6:30) A.Peterson up the middle to GB 47 for 2 yards (D.Bishop). R4 (5:51) P.Harvin right end to GB 45 for 2 yards (C.Matthews). 1-10-GB 47 2-8-GB 45 (5:04) A.Peterson left guard to GB 44 for 1 yard (C.Matthews; D.Bishop). 3-7-GB 44 (4:25) (Shotgun) C.Ponder pass incomplete short right to L.Booker. 4-7-GB 44 (4:20) C.Kluwe punts 29 yards to GB 15, Center-C.Loeffler, fair catch by R.Cobb. Green Bay Packers at 4:14 **P7** 1-10-GB 15 (4:14) (Shotgun) A.Rodgers pass short left to G.Jennings to GB 30 for 15 yards (C.Griffin). 1-10-GB 30 (3:46) J.Starks right guard to GB 46 for 16 yards (Ty.Johnson). R8 (3:09) J.Starks up the middle to GB 43 for -3 yards (J.Allen). 1-10-GB 46 2-13-GB 43 (2:22) (Shotgun) A.Rodgers pass short left to G.Jennings to MIN 46 for 11 yards (C.Griffin). (1:44) (Shotgun) A.Rodgers sacked at GB 43 for -11 yards (J.Allen). 3-2-MIN 46 4-13-GB 43 (1:29) T.Masthay punts 49 yards to MIN 8, Center-B.Goode. M.Sherels to MIN 10 for 2 yards (P.Lee). PENALTY on MIN-H.Abdullah, Illegal Block Above the Waist, 5 yards, enforced at MIN 10. Minnesota Vikings at 1:19 1-10-MIN 5 (1:19) (Shotgun) C.Ponder pass incomplete short left to M.Jenkins (J.Bush). 2-10-MIN 5 (1:13) P.Harvin left guard to MIN 11 for 6 yards (C.Woodson). 3-4-MIN 11 (:35) (Shotgun) C.Ponder pass incomplete short right to P.Harvin (C.Woodson). 4-4-MIN 11 (:31) C.Kluwe punts 36 yards to MIN 47, Center-C.Loeffler. R.Cobb MUFFS catch, RECOVERED by MIN-T.Gerhart at 50. Minnesota Vikings at 0:22 (:22) A.Peterson up the middle to GB 39 for 11 yards (C.Peprah). R5

	<b>6</b>	
1-10-50	(:22) A Paterson up the middle to (	CI

END OF QUARTER		Time	F	irst Dov	vns		Efficiencies				
	Score	Poss	R	P	$\mathbf{X}$	T	3 Down	4 Down			
Green Bay Packers	7	8:19	2	6	0	8	0/1	0/0			
Minnesota Vikings	7	6:41	2	3	0	5	0/2	0/0			

Play By Play	Second Quarter	10/23/2011
Minnesota Viking	gs continued.	
1-10-GB 39	(15:00) C.Ponder scrambles right end ran ob at GB 33 for 6 yards.	
2-4-GB 33	(14:27) A.Peterson up the middle to GB 32 for 1 yard (A.Hawk; B.Raji).	
3-3-GB 32	(13:43) (Shotgun) C.Ponder pass short left to P.Harvin ran ob at GB 26 for 6 yards.	P6
1-10-GB 26	(13:16) C.Ponder pass deep right to M.Jenkins to GB 11 for 15 yards (C.Peprah).	P7
1-10-GB 11	(12:31) A.Peterson left end to GB 1 for 10 yards (M.Burnett).	R8
<u>1-1-GB 1</u>	(11:47) L.Guion reported in as eligible. A.Peterson right guard for 1 yard, TOUCHDOWN.	R9
	R.Longwell extra point is GOOD, Center-C.Loeffler, Holder-C.Kluwe.	
	GB 7 MIN 14, 7 plays, 50 yards, 3:39 drive, 3:17 elapsed	
R.Longwell kicks	s 73 yards from MIN 35 to GB -8. R.Cobb, Touchback.	
Green Bay Pack	ers at 11:43	
1-10-GB 20	(11:43) (Shotgun) A.Rodgers pass short middle to A.Quarless to GB 41 for 21 yards (A.Allen).	P9
1-10-GB 41	(10:57) (Shotgun) A.Rodgers pass short right to G.Jennings to GB 45 for 4 yards (M.Sherels).	
2-6-GB 45	(10:17) (Shotgun) A.Rodgers pass short left to J.Jones to MIN 40 for 15 yards (H.Abdullah).	P10
1-10-MIN 40	(9:26) J.Starks right tackle to MIN 42 for -2 yards (B.Robison).	
2-12-MIN 42	(8:49) J.Starks up the middle to MIN 35 for 7 yards (C.Greenway; EJ.Henderson).	
3-5-MIN 35	(8:07) (Shotgun) A.Rodgers pass short right to G.Jennings pushed ob at MIN 28 for 7 yards (A.Allen).	P11
1-10-MIN 28	(7:34) (Shotgun) R.Grant right tackle to MIN 25 for 3 yards (B.Robison).	
2-7-MIN 25	(6:56) (Shotgun) A.Rodgers pass incomplete short right to J.Jones.	
	PENALTY on MIN-A.Allen, Defensive Pass Interference, 10 yards, enforced at MIN 25 - No Play.	X12
1-10-MIN 15	(6:52) (Shotgun) A.Rodgers pass short right to J.Starks to MIN 16 for -1 yards (Ty.Johnson).	
	PENALTY on GB-G.Jennings, Illegal Shift, 5 yards, enforced at MIN 15 - No Play.	
1-15-MIN 20	(6:19) (Shotgun) A.Rodgers pass short left to G.Jennings to MIN 15 for 5 yards (M.Sherels; C.Griffin).	
2-10-MIN 15	(5:41) (Shotgun) A.Rodgers sacked at MIN 21 for -6 yards (J.Allen).	
3-16-MIN 21	(5:03) (Shotgun) A.Rodgers pass incomplete short middle to R.Cobb.	
4-16-MIN 21	(4:59) M.Crosby 39 yard field goal is GOOD, Center-B.Goode, Holder-T.Masthay.	
	PENALTY on MIN-B.Robison, Unnecessary Roughness, 15 yards, enforced between downs.	
	GB 10 MIN 14, 11 plays, 59 yards, 1 penalty, 6:48 drive, 10:05 elapsed	
M.Crosby kicks 5	50 yards from 50 to end zone, Touchback.	
Minnesota Vikin	ngs at 4:55	
1-10-MIN 20	(4:55) T.Gerhart right tackle to MIN 24 for 4 yards (R.Pickett).	
2-6-MIN 24	(4:16) C.Ponder pass incomplete short right to D.Aromashodu.	
3-6-MIN 24	(4:12) (Shotgun) C.Ponder pass short left to V.Shiancoe to MIN 33 for 9 yards (D.Bishop).	P10
1-10-MIN 33	(3:29) C.Ponder pass short right to A.Peterson to MIN 33 for no gain (C.Peprah). MIN-A.Herrera was injured du	ıring
	the play. His return is Probable.	
2-10-MIN 33	(3:01) A.Peterson left tackle to MIN 35 for 2 yards (C.Matthews).	D11
3-8-MIN 35	(2:20) (Shotgun) C.Ponder pass short right to P.Harvin to MIN 44 for 9 yards (T.Williams).	P11
Two-Minute War		
	(2:00) PENALTY on MIN-S.Hutchinson, False Start, 5 yards, enforced at MIN 44 - No Play.	D10
1-15-MIN 39	(2:00) A.Peterson up the middle pushed ob at GB 32 for 29 yards (C.Woodson).	R12
1-10-GB 32	(1:52) (Shotgun) C.Ponder pass incomplete short middle to L.Booker.	
2-10-GB 32	(1:49) (Shotgun) C.Ponder sacked at GB 34 for -2 yards (C.Matthews).	
3-12-GB 34	(1:04) (Shotgun) C.Ponder pass incomplete short right to D.Aromashodu.	
4-12-GB 34	(1:00) R.Longwell 52 yard field goal is GOOD, Center-C.Loeffler, Holder-C.Kluwe.	
R Longwell biole	GB 10 MIN 17, 11 plays, 46 yards, 4:00 drive, 14:05 elapsed s 71 yards from MIN 35 to GB -6. R.Cobb, Touchback.	
Green Bay Pack	•	
1-10-GB 20	(:55) (Shotgun) A.Rodgers pass short right to J.Starks to GB 33 for 13 yards (A.Allen; C.Greenway).	P13
1-10-GB 20	Timeout #1 by GB at 00:44.	113
1-10-GB 33	(:44) (Shotgun) A.Rodgers pass short right to J.Nelson to GB 49 for 16 yards (A.Allen).	P14
1 10 GB 33	PENALTY on MIN-L.Guion, Roughing the Passer, 15 yards, enforced at GB 49.	X15
1-10-MIN 36	(:31) (Shotgun) A.Rodgers pass short left to J.Starks to MIN 29 for 7 yards (M.Sherels).	2113
1 10 11111 30	Timeout #2 by GB at 00:24.	
2-3-MIN 29	(:24) (Shotgun) A.Rodgers pass short right to J.Nelson to MIN 22 for 7 yards (A.Allen).	P16
1-10-MIN 22	(:10) A.Rodgers spiked the ball to stop the clock.	110
2-10-MIN 22	(:10) A.Rodgers spiked the ball to stop the crock.  (:10) (Shotgun) PENALTY on GB-A.Rodgers, Delay of Game, 5 yards, enforced at MIN 22 - No Play.	
2-15-MIN 27	(:10) (Shotgun) A.Rodgers pass incomplete short right to J.Starks (A.Allen).	
3-15-MIN 27	(:05) M.Crosby 45 yard field goal is GOOD, Center-B.Goode, Holder-T.Masthay.	
5 15 17111 27	GB 13 MIN 17, 7 plays, 53 yards, 1 penalty, 0:55 drive, 15:00 elapsed	
END OF QUAR		
	Score Poss R P X T 3 Down 4 Down	
Green Bay Pack		
Minnesota Vikin	ngs 17 7:17 3 4 0 7 3/4 0/0	

Third Ouarter Play By Play 10/23/2011

GB elects to Receive, and MIN elects to defend the North goal.

R.Longwell kicks 74 yards from MIN 35 to GB -9. R.Cobb, Touchback.

### Green Bay Packers at 15:00

1-10-GB 20 (15:00) (Shotgun) R.Cobb up the middle to GB 21 for 1 yard (C.Greenway).

2-9-GB 21 (14:22) (Shotgun) A.Rodgers pass deep right to G.Jennings for 79 yards, TOUCHDOWN.

M.Crosby extra point is GOOD, Center-B.Goode, Holder-T.Masthay.

### GB 20 MIN 17, 2 plays, 80 yards, 0:51 drive, 0:51 elapsed

M.Crosby kicks 73 yards from GB 35 to MIN -8. L.Booker, Touchback.

### Minnesota Vikings at 14:09

- 1-10-MIN 20 (14:09) (Shotgun) C.Ponder pass incomplete short right to R.D'Imperio (C.Matthews).
- 2-10-MIN 20 (14:05) A.Peterson right guard to MIN 25 for 5 yards (C.Peprah).
- 3-5-MIN 25 (13:27) (Shotgun) C.Ponder sacked at MIN 25 for 0 yards (B.Raji).
- 4-5-MIN 25 (13:03) C.Kluwe punts 49 yards to GB 26, Center-C.Loeffler. R.Cobb to MIN 32 for 42 yards (E.Griffen).

### Green Bay Packers at 12:48

- 1-10-MIN 32 (12:48) J.Starks left tackle to MIN 28 for 4 yards (C.Greenway; E.Henderson).
- 2-6-MIN 28 (12:09) (Shotgun) PENALTY on GB-B.Bulaga, False Start, 5 yards, enforced at MIN 28 - No Play.
- 2-11-MIN 33 (11:47) (Shotgun) A.Rodgers pass short middle to J.Jones to MIN 6 for 27 yards (M.Sherels).

1-6-MIN 6 (11:03) R.Grant left end pushed ob at MIN 2 for 4 yards (C.Greenway).

2-2-MIN 2 (10:35) A.Rodgers pass short right to J.Finley for 2 yards, TOUCHDOWN.

M.Crosby extra point is GOOD, Center-B.Goode, Holder-T.Masthay.

PENALTY on MIN-A.Allen, Running Into the Kicker, 5 yards, enforced between downs.

### GB 27 MIN 17, 4 plays, 32 yards, 2:19 drive, 4:31 elapsed

M.Crosby kicks 60 yards from GB 40 to end zone, Touchback.

### Minnesota Vikings at 10:29

- 1-10-MIN 20 (10:29) A.Peterson left tackle to MIN 19 for -1 yards (T.Williams).
- 2-11-MIN 19 (9:57) C.Ponder right end pushed ob at MIN 29 for 10 yards (C.Peprah).
- 3-1-MIN 29 (9:28) A.Peterson up the middle to MIN 34 for 5 yards (B.Raji; A.Hawk).
- 1-10-MIN 34 (8:52) C.Ponder pass incomplete deep left to D.Aromashodu (T.Williams).
- 2-10-MIN 34 (8:45) A.Peterson right tackle to MIN 40 for 6 yards (D.Bishop; A.Hawk).
- 3-4-MIN 40 (8:07) (Shotgun) C.Ponder pass short right intended for V.Shiancoe INTERCEPTED by C.Woodson at MIN 46. C.Woodson to MIN 45 for 1 yard.

### Green Bay Packers at 8:02

- 1-10-MIN 45 (8:02) A.Rodgers scrambles up the middle to MIN 36 for 9 yards (C.Greenway).
- 2-1-MIN 36 (7:22) R.Grant left guard to MIN 32 for 4 vards (F.Evans; C.Greenway).

R20

R14

P17

P18

P19

R13

- 1-10-MIN 32 (6:46) R.Grant left tackle to MIN 29 for 3 yards (EJ.Henderson; F.Evans).
- 2-7-MIN 29 (6:05) (Shotgun) A.Rodgers pass short right to J.Jones to MIN 24 for 5 yards (A.Allen).
- 3-2-MIN 24 (5:23) (Shotgun) A.Rodgers pass incomplete deep left to J.Nelson.
  - PENALTY on MIN-C.Griffin, Defensive Pass Interference, 19 yards, enforced at MIN 24 No Play. X21
- <u>1-5-MIN 5</u> (5:19) J.Kuhn right guard to MIN 4 for 1 yard (C.Greenway; F.Evans).
- 2-4-MIN 4 (4:43) R.Grant right end to MIN 4 for no gain (EJ.Henderson; J.Allen).
- 3-4-MIN 4 (4:01) (Shotgun) A.Rodgers sacked at MIN 6 for -2 yards (M.Sherels).
- 4-6-MIN 6 (3:20) M.Crosby 24 yard field goal is GOOD, Center-B.Goode, Holder-T.Masthay.

### GB 30 MIN 17, 8 plays, 39 yards, 1 penalty, 4:44 drive, 11:42 elapsed

M.Crosby kicks 66 yards from GB 35 to MIN -1. L.Booker to MIN 20 for 21 yards (D.Smith).

### Minnesota Vikings at 3:18, (1st play from scrimmage 3:13)

- 1-10-MIN 20 (3:13) C.Ponder pass incomplete short left to V.Shiancoe [E.Walden].
- 2-10-MIN 20 (3:09) A.Peterson up the middle to MIN 45 for 25 yards (M.Burnett).

1-10-MIN 45 (2:27) (Shotgun) C.Ponder pass short left intended for M.Jenkins INTERCEPTED by C.Woodson at GB 40.

C.Woodson to MIN 35 for 25 yards (C.Ponder).

### Green Bay Packers at 2:17

1-10-MIN 35 (2:17) A.Rodgers pass short middle to J.Starks to MIN 31 for 4 yards (E.Henderson).

Timeout #1 by GB at 01:31.

- 2-6-MIN 31 (1:31) J.Starks right guard to MIN 31 for no gain (K.Williams).
- (:53) (Shotgun) A.Rodgers sacked at MIN 40 for -9 yards (E.Griffen). 3-6-MIN 31
- 4-15-MIN 40 (:22) M.Crosby 58 yard field goal is GOOD, Center-B.Goode, Holder-T.Masthay.

### GB 33 MIN 17, 4 plays, -5 yards, 1:59 drive, 14:42 elapsed

M.Crosby kicks 65 yards from GB 35 to end zone, Touchback.

### Minnesota Vikings at 0:18

1-10-MIN 20 (:18) A.Peterson up the middle to GB 26 for 54 yards (D.Bishop).

R15

END OF QUARTER		Time	F	irst Do	wns		<b>Efficiencies</b>			
	Score	Poss	R	P	$\mathbf{X}$	T	3 Down	4 Down		
Green Bay Packers	33	9:53	1	3	1	5	0/2	0/0		
Minnesota Vikings	17	5:07	3	0	0	3	1/3	0/0		

Green Bay Packers vs Minnesota Vikings at Mall of America Field at HHH Metrodome **Fourth Ouarter** Play By Play 10/23/2011 Minnesota Vikings continued. (15:00) A.Peterson up the middle to GB 31 for -5 yards (C.Matthews). 1-10-GB 26 2-15-GB 31 (14:25) A.Peterson left end pushed ob at GB 28 for 3 yards (C.Woodson). 3-12-GB 28 (13:59) (Shotgun) C.Ponder pass incomplete deep right to M.Jenkins. 4-12-GB 28 (13:53) R.Longwell 46 yard field goal is GOOD, Center-C.Loeffler, Holder-C.Kluwe. GB 33 MIN 20, 5 plays, 52 yards, 1:30 drive, 1:12 elapsed R.Longwell kicks 65 yards from MIN 35 to GB 0. R.Cobb to GB 31 for 31 yards (E.Griffen). Timeout #2 by GB at 13:43. Green Bay Packers at 13:48, (1st play from scrimmage 13:43) (13:43) A.Rodgers pass incomplete deep right to G.Jennings. 2-10-GB 31 (13:34) R.Grant right tackle to GB 31 for no gain (E.Henderson; C.Greenway). 3-10-GB 31 (12:50) (Shotgun) A.Rodgers pass incomplete short right to G.Jennings. 4-10-GB 31 (12:43) T.Masthay punts 65 yards to MIN 4, Center-B.Goode. M.Sherels to MIN 14 for 10 yards (D.Williams). PENALTY on MIN-M.Raymond, Illegal Block Above the Waist, 7 yards, enforced at MIN 14. Minnesota Vikings at 12:30 1-10-MIN 7 (12:30) A.Peterson left guard to MIN 8 for 1 yard (D.Bishop). 2-9-MIN 8 (11:58) C.Ponder scrambles up the middle to MIN 11 for 3 yards (R.Pickett). 3-6-MIN 11 (11:20) (Shotgun) C.Ponder pass short left to V.Shiancoe to MIN 33 for 22 yards (M.Burnett). P16 1-10-MIN 33 (10:53) C.Ponder pass incomplete deep right to M.Jenkins. 2-10-MIN 33 (10:46) A.Peterson left tackle to MIN 36 for 3 yards (A.Hawk; E.Walden). 3-7-MIN 36 (10:07) (Shotgun) C.Ponder up the middle to MIN 48 for 12 yards (C.Peprah). R17 1-10-MIN 48 (9:30) C.Ponder pass incomplete short left to V.Shiancoe. 2-10-MIN 48 (9:26) C.Ponder scrambles right tackle to GB 45 for 7 yards (D.Bishop). PENALTY on MIN-J.Berger, Offensive Holding, 10 yards, enforced at MIN 48 - No Play. 2-20-MIN 38 (9:01) A.Peterson left tackle to MIN 45 for 7 yards (C.Wilson). 3-13-MIN 45 (8:23) (Shotgun) C.Ponder pass short middle to G.Camarillo to GB 39 for 16 yards (D.Bishop). P18 PENALTY on GB-C.Matthews, Roughing the Passer, 15 yards, enforced at GB 39. X19 (7:51) C.Ponder pass deep middle to M.Jenkins for 24 yards, TOUCHDOWN. P20 1-10-GB 24 R.Longwell extra point is GOOD, Center-C.Loeffler, Holder-C.Kluwe. GB 33 MIN 27, 10 plays, 93 yards, 1 penalty, 4:41 drive, 7:11 elapsed R.Longwell kicks 69 yards from MIN 35 to GB -4. R.Cobb to GB 15 for 19 yards (K.Onatolu). Green Bay Packers at 7:49, (1st play from scrimmage 7:46) (7:46) A.Rodgers pass short middle to J.Nelson to GB 30 for 15 yards (A.Allen). P22 1-10-GB 15 1-10-GB 30 (7:04) J.Starks left end to GB 28 for -2 yards (J.Allen; E.Henderson). 2-12-GB 28 (6:27) (Shotgun) A.Rodgers pass short right to D.Driver to GB 34 for 6 yards (C.Greenway). 3-6-GB 34 (5:42) (Shotgun) A.Rodgers pass incomplete deep right to G.Jennings. 4-6-GB 34 (5:38) T.Masthay punts 64 yards to MIN 2, Center-B.Goode, downed by GB-P.Lee. Minnesota Vikings at 5:26 1-10-MIN 2 (5:26) A.Peterson left guard to MIN 5 for 3 yards (D.Bishop). 2-7-MIN 5 (4:54) C.Ponder pass incomplete short right to D.Aromashodu. (4:49) (Shotgun) C.Ponder pass short right to V.Shiancoe to MIN 17 for 12 yards (E.Walden). 3-7-MIN 5 P21 1-10-MIN 17 (4:21) C.Ponder pass incomplete short left to K.Rudolph. 2-10-MIN 17 (4:13) A.Peterson right guard to MIN 17 for no gain (R.Pickett). Timeout #3 by GB at 03:37. 3-10-MIN 17 (3:37) (Shotgun) C.Ponder pass deep middle to G.Camarillo to MIN 36 for 19 yards (J.Bush). P22 1-10-MIN 36 (2:55) C.Ponder pass incomplete deep left to M.Jenkins. 2-10-MIN 36 (2:47) C.Ponder pass incomplete short middle to G.Camarillo. 3-10-MIN 36 (2:42) (Shotgun) C.Ponder pass incomplete deep left to V.Shiancoe. 4-10-MIN 36 (2:37) C.Kluwe punts 44 yards to GB 20, Center-C.Loeffler, fair catch by R.Cobb. Green Bay Packers at 2:30 R23 1-10-GB 20 (2:30) J.Starks right tackle to GB 35 for 15 yards (H.Abdullah). Timeout #1 by MIN at 02:20. 1-10-GB 35 (2:20) PENALTY on GB-J.Finley, False Start, 5 yards, enforced at GB 35 - No Play. 1-15-GB 30 (2:20) J.Starks right guard to GB 34 for 4 yards (F.Evans). Timeout #2 by MIN at 02:14. 2-11-GB 34 (2:14) (Shotgun) J.Starks right end to MIN 46 for 20 yards (A.Allen). R24 Timeout #3 by MIN at 02:05. 1-10-MIN 46 (2:05) J.Starks right end to MIN 47 for -1 yards (F.Evans). Two-Minute Warning 2-11-MIN 47 (2:00) J.Starks left guard to MIN 43 for 4 yards (K.Williams; J.Allen). 3-7-MIN 43 (1:17) J.Starks up the middle to MIN 30 for 13 yards (H.Abdullah). R25

1-10-MIN 30 (:34) A.Rodgers kneels to MIN 31 for -1 yards (Team).

### Green Bay Packers vs Minnesota Vikings at Mall of America Field at HHH Metrodome

END OF QUARTER		Time	F	irst Dov	wns		Effici	ficiencies		
	Score	Poss	R	P	X	T	3 Down	4 Down		
Green Bay Packers	33	6:11	3	1	0	4	1/3	0/0		
Minnesota Vikings	27	8:49	1	5	1	7	5/7	0/0		

### **Miscellaneous Statistics Report**

### **Green Bay Packers vs Minnesota Vikings** 10/23/2011 at Mall of America Field at HHH Metrodome

### **Ten Longest Plays for Green Bay Packers**

Yards Q	tr	Play Start	Play Description
79	3	2-9-GB 21	(14:22) (Shotgun) A.Rodgers pass deep right to G.Jennings for 79 yards, TOUCHDOWN.
31	2	1-10-GB 33	(:44) (Shotgun) A.Rodgers pass short right to J.Nelson to GB 49 for 16 yards (A.Allen). PENALTY on MIN-L.Guion, Roughing the Passer, 15 yards, enforced at GB 49.
27	3	2-11-MIN 33	(11:47) (Shotgun) A.Rodgers pass short middle to J.Jones to MIN 6 for 27 yards (M.Sherels).
26	1	1-10-GB 49	(10:57) A.Rodgers pass deep right to G.Jennings to MIN 25 for 26 yards (H.Abdullah).
21	2	1-10-GB 20	(11:43) (Shotgun) A.Rodgers pass short middle to A.Quarless to GB 41 for 21 yards (A.Allen).
20	4	2-11-GB 34	(2:14) (Shotgun) J.Starks right end to MIN 46 for 20 yards (A.Allen).
16	1	1-10-MIN 25	(10:10) A.Rodgers pass short middle to J.Jones to MIN 9 for 16 yards (Ty.Johnson).
16	1	1-10-GB 30	(3:46) J.Starks right guard to GB 46 for 16 yards (Ty.Johnson).
15	1	1-10-GB 15	(4:14) (Shotgun) A.Rodgers pass short left to G.Jennings to GB 30 for 15 yards (C.Griffin).
15	2	2-6-GB 45	(10:17) (Shotgun) A.Rodgers pass short left to J.Jones to MIN 40 for 15 yards (H.Abdullah).

### Ten Longest Plays for Minnesota Vikings

MIN A.Peterson

MIN V.Shiancoe

MIN M.Jenkins

Yards Qtr		Play Start	Play Description						
72	1	1-10-MIN 27	(14:55) C.Ponder pass deep left to M.Jenkins for 73 yards, TOUCHDOWN. Play Challenged by Replay Assistant and REVERSED. C.Ponder pass deep left to M.Jenkins to GB 1 for 72 yards (C.Peprah).						
54	3	1-10-MIN 20	(:18) A.Peterson up the middle to GB 26 for 54 yards (D.Bishop).						
31	4	3-13-MIN 45	(8:23) (Shotgun) C.Ponder pass short middle to G.Camarillo to GB 39 for 16 yards (D.Bishop). PENALTY on GB-C.Matthews, Roughing the Passer, 15 yards, enforced at GB 39.						
29	2	1-15-MIN 39	(2:00) A.Peterson up the middle pushed ob at GB 32 for 29 yards (C.Woodson).						
25	3	2-10-MIN 20	(3:09) A.Peterson up the middle to MIN 45 for 25 yards (M.Burnett).						
24	4	1-10-GB 24	(7:51) C.Ponder pass deep middle to M.Jenkins for 24 yards, TOUCHDOWN.						
22	4	3-6-MIN 11	(11:20) (Shotgun) C.Ponder pass short left to V.Shiancoe to MIN 33 for 22 yards (M.Burnett).						
19	4	3-10-MIN 17	(3:37) (Shotgun) C.Ponder pass deep middle to G.Camarillo to MIN 36 for 19 yards (J.Bush).						
15	2	1-10-GB 26	(13:16) C.Ponder pass deep right to M.Jenkins to GB 11 for 15 yards (C.Peprah).						
13	1	2-6-MIN 29	(7:49) C.Ponder pass short right to D.Aromashodu to MIN 42 for 13 yards (J.Bush).						

Touchdown Scoring Information						Of	fense	Defe	ense S	pecial	Teams					
VISI	TOR:	Green Bay Packers					3		0		0					
HOM	HOME: Minnesota Vikings						3		0		0					
Player Scoring Information																
Club Player			TD F	Rush			Punt				FG	ХP			Sfty P	oints
				TD	TD	TD	TD	TD	TD	TD			Rush	Rec		
GB M.Crosby		0	0	0	0	0	0	0	0	4	3	0	0	0	15	
GB G.Jennings		0	0	1	0	0	0	0	0	0	0	0	0	0	6	
GB J.Finley		0	0	1	0	0	0	0	0	0	0	0	0	0	6	
GB J.Kuhn		0	0	1	0	0	0	0	0	0	0	0	0	0	6	
MIN	MIN R.Longwell		0	0	0	0	0	0	0	0	2	3	0	0	0	9

Possession Detail	First H	lalf	Second	Half	Game		
	Visitor	Home	Visitor	Home	Visitor	Home	
Largest Lead	0	7	16	0	16	7	
Drives Leading	0	1	6	0	6	1	
Time of Possession Leading	0:00	4:00	15:13	0:00	15:13	4:00	
Largest Deficit	-7	0	0	-16	-7	-16	
Drives Trailing	3	0	1	6	4	6	
Time of Possession Trailing	13:07	0:00	0:51	13:56	13:58	13:56	
Times Score Tied Up		1		0		1	
Lead Changes		2		1		3	



### 55 Desmond Bishop, LB, 5th Year, California

**2011 Season:** Entrenched starter at the 'Mack' ILB position, has opened each of the first seven games and is the team's leading tackler with 84 stops (69 solo)...Has also tied his career high and is tied for the team lead with three sacks and also has a forced fumble...Has led or tied for the team lead in tackles in each of the first seven games.

- ▶vs. New Orleans Saints (9/8): Placed second on the defense with 11 tackles (all solo) and was also credited with a QB hit...Stopped RB Mark Ingram for no gain on a third-and-1 late in the third quarter...Came in unblocked behind DE Jarius Wynn, meeting Ingram at the line of scrimmage...New Orleans turned the ball over on downs on the ensuing play.
- ▶at Carolina Panthers (9/18): Led the defense with 12 tackles (nine solo) and was credited with his fifth career sack when he touched QB Cam Newton down for a 13-yard loss in the second quarter...Ran a cross blitz with fellow LB A.J. Hawk and came free outside the right tackle...LB Clay Matthews had the initial pressure on Newton, who spun away but went down before being hit by Bishop...Also contributed to a red-zone defense that allowed just two TDs in six trips during the game...Stopped RB Jonathan Stewart after a 3-yard catch to the Green Bay 2-yard line on third down early in the first quarter to force a FG...Game marked the eighth double-digit tackle outing of his career.
- ▶at Chicago Bears (9/25): Led the team in tackles with seven (five solo, one for loss), and helped key a run defense that allowed just 13 net yards on the afternoon...Shot between C and RG to help Matthews drop RB Matt Forté for a loss of a yard early in the first quarter...Solo tackle for loss was credited when he hit Forté in the backfield in a goal-line situation later in the second quarter...On the play, again filled a large hole between C and RG, wrapping up Forté at the Green Bay 4-yard line.
- ▶vs. Denver Broncos (10/2): Led the way with a season-high 13 tackles (11 solo), a sack and a key forced fumble in the Packers' 49-23 defeat of Denver...Forced fumble came in the third quarter deep inside Green Bay territory when he missed a jam at the line on Daniel Fells and was trailing the TE down the seam...Gave up a completion but caught up in time to make the tackle and strip the ball from behind; fumble was recovered by S Morgan Burnett...The offense drove 86 yards in five plays for a TD, extending the lead to 42-17...Second sack of the season came on Denver's next possession when he ran a cross blitz with Hawk and dropped QB Kyle Orton for an 8-yard loss after he'd stepped up in the pocket to avoid Matthews...Also made a successful denial of Denver's two-point conversion attempt late in the fourth quarter...Shot through the line of scrimmage and dropped RB Knowshon Moreno in the backfield to thwart the attempt and keep the score at 49-23.
- ▶at Atlanta Falcons (10/9): Paced the defense in tackles for the fourth consecutive week with nine stops (seven solo, two for loss) and his career-high tying third sack of the season...First tackle for loss came on the Falcons' opening drive when he shot through RG and RT and dropped RB Michael Turner in the backfield for a 2-yard loss...Also stopped Turner twice for no gains at the line of scrimmage...Sack came on a first-and-10 in the fourth quarter with Atlanta driving at the Green Bay 29-yard line... On the play, delayed his rush and then surged past LT Sam Baker, who had collapsed in to help block NT B.J. Raji, and dropped QB Matt Ryan for an 11-yard loss...Forced the Falcons into a second-and-21 and Ryan was intercepted on the next play by S Charlie Peprah.
- ▶vs. St. Louis Rams (10/16): Recorded a career-high 20 tackles (15 solo) for a defense that did not allow a TD for the first time in 2011...Was awarded a defensive game ball after posting the highest tackle total by a Green Bay player since Hawk tallied 20 at Seattle on Nov. 27, 2006...One of his stops came on a third-down play on the first drive of the second half when he corraled physical RB Steven Jackson after a short completion to force a punt...Helped key a red-zone defense that kept the Rams from scoring on three trips inside the 20 en route to a 24-3 Packers win.
- ▶at Minnesota Vikings (10/23): Led the defense with 12 tackles (11 solo, one for loss)...Tackle for loss came on the game's opening drive when he shot through the line to drop RB Adrian Peterson for a 1-yard loss on first-and-goal from the 1-yard line.

### 75 Bryan Bulaga, T, 2nd Year, Iowa

**2011 Season:** Second-year man who exited training camp as the unquestioned starter at RT after opening the final 12 games of his rookie season and all of the postseason contests there in 2010...Started each of the first three games of 2011 before suffering a knee injury at Chicago in Week 3 and landing on the inactive list for the first time in his career vs. Denver and at Atlanta in Weeks 4 and 5...Returned to the starting lineup at his familiar RT position in Week 6, having rehabilitated the injury.

- ▶vs. New Orleans Saints (9/8): Started at RT for an offense that generated 399 yards of offense and five scoring drives in the season opener...Offensive line yielded just two sacks in 37 dropbacks and neither was charged to him...On James Starks' 17-yard TD run late in the second quarter, sealed the backside with a sound block on his former college teammate, DT Mitch King.
- ▶at Carolina Panthers (9/18): Sound in protection once again as the unit helped the offense to a 400-yard, 30-point outing, while only yeilding one sack and not surrendering any turnovers in 52 plays...Made a great drive block on Starks' game-long 40-yard rush in the third quarter, pushing DE Greg Hardy wide to the right away from the line of scrimmage.
- ▶at Chicago Bears (9/25): Started the game, but suffered a knee injury on the offense's second drive in the first quarter and did not return.
- ▶vs. Denver Broncos (10/2): Inactive after missing the practice week due to a knee sprain suffered at Chicago the week prior, the first game he's missed in his young career.
- ▶at Atlanta Falcons (10/9): Inactive (knee).
- ▶vs. St. Louis Rams (10/16): Returned to the starting lineup at RT after missing the first two games of his young career with a knee injury and helped Rodgers to another 300-yard/three TD passing day...Showed few signs of rust and had a strong outing, matched against St. Louis DE Chris Long for most of the game...Blocked out of Long on Rodgers' 35-yard play-action bootleg TD pass to WR James Jones early in the second quarter on what was a run-fake to his side...Withstood a strong bull-rush from Long, allowing Rodgers to escape to his left to find WR Donald Driver for a 7-yard TD just before halftime that put the Packers ahead 24-0.
- ▶at Minnesota Vikings (10/23): Helped block for another prolific passing performance by Rodgers, one that saw him net 335 yards and three TDs through the air, en route to posting the second-highest QB rating of his career (146.5)...Found himself matched regularly against emerging pass rusher DE Brian Robison, holding him to just two tackles and no sacks during the game... Was an integral part of a the "four-minute" situational drive at the end of the fourth quarter that allowed Starks to pound out 55 rushing yards on six carries to burn the final 2:30 off the clock...On the series, Starks gashed the Vikings' front for runs of 15, 20 and 13 yards...On the first play of the drive, Bulaga and Sitton worked cohesively to step out on a cross blitz by LBs E.J. Henderson and Chad Greenway, allowing Starks to power forward for 15 yards...Two plays later, drove Robison well to the outside, allowing Starks to motor around right end for a pickup of 20...On the 13-yard run that converted a third-and-7 and allowed the Packers to kneel on the ball, he blocked down on DT Kevin Williams, putting him on the turf as Starks surged through a hole in the right side of the line.

### 42 Morgan Burnett, S, 2nd Year, Georgia Tech

**2011 Season:** Second-year safety who reclaimed his starting SS position during 2011 training camp after missing the final 12 games and playoffs of 2010 with a season-ending knee injury suffered Oct. 3 vs. Detroit... Shifted to FS following a season-ending neck injury to Nick Collins and currently ranks No. 2 on the team with 49 tackles (35 solo)...Has five passes defensed in addition to ranking second behind CB Charles Woodson for the team lead with three INTs...Also has a team-leading two forced fumbles, in addition to a sack and a fumble recovery.

▶vs. New Orleans Saints (9/8): Started his first regular-season game since Week 4 of 2010 and picked up where he left off, posting a career-high and team-leading 14 tackles (nine solo) from the SS position...Most critical tackle came on the game's final play at the goal line when he came over

the top of the first wave of defenders and teamed with LB Clay Matthews to stop RB Mark Ingram from advancing as time expired, preserving the win. ▶at Carolina Panthers (9/18): Showed his dynamic array of skills throughout the game, finishing with three tackles (all solo), a sack, a forced fumble and his second career INT...Punched the ball out from WR Steve Smith following a 25-yard gain off of a deep-in in the third guarter...Pursued Smith to the sideline and when the WR tried to switch the ball to his outside hand, Burnett dislodged it forward where it was recovered by Woodson...On the following possession, made his second career INT on an overthrown ball by former Atlanta high school foe QB Cam Newton...Was in a deep zone behind WR Legedu Naanee who was running to the post when the ball sailed beyond his hands and Burnett dove at the Carolina 49 to pick it off...First career sack game on a third down near the goal line when his coverage responsibility, TE Greg Olsen, stayed in to block and he chased a rolling Newton to the right sideline, dropping him for a 3-yard loss... The Panthers would turn the ball over on downs following the ensuing fourth-down play...Became the first Packers defender since Woodson on 11/26/09 at Detroit to record a sack, INT and caused fumble in the same

▶at Chicago Bears (9/25): Led the secondary and placed second on the defense with six tackles (all solo) and two passes defensed, also posting the first two-INT game of his young career and tied for the NFL lead when he collected his second and third picks of the season...Flashed his impressive range on the first INT with 4:21 remaining in the first guarter when he came from the hashes to haul in a deep QB Jay Cutler pass intended for WR Roy Williams along the Chicago sideline...Williams had gotten behind CB Tramon Williams following a double-move and would have had a long gain had Burnett misplayed the throw or been late to arrive...The second INT came early in the fourth guarter when he was in a zone coverage, with depth behind Williams, who was running to the post...Cutler sailed the throw and though he was running to his right, he reached back high and to his left to secure the ball before being tackled...With the two INTs, became the first Packer since S Chuck Cecil in 1988 to record four INTs in his first seven NFL games...Also teamed with Woodson to become the first Packers teammates to register two-INT games in back-to-back weeks since Cecil and CB Ron Pitts did so in Weeks 5 and 6 in 1988.

▶vs. Denver Broncos (10/2): Tallied five tackles (four solo), his first career fumble recovery and a pass defensed against the Broncos...Picked up a fumble forced by LB Desmond Bishop inside the Packers' 5-yard line in the third quarter...Returned it 10 yards and the offense went 86 yards in five plays for a TD to push the lead to 42-17...Made an excellent pre-snap read on a third down inside the red zone in the first quarter when he noticed WR Eric Decker motioning into a stack formation on the right side of the formation...Burst forward to drop the WR after a 1-yard gain to force a FG...Also nearly made another INT when he jumped a route intended for WR Brandon Lloyd, dove to get his hands on the ball, breaking up the play, but could not hang on.

▶at Atlanta Falcons (10/9): Placed second in the secondary with seven tackles (five solo) and helped limit Atlanta's dynamic pass offense to just 167 yards on 31 attempts...Helped provide coverage over the top on the explosive WR tandem of Julio Jones and Roddy White who combined for just seven catches and 66 yards (9.4 avg.) during the game.

▶vs. St. Louis Rams (10/16): Suffered a fracture in his right hand at practice during the week and played the game with a club cast...Still managed to place third on the defense with 10 tackles (five solo) and his second forced fumble of the season...Lowered his shoulder into the back of RB Steven Jackson on a fourth-quarter carry, jarring the ball loose on impact, though it was recovered by St. Louis...Was given the weekly "Big Hit" award for a shot he put on RB Cadillac Williams after a 1-yard completion two plays later in the fourth quarter, when he put a punishing hit on the back in the left flat.

▶at Minnesota Vikings (10/23): Finished with four tackles (three solo).

### 24 Jarrett Bush, CB/S, 6th Year, Utah State

**2011 Season:** Versatile, aggressive defender and core special teams player has contributed in both areas in the 2011 season's earlygoing... Has appeared in all seven games with one start, playing most extensively

at Carolina (Sept. 18) and at Minnesota (Oct. 23) when the defense was without starting CB Tramon Williams and nickel CB Sam Shields respectively...For the season, has totaled 14 tackles (13 solo), a career-high 1½ sacks and six passes defensed.

▶vs. New Orleans Saints (9/8): Played as the team's fourth CB and also on special teams...Saw extended action in the final four minutes of the fourth quarter when starter Tramon Williams suffered a shoulder injury and did not return...Posted one solo tackle and a pass defensed and was credited with his first career sack when he split one with LB A.J. Hawk on New Orleans' first drive of the fourth guarter...Sack came out of the 6-DB 'Bat' formation, when he blitzed from the slot and came through unblocked between LT Jermon Bushrod and LG Carl Nicks...Hawk came in behind him and the two dropped QB Drew Brees for a 10-yard loss, forcing a punt... Came in as an injury replacement for Williams later in the fourth and was tested on his first play...Covered WR Devery Henderson one-on-one on a corner route and made a good play on the ball when he turned and broke up the Brees pass in the end zone...Had one of the key blocks on WR Randall Cobb's NFL record-tying 108-yard KR-TD when he teamed with TE Andrew Quarless to combination block DE Junior Galette and maintained the play long enough to get Cobb into the open field...Also nearly downed a P Tim Masthay punt at the 1-yard line late in the fourth guarter, but officials determined his foot was touching the goal line when he caught the ball and ruled it a touchback.

▶at Carolina Panthers (9/18): Saw extensive action as the nickel CB in the absence of regular starter Tramon Williams (shoulder) and recorded a career-high seven tackles (six solo) and a pass defensed during the game...Pass break-up came when he closed swiftly and batted away QB Cam Newton's pass intended for TE Greg Olsen on a quick-out in the second guarter...Also played with a continued physicality near the line of scrimmage, including a run play where he fought off a block by Olsen and dropped RB DeAngelo Williams after just a 1-yard gain in the third quarter. ▶at Chicago Bears (9/25): Appeared on seven snaps on defense, but made them count, recording the first full sack of his career and a pass defensed in his limited scrimmage action...Pass defensed came when he was in coverage of WR Dane Sanzenbacher near the goal line...Ran with the WR toward the sideline and was in position to deflect the ball when it was thrown behind the WR by QB Jay Cutler, nearly intercepting it...Sack came on a second down with 3:10 remaining in the fourth quarter when he blitzed from the right slot...Knifed his way to the inside, fighting off blocks by both RB Matt Forté and RT Frank Omiyale, closing as Cutler stepped up in the pocket to take him down for an 8-yard loss...The Bears turned it over on downs two plays later, ending any threat of a comeback in what was a 27-17 victory.

▶vs. Denver Broncos (10/2): Played sparingly on defense and did not record any statistics...Also was limited on special teams as the game featured a combined three punts between the two teams...Was part of the surprise onside kick that the Packers recovered late in the first quarter, helping TE Tom Crabtree wall off LB Nate Irving to allow WR Jordy Nelson time to secure the ball and seize the possession that ultimately resulted in a Green Bay TD.

▶at Atlanta Falcons (10/9): Appeared on defense briefly as part of the dime package, but recorded his first INT of the season on Atlanta's final drive of the fourth quarter when he picked off QB Matt Ryan...Collected the ball after it was slightly overthrown and had hit off of the hands of WR Roddy White...Made a career-long 30-yard return before going to the ground to close out the 25-14 comeback win for Green Bay.

▶vs. St. Louis Rams (10/16): Came on in relief of injured CB Sam Shields, who left the game late in the third quarter with a concussion...Appeared on 18 defensive plays in the fourth quarter, registering three solo tackles and helping to keep St. Louis from scoring a TD in the 24-3 victory.

▶at Minnesota Vikings (10/23): Saw extensive playing time, making his first start of the season and first since Oct. 3, 2010 vs. Detroit, serving as the team's nickel corner in the absence of Shields (concussion), and finished with two tackles (both solo) and two passes defensed...First pass defensed came on the Vikings' third drive of the game when he broke on an out pattern by Michael Jenkins and dove in front of the WR to knock the ball away...Second one came on a third-down stop early in the fourth

quarter, when he broke up a pass intended for WR Michael Jenkins in the end zone to force Minnesota into a FG attempt...Made an outstanding play as a gunner on the punt-coverage team late in the fourth quarter to help down a Masthay kick deep inside Minnesota territory...Beat a double team at the line of scrimmage and raced down the field to catch up to the ball that was rolling quickly toward the end zone...Got in front of it to slap the ball back and away from the goal line, allowing CB Pat Lee to down it at the Minnesota 2-yard line, where they were faced with going the length of the field and were ultimately forced to punt.

### 76 Chad Clifton, T, 12th Year, Tennessee

**2011 Season:** Veteran protector who has climbed the franchise's all-time list for games played and service time over the course of his 12-year career...Opened each of the first five games at his familiar LT post providing his usually superb pass protection as a critical piece to an offense that led the NFL in scoring through five games (34.6 ppg avg) and ranked No. 4 in total offense...Suffered a significant hamstring injury on the offense's second possession of the Week 6 game at Atlanta (Oct. 9) and has not played since.

▶vs. New Orleans Saints (9/8): Became just the fourth offensive lineman in franchise history to have appeared in 160 games, starting his 155th at LT in the season opener...Consistent protection against an aggressive, blitz-happy Saints defense allowed Rodgers time to complete 27-of-35 attempts for 312 yards and three TDs...Had a good set against DE Junior Galette on Rodgers' 32-yard TD pass to WR Randall Cobb late in the first quarter, and was part of a line that allowed just two sacks in 37 dropbacks with both coming on blitzes.

▶at Carolina Panthers (9/18): Had another solid performance as part of a protection unit that yielded just one sack in 30 dropbacks and helped clear the way for a 400-yard output...Was matched primarily against DE Charles Johnson for most of the game...Sealed the backside with his block of Johnson on RB James Starks' game-long 40-yard run in the third quarter...Also had sound protection against the noted pass rusher on Rodgers' 84-yard TD pass to WR Jordy Nelson late in the fourth quarter...Also had a good set against DE Greg Hardy on Rodgers' 39-yard hookup with TE Jermichael Finley near the start of the second quarter...Hardy tried to beat him with an inside move, but the veteran held him off, allowing Rodgers time to scan the secondary and throw deep downfield.

▶at Chicago Bears (9/25): Helped create a consistent pocket against an attacking Chicago front seven led by perennial Pro Bowl DE Julius Peppers...Helped limit Peppers to just one sack on 40 passing plays as the OL surrendered only two total during the game...Sustained a bull rush from Peppers that allowed Rodgers time to find TE Jermichael Finley for a 24-yard gain early in the second quarter...Also made a good block on DE Israel Idonije on RB Ryan Grant's game-long 14-yard run early in the fourth quarter...Teamed with LG T.J. Lang against Peppers to seal the left side of the pocket, allowing Rodgers to roll right and find Finley for a 7-yard TD early in the second quarter.

▶vs. Denver Broncos (10/2): Saw most of his snaps opposite DE Elvis Dumervil and pitched a shutout against the noted pass rusher, limiting him to just one tackle and no sacks on the afternoon...Part of a protection unit that helped the offense to a 500-yard performance and six scoring drives en route to a 49-23 victory, the highest single-game scoring output by a Green Bay team since 2005...Pinned Dumervil to the inside on a 16-yard run off by Starks off the left edge late in the first quarter...Also teamed with Lang to stay in front of Dumervil on Rodgers' 50-yard TD pass to Nelson on the following play, the offense's first TD of the game...Also worked with Lang to execute a combination block on DT Kevin Vickerson on the backside of Starks' game-long 22-yard run early in the fourth quarter.

►at Atlanta Falcons (10/9): Started the game, but sustained a hamstring injury on the offense's second possession and did not return.

▶vs. St. Louis Rams (10/16): Inactive due to the hamstring injury, missing his first contest since Week 8 of 2009.

▶at Minnesota Vikings (10/23): Inactive.

### 18 Randall Cobb, WR, Rookie, Kentucky

**2011 Season:** A dynamic talent who has already made significant contributions both in the return game and as a WR early in his rookie season... Is No. 2 in the NFL in kickoff return average through seven games at 30.5 yards per attempt, having taken back 13 kicks for 396 yards and a TD... Continues to create a role for himself amongst a deep, experienced recieving corps and has collected 11 catches for 187 yards (17.0 avg.) and a TD on offense...With his career-long 42-yard punt return at Minnesota in Week 7, became the first rookie and just the third player in franchise history to record both a 100-yard kickoff and 40-yard punt return in the same season (Al Carmihcael, 1955; Roell Preston, 1998).

▶vs. New Orleans Saints (9/8): Exploded onto the NFL landscape with a memorable performance in his first professional game...Made two catches for 35 yards and returned two kickoffs for 135 yards...Offensive performance was highlighted by a 32-yard catch-and-run TD from QB Aaron Rodgers late in the first guarter that staked Green Bay to a 21-7 lead...On the TD, admitted to having run the wrong route, a slant against S Roman Harper that saw him catch the ball over the middle at the 26-yard line before knifing up the seam...Put a move on S Malcolm Jenkins at the 15 and went aerial from the 4-yard line into the end zone, becoming the first Packers WR to catch a TD pass in his first career game since Javon Walker did so on Sept. 8, 2002...On his KR-TD, caught the ball near the back of the end zone and advanced it beyond the 20-yard line where he spun out of a hit by CB Leigh Torrance...Nearly lost his footing but was held up by teammate FB John Kuhn...Fully returned to his feet and took off, going the rest of the way untouched for the score...Play tied former New England Patriot Ellis Hobbs' (Sept. 9, 2007) NFL record for the longest kickoff return in league history...Became the first player since Bill Bowman of the Detroit Lions on Sept. 26, 1954, (100-yard KO, 9-yard recept.) to score two TDs. one of them a kickoff return TD, in his NFL debut...Also marked Green Bay's first KR-TD since CB Allen Rossum had one on Nov. 19, 2000, vs. Indianapolis (92 yards) and set the franchise record for distance previously held by Al Carmichael (106, vs. Chicago Bears, Oct. 7, 1956)...Became the first Green Bay player to have both a KR-TD and touchdown reception in the same game since Wuert Engelmann on Oct. 25, 1931...At 21 years, 17 days, also became the youngest NFL player to return a kickoff for a TD since the Chicago Bears' Andy Livingston did so on Dec. 13, 1964 (20 years, 53 days).

▶at Carolina Panthers (9/18): Had two catches for 25 yards (12.5 avg.) in a reserve role on offense and was limited to just two kickoff returns for 48 yards (24.0 avg.) on special teams...Fumbled his first kickoff return of the game after slamming into the back of teammate TE Ryan Taylor after an 18-yard return in the first quarter...Had a 30-yard return in the fourth quarter on his only other opportunity.

►at Chicago Bears (9/25): Had one catch for 13 yards, a quick-hit throw from Rodgers at the snap that he advanced for a first down in the second quarter...Also returned five punts for 39 yards (7.8 avg.), including a career-long 17-yarder late in the first quarter...Downed all four kickoffs he received for touchbacks.

▶vs. Denver Broncos (10/2): Finished with two catches for 75 yards, including a career-long 61-yarder late in the third quarter...On the play, lined up in the right slot and ran vertically into a zone that featured LB Wesley Woodyard underneath and S Rahim Moore over the top...Hauled in a perfectly placed throw by Rodgers that cleared just over Woodyard's head, broke a tackle by converging LB Joe Mays and was clear into the secondary...Briefly stumbled after breaking the tackle, allowing veteran S Brian Dawkins time to close and catch him down the field...Play marked the longest reception by a Packers rookie since WR James Jones' 79-yard TD at Denver on Oct. 29, 2007...Joined Greg Jennings and Jordy Nelson as the first trio of Packers to each record 75 or more receiving yards in a game since Nov. 4, 2007, at Kansas City.

▶at Atlanta Falcons (10/9): Tallied two catches for 26 yards (13.0 avg.), the first of which converted a key third down to keep the chains moving on the final play of the third quarter...Rodgers connected with Jennings on the ensuing first down for a 29-yard TD that extended the Packers' lead to 22-14 in an eventual 25-14 victory.

▶vs. St. Louis Rams (10/16): Caught a swing pass behind the line of scrim-

mage and advanced it for a 6-yard gain in the third quarter, his lone offensive touch of the game...Also had one kickoff return for 16 yards.

▶at Minnesota Vikings (10/23): Had one catch for 7 yards and his first professional carry for 1 yard, but his biggest contribution came on special teams, where he overcame what was a muffed punt that Minnesota recovered in the second quarter to record his season-long 42-yard return early in the third...Started the return on the right side of the field, side-stepping CB Brandon Burton and then cutting all the way across to his left, just beyond the reach of LB Kenny Onatolu and up the sideline...Broke a tackle attempt by P Chris Kluwe before advancing and eventually being tackled out of bounds by DE Everson Griffen at the Minnesota 32-yard line... Rodgers would find TE Jermichael Finley four plays later for a 2-yard TD that extended the Packers lead to 27-17 with 10:35 remaining in the third quarter.

### 36 Nick Collins, S. 7th Year, Bethune-Cookman

**2011 Season:** Three-time Pro Bowl defender who had embarked on yet another successful campaign in the secondary before suffering a season-ending neck injury in the second half of the team's Week 2 game at Carolina (Sept. 18)...Placed on injured reserve Oct. 12...At the time of his injury, had posted 10 tackles (nine solo), a forced fumble and a pass defensed for the season.

▶vs. New Orleans Saints (9/8): Started his seventh consecutive season opener and finished with seven tackles (six solo) and a forced fumble...On the Saints second offensive play with 9:37 remaining in the first quarter, came up and hit WR Marques Colston after a 12-yard gain, jarring the ball loose...Fumble was recovered by CB Tramon Williams at the New Orleans 36-yard line and the Packers offense would need just six plays to score its second TD of the quarter, extending the lead to 14-0...Forced fumble was Collins' first since Oct. 12, 2008, at Seattle...Also added a special teams tackle when he brought down FB Jed Collins after a 7-yard kickoff return. ▶at Carolina Panthers (9/18): Secondary stalwart started and recorded three tackles (all solo) and a pass defensed, but was taken off the field on a stretcher after suffering a season-ending neck injury early in the fourth guarter...On the play, came up to stop RB Jonathan Stewart following a completion in the left flat...Stewart leaped over a fallen LB A.J. Hawk, and when Collins dove headfirst, the crown of his helmet awkwardly made contact with the runner's backside and he fell motionless to the ground... Before the injury, had turned in one of his typically well-rounded performances, including on special teams where he contributed two tackles in kickoff coverage...Pass defensed came on the first play of the second quarter when he closed hard on a in-breaking route by WR Steve Smith and stepped in front of a QB Cam Newton pass, nearly making the INT in the front of the end zone...Forced a FG two plays later as part of a red-zone defense that forced three FGs and a turnover on downs during the game. ▶at Chicago Bears (9/25): Inactive (neck) for the first time since Nov. 22,

2007 at Detroit.

►vs. Denver Broncos (10/2): Inactive (neck). at Atlanta Falcons (10/9): Inactive (neck).

### Streaks & Milestones

- Had started 95 of a possible 98 regular-season games in career before suffering the injury at Carolina.
- With four, is tied with Johnny (Blood) McNally for fifth on the Packers' all-time list for INT returns for TDs. Needs one to tie Darren Sharper and Bobby Dillon for third.

### 83 Tom Crabtree, TE, 2nd Year, Miami (Ohio)

**2011 Season:** A core special teams player and rugged blocker who has continued to carve out his niche on a roster loaded with talent at the skill positions...Has appeared in all seven games with a career-high four starts and has two catches for 19 yards and two tackles on special teams.

▶vs. New Orleans Saints (9/8): Saw action as part of various two-and-three TE sets and finished with one reception for 4 yards...Catch came on a third-and-3 late in the second quarter and the first down extended what was ultimately a 14-play, 80-yard drive that culminated with a 17-yard James Starks TD run two plays later...Also made a good block on LB Will Herring on a 10-yard run by RB Ryan Grant on the second drive of the first quarter,

driving Herring completely out of the play to his side.

▶at Carolina Panthers (9/18): Started the game and also saw extensive action as part of the inverted wishbone, three-man backfield, effectively serving as a second FB and lead blocker...On Starks' game-long 40-yard rush in the third quarter, came out of the backfield to the left side of the line of scrimmage and helped seal the backside with a sturdy block of LB James Anderson, allowing Starks to come clean through the linebacker level and into the secondary.

▶at Chicago Bears (9/25): Started his second consecutive game and set the tone on the opening snap when he motioned into the backfield to serve as a lead blocker...Came through the line between RG and RT and slammed LB Nick Roach, helping to free Grant for a 13-yard gain...Also lined up at FB on Grant's game-long 14-yard run early in the fourth quarter, again coming through the right side of the offensive line, this time shielding LB Brian Urlacher, allowing Grant to get into the secondary.

▶vs. Denver Broncos (10/2): Did not have any receptions, but was productive as a blocker yet again, helping the offense rack up 507 net yards, maintaining a consistent balance between run and pass...Late in the first quarter, lined up in the backfield and made a backside cut on DE Robert Ayers, freeing Starks for a 16-yard gain off the left edge...On the following play, stayed in to block as part of an eight-man protection on QB Aaron Rodgers' 50-yard pass to WR Jordy Nelson on the offense's first TD of the afternoon...On the play, teamed with FB John Kuhn to hold off Ayers long enough for Rodgers to scan the secondary and hit Nelson in stride for the score...Also made one of the two critical blocks on the successful surprise onside kick executed by Green Bay late in the first quarter... Charged forward to block LB Nate Irving as one of only two Denver players on his side of the formation...Allowed Nelson to secure the ball behind him, yielding the Packers offense yet another possession that would result in a TD drive. ▶at Atlanta Falcons (10/9): Started for the third time in five games and contributed one catch for 15 yards...Released into the right flat on a first down play late in the second quarter and hauled in the pass from Rodgers near the sideline, advancing forward for 15 yards...Also recorded a special teams tackle, cutting down explosive return man WR Eric Weems on the Falcons' lone kickoff return of the game.

▶vs. St. Louis Rams (10/16): Started yet again, but did not record any receiving statistics...Helped get the initial push on DE Chris Long as part of a play-action run fake that resulted in a 35-yard TD pass from Rodgers to WR James Jones.

►at Minnesota Vikings (10/23): Appeared in the game on both offense and special teams but did not record any statistics.

### 2 Mason Crosby, K, 5th Year, Colorado

**2011 Season:** Reliable veteran specialist who is on his way to having a career season, having opened 2011 a perfect 14-for-14 on FG attempts, also converting each of his 26 PAT tries...Dating back to Week 13 of 2010, has converted 21 consecutive FGs, breaking Chris Jacke's record (17) for the longest streak in franchise history and the second-longest current streak in the NFL (Matt Bryant - 27)...Tied his own team record (set in Week 1 of 2010) with a 56-yard FG at Atlanta (Oct. 9), and then exceeded it two weeks later with a franchise-best 58-yarder at Minnesota (Oct. 23)...Is now the only kicker in the NFL to have three 56-yard FGs since the start of 2010...Has also been the benficiary of the new kickoff rules, using his powerful leg to boom a career-high 24 touchbacks...Ranks fourth in the league among kickers with 68 points on the season and is tied for sixth in the NFL with 24 touchbacks...Also executed a surprise onside kick in Week 4, his third consecutive success in that respect, dating back to the 2009 playoffs.

▶vs. New Orleans Saints (9/8): Converted all six of his PAT tries but did not attempt a FG...Was also the beneficiary of the new kickoff rules that have moved the kick to the 35-yard line, banging four touchbacks, a single-game career high for the veteran.

▶at Carolina Panthers (9/18): Led the team in scoring with 12 points after converting all three of his FG attempts (37, 19, 34 yards) and all three PATs...Also boomed two touchbacks and limited the Panthers kickoff returners to a 21.4-yard average on five returns...All three of his FGs came in the third quarter and came courtesy of turnovers created by the Packers' defense...Marked the third time in his career he has hit three FGs in a quar-

ter (also at St. Louis, 9/27/09, and vs. Detroit, 10/18/09).

▶at Chicago Bears (9/25): Converted each of his FG opportunities, connecting from both 37 and 28 yards, and was good on all three PAT tries...Also drilled three touchbacks on kickoffs and helped limit the Bears' dangerous returners to a 21.3-yard average on three returns...Has been successful on his first five FG attempts to open the season for the second consecutive year...Boomed three touchbacks...Was also credited with an assisted tackle in kickoff coverage when came up and put a hit on WR Johnny Knox, helping LB D.J. Smith finish the tackle on the opening kickoff of the second half.

▶vs. Denver Broncos (10/2): Connected on each of his career-high seven PAT tries, but did not attempt a FG...His play of the game came on a successful surprise onside kick late in the first quarter...Put perfect height and distance on the ball, spiking it high and to his right, allowing WR Jordy Nelson to camp underneath it, giving the ball back to the offense for what was a TD drive that extended the Packers' lead to 21-3...Has now converted three consecutive onside tries dating back to the 2009 Wild Card playoff at Arizona (1/10/10) and four of his last six since the start of the 2009 season. ▶at Atlanta Falcons (10/9): Continued his impressive start to the season and received NFC Special Teams Player of the Week honors for tying his career high with four successful FGs made on the road against the Falcons...Was the third time in his career he'd been named for the award (Week 1, 2007) and Week 1, 2010)...Marked the fourth time in his career he has made four FGs in a game...Hit from 32, 25, 56 and 30 yards and made his lone PAT, accounting for 13 of the club's 25 points in the game...The 56-yard make in the third quarter tied his the team record for distance he set in Week 1 of 2010 at Philadelphia (Sept. 12) and marked the 11th conversion of 50 yards or more in his career...Also doubled his previous single-game career high for touchbacks, powering six into or beyond the Atlanta end zone, limiting Pro Bowl returner Eric Weems to just one return for 28 yards.

▶vs. St. Louis Rams (10/16): Tied Jacke's team record with his 17th consecutive FG conversion, a 32-yard make in the first quarter that kicked off 24 straight point by the Packers en route to a 24-0 halftime lead...Was a perfect 3-for-3 on PAT tries and boomed three touchbacks while limiting St. Louis' returners to 40 yards on just two returnable kicks (20.0 avg.).

▶at Minnesota Vikings (10/23): Earned NFC Special Teams Player of the Week acclaim for the second time in three weeks and equaled his career high with 15 points, making all four of his FG attempts (also tying a career high) and three PATs, setting two new franchise records in the process... Passed Jacke for the longest FG streak in team history by converting his 18th consecutive kick, a 39-yarder in the second quarter...Also eclipsed his own team record when he hit a 58-yard try in the waning moments of the third quarter, the second-longest successful FG in the NFL this season (Janikowski, 63)...Now has a pair of four-FG games in a season for just the second time in his career (2007)...Also added four more touchbacks and was an integral part of helping to hold Minnesota to an average starting position at their own 20-yard line on 11 possessions.

### **Streaks & Milestones**

- His 509 points from 2007-10 ranked No. 2 in NFL record books for a player in his first four seasons, trailing only New England K Stephen Gostkowski, who had 513 from 2006-09.
- Has 12 FGs of 50 yards or more in his career, and 17 games with three or more FGs.
- Reached 505 points after 63 career games (after the 15th game of 2010), the second-fastest player to hit the 500-mark in club history behind only RB Paul Hornung (60 contests).
- In his career, is 121-of-151 (80.1) on FGs, and 214-of-215 on PATs.

### 62 Evan Dietrich-Smith, C/G, 2nd Year, Idaho State

**2011 Season:** Young veteran who returned to action this regular season after making his initial NFL debut when he made the team as a non-drafted free agent in 2009...Has appeared in all seven games on special teams and serves as the top backup at the interior OL positions.

- ►vs. New Orleans Saints (9/8) vs. St. Louis Rams (10/16): Saw action on special teams as part of the protection unit for placements.
- ▶at Minnesota Vikings (10/23): Appeared in the game on special teams and helped protect for each of K Mason Crosby's four successful FG attempts,

including his franchise-record 58-yard make late in the third quarter.

### 73 Ray Dominguez, G/T, Rookie, Arkansas

**2011 Season:** Non-drafted free agent who was signed to the team's practice squad after being released at the conclusion of training camp... Spent the first five weeks of the regular season on the practice squad and was signed to the active roster on Oct. 12 to provide depth at both the guard and tackle positions.

 $\triangleright$ vs. St. Louis Rams (10/16): Was active on gameday, but was one of three players who did not appear in the game.

▶at Minnesota Vikings (10/23): Inactive.

### 80 Donald Driver, WR, 13th Year, Alcorn State

**2011 Season:** With a stranglehold on the receiving pages of the franchise's record book, he continues to further his footprint in team history with every passing reception...Has started six of seven games and recorded 13 catches for 107 yards (8.2 avg.) and two TDs.

▶vs. New Orleans Saints (9/8): Started at WR and made four catches for 41 yards (10.3 avg.), tying WR James Lofton for the franchise's all-time receiving yardage record with 9,656 career yards...With his second reception of the game, an 8-yard grab in the first quarter, he became the first player in franchise history to record 700 career catches and just the 33rd player in NFL history to reach the mark...A member of the 'hands' team, used his still exceptional leaping skills to snare an onside kick attempt by K John Kasay with 2:15 remaining in the game to preserve the possession for Green Bay.

▶at Carolina Panthers (9/18): Became the franchise's all-time receiving yardage leader with a 10-yard reception in the third quarter...Thought he had taken ownership of the record two plays previously, but had a 14-yard catch called back due to a holding at the line of scrimmage...Helped preserve the victory for the second consecutive week when as a member of the onside kick return team, he leapt to snag a high onside kick by K Olindo Mare and actually returned it five yards...The Packers kneeled on the ball on the ensuing play to win the game 30-23.

►at Chicago Bears (9/25): Appeared in the game but did not record a reception for just the third time in his last 145 regular-season games.

▶vs. Denver Broncos (10/2): Started and finished with three catches for 20 yards (6.7 avg.), including an 8-yard TD to cap the Packers' scoring with 7:46 to play in the fourth quarter...Left the game with 12:18 remaining in the second quarter after he was inadvertently kicked by S Brian Dawkins at the end of QB Aaron Rodgers' 11-yard rushing TD that put Green Bay ahead 21-3...Was accidentally kicked in the knee and was taken in for X-rays...Returned to the game at the start of the second half, and scored his 54th career receiving TD to extend the Packers lead to 49-17 late in the final period...On the play, wiggled between LB Wesley Woodyard and S Rahim Moore, making himself small between their zones and going to the ground to catch a bullet from Rodgers for his first TD of the season... Joined Greg Jennings, James Jones and Jordy Nelson as the first WR quartet in franchise history to each record a TD in a game, the first group to do so in the NFL since the 1991 season.

at Atlanta Falcons (10/9): Battled back from the injury suffered the previous week and started at WR, recording one catch for 5 yards.

▶vs. St. Louis Rams (10/16): Overcame an early drop to finish second on the team with three catches for 25 yards (8.3 avg.) and the 55th TD reception of his career just before halftime...On the TD, lined up in the left slot from the 7-yard line...Was double-covered in the end zone by S Craig Dahl and CB Justin King, but both players bit up on a scrambling Rodgers, leaving Driver to separate behind them, where the QB hit him for the score to extend Green Bay's lead to 24-0.

►at Minnesota Vikings (10/23): Started and finished with one catch for 6 yards.

### **Streaks & Milestones**

- The club's all-time leading receiver, now has a team-record 711 catches during his career for 9,722 yards and 55 TDs...The yardage total now ranks No. 1 ahead of James Lofton for the most in team annals...Also ranks fourth all-time in team history in TD receptions.
- Is tied for fourth in club history with 22 career 100-yard receiving games.

- Has reached 50 catches each of the last nine seasons a team record
- and had over 1,000 yards receiving in six straight seasons (2004-09).
- Ranks first in receptions (340) and yards (4,662) at Lambeau Field.
- Has now also surpassed Lofton for No. 2 all-time in team history for total yards from scrimmage (9,903; 217 rush, 9,686 rec.) and trails only RB Ahman Green (11,048; 8,322 rush, 2,726 rec.).
- A four-time Pro Bowl selection who was credited with an appearance in 2010 despite missing the game to participate in Super Bowl XLV.

### 88 Jermichael Finley, TE, 4th Year, Texas

**2011 Season:** An athletic, explosive playmaker who has returned to the field following a season-ending knee injury in 2010...Presents matchup problems for opposing coordinators and players alike given his exceptional size and speed, and has at times become the focus of opposing defensive schemes early in the 2011 season...Has started five of the first seven games and ranks second on the team with 25 catches for 334 yards (13.4 avg.) and four TDs.

▶vs. New Orleans Saints (9/8): Returned to action for the first time since Week 5 of 2010, starting at TE and making three catches for 53 yards (17.7 avg.)...All three of his catches went for first downs...Game-long 20-yard catch came on a back-shoulder throw from QB Aaron Rodgers against S Roman Harper, who had run with him down the numbers.

▶at Carolina Panthers (9/18): Led the team in receiving with five catches for 68 yards (13.6 avg.) on the afternoon...Made four of his catches for 51 yards on the team's 11-play, 80-yard TD drive early in the second quarter, their first scoring series of the game...Two of them kept the chains moving on critical third downs, including his long catch of 39 yards deep down the field...On the play, a third-and-7 from the Green Bay 23, released vertically up the seam into an eight-man zone coverage, but broke off his route to work back to the right side of the field toward Rodgers...Caught the ball in front of S Jordan Pugh for a 39-yard gain, his longest reception in the regular season since a 62-yard TD at Minnesota, 10/5/09...Nearly had another of his acrobatic TDs on a fade pattern in the end zone in the third quarter, leapt to secure the ball over CB Captain Munnerlyn, but did not control the ball all the way through after hitting the ground, and it was ruled incomplete.

▶at Chicago Bears (9/25): Started and finished with seven catches for 85 yards (12.1 avg.) and a career-high three TDs against the rival Bears... Became just the second TE in franchise history to catch three TD passes in a single game, joining Keith Jackson, who did so on 9/1/96 at Tampa Bay...Game marked the second multi-TD game of his career (vs. Baltimore, 12/7/09)...First TD came on the team's opening drive of the game when he was split out wide to the left of the formation...Chicago was flagged for offsides, but he stuck with his route, freezing S Brandon Meriweather with a juke move near the goal line, and cutting to the inside to haul in a 6-yard throw from Rodgers to give Green Bay the early lead...Had his game-long 24-yard catch come on a back-shoulder throw early in the second quarter when he was motioned out wide to the right and ran vertically against S Craig Steltz...Two plays later, cashed in for his second TD to put the Packers up 14-0...On that play, lined up in the right slot and thought it was a called run...Came off the ball attempting to block LB Lance Briggs, but looked back to see Rodgers scrambling to his side and disengaged from Briggs just in time to make a diving catch at the goal line, falling into the end zone...Final TD came early in the fourth quarter when he was again split out wide to the right, releasing inside of CB Tim Jennings on a fade to the end zone...Caught the ball behind Steltz, who was late getting over, to extend the Packers lead to 27-10...Five of his seven receptions in the game went for 10 yards or more, and the only two that did not were his 6 and 7-yard TDs...Now has 21 catches for 270 yards (12.9 avg.) and three TDs in his last three games against Chicago.

▶vs. Denver Broncos (10/2): Started the game and despite not having a gaudy statistical performance - three catches for 28 yards (9.3 avg.) - his presence was felt as the focus of Denver's defensive game plan from a coverage standpoint...Drew a double team that allowed WR Greg Jennings to go uncovered and untouched for a 17-yard TD just before halftime...On the play, lined up wide to the right opposite CB Cassius Vaughn, but attracted help in the form of S Brian Dawkins who charged too far over to the side-

line, allowing Jennings a free path to the end zone down the seam...Also showed his continued refinement of chip-blocking techniques, leveling DE Elvis Dumervil before going out on his route on a third-and-13 during the opening drive of the second half...On the play, Rodgers found WR James Jones for a gain of 18 yards on what was an eventual TD drive...Finley was awarded the 'Big Hit' honor for the week from the coaching staff for his effort on the play.

▶at Atlanta Falcons (10/9): Had an up-and-down day from a receiving stand point, but hung tough and finished tied for second on the team with four catches for 67 yards (16.8 avg.)...Three of his four catches went for first downs on third-down plays, two of them third-and-longs.

▶vs. St. Louis Rams (10/16): Started and finished with one catch for 20 yards, a reception he made on the offense's opening drive of the game...Also helped create the hole used by RB James Starks on his game-long 15-yard run on a fourth-and-1 early in the second quarter...Pushed S Quintin Mikell to the outside, creating a large hole through left tackle for Starks to convert the first down...Rodgers hit WR James Jones on the following play for a 35-yard TD.

▶at Minnesota Vikings (10/23): Held to just two catches for 13 yards, but scored his fourth TD in the third quarter, ultimately the difference in a 33-27 Green Bay win...On the TD, lined up tight to the formation along the line of scrimmage on the right side and ran an out route against LB E.J. Henderson, mirroring a scrambling Rodgers, who had rolled right to escape pressure...Used his speed and athletic ability to separate from Henderson just enough to make a diving catch of Rodgers' throw just in front of the end line in the back of the end zone for the TD...Is now one shy of tying his single-season career high for TDs and ranks tied for third among NFL TEs with four on the season.

### 10 Matt Flynn, QB, 4th Year, Louisiana State

**2011 Season:** A developing passer enjoying his fourth season as Aaron Rodgers' primary understudy, but appears primed to be a starter at the pro level...Has appeared in just one game in 2011 and his only pass attempt was bobbled and intercepted...Threw three TDs and posted a 100.2 passer rating in his first professional start in Week 15 of 2010 at New England in the absence of an injured Rodgers (concussion), and appears ready to do the same in 2011 if called upon.

►vs. New Orleans Saints (9/8) - at Chicago Bears (9/25): Active, but did not appear in the game.

▶vs. Denver Broncos (10/2): Saw his first game action of the season when he came on in relief of Rodgers late in the fourth quarter of a 49-23 victory... Was the victim of bad luck when his only pass attempt carromed off the fingertips of WR Randall Cobb and was intercepted by S Rahim Moore.

►at Atlanta Falcons (10/9) - at Minnesota Vikings (10/23): Active, but did not appear in the game.

### 49 Robert François, LB, 2nd Year, Boston College

**2011 Season:** Versatile reserve LB who has spent time at both inside and outside LB positions during his career in Green Bay...Figures in on the various special teams units where he has posted three tackles in five games in 2011.

►vs. New Orleans Saints (9/8): Opened the season on the active roster for the first time in his career and dressed...Saw action on special teams, but did not record any statistics.

►at Carolina Panthers (9/18): Played on special teams, recording his first tackle of the season in the third phase when he teamed with fellow LB Brad Jones to take down RB Mike Goodson at the Carolina 17-yard line in the fourth quarter.

▶at Chicago Bears (9/25): Active, but appeared only on special teams...Made the tackle on the team's first kickoff of the game in the first quarter... Fought off a block from TE Kyle Adams and dropped WR Devin Hester at Chicago's 22-yard line...Also had a decleat block on LS Patrick Mannelly on WR Randall Cobb's 17-yard punt return late in the first quarter, winning the team's "Big Hit" Award for the week.

▶vs. Denver Broncos (10/2): Posted one tackle in kickoff coverage when he brought down WR Quan Cosby at the Denver 22-yard line in the fourth quarter.

- ►at Atlanta Falcons (10/9): Appeared in the game on special teams but did not record any statistics.
- ▶vs. St. Louis Rams (10/16): Inactive.
- ▶at Minnesota Vikings (10/23): Inactive

## 61 Brett Goode, LS, 4th Year, Arkansas

**2011 Season:** Dependable specialist who has performed flawlessly in each of the team's 60 regular-season and playoff games since being signed on the eve of the 2008 season...Has served as the point man for each of K Mason Crosby's 14 successful FG attempts to start the 2011 season, in addition to the seven he made to close the 2010 regular season, which passed Chris Jacke for the most consecutive FGs made in team history (17, 1993)

- ►vs. New Orleans Saints (9/8): Opened his fourth consecutive regular season as the team's snapper...Snapped for all six PATs and four punts during the game.
- ▶at Carolina Panthers (9/18): Snapped for all of the placements and punts, including Crosby's three successful FGs (37, 19, 34 yards) during the game.
- ▶at Chicago Bears (9/25): Snapped for both of Crosby's successful FGs (from both 37 and 28 yards) and was also a helpful coverage player on punts where the unit downed three and forced a fair catch, limiting the Bears to just two returns.
- ▶vs. Denver Broncos (10/2): Was successful on the operation of all of Crosby's career-high seven PAT tries and on the lone punt attempt by P Tim Masthay.
- ▶at Atlanta Falcons (10/9): Delivered on each of Crosby's career-high tying four FGs, including his franchise-record-tying 56-yarder in the third quarter
- ▶vs. St. Louis Rams (10/16): Overcame what was a particularly windy day with gusts over 30 mph, snapping for all five punts, three extra points, and Crosby's franchise-record-tying 17th consecutive FG conversion, a 32-yard make that opened the game's scoring with 6:53 remaining in the first quarter.
- ▶at Minnesota Vikings (10/23): Centered both a FG and punt operation that had excellent performances inside the Metrodome...Delivered on Crosby's franchise-record 18th consecutive FG, a 39-yarder in the second quarter, and later on his 58-yard make late in the third quarter that now stands as the longest FG in team history...Also executed three snaps on each of Masthay's three punts, all of which landed inside the 20-yard line giving Masthay career-highs in both gross (59.3) and net (55.3) average (min. three attempts).

# 25 Ryan Grant, RB, 5th Year, Notre Dame

- **2011 Season:** Returned to the team after missing the final 15 games and postseason due to an injury (ankle) in 2010 and looks to have resumed his hard-charging form...Has started each of the six games in which he has appeared, carrying 48 times for 204 yards (4.3 avg.) and catching five passes for 25 yards (5.0 avg.), as one-half of an imposing running back tandem that also features second-year man James Starks.
- ▶vs. New Orleans Saints (9/8): Returned to the field for the first time in almost a year after suffering a season-ending ankle injury in the 2010 season opener at Philadelphia (Sept. 12)...Started the game and carried nine times for 40 yards (4.4 avg.) with a long run of 10 yards...Successfully picked up a blitz ing S Roman Harper on QB Aaron Rodgers' game-long 36-yard completion to WR Jordy Nelson on the offense's opening drive of the first quarter...The drive culminated with a 7-yard TD pass to WR Greg Jennings three plays later.
- ▶at Carolina Panthers (9/18): Carried six times for 25 yards (4.2 avg.) and also added three catches for 14 yards (4.7 avg.), helping to provide balance for what was ultimately a 419-yard offensive output on the afternoon...Combined with RB James Starks, the duo produced 15 carries for 110 yards (7.3 avg.) against the Carolina defense, the offense's first 100-plus yard net rushing output of the young season.
- ►at Chicago Bears (9/25): Led a productive rushing effort, carrying 17 times for a season-high 92 yards (5.4 avg.), his highest single-game yardage total since the end of the 2009 season when he posted 97 yards in a win

over Seattle (12/27/09)...Established the run right away against a formidable Chicago front seven when he charged through the line for a 13-yard gain on the game's opening play...Had five carries of more than 10 yards, three of them coming over a four-play stretch on the offense's second drive of the third quarter, including his game-long 14-yarder...The drive culminated with a 28-yard K Mason Crosby field goal that put Green Bay ahead 20-10.

- ▶vs. Denver Broncos (10/2): Inactive with a kidney injury suffered late in the game against Chicago a week prior.
- ▶at Atlanta Falcons (10/9): Started at RB, but carried just seven times for 18 yards (2.6 avg.) and had one reception for six yards...Lost a fumble on a carry on the offense's first possession when CB Brent Grimes hit him right on the ball...Play broke a career-long streak of 333 rushing attempts without losing a fumble, one that dated back to the 2008 season finale (vs. Detroit, 12/28/08)...Was helpful in protection throughout the game, including when he picked up a blitzing CB Kelvin Hayden on Rodgers' 70-yard TD to WR James Jones late in the third quarter that gave Green Bay its first lead at 15-14.
- ►vs. St. Louis Rams (10/16): Carried nine times for 25 yards (2.8 avg.) and made two catches for 27 yards (13.5 avg.), including a season-long 15-yarder on a second-quarter scoring drive.
- ▶at Minnesota Vikings (10/23): Totaled nine carries for 29 yards (3.2 avg.) as part of a rushing offense that eclipsed the 100-yard mark for the fifth time in the season's first seven games.

### 20 Alex Green, RB, Rookie, Hawaii

- **2011 Season:** A promising young weapon who continues to adapt to the rigors of the pro game, but has seen his role increase each week following an early-season Achilles injury...Had appeared in four games, seeing time on special teams and as the No. 3 RB on offense before suffering a seasonending knee injury at Minnesota in Week 7.
- ▶vs. New Orleans Saints (9/8): Saw action in his professional contest, mostly on special teams...Made a good block on WR Randall Cobb's NFL record-tying 108-yard KR-TD, walling off S Isa Abdul-Quddus just long enough to allow Cobb a lane to run through at the beginning of the return...Also caught the action at the tail end of the return and finished off DE Junior Galette, who was still trailing the play.
- ►at Carolina Panthers (9/18): Listed as a gameday inactive after suffering an Achilles injury in practice on Sept. 16.
- ▶at Chicago Bears (9/25): Inactive.
- ▶vs. Denver Broncos (10/2): Returned to the gameday lineup in the absence of the injured Ryan Grant (kidney), serving as the top backup at RB and seeing time on special teams during the game...Saw his first action from scrimmage as a pro late in the fourth quarter when the team began resting its starters...Carried three times for 11 yards (3.7 avg.), ripping off an 8-yard run through the left side on his first carry.
- ▶at Atlanta Falcons (10/9): Appeared in the game, mostly on special teams but also briefly on offense where he recorded his first reception as a pro, a 6-yard gain to convert a key third-and-2 late in the first half...Drive resulted in the then-trailing Packers' second FG of the game, tightening the score to 14-6 just before halftime of what was eventually a 25-14 victory.
- ▶vs. St. Louis Rams (10/16): Inactive.
- ▶at Minnesota Vikings (10/23): Appeared in the game, but suffered a significant knee injury while blocking on the Packers' first kickoff return in the first quarter and did not return...The following day, it was announced that he would miss the remainder of the season due to the injury.

### 95 Howard Green, NT/DE, 7th Year, Louisiana State

- **2011 Season:** Massive, well-traveled veteran continues to provide bulk and depth up front...Has appeared in each game, having recorded seven tackles (two solo) as a reserve DL, while also serving as an interior protector and rusher on the placement units.
- ▶vs. New Orleans Saints (9/8): Active, but played only sparingly as the Packers employed their nickel defense featuring only two down linemen for most of the game.
- ►at Carolina Panthers (9/18): Saw limited snaps for the second consecutive week with the defense in nickel for most of the game.

- ▶at Chicago Bears (9/25): Dressed but appeared only on placement rushes and protections as he did not see any time on defense.
- ▶vs. Denver Broncos (10/2): Appeared on 17 plays, making two tackles (one solo).
- ►at Atlanta Falcons (10/9): Saw action on seven defensive snaps, but did not record any statistics...Served as part of the protection unit on each of K Mason Crosby's career-high tying four FGs, including his then franchise record-tying 56-yarder in the third quarter.
- ▶vs. St. Louis Rams (10/16): Was particularly productive in limited action, being credited with a season-high four tackles (one solo) in 10 plays as part of a defense that did not give up a TD during the game...Occupied two blockers on LB A.J. Hawk's second-quarter sack when Hawk twisted around Green to drop QB Sam Bradford for a 9-yard loss.
- ▶at Minnesota Vikings (10/23): Appeared on a season-high 23 plays and recorded an assisted tackle...Was credited with a QB pressure when he came free from from a block by G Steve Hutchinson to pressure QB Christian Ponder into a throwaway on the Vikings' final drive of the fourth quarter that would ultimately end with a punt...Again served as part of the interior-protection unit for all four of Crosby's successful FG attempts, including his franchise-record 58-yarder in the third quarter.

### 50 A.J. Hawk, LB, 6th Year, Ohio State

- **2011 Season:** Defensive signal caller and consistent defender who has opened all seven games at the 'Buck' LB position and is third on the defense with 44 tackles (30 solo), three passes defensed and 1½ sacks.
- ▶vs. New Orleans Saints (9/8): Started at BLB and recorded five tackles (four solo) in the season opener...Also was featured on a variety of blitzes and was credited with a half-sack and three pressures...Half-sack came on a third-and-4 on New Orleans' first drive of the fourth quarter...Initially attempted to penetrate the line through its right side but with too much traffic, twisted around past LG Carl Nicks and teamed with CB/S Jarrett Bush to drop QB Drew Brees for a 10-yard loss, forcing a punt.
- ▶at Carolina Panthers (9/18): Started at BLB and was credited with three tackles (one solo) and a pass defensed...Broke up a QB Cam Newton pass intended for WR Legedu Naanee over the middle inside the Green Bay 5-yard line late in the fourth guarter.
- ►at Chicago Bears (9/25): Posted three tackles (all solo), contributing to a stingy run defense that yielded just 13 yards on 12 attempts (1.1 avg.), tied for the fourth-lowest total in team history...Made a third-down stop on RB Matt Forté after a 9-yard completion late in the third quarter...Initially dropped into a deep zone coverage, but changed directions to come up and tackle the elusive RB short of a first down to force a punt...The offense would score on the ensuing drive to extend the lead to 27-10.
- ▶vs. Denver Broncos (10/2): Made seven tackles (five solo) and deflected a pass that resulted in an INT for S Charlie Peprah in the fourth quarter...On the play, was in coverage of WR Eric Decker and delivered a hit just as the WR tried to haul in the pass, jarring it loose...The ball carromed up into the air and was secured by Peprah, allowing Green Bay to run out the remaining 1:54 on the clock...Also crossed with fellow ILB Desmond Bishop on a cross blitz in the third quarter, occupying blockers to free Bishop for an 8-yard sack.
- ▶at Atlanta Falcons (10/9): Matched his previous week total with seven tackles (five solo), also recording a QB hit and a pass defensed as part of a defense that did not allow a single point beyond the 12:29 mark of the second quarter...Also helped limit RB Michael Turner to just 56 rushing yards on 16 carries (3.5 avg.), including just 20 on six tries in the second half.
- ▶vs. St. Louis Rams (10/16): Had one of his most active, productive games of recent memory, recording a season-high 13 tackles (seven solo, one for loss) and his first full sack of the season, keying a defense that did not give up a TD for the first time in 2011...Made impactful plays on back-to-back snaps early in the second quarter...On the first, a first-down play at the Green Bay 42-yard line, dropped in coverage and tackled WR Brandon Gibson for no gain at the line of scrimmage after he'd slipped free of CB Tramon Williams' grasp...On the following play, used a delayed rush to the inside, twisting around DT Howard Green, who was engaged with two blockers...Found a huge gap in the middle of the protection and buried QB Sam Bradford for a 9-yard loss to force a third-and-long and an eventual

- punt...Also had another pressure just before halftime when he twisted with DE Jarius Wynn, shooting past LG Jacob Bell and into the pocket where Bradford was forced to throw the ball away.
- ▶at Minnesota Vikings (10/23): Finished with six tackles (five solo) and a QB hit...Forced QB Christian Ponder into a wide throw on a third-and-12 late in the second quarter when he brought pressure by blitzing up the middle and slamming into RB Adrian Peterson in the backfield, nearly hitting Ponder and forcing the him to get rid of the ball.

### 31 Davon House, CB, Rookie, New Mexico State

- **2011 Season:** Rookie fourth-round draft pick who missed parts of training camp and the regular season with injuries...Dressed for the first time in Week 4 vs. Denver (Oct. 2), and made his professional debut at Minnesota (Oct. 23).
- ►vs. New Orleans Saints (9/8): Inactive...Was held out during the practice week due to an ankle injury suffered in the preseason finale vs. Kansas City (Sept. 1).
- ▶at Carolina Panthers (9/18): Inactive.
- ▶at Chicago Bears (9/25): Inactive.
- ▶vs. Denver Broncos (10/2): Active for the first time in his young career, but did not appear in the game.
- ▶at Atlanta Falcons (10/9): Inactive.
- ▶vs. St. Louis Rams (10/16): Inactive.
- ▶at Minnesota Vikings (10/23): Saw the first regular-season playing time of his young career, appearing on special teams, but did not record any statistics...Was active due to the absence of Sam Shields (concussion), who missed the entire week of practice and was inactive for the game.

# 85 Greg Jennings, WR, 6th Year, Western Michigan

- **2011 Season:** Standout WR who has picked up where he left off with a similar output and productivity that he showed in the second half of 2010 and throughout the team's extended postseason run...Has started each of the first seven games and has registered a team-leading 42 catches for 677 yards (16.1 avg.) and five TDs...Yardage total ranks fourth in the NFC and sixth in the NFL, and he ranks fifth in the conference and seventh in the league in receptions...Has seven catches of 25 or more yards through seven games.
- ▶vs. New Orleans Saints (9/8): Opened the 2011 season with a bang, posting a team-leading seven catches and 89 yards, also adding a TD...Made his 41st career TD catch, a seven-yard score, to cap the offense's opening drive of the game in the first quarter...TD came when he was split out left in single coverage against CB Patrick Robinson, releasing to the outside at the snap and catching a perfect back-shoulder throw from QB Aaron Rodgers...Executed a similiar, albeit longer play later in the third quarter against CB Jabari Greer...Ran vertically after being split to the right side of the formation and looked back to haul in the 22-yard pass as he fell to the ground away from the defender...Made the catch despite being interfered with on the play, a penalty that was declined.
- ▶at Carolina Panthers (9/18): Finished the game with two catches for 55 yards, the second of which was a 49-yard TD reception on the fifth play of the second half...On the play, gained an inside release on CB Chris Gamble and was passed off to the responsibility of S Jordan Pugh...Ran vertically with Pugh outside the hashes, losing the safety when he faked to outside and cut inward toward the post...Hauled in the pass inside the 5-yard line and trotted into the end zone for the 42nd time in his career...Has now been on the receiving end of 27 TDs from Rodgers, and their next connection will move the duo into 10th place all time among the most productive TD combinations in team history...Helped produced the game's longest rush later in the third quarter when his collision with S Sherrod Martin pushed the safety just beyond RB James Starks' running lane, allowing him to break into the secondary for a 40-yard gain...Also made a jarring block to help fellow WR Jordy Nelson finish his 84-yard TD that sealed the game for the Packers in the closing minutes of the fourth quarter...Came from the opposite side of the field to get a perfect angle on CB Captain Munnerlyn, who was pursuing Nelson...Leveled Munnerlyn from the side, allowing Nelson to go the final 25 yards and put the Packers ahead 30-16 with 2:26 remaining.

▶at Chicago Bears (9/25): Set a new career high with nine catches for 119 yards (13.2 avg.), consistently finding holes in the Bears' noted Cover-2 zone coverages...Stormed out of the gate with catches of 12, 19, 11 and 19 yards on the opening series of the game, accounting for 61 yards on an 80-yard scoring drive that culminated with a 6-yard TD from Rodgers to TE Jermichael Finley...Had six of his catches in the first quarter alone, the most by a Packer since WR Sterling Sharpe recorded the same number vs. Denver on 10/10/93...His game-long 25-yard catch came on a crossing route he ran from the left slot against CB D.J. Moore early in the fourth quarter...The game marked the 20th 100-yard performance of his career, tying WR Antonio Freeman for No. 5 all-time in franchise history, and the 119-yard output moved him past WR Carroll Dale (5,422) and into ninth place all-time on the team's career receiving yardage list.

▶vs. Denver Broncos (10/2): Started and recorded his 21st career 100-yard receiving game, collecting seven catches for 103 yards (14.7 avg.) and a TD...Kicked off the festivities on the offense's first drive of the game in the first quarter when he ran vertically from the left slot past CB Jonathan Wilhite and S Rahim Moore, hauling in a 43-yard pass from Rodgers to the Denver 21-yard line...Catch marked his league-leading 29th of more than 40 yards since 2007, and he joined Nelson and WR Randall Cobb as the first trio of Packers to eclipse the 75-yard mark in the same game since Nov. 4, 2007...Scored a 17-yard TD with 24 seconds remaining before halftime, when he took advantage of a blown coverage and trotted into the end zone untouched, putting Green Bay ahead 28-17 at the intermission... Joined Donald Driver, James Jones and Nelson as the first WR quartet in team history to all score TDs in the same game, also becoming the first group to accomplish the feat in the NFL since the 1991 season.

▶at Atlanta Falcons (10/9): Finished with four catches for 82 yards (20.5 avg.) and a TD, scoring on a 29-yard catch-and-run at the start of the fourth quarter to put Green Bay ahead 22-14, a lead it would never relinquish...On the TD, beat a jam near the line of scrimmage by CB Brent Grimes, breaking toward the middle of the field underneath what was a two-deep safety zone by the Falcons...Caught the ball from Rodgers at the 17-yard line, cutting across the field to evade S Thomas DeCoud and then racing up the opposite sideline past CB Dunta Robinson and S James Sanders before diving into the end zone from the 3-yard line...Marked the 29th time he and Rodgers have connected for a TD, tying them with Brett Favre/Bubba Franks and Arnie Herber/Don Hutson for the eighth-highest total in team history...With his final catch, the 351st of his career, surpassed RB Ahman Green for sole possession of seventh place all-time in team history for career receptions.

▶vs. St. Louis Rams (10/16): Led the offense with six catches for 82 yards (13.7 avg.), with a long of 24...Was held out of the end zone for just the second time in the season's first six games, but made his presence felt with three catches resulting in first downs during the game.

▶at Minnesota Vikings (10/23): Led the way once again with a team-high seven catches for 147 yards (21.0 avg.) and a TD...Yardage total was the third-highest single game output of his career and he has now posted 20 catches for 373 yards and five TDs in his last three games against Minnesota...Scored a 79-yard TD on the second play of the second half, when he got behind CB Asher Allen on a go-route down the right sideline...S Husain Abdullah bit hard on a Rodgers pump-fake, leaving Jennings deep down the field by himself, 15 yards beyond the nearest defender...Trotted the remaining 40 yards for the TD, the fifth longest of his career...Play also made him and Rodgers the seventh most productive TD tandem in team history, despite it being just their fourth season together as starters...Suffered a bruised hand during the game but did not miss any action.

### Streaks & Milestones

- In 2010, became the fifth player in team history to post three straight 1,000-yard receiving seasons, joining WRs James Lofton, Sterling Sharpe, Antonio Freeman, and Donald Driver...His total of 1,265 in 2010 was the 12th highest in club history...Is now also tied for fourth in franchise annals with 22 100-yard receiving games.
- Has 5,752 yards on 357 receptions (16.1 avg.) in his career...Ranks 8th in team record books in yardage and is seventh in catches.
- Of his 45 career TD catches, 18 have been at least 40 yards in length.

## 43 M.D. Jennings, S, Rookie, Arkansas State

**2011 Season:** Non-drafted free agent player who made the club out of training camp as the team's No. 4 safety...Has been a regular on the gameday roster following the season-ending neck injury to veteran S Nick Collins, having participated exclusively on special teams in Weeks 2-7.

▶vs. New Orleans Saints (9/8): Inactive.

►at Carolina Panthers (9/18): Made his NFL debut, appearing only on special teams, but did not record any statistics.

▶at Chicago Bears (9/25): Saw action on special teams, nearly blocking a third-quarter punt when he came through clean between C and LG and dove in front of P Adam Podlesh, narrowly missing contact with the ball.

▶vs. Denver Broncos (10/2): Appeared in the game on special teams, but did not record any statistics.

►at Atlanta Falcons (10/9): Appeared in the game on special teams, but did not record any statistics.

►vs. St. Louis Rams (10/16): Appeared in the game on special teams, and was credited with his first career special teams tackle when he helped LB D.J. Smith bring down RB Quinn Porter inside the Rams' 20-yard line on a second-quarter kickoff return.

►at Minnesota Vikings (10/23): Saw action on special teams, but was not credited with any tackles.

#### 59 Brad Jones, LB, 3rd Year, Colorado

**2011 Season:** Reserve OLB and productive special teams player, has appeared in six games and is second on the team with five special teams tackles.

▶vs. New Orleans Saints (9/8): Appeared in the game, but was limited to special teams duty and did not record any statistics.

▶at Carolina Panthers (9/18): Saw 11 plays on defense, recording two assisted tackles...One of his tackles came early in the second quarter when he stacked TE Jeremy Shockey on a run to his side and joined LB Desmond Bishop in stopping RB DeAngelo Williams after a 1-yard gain...Also posted a team-high three special teams tackles for the third time in his career (also at St. Louis 9/27/09, and vs. Detroit 10/18/09)...Made two tackles on the kickoff team and one in punt coverage, including when he teamed with TE Ryan Taylor to drop WR Armanti Edwards after a 7-yard punt return in the first quarter...Also combined with fellow LB Robert Francois to stop RB Mike Goodson at the Carolina 17-yard line on a fourth quarter kickoff.

▶at Chicago Bears (9/25): Saw action on special teams and was credited for a tackle in punt coverage when he stopped WR Devin Hester following a 21-yard return in the first quarter...In coverage on both punts and kickoffs, helped limit Bears' explosive returners to just two punt returns netting 30 yards (15.0 avg.) and three kickoff returns for 64 yards (21.3 avg.).

▶vs. Denver Broncos (10/2): Inactive after missing the week of practice with a hamstring injury suffered at Chicago a week prior.

▶at Atlanta Falcons (10/9): Appeared in the game on special teams, but did not record any statistics.

▶vs. St. Louis Rams (10/16): Played on special teams, and maintained his tie for the team lead, by adding his fifth coverage tackle of the season on a second-quarter kickoff.

▶at Minnesota Vikings (10/23): Saw eight plays on defense but figured more prominently on special teams, where he contributed to coverage units that helped Green Bay win the field position battle by 122 yards and limited the Vikings to an average starting position at their own 20-yard line on 11 possessions.

## 89 James Jones, WR, 5th Year, San Jose State

**2011 Season:** Another of the talented, maturing weapons in Green Bay's offensive stable, he adds depth and big-play ability to a dynamic receiving corps...Has appeared in all seven games and ranks fourth on the team with 19 catches for 326 yards (17.2 avg.) and three TDs, having seen his breakout 2011 performance come in Week 5 at Atlanta, where he led the team with five catches for 140 yards (28.0 avg.) and a TD.

►vs. New Orleans Saints (9/8): Played in the game, but recorded just one catch for 1 yard.

▶at Carolina Panthers (9/18): Saw action on offense, making a 15-yard catch-

and-run on the offense's opening drive of the game, his lone reception.

▶at Chicago Bears (9/25): Had a season-best four catches for 24 yards (6.0 avg.), with a long catch of 13...Made a good block on CB Tim Jennings after lining up wide to the right and seeing QB Aaron Rodgers connect with WR Randall Cobb at the snap of the ball near the line of scrimmage...Block gave Cobb a lane as he picked up 13 yards on the play.

▶vs. Denver Broncos (10/2): Made his most significant receiving contributions of the season with three catches for 48 yards (16.0 avg.) and his first TD of 2011, a 16-yard strike from Rodgers late in the third quarter...On the play, released to the outside against CB André Goodman but curved the route back in toward the post, catching the ball from Rodgers just shy of the end line in the back of the end zone...Joined Driver, Jennings and Jordy Nelson as the first WR quartet in team history to each score a TD in the same game, and became the first group to do it for any team in the NFL since the 1991 season (Houston Oilers).

▶at Atlanta Falcons (10/9): Led the team in receiving with a career-high 140 yards on five catches (28.0 avg.), including a 70-yard TD, his fourth TD of more than 65 yards in his career...On the play, released from the right slot and found himself matched in one-on-one coverage against S Thomas DeCoud deep in the secondary...Turned DeCoud around with a move to the inside, catching the ball from Rodgers inside the Atlanta 45-yard line and going the rest of the way for the TD to give Green Bay its first lead, 15-14...Yardage output bested his previous career high of 132 yards at Jacksonville, Dec. 14, 2008.

▶vs. St. Louis Rams (10/16): Finished with just one catch, but made it count as the reception went for a 35-yard TD in the second quarter...On the play, lined up to the right against CB Justin King and dragged a backside post across the hashes in-step with a bootlegging Rodgers, who had rolled to his left...Separated from King near the end zone and hauled in a perfect ball from Rodgers beyond the goal line, the offense's first TD of the game and first of three consecutive TD drives of the quarter...Play marked the third consecutive game in which he has caught a TD pass, the first and longest such streak of his career.

▶at Minnesota Vikings (10/23): Placed second on the team with four catches for 63 yards (15.8 avg.)...His longest catch came on a TD drive in the third quarter when he was split out to the right and ran a deep in, in front of S Husain Abdullah...Caught the ball and spun away from Abdullah a tthe 19, getting all the way to the Vikings 6-yard line on what was a 27-yard pickup...The offense would score a TD two plays later to extend the lead to 27-17...Also drew a pass-interference call against CB Asher Allen on a drive in the second quarter that resulted in a 39-yard FG by K Mason Crosby.

### 30 John Kuhn, FB, 6th Year, Shippensburg

**2011 Season:** Steady veteran utility player who continues to produce both as a blocker, ball carrier and receiver on offense, and also as a core player on special teams...Has appeared in all seven games, with three starts at FB, having carried seven times for 11 yards (1.6 avg.) and two rushing TDs and adding seven catches for 34 yards (4.9 avg.) in addition to a receiving TD...Is the only player on the team to have recorded both a rushing and receiving TD so far this season and the first Packer to have both a rushing and receiving TD in four straight seasons since RB Ahman Green did so from 2001-04.

▶vs. New Orleans Saints (9/8): Short-yardage hammer carried twice for five yards in the season opener, scoring the team's final points on a 1-yard TD with 11:50 remaining in the fourth quarter...Took the handoff from QB Aaron Rodgers and charged forward between C and RG, going untouched into the end zone for his seventh career rushing TD...Also added two receptions for seven yards...On special teams, made one of the plays of the game when he helped keep WR Randall Cobb from hitting the ground after spinning out of a hit on a third quarter kick return...Held Cobb up and redirected his balance, allowing him to advance the ball another 70-plus yards for a TD, tying the NFL record with a 108-yard KR-TD.

▶at Carolina Panthers (9/18): Started at FB and made his typically impactful, if not always publicized contributions on both offense and special teams... Continued to be a productive weapon near the goal line, again scoring on a 1-yard run up the middle for the team's first points in the second quar-

ter...Also had a pair of good blocks on explosive plays...The first came on RB James Starks' 40-yard jaunt in the third quarter...Out of a three-man backfield with TE Tom Crabtree also serving as a FB, led the way through the right side of the line, covering up LB Thomas Davis and allowing Starks to make his way into the secondary untouched...On Rodgers' 84-yard TD pass to WR Jordy Nelson late in the fourth quarter, stayed in to block on a play-action fake to Starks and teamed with the RB to pick up a blitzing S Charles Godfrey...The score put Green Bay ahead 30-16 with 2:26 remaining...Also added one reception for seven yards.

▶at Chicago Bears (9/25): Had one catch for 7 yards and was an integral part of the blocking unit that cleared the way for RB Ryan Grant's 92-yard day...Consistently made it to the linebacker level to joust with standout LBs Lance Briggs and Brian Urlacher...Made a good block on Urlacher on an 11-yard run by Grant early in the third quarter...Was also credited with a tackle in punt coverage when he helped bring down the explosive WR Devin Hester, who the unit limited to just one return during the game. ▶vs. Denver Broncos (10/2): Had one carry for 3 yards and one reception for 5 yards, also contributing as a blocker on key plays through the game... Stayed in as part of an eight-man protection on Rodgers' 50-yard TD strike to Nelson, and teamed with TE Tom Crabtree to wall off DE Robert Ayers to give Rodgers time to throw downfield...Lone carry came on a third-and-1 that he successfully converted in the third quarter, leading to a Rodgers 8-yard TD run two plays later...Also had an excellent lead block on standout LB D.J. Williams on Starks' game-long 22-yard run in the fourth quarter.

▶at Atlanta Falcons (10/9): Made one catch for 6 yards, but did not carry the ball...Stayed in to protect against a 5-man pressure on a first-and-10 late in the third quarter, picking up a blitzing LB Curtis Lofton, allowing Rodgers to find WR James Jones for a 70-yard TD that put the Packers ahead 15-14, their first lead of the game...Also picked up LB Stephen Nicholas following a play-action fake on Rodgers' 29-yard TD hookup with WR Greg Jennings.

▶vs. St. Louis Rams (10/16): Carried the ball twice in short-yardage situations, gaining just a yard on the two combined rushes...As usual, was dependable as a blocker and early in the in the second quarter, spun and flattened LB James Laurinaitis in the hole between LG and LT, freeing Starks for his game-long 15-yard carry...Rodgers found WR James Jones for a 35-yard TD on the following play, the Packers' first TD of the game.

▶at Minnesota Vikings (10/23): Finished with one carry for 1 yard and had his lone catch go for a 2-yard TD to kick off Green Bay's scoring in what was a 33-27 win...On the play, lined up at FB and released through the middle of the line of scrimmage on a quick out to the left...Found a hole in a zone between LB Erin Henderson and S Husain Abdullah and caught a bullet from Rodgers just inside the goal line, his first receiving TD of the season and the seventh of his career...Also had a key block on RB Ryan D'Imperio to free WR Randall Cobb further up the sideline on his season-long 42-yard punt return that set up a TD early in the third guarter.

#### 70 T.J. Lang, G. 3rd Year, Eastern Michigan

**2011 Season:** First-year starter at LG regarded as a physical player with good athleticism and the nastiness required to play on the interior at the pro level...Has held his own in his first seven games, blocking for the league's No. 1-ranked scoring offense (32.9 ppg.), No. 4 yardage offense (423.3 ypg.) and No. 1-rated passer (125.7).

▶vs. New Orleans Saints (9/8): Made his first career start at LG, also his first start at any position since late in the 2009 season when he filled in at LT... Had a solid performance up front, helping the unit generate 399 yards of total offense and score 35 of the team's 42 points, the second most in a season opener in franchise history...Made one of his better plays in protection when he picked up a blitzing LB Jonathan Casillas to allow QB Aaron Rodgers time to hit WR Randall Cobb for a 32-yard catch-and-run TD later in the first quarter...Also executed a good block on RB James Starks' 17-yard TD run in the second quarter, quickly making his way out to the second level to account for LB Jonathan Vilma, allowing Starks additional time to break tackles and score.

▶at Carolina Panthers (9/18): Fared well on the interior for the second consecutive week, helping protect for another 300-yard passing day by

Rodgers and a 5.9-yard average per carry in the running game...Made a sound block on NT Sione Fua on Starks' game-long 40-yard carry in the third quarter...C Scott Wells passed Fua off and he successfully spun him away from the play, allowing Starks to come through the line untouched.

- ▶at Chicago Bears (9/25): Helped clear the way for a 392-yard output, producing a balance between both run and pass against the formidable Chicago defense...Line allowed just two sacks of Rodgers in 40 dropbacks and also created consistent running lanes for RB Ryan Grant to rush for 92 yards on 17 carries (5.4 avg.)...Made an excellent block at the second level on LB Lance Briggs on Grant's game-long 14-yard run early in the third quarter...Also had an impressive blitz pick-up on Rodgers' 24-yard completion to TE Jermichael Finley early in the second quarter...At the snap, helped C Scott Wells with DT Anthony Adams, but turned to pick up a blitzing LB Brian Urlacher, allowing Rodgers just enough time to release the ball.
- ▶vs. Denver Broncos (10/2): Part of a protection unit that allowed for 507 yards of total offense and six TD drives en route to a 49-23 victory over Denver...Line yielded just two sacks (none of which were charged to him) and also blocked for a healthy 4.0-yard average per carry in the run game... Had a pair of blocks on Starks' game-long 22-yard run early in the fourth quarter, starting in combination with Clifton against DT Kevin Vickerson and extending to the LB level to block LB Von Miller, freeing Starks into the secondary.
- ▶at Atlanta Falcons (10/9): Helped maintain continuity for an OL that played most of the game with young backups at each of the tackle positions due to injuries to starters Bryan Bulaga and Clifton...Admirable performance allowed Rodgers to complete 26-of-39 for 396 yards and two TDs in a come-from-behind 25-14 road win over the Falcons...Had a nice play in protection when he teamed with Wells to block DT Peria Jerry on Rodgers' 70-yard TD pass to WR James Jones...Also contributed to another scoring play when he walled off DT Jonathan Babineaux on Rodgers' 29-yard TD pass to WR Greg Jennings on the first play of the fourth quarter.
- ▶vs. St. Louis Rams (10/16): Had yet another sound day in protection, allowing Rodgers to throw for 300 yards and three TDs while only being sacked once on the afternoon...Blocked out on DE James Hall, allowing LT Marshall Newhouse to pick up a blitzing LB Chris Chamberlain on Rodgers' career-long 93-yard TD to WR Jordy Nelson in the second quarter...Play marked the fourth longest completion in team history.
- ▶at Minnesota Vikings (10/23): Had one of his better games against a talented Vikings front, allowing Rodgers time to eclipse the 300-yard passing plateau for the sixth time in seven games while also recording the second-highest passer rating of his career (146.5)...Part of an offensive line that helped burn the final 2:30 off the game clock in the fourth quarter with a "four-minute" situational drive that saw Starks gain 55 yards on six carries...Sealed the backside with a block on LB Erin Henderson on Starks' 15-yard burst on the first play of the drive, one that also featured runs of 20 and 13 yards before the Packers kneeled on the ball...Also served on the protection unit for all four of K Mason Crosby's FG attempts, including his franchise record 58-yarder in the third quarter.

#### 57 Jamari Lattimore, LB, Rookie, Middle Tennessee State

- **2011 Season:** An upside prospect and one of three non-drafted free agents to make the club out of training camp...Put together an impressive preseason after making the conversion from collegiate DE to OLB... Has appeared in five games, almost exclusively on special teams, having recorded three tackles on the various coverage units.
- ▶vs. New Orleans Saints (9/8): The first non-drafted rookie to see game action for the Packers in 2011, made his NFL debut on special teams in the season opener...Made an excellent block on WR Randall Cobb's NFL record-tying 108-yard KR-TD, when he flattened LB Will Herring at the beginning of the return...Also appeared on the coverage units but did not record any statistics.
- ►at Carolina Panthers (9/18): Appeared on special teams, notching his first career tackle on the game's opening kickoff, when he weaved his way through traffic and off of a block to drop RB Mike Goodson at the Carolina 15-yard line.
- ▶at Chicago Bears (9/25): Made two tackles in kickoff coverage and was

awarded a special teams game ball as he helped limit the Bears returners to a 21.3-yard average on three returns...Fought his way through a double team on the team's first kickoff of the first quarter, forcing his way into the return path of WR Devin Hester who tried to hurdle him and was tackled by LB Robert Francois...Following the Packers final TD early in the fourth quarter, covered the ensuing kickoff and came through clean to drop WR Johnny Knox at the Chicago 17-yard line after only a 13-yard return...Also saw his first scrimmage action of the season on the final three plays of the game when LB Clay Matthews was removed (coach's decision).

- ▶vs. Denver Broncos (10/2): Inactive (shoulder).
- ►at Atlanta Falcons (10/9): Returned to action, appearing exclusively on special teams, but did not record any statistics as the Falcons were limited to just two returns (one punt, one KO) during the game.
- ►vs. St. Louis Rams (10/16): Appeared in the game on special teams but did not record any statistics.
- ▶at Minnesota Vikings (10/23): Aggravated the shoulder injury against St. Louis and missed the game, listed as a gameday inactive.

#### 22 Pat Lee, CB, 4th Year, Auburn

**2011 Season:** Maturing defender who provides depth in the secondary and is a regular on special teams...Has played in all seven games, primarily on special teams, where he has recorded four tackles on the coverage units.

- ▶vs. New Orleans Saints (9/8): Saw most of his playing time on special teams, but was also used on 12 defensive snaps late in the game following an injury to CB Tramon Williams (shoulder)
- ►at Carolina Panthers (9/18): Played exclusively on special teams and did not record any statistics.
- ►at Chicago Bears (9/25): As a gunner in punt coverage, played a critical role in allowing just two returns during the game as the unit downed three kicks and forced a fair catch...Downed a 45-yard, third-quarter punt by P Tim Masthay at the Chicago 2-yard line late in the third quarter.
- ▶vs. Denver Broncos (10/2): Appeared in the game on special teams, making two tackles in kickoff coverage, and also playing an integral role on a successful surprise onside kick attempt late in the first quarter...On the play, charged forward from the right side of the kickoff formation, effectively blocking S Quinton Carter and knocking him far enough backwards that WR Jordy Nelson was able to secure the ball and retain possession for Green Bay...The offense went 53 yards in seven plays for a TD to extend the lead to 21-3.
- ▶at Atlanta Falcons (10/9): Appeared in the game, strictly on special teams and shared a tackle on Atlanta's lone punt return.
- ▶vs. St. Louis Rams (10/16): Appeared in the game on special teams but did not record any statistics.
- ▶at Minnesota Vikings (10/23): Made his fourth coverage tackle of the season as a gunner on the punt team late in the first quarter...Beat CB Asher Allen down the field, allowed CB Marcus Sherels to field the ball cleanly, but closed instantly to wrap the returner up at the Minnesota 10-yard line... The Vikings were also flagged for an illegal block on the play, backing their drive origin up to their own 5-yard line...Also down Masthay's 64-yard punt at the Minnesota 2-yard line later in the fourth quarter after CB/S Jarrett Bush swatted the ball backwards to keep it from going into the end zone... The negative field position had a direct effect on Minnesota's drive, one that ultimately ended with a punt that allowed Green Bay to run out the remaining clock.

# 8 Tim Masthay, P, 2nd Year, Kentucky

- **2011 Season:** Second-year specialist who continues to find his groove early in 2011 after a strong stretch run in 2010...Has had more limited opportunities in the 2011 season's earlygoing given the success of the NFL's top scoring offense, but has punted 24 times for 1,049 yards, a 43.7-yard gross average (33.5-yard net), dropping seven inside the 20.
- ▶vs. New Orleans Saints (9/8): Punted four times for 170 yards and a 42.5-yard average, but saw his net numbers decimated by a 72-yard TD return by RB Darren Sproles...With 1:16 remaining in the fourth quarter, had a near-perfect end-over-end kick caught by CB/S Jarrett Bush at the NO 1-yard line, but Bush's foot was touching the goal line and the play was

ruled a touchback.

- ▶at Carolina Panthers (9/18): Punted three times for 116 yards (38.7 avg., 35.0 net), with a long of 47...Pinned the Panthers at their own 13-yard line on a second quarter punt that was fair caught by WR Armanti Edwards... Kick was his first to be downed inside the 20-yard line on the young season and the ensuing drive resulted in an INT by CB Charles Woodson.
- ▶at Chicago Bears (9/25): Had a productive day, limiting Chicago to just two returns, while having three punts downed and forcing a fair catch...Used mostly Aussie-style kicks, emphasizing hang time to allow the coverage unit time to get down the field to contain the explosive Devin Hester... In total, punted six times for 229 yards (38.2 avg.) and a net average of 33.2...His lone inside-the-20 kick came in the third quarter when CB Pat Lee downed a 45-yarder at the Chicago 2-yard line.
- ▶vs. Denver Broncos (10/2): Due to the offensive profiency that resulted in six TD drives, was limited to a regular-season career-low one punt for 49 yards.
- ▶at Atlanta Falcons (10/9): Punted twice, only one of which was returned by explosive Pro Bowl return man Eric Weems, who gained just 3 yards on his lone attempt...Other kick was fair caught by Weems at the Atlanta 16-yard line, beginning a drive that ultimately resulted in an INT for Green Bay...Also served flawlessly as the holder for K Mason Crosby's careerhigh tying four FGs, including his franchise record-tying 56-yarder in the third quarter.
- ▶vs. St. Louis Rams (10/16): Punted five times for 222 yards (44.4 avg.), including a career-long 67-yarder in the fourth quarter that was the longest by a Green Bay player since Jon Ryan's 72-yarder vs. Detroit on Dec. 30, 2007...First punt was downed inside the St. Louis 20-yard line for a fair catch in the first quarter...Also recorded his first special teams tackle of the season when he took down WR Austin Pettis after a 39-yard return early in the fourth quarter.
- ▶at Minnesota Vikings (10/23): Set career highs in both gross (59.3) and net (55.3) averages (min. three attempts), landing a season-high three punts inside the 20-yard line, helping to limit Minnesota to an average starting position at their own 20 on 11 possessions...Net average was the highest by a Packer with three or more attempts since the NFL began tracking net punting average in 1976...Was also the highest gross average by a Green Bay punter with three or more attempts since Don Chandler's 59.7 mark on Oct. 10, 1965...Longest kick of the game was his 65-yarder early in the fourth quarter...Most critical of his kicks was a 64-yarder that came late in the fourth quarter when the Packers punted from their own 34-yard line holding a narrow 33-27 advantage...Masthay had to rush to get the ball off as it was nearly blocked by DE Everson Griffen...Boomed the ball deep in Vikings territory and benefited from a roll that took it all the way to the Minnesota 2-yard line where they were forced to start a drive that ultimately ended in a punt and was the last time they possessed the ball.

### 52 Clay Matthews, LB, 3rd Year, Southern California

- **2011 Season:** Dynamic All-Pro defender who has continued to punish opposing offenses in 2011, both as a pass rusher and against the run, where he has made a noticeable impact as part of the league's No. 5-ranked rushing defense...Despite being limited in practice since Week 3, has started all seven games at LOLB and has 32 tackles (22 solo), three sacks and five passes defensed.
- ▶vs. New Orleans Saints (9/8): Started at his familiar LOLB post, recording five tackles (three solo, one for loss), and was a integral part of a short-yardage defensive stand to help preserve a victory in the season opener for the second consecutive year...Was also credited with five QB hits and a pressure by the coaching staff...Tackle for loss came on an impressive play when he beat what was a designed double team...Got a strong initial punch on RT Zach Strief, freeing himself up to bounce TE David Thomas backwards and then met RB Mark Ingram in the backfield for a 2-yard loss...Forced a turnover on downs late in the third quarter when he made a move to beat Strief, penetrating the backfield and teaming with DE Jarius Wynn to pressure QB Drew Brees into throwing the ball away on fourth down...On the game's final play, got clear of T Charles Brown and fought off a block from Thomas to lay the initial hit on Ingram at the goal line...Got help from S Morgan Burnett, stopping Ingram's progress as time expired

and preserving the win.

- ▶at Carolina Panthers (9/18): Finished the game with seven tackles (four solo, one for loss), a sack and a pass defensed, again making one of the game's more impactful plays when he forced a turnover on downs with a critical tackle in the fourth quarter...Fourth-down stop came with Carolina threatening for the game-tying score inside the Green Bay 10-yard line... On fourth-and-4, spun his way toward the back of the pocket, forcing QB Cam Newton to step forward...Disengaged from a block by RT Byron Bell as Newton stepped up to run, chasing the QB down and tackling him after a 3-yard gain, short of the first down...The Packers assumed possession and on the second play of the ensuing drive, QB Aaron Rodgers hit WR Jordy Nelson for an 84-vard TD to extend the lead to 30-16... Was credited with a zero-yard sack when in the fourth quarter, he played a containment technique designed to keep the elusive Newton in the pocket...Chased the QB to the sideline where he was run out of bounds for no gain...Saw his pass defensed come in the third quarter when he jumped up at the line of scrimmage to knock down a Newton pass intended for TE Jeremy Shockey... The next play, a third-and-long, Newton was intercepted by S Morgan Burnett...Part of a stingy red-zone defense that yielded just two TDs in six trips, stuffed a stretch run to his side early in the first quarter...On the play, fought off a block from Shockey and dropped RB DeAngelo Williams for a loss of two yards at the Green Bay 15, forcing a FG two plays later... Was not awarded the sack but was the first to pressure Newton when he came free on a third-down rush in the second quarter...The QB spun away from him, but slipped and was touched down by LB Desmond Bishop for a loss of 13 yards that forced a punt.
- ▶at Chicago Bears (9/25): Despite not recording a sack, was a menace against the run from the opening whistle and was one of the most active members of a front seven that limited Chicago to 13 yards on 12 rushing attempts (1.1 avg.), tied for the fourth-lowest single-game net vardage total in franchise history....Was credited with five tackles (all solo, four for loss) and six QB hits...Set the tone for what was a dominating performance up front when on the Bears' first play from scrimmage, he shot off the ball unblocked into the backfield, slipping past and beating pulling LG Chris Williams inside to engulf RB Matt Forté for a 1-yard loss...Also beat RT Frank Omiyale to the inside to help trip up Forté four plays later, teaming with Bishop for another 1-yard loss...Later in the first quarter, similar to the first play of the game, immediately identified a run and exploded across the line unblocked, again beating a pulling Williams and TE Kellen Davis to wrap up Forté and slam the RB for a 4-yard loss...Early in the fourth quarter, stunted between C and RG, drawing a holding penalty against RG Chris Spencer...Two plays later, chased QB Jay Cutler out of bounds after a 2-yard gain to force a third-and-long and a subsequent punt on fourth
- ▶vs. Denver Broncos (10/2): Credited with three tackles (one solo) and four QB hits despite once again being the focus of Denver's various protection schemes...Late in the third quarter, finally came free on a rush when he invaded the pocket before RB Knowshon Moreno could get over to pick him up...Just missed QB Kyle Orton, who stepped up at the last moment, but was ultimately sacked by Bishop for a loss of 8 yards.
- ▶at Atlanta Falcons (10/9): Did not trigger the sack column, but once again made significant contributions that helped dictate the positive outcome of the game...Tallied four tackles (three solo) and four QB hits, helping to shut out the Falcons throughout the second half, limiting them to just 251 total yards for the game...With Green Bay trailing 14-3 in the second quarter, drew a holding call against RT Tyson Clabo that negated a 47-yard completion from QB Matt Ryan to WR Harry Douglas...The penalty forced a third-and-20 and the Falcons punted two plays later, the start of Green Bay's comeback...Clabo was also flagged later in the third quarter for an illegal use of the hands that extended a third-and-2 to a third-and-12 and led to a punt...Registered one of his QB hits on Charlie Peprah's fourth-quarter INT, when he stunted inside of RG Garrett Reynolds and pressured Ryan into putting too much on the ball, allowing Peprah to tip it to himself and secure it for a critical turnover late in the game.
- ▶vs. St. Louis Rams (10/16): Credited with two tackles (one solo), a careerhigh three passes defensed and his second sack of the season in the team's 24-3 defeat of St. Louis...Also drew a holding call on TE Michael

Hoomanawanui on a rush by RB Steven Jackson in the first quarter, that extended the down and distance on a drive that resulted in a punt... Recorded his first pass defensed when he dropped in coverage against TE Lance Kendricks in the first quarter...Broke hard on QB Sam Bradford's throw and nearly intercepted the ball in the right flat, but was shoved by Kendricks at the last moment, jarring the ball out of his grasp...Second pass break-up came late in the second quarter on a blitz when he penetrated the middle of the line and deflected a Bradford pass intended for WR Brandon Gibson...Made his career-high third deflection late in the third quarter when he jumped at the line after bull-rushing RT Jason Smith and batted down another Bradford pass...Registered his first sack since Week 2 on the Rams' final drive of the game after he lined up on the inside and darted past LG Jacob Bell to drop Bradford for a 7-yard loss that resulted in a turnover on downs and allowed Green Bay to run out the remaining clock.

▶at Minnesota Vikings (10/23): Tallied six tackles (all solo, two for loss) and picked up his second sack in as many weeks on a second-down rush late in the second quarter...On the sack, used his speed to get past RT Phil Loadholt and then dipped his shoulder to turn the corner, chasing down QB Christian Ponder for a 2-yard loss to force a third-and-12 and ultimately a FG attempt...Saw his pass defensed come when he rushed unblocked off the line of scrimmage, closing on a scrambling Ponder, who was rolling to his right...Leapt and deflected the thrown ball, nearly intercepting it... Made another impressive tackle for loss against the run when he shot in well-before pulling G Steve Hutchinson could get to him and dropped RB Adrian Peterson for a 5-yard loss on the first play of the fourth quarter.

#### **96** Mike Neal, DE, 2nd Year, Purdue

**2011 Season:** Powerful physical specimen who flashed immense potential in brief action as a rookie in 2010, suffered a knee injury during training camp and has yet to appear in a regular-season game in his second season.

►vs. New Orleans Saints (9/8): Inactive...Practiced on a limited basis during the week, recovering from of a knee injury suffered during a non-contact drill during training camp.

▶at Carolina Panthers (9/18): Inactive...Underwent surgery on his injured knee during the week and was ruled out for the game.

▶at Chicago Bears (9/25) - at Minnesota Vikings (10/23): Inactive.

### 87 Jordy Nelson, WR, 4th Year, Kansas State

**2011 Season:** Ascending fourth-year receiver who has continued to come into his own as a key piece in the team's vertical-passing attack in 2011...Has developed a knack for the big play in the season's earlygoing, and his 19.4-yard average per reception ranks No. 3 in the NFL behind Carolina's Steve Smith (21.1) and Pittsburgh's Mike Wallace (20.3) among players with more than 20 catches...Has already tied the single-season franchise record by posting two TDs of more than 80 yards...Ranks third on the team with 24 catches for 465 yards (19.4 avg.) and a career-high four TDs.

▶vs. New Orleans Saints (9/8): Picked up close to where he left off in Super Bowl XLV, making a regular-season career-high six catches for 77 yards and a TD...Set the tone early with a game-long 36-yard catch on the offense's opening drive to set up a TD three plays later...With S Roman Harper blitzing, got an outside release in one-on-one coverage against CB Patrick Robinson and ran a 'go' route vertically up the left sideline...Gained just enough separation to haul in a perfect pass from QB Aaron Rodgers for what was the Packers' longest completion of the game...On the following possession, found a soft spot in an 8-man coverage and caught a 3-yard TD in front of Harper in the right side of the end zone to put Green Bay ahead 14-0, his seventh career TD catch in the regular season...Also was on the field for WR Randall Cobb's NFL record-tying 108-yard KR-TD and executed a continuous side-by-side block on Harper for almost the entire final third of the return.

▶at Carolina Panthers (9/18): Made his lone reception a memorable one, with a career-long 84-yard catch-and-run TD in the waning minutes of the fourth quarter as the Packers tried to preserve a narrow 23-16 lead...With 2:26 remaining, responded to an audible by Rodgers out of a running play,

instead running a skinny post inside of CB Captain Munnerlyn, catching the ball near the hashes at the Green Bay 29-yard line, before cutting to the outside past S Sherrod Martin who had lost his footing early in the play...Raced ahead of the two trailing defenders, but was nearly caught by Munnerlyn at the Carolina 25, before getting an assist in the form of a tremendous block by Jennings and ran the rest of the way to extend the lead to 30-16, the ultimate difference in the game...Play marked his second 80-plus yard TD in his last four regular season games (80-yd TD vs. New York Giants, 12/26/10), and was third of Rodgers' career to span that distance.

▶at Chicago Bears (9/25): Registered three catches for 40 yards (13.3 avg.), two of which went for first downs...Long catch of 18 yards converted a third-and-7 in the second quarter on a drive that ended with a 37-yard FG by K Mason Crosby.

▶vs. Denver Broncos (10/2): Finished second on the team with five catches for 91 yards and his career-high third TD of the season against the Broncos... Kicked off what an impressive scoring performance by the offense with the team's first TD late in the first quarter...On the play, a first-and-10 from midfield, came in motion from left to right and on a play-action bootleg, got past both CB Cassius Vaughn and S Brian Dawkins running to the post, catching a perfectly placed ball from Rodgers at the 2-yard line and going into the end zone for the 50-yard score...Joined Jennings and Cobb as the first Packers trio to each post 75 or more receiving yards in the same game since Nov. 4, 2007, at Kansas City...Joined Driver, Jennings and Jones as the first Green Bay WR foursome to each score a TD in a single game, marking the first time it had been done by any team since the 1991 season...Also impacted the game on special teams when as a part of the kickoff coverage team, he recovered a surprise onside kick following CB Charles Woodson's 30-vard INT-TD late in the first guarter...Lined up wide to the right of the kickoff formation, coming off the ball to camp under a high kick by K Mason Crosby...Made sure he was the requisite 10 yards from the 35-yard line point of origin and secured the ball at the 46-yard line...Green Bay would take full advantage of the additional possession, marching 53 yards in seven plays for a TD to extend the lead to 21-3.

▶at Atlanta Falcons (10/9): Finished with three catches for 17 yards (5.7 avg.)

▶vs. St. Louis Rams (10/16): Became the first player in the NFL to post two 80-plus yard TD catches in 2011 with a career-long 93-yard catch-and-run in the second quarter...Added another catch later in the game to finish with two for 104 yards (52.0 avg.) and the TD...On the play, lined up wide to the left of the formation, releasing to the inside of veteran CB Al Harris... Executed a double-move when he faked to the inside to bluff a slant in concert with a Rodgers pump-fake that drew Harris, and then took off vertically to the outside...Slowed to catch the underthrown ball at the Green Bay 34, cutting inside of converging S Darian Stewart who then collided with a pursuing Harris, taking both players off of their feet and sending Nelson off to the races for the fourth-longest completion in franchise history...Play made him the first player since the AFL-NFL merger in 1970 to score three 80-plus yard TDs over an eight-game stretch dating back to his 80-yard TD in Week 16 of 2010 vs. New York...The game marked the second 100-yard outing of his career and his two 80-plus yard TDs in 2011 tied the franchise record for most in a single season... Now trails only Jennings (four) in the team record book for 80-plus yard TD catches in a career.

▶at Minnesota Vikings (10/23): Tied for second on the team with four catches for 52 yards (13.0 avg.), with each reception going for a first down...Also drew a pass interference call against CB Cedric Griffin on a third-and-2 in the third quarter, resulting in a first down on a drive that culminated with a 24-yard Crosby FG...Registered the first special teams tackle of his career on the game's opening kickoff when he wrapped up explosive WR Percy Harvin at the Minnesota 27-yard line.

## 74 Marshall Newhouse, T, 2nd Year, Texas Christian

**2011 Season:** Developing, naturally gifted young lineman who has performed well in more extended duty at both tackle positions when injuries have hit the offensive line...Has appeared in all seven games, starting Weeks 4 and 5 at RT in the absence of Bryan Bulaga (knee) and now Weeks

6 and 7 at LT while veteran Chad Clifton nurses a significant hamstring injury...Switched to LT on the second series of Week 5 at Atlanta when veteran Clifton went down with the hamstring injury and looks to remain in the starting lineup throughout Clifton's rehabilitation, having started his first pro game at LT vs. St. Louis in Week 6.

▶vs. New Orleans Saints (9/8): Made his regular-season NFL debut after being listed as an inactive for the first 15 games of his rookie season before being placed on injured reserve...Dressed as the top backup at both T positions but saw action only on special teams as part of the placement protection units.

▶at Carolina Panthers (9/18): Participated for the second consecutive week, but played only on special teams.

▶at Chicago Bears (9/25): Came on in relief of an injured Bryan Bulaga eight minutes into the game and played the duration of the contest at RT, the first regular-season scrimmage action of his career...Acquitted himself well against an attacking Chicago front seven, helping the line allow just two sacks in 40 dropbacks, on what was a 392-yard day for the offense... On QB Aaron Rodgers' 24-yard completion to TE Jermichael Finley early in the second quarter, he withstood a spin move by DE Nick Reed, holding his ground to maintain a clean pocket...Also played well in the run game, where RB Ryan Grant rushed for 92 yards on 17 carries (5.4 avg.)...Made a good block on DE Israel Idonije on a 13-yard Grant run in the second quarter.

▶vs. Denver Broncos (10/2): Made his first career start in the absence of the injured Bulaga (knee), and drew the task of often facing rookie phenom Von Miller...Was able to neutralize Miller on several plays en route to the offense posting 507 net yards and six scoring drives en route to a 49-23 defeat of the Broncos...Drove Miller wide and deep past the pocket creating part of what was a massive rushing lane between RG and RT for Rodgers to run through for his 11-yard TD early in the second quarter...Also had a good block on Miller on Rodgers' 61-yard completion to WR Randall Cobb late in the third quarter...Also made a good block on DE Derrick Harvey on RB James Starks' game-long 22-yard run in the fourth quarter, moving the defender wide to the right away fromt he hole.

▶at Atlanta Falcons (10/9): Started at RT but made the difficult in-game switch to LT on the offense's second possession when veteran LT Chad Clifton went down with a hamstring injury...Rookie Derek Sherrod came on at RT and Newhouse switched to LT, where he started 38 games as a collegian...The two young players played well given the hostile environment and difficult game circumstances (trailing 14-0, second quarter) in which they were forced to adjust...Consistent protection allowed Rodgers to complete 26-of-39 for 396 yards, the fourth-highest single-game passing output in a road game in franchise history...Had a good set against DT Vance Walker on Rodgers' 70-yard TD to WR James Jones in the third quarter that gave the Packers a 15-14 lead, their first of the contest.

▶vs. St. Louis Rams (10/16): Made his first career start at LT in place of the injured Clifton, affording himself well yet again while often matched against veteran DE James Hall in what was another 300-yard/three-TD passing effort by Rodgers...On Rodgers' 93-yard TD pass to WR Jordy Nelson in the second quarter, he pushed Hall to the inside at the snap and then fanned back to pick up a blitzing LB Chris Chamberlain, giving Rodgers time to complete the ball deep down the field.

▶at Minnesota Vikings (10/23): Started at LT and spent most of the game matched against NFL sack leader and noted pass rusher DE Jared Allen... Had an up-and-down day against the veteran Allen on the fast track of the Metrodome, but was not charged with any penalties and helped block for an offense that still netted 421 yards on 60 plays (7.0 avg.)...Line allowed Rodgers to complete 24-of-30 for 335 yards and three TDs good for a 146.5 QB rating, the second-highest of his career...Also contributed to the clock-killing, "four-minute" situational drive that helped seal the victory for Green Bay at the end of the fourth quarter...Helped clear the way for Starks to carry six times for 55 yards on the drive, burning all of Minnesota's timeouts and the two-minute warning...Made a good backside block on Allen on Starks' back-breaking 13-yard run that converted a third-and-7 with 1:17 to play, the clinched the win.

### 26 Charlie Peprah, S, 6th Year, Alabama

**2011 Season:** Cerebral, reliable veteran defender who has again found himself in the starting lineup due to injuries in the back end...Came on in relief of an injured Nick Collins (neck) at Carolina in Week 2 and has started the ensuing four games at SS with Morgan Burnett moving over to FS...Has appeared in all seven games and posted 35 tackles (30 solo), five passes defensed and has already matched his career high of two INTs from 2010.

▶vs. New Orleans Saints (9/8): Saw action only on special teams and did not record any statistics.

▶at Carolina Panthers (9/18): Posted an assisted tackle in kickoff coverage on special teams and was pressed into action for the final 21 defensive plays after an injury to Collins (neck)...Finished with three tackles (two solo) in the aftermath of the injury helping the Packers secure the win...Injury thrusted him back into a starting role, similar to the 2010 season when he took over as the starter at SS after a season-ending injury to Burnett in Week 4 and spent the remainder of the regular season and playoffs as a regular in the secondary.

►at Chicago Bears (9/25): Started at SS and saw his first extended action from scrimmage of the young season, appearing on 48 plays and registering four tackles (all solo, one for loss) and a pass defensed on the afternoon.

▶vs. Denver Broncos (10/2): Started and recorded five tackles (four solo), two passes defensed and his first INT of the season, late in the fourth quarter... INT came on a deflection when LB A.J. Hawk broke up a pass intended for WR Eric Decker and the ball carromed up into the air...Peprah secured it and returned it 2 yards, giving him three INTs in his last six regular-season starts.

▶at Atlanta Falcons (10/9): Finished with a secondary-leading eight tackles and two passes defensed, adding his career-high tying second INT of the season in the fourth quarter...On the play, had help over the top on a vertical seam route by TE Tony Gonzalez...Tipped a slightly overthrown ball by QB Matt Ryan in the air to himself and adjusted to secure it for the INT, protecting what was at the time a one-possession 22-14 Packers lead...The offense ended the ensuing possession with a FG by K Mason Crosby that extended the lead to 25-14, putting the game out of reach.

▶vs. St. Louis Rams (10/16): Placed second in the secondary with nine tackles (seven solo, one for loss), as the defense kept St. Louis out of the end zone for the entire game...Made a strong play in run support when he came up to drop powerful RB Steven Jackson for a 1-yard loss on a third down on the game's opening drive...Play forced a 47-yard FG attempt by K Josh Brown that was no good, kicking off what was a first-half shutout by the defense.

▶at Minnesota Vikings (10/23): Tied for the lead among the secondary with six tackles (all solo)...One of his tackles was a no-gain stop of RB Adrian Peterson when he attacked the line of scrimmage after a short completion on a screen in the second quarter...Four plays later, came in untouched on a blitz, forcing QB Christian Ponder to throw the ball into the ground to avoid a sack.

## 79 Ryan Pickett, DE/NT, 11th Year, Ohio State

**2011 Season:** Sturdy, veteran anchor of the defensive front who rotates between DE and NT as a critical cog in the team's run defense..Has started each of the first seven games and is tied for first among defensive linemen with 25 tackles (11 solo).

▶vs. New Orleans Saints (9/8): Had a productive day, often splitting time with DE Jarius Wynn as the down lineman opposite NT B.J. Raji...Led the defensive line with six tackles (two solo) and was part of the swarm at the goal line that stopped RB Mark Ingram's progress and sealed the win as time expired...On the play, shot underneath RT Zach Strief to clear a lane for LB Clay Matthews and S Morgan Burnett to apply the hit to Ingram.

▶at Carolina Panthers (9/18): Started at LDE and recorded an assisted tackle, helping to hold the Panthers to just 71 yards on 21 carries (3.4-yard avg.)...53 of those yards came on scrambles or designed runs by QB Cam Newton, but Carolina's RB tandem of Jonathan Stewart and DeAngelo Williams were limited to a mere 18 yards on 11 carries (1.6-yard avg.)... Appeared on 34 plays before he suffered a foot injury in the second half

and did not return.

- ▶at Chicago Bears (9/25): Started and finished with one tackle, but made significant, if not statistically glamorous contributions occupying blockers up front as the run defense yielded just 13 yards on 12 carries (1.1 avg.)... Lone tackle went for a loss when he lined up over the nose and shed C Roberto Garza as he moved laterally down the line of scrimmage before corraling RB Matt Forté for a 2-yard loss early in the third quarter.
- ▶vs. Denver Broncos (10/2): Started at LDE and made a season-high five tackles (two solo) up front.
- ►at Atlanta Falcons (10/9): Led the defensive line with five tackles (one solo) and was an integral part in helping to limit the effectiveness of standout RB Michael Turner, who finished with 56 yards on his 16 carries (3.5 avg.), including just 20 rushing yards in the second half.
- ▶vs. St. Louis Rams (10/16): Saw action on 31 plays in what was an excellent collective defensive performance against the team with which he spent the first five years of his career...Credited with two tackles (one solo) as part of a defense that forced five punts, three turnovers on downs, a missed FG and an INT en route to a 24-3 Packers' win.
- ▶at Minnesota Vikings (10/23): Credited with five tackles (four solo) despite being repeatedly double teamed up front...Made a no-gain stop when he shed G Brandon Fusco and dropped RB Adrian Peterson at the line of scrimmage on the Vikings' final drive of the game, one that culminated with a punt and allowed the Packers to run out the clock for the win.

### 81 Andrew Quarless, TE, 2nd Year, Penn State

- **2011 Season:** Promising young TE who has made noticeable strides with his blocking and plays regularly as part of various two-TE sets or out of the backfield in more of a FB role...Played in each of the first four games, but suffered a knee injury in Week 4 and was inactive at Atlanta in Week 5... Returned to the lineup in Week 7 and has appeared in five games overall, with one catch for 21 yards.
- ▶vs. New Orleans Saints (9/8): Saw action both as a reserve on offense, where he was featured in the various multiple TE sets, and also on special teams...Most significant special teams contribution came on WR Randall Cobb's NFL record-tying 108-yard KR-TD in the third quarter...Teamed with CB/S Jarrett Bush to combo block DE Junior Galette at the beginning of the runback...The duo maintained the block cleanly for a significant amount of time, allowing Cobb to regain his footing and speed past the defender untouched to go an additional 70 yards for the score.
- ▶at Carolina Panthers (9/18): Did not have any receiving statistics, but was effective once again as a blocker...Stayed in to protect on QB Aaron Rodgers' 49-yard TD to WR Greg Jennings on the first drive of the second half...Held his block against DE Greg Hardy following a play-action fake, allowing Rodgers time to find Jennings deep down the field to give Green Bay its first lead of the game...Also lined up as part of a three-man backfield on the Packers final drive of the fourth quarter, serving as a lead blocker for RB James Starks...Smashed LB James Anderson on the left side of the line of scrimmage, effectively sealing the backside to allow Starks a 12-yard gain...Rodgers hit WR Jordy Nelson for an 84-yard TD on the subsequent play to put Green Bay ahead 30-16.
- ▶at Chicago Bears (9/25): Appeared in spot duty on offense and again contributed as a blocker...Stayed in to help protect against a Chicago pressure on the opening drive of the game...Teamed with T Chad Clifton to block DE Julius Peppers, giving Rodgers time to find Jennings for a 19-yard gain on what was an eventual TD drive.
- ▶vs. Denver Broncos (10/2): Played on both offense and special teams, but saw more limited action as the offense instead used multiple-WR sets.
- ▶at Atlanta Falcons (10/9): Inactive (knee).
- ▶vs. St. Louis Rams (10/16): Inactive.
- ▶at Minnesota Vikings (10/23): Recorded his first reception of the season on the offense's first drive of the second quarter, a 21-yard play on a drive that culminated with K Mason Crosby's 39-yard FG...Play was particularly impressive as he started lined up in the left slot before "thumping" Minnesota DE Jared Allen with a violent chip block that leveled the NFL's sack leader, allowing Rodgers time to find him down the field...Also lined up in the backfield and made a good lead block on LB Chad Greenway on a 16-yard run by Starks in the first quarter...Also sealed DE Brian Robison to

the outside on Starks' 15-yard run on the first play of a clock-killing drive late in the fourth quarter that secured the win for Green Bay.

### 90 B.J. Raji, NT, 3rd Year, Boston College

**2011 Season:** Thrid-year big man who keys the team's run defense and is also a developing force as a pass rusher...Has started each of the first seven games and has 25 tackles (12 solo), two sacks and two passes defensed to his credit.

- ▶vs. New Orleans Saints (9/8): Started and displayed his impressive physical conditioning by appearing on 67 of the unit's 76 defensive plays against the fast-tempo New Orleans offense...Credited with four tackles (three solo) and a pass defensed...Pass defensed came late in the fourth quarter with the Saints at the GB 5-yard line...Jumped up to deflect a QB Drew Brees pass intended for WR Devery Henderson in the end zone...Was also part of the goal line stand at the end of the game, pushing forward inside of G Jahri Evans to force RB Mark Ingram outside and into the grasp of LB Clay Matthews and S Morgan Burnett, short of the goal line as time expired.
- ▶at Carolina Panthers (9/18): Started at NT and made four tackles (three solo, one for loss) and his first sack of the young season...Set the tone for what would be a strong defensive day inside the red zone when he shot through C and LG, shedding C Ryan Kalil, to drop RB Jonathan Stewart for a 2-yard loss at the Green Bay 3-yard line on Carolina's opening drive...On his sack, clubbed his way past LG Travelle Wharton, beating him up the field and tripping up QB Cam Newton for a 12-yard loss...Helped hold the Panthers formidable RB duo of Jonathan Stewart and DeAngelo Williams to a combined 18 yards on 11 carries (1.6 avg.) during the game.
- ▶at Chicago Bears (9/25): Appeared on 46 plays and recorded an assisted tackle as part of a defensive front that tied the fourth-lowest net rushing yardage total allowed in franchise history (13 yards) against the rival Bears...Teamed with fellow linemen Ryan Pickett and Jarius Wynn to consistently tie up blockers to free up linebackers to make plays...Was also credited with two QB hits during the game.
- ▶vs. Denver Broncos (10/2): Tallied three tackles (one solo, one for loss) in the Packers' 49-23 win...Tackle for loss came early in the first quarter when he shed LG Zane Beadles and dropped QB Tim Tebow for a 1-yard loss in the backfield on a shotgun QB-keeper.
- ▶at Atlanta Falcons (10/9): Registered three tackles and a QB hit, and his work up front allowed inside LBs Desmond Bishop and A.J. Hawk to combine for 16 tackles for a defense that pitched a shutout after the 12:29 mark of the second quarter...Run defense was again stout, limiting Pro Bowl RB Michael Turner to just 56 yards on 16 carries (3.5 avg.), his second lowest output of the season to that point.
- ▶vs. St. Louis Rams (10/16): Totaled four tackles (one solo) as part of a defense that did not allow a TD for the first time in 2011...Helped consume enough blocks to allow Bishop and Hawk to combine for 33 tackles, including Bishop's career-high 20, the most by a Green Bay player in almost five years...Defense forced five punts, three turnovers on downs, an INT and a missed FG in the 24-3 win.
- ▶at Minnesota Vikings (10/23): Led the defensive line with six tackles (two solo) and a sack in a 33-27 Green Bay win...Saw his second sack of the season come when he chased Minnesota QB Christian Ponder toward the sideline on a third-and-5 rollout on the Vikings' first possession of the second half...Grasped the QB near the sideline, running him out of bounds for zero-yard sack that forced a punt...Ensuing punt was returned 42 yards by WR Randall Cobb and set up another Green Bay TD...Also drew a holding call against C Joe Berger on a fourth-quarter play that negated a 7-yard scramble by Ponder.

### 12 Aaron Rodgers, QB, 7th Year, California

**2011 Season:** A midseason MVP candidate who has stormed out of the gate in a statistically dominating fashion, leading the franchise to a 7-0 record for the first time since 1962...Named the NFC's Player of the Month for September 2011 after opening the season by leading the Packers to a 3-0 record and completing 74-of-103 (71.8 pct.) passes for 917 yards, eight TDs and one INT...With each passing game, continues his assault on the franchise's single-game and single-season record books, while

gradually climbing in various career categories during what is just his fourth season as the starter...For the season, has completed 171-of-239 attempts for 2,372 yards and 20 TDs against just three INTs, a cumulative passer rating of 125.7...Ranks No. 1 in the NFL in completion percentage (71.5), passer rating and TD passes...Also ranks third in both yards and INT percentage (1.3), at the controls of the league's No. 1 scoring offense. ▶vs. New Orleans Saints (9/8): Named the NFC's Offensive Player of the Week after kicking off the season with yet another outstanding passing performance against an aggressive, pressure-oriented New Orleans defense...Finished the game 27-of-35 for 312 yards and three TDs with no interceptions...The game marked his 15th with more than 300 passing yards and his 132.1 QB rating was the 26th time he has been over 100 in that respect...The 312 passing yards were the most by a Green Bay QB in a season opener since Favre's 333 vs. Oakland on Sept. 12, 1999... Appeared to be locked-in from the opening gun as he completed 14-of-15 attempts for 188 yards and three TDs in the first quarter, becoming just the second QB in NFL history to throw three TDs in the first quarter of a season opener (joining Buffalo's Jack Kemp - Sept. 13, 1964)...The yardage mark for the quarter was also his personal best in any quarter of any game in his career...Had his game-long completion to WR Jordy Nelson on the game's opening drive, stepping up in the face of a seven-man pressure to deliver a near-perfect ball to Nelson down the left sideline for a 36-yard gain...Also showed his continued mastery of the back-shoulder throw, particularly with WR Greg Jennings, hitting the receiver for a 7-yard TD to cap the opening drive and also for a 22-yard gain later in the contest...Led a 14-play, 80-yard drive that spanned 6:36 later in the second quarter and was punctuated by a 17-yard TD run by RB James Starks...Also directed a 12-play, 93-yard drive between the third and fourth quarters that ended with a 1-yard TD plunge by FB John Kuhn to put Green Bay ahead 42-27. the ultimate difference in the game...Rodgers was 6-of-6 for 77 yards on the drive.

▶at Carolina Panthers (9/18): Became the first QB in franchise history to throw for 300 or more yards in the first two games of a season when he finished the game 19-of-30 for 308 yards and two TDs, leading the team to a gritty victory in its first road contest of the year...Completed 9-of-13 attempts for 209 yards and two TDs in the second half, the first coming on a near-perfect 49-yard connection with Jennings on the fifth play of the third guarter...Ran a play-action fake to the left side of the formation to RB Ryan Grant, turning to roll back to the right and patienty scanning the field before firing deep, hitting Jennings in stride inside the 5-yard line for the score, putting Green Bay ahead 14-13... Sealed the game with an 84-yard TD to Jordy Nelson in the waning minutes of the fourth quarter that put the Packers up 30-16 with just 2:26 remaining...On the play, audibled out of a designed run, instead play-faking to RB James Starks and delivering the ball to Nelson who was running to the post...Nelson hauled it in at the 29-yard line and went the rest of the way for the game-deciding score... Posted a 119.9 passer rating, the 27th time he has started and eclipsed the 100-plus plateau.

▶at Chicago Bears (9/25): Led five scoring drives in a 27-17 road win against the division rival Bears...Completed 28-of-38 for 297 yards, three TDs and his first INT of the season...Connected with TE Jermichael Finley on all three TD passes, making him the second TE in team history to score three times in a single game (Keith Jackson, 9/1/96)...Came out firing on the opening drive of the game, completing 6-of-8 for 67 yards and a 6-yard TD to Finley in the back of the end zone on an defensive offsides free play... Second TD came early in the second quarter, when he scrambled out of the right side of the pocket to avoid pressure, pump-faked LB Brian Urlacher and then threw across his body to hit Finley at the goal line to put Green Bay ahead 14-0...Ended the Packers' scoring when he found Finley for a 10-yard TD early in the fourth quarter...Identified a blown coverage as S Craig Steltz was late reacting to Finley being passed off on a fade route in the right side of the end zone...Threw an excellent ball that the big TE went up and got to extend the lead to 27-10 in the final period...With his 111.4 rating (the 28th of his career over the 100.0 mark), he broke Tony Romo's record for the most 100-plus passer rating performances in a QB's first 50 starts (since 1970).

▶vs. Denver Broncos (10/2): Had arguably the most statistically dominant

performance in his three-plus years as a starter, accounting for six TDs (four passing, two rushing) and netting a career-high 408 yards passing on 29-of-38 attempts...Became the first QB in NFL history to ever throw for 400 yards, four TDs and also have two rushing TDs in a single game... Also became the first QB in franchise history to eclipse the 400-yard mark on more than one occasion (404 vs. New York Giants, 12/26/10) and now owns two of the five 400-plus passing performances in team annals...Led the offense to TDs on six of its nine possessions, including five out of six TD drives between the late first and third quarters...Opened the season with QB ratings exceeding 110.0 in each of the first four games, becoming the first QB in NFL history to have streaks of four straight 110.0-plus games in three consecutive seasons...First points of the game came late in the first quarter from midfield, when he ran a play-action bootleg from to his right and found Nelson streaking toward the post ahead of two defenders...Hit the WR in stride near the goal line for the 50-yard TD...Took advantage of a surprise onside kick recovery following a 30-yard INT-TD by CB Charles Woodson, and led the offense on a seven-play, 53-yard drive that culminated with his 11-yard rushing TD to put Green Bay ahead 21-3... On the play, a five-wide shotgun spread formation, identified a gaping hole in the middle of Denver's defense, pump faked to the right corner and took off for the goal line, absorbing a hit from S Brian Dawkins as he crossed into the end zone...Connected with Jennings on a 17-yard scoring strike just before halftime...Made it his first-career multi-rushing TD game when he again scrambled in for an 8-yard TD on the opening drive of the second half, extending the ball across the goal line as he was tackled to extend the lead to 35-17...Completed 5-of-7 passes for 62 yards on the 12-play, 80-yard series that burned 6:34 off the clock... Score marked the 15th rushing TD of his career, moving him past Favre and into a tie with Bart Starr for second place all time in team history among QBs...Made another excellent throw when he hit WR James Jones for a 16-yard TD with 1:16 remaining in the third quarter to put Green Bay ahead 42-17...Saw Jones release to the outside and ran over the top of CB André Goodman to the back of the end zone...With Goodman turned, Rodgers placed the ball where only Jones could catch it just shy of the end-line in the back of the end zone for the score...Point total was the highest by the franchise in a regular-season game since Oct. 9, 2005

▶at Atlanta Falcons (10/9): Put on yet another impressive passing display. this time on the road in the hostile, emotionally charged Georgia Dome where he dissected the Falcons in the Divisional playoff round less than nine months prior...Completed 26-of-39 attempt for 396 yards and two TDs, tying a team record by distributing the ball to 12 different recievers... Guided the offense to 25 unanswered points after falling behind 14-0 early in the second quarter...Overcame an early fumble by RB Ryan Grant on the offense's opening drive and also the departure of veteran LT Chad Clifton (hamstring) to lead the unit to scores on five of the next six possessions (3 FG, 2 TD)...Passing yardage total was the fourth highest in a road contest in team history and his 1,721 yards through five games are the most ever by a Green Bay QB to start a season...Threw for 269 yards in the second half, the most by a Packers QB in a second half since 1991...Also posted a rating of 117.0, making him the first QB since the AFL-NFL merger in 1970 to start a season with five 110-plus rating games...Gave the team its first lead when he found Jones deep down the middle and placed a perfect throw beyond S Thomas DeCoud that Jones finished for a 70-yard TD...Play marked Rodgers' eighth 70-plus vard completion since 2008. tving him with New Orleans' Drew Brees for the most in the NFL over that span...Threw his 100th TD as a starter to Jennings on the first play of the fourth quarter in just his 52nd career start, setting a new franchise record and tying him with Dallas' Tony Romo as fastest to reach the milestone among active QBs...On the play, hit Jennings over the middle underneath a two-deep safety zone and watched the WR take it the rest of the way for a 29-yard TD, the 29th time the two have connected for a TD in their careers. ▶vs. St. Louis Rams (10/16): Matched his single-season career high by notching his fifth 300-yard passing performance in the first six games, completing 18-of-29 attempts for 316 yards and three TDs with one INT...Numbers were particularly impressive when factoring the adverse wind conditions that had a noticeable effect on the game with gusts as high as 30 mph... Finished with a QB rating of 119.6, becoming the first QB since the AFL-

NFL merger to have six-straight 110-plus passer rating games to start a season and also tied his career-high for 110-plus rating games in an entire season (2009, 2010)...Engineered scoring drives on three consecutive second quarter possesssions, rifling all three of his TD passes in the frame to stake the Packers to a 24-0 halftime lead...Game marked the second time in his career that he has thrown three TDs in a single quarter, having also done so in the first quarter of the season opener vs. New Orleans... First TD pass came early in the quarter when he ran a play-action fake to Starks and bootlegged out to the left, before planting and throwing to the end zone where Jones had come free on a backside post...Delivered a perfect strike that Jones caught in stride just beyond the goal line for the game's first TD...Saw his career-long completion come on a 93-vard hook-up with Nelson with 9:11 remaining in the second quarter...On the play, pump-faked a slant to Nelson to bait veteran CB AI Harris on what was a double-move to a go-route deep to the outside... Nelson caught it at the Green Bay 34-yard line and took it the distance to extend the lead to 17-0... Final TD came just before halftime when he bought time by scrambling out of the pocket to his left on a play that originated from the Rams' 7-yard line...Drew both S Craig Dahl and CB Justin King away from their coverage assignment with his threat to run, and stepped away from the closing defenders to hit Driver - whom they'd strayed from - in the end zone to put the Packers ahead 24-0.

▶at Minnesota Vikings (10/23): Posted the third-highest single-game completion percentage (80.0 pct.) and second-highest QB rating (146.5) of his career, throwing for 335 yards and three TDs on 24-of-30 attempts, while leading the offense on seven scoring drives in a hostile road environment against the division-rival Vikings...Completed his first 13 passes of the game, matching his career-best streak and the stretch marked the most since Favre's 13 at Minnesota five years prior on Oct. 23, 1995...His six overall incompletions were accounted for by two drops, two throwaways, a clock-killing spike and one errant throw in what was his most efficient passing performance of the season...Notched new career highs with his sixth 300-yard game and seventh 110-plus passer rating outing (146.5) before hitting the season's midpoint...Matched Steve Young's record streak of seven straight games with a 110-plus passer rating (1994), the longest such streak by an NFL QB in a single season since the merger in 1970...Also became the first QB in league history for have both 2,300 passing yards and 20 or more TDs through seven games in a season... Game marked the third 80-percent completion percentage effort of his career, matching the franchise record held by Lynn Dickey...Completed TDs of 2, 79, and 2 yards, the 79-yarder coming on the second play of the second half when he rolled to his right and found Jennings deep behind the defense in what was an obvious coverage gaff by the Minnesota secondary...Play gave him a 70-yard TD pass in his third consecutive game, making him just the third QB since the AFL-NFL merger in 1970 to accomplish the feat (Craig Morton - 1970, Drew Brees - 2004)...Also moved him and Jennings past Arnie Herber and Don Hutson for seventh place in team history among TD combinations...Capitalized on good field position that came a result of a 42-yard punt return by Cobb on the very next possession. cashing in another TD with a 2-yard pass to Finley...On the play, rolled to his right and led the athletic TE with a dart in the back of the end zone that only he could catch.

## 78 Derek Sherrod, T, Rookie, Mississippi State

**2011 Season:** Club's top selection in the 2011 NFL Draft, a long, rangy prospect with good physical tools and an impressive academic resume who has been thrust into action due to injuries at the tackle positions... Was inactive for the first three contests but saw the field for the first time in Weeks 4 and 5, playing extensively at Atlanta (Oct. 9) when veteran T Chad Clifton was lost for the game to a hamstring injury on the offense's second possession.

- ▶vs. New Orleans Saints (9/8): Inactive.
- ▶at Carolina Panthers (9/18): Inactive.
- ▶at Chicago Bears (9/25): Inactive.
- ▶vs. Denver Broncos (10/2): Dressed for the first time in his young career due to the absence of the injured Bryan Bulaga (knee), and entered the game late in the fourth quarter in place of Clifton (coaches' decision, rest).

▶at Atlanta Falcons (10/9): Saw his most extensive action of the season after Clifton exited on the offense's second series with a significant hamstring injury...Was slotted in at RT with second-year man Marshall Newhouse shifting over to LT...Played the rest of the game at RT in a hostile road environment, helping the offense to scores on five of the ensuing six possessions (3 FGs, 2 TDs), posting 25 unanswered points en route to a 25-14 victory...On QB Aaron Rodgers' 70-yard TD to WR James Jones, blocked DE Lawrence Sidbury to the inside, allowing Rodgers time to hit Jones deep in the secondary to put Green Bay ahead 15-14.

▶vs. St. Louis Rams (10/16): Dressed for the game as the top backup at both tackle positions, but did not see any game action.

►at Minnesota Vikings (10/23): Was again active and available, but did not appear in the game.

#### 37 Sam Shields, CB, 2nd Year, Miami

2011 Season: A young talent with exceptional speed and developing coverage skills who placed a stranglehold on the defense's nickel CB position as a rookie in 2010...Has appeared in all six games with three starts, posting 18 tackles (16 solo), is third on the team with seven passes defensed and has tied his career high of his rookie season with two INTs. ▶vs. New Orleans Saints (9/8): Saw extensive action as the Packers spent most of the game in their nickel defense against the Saints' wide-open passing attack...Started the game and appeared on 72 plays, finishing with new career highs in both tackles (six, five solo) and passes defensed (three), also forcing his first career fumble...One of his pass break-ups came on the first play of the Saints' two-minute drive at the end of the first half when he ran step for step in man coverage with New Orleans' speedster WR Devery Henderson on a go-route down the sideline...Turned to the ball and deflected it away, nearly making the interception...Another came in coverage of a WR Robert Meachem slant early in the fourth quarter as he closed quickly and got an arm in to bat the ball away...Recorded his first career forced fumble when he stripped Henderson's following a 9-yard gain in the third guarter and ball rolled out of bounds...Made one of the more unsung plays of the game on special teams, serving as the 'safety' on the kickoff coverage team...Again showed his impressive speed by coming from the opposite side of the field to track down RB Darren Sproles and run him out of bounds following a 57-yard return in the third guarter, likely saving a TD as the last line of defense.

►at Carolina Panthers (9/18): Started at RCB in the absence of the injured Williams (shoulder), recording a solo tackle.

▶at Chicago Bears (9/25): Resumed his nickel CB role upon Williams' return to the starting lineup, but opened the game as the defense came out in its familiar 5-DB personnel grouping...Registered three solo tackles and a pass defensed...Broke up a fourth-down pass intended for WR Johnny Knox in the fourth quarter to force a turnover on downs, keeping the score 27-17 and essentially sealing the win for Green Bay...On the play, quickly closed on Knox's in-breaking route and wrapped the WR up as the ball arrived, jarring it loose and keeping him from making the reception...Also drew a 15-yard personal foul against WR Devin Hester late in the fourth quarter after the two sparred following the end of a play...Maintained his composure and came up big on the following play when he made a nice open-field tackle of RB Matt Forté on a third-and-long to force a punt.

▶vs. Denver Broncos (10/2): Had an up-and-down day in coverage against premier WR Brandon Lloyd, but scored a victory for himself with an INT early in the fourth quarter...On the play, was in single coverage on Lloyd, briefly biting on a fake to the outside, but recovering in time to close on the ball and jump to haul it in inside the Green Bay 5-yard line...Circled through the end zone and used his speed to bring it out and advance it for a career-long 60-yard return to the Denver 46-yard line...Possession led to an eight-play, 46-yard TD drive that culminated with a 8-yard TD pass from QB Aaron Rodgers to WR Donald Driver to extend the Packers' lead to 49-23.

▶at Atlanta Falcons (10/9): Finished with two tackles (both solo) in what was arguably his most consistent performance of the young season...Was matched often with rookie phenom Julio Jones and helped limit the WR to just one catch for 16 yards...Atlanta receivers as a whole combined for just 10 catches for 86 yards (8.6 avg.) and the Falcons' gross passing total of

167 yards was a season-low for the defense...Pass defensed came when he was matched in man-coverage against Jones on a vertical route down the left sideline...Jumped to break up the pass, knocking the ball away despite a distinct height advantage for the WR.

▶vs. St. Louis Rams (10/16): Tied his career-high set in the season opener with six tackles (five solo) and also matched his career-best from his rookie season by recording his second INT...INT came when he thwarted a Rams' red-zone drive late in the third quarter by capitalizing on good position and an underthrown ball to pick off a QB Sam Bradford fade in the end zone late in the third quarter...Play was particularly impressive given that he was matched against WR Danario Aleander who holds a distinct height advantage at six-foot-five...The play was bittersweet because while attempting to return the ball out of the end zone, he ran horizontally and was side-swiped by WR Brandon Gibson, who delivered a punishing hit that caused Shields to suffer a concussion and he did not return to the game.

▶at Minnesota Vikings (10/23): Missed the practice week while dealing with lingering effects of the concussion, and was inactive on gameday for the first time since Week 5 of the 2010 regular season.

## 71 Josh Sitton, G, 4th Year, Central Florida

**2011 Season:** Powerful, consistent blocker has evolved into one of the top players at his position across the league and is beginning to receive the appropriate recognition for his steady play...Has started all seven games at RG and has now started 45 straight including playoffs dating back to the 2008 season finale...Integral part of the blocking unit for the league's No. 1-ranked scoring offense (32.9 ppg.) and No. 4 yardage offense (423.3 ypg.).

▶vs. New Orleans Saints (9/8): Helped pave the way for an excellent offensive performance that saw the unit rack up 399 total yards while allowing just two sacks to the Saints' aggressive defense...Helped control the line of scrimmage against a formidable interior defensive line as the Packers' two primary ball-carriers, RB Ryan Grant and RB James Starks, combined for 97 yards on 21 carries (4.6 avg.)...Made an outstanding pair of blocks on Starks' 17-yard TD toward the end of the second quarter...Started with a combination block with T Bryan Bulaga on DT Mitch King, but quickly moved to the second level where he cut down LB Jonathan Casillas on the backside, allowing Starks to ultimately go in for the score.

▶at Carolina Panthers (9/18): Part of a protection unit that allowed QB Aaron Rodgers to be sacked just once, as the offense posted 419 net yards in its first road outing of the season...Made a pair of excellent blocks on Starks' game-long 40-yard run in the third quarter...With Starks knifing between he and C Scott Wells, he started out with in concert with Wells to combination-block DT Terrell McClain briefly before getting out on LB Dan Connor, sealing him to help spring Starks for the explosive gain...Also fanned back to help Bulaga on DE Charles Johnson on an outside rush on the offense's first scoring drive during the second quarter...Protection allowed Rodgers time to find TE Jermichael Finley downfield for a 39-yard gain on third down.

▶at Chicago Bears (9/25): Part of an offensive line that cleared the way for a 392-yard offensive output and controlled the Bears' aggressive defensive front for most of the game...Had a pair of good blocks on RB Ryan Grant's 13-yard run on the game's first play...Started in combination with Wells on DT Matt Toeaina, but disengaged to move out to the second level on LB Brian Urlacher...Also made a sealing block on LB Lance Briggs on another 13-yard cutback run by Grant in the second quarter...Blocked down on DT Anthony Adams on Grant's game-long 14-yard carry in the third quarter and the RB finished with 92 yards on 17 carries (5.4 avg.) for the game.

▶vs. Denver Broncos (10/2): Played a critical role in helping pave the way for an offense that totaled more than 500 yards and six TD drives against the Broncos...Helped create time for Rodgers to pass for more than 400 yards for the second time in his career and only be sacked twice in 40 dropbacks (neither of which were charged to Sitton)...Helped create the enormous rushing lane on Rodgers' 11-yard TD run early in the second quarter when he pushed DT Brodrick Bunkley to the inside, creating a gaping hole between RG and RT...Also blocked LB Joe Mays on Starks' game-long 22-yard run early in the fourth quarter.

▶at Atlanta Falcons (10/9): Helped clear the way for another 400-plus net

yardage day, despite the OL being without each of its starting tackles for most of the game...Created consistent time for Rodgers to complete 26-of-39 attempts for 396 yards, the fourth-highest passing output on the road in franchise history.

▶vs. St. Louis Rams (10/16): Played the entire game despite suffering an ankle injury at Atlanta the week before and being limited in practice throughout the week...Helped keep Rodgers upright for the balance of the game, as the line yielded just one sack in 28 pass attempts, their second one-sack outing of the season (also at Carolina)...Made a sturdy block on DT Justin Bannan on Rodgers' 93-yard TD pass to WR Jordy Nelson in the second quarter...Allowed Rodgers to throw for 300 yards for the fifth time in the season's first six games.

▶at Minnesota Vikings (10/23): Part of a protection unit that overcame a difficult road environment to allow Rodgers to throw for more than 300 yards for the sixth time in seven games en route to the second-highest single-game passer rating of his career (146.5)...Found himself matched yet again with perennial Pro Bowl DT Kevin Williams for most of the game, affording himself well as the defender was credited with just two tackles in the official statistics...Helped pilot a clock-killing, "four-minute" drive late in the fourth quarter that saw Starks carry six times for 55 yards into the teeth of the Vikings' defense...The RB ripped off runs of 15, 20 and 13 on the drive, all three of which came to the right side of the line...Teamed with Bulaga to make an excellent pick up of an LB run blitz, blocking up LB Chad Greenway on Starks' 15-yarder on the first play of the series... On Starks' back-breaking 13-yard run to convert a third-and-7 with 1:17 to play, kicked out to the second level to again seal Greenway, getting Starks into the secondary for the game's clinching play.

## 51 D.J. Smith, LB, Rookie, Appalachian State

**2011 Season:** Instinctive, productive collegiate defender who was been an immediate contributor on special teams in his first professional season...Has appeared in all seven contests and leads the team lead with six tackles on the coverage units.

▶vs. New Orleans Saints (9/8): As expected, made a statistical impact on special teams in his first pro contest, posting a team-high two special teams tackles against the Saints...First tackle came in kickoff coverage when he slipped beneath a block and dropped RB Darren Sproles at the New Orleans 17-yard line...Also caught Sproles following a 20-yard punt return, preventing an even more explosive gain.

▶at Carolina Panthers (9/18): Returned to his native Charlotte in just his second NFL game, appearing on special teams, recording a tackle in kickoff coverage when he corraled RB Mike Goodson on a third-quarter return at the Carolina 23-yard line.

▶at Chicago Bears (9/25): Recorded his fourth special teams tackle of the season on the opening kickoff of the second half when he spun off a block by LB Brian Iwuh and tackled WR Johnny Knox at the Chicago 26-yard line...Helped contain the Bears explosive return game to a 21.3-yard average on kickoffs and only two returnable punts on the afternoon.

▶vs. Denver Broncos (10/2): Appeared in the game, but did not record any

►at Atlanta Falcons (10/9): Appeared in the game, but with the Falcons posting a combined two returns between both punts and kickoffs, he did not record any tackle statistics.

▶vs. St. Louis Rams (10/16): Played on special teams and notched his fifth coverage tackle when he dropped RB Quinn Porter at the Rams' 19-yard line on a second-quarter kickoff return.

▶at Minnesota Vikings (10/23): Picked up his team-leading sixth special teams tackle when he beat a block by LB Kenny Onatolu to drop RB Lorenzo Booker at the Minnesota 20-yard line on a kickoff return late in the third quarter...Also made a good block on LB Erin Henderson on WR Randall Cobb's season-long 42-yard punt return that set up a TD early in the third quarter.

## 97 Vic So'oto, LB, Rookie, Brigham Young

**2011 Season:** Non-drafted, converted DE who made the club out of training camp after coming on strong with excellent performances in the final two preseason games...Has appeared in two games in the season's

first half, seeing time almost exclusively on special teams.

- ▶vs. New Orleans Saints (9/8): Inactive...Suffered a back injury during the week of preparation and was held out of action.
- ▶at Carolina Panthers (9/18): Inactive.
- ▶at Chicago Bears (9/25): Inactive.
- ▶vs. Denver Broncos (10/2): Made his professional debut, appearing on special teams and for one play late in the game on defense, but did not record any statistics.
- ▶at Atlanta Falcons (10/9): Inactive.
- ▶vs. St. Louis Rams (10/16): Inactive.
- ▶at Minnesota Vikings (10/23): Appeared in the game on special teams and recorded the first coverage tackle of his career when he fought off a block to drop explosive return man WR Percy Harvin at the Minnesota 25-yard line in the first quarter.

#### 44 James Starks, RB, 2nd Year, Buffalo

- **2011 Season:** Physical young runner who has combined with veteran Ryan Grant to spearhead the rushing attack for the NFL's No. 4-ranked yardage offense (423.3 ypg)...Has played in all seven games, with his first regular-season start coming vs. Denver in Week 4...For the season, has 83 carries for 374 yards (4.5 avg.) and a TD to go with 18 catches for 137 yards (7.6 avg.).
- ▶vs. New Orleans Saints (9/8): Led the team with 57 yards on 12 carries (4.8) and his first career regular-season TD, showing both the power and elusiveness that made him a helpful contributor during the team's playoff run in 2010...Highlight play came on his 17-yard TD to cap a 14-play, 80-yard drive later in the second quarter...Knifed into the left side of the line of scrimmage, working his way to the second level where he stepped over a diving S Malcolm Jenkins and then took on S Roman Harper, dragging him the rest of the way into the end zone...Teamed with fellow RB Ryan Grant to provide balance (combined 21 carries, 97 yards, 4.6 avg.) for the Packers' proficient passing attack.
- ▶at Carolina Panthers (9/18): Carried nine times for a regular-season careerhigh 85 yards (9.4 avg.), also adding three catches for 30 yards in the passing game (10.0 avg.)...Saw his career-long rush come on the offense's third drive of the second half, racing 40 yards on a first-down run...Lined up behind TE Tom Crabtree and FB John Kuhn as part of a three-man backfield...Took the handoff and exploded between C and RG, wiggling through the second level past LB Dan Connor and S Sherrod Martin and into the open field before being run out of bounds at the Carolina 28-yard line after the gain of 40...The carry marked the longest by a Green Bay player since Brandon Jackson's 71-yard run at Washington in Week 5 of 2010...Also had an important run with the offense buried deep inside its own territory late in the fourth quarter...Green Bay took over at its own 4-yard line following a turnover of downs...His 12-yard carry on first down allowed the offense sufficient breathing room for Rodgers to check to a pass and hit WR Jordy Nelson for an 84-yard TD on the following play...On the throw to Nelson, teamed with FB John Kuhn to pick up a blitzing S Charles Godfrey from the right side of the formation.
- ▶at Chicago Bears (9/25): Made three catches for 9 yards (3.0 avg.) and carried 11 times for just five yards against Chicago...Did make a good play in protection when he helped pick up a blitzing S Brandon Meriweather as part of a six-man pressure on the offense's opening drive of the game... Block allowed Rodgers time to find WR Greg Jennings for a gain of 19 yards on what was an eventual TD drive that gave Green Bay the early lead. ▶vs. Denver Broncos (10/2): Made his first career regular-season start in the absence of an injured Grant (kidney) and carried 13 times for 63 yards (4.8) avg.), also notching new career highs in both catches and yards, collecting five for 38 (7.6 avg.) in the passing game...Made his career-long 16-yard catch-and-run on a 16-yarder during a two-minute drive to close out the first half...On the play, made a chip block on LB Von Miller, but released to catch the ball from Rodgers and take it up field for the long gain...Rodgers found WR Greg Jennings on the following play for a 17-yard TD to put Green Bay ahead 28-17 going into halftime...Game-long 22-yard run came early in the fourth quarter when he stormed through the right side of line and into the secondary on the well-blocked play.
- ▶at Atlanta Falcons (10/9): Led the team in rushing with 12 carries for 40

- yards (3.3 avg.), also contributing in the passing game where he posted two catches for 19 yards (9.5 avg.)...Helped the offense score on five of six possessions in the second and fourth quarters as part of a 25-unanswered point output en route to a 25-14 victory.
- ▶vs. St. Louis Rams (10/16): Carried a team-high 13 times for 49 yards (3.8 yards) and had two catches for 17 yards (8.5 avg.)...Game-long 15-yard run came through LG and LT early in the second quarter, and the subsequent first down resulted in a 35-yard TD from Rodgers to WR James Jones.
- ▶at Minnesota Vikings (10/23): Led the team in rushing with 13 carries for 75 yards (5.8 avg.), also adding three catches for 24 yards (8.0 avg.)... Average per carry was his career high (min. 10 attempts)...Most impressive was his performance on the game's final drive, a "four-minute" situation where the offense attempted to run the final 2:30 off the clock...On the drive, carried six times for 55 yards despite eight and nine-man Minnesota fronts desperate to stop the run and get the ball back to its offense... Ripped off runs of 15, 20 and 13 yards on the drive to help burn each of Minnesota's three timeouts and the two-minute warning...On the 20-yard run around right end, broke tackle attempts by both S Husain Abdullah and LB Erin Henderson and stayed in-bounds, forcing the Vikings to use their final timeout...Back-breaking run came three plays later on a third-and-7, when he exploded through a hole between C and RG, breaking tackles by LB Chad Greenway and CB Asher Allen for a 13-yard gain the yielded Green Bay a first down and allowed Rodgers to kneel to close out the game.

## 82 Ryan Taylor, TE, Rookie, North Carolina

**2011 Season:** Seventh-round draft pick who made the team after an impressive training camp and preseason...Has made an immediate impact as a core player on each of the special teams units, bringing an aggressiveness and physicality that made him a force in the third phase in college.

- ▶vs. New Orleans Saints (9/8): Inactive.
- ▶at Carolina Panthers (9/18): As expected, made his presence felt immediately on special teams upon returning to his home state for his professional debut...Set the tone on the opening kickoff when he slammed into LB Omar Gaither and ran him back a number of yards, destroying the return lane for RB Mike Goodson, allowing LB Jamari Lattimore to make an easy tackle at Carolina's 15-yard line...Also made two tackles of his own, one each on the kickoff and punt coverage units...Shared a tackle with LB Brad Jones on a 7-yard punt return by WR Armanti Edwards in the first quarter and added an additional assist in kickoff coverage.
- ▶at Chicago Bears (9/25): Played exclusively on special teams and did not record any statistics...Made a good block on TE Kyle Adams at the start of WR Randall Cobb's 17-yard punt return late in the first quarter, pushing him past the point where Cobb caught the ball.
- ▶vs. Denver Broncos (10/2): Appeared on special teams, sharing a tackle on the opening kickoff with fellow rookie TE D.J. Williams, when the pair corraled WR Quan Cosby at the Denver 16-yard line.
- ►at Atlanta Falcons (10/9): Played on special teams, helping limit the Falcons to a total of just two returns of both punts and kickoffs combined...Was credited with a tackle on WR Eric Weems lone kickoff return of the contest.

  ►vs. St. Louis Rams (10/16): Appeared in the game, only on special teams but
- did not record any statistics.

  ▶at Minnesota Vikings (10/23): Played on special teams and his block on LB Kenny Onatolu helped spring WR Randall Cobb's season-long 42-yard punt return in the third quarter.

## 93 Erik Walden, LB, 4th Year, Middle Tennessee State

- **2011 Season:** A mid-season pick-up in 2010 who has started the first six games of 2011 at ROLB opposite Clay Matthews...For the season, is tied for fourth on the defense with 35 tackles (19 solo), a sack and a pass defensed...Reported to training camp in impressive shape, having bulked up in an effort to improve against the run.
- ▶vs. New Orleans Saints (9/8): Opened the regular season as a starter for the first time in his pro career and answered the bell with six tackles (four solo), a sack and a pass defensed against the Saints...Sack came on a critical third-and-2 from the Green Bay 7-yard line...Came through unblocked on a rush from the ROLB position in an apparent miscommunication by the

New Orleans OL...Dropped QB Drew Brees for a 13-yard loss, limiting the Saints to a 38-yard FG on fourth down...Pass deflection came in coverage of athletic TE Jimmy Graham...Carried Graham down the seam and dove to deflect the pass from Brees on a drive that ultimately ended with a punt. ▶at Carolina Panthers (9/18): Again started at ROLB, seeing time on 66 plays and recording five tackles (four solo) and two QB hits...Part of a front that was particularly stingy against the run throughout the game, allowing the Panthers RB tandem of Jonathan Stewart and DeAngelo Williams a mere 18 yards on 11 carries (1.6 avg.).

- ▶at Chicago Bears (9/25): Made five tackles (four solo, one for loss) from his ROLB post, helping to set the edge for a run defense that allowed just 13 yards on 12 carries (1.1 avg.) during the game...Tackle for loss came on a run to his side that saw him stack TE Kellen Davis at the line of scrimmage, free up an arm, and bring down RB Matt Forté a 1-yard loss, despite still being somewhat engaged in the block...Was also credited with two QB hits. ▶vs. Denver Broncos (10/2): Started and finished with four tackles (three solo) and two QB hits.
- ►at Atlanta Falcons (10/9): Returned to his native state and posted five tackles (two solo) and a season-high four QB hits for a defense that did not yield a single point after the 12:29 mark of the second quarter.
- ▶vs. St. Louis Rams (10/16): Started at ROLB, but rotated regularly with LB Frank Zombo, who returned to the lineup for the first time in 2011... Finished with four tackles (two solo) and a QB hit...Also drew a hold on LT Rodger Saffold on the second play from scrimmage that negated a 14-yard completion from QB Sam Bradford to WR Greg Salas.
- ►at Minnesota Vikings (10/23): Tallied six tackles (three solo) and matched his season high with four QB hits...One of his four QB hits came when he exploded past WR Michael Jenkins on a third-quarter rush, closing ferociously on QB Christian Ponder, who threw the ball errantly to avoid taking a sack.

### 63 Scott Wells, C, 8th Year, Tennessee

- **2011 Season:** Consistent starter at C who is the point man for the operation of the league's No. 1-ranked scoring offense through seven games... Has started each game so far this season, helping the offense rank No. 4 in the NFL at 423.3 yards per game, while the offensive line has allowed only 16 sacks through the first seven games.
- ▶vs. New Orleans Saints (9/8): Had one of his finest games in the season opener, directing all of the line calls and protections against the exotic blitz schemes presented by the Saints' aggressive defense...Helped pave the way for 399 yards of total offense and five scoring drives, helping the team to 42 points, the second most in a season opener in franchise history...Made an excellent block on RB James Starks'17-yard TD run in the second quarter, sealing DT Sedrick Ellis and allowing Starks to work his way through the line and ultimately into the end zone.
- ▶at Carolina Panthers (9/18): Had another strong performance inside and was an instrumental cog in some of the game's biggest plays...On the first drive of the third quarter, he flattened NT Sione Fua on a play-action runfake to the left side...QB Aaron Rodgers rolled back the right and found WR Greg Jennings for a 49-yard TD on the play to put the Packers up 14-13... Made blocks on both DT Terrell McClain and Fua on Starks' game-long 40-yard carry in the third quarter...Started on Fua, but finished McClain on a well-blocked play by the entire line that saw Starks power through the large crease created by he and RG Josh Sitton...Also was perfect with the snap operation in the team's first road game of the young season.
- ▶at Chicago Bears (9/25): Had a strong performance in a difficult road environment against a talented Chicago DL/LB group...Did not have an errant snap and helped the offense maintain a balance en route to 392 net yards on the day...Teamed with Sitton on the game's first play to block DT Matt Toeaina when RB Ryan Grant steamed forward for 13 yards on an eventual TD drive...Also flattened DT Anthony Adams on a 10-yard run by Grant in the third quarter.
- ▶vs. Denver Broncos (10/2): Help clear the way for the most prolific offensive performance to date this season, a 500-yard net output and six TD drives against Denver...Allowed Rodgers to become the first QB in NFL history to throw for 400-plus yards, four TDs and have two rushing TDs in the same game...Made a good block on DT Ryan McBean on Starks' game-long

- 22-yard run early in the fourth quarter, helping to create a lane through C and RG...Line allowed just two sacks in 40 dropbacks and allowed for a 4.0-yard per carry average in the run game (111 yards on 28 attempts).
- ▶at Atlanta Falcons (10/9): Helped maintain communication and cohesiveness up front in a hostile environment, even though the line played the bulk of the game without either of its starting tackles...Created time for Rodgers to throw for 396 yards and two TDs, the fourth-highest yardage output by a Green Bay QB on the road in team history...Offense scored 25 unanswered points between the second and fourth quarters, embarking on five scoring drives in six possessions after the team fell behind 14-0...Teamed with LG T.J. Lang to block DT Peria Jerry on Rodgers' 70-yard TD pass to WR James Jones in the third quarter.
- ▶vs. St. Louis Rams (10/16): Part of an OL that helped Rodgers eclipse the 300-yard plateau for the fifth time in the season's first six games, while being sacked just once...Offense scored TDs on three consecutive scoring drives in the second quarter to mount a 24-0 halftime lead...Made a good block when he flattened DT Justin Bannan on Starks' game-long 15-yard run to convert a fourth-and-1 early in the second quarter...Rodgers threw a 35-yard TD to Jones on the ensuing first down.
- ▶at Minnesota Vikings (10/23): Had another excellent performance, highlighted by a particularly strong finish in a difficult road environment against a talented Minnesota front...Helped protect Rodgers en route to another 300-yard passing day, one that also featured his second-highest single-game QB rating (146.5) and three TD passes...Keyed an outstanding finish by the OL in a clock-killing "four-minute" situation late in the fourth quarter...The offense assumed possession at its own 20-yard with 2:30 remaining and Minnesota holding all of its timeouts...Proceeded to dominate the Vikings front on the ensuing five plays, allowing Starks to carry six times for 55 yards on the drive to secure the 33-27 Green Bay victory...Executed a pair of near-perfect reach blocks on DT Fred Evans on the final drive, first on 20-yard Starks' run around right end and then on a back-breaking 13-yard carry between C and RG three plays later that converted a third-and-7 with just over a minute remaining.

## 84 D.J. Williams, TE, Rookie, Arkansas

- **2011 Season:** An accomplished collegiate pass-catcher and fifth-round draft choice who was one of five tight ends to make the club's opening day roster in 2011...Has appeared in all seven games as a regular on special teams and saw his most extensive playing time on offense in Week 5 at Atlanta when fellow reserve TE Andrew Quarless missed the game due to injury.
- ▶vs. New Orleans Saints (9/8): Made his NFL debut both on special teams and on offense as part of various multiple-TE sets, but did not record any statistics
- ►at Carolina Panthers (9/18): Saw action strictly on special teams and did not record any statistics.
- ▶at Chicago Bears (9/25): Again played only on special teams.
- ▶vs. Denver Broncos (10/2): Recorded his first career special teams tackle when on the game's opening kickoff, he teamed with fellow rookie TE Ryan Taylor to bring down WR Quan Cosby at the Denver 16-yard line.
- ►at Atlanta Falcons (10/9): Saw his most extensive playing time of the season in the absence of an inactive Quarless (knee) and made his first reception as a pro, a 7-yard completion in the second quarter...On the play, made an impressive chip block, leveling DE Lawrence Sidbury before releasing to the right side to haul in the pass from QB Aaron Rodgers.
- ▶vs. St. Louis Rams (10/16): Played on special teams and also saw action once again on offense with Quarless listed a gameday inactive...Did not record any receiving statistics or tackles on the coverage units.
- ▶at Minnesota Vikings (10/23): Made his second special teams tackle of the season when he covered P Tim Masthay's 65-yard kick and ran CB Marcus Sherels out of bounds at the Minnesota 14-yard line early in the fourth quarter...Part of a punt-coverage unit that allowed just two returns for 12 yards and contributed to Masthay's career-high gross-and-net yardage averages (min. three attempts).

## 38 Tramon Williams, CB, 5th Year, Louisiana Tech

2011 Season: Standout cover man who has battled a shoulder injury

in the season's earlygoing, but appears to be close to returning to full health...For the season, has started all six games in which he has played, posting 23 tackles (20 solo) and ranks second on the defense with nine passes defensed.

▶vs. New Orleans Saints (9/8): Finished with four tackles (three solo, one for loss) a fumble recovery and a pass defensed in the season opener... Displayed his now well-known nose for the football when he recovered a WR Marques Colston fumble that was forced by S Nick Collins on the Saints' second play from scrimmage...Recovery was the fourth of his career...Tackle for loss came on the Saints' first possession of the second quarter when he attacked the line of scrimmage to drop Colston for a loss of a yard after a quick completion...Broke hard on a deep-in route intended for Colston in the first quarter, deflecting the ball and nearly making the INT...Left the game early later in the fourth quarter after suffering a shoulder injury, and did not return.

►at Carolina Panthers (9/18): Saw his streak of 65 consecutive games played come to an end when the shoulder injury he suffered late in the season opener forced him to the inactive list for the first time in his career.

►at Chicago Bears (9/25): Returned to the lineup after missing the first game of his career and made his presence felt in the secondary, appearing on all 54 defensive plays and finishing with one solo tackle and two passes defensed...Prevented a TD on his first pass break-up when he identified a quick slant to WR Roy Williams near the goal line in the second quarter... Arrived at the same time as the ball and collided with the WR to jar it loose. ►vs. Denver Broncos (10/2): Appeared on all 59 defensive plays and finished with five tackles (all solo).

▶at Atlanta Falcons (10/9): Posted four tackles (all solo) and two passes defensed in what was the secondary's best performance of the young season...Helped contain Atlanta WRs to a combined 86 yards on 10 catches (8.6 avg.)...Impactful pass defensed came on what was a critical challenge by head coach Mike McCarthy in the fourth quarter...Forced WR Harry Douglas out of bounds after what was initially ruled a 21-yard completion on a third-and-7...Play was overturned when replays showed the WR did not maintain possession all the way through before landing out of bounds...Decision led to a punt.

▶vs. St. Louis Rams (10/16): Had a season-high seven tackles (five solo) and two passes defensed...Made two plays on a first-quarter drive to help force a turnover on downs...Saw his first pass defensed come when he jumped a short route to WR Danario Alexander and dove in to nearly intercept the ball, knocking it away...Two plays later on a fourth-and-3, had blanket coverage on Alexander on a go-route down the right sideline and the pass went incomplete turning the possession over to the Packers offense.

▶at Minnesota Vikings (10/23): Finished with two tackles (both solo, one for loss) and two passes defensed...First pass defensed came when he was matched in single coverage against WR Devin Aromashodu on a go-route down the left sideline in the third quarter...Ran step for step with the WR, took inside position, and leapt to deflect the ball away upon its arrival... Second one came on the Vikings' final drive of the game on a similar play when he ran with WR Michael Jenkins down the sideline, leaping to intercept the ball, but landing out of bounds...Minnesota was forced to punt two plays later...Also made an impressive tackle for loss when he attacked the line of scrimmage and wrapped up explosive RB Adrian Peterson in the backfield for a 1-yard loss on Minnesota's second possession of the second half.

### 98 C.J. Wilson, DE, 2nd Year, East Carolina

**2011 Season:** Reserve defensive lineman who provides depth in the rotation up front and also on special teams where he serves in both placement protection and rush...For the season, has played in all seven games, registering 13 tackles (seven solo).

▶vs. New Orleans Saints (9/8): Saw action but was limited to just a handful of snaps on defense and did not register any statistics...The Packers spent most of the game with only two defensive linemen on the field in an attempt to defend the Saints' spread passing attack.

▶at Carolina Panthers (9/18): Saw action on 13 plays on defense and also contributed on special teams...Recorded one tackle.

▶at Chicago Bears (9/25): Appeared in a reserve role on defense and tallied

two tackles (one solo).

▶vs. Denver Broncos (10/2): Saw his most extensive playing time of the season, appearing on 20 plays and making three tackles (two solo) in reserve duty.

▶at Atlanta Falcons (10/9): Finished with a season-high four tackles (two solo, one for loss) as part of a defensive front that helped limit powerful Falcons RB Michael Turner to just 56 yards on 16 carries (3.5 avg.) during the game...Impressive tackle for loss came on the first play of Atlanta's second possession late in the first quarter, when he fought off of a block by veteran TE Reggie Kelly and corraled Turner for a 3-yard loss in the backfield.

▶vs. St. Louis Rams (10/16): Appeared on 28 plays, rotating regularly with DE Jarius Wynn and finished with an assisted tackle.

▶at Minnesota Vikings (10/23): Saw continued playing time with the Packers using both three and four-man fronts to combat the Vikings' powerful running game and registered two tackles (one solo).

# 21 Charles Woodson, CB, 14th Year, Michigan

**2011 Season:** Veteran stalwart CB and jack-of-all-trades in the secondary, has continued to make game-changing, momentum-turning plays in what is his sixth season in Green Bay... Has started all seven games, posting 32 tackles (25 solo), tying for the NFL lead with five INTs and also has a team-high 10 passes defensed...Also has a sack and a fumble recovery. ▶vs. New Orleans Saints (9/8): Joined FS Nick Collins as the only two players on the field for every defensive play...Posted two tackles and a pass defensed, playing primarily as the slot CB in the team's nickel defense... Broke up a QB Drew Brees pass intended for WR Marques Colston on a third down during the Saints' first drive of the second quarter, forcing a FG. ▶at Carolina Panthers (9/18): Started and spent most of the game on the outside away from his familiar slot position in the absence of CB Tramon Williams...Rose the occasion with a trio of takeaway plays that ultimately turned the tide in Green Bay's favor...The three takeaway plays came in a span of four Carolina possessions between the second and third quarters that helped the Packers turn a 13-7 deficit into a 20-13 lead...Recorded eight tackles (six solo), two INTs and a fumble recovery, the sixth two-INT and third three-takeaway game of his brilliant career...At 34 years, 346 days old, became the oldest Green Bay player to record a two INT game since Tom Brown did so at Tampa Bay on 12/3/89 at 36 years, 321 days old...The first INT came with 3:11 remaining in the second guarter...Passed WR Steve Smith off to FS Nick Collins who was playing a deep zone, but quickly identified the receiver running a corner route...Knowing he had Collins deep, he ran full speed vertically before darting toward the sideline underneath Smith, undercutting the route and diving to intercept rookie QB Cam Newton at the Green Bay 36-yard line...Stung the Panthers again two possessions later early in the third quarter...This time, trailed Smith on a shallow crossing route, waiting for the perfect time to burst in front of the WR to pick off the high throw by Newton at the Carolina 25, returning it 5 yards before being wrestled out of bounds by Smith...Play marked the 49th INT of his career...On the next possession gave a completion to Smith on a deep-in, but pursued the play to the opposite sideline where SS Morgan Burnett dislodged the football and Woodson recovered it, the 10th fumble recovery of his career.

►at Chicago Bears (9/25): Returned to his position in the slot with WIlliams back in the lineup on the outside and played all 54 defensive snaps...Also saw time at safety in some of the team's various sub-packages in the absence of the injured Nick Collins (neck)...Finished with three tackles (two solo), and his support in the run game from the slot helped the defense post what tied for the fourth-lowest single-game net rushing total in franchise history (13 yards on 12 attempts, 1.1 avg.).

▶vs. Denver Broncos (10/2): Finished with five tackles (four solo) and an INT that he returned 30 yards for a TD in the first quarter...The INT was the landmark 50th of his career as he became just the 37th player in league history to eclipse the half-century mark...Play served as the 11th INT-TD of his career, moving him into a tie for second place all-time behind only Rod Woodson (12)...Now has six straight seasons with an INT-TD, further extending the NFL record he set last year, as no player has ever had more than four...On the play, changed the coverage just before the snap, taking

the trailing WR Eric Decker into the flat out of a stack formation...Identified the route and broke hard on QB Kyle Orton's throw, undercutting the route and securing the ball at the 30-yard line before charging ahead to the end zone to push Green Bay's lead to 14-3 late in the first quarter.

▶at Atlanta Falcons (10/9): Posted four tackles (three solo) and helped contain Atlanta's explosive pass offense to just 167 yards on 31 attempts... The Falcons' talented receiving trio of TE Tony Gonzalez, WR Julio Jones and WR Roddy White combined for just 13 catches for 126 yards (9.7 avg.) against the Green Bay secondary and were held off the scoreboard completely in the second half.

▶vs. St. Louis Rams (10/16): Recorded four tackles (three solo) and his first sack of the season, as part of a defense that kept St. Louis out of the end zone for the balance of the game...One of his tackles was a third-down stop of WR Greg Salas after a 3-yard gain in the second quarter that forced a punt...The Green Bay offense scored for the third consecutive time on the ensuing possession to extend the lead to 24-0...Registed the 14½ sack of his career on the Rams' next drive, a two-minute, no-huddle series just before halftime...On the play, knifed between RT and RG and fought off a block by RB Steven Jackson to drop QB Sam Bradford for a 6-yard loss.

▶at Minnesota Vikings (10/23): Tied for the lead in the secondary with six tackles (five solo), posted a career-high six passes defensed and added his NFL-leading fourth and fifth INTs on back-to-back third guarter possessions to help the franchise to a 7-0 start for the first time since 1962... First of his passes defensed came on a third-and-4 on Minnesota's third possession when he was matched against Percy Harvin in the right flat, colliding with the WR as the ball arrived to break up the play...Recorded his first INT when he was matched in coverage against TE Visanthe Shiancoe on another out-route on a third-and-4 on the Vikings second drive of the third quarter...Undercut the route as the TE broke for the sideline and stepped in front of the throw, intercepting it with his momentum carrying him out of bounds, prohibiting a return...Second INT came three plays later on Minnesota's next possession...On the play, trailed WR Michael Jenkins on a deep crossing route out of the right slot, again undercutting the throw and picking it off in front of the WR and returning it 25 yards to set up what was ultimately K Mason Crosby's franchise record 58-yard FG that extended the lead to 33-17...Game marked the sixth multi-INT game of his Green Bay career, tying him for fourth all-time in team history with S LeRoy Butler...Now has 35 career INTs as a Packer, one shy of tying S Darren Sharper for the fifth most in team history...Broke up two other passes on the Vikings' final drive of the fourth guarter, first on a slant intended for WR Devin Aromashodu and then later on a deep-in by WR Greg Camarillo, coming in each time as the ball arrived to break up the plays...Drive ended with a punt and the Packers ran out the remaining 2:30 of the game clock for the win.

## 94 Jarius Wynn, DE, 3rd Year, Georgia

**2011 Season:** Developing young veteran who has been pressed into starting duty in place of the injured Mike Neal (knee) in the season's earlygoing...Has appeared in all seven games with four starts, having recorded career highs with 18 tackles (12 solo) and three sacks from the DE position...Sack total is tied with LBs Desmond Bishop and Clay Matthews for the team lead.

▶vs. New Orleans Saints (9/8): Had arguably his finest performance as a pro, seeing extended playing time in the absence of Neal (knee) and tallying a then career-high four tackles (all solo, including one for loss) and a sack... On his sack, came from a standing position outside of LT Jermon Bushrod, delaying his rush to the outside and then working back in to drop QB Drew Brees at the line of scrimmage...Tackle for loss came on an equally impressive play where he fought off an initial block by LG Carl Nicks, identified a screen pass to RB Darren Sproles, quickly attacking it and hitting the ball-carrier for a loss of four yards...Also made back-to-back plays to force a turnover on downs late in the third quarter...On third-and-1, got significant push on TE David Thomas at the line, allowing Bishop to fly in untouched to make the hit on RB Mark Ingram, stopping him for no gain...On the ensuing fourth-down attempt, shed a cut block by Thomas and pressured Brees along with LB Clay Matthews, forcing a throw-away that led to New Orleans' surrendering of the possession.

▶at Carolina Panthers (9/18): Started his first career game, at RDE, with the defense opening in its base 3-4 alignment...Saw action on a career-high 59 plays and topped his previous week's career-high output with a personal-best five tackles (three solo) on the afternoon...Committed to improving against the run, he shed G Geoff Hangartner and dropped RB Jonathan Stewart after a gain of 1 yard on a second-down play in the first quarter, forcing a third-and-long...Part of a stingy front that allowed the Panthers' notable RB tandem of Stewart and DeAngelo Williams to rush for just 18 yards on 11 carries (1.6 avg.) during the game.

▶at Chicago Bears (9/25): The team's leading sack-man through three games, posted the first two-sack game of his career against the rival Bears...First sack came on a first down at the beginning of the third quarter, when he lined up as the RDE in the base 3-4 front...Came through unblocked as part of a 5-man pressure and took down QB Jay Cutler for an 8-yard loss...The play created both a second- and third-and-long and an eventual punt...Made his second sack just two drives later, when he lined up outside the shoulder of LT J'Marcus Webb and used an upfield rush... Used his momentum and leverage to shove Webb aside and create separation, then changing direction to move forward into the pocket to drop Cutler for another 8-yard loss...Was credited with three tackles (two solo) during the game and doubled his previous career sack total (1½ between 2009-10) three games into the young season.

▶vs. Denver Broncos (10/2): Finished with three tackles (two solo, one for loss) on the afternoon...Tackle for loss came on Denver's the final drive of the game when he fought off a block from G Chris Kuper and dropped RB Lance Ball for a 1-yard loss.

►at Atlanta Falcons (10/9): Started and saw action on 33 plays, posting two tackles (one solo) as part of a defense that held the Falcons to just 251 total yards of offense, including 108 in the second half when they were kept off the scoreboard entirely.

▶vs. St. Louis Rams (10/16): Saw action on 33 plays while rotating with DE C.J. Wilson and was credited with one assisted tackle...Helped the defense force five punts and three turnovers on downs and freed up LBs A.J. Hawk and Bishop to combine for 33 tackles on the afternoon.

►at Minnesota Vikings (10/23): Appeared on 12 defensive plays but did not record any statistics.

## 58 Frank Zombo, LB, 2nd Year, Central Michigan

**2011 Season:** Second-year LB who was competing to start at the ROLB position opposite Clay Matthews during the 2011 training camp when he suffered a broken scapula in warm-ups prior to the second exhibition contest vs. Arizona (Aug. 19)...Spent the remainder of the preseason and the first three weeks of the regular season rehabilitating his injury before returning to practice in Week4 leading up to the Denver game...Made his 2011 debut vs. St. Louis in Week 6, but hyperextended his knee during the game

►vs. New Orleans (9/8) - at Atlanta Falcons (10/9): Inactive with shoulder blade injury suffered during the preseason.

▶vs. St. Louis Rams (10/16): Returned to the lineup for the first time since Week 2 of the preseason, making his regular-season debut in rotation with LB Erik Walden at the ROLB position...Appeared on 34 defensive plays and finished with five tackles (four solo) as part of a defense that kept the opponent out of the end zone for the first time in 2011...Suffered a knee injury during the game, playing through it, but would miss time during the ensuing practice week.

►at Minnesota Vikings (10/23): Inactive (knee) with the injury suffered during his first playing time of the season vs. St Louis the week before.