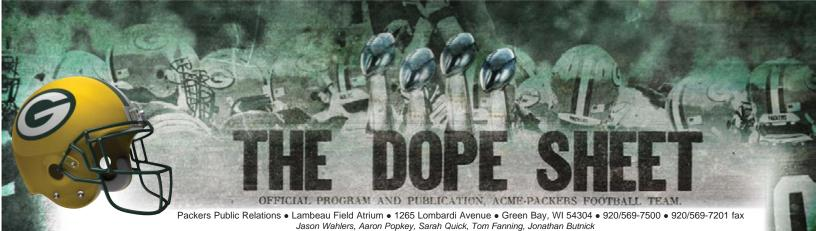
PACKERS WEEKLY MEDIA INFORMATION PACKET

RAIDERS

Riddet

The

GREEN BAY PACKERS VS OAKLAND RAIDERS SUNDAY, DECEMBER 11, 2011 @ 3:15 PM CST - LAMBEAU FIELD



VOL. XIII; NO. 21

GREEN BAY, DEC. 6, 2011

WEEK 14

OAKLAND (7-5) AT GREEN BAY (12-0) Sunday, Dec. 11 • Lambeau Field • 3:15 CST

12-0 PACKERS TO TAKE ON RAIDERS AT LAMBEAU FIELD

Green Bay returns home after back-to-back road games to host the Oakland Raiders at Lambeau Field, the first meeting between the teams since 2007.

This past Sunday, Green Bay clinched the NFC North with its win over the N.Y. Giants and Detroit's loss at New Orleans. It marked the first division title for the Packers since 2007.



- The Packers can clinch a first-round bye in the playoffs with a victory over the Raiders on Sunday.
- The Packers' win over the Giants was their seventh road victory of the season, a franchise record. It topped the previous single-season mark of six road wins in 2004 and 2007.
- The Packers are off to a 12-0 start for the first time in franchise **history**. They are just the ninth team in NFL history to begin the season with 12 consecutive victories.
- Including playoffs, the Packers have won 18 straight games, the longest winning streak in team history (12-game streak in 1961-62). It is tied for the second-longest winning streak in NFL history, including the postseason, behind only the 2003-04 New England Patriots (21 games).
- The Packers' streak of 14 straight wins in the regular season (2010-11) is a **franchise record**, topping the previous mark of 11-game streaks in 1928-29 and 1961-62. Green Bay has also set a single-season franchise record with 12 straight regular-season wins in 2011, topping the previous mark of 10 in 1929 and 1962.
- This marks the second regular-season winning streak of eight or more games during Head Coach Mike McCarthy's tenure (eight-game streak in 2006-07).
- Green Bay holds a 6-5 edge in the all-time series with Oakland, which includes the Packers' victory over the Raiders in Super Bowl II. The Raiders won five straight games in the series from 1972-87, but Green Bay has won the last five meetings between the teams.
- Ironically, the last time Green Bay and Oakland met, it was also in Week 14 at Lambeau Field. The Packers won that '07 contest, 38-7, as they clinched the NFC North title in front of their home crowd.

HOME COOKING

The Packers have won 10 straight contests at Lambeau Field and 16 of their last 17 at home. It is the longest regular-season home winning streak by Green Bay since an 11-game streak from 2001-02 and the longest current home winning streak in the NFL.

- ► Green Bay's 16-1 (.941) home mark since Week 10 of 2009 is tied for No. 1 in the NFL over that span with New England (16-1).
- The Packers are off to their first 5-0 start at home since 2002. That season, Green Bay went on to post a perfect 8-0 mark at Lambeau Field.
- The Packers are one of only three teams in the league that are unbeaten at home this season (Baltimore, New Orleans).
- Green Bay is averaging 39.0 points per game at home this season, No. 2 in the NFL behind only New Orleans (39.8). The Packers' franchise record is 38.0 ppg at home in 1942.

WITH THE CALL

The Packers make their second of two appearances this season on CBS. The network will air the contest to the majority of the country.

▶ Play-by-play man **Jim Nantz** and color analyst **Phil**



- Simms will have the call from the broadcast booth. ▶ Milwaukee's WTMJ (620 AM), airing Green Bay games
- since 1929, heads up the 52-station Packers Radio Network, with Wayne Larrivee (play-by-play) and two-time Packers Pro Bowler Larry McCarren (color) calling the action. The duo enters its 13th season of broadcasts together across the Packers Radio Network, which covers 43 markets in five states.
- The broadcast is also available on Sirius Satellite Radio (Channel 86, WTMJ feed) as part of the network's NFL Sunday Drive.

DECILLAD SEASON

▶ DIRECTV subscribers can watch the game in HD on Channel 705.

	REGULAR SEASON	
Date	Opponent Time	тν
Thu., Sept. 8	NEW ORLEANS SAINTSW, 42-34	(70,555)
Sun., Sept. 18	at Carolina PanthersW, 30-23	(73,167)
Sun., Sept. 25	at Chicago Bears	(62,339)
Sun., Oct. 2	DENVER BRONCOS (Gold Pkg.)W, 49-23	(70,529)
Sun., Oct. 9	at Atlanta FalconsW, 25-14	(69,576)
Sun., Oct. 16	ST. LOUIS RAMS	(70,604)
Sun., Oct. 23	at Minnesota VikingsW, 33-27	(63,946)
Sun., Oct. 30	Open Date	
Sun., Nov. 6	at San Diego Chargers	(68,908)
Mon., Nov. 14	MINNESOTA VIKINGS	(70,519)
Sun., Nov. 20	TAMPA BAY BUCCANEERS (Gold Pkg.) W, 35-26	(70,498)
Thu., Nov. 24	at Detroit LionsW, 27-15	(66,263)
Sun., Dec. 4	at New York GiantsW, 38-35	(80,634)
Sun., Dec. 11	OAKLAND RAIDERS 3:15 p.m.	CBS
Sun., Dec. 18	at Kansas City Chiefs *12 noon	FOX
Sun., Dec. 25	CHICAGO BEARS	NBC
Sun., Jan. 1	DETROIT LIONS *12 noon	FOX
*—Start time ar	nd broadcast may shift due to NFL flexible sch	eduling

NFL POSTSEASON DATES

Jan. 7-8	AFC and NFC Wild Card Playoffs
Jan. 14-15	AFC and NFC Divisional Playoffs
Jan. 22	AFC and NFC Championship Games
Jan. 29	AFC-NFC Pro Bowl at Aloha Stadium, Honolulu
Feb. 5Super Bowl	XLVI at Lucas Oil Stadium, Indianapolis, Indiana

PUT IT ON THE BOARD

The Packers are off to their most prolific scoring start in franchise history (since 1921):

<u>Season</u>	Points Through 12 Games
1. 2011	420
2. 1962	364
3. 1961	346

- ► The Packers are just 42 points shy of breaking the single-season franchise record of 461 points in 2009. They are on pace for 560 points this season.
- Green Bay's point total through 12 games ranks No. 5 among NFL teams since the 1970 AFL-NFL merger:

<u>Team</u>	Points Through 12 Games
1. New England, 2007	469
2. New Orleans, 2009	440
3. St. Louis, 2000	436
4. Indianapolis, 2004	431
5. Green Bay, 2011	420

► Green Bay checks in at No. 1 in the league through Week 13 with an average of 35.0 points per game. The last time the Packers led the league in scoring was 1996 at 28.5 points per game:

Team	Points Per Game
1. Green Bay	35.0
2. New Orleans	32.8
3. New England	30.2
4. Detroit	27.8
5. Houston	25.8

- ► The Packers have outscored their opponents 420-262 this season, a 158-point differential that ranks **No. 1 in the NFL.**
- Green Bay has outscored its opponents by an average margin of 14.2 points this season (35.0-20.8), which leads the NFL.
- The Packers have scored on 65 of 133 offensive possessions (46 TDs, 19 FGs), a scoring efficiency of 48.9 percent that ranks No. 2 in the NFL.
- ► The Packers have scored at least 24 points in each game, a 12-game streak that tops an eight-game one (Sept. 22-Nov. 10, 1963) for the longest single-season streak in franchise annals.
- ► Green Bay is the **only team in the league** to score at least 24 points in every game this season.
- ► The Packers' 49 points in Week 4 vs. Denver were the most since Oct. 9, 2005 (52 vs. New Orleans), and gave Green Bay two 42-point games in the first four contests, a **franchise first** (since 1921).
- Green Bay's 45 points at San Diego in Week 9 was the second-highest point total on the road during Head Coach Mike McCarthy's tenure behind only the 48 posted at Detroit on Sept. 14, 2008.
- ►With four games remaining this season, the Packers have already recorded a franchise-record four games with 42-plus points:

<u>Season</u>	42-Point Games
1. 2011	4
2. 1962	3
3. Seven times	2

- ► With the four games with 42-plus points, the Packers are tied for the second-best single-season mark since the 1970 AFL-NFL merger behind only the 1971 Dallas Cowboys (five games).
- The Packers scored 28 points in the first half in Week 9 at San Diego for a franchise-record third time this season. The other 31 teams in the NFL have combined for six 28-point first halves this season.
- ► Green Bay has had four games this season with 24-plus points in the first half, the first time it has accomplished that feat since 1983.
- Under McCarthy, Green Bay has a 36-2 mark (.947) in the regular season when it scores 30 or more points.
- ► The Packers have gotten off to some fast starts this season by scoring 217 points in the first half and 101 points in the first quarter.

<u>Team</u>	First-Half Scoring
1. Green Bay	217
2. Houston	194
3. New Orleans	193

Team	First-Quarter Scoring
1. Green Bay	101
2. Houston	90
3. Minnesota	81

This season, the Packers have had 16 different players score a touchdown, the most in the NFL and the most by Green Bay since the team had 18 players get into the end zone in 2008.

<u>Team</u>	Players Scoring TD
1. Green Bay	16
2. Chicago	14
3t. N.Y. Jets, Tennessee	13

STAT OF THE WEEK

- When LB Clay Matthews intercepted Giants QB Eli Manning at New York on Sunday and returned the pick 38 yards for a score, it marked the third straight season that Matthews had scored a defensive TD.
- By doing so, Matthews became the first player in franchise history to score a defensive TD (interception or fumble return) in each of his first three seasons in the league.
- ►In his first start as a rookie in 2009, Matthews stripped Vikings RB Adrian Peterson and returned the fumble 42 yards for a score at Minnesota. Last season vs. Dallas in Week 9, Matthews intercepted QB Jon Kitna and returned the pick 62 yards for a touchdown.
- Matthews' interception on Sunday at New York gave him a pick in each of the past two games as he became the first Green Bay linebacker to register an interception in back-to-back games since Nick Barnett did so in 2003 (Weeks 2-3).
- Matthews is one of only two NFL linebackers (Miami LB Kevin Burnett) to record an interception for a score each of the past two seasons.
- Matthews' INT return for a TD was the Packers' fourth of the season (No. 1 in the NFL) and the team's 21st in the regular season since Head Coach Mike McCarthy took over in 2006 (No. 1 in the NFL).

RAIDERS AT PACKERS - WEEK 14

ON ALL CYLINDERS

For the sixth consecutive season, the Packers find themselves in familiar territory as one of the most productive offenses in the league.

Through Week 13, Green Bay ranks No. 4 in the NFL in total offense:

<u>Team</u>	Yards Per Game
1. New Orleans	448.7
2. New England	423.8
3. Philadelphia	412.6
4. Green Bay	405.3
5. Carolina	397.6

- ► The Packers registered at least 390 yards of total offense in the first seven games this season, the first time in franchise history they accomplished that feat in seven straight games at any point in a season.
- Green Bay is the only team in the league to post at least 345 yards of offense in every game this season. Dating back to last season, the Packers have registered 345-plus yards of offense in 20 of their last 24 regular-season games.
- ► The Packers rank No. 3 in the NFL this season with an average of 308.8 passing yards per game:

<u>Team</u>	Passing Yards Per Game
1. New Orleans	325.3
2. New England	316.6
3. Green Bay	308.8
4. N.Y. Giants	296.1
5. Detroit	281.3

Green Bay ranks No. 2 in the NFL in yards per play at 6.49, well above its 5.73-yard average in 2010 that ranked No. 6 in the NFL:

<u>Team</u>	Yards Per Play
1. New Orleans	6.51
2. Green Bay	6.49
3. New England	6.34
4. Philadelphia	6.25
5. Carolina	6.16

► The Packers are on pace for 6,485 total yards this season. A look at the top team marks in franchise history (two of the top four have come during Head Coach Mike McCarthy's tenure):

<u>Season</u>	Total Yards
1. 2004	6,357
2. 1983	6,172
3. 2009	6,065
4. 2007	5,931

- ► In each of the previous five seasons under McCarthy, the offensive play-caller, the Packers have finished in the top 10 in total offense. New Orleans is the only other team to accomplish the feat over that span.
- ▶ Wth an average of 358.1 yards per game, Green Bay checked in at No. 9 in the team offensive rankings in 2010.
- ► That included the No. 5 passing offense at 257.8 yards per contest, following up an average of 261.3 net passing yards per game in 2009. It was the **first time in franchise history** that the Packers have averaged 250.0 net passing yards in back-to-back seasons.

LEADING LATE

The Packers made history last season by becoming the first team since the 1970 AFL-NFL merger to never trail by more than seven points in a game all season, and they have set another NFL mark during their franchise-record winning streak.

During their current 18-game winning streak (including playoffs), the Packers have never trailed in the fourth quarter. That is the longest winning streak in NFL history by a team that never trailed in the fourth quarter over that span, according to the Elias Sports Bureau:

Team	Winning Streak
1. Green Bay, 2010-11	18
2. Washington, 1942-43	13
3. Seven teams	11

- Green Bay has only been tied with its opponent in the fourth quarter twice over that span. The first came last season in Week 17 at Lambeau Field when the game vs. Chicago was knotted at 3 briefly in the fourth quarter. The second came this past Sunday at the N.Y. Giants when New York tied the game at 35 with 58 seconds remaining before the Packers kicked the game-winning field goal in the closing seconds.
- ► Last season, when the Packers never trailed by more than seven points all season (including playoffs), they became the first club since the 1942 Redskins to accomplish that feat and finish the season off with a championship.

DANDY DOZEN

For the first time in franchise annals, the Packers are off to a 12-0 start. ► A look at the best starts in team history:


<u>Season</u> 1. 2011 2t. 1929	<u>Start</u> 12-0	Record/Season Result ??
2t. 1929	10-0	Won NFL Championship
2t. 1962	10-0	Won NFL Championship

Green Bay is one victory shy of tying the franchise record for the most wins in the regular season:

<u>Season</u>	Wins/Regular Season
1t. 1962, 1996, 1997, 2007	13
5t. 1929, 1931, 2001, 2002, 201	1 12

- ► The Packers are just the **second defending Super Bowl cham pion** to start the season with at least 12 straight wins. The 1998 Denver Broncos opened the season with a 13-0 record on their way to a 14-2 finish and a Super Bowl XXXII title.
- ► With the 12 consecutive victories this season, the Packers have posted the longest single-season winning streak in the regular season in team history:

<u>Season</u> 1. 2011	Consecutive Wins/Season 12
2t. 1929, 1962	10
4t. 1931, 1936	9
6t. 1930, 1941, 1963	8



Streaks: The Packers have won five straight. Last meeting, regular season: Dec. 9, 2007, at Lambeau Field; Packers won, 38-7

COACHES CAPSULES

Mike McCarthy: 64-34-0, .653, (incl. 5-2 postseason); 6th NFL season Hue Jackson: 7-5-0, .583; 1st NFL season Head to Head: Never met

vs. Opponent: McCarthy 1-0 vs. Raiders; Jackson 0-0 vs. Packers

MIKE McCARTHY...Is in sixth year as the Packers' 14th head coach.

- Having led Green Bay to the playoffs three of his five seasons with the team, he joined Vince Lombardi and Mike Holmgren as the only coaches to guide the Packers to a Super Bowl title with a win over Pittsburgh in Super Bowl XLV.
- ► His .714 winning percentage (5-2) in the postseason is tied for first among active NFL head coaches, matching the mark of New England's Bill Belichick (15-6) and Pittsburgh's Mike Tomlin (5-2).
- One of only two coaches, along with New Orleans' Sean Payton, to have his offense ranked in the top 10 in total yardage each of the last five seasons (2006-10).
- ►Was named Packers head coach on Jan. 12, 2006, his first headcoaching job after 13 years as an NFL assistant.
- ► Honored as the 2007 Motorola NFL Coach of the Year and NFL Alumni Coach of the Year.
- Became the first Packers coach since Lombardi to lead the team to a championship game in his second season.

HUE JACKSON...Is in first year as the Raiders' 18th head coach.

- Served as Oakland's offensive coordinator in 2010, guiding the Raiders to a No. 6 finish in the league in scoring (25.6 ppg) and a No. 2 ranking in rushing offense (155.9 yards per game).
- Prior to joining the Raiders, spent two seasons (2008-09) as the quarterbacks coach in Baltimore, where he tutored QB Joe Flacco.
- Also spent time as the offensive coordinator in Atlanta (2007), wide receivers coach in Cincinnati (2004-06), the offensive coordinator in Washington (2003) and the running backs coach for the Redskins (2001-02).

THE PACKERS-RAIDERS SERIES

- These clubs first squared off in Miami's Orange Bowl for the league's second Super Bowl title in January 1968. Behind four Don Chandler field goals and another MVP performance from quarterback Bart Starr, the Packers won their second consecutive Super Bowl title in Vince Lombardi's final game as head coach for Green Bay. In his nine-year reign as Green Bay's coach, Lombardi won six Western Conference championships, five NFL titles and two Super Bowls.
- ► Between 1972-87, the Raiders won all five games between the two clubs. Also during that era, the Raiders on three Super Bowl titles.
- ► The Packers won their first game against the Raiders since Super Bowl II in 1990 against the Raiders in Los Angeles. The club had moved from Oakland to Los Angeles after the 1981 season and would return to the Bay Area after the 1994 season.
- ► Green Bay ended an 11-year postseason drought by defeating the Raiders, 28-0, on Dec. 26, 1993, at Lambeau Field.

NOTABLE CONNECTIONS

Packers CB Charles Woodson spent the first eight seasons of his career (1998-2005) in Oakland and was a four-time Pro Bowl selection with the Raiders...Packers assistant head coach/inside linebackers Winston Moss played LB for the Raiders for four seasons (1991-94)...Packers secondary-safeties coach Darren Perry coached defensive backs for the Raiders for two seasons (2007-08) before coming to Green Bay in '09...Perry and Packers outside linebackers coach Kevin Greene were teammates of Raiders defensive backs coach Rod Woodson with the Steelers...Packers defensive coordinator Dom Capers held the same position in Pittsburgh when all three played for the Steelers...Rod Woodson and Greene were also teammates in San Francisco for a season...Charles Woodson and Rod Woodson were teammates in Oakland for two seasons (2002-03)... Perry was a teammate of Raiders assistant offensive line coach Steve Wisniewski at Penn State...Packers director-football operations Reggie McKenzie was a 10th-round selection of the then-Los Angeles Raiders in 1985 and played four seasons (1985-88) for the club...Packers assistant director of college scouting Shaun Herock worked summers as a ball boy for the Raiders as a youth...Packers college scout Sam Seale played for the Raiders for five seasons (1984-97, 1992)...California natives on the roster include QB Aaron Rodgers (Chico), LB Desmond Bishop (Fairfield), CB/S Jarrett Bush (Vacaville), C/G Evan Dietrich-Smith (Salinas), CB Davon House (Palmdale), WR James Jones (San Jose), LB Clay Matthews (Aguora Hills) and LB Vic So'oto (Carlsbad)...California natives on the coaching staff include offensive line coach James Campen (Sacramento), special teams assistant Chad Morton (Torrance) and assistant wide receivers/special teams coach John Rushing (Merced)... Packers head coach Mike McCarthy coached in Kansas City with Raiders offensive coordinator AI Saunders and was with the Chiefs when Raiders defensive backs coach Kevin Ross played for Kansas City...Rodgers played at the University of California when Raiders defensive line coach Mike Waufle was on the staff there...Packers running backs coach Jerry Fontenot played for the Bengals in 2004 when Raiders head coach Hue Jackson and defensive coordinator Chuck Bresnahan were on Cincinnati's coaching staff...Jackson and Packers secondary-cornerbacks coach Joe Whitt Jr. coached on the Atlanta staff together in 2007...Packers special teams coordinator Shawn Slocum tutored Raiders P Shane Lechler at Texas A&M...Raiders S Matt Giordano appeared in five games for the Packers in 2009 and played with Rodgers at California...Raiders CB Chris Johnson was a seventh-round draft pick by Green Bay in 2003; he spent the '03 campaign on injured reserve and was on the active roster for part of the '04 season...Whitt helped bring Raiders RB Michael Bush to the University of Louisville when he served as the Cardinals' recruiting coordinator...Former college teammates include Matthews and Raiders TE David Ausberry (Southern California), Packers QB Matt Flynn and Raiders T Joe Barksdale (Louisiana State), Packers CB Pat Lee and Raiders QB Jason Campbell and LB Quintin Groves (Auburn), Packers CB Sam Shields and Raiders TE Richard Gordon and CB DeMarcus Van Dyke (Miami), Packers C Scott Wells and T Chad Clifton and Raiders DT John Henderson (Tennessee), Packers TE Jermichael Finley and Raiders DE Lamarr Houston and S Michael Huff (Texas), Packers TE D.J. Williams and G/T Ray Dominguez and Raiders RB Darren McFadden (Arkansas), Packers T Bryan Bulaga and Raiders TE Brandon Myers (lowa), and Packers RB Brandon Saine and Raiders QB Terrelle Pryor (Ohio State).

DOPE SHE

LAST MEETING, REGULAR SEASON

Dec. 9, 2007, at Lambeau Field Packers won, 38-7

- ►The Packers ended their two-year absence from the postseason by clinching the NFC North title with the win over the Raiders.
- ►RB Ryan Grant rushed for a career-high 156 yards and a TD on 29 carries (5.4 avg.) and WR Greg Jennings caught two passes for 100 yards, highlighted by an 80-yard TD catch from QB Brett Favre in the third quarter.
- ►CB Will Blackmon posted a pair of touchdowns on special teams, scoring on a 57-yard punt return in the second quarter and recovering a Tim Dwight fumbled punt in the end zone in the third quarter.

RAIDERS AT PACKERS - WEEK 14

AT THE HELM

Having led Green Bay to the playoffs in three of his five seasons as head coach, **Mike McCarthy** joined Vince Lombardi and Mike Holmgren as the only coaches to guide the Packers to a Super Bowl win with a victory over Pittsburgh last season in Super Bowl XLV.

- McCarthy led the Packers to a Super Bowl win in his fifth season in Green Bay, the same point that Holmgren led the Packers for the first time to the NFL title game in 1996.
- McCarthy joined Pittsburgh's Bill Cowher (2005) as the only Super Bowlwinning coaches to lead their respective teams to three road wins as the No. 6 seed in the postseason en route to a world title.
- ► The Packers' 21-14 win at Chicago last season was their second NFC Championship Game appearance in four seasons, the only team in the conference to do so over that span.
- Including playoffs, McCarthy has a 65-34 record since taking over as head coach in 2006, a .657 winning percentage that ranks No. 3 among current NFL head coaches (minimum 50 games):

<u>Coach</u> 1. Mike Tomlin, PIT 2. John Harbaugh, BAL	<u>Winning Pct.</u> .690 (58-26) .672 (45-22)
 John Harbaugh, BAL Mike McCarthy, GB Mike Smith, ATL 	.645 (40-22)
5. Bill Belichick, NE/CLE	.642 (185-103)

- ► Since taking over as head coach in 2006, McCarthy has a 60-32 regularseason record (.652) and a 5-2 mark (.714) in the postseason.
- McCarthy's .714 winning percentage in the playoffs is tied for No. 1 among active NFL head coaches, matching the mark of Belichick (15-6) and Tomlin (5-2). McCarthy trails only the legendary Lombardi (9-1, .900) for the top postseason winning percentage in franchise annals. With the five postseason wins, McCarthy trails only Lombardi and Holmgren (nine each) for the most in Packers history.
- ► With 65 overall wins, McCarthy ranks No. 4 in team history:

<u>Coach</u>	Overall Wins
1. Curly Lambeau, 1921-49	212
2. Vince Lombardi, 1959-67	98
3. Mike Holmgren, 1992-98	84
4. Mike McCarthy, 2006-	65
5. Mike Sherman, 2000-05	59

A look at where the Packers rank in the NFL in winning percentage and wins since 2009 (including postseason):

<u>Team</u>	<u>Winning Pct.</u>
1. Green Bay	.755 (37-12)
2. New Orleans	.750 (36-12)
3. New England	.717 (33-13)

Team 1. Green Bay 2. New Orleans 3. New England	<u>Overall Wins</u> 37 36 33
4t. Baltimore, Pittsburgh	32

SPREAD THE WEALTH

The Packers made history last season with three wide receivers (**Greg Jennings**, **Donald Driver** and **James Jones**) each hitting the 50-catch plateau for the first time in franchise history, and Green Bay has displayed another balanced aerial attack in 2011.

- Through Week 13, all five of Green Bay's wide receivers (Jennings, 65; Jordy Nelson, 48; Driver, 27; Jones, 24; Randall Cobb, 17) have at least 17 catches.
- It marks the first time in franchise history that the Packers have had five different wide receivers catch at least 17 passes, topping the previous record of five WRs with 16-plus catches in 2007.
- In the Week 4 victory over Denver, Jennings, Nelson, Driver and Jones all had TD catches, the first time in franchise history that four different wide receivers caught TD passes in the same game.
- The last time an NFL team had four different listed wide receivers catch touchdown passes in the same game was on Oct. 27, 1991, when the Houston Oilers' foursome of Drew Hill, Haywood Jeffires, Ernest Givins and Tony Jones all caught TD passes against the Cincinnati Bengals.
- ► Green Bay had three different wideouts (Jennings, 103; Nelson, 91; Cobb, 75) hit the 75-yard mark against the Broncos in Week 4. The last time three Packers wide receivers accomplished that feat came on Sept. 23, 2007, vs. San Diego (Jennings, Driver, Jones).
- Jennings, Jones and Nelson have all had 90-plus receiving yards in one or more games this season, the sixth straight season that Green Bay has had three different WRs post 90-yard games on the season.
- ► Among the wide receivers, Jennings leads the way with 929 receiving yards with Nelson (876) and Jones (450) checking in behind him. With Driver (282) and Cobb (255) coming in behind them, the Packers are the only team in the league to have five different wide receivers with at least 250 receiving yards this season.
- The Packers' wide receivers have accounted for 2,792 receiving yards this season, an average of 232.7 per game that leads the NFL, and a league-leading 28 TD catches:

Team	Rec. Yards from WRs
1. Green Bay	232.7
2. N.Y. Giants	207.8
3. Pittsburgh	202.3
Team	Rec. TDs from WRs
1. Green Bay	28
2. Dallas	18
3. N.Y. Giants	17

► Jennings' 79-yard TD catch at Minnesota in Week 7 was the **10th** reception of **70-plus yards by the Packers since 2008**. Jennings and Nelson each have three 70-yard catches and Driver and Jones each have two over that span.

<u>Team</u> 1. Green Bay	<u>70-yard catches (since '08)</u> 10
2. New Orleans	8
3t. Arizona, Dallas	7

► With Jones catching his fifth TD pass of the season in Week 12, he became the fourth Packer (Nelson, Jennings, TE Jermichael Finley) this season to do so. It is just the second time in franchise history (1997) that Green Bay has had four players with five-plus TD receptions.

KEEPING THE CHAINS MOVING

Green Bay's offense utilized a strong finish in 2010 to finish in the top 10 in the league on third down for the fourth straight season, and they have continued that efficiency again this season.

Through Week 13, the Packers are converting at a 49.7-percent clip on third down:

Team 1. New Orleans	Third-Down Conversion Rate 53.2 (83-156)
 Green Bay Pittsburgh 	49.7 (71-143) 47.0 (71-151)
4. San Diego	46.9 (76-162)
5. New England	45.8 (65-142)

- ► In the 42-34 season-opening win over the Saints, the Packers converted 8-of-12 (66.7 percent) third-down opportunities.
- ► In Week 4, the Packers bested that effort by converting 9-of-13 thirddown chances vs. Denver. The 69.2 conversion rate was the best singlegame performance in the regular season since the Packers were successful on 71.4 percent of their opportunities (10-of-14) vs. Cleveland on Sept. 18, 2005.
- ►On third-and-medium (4-6 yards), the Packers check in at No. 2 in the league at 57.7 percent (15-of-26).
- Green Bay ranks No. 2 in the NFL on third-and-long (more than 6 yards) at 40.3 percent (29-of-72).
- ►In the second half of the 2010 season, the Packers converted at a 46.8-percent clip (52-of-111) on third down, helping them finish No. 8 in the NFL at 41.5 percent after converting at a 35.1-percent rate in the first half of the season.
- ▶ 2010 was the fourth straight season that the Packers finished in the top 10 in the category, one of only four teams in the league to do so over that span (New Orleans, New England, Indianapolis).
- ►Over the past 20 regular-season games, the Packers have converted at a 50-percent-or-better clip on third down in 11 of those contests (10-1 in those games).
- ► OB **Aaron Rodgers** ranks **No. 1 in the NFL** with a 120.4 passer rating this season on third down (see page 9 for more).
- ►A look at where Green Bay's offense ranks in the NFL on third down since 2009:

<u>Team</u>	Third-Down Conversion Rate
1. New Orleans	48.59 (277-570)
2. New England	45.87 (250-545)
3. Green Bay	45.68 (259-567)
4. San Diego	45.31 (251-554)
5. Atlanta	44.19 (274-620)

- ► This week the Packers will face an Oakland team that ranks No. 26 in the league in third-down defense at 42.0 percent (71-of-169).
- ► Green Bay has converted 55.6 percent (35-of-63) of its third-down opportunities at Lambeau Field this season.

BIG-PLAY WAYS

In his fourth NFL season, WR **Jordy Nelson** has posted career bests in every statistical category.

- ▶ Nelson ranks No. 2 on the team and No. 13 in the NFL with a career-high 876 receiving yards and No. 2 on the squad with a career-best 48 catches.
- ► He caught two TD passes in two straight games (Weeks 10-11), the first Green Bay WR to accomplish that feat since Antonio Freeman (1996).
- ▶ Nelson is tied for the team lead with nine TD grabs, which tops his combined six TD catches in his first three seasons in the league. He is tied for No. 3 in the league in TD receptions.

<u>Player</u>	Receiving TDs
1. Rob Gronkowski, NE	13
2. Calvin Johnson, DET	12
3t. Jordy Nelson, GB; Greg Jennings, G	GB 9

- In Week 6 vs. St. Louis, Nelson moved into a tie for the No. 2 spot in team history for the most 80-yard TD catches with the third of his career. WR Greg Jennings holds the career franchise mark with four.
- All three of those touchdown catches came over an eight-game span in the regular season (Week 16, 2010-Week 6, 2011). According to the Elias Sports Bureau, Nelson is the only NFL player since the 1970 AFL-NFL merger to have three 80-yard TD catches over an eightgame span in the regular season.
- ► Nelson's career-long 93-yard TD catch in Week 6 vs. St. Louis was the fourth-longest catch in franchise history.
- ►With two TD grabs of 80-plus yards already this season, Nelson has tied the single-season franchise record held by Billy Howton (1952), Antonio Freeman (1998), Donald Driver (2002) and Jennings (2007).
- ► Nelson's 18.3-yard receiving average ranks No. 2 in the NFL among players with 40-plus receptions.

<u>Player</u>	Receiving Avg.
1. Vincent Jackson, SD	18.7
2. Jordy Nelson, GB	18.3
3. Steve Smith, CAR	17.9

►Over the last 15 games (including playoffs), Nelson has caught 69 passes for 1,162 yards (16.8 avg.) and 11 TDs.

PLENTY OF 70-YARDERS

On the Packers' opening drive of the second half at Minnesota in Week 7, QB **Aaron Rodgers** connected with wide-open WR Greg Jennings for a 79-yard TD, kicking off a third quarter that saw Green Bay outscore the Vikings, 20-0. For Rodgers, it was his third straight game with a touch-down pass of at least 70 yards.

- According to the Elias Sports Bureau, Rodgers became just the third quarterback since the 1970 AFL-NFL merger to throw a 70-yard TD pass in three consecutive games, joining Cowboys QB Craig Morton (Oct. 25-Nov. 8, 1970) and Saints QB Drew Brees (Dec. 12-26, 2004).
- ► Rodgers **leads the NFL** with his four passes of 70-plus yards this season, and has 10 completions of 70-plus yards since taking over as the starter in 2008, the most in the NFL:

<u>Player</u>	70-yard passes (since '08)
1. Aaron Rodgers, GB	10
2. Drew Brees, NO	8
3. Tony Romo, DAL	6

RAIDERS AT PACKERS - WEEK 14

RODGERS ROLLING

Three quarters of the way into the 2011 season, QB **Aaron Rodgers** is on pace for one of the finest seasons by a quarterback in NFL history.

- ► Rodgers has connected on 288-of-408 passes (70.6 percent) for 3,844 yards and a career-high 37 TDs with five interceptions for a 125.3 passer rating.
- With the 37 TD passes, Rodgers already ranks No. 3 in team history for the most in a season behind only Brett Favre's 39 TD passes in 1996 and his 38 in 1995. Rodgers has set a franchise record this season with nine games with at least three TD passes (Favre, eight games, 1996).
- Rodgers has thrown at least two TD passes in every game, a 12-game streak that is the best in a single season in team history (Favre, eight, 1994). He is just the third QB in NFL history (Johnny Unitas, 1959; Peyton Manning, 2004) to throw at least two TD passes in each of the first 12 games of the season.
- A look at where Rodgers' ranks in passer rating and TD passes through 12 games since the 1970 AFL-NFL merger:

Quarterback	Passer Rating
1. Peyton Manning, IND, 2004	126.3
2. Aaron Rodgers, GB, 2011	125.3
3. Tom Brady, NE, 2007	123.4
Quarterback	<u>TD Passes</u>
1. Peyton Manning, IND, 2004	44
2. Tom Brady, NE, 2007	41
3. Aaron Rodgers, GB, 2011	37

► With eight 300-yard passing games this season, Rodgers has set the single-season franchise record:

	<u>300-Yard Games</u>
1. Aaron Rodgers, 2011	8
2t. Brett Favre, 1995	7
2t. Brett Favre, 2007	7
4t. Don Majkowski, 1989; Brett Favre, 19	99 6

Rodgers has posted a 110-plus passer rating in every game but one this season, which easily tops his career high (six in both 2009 and 2010) and also sets the team record:

Quarterback	110-Rating Games
1. Aaron Rodgers, 2011	11
2. Brett Favre, 2007	8
3t. Aaron Rodgers, 2009, 2010; three ot	hers 6

- Rodgers has connected on 422-of-605 passes (69.8 percent) for 5,571 yards, 51 TDs and just eight INTs for a 121.2 passer rating during the team's 18-game winning streak (including playoffs).
- The Packers have averaged 28.2 points per game in Rodgers' 59 career starts, No. 1 among NFL QBs since 1950 (min. 50 starts):

<u>Quarterback</u> 1. Aaron Rodgers, GB	<u>Points Per Game</u> 28.2
2. Philip Rivers, SD	27.4
3t. Otto Graham, CLE	27.1
3t. Norm Van Brocklin, LA/PHI	27.1

A look at where Rodgers ranks in the NFL this season:

<u>Quarterback</u>	Passer Rating
1. Aaron Rodgers, GB	125.3
2. Tom Brady, NE	105.9
3. Drew Brees, NO	105.5
Quarterback	<u>Touchdowns</u>
1. Aaron Rodgers, GB	37
2t. Tom Brady, NE	30
2t. Drew Brees, NO	30
Quarterback	<u>Yards/Attempt</u>
1. Aaron Rodgers, GB	9.42
2. Tom Brady, NE	8.53
3. Matt Schaub, HOU	8.49
Quarterback	Completion Pct.
1. Aaron Rodgers, GB	70.6
2. Drew Brees, NO	70.4
3. Tom Brady, NE	66.7
1. Aaron Rodgers, GB	70.6
2. Drew Brees, NO	70.4

- ► Rodgers posted a regular-season career-high 408 passing yards in Green Bay's 49-23 win over Denver in Week 4. He became the first QB in team history to record two 400-yard passing games, and now has two of the top four single-game marks in franchise annals.
- Against Denver, Rodgers matched his career high with four TD passes and added a career-best two rushing TDs. He became the **first QB in team history** to post four passing TDs/two rushing TDs in a game.
- Even more noteworthy, Rodgers became the first quarterback in NFL history to register 400 passing yards/four passing TDs/two rushing TDs in a game, according to the Elias Sports Bureau.
- ► With two TD passes at Atlanta in Week 5, Rodgers hit the 100-TD mark as a starter. He accomplished that feat in his 52nd career start, besting the previous franchise mark of 59 starts by Favre. Among active QBs, Rodgers tied with Cowboys QB Tony Romo for the fewest starts needed to hit the 100-TD mark as a starter.
- ► When he hit the 100-TD mark for his career, Rodgers had thrown just 34 interceptions to that point, the fewest in NFL history by a player at the time he threw his 100th career TD pass, according to Elias:

Quarterback 1. Aaron Rodgers, GB	<u>INTs at 100th TD</u> 34
2. Philip Rivers, SD	43
3. Dan Marino, MIA	44

ON A RATING ROLL

QB **Aaron Rodgers** was the **first NFL quarterback** to start a season with 11 straight 110-rating games since the AFL-NFL merger in 1970. No other QB has done it in more than five games to begin a season.

- Rodgers' 11 consecutive 110-rating games was also a single-season NFL record, topping 49ers QB Steve Young's mark of seven straight in 1994.
- ► No quarterback in team history has posted more than five straight 110-rating games in a season, and Rodgers' 11 games with a 110-plus rating is a single-season team record, topping the previous mark of eight by Brett Favre in 2007.
- Rodgers has posted a 100-plus passer rating in every game, a 12-game streak that tops the NFL single-season mark of nine set by Colts QB Peyton Manning in 2004.
- Rodgers is the first NFL quarterback to record a stretch of four (or more) straight 110-rating games in three straight seasons since the AFL-NFL merger in 1970. No other NFL signal-caller over the past 42 seasons has ever posted four straight 110-rating games in back-to-back seasons, let alone three straight like Rodgers has registered.
- Including the postseason, Rodgers has recorded a 110-plus passer rating in 19 of his last 23 starts.
- With a 140.3 rating in Week 10 vs. Minnesota, Rodgers became just the second QB in NFL history to post three consecutive 140-plus rating games (min. 15 attempts) in a season. Rams QB Kurt Warner (1999) is the only other signal-caller to accomplish the feat.
- By posting at least six games with a 110-plus passer rating in each of the last three seasons, Rodgers joins Young (1992-94) as the only quarterbacks since the 1970 merger with at least six 110-rating games in three consecutive seasons.
- ► A look at where Rodgers' ranks in league single-season annals for 110plus passer rating games and 100-plus rating games:

Quarterback 1t. Aaron Rodgers, GB, 2011 1t. Steve Young, SF, 1994 3. Tom Brady, NE, 2007	110-rating games 11 11 10

<u>Quarterback</u>	<u>100-rating games</u>
1t. Aaron Rodgers, GB, 2011	12
1t. Steve Young, SF, 1994	12
1t. Tom Brady, NE, 2010	12

TAKING HIS PLACE AMONG THE GAME'S BEST

Rodgers surpassed the 1,500-attempt plateau for his career last season, the benchmark to qualify for passer rating in the NFL record book.

Rodgers has completed 1,326-of-2,019 passes (65.7 percent) in his career for 16,567 yards and 124 touchdowns with 37 interceptions for a 103.8 passer rating in the regular season, No. 1 in NFL history.

Quarterback 1. Aaron Rodgers, GB 2. Steve Young, TB/SF	Career Passer Rating 103.8 96.8
3. Tom Brady, NE	96.1
4. Tony Romo, DAL	95.8
5. Peyton Manning, IND	94.9

►With a passer rating of 101.2 in 2010, Rodgers became the first quarterback in franchise history to record a 100-plus passer rating in back-to-back seasons (103.2 in 2009).

- ► Rodgers has thrown just 36 interceptions in his three-plus seasons as a starter, a 1.84 interception percentage that leads the league over that span among quarterbacks with 50 or more starts.
- ►A look at where Rodgers ranks in NFL history in career interception percentage:

<u>Quarterback</u>	Career Int. Pct.
1. Aaron Rodgers, GB	1.8
2. Neil O'Donnell, PIT/NYJ/CIN/TEN	2.1
3. Donovan McNabb, PHI/WAS/MIN	2.2

- ►With 3,922 passing yards in 2010, Rodgers brought his total in three seasons as a starter to 12,394. That ranked No. 2 in NFL history behind only Kurt Warner (12,612, 1999-2001) for the most passing yards by a QB in his first three seasons as a starter.
- ► In 2009, Rodgers threw for 4,434 yards as he became the first QB in NFL history to throw for more than 4,000 yards in each of his first two seasons as a starter.
- ► In 59 regular-season career starts, Rodgers has eclipsed the century mark in passer rating 37 times and recorded 22 games of 300-plus yards. His 28 games with a 100-plus passer rating in his first 50 starts set an NFL record among quarterbacks whose careers began since 1970, topping the previous mark of 27 held by Dallas QB Tony Romo.
- Rodgers reached 1,250 completions, 15,000 passing yards and 100 passing TDs in 58 career starts, tied for the fewest starts to reach all three marks among quarterbacks who began their careers in the Super Bowl era (since 1966):

<u>Quarterback</u> 1t. Aaron Rodgers, GB	<u>Starts</u> 58
1t. Tony Romo, DAL	58
1t. Kurt Warner, STL/NYG	58
4t. Peyton Manning, IND	59
4t. Dan Marino, MIA	59

Where Rodgers ranks among active NFL quarterbacks since he took over as the starter in 2008:

Quarterback	Passing Yards
1. Drew Brees, NO	18,108
2. Philip Rivers, SD	16,478
3. Aaron Rodgers, GB	16,238
<u>Quarterback</u>	Passing TDs
1. Drew Brees, NO	131
2. Aaron Rodgers, GB	123
3. Philip Rivers, SD	111
Quarterback	Passer Rating
1. Aaron Rodgers, GB	104.8
2. Tom Brady, NE	103.8
3. Drew Brees, NO	99.7
Quarterback	<u>Yards/Attempt</u>
1. Philip Rivers, SD	8.44
2. Aaron Rodgers, GB	8.28
3. Tom Brady, NE	8.05
Quarterback	25-yard passes
1. Aaron Rodgers, GB	140
2t. Drew Brees, NO	134
2t. Philip Rivers, SD	134

RAIDERS AT PACKERS - WEEK 14

THIRD DOWN IS THE CHARM

Through Week 13, QB **Aaron Rodgers** has connected on 68-of-100 passes (68.0 percent) for 940 yards and eight TDs with one INT on third down. His passer rating of 120.4 on third down ranks **No. 1 in the NFL**:

<u>Quarterback</u>	Passer Rating on 3rd Down
1. Aaron Rodgers, GB	120.4
2. Drew Brees, NO	117.7
3. Ben Roethlisberger, PIT	104.6

- ► Over the final seven games in 2010 (missed Week 15 at New England), Rodgers was No. 2 in the NFL with a 133.7 passer rating on third down, trailing only New England's Tom Brady (136.3) over that span.
- ► In '09, Rodgers ranked No. 1 in the NFL in passer rating on third down at 133.5. No other quarterback in the league threw for as many yards (1,710) or touchdowns (14) on third down as Rodgers, and his passer rating was the best in the NFL since Kurt Warner's 137.3 rating in 1999 with St. Louis.
- ► In 59 career starts, Rodgers has posted a 100-plus passer rating on third down in 34 of those contests.
- A look at some of Rodgers' numbers on third down **since 2009**:

Quarterback	Passer Rating
1. Aaron Rodgers, GB	117.1
2. Tom Brady, NE	108.3
3. Drew Brees, NO	105.0
<u>Quarterback</u>	Passing TDs
1. Drew Brees, NO	36
2. Aaron Rodgers, GB	33
3. Eli Manning, NYG	31
Quarterback 1. Aaron Rodgers, GB 2. Drew Brees, NO 3. Philip Rivers, SD	Yards/Attempt 9.34 8.53 8.45 * min. 100 attempts

COOL UNDER FIRE

QB **Aaron Rodgers** was one of the most effective passers in the league the past two seasons against the blitz, and that strong play has continued in 2011.

- ► According to STATS LLC, Rodgers posted a career-high (min. 10 attempts) passer rating of 151.6 against the blitz (when a defender not lined up on the line of scrimmage rushes the QB, or more than four players rush the QB) in Week 1 vs. New Orleans.
- ►Rodgers connected on 14-of-18 passes (77.8 percent) for 207 yards and two TDs against the Saints. The 151.6 rating topped his previous personal best of 130.4 at Minnesota on Nov. 21, 2010.
- ► The 151.6 rating was the third-best one by a Green Bay QB since 1993 (min. 10 attempts), according to STATS, trailing only Brett Favre's 158.3 rating at Oakland (Dec. 22, 2003) and his 155.9 rating at Carolina (Sept. 27, 1998).
- ► Rodgers posted a 155.8 rating in Week 5 at Atlanta (8-of-9, 168 yards, TD), but fell one attempt short of the required 10 attempts to qualify.

- ► In 2011, Rodgers ranks **No. 1 in the NFL** against the blitz with a 142.9 passer rating (64-of-93, 1,162 yards, 10 TDs, one INT).
- ►A glance at where some of Rodgers' numbers against the blitz rank this season (through Week 12, stats updated on Wednesdays):

<u>Quarterback</u>	Passer Rating
1. Aaron Rodgers, GB	142.9
2. Tom Brady, NE	114.3
3. Alex Smith, SF	107.5
Quarterback	Completion Pct.
1. Aaron Rodgers, GB	68.8
2. Tom Brady, NE	62.0
3. Alex Smith, SF	60.9
Quarterback 1. Aaron Rodgers, GB 2. Eli Manning, NYG 3. Tom Brady, NE	Yards/Attempt 12.49 9.31 9.11 * min. 50 attempts

- Rodgers ranked No. 1 in the league last season (min. 100 attempts) with a 104.5 passer rating against the blitz, completing 111-of-167 attempts (66.5 percent) for 1,503 yards and 11 touchdowns with five interceptions.
- ► In 2009, Rodgers ranked No. 2 in the NFL with a 112.7 rating, just a shade below Saints QB Drew Brees' 112.9 mark. Rodgers threw for 1,699 yards and 11 TDs with three INTs on 125-of-180 passing (69.4 percent).
- Rodgers ranks No. 1 in the league with a 115.9 passer rating against the blitz since 2009. He ranks No. 1 in yards per attempt (9.92) and No. 2 in TDs (32).

IN THE ZONE

This season, Rodgers ranks **No. 2 in the NFL** with a 115.2 passer rating in the red zone. He ranks No. 2 in the NFL with 23 TD passes and hasn't thrown an interception all season.

►A look at where Rodgers ranks in three red-zone categories among active quarterbacks (min. 100 attempts) **since 2008**:

<u>Quarterback</u>	Red-Zone Rating
1. Aaron Rodgers, GB	109.1
2. Peyton Manning, IND	105.6
3. Tom Brady, NE	102.1

<u>Quarterback</u>	Red-Zone TDs
1. Drew Brees, NO	85
2. Aaron Rodgers, GB	78
3. Philip Rivers, SD	70

Quarterback	Red-Zone Comp. Pct.
1. Aaron Rodgers, GB 2. Drew Brees, NO	62.8 61.7
3. Peyton Manning, IND	61.2

JENNINGS FLASHES HOT HANDS

In 2010, **Greg Jennings** was one of the most productive receivers in the NFL over the final 11 games on his way to earning Pro Bowl recognition for the first time in his career, and he hasn't skipped a beat this season.

- Through 12 games, Jennings leads the team in receptions (65), receiving yards (929), and is tied for the team lead with nine TD catches.
- ► Jennings is tied for No. 7 in the NFL in receptions and ranks No. 8 in the league in receiving yardage through Week 13:

Player	Receptions
1. Wes Welker, NE	93
2. Jimmy Graham, NO	75
3. Calvin Johnson, DET	69
4. Roddy White, ATL	68
5. Darren Sproles, NO	67
6. Tony Gonzalez, ATL	66
7t. Greg Jennings, GB	65
7t. Rob Gronkowski, NE	65

<u>Player</u>	Receiving Yards
1. Wes Welker, NE	1,253
2t. Calvin Johnson, DET	1,092
2t. Steve Smith, CAR	1,092
4. Victor Cruz, NYG	1,076
5. Jimmy Graham, NO	1,046
6. Mike Wallace, PIT	977
7. Larry Fitzgerald, ARI	943
8. Greg Jennings, GB	929

►Last season, Jennings registered 1,082 yards and nine TDs on 62 receptions (17.5 avg.) in the final 11 games, an average of 98.4 receiving yards per contest. A look at where Jennings ranks in the NFL since Week 6 last season:

<u>Player</u>	Receiving Yards
1. Mike Wallace, PIT	2,023
2. Greg Jennings, GB	2,011
3. Calvin Johnson, DET	1,921
<u>Player</u> 1. Wes Welker, NE 2. Roddy White, ATL 3. Jason Witten, DAL 4. Greg Jennings, GB	Receptions 153 146 135 127
<u>Player</u> 1. Rob Gronkowski, NE 2. Calvin Johnson, DET 3t. Greg Jennings, GB 3t. Dwayne Bowe, KC	Receiving TDs 21 20 18 18
<u>Player</u>	25-Yard Catches
1. Mike Wallace, PIT	24
2. Greg Jennings, GB	23
3t. Dwayne Bowe, KC	19
3t. DeSean Jackson, PHI	19

► In Week 12 at Detroit, Jennings went over the 6,000-yard receiving mark for his career in his 86th game in a Green Bay uniform, which tied him for the second fewest games needed to reach 6,000 receiving yards in franchise history:

<u>Player</u>	Games To Reach 6,000
1. Sterling Sharpe, 1988-94	84
2t. Greg Jennings, 2006-pres	ent 86
2t. James Lofton, 1978-86	86

- ► Jennings is one of only four players in team history (Sharpe, Antonio Freeman, Billy Howton) to catch at least 12 TD passes in a season twice in a Packers uniform (2007, 2010). Sharpe (1989, 1992, 1994) is the only player to do it three times.
- ► Jennings' 86-yard score against Miami last season in Week 6 marked a career long for him. It was the fourth 80-yard reception of Jennings' career, moving him into the **No. 1 spot** in the franchise record books.
- When it comes to scoring passes, Jennings has an eye-popping average during his career. Of his 49 career touchdown catches in the regular season, 18 (39.1 percent) have been at least 40 yards in length. He has a staggering average of **30.7 yards per TD catch**.
- ►A look at where some of Jennings' numbers over the past four-plus seasons stack up against active NFL players:

<u>Player</u>	40-yard catches (since '07)
1. Greg Jennings, GB	30
2. DeSean Jackson, PHI	24
3. Andre Johnson, HOU	22
<u>Player</u>	25-Yard Catches (since '07)
1. Greg Jennings, GB	58
2. Steve Smith, CAR	56
3. Larry Fitzgerald, ARI	51
Player	TD catches (since '07)
1. Larry Fitzgerald, ARI	47
2. Greg Jennings, GB	46
3. Calvin Johnson, DET	45
0. 04.100	
<u>Player</u>	Receiving Yards (since '07)
1. Larry Fitzgerald, ARI	6,012
2. Roddy White, ATL	6,007
3. Reggie Wayne, IND	5,981
4. Wes Welker, NE	5,789
5. Andre Johnson, HOU	5,682
6. Brandon Marshall, MIA	5,634
7. Greg Jennings, GB	5,519
Player	Receiving Avg. (since '07)*
1. Mike Wallace, PIT	<u>19.0</u>
2. DeSean Jackson, PHI	17.9
3. Devery Henderson, NO	17.8
4. Vincent Jackson, SD	17.5
5. Brandon Lloyd, STL	16.2
6. Greg Jennings, GB	16.1
- J	* min. 150 receptions

RAIDERS AT PACKERS - WEEK 14

DOWN THE MIDDLE

K **Mason Crosby** placed his name atop the franchise record book in Week 7 when he connected on a 39-yard field goal in the second quarter at Minnesota.

With the field goal, Crosby broke Chris Jacke's franchise record for the most consecutive field goals made in the regular season in team history. Dating back to Week 13 last season, Crosby made 23 consecutive field goals in the regular season before his 29-yard attempt in Week 12 vs. Tampa Bay hit the right upright:

<u>Kicker</u>	Consecutive FGs Made
1. Mason Crosby, 2010-11	23
2. Chris Jacke, 1993	17
3. Chris Jacke, 1989-90	15

- Crosby has connected on 19-of-21 field-goal attempts this season, a 90.5 percentage that ranks No. 6 in the NFL.
- It wasn't the only franchise mark that Crosby set in Week 7 at Minnesota. He drilled a 58-yard field goal in the third quarter, the longest field goal in team history.
- ► That topped the previous franchise mark of 56 yards he set at Philadelphia in 2010 and earlier this season in Atlanta in Week 5. The 58-yarder was also the longest ever by a Minnesota opponent.
- Crosby is the only kicker in the NFL with three field goals of 56 or more yards since 2010.
- ► Crosby joins Ryan Longwell (eight seasons) as the only players in franchise history to post five 100-point seasons.
- Crosby is tied for No. 4 among kickers this season with 108 points and ranks No. 6 in the league with 35 touchbacks.

FINDING FINLEY

Through the first four games last season, TE **Jermichael Finley** appeared poised to set franchise records for receptions and receiving yards by a tight end before he sustained a season-ending knee injury.

► In 2011, a healthy Finley has picked up where he left off last season, ranking No. 3 on the team with 42 receptions for 600 yards (14.3 avg.) and six TDs. With the six TDs, Finley has topped his career high (five in 2009) and is tied for No. 4 among NFL tight ends this season:

<u>Tight End</u>	TD Catches
1. Rob Gronkowski, NE	13
2. Jimmy Graham, NO	8
3. Tony Gonzalez, ATL	7
4t. Jermichael Finley, GB	6
4t. Scott Chandler, BUF	6

- Three of those scores came at Chicago in Week 3 as Finley became just the second tight end in franchise history to catch three TD passes in a game. He joined Keith Jackson, who accomplished the feat on Sept. 1, 1996, at Tampa Bay.
- ► Finley was also the first NFL tight end to post a three-TD game since Gronkowski did so in Week 10 last season. Finley is the only TE with a three-TD game this season.
- By hitting the 600-yard receiving mark this season, Finley became just the second tight end in franchise history (Paul Coffman) to post two 600-yard seasons in his career.

►A look at where Finley ranks in receptions and receiving average (min. 30 receptions) among NFL tight ends this season:

<u>Tight End</u>	Rec. Yards
1. Jimmy Graham, NO	1,046
2. Rob Gronkowski, NE	928
3. Fred Davis, WAS	796
4. Jason Witten, DAL	760
5. Tony Gonzalez, ATL	730
6. Jermichael Finley, GB	600
7. Dustin Keller, NYJ	586

<u>Tight End</u>	<u>Rec. Avg.</u>
1. Jake Ballard, NYG	16.27
2. Jermichael Finley, GB	14.29
 Rob Gronkowski, NE Jimmy Graham, NO Dustin Keller, NYJ 	14.28 13.95 13.63

	_					24	
** (*) **	1 P/	ACKE	:RS I		EEKL	Y 🧑	
	20	11 TI	EAM	RAN	KING	S	
INL	J – Ŭ	••••	_/		:		- A
		NF	L Offens	se	NF	L Defens	se
After					•		
Week	Opp.	Total	Rush	Pass	Total	Rush	Pass
1	NO	8	14	9	29T	13	30
2	at Car	9	11	8	30	6	32
3	at Chi	8	10	9	29	1	31
4	DEN	5	15T	5	28	2	31
5 6	at Atl	4	22	4	21	3 5	30
6 7	STL at Min	4 4	24 23	3 3	23	5 9	31 31
8	(bye)	4	23 24	3	27	9 10	31
9	at SD	4	24	3	30	8	31
10	MIN	4	20	3	28	8	31
11	TB	4	21	3	30	12	31
12	at Det	4	28	3	30	13	31
13	at NYG	4	29	3	31	13	31
14	OAK						-
15	at KC				:		
16	CHI						
17	DET				:		
Packers	in 2010	9	24	5	5	18	5
Packers		6	14	7	2	1	5
Packers	in 2008	8	17	8	20	26	12
Packers	in 2007	2	21	2	11	14	12
Packers	in 2006	9	23	8	12	13	17
Packers		18	30	7	7	23	1
Packers		3	10	3	25	14	25
Packers		4	3	16	17	10	23
Packers		12	12	10	12	21	3
Packers		6	21	3	12	16	15
Packers		15	23	8 7	15	8	19
Packers Packers		9 5	21 25	3	19 4	22 4	18 10
Packers		5 4	25 12	3	· 4 · 7	4 20	8
Packers		4 5	11	3 5	1	20	0 1
Packers		7	26	3	14	7	21
Packers		9	19	9	6	3	15
Packers		19	22	18	2	8	7
Packers		15	21	9	23	16	23

PRODUCTION APLENTY INSIDE THE 20

Green Bay had one of the most efficient red-zone offenses in the league in 2010, and the Packers are on their way to another solid ranking this season.

► Through Week 13, the Packers rank No. 4 in the NFL in red-zone efficiency:

Team	Red-Zone TD Efficiency
1. N.Y. Jets	67.6 (25-37)
2. Tennessee	66.7 (18-27)
3. New England	66.0 (35-53)
4. Green Bay	64.7 (33-51)

►In their last five games, the Packers have scored TDs on 17-of-23 trips to the red zone (73.9 percent).

► Green Bay has scored points on 48 of its 51 red-zone trips this season:

<u>Team</u> 1. Green Bay	Red-Zone Scoring Efficiency 94.1 (48-51)
2. Detroit	92.9 (39-42)
Tennessee	92.6 (25-27)
4. Atlanta	90.7 (39-43)

- ►The Packers have been efficient on third down inside the opponent's 20, converting on 50.0 percent of their opportunities (No. 3 in the NFL).
- ► In 2010, Green Bay ranked No. 6 in the league with a touchdown efficiency of 60.4 percent in the red zone. That was the Packers' best conversion rate since finishing No. 2 in the NFL at 65.4 percent in 2003.
- It marked the third straight top-10 finish in the category for the Packers, as they checked in at No. 9 in 2009 (54.8) and No. 6 in 2008 (60.4).
- ►Of the Packers' four best TD-efficiency marks in the red zone since 1995, two have come under Head Coach Mike McCarthy:

<u>Season</u>	Red-Zone TD Efficiency
1. 1995	66.7 (40-60)
2. 2004	65.4 (34-52)
3t. 2010	60.4 (32-53)
3t. 2008	60.4 (29-48)

► Green Bay was the only team in the NFC and one of three teams in the NFL (Indianapolis and Tennessee) to finish in the top 10 in red-zone efficiency each year from 2008-10.

OUTSIDE THE ZONE

In addition to their red-zone success, the Packers have also displayed a high level of production outside that area.

Through Week 13, the Packers rank No. 4 in the league in scoring outside the red zone:

Team	Points Outside Red Zone
1. Dallas	110
2. Denver	106
3. New Orleans	105
3. New Orleans	105
4. Green Bay	102
5. San Diego	100

► In 2010, the Packers were tied for No. 14 in the league with 100 points outside the red zone on the season.

Green Bay is tied for the league lead in touchdowns outside the red zone this season:

<u>Team</u> 1t. Green Bay	<u>TDs Outside Red Zone</u> 13
1t. Denver	13
3. New Orleans	12
4t. Dallas, Houston, N.Y. Gia	ints 11

DYNAMIC DEBUT

Rookie WR **Randall Cobb** made a splash in his pro debut vs. New Orleans with a 108-yard kickoff return for a TD that matched the NFL record, and he has continued to be a threat on both kickoffs and punts. Through Week 13, Cobb checks in at No. 7 in both categories:

<u>Player</u>	Kickoff Return Avg.
1. Joe McKnight, NYJ	32.4
2. Kealoha Pilares, CAR	29.3
3. Sammie Stroughter, TB	28.8
4. Ted Ginn Jr., SF	28.7
5. David Reed, BAL	28.6
6. Antonio Brown, PIT	27.8
7. Randall Cobb, GB	27.6
Player	Punt Return Avg.
<u>Player</u> 1. Devin Hester, CHI	Punt Return Avg. 18.5
1. Devin Hester, CHI	18.5
1. Devin Hester, CHI 2. Patrick Peterson, ARI	18.5 17.5
1. Devin Hester, CHI 2. Patrick Peterson, ARI 3. Javier Arenas, KC	18.5 17.5 13.5
 Devin Hester, CHI Patrick Peterson, ARI Javier Arenas, KC Antonio Brown, PIT 	18.5 17.5 13.5 12.2

- Cobb posted an 80-yard punt return for a TD vs. Minnesota in Week 10, becoming the first rookie in team history to post a punt return for a TD and a kickoff return for a TD in the same season. He also became the first player in team history and the first NFL rookie since the merger to register a 100-yard kickoff return and an 80-yard punt return in the same season.
- ►Cobb added a 55-yard kickoff return in the third quarter against the Vikings to become the first Packer since Travis Williams (at Pittsburgh, Nov. 2, 1969) to post an 80-yard PR and a 55-yard KR in the same game.
- Cobb is tied for No. 3 in the league this season in total kick return TDs:

<u>Player</u>	Total Kick Return TDs
1. Patrick Peterson, ARI	4 (4 PR, 0 KR)
2. Devin Hester, CHI	3 (2 PR, 1 KR)
3t. Randall Cobb, GB	2 (1 PR, 1 KR)
3t. Ted Ginn Jr., SF	2 (1 PR, 1 KR)

- According to the Elias Sports Bureau, Cobb became just the second NFL player to register a touchdown reception and a kickoff return for a score in his pro debut, joining Detroit's Bill Bowman (9-yard reception, 100-yard kickoff return, vs. Chicago on Sept. 26, 1954).
- ►Cobb also joins Williams and Robert Brooks as the only players in franchise history to register a receiving touchdown, a punt return for a TD and a kickoff return for a score in the same season.
- ►With a 55-yard punt return vs. Tampa Bay in Week 11, Cobb became the first Packer since Billy Grimes in 1950 to record a punt return of 55-plus yards in back-to-back games.

RAIDERS AT PACKERS - WEEK 14

THE PRODUCTION CONTINUES

CB **Charles Woodson** enjoyed the finest season of his career in 2009, his first year in the 3-4 scheme, and has continued to make his presence felt ever since.

►Through Week 13, Woodson is tied for No. 2 in the NFL with six interceptions.

<u>Player</u> 1. Kyle Arrington, NE	Interceptions
2t. Charles Woodson, GB	6
2t. Eric Weddle, SD 4. Carlos Rogers, SF	6 5

- ► This is Woodson's fourth season with six-plus INTs as a Packer. He joins Bobby Dillon as the only players in franchise history to accomplish that feat.
- ►In the Week 7 win at Minnesota, he intercepted QB Christian Ponder two times on the afternoon, Woodson's sixth multi-INT game in a Green Bay uniform.

Player 1. Bobby Dillon, 1952-59	Multi-INT Games
2. Don Hutson, 1935-45	8
3. Herb Adderley, 1961-69	7
4t. Charles Woodson, 2006-11	6
4t. LeRoy Butler, 1990-2001	6

In the Week 4 win over Denver, Woodson picked off QB Kyle Orton and returned the interception 30 yards for a TD, his 11th career INT return for a TD to move into a tie for the No. 2 spot in NFL history:

<u>Player</u>	Interception TDs
1. Rod Woodson, 1987-2003	12
2t. Charles Woodson, 1998-2011	11
2t. Darren Sharper, 1997-2010	11

►The INT for a score against Denver gave Woodson 12 defensive scores for his career, which ties him for No. 3 in NFL annals:

Player	Defensive TDs
1t. Rod Woodson, 1987-2003	13 (12 INT, 1 FR)
1t. Darren Sharper, 1997-2010	13 (11 INT, 2 FR)
3t. Charles Woodson, 1998-2011	12 (11 INT, 1 FR)
3t. Aeneas Williams, 1991-2004	12 (9 INT, 3 FR)

- Woodson has now returned an INT for a touchdown in six straight seasons (2006-11), becoming the first player in NFL history to do so. No other NFL player has accomplished the feat in more than four consecutive seasons.
- ► Woodson's nine interceptions for TDs since 2006 rank No. 1 in the league over that span, more than double the total of the nine players tied for the No. 2 spot with four each.
- ► Woodson's nine interception TDs over the past six seasons (2006-11) are tied for the most by a player over a six-year period in NFL history, matching the mark of Houston Oilers safety Ken Houston, who actually recorded nine INT touchdowns over a five-year period (1967-71).

- ►With his first INT for a TD coming in his rookie season of 1998, the time from Woodson's first INT TD to his most recent spans 14 seasons (1998-2011). That ranks tied for No. 3 in NFL history behind only Rod Woodson (1987-2002) and Deion Sanders (1990-2004), according to the Elias Sports Bureau.
- ►His INT return for a score against the Broncos was his ninth career with the Packers, further extending his franchise record. Adderley ranks No. 2 in team annals (seven, 1961-69)
- It was also Woodson's 10th defensive TD (nine INTs, one fumble return) in a Green Bay uniform, which further extended his franchise mark.
- He led the Packers with a career-high five forced fumbles in 2010. He was the only defensive back in the NFL to register four forced fumbles each season in 2009 and 2010.
- ► Woodson is the only Packers defensive back since 1994 to record four forced fumbles in a season, and he has done it twice.
- ► Woodson achieved the highest individual honor bestowed upon a defensive player, taking home *The Associated Press* Defensive Player of the Year award in 2009. He also was named an *AP* first-team All-Pro.
- Woodson's INT return for a TD in Week 4 last season against the Lions was the third straight year that he had returned an INT for a TD against Detroit. He became the **first player in NFL history** to return an interception for a TD in three consecutive seasons against the same team.
- ►Woodson has registered two sacks in 2011, his fourth straight season with two-plus sacks. He is the first defensive back in franchise history (since 1982) to accomplish that feat.
- In 2009, Woodson became the fourth player in NFL history since sacks became an official statistic to record at least nine interceptions and two sacks in a single season.
- There's no doubt Woodson's career has undergone a revitalization since coming to Green Bay. He now has 53 career interceptions, which is second among active NFL players. Of his interceptions, 36 have come in 90 games with Green Bay. In 106 games with the Raiders, he had 17.
- ► A look at where Woodson ranks in several categories since 2008:

<u>Player</u>	Interceptions
1. Charles Woodson, GB	24
2. Ed Reed, BAL	23
3. Asante Samuel, PHI	22
<u>Player</u>	Interception TDs
1. Charles Woodson, GB	7
2t. Three players	4
<u>Player</u>	INT Return Yards
1. Ed Reed, BAL	583
2. Charles Woodson, GB	458
3. Nick Collins, GB	439
Defensive Back	<u>Sacks</u>
1. Roman Harper, NO	11.0
2. Charles Woodson, GB	9.0
3. Brian Dawkins, DEN	8.0
Defensive Back	Forced Fumbles
1. Charles Tillman, CHI	16
2t. Charles Woodson, GB	11
2t. Oshiomogho Atogwe, WAS	11
2t. Bernard Pollard, BAL	11
2t. Roman Harper, NO	11

PICKING PACK

For the sixth straight season, Green Bay finds itself in familiar territory when it comes to interceptions.

Through Week 13, the Packers lead the NFL in interceptions, interceptions for TDs and interception return yards.

<u>Team</u>	Interceptions
1. Green Bay	23
2t. Houston, Kansas City, New England	l 17
5t. Four teams	16

<u>Team</u>	Interception TDs
1. Green Bay	4
2t. Buffalo, Chicago, Denver, Detroit	3

<u>Team</u>	INT Return Yards
1. Green Bay	421
2. N.Y. Jets	358
3. Seattle	351

- ► The Packers have finished in the top six in the league in interceptions every season under Head Coach Mike McCarthy. Last season, Green Bay checked in at No. 2 with 24 interceptions, and in 2009, the Packers led the league with 30 interceptions.
- ► The Packers' 54 interceptions in 2009-10 were the most by the team over a two-year period since the 54 interceptions from 1966-67.
- ►Green Bay recorded 22 interceptions in 2008 (tied for No. 3), 19 in 2007 (tied for No. 6) and 23 in 2006 (No. 3).
- ► The Packers are the **only team in the league** to have three players (Woodson, Peprah, Williams) with four or more interceptions.
- ►The Packers' two INTs for touchdowns in Week 9 at San Diego gave them three for the season, their franchise-record fourth straight season recording at least three interception returns for TDs.
- ► The last NFL team to register four straight seasons with at least three INT returns for TDs was the Los Angeles Rams from 1983-86.
- A look at where Green Bay ranks in several categories since 2008:

<u>Team</u>	Interceptions
1. Green Bay	99
2. Baltimore	80
3t. Philadelphia, New England	74
<u>Team</u>	INT Return Yardage
1. Green Bay	1,901
2. Baltimore	1,283
3. Tennessee	1,161
<u>Team</u>	Interception TDs
1. Green Bay	16
2. Baltimore	11
3t. Buffalo, Tampa Bay	10
<u>Team</u>	INT return average
1. New Orleans	19.6
2. N.Y. Jets	19.3
3. Green Bay	19.2
· · · · · · · · · · · · · · · · · · ·	

KEEPING THEM OUT

Since 2010, the Packers have been one of the best defenses in the league when it comes to keeping their opponents out of the end zone.

- The Packers ranked No. 2 in the league in scoring defense last season, allowing the opposition an average of just 15.0 points per game, as they trailed only Pittsburgh (14.5) in the category. This year, Green Bay ranks No. 17 in the NFL in scoring defense (21.8).
- Since 2010, Green Bay ranks No. 3 in the league in scoring defense at 17.9 points per game.
- Including last year's playoffs, the Packers have allowed 17 or fewer points in 16 of their last 32 games.
- ►Green Bay allowed just 24 TDs last season, the fewest by the Packers since 19 in 1996, and that total was No. 2 in the NFL behind only the Steelers (22).
- The No. 2 scoring ranking last season was the Packers' best mark since they finished No. 1 in the league in that category during the 1996 Super Bowl season (13.1 per game).
- ►Green Bay finished No. 5 in the NFL in overall defense in 2010, allowing an average of 309.1 yards per game, and No. 5 in the league in passing defense at 194.2 yards per game.
- ► With the No. 5 ranking last season and a No. 2 ranking in 2009, the Packers finished in the top five in overall defense in consecutive seasons for the first time since 1968-69.
- ►Green Bay allowed just six rushing TDs in 2010, which ranked No. 3 in the NFL. The Packers' 11 rushing TDs given up from 2009-10 were the fewest in a two-year span in team history.
- ►Under defensive coordinator **Dom Capers**, the Packers thrived in their new 3-4 scheme in 2009, finishing No. 1 against the run and No. 5 against the pass. The previous top ranking in franchise history in run defense came in 1972, when the team finished No. 2.
- ►A glance at where the Packers rank in the NFL in some key statistical categories **since 2010**:

<u>Team</u>	Points Allowed Per Game
1. Pittsburgh	15.3
2. Baltimore	16.5
3. Green Bay	17.9
<u>Team</u>	<u>Opponent Passer Rating</u>
1. Baltimore	72.8
2. Green Bay	73.3
3. N.Y. Jets	73.6
Team	Interceptions
1. Green Bay	47
2. New England	42
3. Chicago	37
Team	<u>Sacks</u>
1. Oakland	80
2. N.Y. Giants	79
3. St. Louis	76
4t. Detroit	75
4t. Pittsburgh	75
6. Green Bay	73

RAIDERS AT PACKERS - WEEK 14

MAKING THEM PAY AFTER TAKING IT AWAY

The Packers were one of the most productive teams in the league from 2008-10 when it came to converting turnovers into points, and they have picked up where they left off through 12 games this season.

► Through Week 13, Green Bay ranks No. 5 in the NFL in takeaway points:

<u>Team</u>	Takeaway Points
1. Detroit	98
2t. Buffalo	96
2t. Houston	96
4. Baltimore	86
5. Green Bay	84

- Since 2008, the Packers rank **No. 1 in the NFL** with 460 points off of takeaways over that span.
- ► The Packers have been productive at Lambeau Field, having scored points off a turnover in 18 of their last 23 home games.
- ► Green Bay finished No. 5 in the NFL with 111 points off of takeaways last season, the Packers' third straight top-5 ranking in the category. The Packers were the **only team in the NFL** to finish in the top 5 in points off of takeaways each season from 2008-10.
- ► The Packers have either won the turnover battle or come out even in the category in every game this season. Geen Bay ranks No. 2 in the league this season with a plus-16 turnover differential.

Team	<u>Turnover Margin (2011)</u>
1. San Francisco	plus-18
2. Green Bay	plus-16
3. Houston	plus-12
4. New England	plus-8
4. New England	plus-8
5. Chicago	plus-7

<u>Team</u>	<u> Turnover Margin (Since 2006)</u>
1. New England	plus-67
2. Green Bay	plus-61
3t. Baltimore, San Dieg	o plus-34

- The Packers posted a plus-10 turnover ratio on the season in 2010 (No. 4 in NFL).
- The Packers have posted at least three INTs for TDs in each of the last four seasons. That is the first time in franchise history that Green Bay has accomplished that feat. The Packers have posted at least three INTs for TDs in five of six seasons under Head Coach Mike McCarthy.
- ▶Green Bay posted 30 INTs and 10 fumble recoveries in 2009, which it turned into 141 points. The 40 takeaways led the NFL, and the 141 points scored off those takeaways tied New Orleans for most in the NFL.
- ► The 30 interceptions led the league and was the team's highest singleseason total since 1981, when it also had 30.
- ▶ During McCarthy's tenure, the Packers have a 45-6 (.882) regularseason record when they come out ahead in the game in turnover ratio, and a 6-20 (.231) record when they lose the takeaway battle. Under McCarthy, Green Bay is 24-3 (.889) when its turnover margin is plus-2 or better.

Turnover Margin	GB Record Since 2006
minus-3 or worse	0-2 (.000)
minus-2	1-7 (.125)
minus-1	5-11 (.313)
even	9-6 (.600)
plus-1	21-3 (.875)
plus-2	10-1 (.909)
plus-3 or more	14-2 (.875)

Green Bay ranks No. 2 in the league this season in total takeaways:

<u>Team</u>	Total Takeaways
1. San Francisco	28
2. Green Bay	27
3. Chicago	25
4t. Seven teams	23

Total Takeaways Since 2008
127
120
117
116
114

FEW FLAGS

One area of emphasis for the Packers last season was reducing penalties, and that focus has continued to pay dividends in 2011.

Through Week 13, Green Bay has been penalized just 60 times for 441 yards.

Team 1. Jacksonville 3. Green Bay	Penalties 57 60	
3t. Buffalo, Indianapolis 5. Miami	61 62	
Team 1 Indiananalia	Penalty Yards 434	
1. Indianapolis 2. Green Bay 3. Jacksonville	434 441 522	

- ► In 2010, the Packers tied for No. 3 in the league with just 78 accepted penalties (4.9 per game), the fewest by a Green Bay team since the league went to a 16-game schedule in 1978. The previous low was 80 penalties in both 1983 and 2001.
- ► That was a 40-penalty drop from 2009, when the Packers were the mostpenalized team in the league with 118 accepted penalties.
- ►Green Bay was whistled for just one penalty in Week 10 vs. Minnesota, its best performance of the season.
- Green Bay's defense ranks No. 2 in the league in fewest penalty yards (132) and the offense ranks No. 5 in the NFL in fewest penalty yards (228).

NOT IN A GIVING MOOD

The Packers have always prided themselves on their ability to take care of the football, an emphasis that has helped place them among the league leaders once again in the category three quarters of the way into the season. ►Through Week 13, Green Bay is tied for No. 2 in the NFL for the fewest

giveaways:

<u>Total Giveaways (2011)</u>
10
11
11
14
14

► In 2009, the Packers set a franchise mark with a league-low 16 giveaways, Since '09, Green Bay has turned the ball over just 49 times, which ranks No. 2 in the league over that span:

Team	Total Giveaways Since 2009
1. New England	47
2. Green Bay	49
3t. Houston	57
3t. San Francisco	57

- ► Their 22 giveaways in 2010 brought the Packers' three-year total (2008-10) to just 59 turnovers. That was the fewest over a three-year span by the Packers since the NFL went to a 16-game schedule in 1978, besting the previous mark of 67 from 1994-96.
- ►When the Packers have turned the ball over the past two seasons, the defense has helped limit opponent scoring following those giveaways.
- ► This season, Green Bay ranks No. 7 in giveaway points allowed:

<u>Team</u>	Giveaway Points (2011)
1. San Francisco	26
2. Miami	30
3. Houston	39
4t. Jacksonville	40
4t. Tennessee	40
6. Seattle	44
7. Green Bay	45

- ► In 2010, the Packers gave up just 39 points following their 22 turnovers on the season, an average of 1.77 points per giveaway that ranked No. 4 in the league. Green Bay's three TDs off of giveaways were tied for No. 2 in the NFL last season.
- ► The Packers' average of 1.77 points off of giveaways last season was the best mark posted by Green Bay since 1.70 in 2000.
- ► Since 2010, Green Bay ranks No. 3 in the league in fewest points allowed off of giveaways:

<u>Team</u>	Giveaway Points (Since 2010)
1. New England	71
2. Baltimore	81
3. Green Bay	84
4. San Francisco	85

- ► Since taking over as the starting quarterback in 2008, **Aaron Rodgers** has recorded 33 games without an interception. In those games, the Packers have a 27-6 (.818) record.
- ►If the Packers don't commit a turnover, they're almost guaranteed to win. They have now won 47 of 51 (.922) regular-season games playing turnover-free football since a loss at Dallas, Nov. 18, 1996. Green Bay's only losses in such games during that stretch came three times against Minnesota, twice in Minneapolis (2005, '08) and once at home (2009), and in Week 15 in 2009 at Pittsburgh.

Giveaways in game	GB Record Since 2006
None	23-3 (.885)
One	19-8 (.704)
Two	13-11 (.542)
Three-plus	5-10 (.333)

BREAKING DOWN THE 53

It's a balanced roster for the Packers, which holds 25 offensive players, 25 defensive players and three specialists.

- ► Of the 53 players on Green Bay's roster, 32 of them (60.4 percent) were drafted by the Packers.
- ► With eight non-drafted free agents on the roster having started their career with Green Bay, 40 of the 53 players (75.5 percent) began their pro career with the Packers. For 47 of the 53 (88.7 percent) players, the only team they have played for in the regular season is Green Bay.
- Seven of the team's draft picks from 2011 made the team, and for the second straight season, so did three non-drafted free agents (S M.D. Jennings, LB Jamari Lattimore and LB Vic So'oto). A pair of non-drafted rookies, G/T Ray Dominguez and RB Brandon Saine, have been elevated to the practice squad during the season.
- ► More than half the players (29) on Green Bay's roster entered the league as a sixth-round or seventh-round pick or as an undrafted player.
- ► Of the 53 players on the roster, 45 of them (84.9 percent) are 28 years old or younger.
- ► For the sixth straight season, the Packers' roster was one of the five youngest teams in the league (based on Kickoff Weekend rosters). This season, Green Bay checked in tied for No. 3 with an average age of 25.74, trailing only Tampa Bay (25.17) and Seattle (25.72).
- ► The Packers were the youngest team in the league for four straight seasons (2006-09) before checking in at No. 5 in 2010 (25.92).

GREEN BAY'S ROSTER	
BY AGE	
21-24	23 players
25-28	22 players
29-32	5 players
33-plus	3 players
BY EXPERIENCE	
R/1	11 players
2-3	18 players
4-5	13 players
6-9	7 players
10-plus	4 players
BY DRAFT ROUND	
1st	8 players
2nd/3rd	9 players
4th/5th	7 players
6th/7th	13 players
Undrafted	16 players

RAIDERS AT PACKERS - WEEK 14

MATTHEWS MAKES HIS WAY TO THE QUARTERBACK

LB **Clay Matthews** has been one of the most productive players in the NFL since he entered the league in 2009 when it comes to getting after the quarterback.

► Here is a look at where Matthews' sack total ranks since entering the league in 2009:

<u>Player</u>	<u>Sacks</u>
1. DeMarcus Ware, DAL	41.5
2. Jared Allen, MIN	40.0
3. LaMarr Woodley, PIT	32.5
4. Tamba Hali, KC	31.0
5. Clay Matthews, GB	29.5
6. Dwight Freeney, IND	29.0

- ► Matthews' six sacks this season lead the team. He paced the defense in sacks each of his first two seasons (2009-10) in Green Bay.
- ►While Matthews doesn't rank among the league leaders in sacks this season, he has continued to provide consistent pressure on opposing signal-callers.
- ► According to STATS LLC, Matthews leads the league in combined quarterback knockdowns and hurries this season (stats are through Week 12 since they are updated on Wednesdays):

<u>Player</u> 1. Clay Matthews, GB	<u>QB Knockdowns/Hurries</u> 31.5 (19/12.5)
2t. Von Miller, DEN	28.0 (23.5/4.5)
2t. Cameron Wake, MIA	28.0 (16.5/11.5)
4. Tamba Hali, KC	27.5 (18.5/9)
5. Connor Barwin, HOU	26.5 (20.5/6)


- Matthews was named to his second straight Pro Bowl last season and was named NFL Defensive MVP by Pro Football Weekly/PFWA. He also earned NFC Defensive Player of the Year recognition from Sporting News and the Committee of 101.
- ►He received first-team All-Pro honors from *The Associated Press*, the first Packer LB to earn that recognition since Tim Harris in 1989. Matthews finished second to only Pittsburgh S Troy Polamalu in the *AP* Defensive Player of the Year voting.
- ►With a sack of QB Jon Kitna in the second quarter in Week 9 last season against Dallas, Matthews became the first Packer since the stat became official in 1982 to register a double-digit sack total in each of his first two seasons in the NFL.
- According to the Elias Sports Bureau, Matthews became the first NFL player since sacks became an official statistic in 1982 to register double-digit sacks and a defensive TD in each of his first two seasons in the NFL.
- With two sacks of Falcons QB Matt Ryan in the Divisional contest last season, Matthews became the **first player in team history** (since 1982) to post at least one sack in each of his first three career postseason games. With 4.5 career sacks in the postseason, Matthews already ranks No. 2 in team playoff annals behind only DE Reggie White (eight).
- Matthews' 3.5 sacks last postseason were the most in franchise history (since 1982) in a single postseason.
- Matthews has posted two or more sacks in a game six times in his career. Five of those two-sack games came in Matthews' first 18 games in a Packers uniform, breaking White's franchise mark of four in his first 18 games with Green Bay (1993-94).

- ► In 2009, Matthews set a Packers rookie record with 10 sacks on his way to earning Pro Bowl honors, the first Green Bay rookie to be named to the all-star game since Hall of Fame WR James Lofton in 1978.
- ► With four games remaining in his third season, Matthews is tied for No. 1 in team history (since 1982) for the most sacks by a Packer in his first three seasons in the NFL:

Player 1t. Clay Matthews, 2009-11	<u>Sacks</u> 29.5
1t. Tony Bennett, 1990-92	29.5
3. Tim Harris, 1986-88	28.5
4. Kabeer Gbaja-Biamila, 2000-02	27.0

A look at where Matthews' sack total in his first 20 games ranked in NFL history (since 1982):

<u>Player</u>	<u>Sacks</u>	
1. Clay Matthews, GB	17.0	
2t. Leslie O'Neal, SD	16.5	
2t. John Abraham, NYJ	16.5	



WR Randall Cobb

Pepsi NFL Rookie of the Week - Week 1 (vs. New Orleans)

K Mason Crosby

NFC Special Teams Player of the Week - Week 5 (at Atlanta) NFC Special Teams Player of the Week - Week 7 (at Minnesota) Midseason All-Pro Team - *Pro Football Weekly*

LB Clay Matthews

Midseason All-Pro Team - Sports Illustrated

QB Aaron Rodgers

NFC Offensive Player of the Week - Week 1 (vs. New Orleans) NFC Offensive Player of the Month - September NFC Offensive Player of the Week - Week 4 (vs. Denver) FedEx Air NFL Player of the Week - Week 4 (vs. Denver) FedEx Air NFL Player of the Week - Week 5 (at Atlanta) FedEx Air NFL Player of the Week - Week 6 (vs. St. Louis) FedEx Air NFL Player of the Week - Week 6 (vs. St. Louis) FedEx Air NFL Player of the Week - Week 7 (at Minnesota) NFC Offensive Player of the Month - October Midseason All-Pro Team - *Pro Football Weekly* Midseason All-Pro Team - *Sports Illustrated* NFC Offensive Player of the Week - Week 9 (at San Diego) FedEx Air NFL Player of the Week - Week 9 (at San Diego) NFC Offensive Player of the Month - November

C Scott Wells

Midseason All-Pro Team - Sports Illustrated

RAIDERS AT PACKERS - WEEK 14

OUT OF THE BREAK

For the second straight season, the Packers have been one of the most productive teams in the league in the third quarter of games.

In 12 contests this season, the Packers have outscored their opponents 110-34 in the third quarter, a 76-point differential that ranks No. 1 in the league:

Team 1. Green Bay 2. Detroit 3. Miami	Third-Quarter Scoring Differential +76 (103-27) +53 (103-50) +48 (81-32)
4. New England 5. San Francisco	+48 (81-33) +46 (89-43) +43 (70-27)

- ► In 2010, Green Bay finished No. 2 in the NFL in third-quarter scoring differential at plus-74, outscoring its opponents 110-36. That trailed only San Diego, who posted a 76-point margin (107-31) in the third quarter.
- ►The Packers have been efficient on their opening drives in the second half, scoring six touchdowns this season:

Team	Points On First Poss. of 2nd Half
1. San Diego	48
2. Green Bay	45
3. Carolina	42
4. Baltimore	38

- ► The Packers have won the coin toss and deferred six times this season. In those six games, Green Bay has scored a TD on the opening possession of the second half four times (at Carolina, at Minnesota, vs. Minnesota, at Detroit) and scored once on a field goal (at San Diego).
- Green Bay tied for No. 7 in the NFL in 2010 with 37 points on the opening possession of the second half, which topped the Packers' mark of 20 points in 2009 (No. 20 in the NFL).
- ►The high mark under Head Coach Mike McCarthy came in 2007, when Green Bay tied for No. 3 in the league with 50 points on opening second-half drives.
- Green Bay's defense has done its part as well coming out of halftime, allowing just 20 points in 12 games this season. That total is tied for No. 13 in the league.

STARTING AND CLOSING

Green Bay has been efficient starting games this season as well, scoring 45 points on game-opening drives. That total ranks **No. 1 in the NFL** and nearly doubles the Packers' 23-point output in 2010:

Team	Points On First Possession
1. Green Bay	45
2. Houston	44
3. Pittsburgh	38

► The Packers have posted 51 points in the final two minutes of the first half this season. That easily tops Green Bay's season total of 31 points in 2010:

<u>Team</u>	Points In Final Two Min./1st Half
1. Oakland	53
2. Green Bay	51
3. Philadelphia	47

TRAMON TAKES IT AWAY

After getting off to a slow start when it comes to interceptions in the first seven games of the season, CB **Tramon Williams** has made his presence felt of late.

- ► Williams posted an INT in three straight games (Weeks 9-11), only the second time in his career that he had accomplished that feat. That included a regular-season career-high two INTs vs. Tampa Bay in Week 11.
- Williams' four interceptions over that span was a career-high for a threegame stretch.
- ►He is the only undrafted player in the league to record at least four INTs in each of the past four seasons (2008-11).
- ►In Green Bay's Week 9 win at San Diego, Williams posted the first TD of his career in the regular season on a 43-yard INT return for a score.
- ► Williams led the team in INTs last season with a career-high six picks, and added three more during the 2010 postseason.
- Including playoffs, Williams ranks No. 1 in the NFL in both interceptions and interception return yards since 2010:

<u>Player</u>	Interceptions
1. Tramon Williams, GB	13
2. Ed Reed, BAL	11
3. Jason Allen, HOU	10
<u>Player</u>	INT Return Yards
1. Tramon Williams, GB	258
2. Ed Reed, BAL	208
3. Darrelle Revis, NYJ	184

MASTERFUL PERFORMANCES

P **Tim Masthay** hasn't had many opportunities to punt the ball this season, but he has made the most of his chances of late.

- On Sunday at the N.Y. Giants, Masthay placed four punts inside the 20-yard line, the second straight week he had done so.
- Masthay became the first Green Bay punter to post four punts inside the 20-yard line in consecutive games since the statistic began to be recorded in 1976.
- ► With nine punts placed inside the 20 in the past three games, Masthay is tied for No. 2 in the NFL in the category over that span.
- ► In Week 7 at Minnesota, Masthay only punted three times, but he registered career highs (min. three attempts) in gross average (59.3) and net average (55.3).
- ► His 59.3-yard gross average was the best by a Green Bay punter with three or more attempts since Don Chandler registered a 59.7-yard average on three punts vs. San Francisco on Oct. 10, 1965.
- ► Masthay's 55.3-yard net average was the **best by a Packers punter** with three or more attempts since the NFL began tracking net punting average in 1976.
- The net average registered by Masthay at Minnesota was also the third best by an NFL punter in a game (min. three attempts) since 1976.
- ►Over the past nine games, Masthay has posted a gross average of 47.6 yards and a net average of 41.1. He has placed half of his punts (14-of-28) over that span inside the 20-yard line.
- ► The Packers have punted just 41 times in 12 games this season. The franchise record for the fewest punts by Green Bay since the NFL went to a 16-game schedule in 1978 was 62 punts in 2007. The Packers rank No. 3 in the NFL for the fewest punts this season behind only New Orleans (38) and San Diego (40).

ON THE ROAD AGAIN

Green Bay is off to its first 7-0 start on the road in franchise history and the second start of 5-0 or better under Mike McCarthy (2007).

- The Packers have been able to stay above the .500 mark on the road during McCarthy's tenure, a notable achievement in the National Football League.
- Since 2006, McCarthy's first season as the head coach in Green Bay, only 12 of 32 NFL teams have regular-season road records above .500.

<u>Team</u>	W-L record	Pct.	
1. New England	33-13-0	.717	
2. N.Y. Giants	29-17-0	.630	
3t. Indianapolis	28-18-0	.609	
3t. New Orleans	28-18-0	.609	
5. Philadelphia	27-18-1	.598	
6. Green Bay	28-19-0	.596	
7t. Dallas	26-20-0	.565	
7t. Pittsburgh	26-20-0	.565	
9. San Diego	25-21-0	.543	
10t. N.Y. Jets	24-22-0	.522	
10t. Tennessee	24-22-0	.522	
12. Chicago	23-22-0	.511	

298 AND COUNTING

Another packed house at Lambeau Field against the Buccaneers in Week 11 brought the stadium's consecutive sellouts streak to 298 games (282 regular season, 16 playoffs).

- ▶ The Week 7 crowd in 2010 of 71,107 vs. Minnesota was the third-largest regular-season crowd in Lambeau Field history.
- The league's longest-tenured stadium, Lambeau Field is hosting its 55th season of football this year. A total of 566,362 fans made their way through the turnstiles in the eight home contests in 2010.
- Across American professional sports, only Boston's Fenway Park (1912) and Chicago's Wrigley Field (1914) have longer tenures.

THE LAMBEAU ADVANTAGE

The crown jewel of the National Football League, Lambeau Field has long been known as one of the tougher venues to play in, particularly during the harsh Wisconsin winter.

- ▶ Re-establishing home-field advantage after a 4-4 mark in 2008 was one of the goals of 2009, and with the Packers finishing 6-2 at home, they accomplished that goal. Green Bay followed that up with a 7-1 mark at Lambeau Field in 2010.
- Head Coach **Mike McCarthy** stated consistently upon his arrival in Green Bay that one of the team's goals would be to reclaim the mystique of playing at Lambeau Field. Mission accomplished. The team is 31-8 (.795) at home over the past 39 regular-season games, good for No. 2 in the NFL over that span behind only New England (35-4, .897).
- Since **Ron Wolf** and **Mike Holmgren** began the revitalization of the franchise in 1992, Green Bay owns the best home record in the NFL. A look at the top regular-season home W-L records since the '92 season:

<u>Team</u> 1. Green Bay 2. Pittsburgh	<u>W-L record</u> 119-38-0 114-43-1	<u>Pct.</u> .758
3. New England	109-49-0	.690
4. Denver 5. Baltimore (since '96)	108-49-0 86-39-1	.688 .687

HOME COOKING

The Packers' win over Dallas at Lambeau in November 2009 was the first step to a 7-1 finish and a playoff berth for Green Bay.

Since that Week 10 victory over the Cowboys in '09, the Packers have been the best team in the league at home. Green Bay's lone defeat since then came to Miami last season in Week 6 when the Packers fell to the Dolphins in overtime.

Team 1t. Green Bay 1t. New England	<u>W-L record</u> 16-1-0 16-1-0	<u>Pct.</u> .941
3. Baltimore	16-2-0	.889
4. San Francisco	14-4-0	.778

IN THE FREE-AGENCY ERA

Talk of unrestricted free agency in the early '90s led many to forecast tough times for the small-town Green Bay Packers.

- However, Green Bay has remained among the most successful teams since the advent of free agency in 1993. The Packers have won 10 or more games 10 times since '93 and captured seven division crowns.
- A look at the most successful teams in the free-agency era:

<u>Team</u>	<u>W-L since '93</u>	Pct.	Playoff berths
1. New England	194-106-0	.647	12
2. Green Bay	191-109-0	.637	13
3. Pittsburgh	190-109-1	.635	12
4. Indianapolis	174-126-0	.580	13
5. Denver	173-127-0	.577	8

IN THE LEAGUE RANKINGS, 2011







OAKLAND (Team)

OAKLAND (Individual)

Category Al	FC	<u>NFL</u>	Cate
Turnover Margin (0)	6T	13T	Turno
Points Scored (22.8)	. 7	15	Point
Points Allowed (25.7)	15	27	Point
Total Offense (367.5)	. 5	12	Total
Rushing (140.6)	. 3	4	Ru
Passing (226.9)	. 6	16	Pa
Total Defense (373.3)	14	26	Total
vs. Rush (141.4)	14	28	VS
vs. Pass (231.9)	10	17	VS
Third-Down Offense (35.3%) .	13	22	Third
Third-Down Defense (42.0%)	13	26	Third
Red-Zone Offense (54.1%)	. 5	11	Red-Z
Red-Zone Defense (62.2%)	12	26	Red-Z

GREEN BAY (Team)	
Category NFC	<u>NFL</u>
Turnover Margin (+16) 2	2
Points Scored (35.0) 1	1
Points Allowed (21.8) 4T	17
Total Offense (405.3) 3	4
Rushing (96.5) 14	29
Passing (308.8) 2	3
Total Defense (397.8) 16	31
vs. Rush (105.1)7	13
vs. Pass (292.8) 16	31
Third-Down Offense (49.7%) 2	2
Third-Down Defense (43.5%)16	29
Red-Zone Offense (64.7%)1	4
Red-Zone Defense (56.8%) 13	23
GREEN BAY (Individual)	
Category NFC	<u>NFL</u>
	Category NFC Turnover Margin (+16) 2 Points Scored (35.0) 1 Points Allowed (21.8) 4T Total Offense (405.3) 3 Rushing (96.5) 14 Passing (308.8) 2 Total Defense (397.8) 16 vs. Rush (105.1) 7 vs. Pass (292.8) 16 Third-Down Offense (49.7%) 2 Third-Down Offense (43.5%) 16 Red-Zone Offense (56.8%) 13 GREEN BAY (Individual) 3

12 27

. 1

. . 6

. 6 14T 26T 2T

. 1

1

7T 8

••••••		
Category AFC	<u>NFL</u>	Category N
Rushing: Bush (686)1	1 20	Rushing: Starks (565)
Passing: Palmer (77.5) 1	1 22	Passing: Rodgers (125.3)
Receptions: Heyward-Bey (38) 35	Г	Receptions: Jennings (65)
Rec. Yds.: Heyward-Bey (542)23	3	Rec. Yds.: Jennings (929)
Sacks: Wimbley (7.0) 8	T 17T	Sacks: Matthews (6.0) 1
Interceptions: Giordano/Routt (3)9	F 20T	Interceptions: Woodson (6)

SCHEDULE NOTES

2011 OPPONENTS

2011 OPP0	INENIS			
		2011 Booord		
	at Atlanta Falcons		<u>Offense</u> 13	<u>Derense</u> 10
	at Carolina Panthers	. (4-8)	5	21
	Chicago Bears	. (7-5)	19	20
	Denver Broncos	. (7-5)	25	24
	Detroit Lions	(7-5)	8	13
	at Kansas City Chiefs	(5-7)	27	16
	Minnesota Vikings	.(2-10)	17	19
	New Orleans Saints	(9-3)	1	27
	at New York Giants	(6-6)	9	29
	Oakland Raiders	(7-5)	12	26
	St. Louis Rams	(2-10)	31	23
	at San Diego Chargers	(5-7)	6	12
	at Tampa Bay Buccaneers.	(4-8)	16	30

A GLANCE AT THE SCHEDULE

The Green Bay Packers began the 2011 season at home against the New Orleans Saints. The matchup of the last two Super Bowl winners marked the first time in franchise history that the Packers opened their season on a Thursday night.

- The Packers went on the road in Week 2 to take on Carolina, the first of back-to-back road games for Green Bay. It was the second straight season that Green Bay played two contests away from Lambeau Field in the first three weeks.
- ► For the second straight season, the Packers visited Soldier Field in Week 3 to take on the Chicago Bears, a rematch of the 2010 NFC Championship Game.
- Green Bay faced another 2010 playoff foe in Week 5 when it traveled to Atlanta for a Sunday night contest against the Falcons on NBC. It was the Packers' third game against an NFC South opponent in the first five weeks.
- ► The Packers hosted Minnesota in Week 10 on ESPN's *Monday Night Football.* 2011 marked the 19th consecutive season the Packers have appeared on *MNF*, the NFC's longest streak and the second-longest streak in the NFL (Denver, 20).
- ► For the third time in Head Coach Mike McCarthy's tenure, the Packers traveled to Detroit for a Thanksgiving Day matchup. Green Bay has won all three of its Thanksgiving games (2007, 2009, 2011) under McCarthy.
- With the MNF game against Minnesota and the Thanksgiving game at Detroit, the Packers had three games in an 11-day span. Green Bay has some recent experience with a stretch similar to that, having won three contests in 12 days in 2009 (Nov. 15-26).
- Both of the Packers' December road games will be played outdoors in potential cold-weather conditions with visits to the N.Y. Giants (Week 13) and the Kansas City Chiefs (Week 15).
- Green Bay finishes the regular season with back-to-back home contests for the second straight season. The only other time the Packers have finished with two home games in consecutive seasons was 1922-23.
- The Packers will have three games at Lambeau Field this season Dec. 11 or later, the first time they have had that many since the 2005 campaign (also three).
- ▶ For just the second time in franchise annals, the Packers will play on Christmas. Green Bay will host Chicago in prime time on NBC. The only other Christmas game in Packers history also came against the Bears (2005) at Lambeau Field.
- ► The Packers will be the first NFL team to play on Thanksgiving, Christmas and New Year's Day in the same season, with all three games coming against divisional foes.
- Green Bay closes against an NFC North opponent for the fifth time in the past six seasons, this time against Detroit.
- ►By opening at home and ending the season with two games at Lambeau Field, the Packers play just five times in front of the home crowd in the 107 days in between Sept. 8 and Dec. 25.
- Thirteen games are slated for Sunday this season, with two Thursday contests and one on Monday night. Only five games are scheduled for noon (CT) starts with six games currently slated for 3:15 p.m. (CT).

STREAKS & MILESTONES

76 CHAD CLIFTON

- ► Has played in 164 career games, including 159 starts. Is one of only 15 players and four offensive linemen in team history to play 160 career games in a Green Bay uniform. Now trails only Forrest Gregg (187) for most games played by an offensive lineman in franchise history.
- ► Has started 127 of the last 140 games since returning from a serious pelvic injury that ended his 2002 season.

2 MASON CROSBY

- His 509 points from 2006-10 ranked No. 2 in NFL history for the most points scored by a player in his first four seasons, trailing only New England K Stephen Gostkowski (513, 2006-09).
- ► Holds the NFL record for most points scored by a player in his first three seasons (397), breaking the mark held by Gostkowski (388, 2006-08).
- ► Set a franchise record with a 58-yard field goal in Week 7 at Minnesota, eclipsing the mark of 56 yards he held (Week 1 at Philadelphia, 2010; Week 5 at Atlanta, 2011).
- ► For his career, has hit 83-of-92 field goals (90.2 percent) from 39 yards and closer.
- Has hit 28-of-40 field goals (70.0 percent) from 40-49 yards.
- ► Has hit 11-of-22 field goals (50.0 percent) from 50-plus yards.
- Ranks No. 5 in team annals with 617 career points, having surpassed Jim Taylor (546) at Atlanta in Week 5.
- Made 23 straight field goals from Week 13 last season through Week 10 this season, the longest regular-season streak in franchise history as he eclipsed Chris Jacke's mark of 17 (1993).

80 DONALD DRIVER

- ► Has 9,897 career receiving yards, which ranks No. 1 on the franchise's all-time list. Surpassed James Lofton (9,656) at Carolina in Week 2.
- Surpassed Sterling Sharpe (595) in 2009 to become the franchise's alltime leader in receptions. Driver now has 725 career catches.
- ► Had a reception in 133 consecutive games, besting the franchise's previous long streak of Sharpe's 103 (1988-94), before not catching a pass in Week 7 last season against Minnesota.
- ► In 2010, had 50-plus receptions for the ninth time, extending his franchise record. Lofton and Sharpe each had seven seasons with 50-plus catches.
- ► Is the all-time leading receiver at Lambeau Field, with 4,795 career receiving yards at the stadium.
- Also is Lambeau Field's all-time leader in receptions with 350.
- Topped the 1,000-yard receiving mark for a seventh overall season and sixth consecutive in 2009, extending his own team record in each category.
- ► Ranks No. 2 in team annals with 24 TD catches at Lambeau Field, trailing only WR Antonio Freeman (36) in the stadium's history.
- ► Has 22 career 100-yard receiving games, which is tied for No. 4 in team history. Needs two more games to equal No. 3 Don Hutson (24) on the all-time list.
- ▶With 57 career TD receptions, joins Hutson (99), Sharpe (65), Freeman (57) and Max McGee (50) as the only Packers with 50 career TD catches.
- ► Ranks No. 2 all-time in yards from scrimmage with 10,114, moving past James Lofton (9,901) in Week 4 vs. Denver.
- Ranks No. 5 in team history for the most games played with 188.

<u>50 A.J. HAWK</u>

- ► Has played in all 91 of a possible 92 games in his career, including 88 starts, and has posted 26 double-digit tackle games.
- ► Posted a career-high three interceptions in 2010, a total that also was tied for No. 1 among NFL LBs.
- ► In 2009, was one of only 10 NFL linebackers to record at least 85 tackles, two interceptions and a sack.
- ► Has led the team in tackles three times during his career (2006, 2008, 2010).

85 GREG JENNINGS

- ►With 12 TD receptions in 2010, joined Sterling Sharpe, Antonio Freeman and Billy Howton as the only Packers to post 12-plus TD catches in two seasons.
- ► By eclipsing the 1,000-yard receiving mark last season, became the fifth player in team history to post three straight 1,000-yard receiving seasons, joining Lofton, Sharpe, Freeman and Driver.
- His four career catches of 80-plus yards are a franchise record.
- ► His 30 catches of 40-plus yards since 2007 lead all NFL players.
- ► Had 147 receiving yards in Week 7 at Minnesota for his 22nd career 100yard game, which moved him into a tie for the No. 4 spot in franchise history with Donald Driver.
- In Week 12 vs. Detroit, surpassed 6,000 career receiving yards in his 86th career game, which tied him for the second fastest to 6,000 yards receiving in team annals behind only WR Sterling Sharpe (84 games).
- Ranks No. 8 in team history with 6,151 career receiving yards.
- ► Ranks No. 7 in franchise annals with 387 career catches. Surpassed Ahman Green (350) at Atlanta in Week 5.
- ► Is tied for No. 6 in team history with 49 TD catches. Surpassed Billy Howton (43) at Atlanta in Week 5. Needs one more TD to surpass fellow No. 6 James Lofton (49).

52 CLAY MATTHEWS

- ►His 17 sacks in his first 20 games were the most by an NFL player to start his career, eclipsing the mark of 16.5 set by Leslie O'Neal (1986, 1988) and John Abraham (2000-01).
- ► Is the first NFL player since sacks became an official stat in 1982 to post a double-digit sack total and a defensive TD in each of his first two seasons in the league.
- ► First player in franchise annals to post 10-plus sacks in each of his first two years in the NFL.
- Ranks No. 9 in team history with 29.5 career sacks. Needs three sack to surpass No. 8 Vonnie Holliday (32.0).
- ► Is tied for No. 1 in team history with Tony Bennett for the most sacks by a Packer in his first three seasons in the league with 29.5.
- Became first player in team history since sacks became an official league statistic in 1982 to post back-to-back three-sack games (Weeks 1-2, 2010).
- Ranks No. 5 in the NFL with 29.5 sacks since 2009.
- Set franchise rookie record with 10 sacks in 2009.



Two years after he co-founded the Packers with Curly Lambeau, George Calhoun began writing a piece called The Dope Sheet, which served as the official press release and game program from 1921-24.

STREAKS & MILESTONES

12 AARON RODGERS

- ▶ Ranks No. 1 in NFL history with a 103.8 career passer rating.
- ► With a 101.2 rating last season, became the first quarterback in team history to post back-to-back 100-plus passer rating seasons.
- ► Became the first player in NFL history to post 4,000 yards passing in each of his first two seasons as a starter (2008-09).
- Surpassed the 10,000-yard mark for his career in 2010 at Washington in Week 5, becoming just the sixth QB in franchise history to top that mark.
- Threw 70 TD passes in his first 40 career starts, a franchise record.
- ► Has thrown a TD pass in 27 straight regular-season games at Lambeau Field, a team record (previous mark was 25 by Brett Favre, 1992-96).
- ► Finished the '09 season with 4,434 passing yards, No. 2 on the franchise's single-season list behind Lynn Dickey (4,458, 1983).
- ► His passer rating of 103.2 in 2009 was the second-best single-season mark in franchise history, behind Bart Starr's 105.0 in 1966 (min. 200 attempts).
- ► In 2009, became first QB in NFL history to throw 30 or more TDs, seven or fewer INTs, and rush for five TDs in the same season.
- ► Joined Steve Young (San Francisco, 1998) as the only quarterbacks in NFL history to throw for 4,000 yards and 30 TDs and rush for 300 yards and five TDs in the same season.
- ► Has 22 career 300-yard games, 23 three-TD games and 33 zero-INT games.
- ► Is the only QB in team history with two 400-yard passing games.
- ► In 59 career starts, has posted a 100-plus passer rating 37 times. Set an NFL record for quarterbacks whose careers started since 1970 with 28 games with a 100-plus passer rating in his first 50 starts.
- ►His 155.4 passer rating at Cleveland in Week 7 in 2009 was the franchise's highest single-game total (min. 20 attempts), besting Brett Favre's 154.9 rating set in Oakland on Dec. 22, 2003.
- ►Has registered a passer rating over 110.0 in four consecutive games three times in his career (Weeks 3-7, 2009; Week 9, Weeks 11-13, 2010; Weeks 1-7, 9-12, 2011), one of only two quarterbacks in franchise history (Bart Starr, 1966) to accomplish the feat in a single season.
- ► Is the only NFL QB since the 1970 merger to post four straight 110plus rating games in three straight seasons. Is the only Packers QB to record more than seven straight 110-plus passer rating games in a single season.
- Is one of four QBs in Packers history to surpass the 4,000-yard mark in a season, joining Lynn Dickey (1), Brett Favre (5) and Don Majkowski (1).
- ►Has posted four or more rushing TDs each of the past three seasons (2008-10), becoming only the second Packers QB to accomplish that feat (Tobin Rote, 1954-56), and has eclipsed 300 rushing yards in backto-back seasons, the first since Rote in 1954-56.
- His four-TD, zero-INT game vs. the N.Y. Giants last season in Week 16 was the 10th game in which he had three-or-more touchdown passes and no interceptions. That was an NFL record for the most games of that type by a quarterback within three seasons of his first NFL start, topping Kurt Warner's mark of nine from 1999-2001.

PRONUNCIATION GUIDE

PLAYERS

Bryan Bulagabuh-LAH-gah
Robert Francois
Brett Goode GEWD
John Kuhn
Tim Masthay MAS-tay
Ryan PickettPICK-ett
Andrew QuarlessQUAR-liss
B.J. RajiRAH-jee
Derek Sherrod sher-ROD
Josh Sitton

► With 15 career rushing TDs, is tied for No. 2 in team history (with Bart Starr) among QBs behind only Tobin Rote (29).

38 TRAMON WILLIAMS

- ► Led the team with a career-high 23 passes defensed in 2010.
- ▶Including playoffs, leads the NFL with 13 interceptions since 2010.
- Posted a career-high six interceptions in 2010, topping his previous career best of five in 2008.
- ► Is the only non-drafted free agent in the NFL to post four or more interceptions each of the past four seasons (2008-11).

21 CHARLES WOODSON

- ►His 10 defensive touchdowns with Green Bay (nine interceptions, one fumble recovery) are a team record.
- ► With nine interception returns for scores, ranks No. 1 on Green Bay's all-time list, eclipsing the previous mark set by Herb Adderley (seven, 1961-69).
- ► For his career, has 11 INT-return TDs, which ranks tied for No. 2 in NFL history with Darren Sharper behind only Rod Woodson (12).
- ▶ Ranks No. 1 in the NFL with 24 interceptions since 2008.
- Ranks No. 2 in the league with 458 INT return yards since 2008, trailing only Baltimore S Ed Reed (583).
- ► His five forced fumbles in 2010 were a career high and the most by a Packer since LB/DE Keith McKenzie posted five in 1999.
- ► In 2009, established career highs in interceptions (9, tied league lead), and interception returns for TDs (3, tied league lead and team record), and matched a then career high with four forced fumbles.
- Has 53 career interceptions, 36 in 90 games since coming to Green Bay in 2006. Woodson had 17 interceptions in 106 games with Oakland.
- Became the fourth player in NFL history since sacks became an official statistic in 1982 to record at least nine interceptions and two sacks in a single season. Is the only player in NFL history to post at least seven interceptions and two sacks in back-to-back seasons.
- ► In 2009, became the first NFC player to win the conference's Defensive Player of the Month award multiple times in one season (Sept., Nov., Dec.).
- ▶With nine interceptions in 2009, became only the second player in franchise history to post at least seven interceptions in three different seasons (Bobby Dillon, 1953-57).
- ►With two interceptions against Minnesota in Week 7, recorded the seventh multi-interception game of his career. Six of those games have come with Green Bay.
- Became the first NFL player since sacks became an official statistic in 1982 to record two interceptions, an interception for a touchdown, a sack and a fumble recovery in the same game when he posted all of those statistics at Detroit on Thanksgiving in 2009.
- ► Is the only defensive back in Packers history (since 1982) to register at least two sacks in four straight seasons (2008-11).

Vic So'oto	 	so-OH-toe
Tramon Williams	 	truh-MAHN

COACHES

James Campen	· · · · · · · · · · · · · · · · · · · ·	KAMP-en
Tom Clements .		. KLEMM-ints
Jerry Fontenot .		FON-tin-oh
Ben McAdoo		MACK-ah-doo
Shawn Slocum .		SLOW-kumm
Mike Trgovac		. TER-guh-vac

PACKERS STARTERS – OFFENSE

WR Greg Jennings, 5-11, 198, 6th Year, Western Michigan

- Is tied for No. 7 in the league in catches (65) and ranks No. 8 in the NFL in receiving yards (929) this season.
- ► Leads the NFL with 30 catches of 40-plus yards since 2007 and leads the league with 58 receptions of 25-plus yards over that span.
- One of just five receivers in team history to post three consecutive 1,000-yard seasons and one of only four to catch 12 touchdown passes in two different years.
- Ranks in the top 10 in franchise history in receiving yards (8th, 6,151), receptions (7th, 387) and touchdown catches (T-7th, 48).

LT Marshall Newhouse, 6-4, 319, 2nd Year, Texas Christian

- Has started each of the past nine games, opening at RT in place of an injured Bryan Bulaga in Weeks 4-5 and at LT in place of an injured Chad Clifton since Week 6.
- ► Was a gameday inactive (healthy scratch) for the first 14 contests as a rookie in 2010 before sustaining a back injury that sent him to injured reserve.
- ► Was a three-year starter at LT at Texas Christian and earned first-team All-Mountain West honors as a senior.
- Part of a Horned Frogs offense that ranked in the top 10 nationally in scoring (38.3), total offense (456.7 yards per game), and rushing (239.5 yards per game) in 2009.

LG T.J. Lang, 6-4, 318, Third Year, Eastern Michigan

- Has started all 12 games at LG this season, a career high.
- Served as reserve at tackle and guard in his second season while also seeing limited action on defense as an emergency lineman in shortyardage situations.
- Played three different positions up front during his rookie campaign, starting games at both tackle spots and becoming the first Packers rookie to start consecutive games at left tackle since Chad Clifton in 2000.
- Began his college career as a defensive lineman, but converted to the offensive line as a sophomore and started 36 straight games (10 at RT, 26 at LT) over his final three years.

C Scott Wells, 6-2, 300, 8th Year, Tennessee

- Selected to *Sports Illustrated's* Midseason All-Pro team this season.
- Started all 16 contests for the second time in his career and earned All-NFC recognition from *Pro Football Weekly* in 2010.
- ► Has played in 108 games with 96 starts during his seven-plus seasons in Green Bay, with 84 starts at center the past five-plus seasons.
- ▶ Part of an offense that ranked No. 9 in the league in total yards last season, the fifth straight year the offense has ranked in the top 10.

RG Josh Sitton, 6-3, 318, 4th Year, Central Florida

- ► Was named 2010 Offensive Lineman of the Year by the NFL Alumni Association and was selected as a Pro Bowl alternate.
- ► Was the only Packer on either side of the ball to not miss a snap from 2009-10. Has started 44 of the past 45 regular-season games.
- According to STATS LLC, has allowed just two sacks over the past two seasons (2010-11).
- Known best for his run blocking, was a key cog in Ryan Grant's careerbest 1,253-yard season in 2009, the sixth-best single-season rushing total in franchise annals.

RT Bryan Bulaga, 6-5, 314, 2nd Year, Iowa

- ► Has started 10 games at RT this season, missing Weeks 4-5 due to a knee injury.
- Started the final 12 games of 2010 and the entire postseason at right tackle after taking over for veteran Mark Tauscher (shoulder), the most regularseason starts by a Packers rookie tackle since Tauscher's 14 in 2000.
- ► Named to the *Pro Football Weekly*/PFWA all-rookie team last season.
- Capped his impressive rookie season by becoming the youngest player, according to STATS LLC, to ever start in the Super Bowl (21 years, 322 days) and turned in a commendable performance against Pittsburgh pass rusher LaMarr Woodley.

TE Jermichael Finley, 6-5, 247, 4th Year, Texas

- Is tied for No. 4 in the NFL among tight ends with a career-high six TD catches this season. Ranks No. 6 among NFL tight ends in receiving yards (600) and No. 2 in receiving average (14.3).
- In 2010, led the team in receiving yards (301) and per-catch average (14.3) through four games before going down for the season with a knee injury on the second offensive snap at Washington in Week 5.
- ► In breakout 2009 campaign, posted second-most catches in a single season by a Green Bay tight end (55) and fifth-most yards (676), despite missing three games with a knee injury.
- Finished '09 with Green Bay playoff-record 159 receiving yards in NFC Wild Card loss at Arizona, the second-most productive game by a tight end in NFL postseason history behind San Diego's Kellen Winslow (166 yards, Jan. 2, 1982, vs. Miami).

WR Donald Driver, 6-0, 194, 13th Year, Alcorn State

- Ranks first on the franchise's all-time list for receptions (725) and receiving yards (9,897).
- ► Has caught 50 or more passes in a season a franchise-best nine times, topping Lofton and Sterling Sharpe (seven each).
- Extended two team records in 2009 with his seventh 1,000-yard season and sixth straight. Indianapolis' Reggie Wayne was the only other player in the league to have a 1,000-yard season each of those six years (2004-09).
- Was credited with his fourth career Pro Bowl selection in 2010 since he would have been named to the all-star squad as an injury replacement for DeSean Jackson had the Packers not been preparing for Super Bowl XLV.

QB Aaron Rodgers, 6-2, 225, 7th Year, California

- Leads the NFL this season in passer rating (125.3), completion percentage (70.6), TD passes (37), yards per attempt (9.42), and ranks No. 3 in passing yards (3,844).
- His career passer rating of 103.8 ranks No. 1 in NFL history (min. 1,500 attempts).
- In 59 regular-season starts, has posted 22 games with 300-plus passing yards, 33 without an interception and 37 with a 100-plus passer rating.
- ▶ Posted 12,394 passing yards from 2008-10, which ranked No. 2 in league history behind only Kurt Warner (12,612, 1999-2001) for the most passing yards by a QB in his first three seasons as a starter.
- ▶ Became the first quarterback in NFL history to throw for more than 4,000 yards in each of his first two seasons (2008-09) as a starter.

RB Ryan Grant, 6-1, 222, 5th Year, Notre Dame

- Ranks No. 2 on the team with 316 yards on 92 carries (3.4 avg.), having been sidelined with a kidney injury in Week 4. Has come back from a season-ending ankle injury suffered in the 2010 season opener at Philadelphia, which ended a streak of 48 consecutive games played (51 including playoffs).
- ► Topped 1,200 rushing yards in both 2008 and 2009, only the third back in team history to do so in consecutive years (Ahman Green, 2001-03; Jim Taylor, 1961-62) and one of only four backs in the NFL to do so those years (Adrian Peterson, Thomas Jones, Chris Johnson).
- Surpassed 3,000 yards rushing in just 41 games with the Packers, the third fastest to do so in team history (Green, 37; John Brockington, 40), despite only rushing six times for 27 yards in his first five games with Green Bay.

FB John Kuhn, 6-0, 250, 6th Year, Shippensburg

- Has played in 74 of 76 games (80 of 82 including playoffs) during his four-plus seasons in Green Bay.
- Set or matched his career high in every offensive category in 2010.
- Only player on the team to have a rushing and receiving touchdown each of the past four seasons, and is the first Packer to achieve that feat since RB Ahman Green (2001-04).
- Has converted 13-of-15 opportunities (86.7 percent) on third-and-1 or fourth-and-1 since 2010.

PACKERS STARTERS – DEFENSE

LDE Ryan Pickett, 6-2, 340, 11th Year, Ohio State

- ► Has played in 160 of a possible 172 regular-season games during his career, missing just seven contests due to injury.
- Leads the defensive line with 47 tackles (20 solo) this season.
- Unselfishly made the transition to left defensive end after serving as the starting nose tackle in 2009, the first year of defensive coordinator Dom Capers' 3-4 scheme. Played in 14 games with 12 starts last season, finishing with 53 tackles (27 solo), a sack, a fumble recovery and a pass defensed.
- ► Key component of Packers' No. 1-ranked rushing defense in 2009 (franchise-record 83.3 yards allowed per game), the first time in team history that Green Bay led the league in that category.

NT B.J. Raji, 6-2, 337, 3rd Year, Boston College

- ▶ Led all NFL nose tackles with 6½ sacks in 2010, the third most recorded by a nose tackle since 1990 (according to STATS LLC). Is tied for the lead on the defensive line this season with three sacks.
- ► Was the only Green Bay defensive lineman to open every game in 2010, with his career-high 66 tackles (36 solo) pacing the line. Has started 28 straight regular-season games.
- Selected as a Pro Bowl alternate in 2010 and was named to USA Today's All-Joe Team, which honors unheralded players in the league.
- Added 12 tackles, a sack, two passes defensed and an interception in the postseason, highlighted by an 18-yard INT return for a score at Chicago in the NFC Championship Game that put Green Bay up 21-7 in the eventual 21-14 victory.

RDE Jarius Wynn, 6-3, 285, 3rd Year, Georgia

- ► Is tied for the lead on defensive line with a career-high three sacks this season, including a career-best two at Chicago in Week 3. Ranks No. 3 among Green Bay defensive linemen with 26 tackles (16 solo) on the season.
- Saw action primarily as a down lineman in nickel in his first two seasons, but has stepped into a more significant role due to the injury of second-year DE Mike Neal.
- ► Was waived by the team in the final roster cutdown in 2010, but was re-signed by the club heading into Week 2 after DE Justin Harrell was lost for the season due to a knee injury.

- LOLB Clay Matthews, 6-3, 255, 3rd Year, Southern California ► Became the first Packer since RB John Brockington (1971-72) to earn Pro Bowl recognition in each of his first two seasons in the NFL.
- ▶ Named first-team All-Pro by The Associated Press in 2010, the first Green Bay LB to earn that honor since Tim Harris in 1989. Finished second to Pittsburgh safety Troy Polamalu in the AP's Defensive Player of the Year voting.
- ▶ Is the only Packer (since 1982) to record a double-digit sack total in each of his first two seasons in the league. Ranks No. 5 in the NFL with 29.5 sacks since 2009.
- ► Was named NFL Defensive MVP by *Pro Football Weekly*, and also earned NFL Defensive Player of the Year recognition from Sporting News and NFC Defensive Player of the Year honors from the Committee of 101 in 2010.

BLB A.J. Hawk, 6-1, 247, 6th Year, Ohio State

- Has either led the team or finished second in tackles in each of his five seasons.
- ► Has only missed one game in his career (this past Sunday at the N.Y. Giants), playing in 91 contests with 88 starts. The only three non-starts came in both Minnesota games in '09 and the season opener in 2010 at Philadelphia when Packers opened in nickel defense.
- ▶ Tied for No. 1 among NFL linebackers in 2010 with a career-high three interceptions, and tied for No. 1 with five interception from 2009-10. Earned first career Pro Bowl selection in 2010.
- ► Has posted 701 tackles (494 solo), 10½ sacks, eight interceptions, 33 passes defensed, two forced fumbles and four fumble recoveries during his career.

MLB Desmond Bishop, 6-2, 238, 5th Year, California

Leads the team with 119 tackles (94 solo) and ranks No. 2 with a careerhigh five sacks. Posted a career-high 20 tackles (15 solo) vs. St. Louis in Week 6, the most by a Packer since Hawk registered 20 at Seattle (Nov. 27, 2006).

Has posted a double-digit tackle total in 13 of his last 23 regular-season starts.

HE DOPE SHEET

- Started the final 12 games of the season in 2010 and finished second on the team with 121 tackles (82 solo), three sacks and an interception, all career highs
- Led the linebackers with a career-high 10 passes defensed in 2010, the most by a Green Bay LB since John Anderson registered 15 in 1981.

ROLB Erik Walden, 6-2, 250, 4th Year, Middle Tennessee St.

- ▶ Is No. 3 among Packers linebackers with 68 tackles (40 solo) on the season, and has three sacks.
- Signed by the Packers as a free agent on Oct. 27, 2010, went on to appear in nine games with two starts along with another three starts in the postseason.
- Earned NFC Defensive Player of the Week honors for his Week 17 performance vs. Chicago when he recorded a career-high three sacks and a career-best 16 tackles.
- Originally a sixth-round draft choice by the Dallas Cowboys in 2008, he played in a total of 28 games for Kansas City and Miami from 2008-10.

LCB Charles Woodson, 6-1, 202, 14th Year, Michigan

- Is tied for No. 2 in the NFL with six interceptions this season and ranks No. 1 in the NFL with 24 interceptions since 2008.
- In 2010, earned third straight and seventh career Pro Bowl bid and won first Super Bowl in his 13 seasons in the NFL.
- Is tied for No. 2 in NFL history (with Darren Sharper) with 11 INT returns for TDs, trailing only Rod Woodson (12).
- ► Named NFL Defensive Player of the Year by The Associated Press in 2009, becoming only the second Packer to win the award (DE Reggie White, 1998) and the oldest defensive back to earn the honor.
- ►In '09, posted a career-high nine interceptions, and earned NFC Defensive Player of the Month honors three times. Became first defensive player in the NFL to win a monthly award three times in the same season.

RCB Tramon Williams, 5-11, 191, 5th Year, Louisiana Tech

- Leads the team with 18 passes defensed this season. Including playoffs, ranks No. 1 in the NFL in interceptions (13) and INT return yards (258) since 2010.
- Posted career highs in tackles (63), interceptions (six) and passes defensed (23) on his way to being selected to the Pro Bowl in 2010 as an injury replacement.
- With three interceptions during the 2010 playoffs, tied Joe Laws (1944) and Craig Newsome (1996) for the franchise single-postseason record.

SS Charlie Peprah, 5-11, 203, 6th Year, Alabama

- Is tied for No. 2 among NFL safeties with a career-high four interceptions this season. Has posted 63 tackles (52 solo) and a career-best 10 passes defensed.
- Ranks No. 4 in the league with 126 INT return vards, highlighted by a franchise-record (since 1940) 116-yard effort at San Diego in Week 9.
- Stepped into the starting SS spot in 2010 following rookie Morgan Burnett's season-ending knee injury in Week 4 and posted career highs in every major statistical category.
- Played in 37 games for the Packers from 2006-08, primarily on special teams and returned to Green Bay in 2010 after spending the second half of the 2009 season with Atlanta.

FS Morgan Burnett, 6-1, 209, 2nd Year, Georgia Tech

- Became the first Packer to post four interceptions in his first seven games since S Chuck Cecil (1988)
- Leads the secondary with 79 tackles (60 solo) and is one of only two players on the team (Woodson) to record a sack, an interception, a fumble recovery and a forced fumble this season.
- ▶ In 2010, became only the second Packers rookie to open the season as a starter at safety since Cecil in 1988, joining teammate and three-time Pro Bowl selection Nick Collins (2005).
- Started the first four games of the season at SS before sustaining a season-ending knee injury vs. Detroit in Week 4.
- In just three seasons at Georgia Tech, intercepted 14 passes, two shy of the school's career record.

HE DOPE SHEET

WR:	85	Greg Jennings
LT:	74	Marshall Newhouse
LG:	70	T.J. Lang
C:	63	Scott Wells
RG:	71	Josh Sitton
RT:	75	Bryan Bulaga
TE:	88	Jermichael Finley
WR:	80	Donald Driver
QB:	12	Aaron Rodgers
RB:	25	Ryan Grant
FB:	30	John Kuhn

Unofficial, Dec. 6, 2011

OFFENSE

89	James Jones	<u>18</u>	Randall Cobb
<u>78</u>	Derek Sherrod	76	Chad Clifton
62	Evan Dietrich-Smith		
62	Evan Dietrich-Smith		
<u>73</u>	Ray Dominguez		
<u>78</u>	Derek Sherrod		
81	Andrew Quarless	83	Tom Crabtree
<u>84</u>	<u>D.J. Williams</u>	<u>82</u>	<u>Ryan Taylor</u>
87	Jordy Nelson		
10	Matt Flynn		
44	James Starks	<u>33</u>	Brandon Saine

DEFENSE

LDE:	79	Ryan Pickett	98	C.J. Wilson		
NT:	90	B.J. Raji	95	Howard Green		
RDE:	94	Jarius Wynn	96	Mike Neal		
LOLB:	52	Clay Matthews	59	Brad Jones	<u>97</u>	<u>Vic So'oto</u>
BLB:	50	A.J. Hawk	49	Robert Francois		
MLB:	55	Desmond Bishop	<u>51</u>	D.J. Smith		
ROLB:	93	Erik Walden	58	Frank Zombo	<u>57</u>	<u>Jamari Lattimore</u>
LCB:	21	Charles Woodson	24	Jarrett Bush	22	Pat Lee
RCB:	38	Tramon Williams	37	Sam Shields	<u>31</u>	<u>Davon House</u>
SS:	26	Charlie Peprah	<u>43</u>	<u>M.D. Jennings</u>		
FS:	42	Morgan Burnett	<u>43</u>	<u>M.D. Jennings</u>		
				PECIAL TEAMS		
K:	2	Mason Crosby	8	Tim Masthay		

Tim Masthay		
Mason Crosby		
Randall Cobb		
Jordy Nelson	38	Tramon Williams
Jordy Nelson	22	Pat Lee
Evan Dietrich-Smith		
	Mason Crosby <u>Randall Cobb</u> Jordy Nelson Jordy Nelson	Mason Crosby <u>Randall Cobb</u> Jordy Nelson 38 Jordy Nelson 22

Rookies and first-year players are underlined

COACH LOCATIONS

P:

H:

PR:

KR:

LS:

8

8

18

<u>18</u>

61

Tim Masthay

Tim Masthay

Randall Cobb

Randall Cobb

Brett Goode

- **Coaches' Box**: Dom Capers (defensive coordinator), Joel Hilgenberg (offensive quality control), Scott McCurley (defensive quality control), Joe Philbin (offensive coordinator), John Rushing (asst. wide receivers/special teams) and Joe Whitt Jr. (secondary cornerbacks).
- Sideline: Edgar Bennett (wide receivers), James Campen (offensive line), Tom Clements (quarterbacks), Mike Eayrs (research and development), Jerry Fontenot (running backs), Kevin Greene (outside linebackers), Ben McAdoo (tight ends), Chad Morton (special teams assistant), Winston Moss (inside linebackers/asst. head coach), Darren Perry (secondary safeties), Shawn Slocum (special teams coordinator) and Mike Trgovac (defensive line).

HOW THE PACKERS WERE BUILT

DOPE SHEET 🔊

Year	Record	Draft (32)	Trades (1)	Free Agents (17)
1999	8-8-0	WR Donald Driver D7b		
2000	9-7-0	T Chad Clifton D2		
2001	12-4-0			
2002	12-4-0			
2003	10-6-0			
2004	10-6-0	C Scott Wells D7 (FA-04)		
2005	4-12-0	QB Aaron Rodgers D1		
2006	8-8-0	LB A.J. Hawk D1		DE Ryan Pickett (UFA)
		WR Greg Jennings D2b		CB Tramon Williams
				CB Charles Woodson (UFA)
2007	13-3-0	WR James Jones D3a	RB Ryan Grant (NYG)	
		LB Desmond Bishop D6b		
		K Mason Crosby D6c		
2008	6-10-0	WR Jordy Nelson D2a		LS Brett Goode
		CB Pat Lee D2c		
		TE Jermichael Finley D3		
		G Josh Sitton D4b		
		QB Matt Flynn D7a		
2009	11-5-0	NT B.J. Raji D1a		LB Robert Francois
		LB Clay Matthews D1b		
		G T.J. Lang D4		
		DE Jarius Wynn D6a (FA-10)		
		LB Brad Jones D7		
2010	10-6-0	T Bryan Bulaga D1		TE Tom Crabtree
		DE Mike Neal D2		C/G Evan Dietrich-Smith
		S Morgan Burnett D3		P Tim Masthay
		TE Andrew Quarless D5a		S Charlie Peprah
		T Marshall Newhouse D5b		CB Sam Shields
		RB James Starks D6		LB Erik Walden
		DE C.J. Wilson D7		LB Frank Zombo
2011	12-0-0	T/G Derek Sherrod D1		G/T Ray Dominguez
		WR Randall Cobb D2		S M.D. Jennings
		CB Davon House D4		LB Jamari Lattimore
		TE D.J. Williams D5		RB Brandon Saine
		LB D.J. Smith D6b		LB Vic So'oto
		TE Ryan Taylor D7a		

Waivers (3): CB/S Jarrett Bush (from Carolina), 2006; FB John Kuhn (from Pittsburgh), 2007; NT Howard Green (from N.Y. Jets), 2010.

DOPE SHEE

2011 REGULAR-SEASON STATISTICS

					Packers	Орро	nont
TOTAL FIRST DOWNS					269	oppo	256
RUSHING					72		69
PASSING					172		174
PENALTY					25		13
3RD DOWN: MADE/ATT					71/143	6	4/147
3RD DOWN PCT					49.7		43.5
4TH DOWN: MADE/ATT					4/7		2/11
4TH DOWN PCT					57.1		18.2
POSSESSION AVG.					31:37		28:23
					4863		4774
AVG. PER GAME					405.3 749		397.8 760
TOTAL PLAYS AVG. PER PLAY					6.5		6.3
NET YARDS RUSHING					1158		1261
AVG. PER GAME					96.5		105.1
TOTAL RUSHES					308		258
NET YARDS PASSING					3705		3513
AVG. PER GAME					308.8		292.8
SACKED/YARDS LOST					29/177	2	6/167
GROSS YARDS					3882		3680
ATT./COMPLETIONS					412/290	47	6/288
COMPLETION PCT					70.4		60.5
HAD INTERCEPTED					6		23
PUNTS/AVERAGE					41/45.0		/41.5
NET PUNTING AVG					41/36.9		6/34.9
PENALTIES/YARDS					60/441	87	7/675
FUMBLES/BALL LOST					11/5 52		14/4 31
RUSHING.					52 9		8
PASSING					37		22
RETURNS					6		1
SCORE BY PERIODS		Q1	Q2	Q3	Q4	от	PTS
PACKERS OPPONENTS		01 51	116 84	110 34	93 93	0 0	420 262
OFFORENTS		51	04	54	55	0	202
SCORING TD -	-Ru	-Pa ·	Rt	K-PAT	FG	s	PTS
Mason Crosby	0	0	0	51/51	19/21	0	108
Greg Jennings	0	9	0			0	54
Jordy Nelson 9	0	9	0			0	54
Jermichael Finley 6	0	6	0			0	36
John Kuhn 6	4	2	0			0	36
James Jones. 5 Donald Driver 4	0 0	5 4	0 0			0 0	30 24
Randall Cobb 3	0	4	2			0	24 18
Aaron Rodgers	2	0	0			0	12
Tom Crabtree	0	1	0			0	6
Matt Flynn	1	Ö	0			0	6
Clay Matthews 1	Ö	Ő	ĩ			Ő	6
Charlie Peprah 1	0	0	1			0	6
B.J. Raji 1	1	0	0			0	6
James Starks 1	1	0	0			0	6
Tramon Williams 1	0	0	1			0	6
Charles Woodson 1	0	0	1	-4/-4	10/01	0	6
PACKERS	9 8	37 22	6 1	51/51 27/27	19/21 15/18	0	420 262
2-Pt Conversions: Packers 0-1,					13/10	U	202
		~~~~					

SACKS: Clay Matthews 6, Desmond Bishop 5, B.J. Raji 3, Erik Walden 3, Jarius Wynn 3, Charles Woodson 2, Jarrett Bush 1.5, A.J. Hawk 1.5, Morgan Burnett 1, PACKERS 26, OPPONENTS 29

RUSHING         James Starks         Ryan Grant         Aaron Rodgers         John Kuhn         Brandon Saine         Alex Green         Tim Masthay         Randall Cobb         B.J. Raji         Matt Flynn         PACKERS         OPPONENTS	· · · ·	No 127 92 53 16 8 3 1 1 1 6 <b>308</b> 258	Yds 565 316 207 27 26 11 6 1 1 -2 1158 1261	Avg 4.4 3.9 1.7 3.3 3.7 6.0 1.0 1.0 0.3 <b>3.8</b> 4.9	Long 40 14 25 5 6 8 6 1 1 1t 3t 40 54t	<b>TD</b> 1 0 2 4 0 0 0 1 1 <b>9 8</b>
RECEIVING         Greg Jennings         Jordy Nelson         Jermichael Finley         James Starks         Donald Driver         James Jones         Randall Cobb         Ryan Grant         John Kuhn         Brandon Saine         Tom Crabtree         Andrew Quarless         D.J. Williams         Alex Green         PACKERS         OPPONENTS	· · · · · · · · · · · · · · · · · · ·	No 65 48 42 28 27 24 17 12 12 5 5 3 1 1 290 288	Yds 929 876 600 210 282 450 255 106 56 38 31 36 7 6 <b>3882</b> <b>3680</b>	Avg 14.3 18.3 14.3 7.5 10.4 18.8 15.0 8.8 4.7 7.6 6.2 12.0 7.0 6.0 13.4 12.8	Long 79t 93t 39 17 35 70t 61 17 95 21 7 6 <b>93t</b> 72	<b>TD</b> 9 6 0 4 5 1 0 2 0 1 0 0 0 <b>37</b> 22
INTERCEPTIONS Charles Woodson Charlie Peprah Tramon Williams. Morgan Burnett. Sam Shields Clay Matthews Jarrett Bush Robert Francois PACKERS OPPONENTS.		No 6 4 3 2 2 1 1 <b>23</b> 6	Yds 62 126 92 0 60 45 35 1 <b>421</b> <b>33</b>	Avg 10.3 31.5 23.0 0.0 30.0 22.5 35.0 1.0 <b>18.3</b> 5.5	Long 30t 76 43t 0 60 38t 35 1 76 18	<b>TD</b> 1 1 0 0 1 0 0 <b>4</b> <b>0</b>
PUNTINGNoTim Masthay.41PACKERS41OPPONENTS46	Yds 1847 1847 1907	45.0 45.0	36.9 <b>36.9</b>	TB   4 4 2	n 20 LG 16 67 16 67 14 60	Bik 0 0 0
PUNT RETURNS Randall Cobb PACKERS OPPONENTS	Ret 22 22 17	FC 16 16 9	Yds 261 261 254	Avg 11.9 11.9 14.9	Long 80t 80t 72t	TD 1 1 1
KICKOFF RETURNS Randall Cobb Donald Driver Tom Crabtree Charles Woodson PACKERS OPPONENTS		No 28 2 1 32 45	Yds 772 5 11 9 797 1095	Avg 27.6 2.5 11.0 9.0 24.9 24.3	Long 108t 5 11 9 108t 57	TD 1 0 0 1 0
FIELD GOALS Mason Crosby. PACKERS OPPONENTS.	1-19 1/1 1/1 0/0	3	8/4	80-39 11/11 11/11 6/6	<b>40-49</b> 2/3 <b>2/3</b> <b>1/3</b>	50+ 2/2 2/2 3/4

Crosby: ( ) (37G, 19G, 34G) (37G, 28G) ( ) (32G, 35G, 56G, 30G) (32G) (39G, 45G, 24G, 58G) (47G) (25G) (29RU) (35G, 32G) (43N, 31G) Opponents: (30G, 38G) (20G, 33G, 21G) (25G) (27G) ( ) (47N, 36G) (52G, 46G) (52G) (52N) (23G, 32G) (47N) (38G, 50G)

PASSING	Att	Cmp	Yds	Cmp%	Yds/Att	TD	TD%	Int	Int%	Long	Sack/Lost	Rating
Aaron Rodgers	408	288	3844	70.6	9.42	37	9.1	5	1.2	93t	29/177	125.3
Matt Flynn	3	2	38	66.7	12.67	0	0.0	1	33.3	31	0/0	70.1
Randall Cobb	1	0	0	0.0	0.0	0	0.0	0	0.0	0	0/0	39.6
PACKERS	412	290	3882	70.4	9.42	37	9.0	6	1.5	93t	29/177	123.9
OPPONENTS	476	288	3680	60.5	7.73	22	4.6	23	4.8	72	26/167	80.0

## **2011 REGULAR-SEASON DEFENSIVE STATISTICS**

Official totals - based on coaches' film review, through Dec. 4 at New York Giants

## **SPECIAL TEAMS**

DOPE SHEET

1

	Total			Sacks/	Int/	Fum	For	Pass
<u>Player</u>	<b>Tackles</b>	<u>Solo</u>	<u>Asst</u>	Yards	<u>Yards</u>	Rec	<u>Fum</u>	Def
Desmond Bishop	. 119	94	25	5.0/49.0	0/0	0	1	2
Morgan Burnett	. 79	60	19	1.0/3.0	3/0	1	2	10
<u>A.J. Hawk</u>	. 75	50	25	1.5/14.0	0/0	0	0	4
Erik Walden	. 68	40	28	3.0/17.0	0/0	0	0	2
Charlie Peprah	. 63	52	11	0.0/0.0	4/126	0	0	10
Charles Woodson	. 63	51	12	2.0/11.0	6/62	1	1	16
Clay Matthews	. 49	36	13	6.0/29.0	2/45	0	2	8
Ryan Pickett		20	27	0.0/0.0	0/0	0	0	2
Tramon Williams	. 45	36	9	0.0/0.0	4/92	1	0	18
<u>B.J. Raji</u>	. 33	15	18	3.0/15.0	0/0	1	0	3
Sam Shields	. 28	26	2	0.0/0.0	2/60	0	1	9
Jarius Wynn	. 26	16	10	3.0/16.0	0/0	0	0	0
<u>C.J. Wilson</u>		13	10	0.0/0.0	0/0	0	0	0
D.J. Smith		12	4	0.0/0.0	0/0	0	0	0
Jarrett Bush	. 15	13	2	1.5/13.0	1/35	0	0	6
Howard Green	. 13	3	10	0.0/0.0	0/0	0	0	0
Nick Collins	. 10	9	1	0.0/0.0	0/0	0	1	1
Robert Francois	. 9	7	2	0.0/0.0	1/1	0	0	2
Frank Zombo	. 8	5	3	0.0/0.0	0/0	0	0	0
Brad Jones	. 5	1	4	0.0/0.0	0/0	0	0	0
Vic So'oto	. 2	2	0	0.0/0.0	0/0	0	0	0
Totals	796	561	235	26.0/167.0	23/421	4	8	93

<u>Player</u>	TT	<u>FR</u>	FF
<u>Ryan Taylor </u>	10	0	0
Brad Jones	9	0	0
Pat Lee	9	0	0
D.J. Smith	9	0	0
Jarrett Bush	6	0	0
M.D. Jennings	6	0	0
Tom Crabtree	5	0	1
Sam Shields	5	0	0
Charlie Peprah	4	0	0
Nick Collins	3	0	0
Robert Francois	3	0	0
Mason Crosby	3	0	0
John Kuhn	3	0	0
Jamari Lattimore	3	0	0
Jordy Nelson	3	0	0
Brandon Saine	3	0	0
Vic So'oto	3	0	0
Andrew Quarless	2	0	0
D.J. Williams	2	0	0
Morgan Burnett	1	0	0
Tim Masthay	1	0	0
Totals	93	0	1

## **DEFENSIVE SCORING**

	Int Fum					
<u>Player</u>	TD	Ret	Ret	Safeties		
Clay Matthews	1	1	0	0		
Charlie Peprah	1	1	0	0		
Tramon Williams	1	1	0	0		
Charles Woodson	1	1	0	0		
Totals	4	4	0	0		

Defensive touchdowns (4): Matthews — 38-yard interception return at New York (12/4) Peprah — 40-yard interception return at San Diego (11/6) Williams — 43-yard interception return at San Diego (11/6) Woodson — 30-yard interception return vs. Denver (10/2)

## **MISCELLANEOUS TACKLES**

<u>Player</u>	<u>Tackles</u>
Tom Crabtree	. 1
Jermichael Finley	
Greg Jennings	
James Jones	
T.J. Lang	
Jordy Nelson	
Derek Sherrod	
Totals	

2

				Commence of the second	Contraction of the second	NFL		Contraction of American
No	<b>ALPHABETICAL ROST</b>	ERPos	Ht	Wt	Birthdate	Exp	College	High School Hometown
55	Bishop, Desmond	LB	6-2	238	7/24/84	5	California	Fairfield, Calif.
75	Bulaga, Bryan	T	6-5	314	3/21/89	2	lowa	Woodstock, III.
42	Burnett, Morgan	S	6-1	209	1/13/89	2	Georgia Tech	College Park, Ga.
24	Bush, Jarrett	CB/S	6-0	200	5/21/84	6	Utah State	Vacaville, Calif.
76	Clifton, Chad	T	6-5	320	6/26/76	12	Tennessee	Martin, Tenn.
18	Cobb, Randall	WR	5-10	192	8/22/90	R	Kentucky	Alcoa, Tenn.
83	Crabtree, Tom	TE	6-4	245	11/4/85	2	Miami (Ohio)	Carroll, Ohio
2	Crosby, Mason	K	6-1	207	9/3/84	5	Colorado	Georgetown, Texas
62	Dietrich-Smith, Evan	C/G	6-2	308	7/19/86	2	Idaho State	Salinas, Calif.
73	Dominguez, Ray	G/T	6-4	334	7/12/88	R	Arkansas	Bainbridge, Ga.
80	Driver, Donald	WR	6-0	194	2/2/75	13	Alcorn State	Houston, Texas
88	Finley, Jermichael	TE	6-5	247	3/26/87	4	Texas	Diboll, Texas
10	Flynn, Matt	QB	6-2	225	6/20/85	4	Louisiana State	Tyler, Texas
49	Francois, Robert	LB	6-2	255	5/14/85	2	Boston College	Byfield, Mass.
61	Goode, Brett	LS	6-1	255	11/2/84	4	Arkansas	Fort Smith, Ark.
25	Grant, Ryan	RB	6-1	222	12/9/82	5	Notre Dame	Ramsey, N.J.
95	Green, Howard	NT	6-2	340	1/12/79	7	Louisiana State	Donaldsonville, La.
50	Hawk, A.J	LB	6-1	247	1/6/84	6	Ohio State	Centerville, Ohio
31	House, Davon	СВ	6-0	195	7/10/89	R	New Mexico State	Palmdale, Calif.
85	Jennings, Greg	WR	5-11	198	9/21/83	6	Western Michigan	Kalamazoo, Mich.
43	Jennings, M.D	S	6-0	187	7/25/88	R	Arkansas State	Calhoun City, Miss.
59	Jones, Brad	LB	6-3	242	4/1/86	3	Colorado	East Lansing, Mich.
89	Jones, James	WR	6-1	208	3/31/84	5	San Jose State	San Jose, Calif.
30	Kuhn, John	FB	6-0	250	9/9/82	6	Shippensburg	York, Pa.
70	Lang, T.J	G	6-4	318	9/20/87	3	Eastern Michigan	Birmingham, Mich.
57	Lattimore, Jamari	LB	6-2	230	10/6/88	R	Middle Tennessee State	Hialeah, Fla.
22	Lee, Pat	СВ	6-0	196	2/20/84	4	Auburn	Miami, Fla.
8	Masthay, Tim	P	6-1	200	3/16/87	2	Kentucky	Murray, Ky.
52	Matthews, Clay	LB	6-3	255	5/14/86	3	Southern California	Agoura Hills, Calif.
96	Neal, Mike	DE	6-3	294	6/26/87	2	Purdue	Merrillville, Ind.
87	Nelson, Jordy	WR	6-3	217	5/31/85	4	Kansas State	Riley, Kan.
74	<u>Newhouse, Mar<mark>sha</mark>ll </u>		6-4	319	9/29/88	2	Texas Christian	Dallas, Texas
26	Peprah, Charlie	S	5-11	203	2/24/83	6	Alabama	Plano, Texas
79	<u>Pickett, Ryan</u>	DÈ	6-2	340	10/8/79	11	Ohio State	Zephyrhills, Fla.
81	Quarless, Andrew	TE	6-4	252	10/6/88	2	Penn State	Uniondale, N.Y.
90	Raji, B.J	NT	6-2	337	7/11/86	3	Boston College	Washington Township, N.J.
12	Rodgers, Aaron	QB	6-2	225	12/2/83	7	California	Chico, Calif.
33	Saine, Brandon	RB	5-11	220	12/14/88	R	Ohio State	Piqua, Ohio
78	Sherrod, Derek	T/G	6-5	321	4/23/89	R	Mississippi State	Caledonia, Miss.
37	Shields, Sam	СВ	5-11	184	12/8/87	2	Miami	Sarasota, Fla.
71	Sitton, Josh	G	6-3	318	6/6/86	4	Central Florida	Pensacola, Fla.
51	Smith, D.J.	LB	5-11	239	2/24/89	R	Appalachian State	Charlotte, N.C.
97	So'oto, Vic	LB	6-3	263	1/1/87	R	Brigham Young	Carlsbad, Calif.
44	Starks, James	RB	6-2	218	2/25/86	2	Buffalo	Niagara Falls, N.Y.
82	Taylor, Ryan	TE	6-3	254	11/16/87	R	North Carolina	Winston-Salem, N.C.
93	Walden, Erik	LB	6-2	250	8/21/85	4	Middle Tennessee State	Dublin, Ga.
63	Wells, Scott	C	6-2	300	1/7/81	8	Tennessee	Brentwood, Tenn.
84	Williams, D.J.	TE	6-2	245	9/10/88	R	Arkansas	Little Rock, Ark.
38	Williams, Tramon	CB	5-11	191	3/16/83	5	Louisiana Tech	Napoleonville, La.
98	Wilson, C.J	DE	6-3	290	3/30/87	2	East Carolina	Pinetown, N.C.
21	Woodson, Charles	СВ	6-1	202	10/7/76	14	Michigan	Fremont, Ohio
0.4	Wynn, Jarius	DE	6-3	285	8/29/86	3	Georgia	Lincolnton, Ga.
94								

#### Practice Squad

19	Borel, Diondre	6-0	199	12/12/88	R	Utah State	Oakley, Calif.
69	Campbell, Chris	6-5	328	9/22/86	1	Eastern Illinois	Chicago, III.
65	Genus, Sampson	6-0	315	5/2/88	R	South Florida	Lake City, Fla.
86	Gurley, ToriWR	6-4	216	11/22/87	R	South Carolina	Rock Hill, S.C.
6	Harrell, Graham	6-2	215	5/22/85	1	Texas Tech	Ennis, Texas
67	Jones, Johnny	6-4	310	10/19/88	R	Marshall	Clewiston, Fla.
34	Levine, Anthony S	5-11	199	3/27/87	1	Tennessee State	Winston-Salem, N.C.
39	Ross, Brandian	6-0	191	9/28/89	R	Youngstown State	Richmond, Va.

Injured Reserve

jarea m							
36	Collins, Nick	5-11	207	8/16/83	7	Bethune-Cookman	Oct. 12 (neck)
20	Green, Alex	6-0	225	6/23/88	R	Hawaii	Oct. 31 (knee)
91	Guy, Lawrence	6-4	304	3/17/90	R	Arizona State	Sept. 3 (concussion)
9	Smithson, ShakyWR	5-11	202	8/23/87	R	Utah	Sept. 3 (shoulder)

	Contraction of the second s					NFL	a succession of the succession	How	Reg. season
No	NUMERICAL ROSTER	Pos	Ht	Wt	Age	Exp	College	Acquired	GP/GS/DNP/IA
2	Mason Crosby	K	6-1	207	27	<u> </u>	Colorado	D6c-07	12/0/0/0
8	· · · · · · · · · · · · · · · · · · ·	P	6-1	207	24	2	Kentucky	FA-10	12/0/0/0
	Tim Masthay	P	6-2			-	•		
	Matt Flynn			225	26	4	Louisiana State	D7a-08	2/0/10/0
12	Aaron Rodgers		6-2	225	28	7	California	D1-05	12/12/0/0
18	Randall Cobb	WR	5-10	192	21	R	Kentucky	D2-11	12/0/0/0
21	Charles Woodson		6-1	202	35	14	Michigan	UFA-06 (Oak)	12/12/0/0
22	Pat Lee	CB	6-0	196	27	4	Auburn	D2c-08	12/0/0/0
24	Jarrett Bush	CB/S	6-0	200	27	6	Utah State	W-06 (Car)	12/1/0/0
25	Ryan Grant	RB	6-1	222	29	5	Notre Dame	T-07 (NYG)	11/10/0/1
26	Charlie Peprah		5-11	203	28	6	Alabama	FA-10	12/10/0/0
30	John Kuhn	FB	6-0	250	29	6	Shippensburg	W-07 (Pitt)	12/2/0/0
31	Davon House	CB	6-0	195	22	R	New Mexico State	D4-11	1/0/1/10
33	Brandon Saine	RB	5-11	220	22	R	Ohio State	FA-11	5/0/0/0
37	Sam Shields	CB	5-11	184	24	2	Miami	FA-10	11/6/0/1
38	Tramon Williams	CB	5-11	191	28	5	Louisiana Tech	FA-06	11/11/0/1
42	Morgan Burnett	S	6-1	209	22	2	Georgia Tech	D3-10	12/12/0/0
43	M.D. Jennings	S	6-0	187	23	R	Arkansas State	FA-11	11/0/0/1
44	James Starks	RB	6-2	218	25	2	Buffalo	D6-10	12/2/0/0
49	Robert Francois	LB	6-2	255	26	2	Boston College	FA-09	7/1/0/5
50	A.J. Hawk	LB	6-1	247	27	6	Ohio State	D1-06	11/11/0/1
51	D.J. Smith	LB	5-11	239	22	R	Appalachian State	D6b-11	12/1/0/0
52	Clay Matthews	LB	6-3	255	25	3	Southern California	D1b-09	12/12/0/0
55	Desmond Bishop	LB	6-2	238	27	5	California	D6b-07	11/11/0/1
57	Jamari Lattimore	LB	6-2	230	23	R	Middle Tennessee State	FA-11	5/0/0/7
58		LB	6-3	254	24	2	Central Michigan	FA-10	2/0/1/9
59	Brad Jones	LB	6-3	242	25	3	Colorado	D7-09	11/0/0/1
61	Brett Goode	LS	6-1	255	27	4	Arkansas	FA-08	12/0/0/0
62	Evan Dietrich-Smith		6-2	308	25	2	Idaho State	FA-08	12/1/0/0
63	Scott Wells	C	6-2		30	8		D7-04 (FA-04)	12/12/0/0
-		G		300		3	Tennessee		
70	T.J. Lang		6-4	318	24		Eastern Michigan	D4-09	12/12/0/0
71	Josh Sitton	G	6-3	318	25	4	Central Florida	D4b-08	11/11/0/1
73	Ray Dominguez	G/T	6-4	334	23	R	Arkansas	FA-11	0/0/2/5
74	Marshall Newho <mark>us</mark> e	T	6-4	319	23	2	Texas Christian	D5b-10	12/9/0/0
75	Bryan Bulaga	T	6-5	314	22	2	lowa	D1-10	10/10/0/2
76	Chad Clifton	T	6-5	320	35	12	Tennessee	D2-00	5/5/0/7
78	Derek Sherrod	T/G	6-5	321	22	R	Mississippi State	D1-11	3/0/6/3
79	Ryan Pickett	DE	6-2	340	32	11	Ohio State	UFA-06 (StL)	12/12/0/0
80	Donald Driver	WR	6-0	194	36	13	Alcorn State	D7b-99	12/11/0/0
81	Andrew Quarless	TE	6-4	252	23	2	Penn State	D5a-10	10/2/0/2
82	Ryan Taylor	TE	6-3	254	24	R	North Carolina	D7a-11	11/0/0/1
83	Tom Crabtree	TE	6-4	245	26	2	Miami (Ohio)	FA-09	12/6/0/0
84	D.J. Williams	TE	6-2	245	23	R	Arkansas	D5-11	9/0/0/3
85	Greg Jennings	WR	5-11	198	28	6	Western Michigan	D2b-06	12/12/0/0
87	Jordy Nelson	WR	6-3	217	26	4	Kansas State	D2a-08	12/5/0/0
88	Jermichael Finley	TE	6-5	247	24	4	Texas	D3-08	12/10/0/0
89	James Jones	WR	6-1	208	27	5	San Jose State	D3a-07	12/0/0/0
90	B.J. Raji	NT	6-2	337	25	3	Boston College	D1a-09	12/12/0/0
93	Erik Walden	LB	6-2	250	26	4	Middle Tennessee State	FA-10	12/12/0/0
94	Jarius Wynn	DE	6-3	285	24	3	Georgia	D6a-09 (FA-10)	12/5/0/0
95	Howard Green	NT	6-2	340	32	7	Louisiana State	W-10 (NYJ)	12/2/0/0
96	Mike Neal	DE	6-3	294	24	2	Purdue	D2-10	2/0/0/10
97	Vic So'oto	LB	6-3	263	23	R	Brigham Young	FA-11	5/0/0/7
98	C.J. Wilson	DE	6-3	200	24	2	East Carolina	D7-10	12/0/0/0
				200		L	East our smid	51.10	

#### Practice Squad

6	Graham Harrell	6-2	215	25	1	Texas Tech	FA-10	0/0/0/0
19	Diondre Borel	6-0	199	22	R	Utah State	FA-11	0/0/0/0
34	Anthony Levine	5-11	199	24	1	Tennessee State	FA-10	0/0/0/0
39	Brandian Ross CB	6-0	191	22	R	Youngstown State	FA-11	0/0/0/0
65	Sampson Genus	6-0	315	23	R	South Florida	FA-11	0/0/0/0
67	Johnny Jones	6-4	310	23	R	Marshall	FA-11	0/0/0/0
69	Chris Campbell	6-5	328	25	1	Eastern Illinois	FA-10	0/0/0/0
86	Tori GurleyWR	6-4	216	23	R	South Carolina	FA-11	0/0/0/0

Injured Reserve

9	Shaky Smithson	5-11	202	24	R	Utah	FA-11	0/0/0/0
20	Alex Green RB	6-0	225	23	R	Hawaii	D3-11	4/0/0/3
36	Nick Collins	5-11	207	28	7	Bethune-Cookman	D2a-05	2/2/0/3
91	Lawrence GuyDE	6-4	304	21	R	Arizona State	D7b-11	0/0/0/0

## **TEAM STATISTICS/STARTERS**

OFF	E	NSE						Fi	rst D	own	s	Third	Fourth	То	tal Off	ense	Net	Rushi	ing	Net	Pass	sing			QB	Punts	Punts	Pen	Fumbles	2-pt	
Date/C	)pp		1	2	3	4	от	Tot	Ru	Ра	Ре	Downs	Downs	PI	Yds	Avg	Att	Yds	ТĎ	Att-	Com	-Int	Yds	TD	Sacked	No/Avg	NetAvg	No/Yds	No-Lost	Conv	Poss
9/8		NO	21	7	7	7	0	24	10	14	0	8-12	0-0	64	399	6.2	27	10	2	35	27	0	296	3	2	4/42.5	14.5	6/48	0-0	0-0	10
9/18	at	Car	0	7	16	7	0	16	5	9	2	5-12	0-1	52	419	8.1	21	124	1	30	19	0	295	2	1	3/38.7	35.0	7/57	1-1	0-0	12
9/25	at	Chi	7	10	3	7	0	24	6	17	1	5-13	0-0	69	392	5.7	29	100	0	38	28	1	292	3	2	6/38.2	33.2	7/35	2-1	0-0	14
10/2		Den	14	14	14	7	0	26	7	18	1	9-13	0-1	69	507	7.3	28	111	2	39	29	2	396	4	2	1/49.0	49.0	3/27	0-0	0-0	11
10/9	at	Atl	0	6	9	10	0	19	5	14	0	9-15	0-0	63	426	6.8	20	57	0	39	26	0	369	2	4	2/42.5	41.0	6/55	1-1	0-1	10
10/16		StL	3	21	0	0	0	20	7	12	1	4-13	1-1	61	399	6.5	31	90	0	29	18	1	309	3	1	5/44.4	29.2	3/16	0-0	0-0	11
10/23	at	Min	7	6	20	0	0	25	6	16	3	2-8	0-0	60	421	7.0	26	114	0	30	24	0	307	3	4	3/59.3	55.3	6/44	1-1	0-0	11
11/6	at	SD	21	7	3	14	0	21	8	10	3	6-10	0-1	56	368	6.6	26	136	0	26	21	0	232	4	4	2/54.0	42.5	5/33	0-0	0-0	9
11/14		Min	14	3	14	14	0	23	4	15	4	7-13	2-2	66	356	5.4	31	90	1	32	25	0	266	4	3	2/49.5	43.0	1/5	3-1	0-0	10
11/20		ΤB	7	14	0	14	0	24	6	15	3	7-12	1-1	59	378	6.4	23	91	2	34	23	1	287	3	2	3/54.3	42.3	5/37	2-0	0-0	12
11/24	at	Det	0	7	17	3	0	18	3	11	4	2-10	0-0	53	349	6.6	18	53	1	33	22	0	296	2	2	5/41.4	37.8	7/54	1-0	0-0	11
12/4	at	NYG	7	14	7	10	0	29	5	21	3	7-12	0-0	77	449	5.8	28	89	0	47	28	1	360	4	2	5/44.2	44.2	4/30	0-0	0-0	12
12/11		Oak																													
12/18	at	KC																													
12/25		Chi																													
1/1		Det																													
SEAS	ON		101	116	110	93	0	269	72	172	25	71-143	4-7	749	4863	6.5	308	1158	9	412	290	6	3705	37	29	41/45.0	36.9	60/441	11-5	0-1	133

DEFENSE First Downs	Third Fourth	Total Offense	Net Rushing	Net Passing QB	Punts Punts Pen Fumbles 2-pt
	Downs Downs	Pl Yds Ava	Att Yds TD	Att-Com-Int Yds TD Sacked	•
9/8 NO 7 10 10 7 0 27 5 20 2	9-14 0-1	73 477 6.5	21 81 0	49 32 0 396 3 3	2/49.0 36.5 3/15 2-1 0-0 10
9/18 at Car 10 3 0 10 0 26 6 18 2	6-13 0-1	71 475 6.7	21 71 1	46 28 3 404 1 4	2/37.5 37.5 6/50 1-1 0-0 12
9/25 at Chi 0 10 0 7 0 12 1 11 0	3-12 0-1	52 291 5.6	12 13 0	21 37 2 278 2 3	7/42.6 37.0 10/70 2-0 0-0 14
10/2 Den 3 14 0 6 0 18 5 13 0	4-11 1-1	56 384 6.9	23 119 0	32 22 3 265 3 1	2/49.0 45.5 3/24 1-1 0-1 11
10/9 at Atl 7 7 0 0 0 18 5 11 2	5-11 0-0	55 251 4.6	22 95 1	32 18 2 156 1 1	5/37.8 37.0 5/44 0-0 0-0 10
10/16 StL 0 3 0 0 0 22 8 14 0	3-13 1-4	72 424 5.0	24 118 0	45 29 1 306 0 3	5/32.4 32.4 7/45 2-0 0-0 11
10/23 at Min 7 10 0 10 0 22 9 12 1	9-16 0-0	65 435 6.7	31 218 1	32 13 2 217 2 2	4/40.3 29.8 9/91 0-0 0-0 11
11/6 at SD 7 10 7 14 0 28 5 20 3	5-11 0-0	69 460 6.7	21 85 1	46 26 3 375 4 2	2/49.0 43.5 8/64 2-0 0-0 12
11/14 Min 0 0 7 0 0 14 6 8 0	5-14 0-2	59 266 4.5	22 104 1	34 16 1 162 0 3	6/43.8 30.5 10/80 1-0 0-0 11
11/20 TB 0 10 3 13 0 22 5 17 0	5-11 0-1	60 455 7.6	20 121 1	38 28 2 334 2 2	3/46.7 23.7 9/55 1-0 0-1 11
11/24 at Det 0 0 0 15 0 23 7 15 1	5-10 0-0	67 409 6.1	21 136 1	45 32 3 273 1 1	4/37.0 32.5 11/82 1-0 1-1 11
12/4 at NYG 10 7 7 11 0 24 7 15 2	5-11 0-0	61 447 7.3	20 100 1	40 23 1 347 3 1	4/44.3 42.8 6/55 1-1 1-1 12
12/11 Oak					
12/18 at KC					
12/25 Chi					
1/1 Det					
SEASON 51 84 34 93 0 256 69 174 13	64-147 2-11	760 4774 6.3	258 1261 8	476 288 23 3513 22 26	46/41.5 34.9 87/675 14-4 2-4 136

OFFE	NS	IVE STA	RTERS												
			Split End	3rd WR	TE	LT	LG	<u>C</u>	RG	<u>RT</u>	<u>2nd TE</u>	Flanker	<u>QB</u>	<u>RB</u>	<u>FB</u>
9/8		NO	G.Jennings	J.Nelson	J.Finley	C.Clifton	T.Lang	S.Wells	J.Sitton	B.Bulaga		D.Driver	A.Rodgers	R.Grant	
9/18	at	Car	G.Jennings		T.Crabtree	C.Clifton	T.Lang	S.Wells	J.Sitton	B.Bulaga		D.Driver	A.Rodgers	R.Grant	J.Kuhn
9/25	at	Chi	G.Jennings		J.Finley	C.Clifton	T.Lang	S.Wells	J.Sitton	B.Bulaga	T.Crabtree	D.Driver	A.Rodgers	R.Grant	
10/2		Den	G.Jennings	J.Nelson	J.Finley	C.Clifton	T.Lang	S.Wells	J.Sitton	M.Newhouse		D.Driver	A.Rodgers	J.Starks	
10/9	at	Atl	G.Jennings		J.Finley	C.Clifton	T.Lang	S.Wells	J.Sitton	M.Newhouse	T.Crabtree	D.Driver	A.Rodgers	R.Grant	
10/16		StL	G.Jennings		T.Crabtree	M.Newhouse	T.Lang	S.Wells	J.Sitton	B.Bulaga		J.Nelson	A.Rodgers	R.Grant	J.Kuhn
10/23	at	Min	G.Jennings		J.Finley	M.Newhouse	T.Lang	S.Wells	J.Sitton	B.Bulaga		D.Driver	A.Rodgers	R.Grant	J.Kuhn
11/6	at	SD	G.Jennings		J.Finley	M.Newhouse	T.Lang	S.Wells	J.Sitton	B.Bulaga	A.Quarless	D.Driver	A.Rodgers	R.Grant	
11/14		Min	G.Jennings	J.Nelson	J.Finley	M.Newhouse	T.Lang	S.Wells	J.Sitton	B.Bulaga		D.Driver	A.Rodgers	R.Grant	
11/20		TB	G.Jennings		J.Finley	M.Newhouse		S.Wells	J.Sitton	B.Bulaga	T.Crabtree	D.Driver	A.Rodgers	R.Grant	
11/24	at	Det	G.Jennings	J.Nelson	J.Finley	M.Newhouse	T.Lang	S.Wells	J.Sitton	B.Bulaga		D.Driver	A.Rodgers	J.Starks	
12/4	at	NYG	G.Jennings		J.Finley	M.Newhouse	T.Lang	S.Wells	E.Dietrich-Smith	n B.Bulaga	A.Quarless	D.Driver	A.Rodgers	R.Grant	
12/11		Oak													
12/18	at	KC													
12/25		Chi													
1/1		Det													
DEFE	NS	IVE STA													
	NS		LDE	<u>NT</u>	RDE	LOLB	<u>BLB</u>	MLB	ROLB	3rd CB	LCB	<u>RCB</u>	<u>SS</u>	FS	5th LB
9/8		NO	LDE R.Pickett	B.Raji		C.Matthews	A.Hawk	D.Bishop	E.Walden	<u>3rd CB</u> S.Shields	C.Woodson	T.Williams	M.Burnett	N.Collins	<u>5th LB</u>
9/8 9/18	at	NO Car	<b>LDE</b> R.Pickett R.Pickett	B.Raji B.Raji	<b>RDE</b> J.Wynn	C.Matthews C.Matthews	A.Hawk A.Hawk	D.Bishop D.Bishop	E.Walden E.Walden	S.Shields	C.Woodson C.Woodson	T.Williams S.Shields	M.Burnett M.Burnett	N.Collins N.Collins	<u>5th LB</u>
9/8 9/18 9/25	at	NO Car Chi	LDE R.Pickett R.Pickett R.Pickett	B.Raji B.Raji B.Raji	J.Wynn	C.Matthews C.Matthews C.Matthews	A.Hawk A.Hawk A.Hawk	D.Bishop D.Bishop D.Bishop	E.Walden E.Walden E.Walden		C.Woodson C.Woodson C.Woodson	T.Williams S.Shields T.Williams	M.Burnett M.Burnett C.Peprah	N.Collins N.Collins M.Burnett	<u>5th LB</u>
9/8 9/18 9/25 10/2	at at	NO Car Chi Den	LDE R.Pickett R.Pickett R.Pickett R.Pickett	B.Raji B.Raji B.Raji B.Raji	J.Wynn J.Wynn	C.Matthews C.Matthews C.Matthews C.Matthews	A.Hawk A.Hawk A.Hawk A.Hawk	D.Bishop D.Bishop D.Bishop D.Bishop	E.Walden E.Walden E.Walden E.Walden	S.Shields	C.Woodson C.Woodson C.Woodson C.Woodson	T.Williams S.Shields T.Williams T.Williams	M.Burnett M.Burnett C.Peprah C.Peprah	N.Collins N.Collins M.Burnett M.Burnett	<u>5th LB</u>
9/8 9/18 9/25 10/2 10/9	at at	NO Car Chi Den Atl	LDE R.Pickett R.Pickett R.Pickett R.Pickett R.Pickett	B.Raji B.Raji B.Raji B.Raji B.Raji	J.Wynn J.Wynn J.Wynn	C.Matthews C.Matthews C.Matthews C.Matthews C.Matthews	A.Hawk A.Hawk A.Hawk A.Hawk A.Hawk	D.Bishop D.Bishop D.Bishop D.Bishop D.Bishop	E.Walden E.Walden E.Walden E.Walden E.Walden	S.Shields	C.Woodson C.Woodson C.Woodson C.Woodson C.Woodson	T.Williams S.Shields T.Williams T.Williams T.Williams	M.Burnett M.Burnett C.Peprah C.Peprah C.Peprah	N.Collins N.Collins M.Burnett M.Burnett M.Burnett	<u>5th LB</u>
9/8 9/18 9/25 10/2 10/9 10/16	at at at	NO Car Chi Den Atl StL	LDE R.Pickett R.Pickett R.Pickett R.Pickett R.Pickett R.Pickett	B.Raji B.Raji B.Raji B.Raji B.Raji B.Raji	J.Wynn J.Wynn	C.Matthews C.Matthews C.Matthews C.Matthews C.Matthews C.Matthews	A.Hawk A.Hawk A.Hawk A.Hawk A.Hawk A.Hawk	D.Bishop D.Bishop D.Bishop D.Bishop D.Bishop D.Bishop	E.Walden E.Walden E.Walden E.Walden E.Walden E.Walden	S.Shields S.Shields	C.Woodson C.Woodson C.Woodson C.Woodson C.Woodson C.Woodson	T.Williams S.Shields T.Williams T.Williams T.Williams T.Williams	M.Burnett M.Burnett C.Peprah C.Peprah C.Peprah C.Peprah	N.Collins N.Collins M.Burnett M.Burnett M.Burnett M.Burnett	<u>5th LB</u>
9/8 9/18 9/25 10/2 10/9 10/16 10/23	at at at	NO Car Chi Den Atl StL Min	LDE R.Pickett R.Pickett R.Pickett R.Pickett R.Pickett R.Pickett R.Pickett	B.Raji B.Raji B.Raji B.Raji B.Raji B.Raji B.Raji	J.Wynn J.Wynn J.Wynn	C.Matthews C.Matthews C.Matthews C.Matthews C.Matthews C.Matthews C.Matthews	A.Hawk A.Hawk A.Hawk A.Hawk A.Hawk A.Hawk A.Hawk	D.Bishop D.Bishop D.Bishop D.Bishop D.Bishop D.Bishop D.Bishop	E.Walden E.Walden E.Walden E.Walden E.Walden E.Walden E.Walden	S.Shields S.Shields J.Bush	C.Woodson C.Woodson C.Woodson C.Woodson C.Woodson C.Woodson C.Woodson	T.Williams S.Shields T.Williams T.Williams T.Williams T.Williams T.Williams	M.Burnett M.Burnett C.Peprah C.Peprah C.Peprah C.Peprah C.Peprah	N.Collins N.Collins M.Burnett M.Burnett M.Burnett M.Burnett M.Burnett	<u>5th LB</u>
9/8 9/18 9/25 10/2 10/9 10/16 10/23 11/6	at at at	NO Car Chi Den Atl StL Min SD	LDE R.Pickett R.Pickett R.Pickett R.Pickett R.Pickett R.Pickett R.Pickett R.Pickett	B.Raji B.Raji B.Raji B.Raji B.Raji B.Raji B.Raji B.Raji	J.Wynn J.Wynn J.Wynn	C.Matthews C.Matthews C.Matthews C.Matthews C.Matthews C.Matthews C.Matthews C.Matthews	A.Hawk A.Hawk A.Hawk A.Hawk A.Hawk A.Hawk A.Hawk A.Hawk A.Hawk	D.Bishop D.Bishop D.Bishop D.Bishop D.Bishop D.Bishop D.Bishop D.Bishop	E.Walden E.Walden E.Walden E.Walden E.Walden E.Walden E.Walden E.Walden	S.Shields S.Shields J.Bush S.Shields	C.Woodson C.Woodson C.Woodson C.Woodson C.Woodson C.Woodson C.Woodson C.Woodson	T.Williams S.Shields T.Williams T.Williams T.Williams T.Williams T.Williams T.Williams T.Williams	M.Burnett M.Burnett C.Peprah C.Peprah C.Peprah C.Peprah C.Peprah C.Peprah	N.Collins N.Collins M.Burnett M.Burnett M.Burnett M.Burnett M.Burnett	<u>5th LB</u>
9/8 9/18 9/25 10/2 10/9 10/16 10/23 11/6 11/14	at at at	NO Car Chi Den Atl StL Min SD Min	LDE R.Pickett R.Pickett R.Pickett R.Pickett R.Pickett R.Pickett R.Pickett R.Pickett	B.Raji B.Raji B.Raji B.Raji B.Raji B.Raji B.Raji B.Raji B.Raji	J.Wynn J.Wynn J.Wynn J.Wynn	C.Matthews C.Matthews C.Matthews C.Matthews C.Matthews C.Matthews C.Matthews C.Matthews C.Matthews	A.Hawk A.Hawk A.Hawk A.Hawk A.Hawk A.Hawk A.Hawk A.Hawk A.Hawk A.Hawk	D.Bishop D.Bishop D.Bishop D.Bishop D.Bishop D.Bishop D.Bishop D.Bishop D.Bishop	E.Walden E.Walden E.Walden E.Walden E.Walden E.Walden E.Walden E.Walden E.Walden	S.Shields S.Shields J.Bush	C.Woodson C.Woodson C.Woodson C.Woodson C.Woodson C.Woodson C.Woodson C.Woodson C.Woodson	T.Williams S.Shields T.Williams T.Williams T.Williams T.Williams T.Williams T.Williams T.Williams	M.Burnett M.Burnett C.Peprah C.Peprah C.Peprah C.Peprah C.Peprah C.Peprah	N.Collins N.Collins M.Burnett M.Burnett M.Burnett M.Burnett M.Burnett M.Burnett	<u>5th LB</u>
9/8 9/18 9/25 10/2 10/9 10/16 10/23 11/6 11/14 11/20	at at at at	NO Car Chi Den Atl StL Min SD Min TB	LDE R.Pickett R.Pickett R.Pickett R.Pickett R.Pickett R.Pickett R.Pickett R.Pickett R.Pickett	B.Raji B.Raji B.Raji B.Raji B.Raji B.Raji B.Raji B.Raji B.Raji B.Raji	J.Wynn J.Wynn J.Wynn	C.Matthews C.Matthews C.Matthews C.Matthews C.Matthews C.Matthews C.Matthews C.Matthews C.Matthews C.Matthews C.Matthews	A.Hawk A.Hawk A.Hawk A.Hawk A.Hawk A.Hawk A.Hawk A.Hawk A.Hawk A.Hawk	D.Bishop D.Bishop D.Bishop D.Bishop D.Bishop D.Bishop D.Bishop D.Bishop D.Bishop D.Bishop D.Bishop	E.Walden E.Walden E.Walden E.Walden E.Walden E.Walden E.Walden E.Walden E.Walden E.Walden	S.Shields S.Shields J.Bush S.Shields S.Shields	C.Woodson C.Woodson C.Woodson C.Woodson C.Woodson C.Woodson C.Woodson C.Woodson C.Woodson C.Woodson	T.Williams S.Shields T.Williams T.Williams T.Williams T.Williams T.Williams T.Williams T.Williams T.Williams	M.Burnett M.Burnett C.Peprah C.Peprah C.Peprah C.Peprah C.Peprah C.Peprah C.Peprah	N.Collins N.Collins M.Burnett M.Burnett M.Burnett M.Burnett M.Burnett M.Burnett M.Burnett	<u>5th LB</u>
9/8 9/18 9/25 10/2 10/9 10/16 10/23 11/6 11/14 11/20 11/24	at at at at at	NO Car Den Atl StL Min SD Min TB Det	LDE R.Pickett R.Pickett R.Pickett R.Pickett R.Pickett R.Pickett R.Pickett R.Pickett R.Pickett R.Pickett	B.Raji B.Raji B.Raji B.Raji B.Raji B.Raji B.Raji B.Raji B.Raji B.Raji B.Raji	J.Wynn J.Wynn J.Wynn J.Wynn H.Green	C.Matthews C.Matthews C.Matthews C.Matthews C.Matthews C.Matthews C.Matthews C.Matthews C.Matthews C.Matthews C.Matthews C.Matthews	A.Hawk A.Hawk A.Hawk A.Hawk A.Hawk A.Hawk A.Hawk A.Hawk A.Hawk A.Hawk	D.Bishop D.Bishop D.Bishop D.Bishop D.Bishop D.Bishop D.Bishop D.Bishop D.Bishop D.Bishop D.Bishop	E.Walden E.Walden E.Walden E.Walden E.Walden E.Walden E.Walden E.Walden E.Walden E.Walden E.Walden	S.Shields S.Shields J.Bush S.Shields	C.Woodson C.Woodson C.Woodson C.Woodson C.Woodson C.Woodson C.Woodson C.Woodson C.Woodson C.Woodson	T.Williams S.Shields T.Williams T.Williams T.Williams T.Williams T.Williams T.Williams T.Williams T.Williams T.Williams	M.Burnett M.Burnett C.Peprah C.Peprah C.Peprah C.Peprah C.Peprah C.Peprah C.Peprah C.Peprah	N.Collins N.Collins M.Burnett M.Burnett M.Burnett M.Burnett M.Burnett M.Burnett M.Burnett	<u>5th LB</u>
9/8 9/18 9/25 10/2 10/9 10/16 10/23 11/6 11/14 11/20 11/24 12/4	at at at at	NO Car Chi Den Atl StL Min SD Min TB Det NYG	LDE R.Pickett R.Pickett R.Pickett R.Pickett R.Pickett R.Pickett R.Pickett R.Pickett R.Pickett	B.Raji B.Raji B.Raji B.Raji B.Raji B.Raji B.Raji B.Raji B.Raji B.Raji	J.Wynn J.Wynn J.Wynn J.Wynn	C.Matthews C.Matthews C.Matthews C.Matthews C.Matthews C.Matthews C.Matthews C.Matthews C.Matthews C.Matthews C.Matthews	A.Hawk A.Hawk A.Hawk A.Hawk A.Hawk A.Hawk A.Hawk A.Hawk A.Hawk A.Hawk	D.Bishop D.Bishop D.Bishop D.Bishop D.Bishop D.Bishop D.Bishop D.Bishop D.Bishop D.Bishop D.Bishop	E.Walden E.Walden E.Walden E.Walden E.Walden E.Walden E.Walden E.Walden E.Walden E.Walden	S.Shields S.Shields J.Bush S.Shields S.Shields	C.Woodson C.Woodson C.Woodson C.Woodson C.Woodson C.Woodson C.Woodson C.Woodson C.Woodson C.Woodson	T.Williams S.Shields T.Williams T.Williams T.Williams T.Williams T.Williams T.Williams T.Williams T.Williams	M.Burnett M.Burnett C.Peprah C.Peprah C.Peprah C.Peprah C.Peprah C.Peprah C.Peprah	N.Collins N.Collins M.Burnett M.Burnett M.Burnett M.Burnett M.Burnett M.Burnett M.Burnett	<u>5th LB</u>
9/8 9/18 9/25 10/2 10/9 10/16 10/23 11/6 11/14 11/20 11/24 12/4 12/11	at at at at at at	NO Car Chi Den Atl StL Min SD Min TB Det NYG Oak	LDE R.Pickett R.Pickett R.Pickett R.Pickett R.Pickett R.Pickett R.Pickett R.Pickett R.Pickett R.Pickett	B.Raji B.Raji B.Raji B.Raji B.Raji B.Raji B.Raji B.Raji B.Raji B.Raji B.Raji	J.Wynn J.Wynn J.Wynn J.Wynn H.Green	C.Matthews C.Matthews C.Matthews C.Matthews C.Matthews C.Matthews C.Matthews C.Matthews C.Matthews C.Matthews C.Matthews C.Matthews	A.Hawk A.Hawk A.Hawk A.Hawk A.Hawk A.Hawk A.Hawk A.Hawk A.Hawk A.Hawk	D.Bishop D.Bishop D.Bishop D.Bishop D.Bishop D.Bishop D.Bishop D.Bishop D.Bishop D.Bishop D.Bishop	E.Walden E.Walden E.Walden E.Walden E.Walden E.Walden E.Walden E.Walden E.Walden E.Walden E.Walden	S.Shields S.Shields J.Bush S.Shields S.Shields	C.Woodson C.Woodson C.Woodson C.Woodson C.Woodson C.Woodson C.Woodson C.Woodson C.Woodson C.Woodson	T.Williams S.Shields T.Williams T.Williams T.Williams T.Williams T.Williams T.Williams T.Williams T.Williams T.Williams	M.Burnett M.Burnett C.Peprah C.Peprah C.Peprah C.Peprah C.Peprah C.Peprah C.Peprah C.Peprah	N.Collins N.Collins M.Burnett M.Burnett M.Burnett M.Burnett M.Burnett M.Burnett M.Burnett	<u>5th LB</u>
9/8 9/18 9/25 10/2 10/9 10/16 10/23 11/6 11/14 11/20 11/24 12/4 12/11 12/18	at at at at at	NO Car Chi Den Atl StL Min SD Min TB Det NYG Oak KC	LDE R.Pickett R.Pickett R.Pickett R.Pickett R.Pickett R.Pickett R.Pickett R.Pickett R.Pickett R.Pickett	B.Raji B.Raji B.Raji B.Raji B.Raji B.Raji B.Raji B.Raji B.Raji B.Raji B.Raji	J.Wynn J.Wynn J.Wynn J.Wynn H.Green	C.Matthews C.Matthews C.Matthews C.Matthews C.Matthews C.Matthews C.Matthews C.Matthews C.Matthews C.Matthews C.Matthews C.Matthews	A.Hawk A.Hawk A.Hawk A.Hawk A.Hawk A.Hawk A.Hawk A.Hawk A.Hawk A.Hawk	D.Bishop D.Bishop D.Bishop D.Bishop D.Bishop D.Bishop D.Bishop D.Bishop D.Bishop D.Bishop D.Bishop	E.Walden E.Walden E.Walden E.Walden E.Walden E.Walden E.Walden E.Walden E.Walden E.Walden E.Walden	S.Shields S.Shields J.Bush S.Shields S.Shields	C.Woodson C.Woodson C.Woodson C.Woodson C.Woodson C.Woodson C.Woodson C.Woodson C.Woodson C.Woodson	T.Williams S.Shields T.Williams T.Williams T.Williams T.Williams T.Williams T.Williams T.Williams T.Williams T.Williams	M.Burnett M.Burnett C.Peprah C.Peprah C.Peprah C.Peprah C.Peprah C.Peprah C.Peprah C.Peprah	N.Collins N.Collins M.Burnett M.Burnett M.Burnett M.Burnett M.Burnett M.Burnett M.Burnett	<u>5th LB</u>
9/8 9/18 9/25 10/2 10/9 10/16 10/23 11/6 11/14 11/20 11/24 12/4 12/11	at at at at at at	NO Car Chi Den Atl StL Min SD Min TB Det NYG Oak	LDE R.Pickett R.Pickett R.Pickett R.Pickett R.Pickett R.Pickett R.Pickett R.Pickett R.Pickett R.Pickett	B.Raji B.Raji B.Raji B.Raji B.Raji B.Raji B.Raji B.Raji B.Raji B.Raji B.Raji	J.Wynn J.Wynn J.Wynn J.Wynn H.Green	C.Matthews C.Matthews C.Matthews C.Matthews C.Matthews C.Matthews C.Matthews C.Matthews C.Matthews C.Matthews C.Matthews C.Matthews	A.Hawk A.Hawk A.Hawk A.Hawk A.Hawk A.Hawk A.Hawk A.Hawk A.Hawk A.Hawk	D.Bishop D.Bishop D.Bishop D.Bishop D.Bishop D.Bishop D.Bishop D.Bishop D.Bishop D.Bishop D.Bishop	E.Walden E.Walden E.Walden E.Walden E.Walden E.Walden E.Walden E.Walden E.Walden E.Walden E.Walden	S.Shields S.Shields J.Bush S.Shields S.Shields	C.Woodson C.Woodson C.Woodson C.Woodson C.Woodson C.Woodson C.Woodson C.Woodson C.Woodson C.Woodson	T.Williams S.Shields T.Williams T.Williams T.Williams T.Williams T.Williams T.Williams T.Williams T.Williams T.Williams	M.Burnett M.Burnett C.Peprah C.Peprah C.Peprah C.Peprah C.Peprah C.Peprah C.Peprah C.Peprah	N.Collins N.Collins M.Burnett M.Burnett M.Burnett M.Burnett M.Burnett M.Burnett M.Burnett	<u>5th LB</u>

## **INDIVIDUAL STATISTICS, OFFENSE**

<b>RUSHING</b>	· · · · · · · · · · · · · · · · ·										J.K	uhn				A.G	reen				A.R	lodge	ers			B.Sa	aine			
	No	Yds	Avg	Lg	TD :	No	Yds	Avg	Lg	TD :	No	Yds	Avg	Lg	TD :	No	Yds	Avg	Lg	TD :	No	Yds	Avg	Lg	<u>TD</u>	No	Yds	Avg	Lg 1	٢D
9/8 NO	9	40	4.4	10	0:	12	57	4.8	17t	1:	2	5	2.5	4	1:	0	0	0.0	Ō	0:	4	1	0.3	2	0:	(F	Practic	e Squa	ad)	
9/18 at Car	6	25	4.2	9	0:	9	85	9.4	40	0 :	1	1	1.0	1	1:		(	Inactive	e)	÷	5	13	2.6	8	0:	(F	Practic	e Squa	ad)	
9/25 at Chi	17	92	5.4	14	0 :	11	5	0.5	8	0 :	0	0	0.0	0	0 :		(	Inactive	e)	:	1	3	3.0	3	0 :	(F	Practic	e Squa	ad)	
10/2 Den		(1	nactive	e)	:	13	63	4.8	22	0 :	1	3	3.0	3	0:	3	11	3.7	8	0:	9	36	4.0	11t	2:	(F	Practic	e Squa	ad)	
10/9 at Atl	7	18	2.6	9	0 :	12	40	3.3	11	0 :	0	0	0.0	0	0 :	0	0	0.0	0	0 :	1	-1	-1.0	-1	0 :	(F	Practic	e Squa	ad)	
10/16 StL	9	25	2.8	6	0:	13	49	3.8	15	0 :	2	1	0.5	1	0:		(	Inactive	e)	;	7	15	2.1	9	0:	(F	Practic	e Squa	ad)	
10/23 at Min	9	29	3.2	8	0 :	13	75	5.8	20	0 :	1	1	1.0	1	0 :	0	0	0.0	0	0 :	2	8	4.0	9	0 :	(F	Practic	e Squa	ad)	
11/6 at SD	4	16	4.0	6	0 :	13	66	5.1	20	0 :	1	2	2.0	2	0 :		(Inju	red Res	serve)	:	8	52	6.5	25	0 :	0	0	0.0	0	0
11/14 Min	8	6	0.8	3	0 :	13	63	4.8	15	0 :	0	0	0.0	0	0:		(Inju	red Res	serve)	:	6	21	3.5	9	0:	0	0	0.0	0	0
11/20 TB	4	16	4.0	5	0 :	11	38	3.5	20	0 :	1	2	2.0	2t	1 :		(Inju	red Res	serve)	÷	5	28	5.6	11	0 :	0	0	0.0	0	0
11/24 at Det	6	20	3.3	6	0:	4	19	4.8	12	0 :	5	5	1.0	3	1:		(Inju	red Res	serve)	:	1	-1	-1.0	-1	0:	2	10	5.0	6	0
12/4 at NYG	13	29	2.2	8	0 :	3	5	1.7	6	0 :	2	7	3.5	5	0 :		(Inju	red Res	serve)	÷	4	32	8.0	13	0 :	6	16	2.7	5	0
12/11 Oak					:					:					:					:					:					
12/18 at KC					÷					:					:					÷					÷					
12/25 Chi					÷					÷					÷					÷					÷					
1/1 Det					:					:					:					:					:					
SEASON	92	316	3.4	14	0 1	27	565	4.4	40	1	16	27	1.7	5	4 :	3	11	3.7	8	0	53	207	3.9	25	2 :	8	26	3.3	6	0
CAREER	882 3	3773	4.3	66t	23 :1	56	666	4.3	40	1	118	354	3.0	18	10	3	11	3.7	8	0:	242	1133	4.7	35	15:	8	26	3.3	6	0

ADDITIONAL RUSHING: M.Flynn 2-(-2) vs. Den (Oct. 2), 4-0, 1 TD vs. Min (Nov. 14); R.Cobb 1-1 at Min (Oct. 23); T.Masthay 1-6 vs. TB (Nov. 20); B.Raji 1-1, 1 TD vs. TB (Nov. 20)

PASSING	А	.Rodge	rs							N	I.Flynn							
	Att	Com	Pct	Yds	Sk/Yd	TD	Lg	Int	Rtng	Att	Com	Pct	Yds	Sk/Yd	TD	Lg	Int	Rtng
9/8 NO	35	27	77.1	312	2/16	3	36	0	132.1					(Di	d Not Pl			
9/18 at Car	30	19	63.3	308	1/13	2	84t	0	119.9					(Di	d Not Pl	ay)		
9/25 at Chi	38	28	73.7	297	2/5	3	25	1	111.4					(Di	d Not Pl	av)		
10/2 Den	38	29	76.3	408	2/12	4	61	1	134.5	1	0	0.0	0	0/0`	0	0	1	0.0
10/9 at Atl	39	26	66.7	396	4/27	2	70t	0	117.0					(Di	d Not Pl	ay)		
10/16 StL	29	18	62.1	310	1/7	3	93t	1	119.6					(Di	d Not Pl	ay)		
10/23 at Min	30	24	80.0	335	4/28	3	79t	0	146.5					(Di	d Not Pl	ay)		
11/6 at SD	26	21	80.8	247	4/15	4	64	0	145.8					(Di	d Not Pl	ay)		
11/14 Min	30	23	76.7	250	3/22	4	25	0	140.3	2	2	100.0	38	0/0	0	31	0	118.8
11/20 TB	34	23	67.6	299	2/12	3	40t	1	112.3					(Di	d Not Pl	ay)		
11/24 at Det	33	22	66.7	307	2/11	2	65t	0	116.6					(Di	d Not Pl	ay)		
12/4 at NYG	46	28	60.9	369	2/9	4	33	1	106.2					(Di	d Not Pl	ay)		
12/11 Oak																		
12/18 at KC																		
12/25 Chi																		
1/1 Det																		
SEASON	408	288	70.6	3844	29/177	37	93t	5	125.3	3	2	66.7	38	0/0	0	31	1	70.1
CAREER	2019	1326	65.7	16567	153/977	124	93t	37	103.8	86	51	59.3	535	8/44	3	66t	4	69.7

ADDITIONAL PASSING: R.Cobb 1-0-0 at NYG (Dec. 4)

RECEI	VINC	<u>)</u> D.C	Driver				J.F	inley	,		G	.Jenn	ings			J.J	ones	;			J.N	lelso	n			R.0	Cobb	)		
		No	Yds	Avg	Lq	TD :	No	Yds	Avg	Lq		<u>Yds</u>	Avq	Lq	TD :	No	Yds	Avq	Lq	TD :	No	Yds	Avg	Lq	TD :	No	Yds	Avg	Lg	TD
9/8	NO	4	41	10.3	16	0:	3	53	17.7	20	0:	7 89	12.7	22	1	1	1	1.0	ĩ	0:	6	77	12.8	36	1:	2	35	17.5	32t	1
9/18 at	Car	1	10	10.0	10	0 :	5	68	13.6	39	0 :	2 55	27.5	49t	1:	1	15	15.0	15	0 :	1	84	84.0	84t	1 :	2	25	12.5	13	0
9/25 at	Chi	0	0	0.0	0	0 :	7	85	12.1	24	3 :	9 119	13.2	25	0 :	4	24	6.0	13	0 :	3	40	13.3	18	0:	1	13	13.0	13	0
10/2	Den	3	20	6.7	8t	1:	3	28	9.3	16	0:	7 103	14.7	43	1:	3	48	16.0	18	1:	5	91	18.2	50t	1:	2	75	37.5	61	0
10/9 at	Atl	1	5	5.0	5	0 :	4	67	16.8	24	0 :	4 82	20.5	39	1 :	5	140	28.0	70t	1 :	3	17	5.7	9	0 :	2	26	13.0	16	0
10/16	StL	3	25	8.3	12	1:	1	20	20.0	20	0:	5 82	13.7	24	0:	1	35	35.0	35t	1:	2	104	52.0	93t	1:	1	6	6.0	6	0
10/23 at	Min	1	6	6.0	6	0 :	2	13	6.5	11	1 :	7 147	21.0	79t	1:	4	63	15.8	27	0 :	4	52	13.0	16	0 :	1	7	7.0	7	0
11/6 at	SD	2	18	9.0	10	0:	5	44	8.8	13	1:	5 46	7.7	21	1:	1	21	21.0	21t	1:	5	105	21.0	64	1:	0	0	0.0	0	0
11/14	Min	3	36	12.0	22	0 :	3	67	22.3	31	0 :	3 32	10.7	24t	1:	1	9	9.0	9	0 :	5	63	12.6	23	2 :	3	36	12.0	19	0
11/20	ΤB	4	72	18.0	35	0 :	1	30	30.0	30	0:	2 6	3.0	4	0 :	0	0	0.0	0	0 :	6	123	20.5	40t	2:	1	11	11.0	11	0
11/24 at	Det	1	15	15.0	15	0 :	2	38	19.0	26	0:	5 74	14.8	31	1:	3	94	31.3	65t	1:	4	26	6.5	15	0 :	2	21	10.5	12	0
12/4 at	NYG	4	34	8.5	15t	2 :	6	87	14.5	24	1 :	7 94	13.4	20t	1 :	0	0	0.0	0	0 :	4	94	23.5	33	0 :	0	0	0.0	0	0
12/11	Oak										:				:					:					:					
12/18 at	KC					÷					:				÷					÷					÷					
12/25	Chi					:					:				:					:					:					
1/1	Det					÷					÷				÷					÷					÷					
SEASON		27	282	10.4	35	4	42	600	14.3	39	6 6	5 929	14.3	79t	9 :	24	450	18.8	70t	5 :	48	876	18.3	93t	9 :	17	255	15.0	61	1
CAREER		725	9897	13.7	85t	57	124	1651	13.3	62t	13 38	7 6151	15.9	86t	49	173	2519	14.6	79t	18	148	2144	14.5	93t	15	17	255	15.0	61	1

## **INDIVIDUAL STATISTICS, OFFENSE**

RECEIVING	T.C	Crabi	tree			Α.	Quarl	ess			R.	Taylo	or			D.	Will	iams			R.0	Grant	t			J. :	Stark	s		
	No	Yds	Avg	Lg	TD	<u>No</u>	Yds	Avg	Lg	TD	: <u>No</u>	Yds	Avg	Lg	<u>TD</u>	<u>No</u>	Yds	Avg	Lg	TD	No	Yds	Avg	Lg	<u>TD</u>	No	Yds /	Avg	Lg 1	D
9/8 NO	1	4	4.0	4	0	: 0	0	0.0	Ō	0	:	(	Inactive	e) -		: 0	0	0.0	Ō	0 :	1	5	5	5	0:	0	0	0.0	Ō	0
9/18 at Car	0	0	0.0	0	0	: 0	0	0.0	0	0	: 0	0	0.0	0	0	: 0	0	0.0	0	0	3	14	4.7	8	0 :	3	30	10.0	11	0
9/25 at Chi	0	0	0.0	0	0	: 0	0	0.0	0	0	: 0	0	0.0	0	0	: 0	0	0.0	0	0 :	0	0	0.0	0	0:	3	9	3.0	5	0
10/2 Den	0	0	0.0	0	0	: 0	0	0.0	0	0	: 0	0	0.0	0	0	: 0	0	0.0	0	0 3		(	Inactive	e)	÷	5	38	7.6	16	0
10/9 at Atl	1	15	15.0	15	0	:	(	Inactiv	ve)		: 0	0	0.0	0	0	1	7	7.0	7	0	1	6	6.0	6	0 :	2	19	9.5	11	0
10/16 StL	0	0	0.0	0	0	:	(	Inactiv	ve)		: 0	0	0.0	0	0	: 0	0	0.0	0	0	2	27	13.5	15	0:	2	17	8.5	9	0
10/23 at Min	0	0	0.0	0	0	: 1	21	21.0	21	0	: 0	0	0.0	0	0	: 0	0	0.0	0	0	0	0	0.0	0	0:	3	24	8.0	13	0
11/6 at SD	0	0	0.0	0	0	: 0	0	0.0	0	0	: 0	0	0.0	0	0	: 0	0	0.0	0	0 :	0	0	0.0	0	0:	1	9	9.0	9	0
11/14 Min	0	0	0.0	0	0	: 1	8	8.0	8	0	: 0	0	0.0	0	0	: 0	0	0.0	0	0 3	1	17	17.0	17	0:	3	11	3.7	7	0
11/20 TB	2	5	2.5	5t	1	: 0	0	0.0	0	0	: 0	0	0.0	0	0	:	(	nactive	e)	:	0	0	0.0	0	0:	6	53	8.8	17	0
11/24 at Det	0	0	0.0	0	0	: 0	0	0.0	0	0	: 0	0	0.0	0	0	:	(	nactive	e)		3	20	6.7	11	0:	0	0	0.0	0	0
12/4 at NYG	1	7	7.0	7	0	: 1	7	7.0	7	0	: 0	0	0.0	0	0	:	(	nactive	e)	-	1	17	17.0	17	0:	0	0	0.0	0	0
12/11 Oak						:					:					:				:					:					
12/18 at KC						:					÷					:									÷					
12/25 Chi						:					:					:				:					:					
1/1 Det						:					:					:									:					
SEASON	5	31	6.2	15	1	3	36	12.0	21	0	: 0	0	0.0	0	0	1	7	7.0	7	0	12	106	8.8	17	0	28	210	7.5	17	0
CAREER	9	92	10.2	33	1	24	274	11.4	23	1	: 0	0	0.0	0	0	1	7	7.0	7	0	85	564	6.6	27	1	30	225	7.5	17	0

RECEN	VINC	G A.C	areer	ı			J.K	uhn				в.	Saine	•																
		No	Yds	Avg	Lg	TD	<u>No</u>	Yds	Avg	Lg	TD	: <u>No</u>	Yds	Avg	Lg	TD 3	No	Yds	Avg	Lg	TD	: <u>No</u>	Yds	Avg	Lg	TD	: <u>No</u>	Yds /	Avg L	g TD
9/8	NO	0	0	0.0	0	0	: 2	7	3.5	7	0	:	(Pra	ctice So	uad)							;					:		-	-
9/18 at	Car		(	(Inactive	e)		: 1	7	7.0	7	0	÷	(Pra	ctice Sc	uad)							÷					÷			
9/25 at	Chi		(	Inactive	e)		: 1	7	7.0	7	0	:	(Pra	ctice Sc	uad)							:					:			
10/2	Den	0	0	0.0	0	0	: 1	5	5.0	5	0	:	(Pra	ctice Sc	uad)							:					÷			
10/9 at	Atl	1	6	6.0	6	0	: 1	6	6.0	6	0	÷	(Pra	ctice Sc	uad)							÷					÷			
10/16	StL		(	(Inactive	e)		: 0	0	0.0	0	0	:	(Pra	ctice Sc	uad)	:						:					:			
10/23 at	Min	0	0	0.0	0	0	: 1	2	2.0	2t	1	÷	(Pra	ctice Sc	uad)							÷					÷			
11/6 at	SD		(Injur	red Rese	erve)		: 1	4	4.0	4	0	: 0	0	0.0	0	0						÷					÷			
11/14	Min		(Injur	red Rese	erve)		: 2	9	4.5	9t	1	: 0	0	0.0	0	0 :						:					:			
11/20	ΤB		(Injur	red Rese	erve)		: 1	-1	-1.0	-1	0	: 0	0	0.0	0	0						÷					÷			
11/24 at	Det		(Injur	red Rese	erve)		: 1	10	10.0	10	0	; 1	9	9.0	9	0						:					:			
12/4 at	NYG		(Injur	red Rese	erve)		: 0	0	0.0	0	0	: 4	29	7.3	22	0						:					÷			
12/11	Oak						÷					:										÷					÷			
12/18 at	KC											:										:					:			
12/25	Chi						÷					÷										:					÷			
1/1	Det						:					:				-						÷					:			
SEASON		1	6	6.0	6	0	: 12	56	4.7	10	2	: 5	38	7.6	22	0						:					:			
CAREER		1	6	6.0	6	0	41	243	5.9	15	8	5	38	7.6	22	0						:					:			

<b>RUSHING</b>	A.Rodg	gers	R.Grant																J.S	Stark	s								
	First Ha	alf			Se	cond	d Hal	f		Fir	st H	alf			Se	con	d Ha	f		Fir	rst Ha	alf			Se	con	d Ha	lf	
	No Yds	Avq	Lq	TD	No	Yds	Avq	Lq	<u>TD</u> :	No	Yds	Avq	Lq	TD	No	Yds	Avq	Lq	<u>TD</u> :	No	Yds	Avq	Lg	TD	No	Yds	Avq	Lg	TD
9/8 NO	4 1	0.3	2	0	0	0	0.0	0	0	5	26	5.2	10	0	4	14	3.5	8	0:	5	30	6.0	17t	1	7	27	3.9	9	0
9/18 at Car	36	2.0	4	0	2	7	3.5	8	0:	3	14	3.8	9	0	3	11	3.7	6	0:	1	6	6.0	6	0	8	79	8.9	40	0
9/25 at Chi	0 0	0.0	0	0	1	3	3.0	3	0:	7	50	7.1	13	0	10	42	4.2	14	0:	6	12	2.0	8	0	5	-7	-1.4	1	0
10/2 Den	5 21	4.2	11t	1	4	15	3.8	8t	1:					()	nactiv	e)				6	26	4.3	16	0	7	37	5.3	22	0
10/9 at Atl	0 0	0.0	0	0	1	-1	-1.0	-1	0:	4	13	3.3	9	0`	3	[′] 5	1.7	8	0 :	6	30	5.0	11	0	6	10	1.7	5	0
10/16 StL	2 12	6.0	9	0	5	3	0.6	5	0 :	5	17	3.4	6	0	4	8	2.0	3	0 :	3	14	4.7	15	0	10	35	3.5	10	0
10/23 at Min	0 0	0.0	0	0	2	8	4.0	9	0:	4	18	4.5	8	0	5	11	2.2	4	0 :	4	18	4.5	16	0	9	57	6.3	20	0
11/6 at SD	4 49	12.3	25	0	4	3	0.8	2	0:	2	5	2.5	3	0	2	11	5.5	6	0:	2	25	12.5	20	0	11	41	3.7	8	0
11/14 Min	5 18	3.6	9	0	1	3	3.0	3	0:	3	2	0.7	2	0	5	4	0.8	3	0:	3	7	2.3	10	0	10	56	5.6	15	0
11/20 TB	4 29	7.3	11	0	1	-1	-1.0	-1	0:	2	8	4.0	5	0	2	8	4.0	5	0:	4	5	1.3	2	0	7	33	4.7	20	0
11/24 at Det	0 0	0.0	0	0	1	-1	-1.0	-1	0:	1	4	4.0	4	0	5	16	3.2	6	0:	3	19	6.3	12	0	1	0	0.0	0	0
12/4 at NYG	3 26	8.7	13	0	1	6	6.0	6	0:	7	10	1.4	5	0	6	19	3.2	8	0:	3	5	1.7	6	0	0	0	0.0	0	0
12/11 Oak									:																				
12/18 at KC									:										:										
12/25 Chi									÷										÷										
1/1 Det									:										÷										
SEASON	30 162	5.4	25	1	23	45	2.0	9	1	43	167	3.9	13	0	49	149	3.0	14	0	46	197	4.3	20	1	81	368	4.5	40	0
			-	-				-		-				-	-					-									

## **INDIVIDUAL STATISTICS, OFFENSE**

First H           Att         Com           24         18           17         10           21         16           21         16           15         11           20         17           14         12           16         13           18         13           16         9           23         13	Pct 75.0 58.8 76.2 75.0 73.3 85.0 85.7 81.3 72.2 56.3	Yds         Sk/Yd           227         1/8           99         0/0           185         2/5           227         1/9           127         2/12           234         1/7           197         2/17           97         4/15           145         3/22           164         1/4           65         0/0	3 36 0 39 2 24 2 50t 0 39 3 93t 1 26 2 16t 1 25	0 0 0 0 0	<b><u>Rtng</u></b> 143.6 75.4 134.0 142.4 97.7 154.9	<b>Att</b> 11 13 17 17 23	9 8 9 6 12 7	Pct         Yds           31.8         85           39.2         209           70.6         112	1/8 1/13 0/0	<b>TD</b> 0 21 2 84 1 21	2 0 t 0	98.9	
		169 1/7	2 34 1 15 2 33	0 0 0	124.4 135.1 125.3 137.3 86.7 90.7	14 10 12 14 16 17 23	14 6 7 5 7 7 9 7 10 7 10 6 13 7	76.5         181           50.9         269           50.0         82           70.0         138           75.0         150           71.4         105           52.5         135           76.5         242           55.2         200	2/15 0/0 2/11 0/0 0/0 1/8 2/11	2 6 2 70 0 2 2 79 2 6 3 2 1 40 1 65 2 2	ot 0 4 1 0t 0 4 0 3 0 0t 1 0t 1	124.9 130.5 38.4 152.1 156.3 132.4 84.1 137.5	
221 160	72.4 1	1936 18/106	19 93t	1	125.7	187	128 6	8.4 1908	11/71	18 84	t 4	124.8	
First H Att Com	lalf <u>Pct</u>	(Did Not Pl; (Did Not Pl; (Did Not Pl; 0 0/0 (Did Not Pl; (Did Not Pl; 0 0/0 (Did Not Pl; 0 0/0 (Did Not Pl; (Did Not Pl; (Did Not Pl;	ay) ay) 000 ay) ay) ay) ay) 000 ay) ay)	<b>Int</b> 0	<b>Rtng</b> 0.0 0.0	<b>S</b> <u>Att</u> 1 2	<u>Com</u> <u>F</u>	<b>Pct Yds</b>	(Did Not Play (Did Not Play (Did Not Play 0/0 (Did Not Play (Did Not Play (Did Not Play 0/0 (Did Not Play (Did Not Play (Did Not Play	y) y) y) y) y) y) y) y) y) y) y)	) 1	0.0	
0 0	0.0	0 0/0	0 0	0	0.0	3	2 66	6.7 38	0/0	0 31	1	70.1	
D.Driver					J.Finlev				G.Je	enninas			
First Half           0         Yds         Avg           3         32         10.7           0         0         0.0           0         0         0.0           1         5         5.0           0         0         0.0           1         7         7.0           0         0         0.0           1         7         7.0           0         0         0.0           1         7         7.0           0         0         0.0           2         18         9.0           1         5         5.0           0         0         0.0           1         13         130	16 0 5 0 7t 0 10 22 5 0 13t	$\begin{array}{c ccccccccccccccccccccccccccccccccccc$	Avg         Lg           9.0         9           10.0         10           0.0         0           7.5         8t           9.0         12           6.0         6           6.0         6           6.0         6           6.0         6           6.0         15           7.0         7t	0 0 1 0 0 0 0 0 0 1	$\begin{array}{cccccccccccccccccccccccccccccccccccc$	Lg TD 20 0 39 0 24 2 9 0 14 0 20 0 11 1 25 0 30 0 12 0 23 1	$\begin{array}{c cccc} \underline{No} & \underline{Yds} & \underline{A} \\ 0 & 0 \\ 1 & 17 & 1 \\ 2 & 19 \\ 3 & 53 & 1 \\ 0 & 0 \\ 1 & 2 \\ 2 & 19 \\ 1 & 31 & 3 \\ 0 & 0 \\ 1 & 26 & 2 \\ 1 & 24 & 2 \end{array}$	Lg         0.0         0           0.0         0         17           2.3         15         9.5           9.5         16         17           2.0         21         9.5           9.5         13         11.0         31           11.0         31         32         32           12.0         26         24         32	$\begin{array}{c} \underline{TD} \\ 0 \\ 0 \\ 0 \\ 1 \\ 1 \\ 7 \\ 0 \\ 4 \\ 0 \\ 2 \\ 0 \\ 3 \\ 1 \\ 6 \\ 0 \\ 3 \\ 0 \\ 2 \\ 0 \\ 2 \\ 0 \\ 3 \\ 0 \\ 2 \\ 0 \\ 3 \\ 0 \\ 2 \\ 0 \\ 3 \\ 0 \\ 2 \\ 0 \\ 3 \\ 0 \\ 2 \\ 0 \\ 3 \\ 0 \\ 2 \\ 0 \\ 3 \\ 0 \\ 2 \\ 0 \\ 3 \\ 0 \\ 2 \\ 0 \\ 3 \\ 0 \\ 2 \\ 0 \\ 3 \\ 0 \\ 2 \\ 0 \\ 3 \\ 0 \\ 2 \\ 0 \\ 3 \\ 0 \\ 2 \\ 0 \\ 3 \\ 0 \\ 2 \\ 0 \\ 0 \\ 0 \\ 0 \\ 0 \\ 0 \\ 0 \\ 0$	ds         Avg           53         10.6           6         6.0           83         11.9           85         21.3           49         24.5           35         11.7           68         11.3           20         6.7           32         10.7           6         3.0           5         2.5           30         10.0	14 6 19 43 39 17 26 13 24t 4 3t 18	TD         No           1         2           0         1           0         2           1         3           0         2           0         3           1         0           0         3           1         0           0         0           1         3           0         0           1         3           0         4	$\begin{array}{cccccccccccccccccccccccccccccccccccc$
	22	2 16 1/2 1	0.8 35	2	27 372 13.8	39 4	15 228 1	5.2 31	2:41 4	72 11.5	43	4 24	457 19.0 79t 5
J.Jones First Half o Yds Avg 0 0 0.0 1 15 15.0 1 13 13.0 1 14 14.0 1 35 35.0 2 31 15.5 0 0 0.0 0 0.0 0 0.0 1 5 5.0 0 0 0.0 1 5 5.0 0 0 0.0	0 15 13 15 8 35t 16 0 0 5	No         Yds         Y           0         1         1           0         0         0         0           0         3         11         1           0         2         34         1           0         4         132         1           0         2         32         1           0         2         32         1           0         1         21         2           0         1         21         2           0         1         21         2           0         1         9         0         0           0         2         89         2	Avg         Lg           1.0         1           0.0         0           3.7         6           17.0         18           33.0         70t           0.0         0           16.0         27           21.0         21t           9.0         9           0.0         0           44.5         65t	0 0 1 1 0 0 1 0 1	$\begin{array}{cccccccccccccccccccccccccccccccccccc$	Lg TD 36 1 0 0 18 0 50t 1 7 0 93t 1 16 0 16t 1 7 0 34 1 15 0 33 0	$\begin{array}{c ccccccccccccccccccccccccccccccccccc$	Lg           0.6         17           34.0         84t           1.0         16           2.5         16           9.0         9           1.0         15           88.0         64           4.0         23           40.0         40t           1.5         2	Firs TD 0 2	t Half	Lg 32t 12 13 14 0 7 0 7 0 19 11 0 0	TD         No           1         0           0         1           0         0           0         1           0         2           0         1           0         0           0         1           0         0           0         1           0         0           0         0           0         1           0         0	$\begin{array}{cccccccccccccccccccccccccccccccccccc$
<b>D i o</b> 3001010222101 <b>1 J i o</b> 01111112000010	M.Flyn           First H           Att         Com           0         0           0         0           0         0           0         0           0         0           0         0           0         0           0         0           0         0           0         0           0         0           0         0           0         0           10         0.0           5         5.0           0         0.0           7         7.0           0         0.0           18         9.0           30         15.0           5         5.0           0         0.0           13         130           14         14.0           8         30.0           31         15.5           0         0.0           0         0.0           0         0.0           0         0.0           0         0.0           15         5.0           0<	M.Flynn           First Half           Att         Com         Pct           0         0         0.0           0         0         0.0           0         0         0.0           0         0         0.0           0         0         0.0           0         0         0.0           0         0         0.0           0         0         0.0           9         0         0.0           9         0         0.0           9         0.0         0           10         0.0         0           110         0.0         0           13         130         13t           110         10.0         22           5         5.0         5           0         0.0         0           15         15.0         15           13         130         13t           14         14.0         15           8         8.0         35           0         0.0         0           0         0.0         0           15         15.5	M.Flynn         First Half           Att         Com         Pct         Yds         Sk/Yd           Did Not Pl         (Did Not Pl         (Did Not Pl           (Did Not Pl         (Did Not Pl         (Did Not Pl           0         0         0.0         0         0/0           0         0         0.0         0         0/0           0         0         0.0         0         0/0           0         0         0.0         0         0/0           0         0         0.0         0         0/0           (Did Not Pl         (Did Not Pl         (Did Not Pl         (Did Not Pl           (Did Not Pl         (Did Not Pl         (Did Not Pl         (Did Not Pl           (Did Not Pl         (Did Not Pl         (Did Not Pl         (Did Not Pl           (Did Not Pl         (Did Not Pl         (Did Not Pl         (Did Not Pl           (Did Not O         0         1         1         1         1           210.7         16         1         9         0         0         0           0         0.0         0         1         1         1         1         1         1         1     <	M.Flynn         First Half         Yds         Sk/Yd         TD         Lg           Att         Com         Pct         Yds         Sk/Yd         TD         Lg           (Did Not Play)         (Did Not Play)         (Did Not Play)         (Did Not Play)         0           0         0         0.0         0         0/0         0         0           0         0         0.0         0         0/0         0         0           0         0         0.0         0         0/0         0         0           0         0         0.0         0         0/0         0         0           0         0         0.0         0         0/0         0         0           0         0         0.0         0         0/0         0         0           10         0.0         0         0         0         0         0           10         0.0         0         1         10.0         10         0           10         0.0         0         1         10.0         1         10.0         1           10         0.0         0         1         10.0         12 </td <td>M.Flynn First Half         Yds         Sk/Yd         TD         Lg         Int           Att         Com         Pct         Yds         Sk/Yd         TD         Lg         Int           Att         Com         Pct         Yds         Sk/Yd         TD         Lg         Int           Att         Com         Pct         Yds         Sk/Yd         TD         Lg         Int           (Did Not Play)         (Did Not Play)         (Did Not Play)         0         0         0         0         0         0           0         0         0.0         0         0         0         0         0         0         0         0         0         0         0         0         0         0         0         0         0         0         0         0         0         0         0         0         0         0         0         0         0         0         0         0         0         0         0         0         0         0         0         0         0         0         0         0         0         0         0         0         0         0         0         0         0         0</td> <td>M.Flynn First Half         Yds         Sk/Yd         TD         Lg         Int         Ring           Att         Com         Pet         Yds         Sk/Yd         TD         Lg         Int         Ring           (Did Not Play) (Did Not Play)         0         0.0           O         O         O         O         O         O         O         O           O         O         O         O         O         O         O         O         O           O         O         O         O         O         O         O         O         O         O           O         O         O         O         O         O         O         O         O         O           Sternel         Bit         Second Half         TD         No         Yds Avg         TD         No         Yds Avg         K         First Half           Yds         Avg         Lg         TD         No         Yds         Yds         Yds         Yds         Yds</td> <td>M.Flynn First Half         Sk/Yd         TD         Lg         Int         Rtng         Att         S           Att         Com         Pct         Yds         Sk/Yd         TD         Lg         Int         Rtng         Att           Att         Colid Not Play) (Did Not Play)         J.Finley         Z           start         Second Half         Second Half         First Half         First Half           Yds Avg         Lg         TD         No         Yds Avg         Lg         TD           32 10.7         16         0         1         9         9         0         3         53         17.7         20         0           0         0.0         0         1         1         9         9         0         3         53         17.7         20         0           0         0.0         0         1         1         9         9         0         3         53         17.7         20         0           0         0         0</td> <td>M.Flynn           First Half         Second Hi           Att         Com         Pet         Yds         Sk/Yd         TD         Lg         Int         Rtng         Att         Com         Att         Com         Pet         Yds         Sk/Yd         TD         Lg         Int         Rtng         Second Hi           0         0         0.0         0.00         0.00         0.00         0.00         0.00         1         0           0         0         0.0         0.00         0         0         0.0         0         0         0         0         0         0         0         0         0         0         0         0         0         0         0         0         0         0         0         0         0         0         0         0         0         0         0         0         0         0         0         0         0         0         0         0         0         0         0         0         0         0         0         0         0         0         0         0         0         0         0         0         0         0         0</td> <td>M.Fiynn           First Half           Att         Com         Pct         Yds         Sk/Yd         TD         Lg         Int         Ring         Att         Com         Pct         Yds         Sk/Yd         TD         Lg         Int         Ring           0         0         0.0         0.00         0         0.00         0         0.00         0         0.00         0         0         0         0         0         0         0         0         0         0         0         0         0         0         0         0         0         0         0         0         0         0         0         0         0         0         0         0         0         0         0         0         0         0         0         0         0         0         0         0         0         0         0         0         0         0         0         0         0         0         0         0         0         0         0         0         0         0         0         0         0         0         0         0         0         0         0         0         0</td> <td>M.Flyrn First Half         Second Half         Skyd         TD         Lg         Int         Ring           (Did Mot Play) (Did Mot Play)         J.Finley         Second Half         Second Half         Mot Sa         Second Half         First Half         Second Half</td> <td>M.Flynn First Half         Second Half         Second Half         Second Half         Cloid Not Play) (Did Not Play)         J.Finety         Second Half         First Half         Second Half         First Half         First Half         Second Half         Second Half</td> <td>M.Flynn First Half         SkYd         TD         Lg         Int         Ring (Did Not Play) (Did Not Play)         Second Half         Second Half         Second Half         Not Yield Not Not Play) (Did Not Play)         Not Yield Not Yield Not</td> <td>M.Flynn Hirst Half         Ski/Vd         TD         Lg         Int         Ring (Did Kor Play) (Did Kor Play)         0         0         0         0         0         0         0         0         0         0         0         0         0         0         0         0         0         0         0         0         0         0         0         0         0         0         0         0         0         0         0         0         0         0         0         0         0         0         0         0         0         0         0         0         0         0         0         0         0         0         0         0         0         0         0         0         0         0         0         0         0         0         0         0         0         0         0         0         0         0         0         0         0         0         0         0         0         0         0         0</td>	M.Flynn First Half         Yds         Sk/Yd         TD         Lg         Int           Att         Com         Pct         Yds         Sk/Yd         TD         Lg         Int           Att         Com         Pct         Yds         Sk/Yd         TD         Lg         Int           Att         Com         Pct         Yds         Sk/Yd         TD         Lg         Int           (Did Not Play)         (Did Not Play)         (Did Not Play)         0         0         0         0         0         0           0         0         0.0         0         0         0         0         0         0         0         0         0         0         0         0         0         0         0         0         0         0         0         0         0         0         0         0         0         0         0         0         0         0         0         0         0         0         0         0         0         0         0         0         0         0         0         0         0         0         0         0         0         0         0         0         0         0	M.Flynn First Half         Yds         Sk/Yd         TD         Lg         Int         Ring           Att         Com         Pet         Yds         Sk/Yd         TD         Lg         Int         Ring           (Did Not Play) (Did Not Play)         0         0.0           O         O         O         O         O         O         O         O           O         O         O         O         O         O         O         O         O           O         O         O         O         O         O         O         O         O         O           O         O         O         O         O         O         O         O         O         O           Sternel         Bit         Second Half         TD         No         Yds Avg         TD         No         Yds Avg         K         First Half           Yds         Avg         Lg         TD         No         Yds         Yds         Yds         Yds         Yds	M.Flynn First Half         Sk/Yd         TD         Lg         Int         Rtng         Att         S           Att         Com         Pct         Yds         Sk/Yd         TD         Lg         Int         Rtng         Att           Att         Colid Not Play) (Did Not Play)         J.Finley         Z           start         Second Half         Second Half         First Half         First Half           Yds Avg         Lg         TD         No         Yds Avg         Lg         TD           32 10.7         16         0         1         9         9         0         3         53         17.7         20         0           0         0.0         0         1         1         9         9         0         3         53         17.7         20         0           0         0.0         0         1         1         9         9         0         3         53         17.7         20         0           0         0         0	M.Flynn           First Half         Second Hi           Att         Com         Pet         Yds         Sk/Yd         TD         Lg         Int         Rtng         Att         Com         Att         Com         Pet         Yds         Sk/Yd         TD         Lg         Int         Rtng         Second Hi           0         0         0.0         0.00         0.00         0.00         0.00         0.00         1         0           0         0         0.0         0.00         0         0         0.0         0         0         0         0         0         0         0         0         0         0         0         0         0         0         0         0         0         0         0         0         0         0         0         0         0         0         0         0         0         0         0         0         0         0         0         0         0         0         0         0         0         0         0         0         0         0         0         0         0         0         0         0         0         0         0	M.Fiynn           First Half           Att         Com         Pct         Yds         Sk/Yd         TD         Lg         Int         Ring         Att         Com         Pct         Yds         Sk/Yd         TD         Lg         Int         Ring           0         0         0.0         0.00         0         0.00         0         0.00         0         0.00         0         0         0         0         0         0         0         0         0         0         0         0         0         0         0         0         0         0         0         0         0         0         0         0         0         0         0         0         0         0         0         0         0         0         0         0         0         0         0         0         0         0         0         0         0         0         0         0         0         0         0         0         0         0         0         0         0         0         0         0         0         0         0         0         0         0         0         0         0	M.Flyrn First Half         Second Half         Skyd         TD         Lg         Int         Ring           (Did Mot Play) (Did Mot Play)         J.Finley         Second Half         Second Half         Mot Sa         Second Half         First Half         Second Half	M.Flynn First Half         Second Half         Second Half         Second Half         Cloid Not Play) (Did Not Play)         J.Finety         Second Half         First Half         Second Half         First Half         First Half         Second Half         Second Half	M.Flynn First Half         SkYd         TD         Lg         Int         Ring (Did Not Play) (Did Not Play)         Second Half         Second Half         Second Half         Not Yield Not Not Play) (Did Not Play)         Not Yield Not	M.Flynn Hirst Half         Ski/Vd         TD         Lg         Int         Ring (Did Kor Play) (Did Kor Play)         0         0         0         0         0         0         0         0         0         0         0         0         0         0         0         0         0         0         0         0         0         0         0         0         0         0         0         0         0         0         0         0         0         0         0         0         0         0         0         0         0         0         0         0         0         0         0         0         0         0         0         0         0         0         0         0         0         0         0         0         0         0         0         0         0         0         0         0         0         0         0         0         0         0         0         0         0         0         0         0

## **INDIVIDUAL STATISTICS, DEFENSE**

D.Bishop	M.Burnett	J.Bush	N.Collins R.Francoi	s H.Green
	Int PD : UT A Sk Int		UT A Sk Int PD UT A SI	
9/8 NO 11 0 0-0	0-0 0: 9 5 0-0 0-0	0: 1 0 0.5-5 0-0 1	: 6 1 0-0 0-0 0: 0 0 0-	0 0-0 0: 0 0 0-0 0-0 0
9/18 at Car 9 3 1-13	0-0 0 6 1 1-3 1-0	2 6 1 0-0 0-0 1	3 0 0-0 0-0 1 0 0 0-	0 0-0 0: 0 0 0-0 0-0 0
9/25 at Chi 5 2 0-0	0-0 0 : 6 0 0-0 2-0	2: 1 0 1-8 0-0 1	: (Inactive) : 0 0 0-	0 0-0 0: 0 0 0-0 0-0 0
10/2 Den 11 2 1-8	0-0 0 4 1 0-0 0-0	1 0 0 0-0 0-0 0	: (Inactive) : 0 0 0-	0 0-0 0 1 1 0-0 0-0 0
	0.0 : 5 2 0.0 0.0	• • • • • • • •	: (Inactive) : 0 0 0-	· · · · · · · · · · · ·
	0.0 0 5 5 0.0 0.0	· · · · · · · · · · · · · · · · · · ·	(Injured Reserve) (Inac	· · · · · · · · · · · · · · ·
				, .
		• • • • • • •	(Injured Reserve) (Inac	, .
	0-0 1: 1 1 0-0 0-0		: (Injured Reserve) : (Inac	
11/14 Min 8 4 1-8	0-0 1 3 2 0-0 0-0	1: 0 0 0-0 0-0 0	: (Injured Reserve) : (Inac	tive) : 0 1 0-0 0-0 0
11/20 TB 9 0 0-0	0-0 0: 6 1 0-0 0-0	0: 0 0 0-0 0-0 0	: (Injured Reserve) : (Inac	tive) : 0 2 0-0 0-0 0
11/24 at Det 2 2 0-0	0-0 0 : 6 0 0-0 0-0	0:010-00-0	(Injured Reserve) : 3 1 0-	0 1-1 1: 0 0 0-0 0-0 0
12/4 at NYG (Inactive	: 6 0 0-0 0-0	3:000-0000	: (Injured Reserve) : 4 1 0-	0 0-0 1: 1 1 0-0 0-0 0
12/11 Oak	:		: (,	
12/18 at KC				
12/25 Chi	:	:	: :	:
<u>1/1 Det</u>				
SEASON 94 25 5-49	0-0 2 60 19 1-3 3-0	10 13 21.5-13 1-35 6	9 1 0-0 0-0 1 7 2 0-0	• • • • • • • • • •
CAREER 209 78 9-78 1	32 13 72 22 1-3 4-0	11 . 61 14 1.5-13 2-38 24	388 110 1-1 21-507 83 7 2 0-0	0 1-1 2:61 90 1-7 0-0 1

		D	).Ho	use				A.F	ław	k		М.,	Jer	ning	s			B.Jo	one	s			J.L	.atti	imore			P.Le	e			
			UT	Α	Sk	Int	PD :	UT	Α	<u>Sk Int</u>	PD :	UT	Α	Sk	Int	PD	:	UT	<b>A</b> 0	<u>Sk</u> 0-0		PD :	UT	A	Sk	<u>Int</u> 0-0	<u>PD</u> :	UT	Α	<u>Sk</u>		PD
9/8		NO			ctive)		:	4	1	0.5-5 0-0	0 :		(	(Inacti	ve)		÷	0	0		0-0	0 :	0	0	0-0	0-0	0 :	0	0	0-0	0-0	0
9/18	at	Car		(Inac	ctive)		:	1	2	0-0 0-0	1 :	0	0	0-0	0-0	0	:	0	2	0-0	0-0	0 :	0	0	0-0	0-0	0 :	0	0	0-0	0-0	0
9/25	at	Chi		(Inac	ctive)		:	3	0	0-0 0-0	0:	0	0	0-0	0-0	0	;	0	0	0-0	0-0	0 :	0	0	0-0	0-0	0:	0	0	0-0	0-0	0
10/2		Den		(Did No	ot Play	)	÷	5	2	0-0 0-0	1 :	0	0	0-0	0-0	0	÷		(	Inactiv	ve)			(	nactive	)	÷	0	0	0-0	0-0	0
10/9	at	Atl		(Inac	tive)		:	5	2	0-0 0-0	1:	0	0	0-0	0-0	0	:	0	0	0-0	0-0	0:	0	0	0-0	0-0	0:	0	0	0-0	0-0	0
10/16		StL		(Inac	tive)		÷	7	6	1-9 0-0	0 :	0	0	0-0	0-0	0	÷	0	0	0-0	0-0	0 :	0	0	0-0	0-0	0:	0	0	0-0	0-0	0
10/23	at	Min	0	Ò	0-0	0-0	0:	5	1	0-0 0-0	0:	0	0	0-0	0-0	0	:	0	0	0-0	0-0	0:		()	nactive	)	:	0	0	0-0	0-0	0
11/6	at	SD		(Inac	ctive)			4	3	0-0 0-0	0:	0	0	0-0	0-0	0	÷	0	0	0-0	0-0	0			nactive		÷	0	0	0-0	0-0	0
11/14		Min		(Inac			:	7	1	0-0 0-0	0:	0	0	0-0	0-0	0	:	0	1	0-0	0-0	0:		· ·	nactive	/	:	0	0	0-0	0-0	0
11/20		TB		· ·	ctive)		:	4	5	0-0 0-0	ő :	Õ	Ő	0-0	0-0	Õ	÷	1	Ó	0-0	0-0	Ő :			nactive		÷	Õ	Õ	0-0	0-0	Õ
11/24	at	Det			ctive)		:	5	2	0-0 0-0	ı :	õ	Ő	0-0	0-0	Ő	:	0 0	ĭ	0-0	0-0	ő:			nactive		:	Ő	Õ	0-0	0-0	Ő
12/4	at	NYG		(Inac			÷	Ŭ	-	(Inactive)		õ	Ő		0-0	ñ	÷	ñ	'n	0-0	0-0	n :		· ·	nactive	/	÷	ñ	ñ	0-0	0-0	ñ
12/11	uı	Oak		(mac	,,,,,,,,,,,,,,,,,,,,,,,,,,,,,,,,,,,,,,,		:			(maonvo)	:	0	0	00	00	0	:	0	0	00	00	· :		()	naotivo	)	:	0	0	00	00	0
12/18	at	KC					÷				:						÷					-					÷					
12/25	aı	Chi					:				:						:										:					
1/1		Det					÷				÷						÷					-					÷					
SEAS		Del	0	0	0-0	0-0	0	50	25	1.5-14 0-0	4 :	0	0	0-0	0-0	0	÷	1	4	0-0	0-0	0	0	0	0-0	0-0	0	0	0	0-0	0-0	0
			0	0							•					U	÷		-				0					0	0			0
CARE	ER		0	0	0-0	0-0	0 :	194	207 1	0.5-79.5 8-114	1 33 :	0	0	0-0	0-0	0		44	29	4-25	0-0	0	0	0	0-0	0-0	0:	3	1	0-0	0-0	1

	C.Matthews							M.N	leal		C.	Pe	orah			R	.Pie	cke	tt			В.	Raji				S.S	hiel	ds			
		<u>UT</u> 3	<u>A</u>	Sk	Int	<u>PD</u>	÷	UT	Α	Sk Int	PD	UT	Α	Sk	Int	PD	ΞU	Т	Α	Sk	Int	PD :	UT	Α	<u>Sk</u> 0-0	Int	<u>PD</u>	UT	Α	Sk	Int	<u>PD</u>
9/8	NO	3	2	<u>Sk</u> 0-0	<u>Int</u> 0-0	0	÷		_(In	lactive)		: 0	0	0-0	0-0	0	: -	2	<b>A</b> 4	<u>Sk</u> 0-0	<u>Int</u> 0-0	0 :	3	1	0-0	<u>Int</u> 0-0	2 :	5	1	<u>Sk</u> 0-0	<u>Int</u> 0-0	3
9/18 at	Car	4	3	1-0	0-0	1	÷		(In	active)		2	1	0-0	0-0	0	÷	0	1	0-0	0-0	0 :	3	1	1-12	0-0	0 :	1	0	0-0	0-0	0
9/25 at	Chi	4	1	0-0	0-0	0			(In	active)		: 4	0	0-0	0-0	1	:	1	0	0-0	0-0	0 :	0	1	0-0	0-0	0:	3	0	0-0	0-0	1
10/2	Der	า 1	2	0-0	0-0	0	:		(In	active)		4	1	0-0	1-2	2	÷	2	3	0-0	0-0	0 :	1	2	0-0	0-0	0 :	0	0	0-0	1-60	1
10/9 at	Atl	3	1	0-0	0-0	0	÷		(İn	active)		7	1	0-0	1-8	2	:	1	4	0-0	0-0	0 :	2	1	0-0	0-0	0 :	2	0	0-0	0-0	1
10/16	StL	1	1	1-7	0-0	3	:		Ìln	active)		: 7	2	0-0	0-0	0	:	1	1	0-0	0-0	0 :	1	3	0-0	0-0	0 :	5	1	0-0	1-0	1
10/23 at	Min	ı 6	0	1-2	0-0	1	1		Ìln	active)		6	0	0-0	0-0	0	:	4	1	0-0	0-0	0:	2	4	1-0	0-0	0:		(	Inactiv	e)	
11/6 at	SD	1	0	0-0	0-0	0	÷		ÌIn	active)		: 4	2	0-0	2-116	2	÷	2	4	0-0	0-0	1 :	1	1	0-0	0-0	0 :	3	0`	0-0	0-0	1
11/14	Min	15	1	2-20	0-0	0	:		· ·	active)		: 3	1	0-0	0-0	1	:	1	2	0-0	0-0	0:	0	1	0-0	0-0	0:	0	0	0-0	0-0	0
11/20	TB	2	0	0-0	0-0	Ō	÷	0	0	0-0 0-0	0	5	0	0-0	0-0	1	÷	3	2	0-0	0-0	0:	Ō	1	0-0	0-0	1	2	Ō	0-0	0-0	Ō
11/24 at	Det	4	1	0-0	1-7	2	:	0	0	0-0 0-0	0	: 4	0	0-0	0-0	0	:	1	3	0-0	0-0	1:	1	1	1-3	0-0	0:	3	0	0-0	0-0	Ō
12/4 at	NY		1		1-38	1	÷	Õ	Õ	0-0 0-0	õ	6	3	0-0	0-0	1	÷	2	2	0-0	0-0	0	1	1	0-0	0-0	0:	2	Õ	0-0	0-0	1
12/11	Oak						:	Ŭ	•		Ũ	:	0		00		:	-	-			:	•	•	00		° :	-	Ŭ			·
12/18 at	KC						÷					÷					÷										÷					
12/25	Chi						÷										:					:					:					
1/1	Det						÷										÷					÷					÷					
SEASON		36	13	6-292	2-45	8	÷	0	0	0-0 0-0	0	52	11	0-0	4-126	10	: 2	0 2	7	0-0	0-0	2 :	15	18	3-15	0-0	3 :	26	2	0-0	2-60	9
CAREER		133		29.5-185.5		17	:	2	3	1-9 0-0		112		0-0		19	•			5-45.5	0-0	•			10.5-65.5	0-0	6	48	7	0-0	4-60	-
CAREER		133	3/ /	29.0-100.0	3-107	17	•		3	1-9 0-0	0	. 112	30	0-0	3-120	19	. 30	0 40	13 9.	0-40.0	0-0	33.	10	00	10.3-03.3	0-0	0.	40	_/	0-0	4-00	18

		ith				V	.Sc	oto		Ε.	Wa	lden				T.W	illia	ams		C.	Wils	son			C.V	loo	dson	i .		
9/8	NO	<u>UT</u> 0	<u>A</u> 0	<u>Sk</u> 0-0	<u>Int</u> 0-0	<u>PD</u> 0	Ū	Γ	<u>A</u> <u>Sk</u> <u>Int</u> (Inactive)	<u>PD</u>	UT 4	<u>A</u> 2	<b><u>Sk</u></b> 1-13	<u>Int</u> 0-0	<u>PD</u> 1	-	<u>UT</u> 3	<b>A</b> 1		<u>Int</u> P 0-0	<b><u>UT</u></b> 1 : <u>UT</u> 0	<u>A</u>	<u>Sk</u> 0-0	<u>Int</u> 0-0	<b>PD</b> 0	<u>UT</u> 2	<u>A</u> 0	<u>Sk</u> 0-0	<u>Int</u> 0-0	<u>PD</u> 1
9/18 at	Car	0	0	0-0	0-0	0	:		(Inactive)		4	1	0-0	0-0	0	:		(	nactive)		; 1	0	0-0	0-0	0 :	6	2	0-0	2-6	2
9/25 at	Chi	0	0	0-0	0-0	0	÷		(Inactive)		3	2	0-0	0-0	0	÷	1	0	0-0 (	0-0	2:1	1	0-0	0-0	0:	2	1	0-0	0-0	0
10/2	Den	0	0	0-0	0-0	0	: 1	0	0 0-0 0-0	0	1	3	0-0	0-0	0	÷	5	0	0-0 (	0-0	0 : 2	1	0-0	0-0	0 :	4	1	0-0	1-30	1
10/9 at	Atl	0	0	0-0	0-0	0	:		(Inactive)		: 2	3	0-0	0-0	0	:	4	0	0-0 (	0-0	2: 2	2	0-0	0-0	0:	3	1	0-0	0-0	0
10/16	StL	0	0	0-0	0-0	0	÷		(Inactive)		2	2	0-0	0-0	0	÷	5	2	0-0 (	0-0	2:0	1	0-0	0-0	0 :	3	1	1-6	0-0	0
10/23 at	Min	0	0	0-0	0-0	0	: 1	0	0 0-0 0-0	0	3	3	0-0	0-0	0	÷	2	0	0-0 (	0-0	2 : 1	1	0-0	0-0	0 :	5	1	0-0	2-26	6
11/6 at	SD	0	0	0-0	0-0	0	:		(Inactive)		: 3	2	1-1	0-0	1	÷	1	1	0-0 1-	-43	2:1	0	0-0	0-0	0:	5	1	0-0	0-0	0
11/14	Min	0	0	0-0	0-0	0	:	1	0 0-0 0-0	0	3	0	0-0	0-0	0	:	0	3	0-0 1-	-21	1 : 3	3	0-0	0-0	0 :	8	1	0-0	0-0	4
11/20	ΤB	0	0	0-0	0-0	0	:	1	0 0-0 0-0	0	: 6	5	1-3	0-0	0	:	9	0	0-0 2-	-28	2: 0	0	0-0	0-0	0:	3	2	1-5	0-0	1
11/24 at	Det	4	3	0-0	0-0	0	÷		(Inactive)		7	3	0-0	0-0	0	÷	1	1	0-0 (	0-0	3 : 2	1	0-0	0-0	0 :	5	0	0-0	1-0	1
12/4 at	NYG	6 B	1	0-0	0-0	0	: 1	0	0 0-0 0-0	0	2	2	0-0	0-0	0	÷	5	1	0-0 (	0-0	1 0	0	0-0	0-0	0 :	5	1	0-0	0-0	0
12/11	Oak						:									:									:					
12/18 at	KC						÷									÷					÷				÷					
12/25	Chi						:									:					:				:					
1/1	Det						:									÷									:					
SEASON		12	4	0-0	0-0	0	: :	2	0 0-0 0-0	0	40	28	3-17	0-0	2	÷	36	9	0-0 4-	-92	18 : 13	10	0-0	0-0	0 :	51	12	2-11	6-62	16
CAREER		12	4	0-0	0-0	0	: :	2	0 0-0 0-0	0	59	40	6-45	0-0	3	1	74	39	2-13 20	-373 8	81 : 25	19	1-1	0-0	0	760	162 1	5.5-107	53-895	192

# **INDIVIDUAL STATISTICS, DEFENSE**

<u>UT_A_Sk_Int_PD_UT_A_Sk_Int_PD_UT_A_Sk_Int_PD_UT_A_Sk_Int_PD_UT_A_Sk_Int_PD_UT_A_Sk</u>	
	nt PD
<u>UT A Sk Int PD : UT A Sk</u> 9/8 NO 4 0 1-0 0-0 0 : (Inactive) :	
9/18 at Car 3 2 0-0 0-0 0 (Inactive)	
9/25 at Chi 2 1 2-16 0-0 0 : (Inactive) : : : : : : : : : : : : : : : : : : :	
10/2 Den 2 1 0-0 0-0 0 (Inactive)	
10/9 at Atl 1 1 0-0 0-0 0 : (Inactive) : : : : : : : : : : : : : : : : : : :	
10/16 StL 0 1 0-0 0-0 0 4 1 0-0 0-0 0 3 3 4 1 0-0 0-0 0 3 4 1 0-0 0-0 0 3 4 1 0-0 0-0 0 3 4 1 0 0 0 0 1 0 0 0 0 0 0 0 0 0 0 0 0 0	
10/23 at Min 0 0 0-0 0-0 0 : (Inactive) : : : : : : : : :	
11/6 at SD 1 1 0-0 0-0 0 : 1 2 0-0 0-0 0 : : : : : : : : : : : : : : :	
11/14 Min 1 2 0-0 0-0 0 : (Inactive) : : : : : : : :	
11/20 TB 0 0 0-0 0-0 0 : (Inactive) : : : : : : : : : : : : : : : : : : :	
11/24 at Det 2 1 0-0 0-0 0 (Inactive)	
12/4 at NYG 0 0 0-0 0-0 0 : (Did Not Play) : : : : : : : : : : : : : : : : : : :	
12/11 Oak	
12/18 at KC	
12/25 Chi	
1/1 Det	
SEASON 16 10 3-16 0-0 0 5 3 0-0 0-0 0	
CAREER 23 17 4.5-26.5 0-0 0 50 25 4-34 0-0 0	

## QUARTERBACK SACKS (26-167)

0/0		Now Orleane	(2.02)	E Woldon 1 12 LW/upp 1 0 L Buch 0 F F A Howk 0 F F
9/8		New Orleans:	(3-23)	E.Walden 1-13, J.Wynn 1-0, J.Bush 0.5-5, A.Hawk 0.5-5
9/18	at	Carolina:	(4-28)	D.Bishop 1-13, M.Burnett 1-3, C.Matthews 1-0, B.Raji 1-12
9/25	at	Chicago:	(3-24)	J.Wynn 2-16, J.Bush 1-8
10/2		Denver:	(1-8)	D.Bishop 1-8
10/10	at	Atlanta:	(1-11)	D.Bishop 1-11
10/17		St. Louis:	(3-22)	A.Hawk 1-9, C.Matthews 1-7, C.Woodson 1-6
10/24	at	Minnesota:	(2-2)	C.Matthews 1-2, B.Raji 1-0
11/6	at	San Diego:	(2-10)	D.Bishop 1-9, E.Walden 1-1
11/14		Minnesota:	(3-28)	C.Matthews 2-20, D.Bishop 1-8
11/20		Tampa Bay:	(2-8)	E.Walden 1-3, C.Woodson 1-5
11/24	at	Detroit:	(1-3)	B.Raji 1-3
12/4	at	N.Y. Giants:	(1-0)	C.Matthews 1-0
12/11		Oakland:		
12/18	at	Kansas City:		
12/25		Chicago:		
1/1		Detroit:		

SEASON TOTALS: (26-167) C.Matthews 6-29, D.Bishop 5-49, B.Raji 3-15, E.Walden 3-17, J.Wynn 3-16, C.Woodson 2-11, J.Bush 1.5-13, A.Hawk 1.5-14, M.Burnett 1-3

## QUARTERBACK HITS (114)

9/8		New Orleans:	(10)	C.Matthews 5, E.Walden 2, D.Bishop 1, B.Raji 1, J.Wynn 1
9/18	at	Carolina:	(5)	C.Matthews 3, E.Walden 2
9/25	at	Chicago:	(13)	C.Matthews 6, B.Raji 2, E.Walden 2, J.Wynn 2, D.Bishop 1
10/2		Denver:	(6)	C.Matthews 4, E.Walden 2
10/10	at	Atlanta:	(11)	C.Matthews 4, E.Walden 4, J.Bush 1, A.Hawk 1, B.Raji 1
10/17		St. Louis:	(6)	C.Matthews 4, A.Hawk 1, E.Walden 1
10/24	at	Minnesota:	(8)	E.Walden 4, C.Matthews 3, A.Hawk 1
11/6	at	San Diego:	(13)	E.Walden 6, C.Matthews 4, A.Hawk 1, B.Raji 1, F.Zombo 1
11/14		Minnesota:	(9)	D.Bishop 3, C.Matthews 3, C.Woodson 2, A.Hawk 1
11/20		Tampa Bay:	(9)	C.Matthews 4, A.Hawk. 2, D.Bishop 1, E.Walden 1, C.Woodson 1
11/24	at	Detroit:	(12)	C.Matthews 5, E.Walden 3, M.Neal 2, B.Raji 1, D.Smith 1
12/4	at	N.Y. Giants:	(12)	C.Matthews 5, B.Raji 3, E.Walden 3, J.Wynn 1
12/11		Oakland:	( )	
12/18	at	Kansas City:		
12/25		Chicago:		
1/1		Detroit:		

SEASON TOTALS: (114) C.Matthews 50, E.Walden 30, B.Raji 9, A.Hawk 7, D.Bishop 6, C.Woodson 3, J.Wynn 3, M.Neal 2, J.Bush 1, D.Smith 1, J.Wynn 1, F.Zombo 1

## **PASSES DEFENSED (93)**

9/8		New Orleans:	(9)	S.Shields 3, B.Raji 2, J.Bush 1, E.Walden 1, T.Williams 1, C.Woodson 1	
9/18	at	Carolina:	(8)	M.Burnett 2, C.Woodson 2, J.Bush 1, N.Collins 1, A.Hawk 1, C.Matthews 1	
9/25	at	Chicago:	(7)	M.Burnett 2, T.Williams 2, J.Bush 1, C.Peprah 1, S.Shields 1	
10/2		Denver:	(6)	C.Peprah 2, M.Burnett 1, A.Hawk 1, S.Shields 1, C.Woodson 1	
10/10	at	Atlanta:	(7)	C.Peprah 2, T.Williams 2, J.Bush 1, A.Hawk 1, S.Shields 1	
10/17		St. Louis:	(6)	C.Matthews 3. T.Williams 2. S.Shields 1	
10/24	at	Minnesota:	(11)	C.Woodson 6, J.Bush 2, T.Williams 2, C.Matthews 1	
11/6	at	San Diego:	(9)	C.Peprah 2, T.Williams 2, D.Bishop 1, M.Burnett 1, R.Pickett 1, S.Shields 1, E.Walden 1	
11/14		Minnesota:	(8)	C.Woodson 3, T.Williams 2, D.Bishop 1, M.Burnett 1, C.Peprah 1	
11/20		Tampa Bay:	(5)	T.Williams 2, C.Peprah 1, B.Raji 1, C.Woodson 1	
11/24	at	Detroit:	(́9)	T.Williams 3, C.Matthews 2, R.Francois 1, A.Hawk 1, R.Pickett 1, C.Woodson 1	
12/4	at	N.Y. Giants:	(8)	M.Burnett 3, R.Francois 1, C.Matthews 1, C.Peprah 1, S.Shields 1, T.Williams 1	
12/11		Oakland:	(-)		
12/18	at	Kansas City:			
12/25		Chicago:			
1/1		Detroit:			

## **DEFENSIVE FUMBLE STATISTICS**

### FORCED FUMBLES (8)

N.Collins — (1) vs. New Orleans, Sept. 8 (M.Colston)
S.Shields — (1) vs. New Orleans, Sept. 8 (D.Henderson)
M.Burnett — (1) at Carolina, Sept. 18 (S.Smith)
D.Bishop — (1) vs. Denver, Oct. 2 (D.Fells)
M.Burnett — (1) vs. St. Louis, Oct. 16 (S.Jackson)
C.Woodson — (1) at San Diego, Nov. 6 (P.Rivers)
C.Matthews — (1) vs. Minnesota, Nov. 14 (C.Ponder)
C.Matthews — (1) at N.Y. Giants, Dec. 4 (E.Manning)

FUMBLE RECOVERIES (4) T.Williams — (1) vs. New Orleans, Sept. 8 (M.Colston) C.Woodson — (1) at Carolina, Sept. 18 (S.Smith) M.Burnett — (1) vs. Denver, Oct. 2 (D.Fells) B.Raji — (1) at N.Y. Giants, Dec. 4 (E.Manning)

SEASON TOTALS: (93) T.Williams 19, C.Woodson 15, M.Burnett 10, C.Peprah 10, S.Shields 9, C.Matthews 8, J.Bush 6, A.Hawk 4, B.Raji 3, D.Bishop 2, R.Francois 2, R.Pickett 2, E.Walden 2, N.Collins 1

# **INDIVIDUAL STATISTICS, SPECIAL TEAMS**

Kickoffs

<u>TB</u>

2 28.6

6 85 7

0 0.0

No.

Ret

3 4 57.1

5 2 28.6

3 3 50.0

5

1

2 3 66.7

3 4 57.1

3 5 62.5

4 4

6

5 1 16.7

5 1 16.7

45 35 43.8 82 18.9

343

ΤВ

Pct

50.0

PUNTING T.Masthay										
		No	<u>Yds</u>	Avg	<u>TB</u>	<u>In20</u>	Lg	<u>Bk</u>	Net	
9/8	NO	4	170	42.5	1	0	52	0	14.5	
9/18 at	Car	3	116	38.7	0	1	47	0	35.0	
9/25 at	Chi	6	229	38.2	0	1	47	0	33.2	
10/2	Den	1	49	49.0	0	0	49	0	49.0	
10/9 at	Atl	2	85	42.5	0	1	43	0	41.0	
10/16	StL	5	222	44.4	1	1	67	0	29.2	
10/23 at	Min	3	178	59.3	0	3	65	0	55.3	
11/6 at	SD	2	108	54.0	0	0	55	0	42.5	
11/14	Min	2	99	49.5	0	0	52	0	43.0	
11/20	ТΒ	3	163	54.3	1	1	63	0	42.3	
11/24 at	Det	5	207	41.4	1	4	55	0	37.8	
12/4 at	NYG	5	221	44.2	0	4	55	0	44.2	
12/11	Oak									
12/18 at	KC									
12/25	Chi									
1/1	Det									
SEASON		41	1847	45.0	4	16	67	0	36.9	
CAREER		112	4961	44.3	9	41	67	0	37.4	

M.Crosby

<u>PAT</u> Pts

6/6 6

3/3 12

3/3

7/7

1/113

3/3 6

3/3 15

6/6

6/6

5/5

3/3

5/5

51/51 108

126/158 239/240 617

9

7

9

9

5

9

8

FG

0/0

3/3

2/2

0/0

4/4

1/1

4/4

1/1

1/1

0/1

2/2

1/2

19/21

KICKOFF	F	.Cob	b							
RETURNS	No	Yds	Avg	Lg	TD	No	Yds	Avg	Lg	TD
9/8 NO	2	135	67.5	108t	1	:		-	-	
9/18 at Car	2	48	24.0	30	0	:				
9/25 at Chi	0	0	0.0	0	0	:				
10/2 Den	2	59	29.5	30	0	;				
10/9 at Atl	3	67	22.3	23	0	:				
10/16 StL	1	16	16.0	16	0	÷				
10/23 at Min	3	71	23.7	31	0	:				
11/6 at SD	5	128	25.6	30	0	:				
11/14 Min	2	76	38.0	55	0	:				
11/20 TB	3	51	17.0	21	0	:				
11/24 at Det	2	45	22.5	26	0	:				
12/4 at NYG	3	76	25.3	36	0	:				
12/11 Oak						÷				
12/18 at KC						:				
12/25 Chi						:				
1/1 Det						:				
SEASON	28	772	27.6	108t	1	:				
CAREER	28	772	27.6	108t	1	:				

ADDITIONAL KICKOFF RETURNS: D.Driver 1-5 at Car (Sept. 18), T.Crabtree 1-11 vs. StL (Oct. 16), C.Woodson 1-9 at SD (Nov. 6)

PUNT	R	.Cob	b								
<u>RETURNS</u>	No	Yds	Avg	FC	Lg	<u>TD i No</u>	<u>Yds</u>	Avg	FC	Lg	TD
9/8 NO	1	5	5.0	0	5	0 :					
9/18 at Car	0	0	0.0	2	0	0 :					
9/25 at Chi	5	39	7.8	2	17	0 :					
10/2 Den	2	7	3.5	0	7	0:					
10/9 at Atl	2	4	2.0	3	3	0 :					
10/16 StL	0	0	0.0	2	0	0 :					
10/23 at Min	2	42	21.0	2	42	0:					
11/6 at SD	1	11	11.0	0	11	0 :					
11/14 Min	4	80	20.0	0	80t	1 :					
11/20 TB	2	69	34.5	1	55	0:					
11/24 at Det	1	-2	-2.0	1	-2	0 :					
12/4 at NYG	2	6	6.0	2	5	0 :					
12/11 Oak						:					
12/18 at KC						:					
12/25 Chi						:					
1/1 Det											
SEASON	22	261	11.9	16	80t	1 :					
CAREER	22	261	11.9	16	80t	1					

**ONSIDE KICK RECOVERIES OWN KICKS (1/1)** 

Success - J.Nelson vs. Den (Oct. 2) Failed -

**KICKING** 

NO

Den

StL

Min

ΤB

Oak 12/18 at KC 12/25

Chi

Det

at Car

at Chi

at Atl

at SD

10/23 at Min

11/24 at Det

12/4 at NYG

9/8

9/18

9/25

10/2

10/9

10/16

11/6

11/14

11/20

12/11

1/1

SEASON

CAREER

## **OPPONENT KICKS (1/6)**

Success – D.Stuckey at SD (Nov. 6) Failed - D.Driver vs. NO (Sept. 8), D.Driver at Car (Sept. 18), M.Koenen (Illegal Touch) vs. TB (Nov. 20), J.Kuhn vs. TB (Nov. 20), D.Driver at Detroit (Nov. 24)

## SPECIAL TEAMS FUMBLE STATISTICS

FORCED FUMBLES (1)

## FUMBLE RECOVERIES (0)

T.Crabtree - vs. TB, Nov. 20 (P.Parker)

## **BLOCKED KICKS**

**BLOCKED PUNTS** 

**BLOCKED FIELD GOALS** 

**BLOCKED PATs** 

PACKERS (0)

**OPPONENTS (0)** 

# **DRIVE STATISTICS**

## PACKERS SCORING DRIVES (game-by-game)

PACKERS SCORING DRIVES (game-by-game)							
Date Opponent			<u>Time</u>		Qtr	Scoring Play	Quarterback
9/8 New Orleans		76	4:52	TD	1	Rodgers 7 pass to G.Jennings	Rodgers
9/8 New Orleans		36	3:05	TD	1	Rodgers 3 pass to Nelson	Rodgers
9/8 New Orleans		80	3:20	TD	1	Rodgers 32 pass to Cobb	Rodgers
9/8 New Orleans		80	6:38	TD	2	Starks 17 run	Rodgers
9/8 New Orleans		93	6:12	TD	4	Kuhn 1 run	Rodgers
9/18 at Carolina	11	80	4:50	TD	2	Kuhn 1 run	Rodgers
9/18 at Carolina	5	80	2:37	TD	3	Rodgers 49 pass to G.Jennings	Rodgers
9/18 at Carolina	4	1	1:19	FG	3	Crosby 37 field goal	Rodgers
9/18 at Carolina	8	67	3:31	FG	3	Crosby 19 field goal	Rodgers
9/18 at Carolina	7	33	4:23	FG	3	Crosby 34 field goal	Rodgers
9/18 at Carolina	2	96	0:55	TD	4	Rodgers 84 pass to Nelson	Rodgers
9/25 at Chicago	8	80	3:35	TD	1	Rodgers 6 pass to Finley	Rodgers
9/25 at Chicago	7	60	3:43	TD	2	Rodgers 7 pass to Finley	Rodgers
9/25 at Chicago	11	61	6:21	FG	2	Crosby 37 field goal	Rodgers
9/25 at Chicago	8	53	4:29	FG	3	Crosby 28 field goal	Rodgers
9/25 at Chicago	6	44	3:14	TD	4	Rodgers 10 pass to Finley	Rodgers
10/2 Denver	6	79	3:14	TD	1	Rodgers 50 pass to Nelson	Rodgers
10/2 Denver	7	53	3:32	TD	2	Rodgers 11 run	Rodgers
10/2 Denver	10	80	2:57	TD	2	Rodgers 17 pass to G.Jennings	
10/2 Denver	12	80	6:34	TD	3	Rodgers 8 run	Rodgers
10/2 Denver	5	86	3:25	TD	3	Rodgers 16 pass to J.Jones	Rodgers
10/2 Denver	8	46	4:09	TD	4	Rodgers 8 pass to Driver	Rodgers
10/9 at Atlanta	13	70	7:00	FG	2	Crosby 32 field goal	Rodgers
10/9 at Atlanta	8	27	4:14	FG	2	Crosby 35 field goal	Rodgers
10/9 at Atlanta	8	45	3:13	FG	3	Crosby 56 field goal	Rodgers
10/9 at Atlanta	1	70	0:11	TD	3	Rodgers 70 pass to J.Jones	Rodgers
10/9 at Atlanta	7	68	2:21	TD	4	Rodgers 29 pass to G.Jennings	Rodgers
10/9 at Atlanta	12	66	6:22	FG	4	Crosby 30 field goal	Rodgers
10/16 St. Louis	9	49	4:17	FG	1	Crosby 32 field goal	Rodgers
10/16 St. Louis	5	59	1:25	TD	2	Rodgers 35 pass to J.Jones	Rodgers
10/16 St. Louis	1	93	0:13	TD	2	Rodgers 93 pass to Nelson	Rodgers
10/16 St. Louis	11	67	4:43	TD	2	Rodgers 7 pass to Driver	Rodgers
10/23 at Minnesota		91	5:24	TD	1	Rodgers 2 pass to Kuhn	Rodgers
10/23 at Minnesota		59	6:48	FG	2	Crosby 39 field goal	Rodgers
10/23 at Minnesota		53	0:55	FG	2	Crosby 45 field goal	Rodgers
10/23 at Minnesota		80	0:51	TD	3	Rodgers 79 pass to G.Jennings	•
10/23 at Minnesota		32	2:19	TD	3	Rodgers 2 pass to Finley	Rodgers
10/23 at Minnesota		39	4:44	FG	3	Crosby 24 field goal	Rodgers
10/23 at Minnesota		-5	1:59	FG	3	Crosby 58 field goal	Rodgers
11/6 at San Diego		63	4:52	TD	1	Rodgers 5 pass to Finley	Rodgers
11/6 at San Diego		74	5:30	TD	2	Rodgers 16 pass to Nelson	Rodgers
11/6 at San Diego		51	6:35	FG	3	Crosby 47 field goal	Rodgers
11/6 at San Diego		73	3:58	TD	4	Rodgers 21 pass to J.Jones	Rodgers
11/6 at San Diego		68	1:04	TD	4	Rodgers 4 pass to G.Jennings	Rodgers
11/14 vs. Minnesot		70	4:53	TD	1	Rodgers 24 pass to G.Jennings	Rodgers
11/14 vs. Minnesot		51	4:10	FG	2	Crosby 25 field goal	Rodgers
11/14 vs. Minnesot		69	4:15	TD	3	Rodgers 17 pass to Nelson	Rodgers
11/14 vs. Minnesot		50	2:20	TD	3	Rodgers 9 pass to Kuhn	Rodgers
11/14 vs. Minnesot		59	5:30	TD	4	Rodgers 4 pass to Nelson	Rodgers
11/14 vs. Minnesot		66	6:03	TD	4	M.Flynn 3 run	Flynn
11/20 vs. Tampa B		88	8:27	TD	1	B.Raji 1 run	Rodgers
11/20 vs. Tampa B		49	2:11	TD	2	Rodgers 5 pass to Crabtree	Rodgers
11/20 vs. Tampa B		38	1:54	TD	2	Rodgers 5 pass to Nelson	Rodgers
11/20 vs. Tampa B		85	5:25	TD	4	Kuhn 2 run	Rodgers
<u>11/20 vs. Tampa B</u>		46	1:30	TD	4	Rodgers 40 pass to Nelson	Rodgers
11/24 at Detroit	2	13	:42	TD	2	Rodgers 3 pass to G.Jennings	Rodgers
11/24 at Detroit	11	77	5:54	TD	3	Kuhn 1 run	Rodgers
11/24 at Detroit	1	65	:11	TD	3	Rodgers 65 pass to J.Jones	Rodgers
11/24 at Detroit	6	16	3:41	FG	3	Crosby 35 field goal	Rodgers
11/24 at Detroit	10	53	5:42	FG	4	Crosby 32 field goal	Rodgers
12/4 at N.Y. Giant		64	2:56	TD	1	Rodgers 12 pass to Finley	Rodgers
12/4 at N.Y. Giant		80	5:34	TD	2	Rodgers 13 pass to Driver	Rodgers
12/4 at N.Y. Giant		80	5:10	TD	3	Rodgers 20 pass to G.Jennings	
12/4 at N.Y. Giant		57	3:34	TD	4	Rodgers 7 pass to Driver	Rodgers
12/4 at N.Y. Giant	s 5	68	0:58	FG	4	Crosby 31 field goal	Rodgers

## Scoring-Drive Length, Regular Season

	Pac	kers	Opponent			
Length	TD	FG	TD	FG		
(minus)	0	1	0	0		
0—9	0	1	0	0		
10—19	1	1	2	0		
20—29	0	1	1	1		
30—39	3	2	1	1		
40—49	4	2	0	1		
50—59	5	6	3	4		
60—69	9	4	4	3		
70—79	7	1	9	5		
80—89	12	0	8	0		
90—99	4	0	2	0		
SEASON	45	19	30	15		

## Possessions at a glance

		Avg.	*3-Plays	Snaps/
Reg. Season	<u>No.</u>	<u>Snaps</u>	<u>&amp; Out</u>	TD
Packers	133	5.6	18	14.3
Opponent	136	5.6	25	25.9
*-less if turnover	, no first	downs or score		

# Game-Opening Drives

			O	Opponent						
Game			Pts	FD	Yds	<u>Pt</u>	s	FD	Yds	
9/8		NO	7	4	76		0	0	15	
9/18	at	Car	0	0	0		7	6	85	
9/25	at	Chi	7	6	80		0	1	18	
10/2		Den	0	1	56		0	0	5	
10/9	at	Atl	0	3	46		7	6	80	
10/16		StL	3	3	49		0	2	51	
10/23	at	Min	7	6	91		7	2	73	
11/6	at	SD	7	4	63		7	5	80	
11/14		Min	7	4	70		0	0	8	
11/20		TB	7	5	88		0	1	29	
11/24	at	Det	0	2	35		0	2	29	
12/4	at	NYG	0	2	28		7	2	79	
12/11		Oak								
12/18	at	KC								
12/25		Chi								
1/1		Det								
SEAS		45	40	682	3	5	27	552		

## Second-Half Opening Drives

			Pac	kers	Орр	Opponent			
Game	2		Pts	<u>FD</u>	Yds	Pts	FD	Yds	
9/8		NO	0	0	7	3	5	60	
9/18	at	Car	7	2	80	0	0	1	
9/25	at	Chi	0	0	-1	0	0	-9	
10/2		Den	7	6	71	0	3	67	
10/9	at	Atl	0	0	4	0	2	21	
10/16		StL	0	3	37	0	1	32	
10/23	at	Min	7	1	80	0	0	5	
11/6	at	SD	3	3	51	7	6	84	
11/14		Min	7	3	69	0	1	5	
11/20		TB	0	1	31	3	4	57	
11/24	at	Det	7	6	77	0	2	37	
12/4	at	NYG	7	5	80	7	3	71	
12/11		Oak							
12/18	at	KC							
12/25		Chi							
1/1		Det							
SEASON			45	30	586	20	28	431	

# **DRIVE STATISTICS**

## **YARDS-GAINED ANALYSIS**

	1st Down		1st Down 2nd Down 3rd Down		4th D	4th Down Season			By Quarter By			By H	By Half								
	Att Yds	Avg	<u>Att</u>	<u>Yds</u>	Avg	<u>Att</u>	Yds	Avg	Att	Yds	Avg	<u>Att</u>	Yds	Avg	1st	<u>2nd</u>	<u>3rd</u>	<u>4th</u>	1st	<u>2nd</u>	<u>OT</u>
Packers	349 2251	6.5	250	1492	6.0	143	1063	7.4	7	57	8.1	749	4863	6.5	1061	1309	1361	1132	2370	2493	-
Opponents	358 2426	6.8	244	1404	5.8	147	927	6.3	11	17	1.6	760	4774	6.3	1282	1166	967	1359	2448	2326	-
<b>DRIVE</b>	DRIVE ENGINEERING, REGULAR SEASON																				
	Drives	Driv	/es ende	ed by														I	Points		
QB	Started	TD		FG	MFC	3	PUNT		<u>BLK</u>		DOW	N	TO	9	SAF	<u>(</u>	CLK		<u>Yielded</u>		
A Dodgoro	120	45		10	2		/11		0		3		7		0		10		220		

A.Rodgers	129	45	19	
M.Flynn	4	1	0	
Packers	133	46	19	
Opponents	136	30	15	

# **<u>RED-ZONE EFFICIENCY</u>**

	Packers	<b>Opponent</b>
Times Penetrated Opponent 20	51	48
Total Scores	47	32
Touchdowns	33	21
Field Goals-Attempts	. 15-16	11-11
Touchdown Percentage	647	.545
Scoring Percentage	941	.865
Turnovers	0	1
Downs	1	3
Missed Field Goals	1	0
Time Ran Out	1	1
Ended Not Trying To Score	0	0
Scores From Outside 20	17	13
Touchdowns	13	9
Field Goals	4	4

9	27	0	6	228
<b>AVERAGE FI</b>	ELD PO	<u>SITION</u>		
Season			Packers	Opponent
Drives Started				136
Average Field Pos	ition		GB31	OPP26
Drives Started in Plus	Territory			9
Scores				5
Touchdowns			8	4
Field Goals			6	1
Missed Field Goal	S		1	0
Punts				0
Turnovers			1	2
Turnover on Dow	ns		0	2
Ran Out Clock			4	0
Drives Started Inside/	At Own 20			29

GOAL-TO-GO SITUATIONS, REGULAR SEASON										
Summary								GTG Plays .		
	Total	TD	Pct	FG	MFG	TO	CLK	Plays	TD	Pct
Packers	24	19	.792	4	0	0	1	50	19	.380
Opponents	24	18	.750	4	0	1	1	54	18	.333

# **MISCELLANEOUS**

# **WEEKLY INACTIVES**

9/8		New Orleans:	D.House, M.Jennings, M.Neal, D.Sherrod, V.So'oto, R.Taylor, F.Zombo
9/18	at	Carolina:	A.Green, D.House, M.Neal, D.Sherrod, V.So'oto, T.Williams, F.Zombo
9/25	at	Chicago:	N.Collins, A.Green, D.House, M.Neal, D.Sherrod, V.So'oto, F.Zombo
10/2		Denver:	B.Bulaga, N.Collins, R.Grant, B.Jones, J.Lattimore, M.Neal, F.Zombo
10/9	at	Atlanta:	B.Bulaga, N.Collins, D.House, M.Neal, A.Quarless, V.So'oto, F.Zombo
10/16		St. Louis:	C.Clifton, R.Francois, A.Green, D.House, M.Neal, A.Quarless, V.So'oto
10/23	at	Minnesota:	C.Clifton, R.Dominguez, R.Francois, J.Lattimore, M.Neal, S.Shields, F.Zombo
11/6	at	San Diego:	C.Clifton, R.Dominguez, R.Francois, D.House, J.Lattimore, M.Neal, V.So'oto
11/14		Minnesota:	C.Clifton, R.Dominguez, R.Francois, D.House, J.Lattimore, M.Neal, F.Zombo
11/20		Tampa Bay:	C.Clifton, R.Dominguez, R.Francois, D.House, J.Lattimore, D.Williams, F.Zombo
11/24	at	Detroit:	C.Clifton, R.Dominguez, D.House, J.Lattimore, V.So'oto, D.Williams, F.Zombo
12/4	at	N.Y. Giants:	D.Bishop, C.Clifton, A.Hawk, D.House, J.Lattimore, J.Sitton, D.Williams
12/11		Oakland:	
12/18	at	Kansas City:	
12/25		Chicago:	
1/1		Detroit:	
05400		OTALO DUL	

SEASON TOTALS: D.House (10), M.Neal (9), F.Zombo (9), C.Clifton (7), J.Lattimore (7), V.So'oto (7), R.Dominguez (5), R.Francois (5), N.Collins (3), A.Green (3), D.Sherrod (3), D.Williams (3), B.Bulaga (2), A.Quarless (2), D.Bishop (1), A.Hawk (1), R.Grant (1), M.Jennings (1), B.Jones (1), S.Shields (1), J.Sitton (1), R.Taylor (1), T.Williams (1)

## **NON-OFFENSIVE SCORES**

REGULAR SEASON

Packers (6): R.Cobb 108-yard kick return vs. NO, Sept. 8; C.Woodson 30-yard interception return vs. Den, Oct. 2; C.Peprah 40-yard interception return at SD, Nov. 6; T.Williams 43-yard interception return at SD, Nov. 6; R.Cobb 80-yard punt return vs. Min, Nov. 14; C.Matthews 38-yard interception return at NYG, Dec. 4

Opponent (1): D.Sproles 72-yard punt return vs. NO, Sept. 8

# **TIME SPENT IN THE LEAD**

Орро	<u>onent</u>	Packers . <u>In Lead</u>	Packers <u>Trailing</u>
9/8	NO	55:08	0:00
9/18	at Car	27:23	26:57
9/25	at Chi	56:25	0:00
10/2	Den	47:08	3:14
10/9	at Atl	18:53	34:22
10/16	StL	51:53	0:00
10/23	at Min	29:09	17:58
11/6	at SD	49:33	4:52
11/14	Min	58:42	0:00
11/20	ТВ	47:51	0:00
11/24	at Det	34:51	0:00
12/4	at NYG	38:18	16:02
12/11	Oak		
12/18	at KC		
12/25	Chi		
1/1	Det		
SEAS	SON		103:25 8:37

# **TWO-POINT CONVERSIONS**

# Packers (0-1):

**Opponent (2-4):** M.Stafford-T.Young pass at Det (Nov. 24); D.Ware rush at NYG (Dec. 4)

# **PENALTIES AND REPLAY CHALLENGES**

## PENALTY STATISTICS

Regular Season	Packers	<b>Opponent</b>
Times Penalized after Offensive Gain	7	14
Gains Wiped Out, Offensive Penalties	85	215
Touchdowns Cost	0	3
Field Goals Cost	0	0
First Downs Lost	2	4
Intentional Grounding Penalties	0	1
Defensive Pass Interference, Times Flagged	3	8
Yards Given Up	26	101
Defensive 3rd/4th Down Flags (kept drive alive)	4	10
Kick/Punt Return Penalties	7	3
Return Yards Wiped Out	72	98

Touchdowns nullified — GREEN BAY (0): — OPPONENTS (3): C.Newton 18-yard pass to G.Olsen at Carolina (Sept. 18), J.Knox 89-yard punt return at Chicago (Sept. 25), J.Freeman 4-yard pass to K.Winslow vs. Tampa Bay (Nov. 20)

## 2011 REPLAY CHALLENGES PACKERS (3/5)

Date, Opp.	Initial Ruling Ruling
9/25 at Chi	J.Peppers fumble recovery Upheld
10/2 vs. Den	A.Rodgers 7-yard rush Overturned, A.Rodgers 8-yard rush, Touchdown
10/2 vs. Den	A.Rodgers intercepted by J.Wilhite Upheld
10/9 at Atl	M.Ryan 21-yard pass completion to H.Douglas Overturned, Incomplete
11/20 vs. TB	L.Asante recovers onside kick Overturned. Illegal touch by M.Koenen

## **OPPONENTS (1/3)**

Date, Opp.	Initial Ruling	Ruling
11/14 vs. Min	C.Ponder intercepted by C.Woodson Overturned,	Incomplete
12/4 at NYG	E.Manning pass incoplete to J.Ballard Upheld,	Incomplete
12/4 at NYG	A.Rodgers 7 pass to D.DriverUphele	d. Complete

### **REPLAY ASSISTANT (7/8)**

Last two minutes of the half and overtime, scoring plays

Date,	Opp.	Initial Ruling	Ruling
9/18	at Car	C.Newton 3 pass to B.LaFell TD.	. Upheld
9/25	at Chi	A.Rodgers 7 pass to J.Finley TD	. Upheld
10/23	at Min	C.Ponder 73 pass to M.Jenkins TD Overturned, Down at Gre	en Bay 1
11/6	at SD	A.Rodgers 13 pass to G.Jennings	. Upheld
11/6	at SD	A.Rodgers 16 pass to J.Nelson TD	. Upheld
12/4	at NYG	E.Manning fumble	, Fumble
12/4	at NYG	A.Rodgers 20 pass to G.Jennings TD Upheld, Tou	ichdown
12/4	at NYG	A.Rodgers 7 pass to D.Driver TD Upheld, Tou	ichdown

# 2011 REGULAR-SEASON PENALTIES ACCEPTED (60)

## <u>OFFENSE</u> (37)

False Start (21) — T.Lang twice vs. NO (Sept. 8), twice at Chi (Sept. 25), at Atl (Oct. 9), at SD (Nov. 6); J.Finley at Car (Sept. 18), at Min (Oct. 23), vs. Min (Nov. 14), at Det (Nov. 24); T.Crabtree at Car (Sept. 18); J.Sitton at Chi (Sept. 25), vs. TB (Nov. 20); M.Newhouse at Chi (Sept. 25), twice at NYG (Dec. 4); C.Clifton at Chi (Sept. 25); R.Cobb vs. StL (Oct. 16); B.Bulaga at Min (Oct. 23); S.Wells at SD (Nov. 6); J.Jones at Det (Nov. 24)

Holding (7) — C.Clifton at Car (Sept. 18); J.Sitton at Car (Sept. 18), at Atl (Oct. 9); B.Bulaga at Car (Sept. 18), vs. TB (Nov. 20); S.Wells vs. Den (Oct. 2); J.Kuhn at Det (Nov. 24)

Delay of Game (3) — A.Rodgers twice at Chi (Sept. 25), at Min (Oct. 23)

Offensive Pass Interference (2) — G.Jennings vs. Den (Oct. 2); J.Finley vs. TB (Nov.20)

**Illegal Substitution (1)** — Green Bay at Atl (Oct. 9)

Illegal Shift (1) — G.Jennings at Min (Oct. 23)

**Ilegal Use of the Hands (1)** — B.Bulaga at Det (Nov. 24)

**Ilegal Formation (1)** — G.Jennings at Det (Nov. 24)

## <u>DEFENSE</u> (15)

Offsides (3) — C.Matthews vs. NO (Sept. 8), vs. StL (Oct. 16), at Det (Nov. 24)

Unnecessary Roughness (2) — C.Woodson vs. NO (Sept. 8); A.Hawk at Atl (Oct. 9)

Pass Interference (3) — A.Hawk vs. NO (Sept. 8); C.Woodson twice at SD (Nov.6)

Roughing the Passer (3) — D.Bishop at Car (Sept. 18); C.Matthews at Min (Oct. 23); C.Woodson at NYG (Dec. 4)

Illegal Use of the Hands (2) — C.Woodson at Car (Sept. 18); E.Walden at Atl (Oct. 9)

Holding (1) — C.Woodson at SD (Nov. 6)

Illegal Contact (1) — C.Woodson at NYG (Dec. 4)

SPECIAL TEAMS (8) Illegal Block (5) — J.Kuhn vs. NO (Sept. 8); A.Green vs. Den (Oct. 2); M.Jennings at Min (Oct. 23); R.Taylor vs. TB (Nov. 20); J.Jones vs. TB (Nov. 20)

Unsportsmanlike Conduct (2) — Green Bay at Atl (Oct. 9); P.Lee at Det. (Nov. 24)

Holding (1) - R.Taylor vs. StL (Oct. 16)

# **2011 SUPERLATIVES**

## LONGEST RETURNS

### Packers

Туре	<b>Yards</b>	Opp, Date	Player
Kickoff	108	vs. NO, Sept. 8	R.Cobb
Punt	80	vs. Min, Nov. 14	R.Cobb
Interception	76	at SD, Nov. 6	C.Peprah
Interception	60	vs. Den, Oct. 2	S.Shields
Kickoff	55	vs. Min, Nov. 14	R.Cobb

No. of ret. 20-plus yards in length: 22 (11 kickoffs, 8 interceptions, 3 punt) No. of returns 40-plus yards in length: 9 (2 kickoff, 4 interception, 3 punt)

### Opponent

Туре	Yards	Opp, Date	Player
Punt	72	vs. NO, Sept. 8	D.Sproles
Kickoff	57	vs. NO, Sept. 8	D.Sproles
Kickoff	42	at SD, Nov. 6	R.Goodman
Punt	39	vs. StL, Oct. 16	A.Pettis
Kickoff	37	vs. Den, Oct. 2	Q.Cosby

No. of ret. 20-plus yards in length: 19 (15 kickoff, 4 punt) No. of returns 40-plus yards in length: 3 (2 kickoff, 1 punt)

# LONGEST PLAYS FROM SCRIMMAGE



nlava 20. plus varda: 54 (40. poss. 5

No. plays 20-plus yards: 54 (49 pass, 5 run) No. plays 40-plus yards: 12 (11 pass, 1 run)



Play C.Ponder to M.Jenkins E.Manning to T.Beckum C.Newton to S.Smith A.Peterson E.Manning to H.Nicks

Long	run: at Min	A.Peterson
54	TB	L.Blount
29	at Min	A.Peterson
28	Den	W.McGahee
25	at Min	A.Peterson

No. plays 20-plus yards: 58 (52 pass, 6 rush) No. plays 40-plus yards: 10 (8 pass, 2 rush)

# WEEKLY INDIVIDUAL STATISTICAL LEADERS

## **PACKERS WEEKLY LEADERS**

							Rush				Receivin	g			
			Scoring	Passing	Carries		Yards	:	Reception	nsi	Yards		Tackles (Sol	0)	Sacks
9/8		New Orleans:	R.Cobb 12	A.Rodgers 312	J.Starks	12	J.Starks	57 :	G.Jennings	7:	G.Jennings	89 :	D.Bishop	11	2 tied with 1
9/18	at	Carolina:	M.Crosby 12	: A.Rodgers 308	J.Starks	9	J.Starks	85 :	J.Finley	5:	J.Nelson	84 :	D.Bishop	9	: 4 tied with 1
9/25	at	Chicago:	J.Finley 18	A.Rodgers 297	R.Grant	17	R.Grant	92 :	G.Jennings	9 :	G.Jennings	119 :	D.Bishop	7	J.Wynn 2
10/2		Denver:	A.Rodgers 12	A.Rodgers 408	J.Starks	13	J.Starks	63 :	G.Jennings	7 :	G.Jennings	103 :	D.Bishop	11	D.Bishop 1
10/9	at	Atlanta:	M.Crosby 13	A.Rodgers 396	J.Starks	12	J.Starks	40 :	J.Jones	5 :	J.Jones	140 :	2 tied with	7	D.Bishop 1
10/16		St. Louis:	4 tied with 6	A.Rodgers 316	J.Starks	13	J.Starks	49 :	G.Jennings	6 :	J.Nelson	104 :	D.Bishop	15	3 tied with 1
10/23	at	Minnesota:	M.Crosby 15	A.Rodgers 335	J.Starks	13	J.Starks	75 :	G.Jennings	7 :	G.Jennings	147 :	D.Bishop	11	2 tied with 1
11/6	at	San Diego:	M.Crosby 9	A.Rodgers 247	J.Starks	13	J.Starks	66 :	G.Jennings	6 ÷	J.Nelson	105 :	D.Bishop	6	3 tied with 1
11/14		Minnesota:	J.Nelson 12	A.Rodgers 250	J.Starks	13	J.Starks	63 :	J.Nelson	5 :	J.Finley	67 :	2 tied with	8	C.Matthews 2
11/20		Tampa Bay:	J.Nelson 12	A.Rodgers 299	J.Starks	11	J.Starks	38 :	2 tied with	6	J.Nelson	123	D.Bishop	9	2 tied with 1
11/24	at	Detroit:	M.Crosby 9	A.Rodgers 307	R.Grant	6	R.Grant	20	G.Jennings	5	J.Jones	94 :	E.Walden	7	B.Raji 1
12/4	at	N.Y. Giants:	D.Driver 12	A.Rodgers 369	R.Grant	13	A.Rodgers	32	G.Jennings	7:	2 tied with	94 :	2 tied with	9	C.Matthews 1
12/11		Oakland:					:	:		÷		÷			
12/18	at	Kansas City:		:			:	:		÷		÷			
12/25		Chicago:		•			:	÷		÷		÷			•
1/1		Detroit:					:	:		÷		:			•
							:	:		:		:			•

# **OPPONENTS WEEKLY LEADERS**

								Rush				Receivin	g				
			Scoring	Passing	:	Carries		Yards	:	Receptio	ns:	Yards		Tackles (Solo	)	Sacks	
9/8		New Orleans:	J.Kasay 10	D.Brees	419:	M.Ingram	13	M.Ingram	40 :	D.Sproles	7:	D.Henderson	100	2 tied with	7	2 tied with	1
9/18	at	Carolina:	O.Mare 11	C.Newton	432 :	C.Newton	10	C.Newton	53	J.Stewart	8	S.Smith	156	J.Anderson	7	C.Johnson	1
9/25	at	Chicago:	3 tied with 6	J.Cutler	302 :	M.Forte	9	J.Cutler	11	M.Forte	7	J.Knox	84	L.Briggs	10	2 tied with	1
10/2		Denver:	E.Decker 12	K.Orton	273 :	W.McGahee	15	W.McGahee	103 :	B.Lloyd	8 :	B.Lloyd	136 :	D.Williams	7	V.Miller	2
10/9	at	Atlanta:	2 tied with 6	M.Ryan	167 :	M.Turner	16	M.Turner	56 :	2 tied with	6:	T.Gonzalez	60 :	S.Weatherspoon	11	4 tied with	1
10/16		St. Louis:	Josh.Brown 3	S.Bradford	321 :	S.Jackson	18	S.Jackson	96 :	G.Salas	8:	D.Alexander	91 :	J.Laurinaitis	8	G.Gibson	1
10/23	at	Minnesota:	R.Longwell 9	C.Ponder	219 :	A.Peterson	24	A.Peterson	175 :	V.Shiancoe	4 :	M.Jenkins	111 :	A.Allen	9	J.Allen	2
11/6	at	San Diego:	V.Jackson 18	P.Rivers	385 :	M.Tolbert	19	M.Tolbert	83 :	A.Gates	8 :	V.Jackson	141 :	M.Gilchrist	7	A.Barnes	2
11/14		Minnesota:	A.Peterson 6	C.Ponder	190 :	A.Peterson	14	A.Peterson	51 :	P.Harvin	6 :	P.Harvin	52 ÷	C.Greenway	8	2 tied with	1
11/20		Tampa Bay:	C.Barth 8	J.Freeman	342 :	L.Blount	18	L.Blount	107 :	K.Winslow	9 :	K.Winslow	132 :	2 tied with	7	2 tied with	1
11/24	at	Detroit:	2 tied with 6	M.Stafford	276 :	2 tied with	7	M.Morris	39 :	M.Morris	9 :	M.Morris	81 :	A.Spievey	6	2 tied with	1
12/4	at	N.Y. Giants:	H.Nicks 12	E.Manning	347 :	A.Bradshaw	/ 11	B.Jacobs	59 :	2 tied with	7:	V.Cruz	119 :	L.Joseph	9	2 tied with	1
					:				÷		:						
					:				:		:		:				
					:				:		:						
					:				:		:		÷				

# **TURNOVER STATISTICS AND NOTES**

## **TAKEAWAY ANALYSIS**

		acker Take			ackei Give	-			NFC	NFL
		Aways			Away			-	-	
		<u>Fum</u>			<u>Fum</u>			Cum	Rank	Rank
NO	0	1	1	0	0	0	+1	+1	3t	6t
Car	3	1	4	0	1	1	+3	+4	2t	3t
Chi	2	0	2	1	1	2	0	+4	3t	5t
DEN	3	1	4	2	0	2	+2	+6	3	5
Atl	2	0	2	0	1	1	+1	+7	3	4t
STL	1	0	1	1	0	1	0	+7	3	4
Min	2	0	2	0	1	1	+1	+8	2t	3t
BYE	-	-	-	-	-	-	-	-	3	4
SD	3	0	3	0	0	0	+3	+11	3	3
MIN	1	0	1	0	1	1	0	+11	2	2t
тв	2	0	2	1	0	1	+1	+12	2	2
Det	3	0	3	0	0	0	+3	+15	2	2
NYG	1	1	2	1	0	1	+1	+16	2	2
OAK										
KC										
СНІ										
DET										
Total	23	4	27	6	5	11	+16	+27	2	2
HOME	GA	MES U	PPER	CASE	D IN B	OLD				

TAK	<b>EAWAY SU</b>	MMARY	(27)
0/0	Now Orleane:	T Williamo (fun	able recov

9/8		New Orleans:	T.Williams (fumble recovery)
9/18	at	Carolina:	C.Woodson 3 (two interceptions, fumble recovery), M.Burnett (interception)
9/25	at	Chicago:	M.Burnett 2 (two interceptions)
10/2		Denver:	M.Burnett (fumble recovery), C.Peprah (interception), S.Shields (interception),
			C.Woodson (interception)
10/9	at	Atlanta:	C.Peprah (interception), J.Bush (interception)
10/16		St. Louis:	S.Shields (interception)
10/23	at	Minnesota:	C.Woodson 2 (two interceptions)
11/6	at	San Diego:	C.Peprah 2 (two interceptions), T.Williams (interception)
11/14		Minnesota:	T.Williams (interception)
11/20		Tampa Bay:	T.Williams 2 (two interceptions)
11/24	at	Detroit:	R.Francois (interception), C.Matthews (interception), C.Woodson (interception)
12/4	at	N.Y. Giants:	C.Matthews (interception), B.Raji (fumble recovery)
12/11		Oakland:	
12/18	at	Kansas City:	
12/25		Chicago:	
1/1		Detroit:	

<u>SEASON TOTALS</u>: C.Woodson 7 (six interceptions, fumble recovery), T.Williams 5 (fumble recovery, four interceptions), M.Burnett 4 (three interceptions, fumble recovery), C.Peprah 4 (four interceptions), C.Matthews 2 (two interceptions), S.Shields 2 (two interceptions), J.Bush (interception), R.Francois (interception), B.Raji (fumble recovery)

# **GIVEAWAY SUMMARY (11)**

9/8		New Orleans:	(none)
9/18	at	Carolina:	R.Cobb (fumble)
9/25	at	Chicago:	A.Rodgers (interception), J.Starks (fumble)
10/2		Denver:	A.Rodgers (interception), M.Flynn (interception)
10/9	at	Atlanta:	R.Grant (fumble)
10/16		St. Louis:	A.Rodgers (interception)
10/23	at	Minnesota:	R.Cobb (fumble)
11/6	at	San Diego:	(none)
11/14		Minnesota:	R.Cobb (fumble)
11/20		Tampa Bay:	A.Rodgers (interception)
11/24	at	Detroit:	(none)
12/4	at	N.Y. Giants:	A.Rodgers (interception)
12/11		Oakland:	
12/18	at	Kansas City:	
12/25		Chicago:	
1/1		Detroit:	
SEASO	<u> NC</u>	TOTALS: A.R	odgers (five interceptions), R.Cobb (three fumbles), M.Flynn (interception),

R.Grant (fumble), J.Starks (fumble)

Note: Only fumbles lost are credited. Fumbles in which the	ne team maintained possession are not included.
------------------------------------------------------------	-------------------------------------------------

1		
	Regular-Season Takeaway Break	down
	Packers	Opponent
	Total	11
	Interceptions 23	6
	Fumble Rec4	5
	Points off Turnovers84	45
	Touchdowns9	6
	Field Goals 7	1
	Didn't attempt score2	0
	REGULAR-SEASON TOUCHDOWN I Packers (4): C.Woodson 30-yard intercep vs. Den, Oct. 2; C.Peprah 40-yard intercept SD, Nov. 6; T.Williams 43-yard interception Nov. 6; C.Matthews 38-yard interception re	otion return ion return at 1 return at SD,

2011 RECORD WHEN
When Record
+4 turnover margin0-0
+3 turnover margin
+2 turnover margin1-0
+1 turnover margin5-0
even turnover margin
-1 turnover margin 0-0
-2 turnover margin 0-0
-3 turnover margin 0-0
-4 turnover margin 0-0
recording 0 takeaways0-0
recording 1 takeaway
recording 2 takeaways5-0
recording 3 takeaways 2-0
recording 4 takeaways2-0
recording 5 takeaways 0-0
recording 0 giveaways3-0
recording 1 giveaway7-0
recording 2 giveaways2-0
recording 3 giveaways0-0
recording 4 giveaways0-0
recording 5 giveaways0-0
recording 0 interceptions 1-0
recording 1 interception 3-0
recording 2 interceptions 4-0
recording 3 interceptions 4-0
recording 4 interceptions 0-0
surrendering 0 interceptions7-0
surrendering 1 interception
surrendering 2 interceptions1-0
surrendering 3 interceptions0-0
recovering 0 fumbles8-0
recovering 1 fumble4-0
recovering 2 fumbles0-0
recovering 3 fumbles0-0
losing 0 fumbles
losing 1 fumble5-0
losing 2 fumbles 0-0
losing 3 fumbles 0-0

# TAKEAWAY POINTS

Pack	ers (84	)		
Date	Opp.	Turnover	Result	Points
9/8	NÖ	Fumble	TD	7
9/18	at Car	Interception	FG	3
9/18	at Car	Fumble	FG	3
9/18	at Car	Interception	FG	3
10/2	Den	Interception	TD	7
10/2	Den	Fumble	TD	7
10/2	Den	Interception	TD	7
10/9	at Atl	Interception	FG	3
10/23	at Min	Interception	FG	3
10/23	at Min	Interception	FG	3
11/6	at SD	Interception	TD	7
11/6	at SD	Interception	TD	7
11/24	at Det	Interception	TD	7
11/24	at Det	Interception	TD	7
11/24	at Det	Interception	FG	3
12/4	at NYG	Interception	TD	7

Орро	onent (4	45)		
Date	Opp.	Turnover	Result	Points 1 1
9/18	at Car	Fumble	FG	3
9/25	at Chi	Fumble	TD	7
10/9	at Atl	Fumble	TD	7
10/23	at Min	Fumble	TD	7
11/14	vs. Min	Fumble	TD	7
11/20	vs. TB	Interception	TD	7
12/4	at NYG	Interception	TD	7

# **PLAYER PARTICIPATION**

			<u> </u>			-	_		40	4.4		45		45	4.5	4-			
NFL WEEK Plaver	1 <u>NO</u>	2 <u>at CAR</u>	3 <u>at CHI</u>	4 <u>DEN</u>	5 at ATL	6 <u>STL</u>	7 <u>at MIN</u>	9 <u>at SD</u>	10   <u>MIN</u>	11 <u>TB</u>	12 at DET	13 at NYG	14 <u>OAK</u>	15 <u>at KC</u>	16 <u>CHI</u>	17 <u>DET</u>	— Seaso <u>GP</u> GS		
Bishop, Desmond	MLB	MLB	MLB	MLB	MLB	MLB	MLB	MLB	MLB	MLB	MLB	INA	<u></u>	<u></u>	<u></u>		11 11		1
Borel, Diondre	PS	PS	PS	PS	PS	PS	PS	PS	PS	PS	PS	PS						-	-
Bulaga, Bryan	RT	RT	RT	INA	INA	RT	RT	RT	RT	RT	RT	RT					10 10	0	2
Burnett, Morgan	SS	SS	FS	FS	FS	FS	FS	FS	FS	FS	FS	FS					12 12	0	0
Bush, Jarrett	SUB -	SUB	SUB	SUB	SUB	SUB	3CB	SUB	SUB PS	SUB PS	SUB PS	SUB PS					12 1	0	0
Campbell, Chris Clifton, Chad	LT	LT	LT	LT	LT	- INA	- INA	INA	INA	INA	INA	INA					55	0	- 7
Cobb, Randall	SUB	SUB	SUB	SUB	SUB	SUB	SUB	SUB	SUB	SUB	SUB	SUB					12 0	0	0
Collins, Nick	FS	FS	INA	INA	INA	IR	IR	IR	IR	IR	IR	IR					2 2	Ő	3
Crabtree, Tom	SUB	TE	TE	SUB	TE	TE	TE	SUB	SUB	TE	SUB	SUB					12 6	0	0
Crosby, Mason	SUB	SUB	SUB	SUB	SUB	SUB	SUB	SUB	SUB	SUB	SUB	SUB					12 0	0	0
Dietrich-Smith, Evan		SUB	SUB	SUB	SUB	SUB	SUB	SUB	SUB	SUB	SUB	RG					12 1	0	0
Dominguez, Ray	PS	PS	PS	PS	PS	DNP	INA	INA	INA	INA	INA	DNP					0 0	2	4
Driver, Donald	WR	WR	WR	WR	WR	SUB	WR	WR	WR	WR	WR	WR					12 11	0	0
Fenaroli, Paul Finley, Jermichael	TE	- SUB	TE	TE	- TE	- SUB	TE	PS TE	TE	TE	TE	TE					12 10	0	0
Flynn, Matt	DNP	DNP		SUB	DNP	DNP	DNP	DNP	SUB		DNP	DNP					2 0	10	0
Francois, Robert	SUB	SUB	SUB	SUB	SUB	INA	INA	INA	INA	INA	SUB	BLB					7 1	0	5
Genus, Sampson	PS	PS	PS	PS	PS	PS	PS	PS	PS	PS	PS	PS						-	-
Goode, Brett	SUB	SUB	SUB	SUB	SUB	SUB	SUB	SUB	SUB	SUB	SUB	SUB					12 0	0	0
Grant, Ryan	RB	RB	RB	INA	RB	RB	RB	RB	RB	RB	SUB	RB					11 10	0	1
Green, Alex	SUB	INA	INA	SUB	SUB	INA	SUB	IR	IR	IR	IR	IR					4 0	0	3
Green, Howard	SUB	SUB	SUB	SUB	SUB	SUB	SUB	SUB	SUB	RDE	SUB	RDE					12 2	0	0
Gurley, Tori	PS	PS	PS	PS	PS	PS	PS	PS	PS	PS	PS	PS						-	-
Guy, Lawrence	IR	IR PS	IR PS	IR	IR PS	IR PS	IR	IR PS	IR PS	IR PS	IR	IR PS						-	-
Harrell, Graham Hawk, A.J.	PS BLB	BLB	BLB	PS BLB	BLB	BLB	PS BLB	BLB	BLB	BLB	PS BLB	INA					11 11	0	1
House, Davon	INA	INA	INA	DNP	INA	INA	SUB	INA	INA	INA	INA	INA					1 0	1	9
Jennings, Greg	WR	WR	WR	WR	WR	WR	WR	WR	WR	WR	WR	WR					12 12	Ö	Ő
Jennings, M.D.	INA	SUB	SUB	SUB	SUB	SUB	SUB	SUB	SUB	SUB	SUB	SUB					11 0	0	1
Jones, Brad	SUB	SUB	SUB	INA	SUB	SUB	SUB	SUB	SUB	SUB	SUB	SUB					11 0	0	1
Jones, James	SUB	SUB	SUB	SUB	SUB	SUB	SUB	SUB	SUB	SUB	SUB	SUB					12 0	0	0
Jones, Johnny	-	-	PS	PS	PS	PS	PS	PS	PS	PS	PS	PS						-	-
Kuhn, John	SUB LG	FB LG	SUB LG	SUB LG	SUB LG	FB LG	SUB LG	SUB LG	SUB LG	SUB LG	SUB LG	SUB LG					12 2 12 12	0 0	0 0
Lang, T.J. Lattimore, Jamari	SUB	SUB	SUB	INA	SUB	SUB	INA	INA	INA	INA	INA	INA					5 0	0	7
Lee, Pat	SUB	SUB	SUB	SUB	SUB	SUB	SUB	SUB	SUB	SUB	SUB	SUB					12 0	Ő	0
Masthay, Tim	SUB	SUB	SUB	SUB	SUB	SUB	SUB	SUB	SUB	SUB	SUB	SUB					12 0	0	0
Matthews, Clay	LOLB	LOLB	LOLB	LOLB	LOLB	LOLB	LOLB	LOLB	LOLB	LOLB	LOLB	LOLB					12 12	0	0
Neal, Mike	INA	INA	INA	INA	INA	INA	INA	INA	INA	SUB	SUB	SUB					3 0	0	9
Nelson, Jordy	3WR	SUB	SUB	3WR	SUB	WR	SUB	SUB	3WR	SUB	3WR	SUB					12 5	0	0
Newhouse, Marshall		SUB	SUB	RT	RT	LT	LT	LT	LT	LT	LT	LT					12 9	0	0
Newton, Cecil Peprah, Charlie	- SUB	- SUB	SS	SS	- SS	PS SS	PS SS	SS	SS	SS	SS	SS					12 10	-0	-0
Pickett, Ryan			LDE	LDE	LDE	LDE	LDE	LDE	LDE	LDE	LDE	LDE					12 10	0	0
Quarless, Andrew	SUB	SUB	SUB	SUB	INA	INA	SUB	TE	SUB	SUB	SUB	TE					10 2	0	2
Raji, B.J.	NT	NT	NT	NT	NT	NT	NT	NT	NT	NT	NT	NT					12 12	Ő	0
Rodgers, Aaron	QB	QB	QB	QB	QB	QB	QB	QB	QB	QB	QB	QB					12 12	0	0
Ross, Brandian	PS	PS	PS	PS	PS	PS	PS	PS	PS	PS	PS	PS						-	-
Saine, Brandon	PS	PS	PS	PS	PS	PS	PS	SUB	SUB	SUB	SUB	SUB					5 0	0	0
Sherrod, Derek	INA	INA	INA	SUB	SUB	DNP	DNP	DNP	SUB	DNP	DNP	DNP					4 0	5	3
Shields, Sam	3CB	RCB	3CB	SUB	SUB	SUB	INA	3CB	3CB	SUB	3CB	SUB					11 6	0	1
Sitton, Josh Smith, D.J.	RG SUB	RG SUB	RG SUB	RG SUB	RG SUB	RG SUB	RG SUB	RG SUB	RG SUB	RG SUB	RG SUB	INA MLB					11 11 12 1	0 0	1 0
Smithson, Shaky	IR	IR	IR	IR	IR	IR	IR	IR	IR	IR	IR	IR					12 I 	-	-
So'oto, Vic	INA	INA	INA	SUB	INA	INA	SUB	INA	SUB	SUB	INA	SUB					5 0	0	7
Starks, James	SUB	SUB	SUB	RB	SUB	SUB	SUB	SUB	SUB	SUB	RB	SUB					12 2	Ő	0
Taylor, Ryan	INA	SUB	SUB	SUB	SUB	SUB	SUB	SUB	SUB	SUB	SUB	SUB					11 0	0	1
Walden, Erik	ROLB	ROLB	ROLB	ROLB	ROLB	ROLB	ROLB	ROLB	ROLB	ROLB	ROLB	ROLB					12 12	0	0
Wells, Scott	С	С	С	С	С	С	С	С	С	С	С	С					12 12	0	0
West, Chastin	PS	PS	-	-	-	-	-	-	-	-	-	-						-	-
Williams, D.J.	SUB	SUB	SUB	SUB	SUB	SUB	SUB	SUB	SUB	INA	INA	INA					9 0	0	3
Williams, Tramon Wilson, C.J.	RCB SUB	INA SUB	RCB SUB	RCB SUB	RCB SUB	RCB SUB	RCB SUB	RCB SUB	SUB	RCB SUB	RCB SUB	RCB SUB					11 11 12 0	0 0	1 0
Woodson, Charles	LCB	LCB	LCB	LCB	LCB	LCB	LCB	LCB	LCB	LCB	LCB	LCB					12 0	0	0
Wynn, Jarius	SUB	RDE	SUB	RDE	RDE	RDE	SUB	SUB	SUB	SUB	SUB	SUB					12 12	0	0
Zombo, Frank	INA	INA	INA	INA	INA	SUB	INA	SUB	INA	INA	INA	DNP	1				2 0	1	9
STARTERS IN BO													te: 5DB -	– started a	s fifth def	ensive bad			

STARTERS IN BOLD AT POSITION; DNP — Did not play; INA — Inactive; IR — Injured reserve; PS — Practice squad; SUB — Substitute; 5DB — started as fifth defensive back; 5LB — started as fifth linebacker; 2TE — started as second tight end; 3WR — started as third wide receiver; 3CB — started as third cornerback

## **SEASON-HIGHS/W-L BREAKDOWN**

### **INDIVIDUAL**

Longest Scoring Run — 17, J.Starks, Sept. 8 vs. New Orleans Longest Non-Scoring Run — 40, J.Starks, Sept. 18 at Carolina Longest Scoring Pass — 93, J.Nelson, Oct. 16 vs. St. Louis Longest Kickoff Return — 108, R.Cobb, Sept. 8 vs. New Orleans Longest Fuckoff Return — 80, R.Cobb, Nov. 14 vs. Minnesota Longest Interception Return — 76, C.Peprah, Nov. 6 at San Diego Longest Field Goal — 58, M.Crosby, Oct. 23 at Minnesota Most Field Goals Attempted — 4, twice, most recently M.Crosby, Oct. 23 at Minnesota Most Field Goals Made — 4, twice, most recently M.Crosby, Oct. 23 at Minnesota Most Touchdowns — 3, J.Finley, Sept. 25 at Chicago

Most Rushing Attempts — 17, R.Grant, Sept. 25 at Chicago Most Rushing Yards — 92, R.Grant, Sept. 25 at Chicago Most Passing Attempts — 46, A.Rodgers, Dec. 4 at N.Y. Giants

Most Passing Yards — 408, A.Rodgers, Oct. 2 vs. Denver Most Touchdown Passes — 4, four times, most recently A.Rodgers, Dec. 4 at N.Y. Giants Most Receptions — 9, G.Jennings, Sept. 25 at Chicago Most Receiving Yards — 147, G.Jennings, Oct. 23 at Minnesota Most Total Yards from Scrimmage — 147, G.Jennings, Oct. 23 at Minnesota

Most Defensive Interceptions — 2, five times, most recently T.Williams, Nov. 20 vs. Tampa Bay Most Tackles — 20, D.Bishop, Oct. 16 vs. St. Louis Most Solo Tackles — 15, D.Bishop, Oct. 16 vs. St. Louis

Most Sacks - 2, twice, most recently C.Matthews, Nov. 14 vs. Minnesota

Most Passes Defensed — 6, C. Woodson, Oct. 23 at Minnesota

### TEAM

 Offensive Most...

 First Downs — 29, Dec. 4 at N.Y. Giants

 Rushing Attempts — 32, Oct. 16 vs. St. Louis

 Rushing Yards — 136, Nov. 6 at San Diego

 Pass Attempts — 47, Dec. 4 at N.Y.Giants

 Completions — 29, Oct. 2 vs. Denver

 TDs Thrown — 4, four times, most recently Dec. 4 at N.Y. Giants

 Int. Thrown — 2, Oct. 2 vs. Denver

 Vet Passing Yards — 396, Oct. 2 vs. Denver

 Offensive Plays — 77, Dec. 4 at N.Y. Giants

 Total Offense — 507, Oct. 2 vs. Denver

 Time of Possession — 37:29, Sept. 25 at Chicago

 Turnovers — 2, Nov. 20 vs. Tampa Bay

 Fumbles Lost—1, four times, most recently Oct. 23 at Minnesota

Longest Scoring Drives Plays — 15, Nov. 20 vs. Tampa Bay Yards — 96, Sept. 18 at Carolina Time — 8:27, Nov. 20 vs. Tampa Bay Shortest Scoring Drives Plays — 1, three times, most recently Nov. 24 at Detroit Yards — -5, Oct. 23 at Minnesota Time — 0:11, twice, most recently Nov. 24 at Detroit

### Defensive Fewest...

First Downs Allowed — 12, Sept. 25 at Chicago Rushing Att. Allowed — 12, Sept. 25 at Chicago Rushing Yards Allowed — 13, Sept. 25 at Chicago Pass Att. Allowed — 32, three times, most recently Oct. 23 at Minnesota Pass Comp. Allowed — 13, Oct. 23 at Minnesota Net Passing Yards Allowed — 156, Oct. 9 at Atlanta Total Plays Allowed — 52, Sept. 25 at Chicago Total Yards Allowed — 251, Oct. 9 at Atlanta

### Defensive Most...

Takeaways — 4, twice, most recently Oct. 2 vs. Denver Interceptions — 3, four times, most recently Nov. 24 at Detroit Fumbles Forced — 1, four times, most recently Oct. 16 vs. St. Louis Fumbles Recovered — 1, three times, most recently Oct. 2 vs. Denver Passes Defensed — 9, three times, most recently Nov. 24 at Detroit Sacks — 4, Sept. 18 at Carolina

2011	regular se	ason	2010	regular se	ason	2009 r	egular sea	ison	1992-pre	esent	
Home	Road	Overall :	Home	Road	<b>Overall</b>	: <u>Home</u>	Road	<b>Overall</b>	: <u>Home</u>	Road	<b>Overall</b>
Overall	7-0	12-0	7-1	3-5	10-6	6-2	5-3	11-5	119-38	83-78	200-116
On Grass	3-0	8-0	7-1	1-2	8-3	6-2	3-2	9-4	119-38	46-31	165-69
On Artificial Surfaces0-0	4-0	4-0	0-0	2-3	2-3	: 0-0	2-1	2-1	: 0-0	35-47	35-47
In Open-Air Stadiums	3-0	7-0	7-1	2-3	9-4	6-2	2-2	8-4	119-38	51-48	170-86
In Indoor Stadiums0-0	3-0	3-0	0-0	1-2	1-2	0-0	3-1	3-1	0-0	29-29	29-29
vs. Division Opponents1-0	3-0	4-0	3-0	1-2	4-2	2-1	2-1	4-2	54-13	37-33	92-46
vs. NFC	6-0	10-0	6-0	2-4	8-4	5-1	4-2	9-3	93-25	62-58	155-83
vs. AFC	1-0	2-0	1-1	1-1	2-2	: 1-1	1-1	2-2	26-13	19-20	45-33
When scoring first4-0	2-0	6-0	5-1	2-4	7-5	6-1	3-1	9-2	81-15	51-32	132-47
When Opponent scored first1-0	5-0	6-0	2-0	1-1	3-1	: 0-1	2-2	2-3	37-23	30-46	67-69
In overtime	0-0	0-0	0-1	0-1	0-2	· 0-0	0-0	0-0	5-3	1-5	6-8
When leading after first quarter	2-0	7-0	3-1	1-2	4-3	4-1	3-1	7-2	67-11	44-20	111-31
When leading at halftime5-0	4-0	9-0	5-0	3-3	8-3	: 6-0	5-1	11-1	92-8	64-24	156-32
When leading after third quarter	7-0	12-0	6-0	3-4	9-4	5-0	4-1	9-1	98-5	75-20	173-25
When trailing after first quarter	3-0	3-0	1-0	2-0	3-0	0-1	1-1	1-2	24-20	14-36	38-56
When trailing at halftime0-0	3-0	3-0	2-0	0-1	2-1	0-1	0-2	0-3	18-25	14-48	32-73
When trailing after third quarter	0-0	0-0	0-1	0-1	0-2	: 1-2	1-2	2-4	13-30	3-58	16-88
When tied at halftime0-0	0-0	0-0	0-1	0-1	0-2	0-1	0-0	0-1	9-5	3-6	12-11
On Thursday	1-0	2-0	0-0	0-0	0-0	0-0	1-0	1-0	2-0	4-5	6-5
On Friday0-0	0-0	0-0	0-0	0-0	0-0	: 0-0	0-0	0-0	: 0-0	1-0	1-0
On Saturday0-0	0-0	0-0	0-0	0-0	0-0	0-0	0-0	0-0	1-0	2-0	3-0
On Sunday/Early Games	1-0	3-0	3-1	2-3	5-4	: 3-1	3-1	6-2	80-23	36-40	116-63
On Sunday/Late Afternoon Games	4-0	5-0	2-0	1-0	3-0	1-1	1-1	2-2	18-8	18-17	36-25
On Sunday/Night Games	1-0	1-0	2-0	0-1	2-1	1-0	0-0	1-0	9-2	8-2	17-4
On Monday	0-0	0-0	0-0	0-1	0-1	1-0	0-1	1-1	10-5	11-14	21-19
When Packers had 100-yard rusher	0-0	0-0	0-0	0-1	0-1	1-0	2-0	3-0	33-8	25-8	58-16
When Packers had 100-yard receiver	4-0	7-0	5-1	1-2	6-3	· 4-0	2-3	6-3	54-14	32-28	86-42
When Packers had 300-yard passer	5-0	8-0	1-1	1-2	2-3	: 2-0	1-2	3-2	26-11	25-15	51-26
When Opponent had 100-yard rusher	1-0	3-0	1-0	1-1	2-1	0-1	1-0	1-1	120-16	16-23	36-39
When Opponent had 100-yard receiver	4-0	7-0	2-1	0-1	2-2	2-0	0-1	2-1	35-13	23-28	58-41
When Opponent had 300-yard passer	4-0	7-0	2-0	0-1	2-1	0-0	0-1	0-1	15-7	13-14	28-21

## **TRANSACTIONS BY DATE**

- 3/2 Waived LB A.J. Hawk, TE Donald Lee 9/3 and S Derrick Martin
- 3/3 Re-signed LB A.J. Hawk
- 3/4 **Re-signed S Charlie Pepeah**
- Signed WR Diondre Borel, S Anthony 7/28 Bratton, T Ray Dominguez, C Sampson Genus, WR Tori Gurley, FB Jon Hoese, S M.D. Jennings, LB Elijah Joseph, LB Jamari Lattimore, CB Brandian Ross, RB Brandon Saine, T Theo Sherman, WR Shaky Smithson, LB Vic So'oto and WR Kerry Taylor
- 7/29 Waived LB Nick Barnett, LB Brandon Chillar, DE Justin Harrell, LB Brady Poppinga and T Mark Tauscher released; S Michael Greco and LB Curtis Young; Signed WR Randall Cobb, TE D.J. Williams, G Caleb Schlauderaff, LB D.J. Smith, LB Ricky Elmore, TE Ryan Taylor, DE 9/4 Lawrence Guy, DE Chris Donaldson, DE Elisha Joseph
- Signed T Derek Sherrod, RB Alex 7/30 Green and CB Davon House: Re-signed K Mason Crosby, TE Spencer Havner and WR Brett 9/20 Swain 9/21
- 7/31 Re-signed FB John Kuhn
- Re-signed WR James Jones 8/1
- 8/3 Signed LB K.C. Asiodu
- Waived LB Diyral Briggs 8/15
- Waived TE Spencer Havner, T Theo 8/28 Sherman and WR Brett Swain
- Waived WR Antonio Robinson, LB 8/30 K.C. Asiodu and G Adrian Battles

Waived WR Diondre Borel, S 10/31 Anthony Bratton, T Chris Campbell, T/G Ray Dominguez, NT Chris Donaldson, LB Ricky Elmore, C Sampson Genus, CB Josh Gordy, WR Tori Gurley, QB Graham 11/8 Harrell, FB Jon Hoese, LB Cardia Jackson, DE Eli Joseph, LB Elijah Joseph and S Anthony Levine, C/G Nick McDonald, RB Dimitri Nance waived, CB Brandian Ross, NT Jay Ross, RB Brandon Saine, WR Kerry Taylor, S/CB Brandon Underwood and WR Chastin West; Traded FB Quinn Johnson to Tennessee Titans for undisclosed draft choice: Traded G Caleb Schlauderaff to New York Jets for undisclosed draft choice; Placed DE Lawrence Guy and WR Shaky Smithson on injured reserve Signed WR Diondre Borel, T/G Ray Dominguez, C Sampson Genus, WR Tori Gurley, QB Graham Harrell, CB Brandian Ross, RB Brandon Saine and WR Chastin West to practice squad

- WR Chastin West signed by Jacksonville Jaquars
- Signed DL Johnny Jones to practice squad
- Signed G/T Ray Dominguez to active 10/12 roster; Placed S Nick Collins on injured reserve

10/13

Genus, Sampson – C

Signed C/G Cecil Newton to practice squad

Signed RB Brandon Saine to active roster; Placed RB Alex Green on injured reserve; Signed S Anthony Levine and C/G Paul Fenaroli to practice squad; Waived C/G Cecil Newton from practice squad Signed T Chris Campbell to practice squad; Waived C/G Paul Fenaroli from practice squad

# **TRANSACTIONS BY PLAYER**

Asiodu, K.C. – LB 8/3/11 Signed 8/28/11 Waived Barnett, Nick - LB 7/29/11 Waived Battles, Adrian – G 8/28/11 Waived Borel, Diondre - WR 7/28/11 Signed 9/3/11 Waived 9/4/11 Signed to practice squad Bratton, Anthony - S 9/3/11 Waived Briggs, Diyral - LB 8/15/11 Waived Campbell, Chris - T 9/3/11 Waived 11/8/11 Signed to practice squad Chillar, Brandon - LB 7/29/11 Waived Cobb, Randall - WR 7/29/11 Signed Collins, Nick - S 10/12/11 Placed on injured reserve (neck) Crosby, Mason – K 7/30/11 Re-signed Dominguez, Ray - T 7/28/11 Signed 9/3/11 Waived 9/4/11 Signed to practice squad 10/12/11 Signed to active roster Donaldson, Chris – DE 7/29/11 Signed 9/3/11 Waived Elmore, Ricky – LB 7/29/11 Signed 9/3/11 Waived Fenaroli, Paul – C/G Signed to practice squad 10/31/11 11/8/11 Released from practice squad

7/28/11 Signed 9/3/11 Waived 9/4/11 Signed to practice squad Gordy, Josh – CB Waived 9/3/11 Greco, Michael – S 7/29/11 Waived Green, Alex – RB 7/30/11 Signed Placed on injured reserve (knee) 10/31/11 Gurley, Tori – WR 7/28 /11 Signed 9/3/11 Waived 9/4/11 Signed to practice squad Guy, Lawrence - DE 7/29/11 Signed 9/3/11 Placed on injured reserve (concussion) Harrell, Graham - QB 9/3/11 Waived 9/4/11 Signed to practice squad Harrell, Justin – DE 7/29/11 Waived Havner, Spencer – TE 7/30/11 Re-signed 8/28/11 Waived Hawk, A.J. – LB 3/2/11 Waived 3/3/11 Re-signed Hoese, Jon - FB 7/28/11 Sianed 9/3/11 Waived House, Davon – CB 7/30/11 Signed Jackson, Cardia – LB 9/3/11 Waived Jennings, M.D. – S 7/28/11 Signed Johnson, Quinn – FB 9/3/11 Traded to Tennessee Titans Jones, James – WR 8/1/11 Re-signed

Jones, Johnny – DL 9/21/11 Signed to practice squad Joseph, Elijah – LB 7/28/11 Signed 9/3/11 Waived Joseph, Eli – DE 7/29/11 Signed 9/3/11 Waived Kuhn, John – FB 7/31/11 Re-signed Lattimore, Jamari - LB 7/28/11 Signed Lee, Donald – TE 3/2/11 Waived Levine, Anthony – S 9/3/11 Waived 10/31/11 Signed to practice squad Martin, Derrick - S 3/2/11 Waived McDonald, Nick – C/G 9/3/11 Waived Nance, Dimitri - RB 9/3/11 Waived Newton, Cecil - C/G Signed to practice squad 10/13/11 10/31/11 Released from practice squad Peprah, Charlie - S 3/4/11 Re-signed Poppinga, Brady – LB 7/29/11 Waived Robinson, Antonio - WR 8/28/11 Waived Ross, Brandian – CB 7/28/11 Signed 9/3/11 Waived 9/4/11 Signed to practice squad Ross, Jay - NT Waived 9/3/11 Saine, Brandon – RB 7/28/11 Signed 9/3/11 Waived 9/4/11 Signed to practice squad 10/31/11 Signed to active roster

Schlauderaff, Caleb - G 7/29/11 Signed 9/3/11 Traded to New York Jets Sherman, Theo - T 7/28/11 Signed 8/28/11 Waived Sherrod, Derek - T 7/30/11 Signed Smith, D.J. - LB 7/29/11 Signed Smithson, Shaky - WR 7/28/11 Signed 9/3/11 Placed on injured reserve (shoulder) So'oto, Vic - LB 7/28/11 Signed Swain, Brett - WR 7/30/11 Re-signed 8/28/11 Waived Tauscher, Mark – T 7/29/11 Waived Taylor, Kerry – WR 7/28/11 Signed 9/3/11 Waived Taylor, Ryan – TE 7/29/11 Signed Underwood, Brandon - S/CB 9/3/11 Waived West, Chastin - WR 9/3/11 Waived 9/4/11 Signed to practice squad 9/20/11 Signed by Jacksonville Jaguars Williams, D.J. – TE 7/29/11 Signed Young, Curtis – LB 7/29/11 Waived

# THE LAST TIME

### Regular-Season Games Only

### RUSHING

BY PACKERS — Ahman Green, Dec. 28, 2003, vs. Denver (218 yards) BY PACKERS — Ahman Green, Dec. 28, 2003, vs. Denver (218 yards) BY OPPONENT — Shaun Alexander, Nov. 27, 2006, at Seattle (201 yards)

<u>100 Yards Rushing, Individual</u> BY PACKERS — Brandon Jackson, Oct. 10, 2010, at Washington (115 yards) BY OPPONENT — LeGarrette Blount, Nov. 20, 2011, vs. Tampa Bay (107 yards)

100 Yards Rushing, Individual, One Half
 BY PACKERS — Ryan Grant, Oct. 25, 2009, at Cleveland (100 yards in second half)
 BY OPPONENT — Adrian Peterson, Oct. 23, 2011, at Minnesota (106 yards in

second half)

<u>100 Yards Rushing and Receiving, Individual</u> BY PACKERS — Never BY <u>OPPONENT</u> — Darrin Nelson, Nov. 13, 1983, at Minnesota (119 yards rushing, 137 receiving)

- Two 100-Yard Rushers BY PACKERS Ryan Grant (106 yards) and DeShawn Wynn (106), Dec. 28, 2008, vs. Detroit
- BY OPPONENT Tony Dorsett (149 yards) and Robert Newhouse (101), Nov. 12, 1978, vs. Dallas at Milw.

- Two 100-Yard Rushers and Two 100-Yard Receivers BY PACKERS Ryan Grant (106 yards) and DeShawn Wynn (106), Dec. 28, 2008, vs. Detroit, Donald Driver (111 yards) and Greg Jennings (101 yards), Dec. 28, 2008, vs. Detroit* BY OPPONENT — Never

## *First time in NFL history

Four Touchdowns Rushing, Individual BY PACKERS — Dorsey Levens, Jan. 2, 2000, vs. Arizona (8, 1, 5, 1 yards) BY OPPONENT — DeAngelo Williams, Nov. 30, 2008, vs. Carolina (1, 1, 1, 1 yards)

Three Touchdowns Rushing, Individual BY PACKERS — Ahman Green, Oct. 20, 2002, vs. Washington (24, 2, 8 yards) BY OPPONENT — DeAngelo Williams, Nov. 30, 2008, vs. Carolina (1, 1, 1, 1 vards)

### Two Touchdowns Rushing, Individual

BY PACKERS — Aaron Rodgers, Oct. 2, 2011, vs. Denver (11, 8 yards) BY OPPONENT — DeAngelo Williams, Nov. 30, 2008, vs. Carolina (1, 1, 1, 1 yards)

### PASSING

### 400 Yards Passing, Individual

BY PACKERS — Aaron Rodgers, Oct. 2, 2011, vs. Denver (408 yards) BY OPPONENT — Cam Newton, Sept. 18, 2011, at Carolina (432 yards)

300 Yards Passing, Individual BY PACKERS — Aaron Rodgers, Dec. 4, 2011, at N.Y. Giants (369 yards) BY OPPONENT — Eli Manning, Dec. 4, 2011, at N.Y. Giants (347 yards)

Five Touchdown Passes, Individual BY PACKERS — Brett Favre, Sept. 27, 1998, at Carolina (25, 21, 20, 4, 33 yards) BY OPPONENT — Donovan McNabb, Dec. 5, 2004, at Philadelphia (41, 9, 41, 6, 12 yards)

Four Touchdown Passes, Individual BY PACKERS — Aaron Rodgers, Dec. 4, 2011, at N.Y. Giants (12, 13, 20, 7 yards) BY OPPONENT — Philip Rivers, Nov. 6, 2011, at San Diego (23, 11, 5, 29 yards)

Three Touchdown Passes, Individual BY PACKERS — Aaron Rodgers, Dec. 4, 2011, at N.Y. Giants (12, 13, 20, 7 yards) BY OPPONENT — Eli Manning, Dec. 4, 2011, at N.Y. Giants (67, 4, 2 yards)

### Six Interceptions Thrown, Individual

BY PACKERS — Tom O'Malley, Sept. 17, 1950, vs. Detroit BY OPPONENT — Don Horn, Sept. 26, 1971, vs. Denver at Milw.

Five Interceptions Thrown, Individual BY PACKERS — Brett Favre, Oct. 30, 2005, at Cincinnati BY OPPONENT — Rich Gannon, Oct. 28, 1990, vs. Minnesota at Milw.

Four Interceptions Thrown, Individual BY PACKERS — Brett Favre, Dec. 25, 2005, vs. Chicago BY OPPONENT — Eli Manning, Dec. 26, 2010, vs. N.Y. Giants

## RECEIVING

10 or More Receptions, Individual BY PACKERS — Donald Driver, Nov. 22, 2007, at Detroit (10 receptions) BY OPPONENT — Tony Gonzalez, Nov. 4, 2007, at Kansas City (10 receptions)

200 Yards Receiving, Individual BY PACKERS — Javon Walker, Sept. 26, 2004, at Indianapolis (200 yards) BY OPPONENT — Jim Phillips, Nov. 16, 1958, vs. L.A. Rams (208 yards)

100 Yards Receiving, Individual BY PACKERS — Jordy Nelson, Nov. 20, 2011, vs. Tampa Bay (123 yards) BY OPPONENT — Victor Cruz, Dec. 4, 2011, at N.Y. Giants (119 yards)

100 Yards Receiving, One Half, Individual BY PACKERS — James Jones, Oct. 9, 2011, at Atlanta (132 yards in second half)

BY OPPONENT — Vincent Jackson, Nov. 6, 2011, at San Diego (107 yards in first half)

### Two 100-Yard Receivers

- BY PACKERS Greg Jennings (142 yards) and Jordy Nelson (124 yards), Dec. 26, 2010, vs. N.Y. Giants
- BY OPPONENT Steve Smith and Jonathan Stewart, Sept. 18, 2011, at Carolina (156 and 100 yards)

Four Touchdown Receptions, Individual BY PACKERS — Sterling Sharpe, Nov. 24, 1994, at Dallas (1, 36, 30, 5 yards) BY OPPONENT — Never

Three Touchdown Receptions, Individual BY PACKERS — Jermichael Finley, Sept. 25, 2011, at Chicago (6, 7, 10 yards) BY OPPONENT — Vincent Jackson, Nov. 6, 2011, at San Diego (23, 5, 29 yards)

Two Touchdown Receptions, Individual BY PACKERS — Donald Driver, Dec. 4, 2011, at N.Y. Giants (13, 7 yards) BY OPPONENT — Hakeem Nicks, Dec. 4, 2011, at N.Y. Giants (4, 2 yards)

## **INTERCEPTIONS**

Four Interceptions, Individual BY PACKERS — Willie Buchanon, Sept. 24, 1978, at San Diego BY OPPONENT — Never

### Three Interceptions, Individual

BY PACKERS — Tom Flynn, Oct. 28, 1984, vs. Detroit BY OPPONENT — Vencie Glenn, Dec. 27, 1992, at Minnesota

Two Interceptions, Individual BY PACKERS — Tramon Williams, Nov. 20, 2011, vs. Tampa Bay BY OPPONENT — Jason David, Nov. 24, 2008, at New Orleans

Interception Returned for Touchdown BY PACKERS — Clay Matthews, Dec. 4, 2011, at N.Y. Giants (38 yards) BY OPPONENT — Kyle Arrington, Dec. 19, 2010, at New England (36 yards)

### TOUCHDOWNS

Five Touchdowns, Individual BY PACKERS — Paul Hornung, Dec. 12, 1965, at Baltimore (2-, 9-, 3-yard runs; 50-, 65-yard receptions)

## BY OPPONENT — Never

### Four Touchdowns, Individual

BY PACKERS — Dorsey Levens, Jan. 2, 2000, vs. Arizona (8-, 1-, 5-, 1-yard runs)

BY OPPÓNENT — DeAngelo Williams, Nov. 30, 2008, vs. Carolina (1-, 1-, 1-, 1-yard runs)

Three Touchdowns, Individual BY PACKERS —Jermichael Finley, Sept. 25, 2011, at Chicago (6-, 7-, 10-yard receptions)

BY OPPONENT — Vincent Jackson, Nov. 6, 2011, at San Diego (23-, 5-, 29-yard receptions)

### **FIELD GOALS/PATs**

Five Field Goals Made, Individual BY PACKERS — Ryan Longwell, Sept. 24, 2000, at Arizona (38, 47, 48, 37, 22 yards)

BY OPPONENT — Jason Hanson, Nov. 27, 2003, at Detroit (42, 28, 49, 46, 32 yards)

Four Field Goals Made, Individual BY PACKERS — Mason Crosby, Oct. 23, 2011, at Minnesota (39, 45, 24, 58 vards)

BY OPPONENT — Jason Hanson, Oct. 3, 2010, vs. Detroit (39, 52, 49, 24 yards)

# THE LAST TIME

50-Yard Field Goal BY PACKERS — Mason Crosby, Oct. 23, 2011, at Minnesota (58 yards) BY OPPONENT — Nick Novak, Nov. 6, 2011, at San Diego (52 yards)

### **Blocked Field-Goal Attempt**

BY PACKERS — Johnny Jolly, Sept. 27, 2009, at St. Louis (48-yard Josh Brown attempt)

BY OPPONENT — Jay Ratliff, Nov. 7, 2010, vs. Dallas (54-vard Mason Crosby attempt)

### **Two-Point Conversion**

- BY PACKERS Brandon Jackson, Dec. 20, 2009, at Pittsburgh (pass from Aaron Rodaers)
- BY OPPONENT -D.J. Ware, Dec. 4, 2011, at N.Y. Giants

- Point After Touchdown Missed BY PACKERS Mason Crosby, Sept. 27, 2009, at St. Louis BY OPPONENT John Kasay, Oct. 3, 2005, at Carolina (blocked, second attempt)

### Blocked Point After Touchdown

- BY PACKERS Cullen Jenkins, Oct. 3, 2005, at Carolina (John Kasay, second attempt)
- BY OPPONENT Devin Bush, Dec. 23, 2001, vs. Cleveland (Ryan Longwell, first attempt)

### PUNTING

70-Yard Punt BY PACKERS — Jon Ryan, Dec. 30, 2007, vs. Detroit (72 yards) BY OPPONENT — Brian Moorman, Dec. 22, 2002, vs. Buffalo (84 yards)

60-Yard Punt BY PACKERS — Tim Masthay, Nov. 20, 2011, vs. Tampa Bay (63 yards) BY OPPONENT — Andy Lee, Dec. 5, 2010, vs. San Francisco (61 yards)

### **Blocked Punt**

- BY PACKERS Marcus Wilkins, Sept. 29, 2003, at Chicago (Brad Maynard, punter)
- BY OPPONENT Geno Hayes, Nov. 8, 2009, at Tampa Bay (Jeremy Kapinos, punter)

<u>10 Punts, Individual</u> BY PACKERS — Jon Ryan, Nov. 19, 2006, vs. New England (10 punts; 459 yards) BY OPPONENT — Chris Kluwe, Dec. 21, 2006, vs. Minnesota (10 punts; 434 yards)

<u>No Punts</u> BY PACKERS — Dec. 17, 1989, at Chicago BY OPPONENT — Nov. 22, 1981, at Tampa Bay

### **OTHER SPECIAL TEAMS**

<u>Kickoff Returned for Touchdown</u> BY PACKERS — Randall Cobb, Sept. 8, 2011, vs. New Orleans (108 yards) BY OPPONENT — Jerry Azumah, Dec. 7, 2003, vs. Chicago (88 yards)

Punt Returned for Touchdown BY PACKERS — Randall Cobb, Nov. 14, 2011, vs. Minnesota (80 yards) BY OPPONENT — Darren Sproles, Sept. 8, 2011, vs. New Orleans (72 yards)

Blocked (Opponent) Field Goal Returned for Touchdown BY PACKERS — Willie Buchanon, Dec. 17, 1972, at New Orleans (57 yards) BY OPPONENT — Shawn Springs, Nov. 1, 1999, vs. Seattle (61 yards)

### **Blocked Punt Returned for Touchdown**

- BY PACKERS Tiger Greene, Dec. 2, 1990, at Minnesota (36 yards; Harry Newsome, punter)
- BY OPPONENT Ronde Barber, Nov. 8, 2009, at Tampa Bay (31 yards; Jeremy Kapinos, punter)

<u>Recovered Own Onside Kick Attempt</u> BY PACKERS — Jordy Nelson, Oct. 2, 2011, vs. Denver (Mason Crosby, kicker) BY OPPONENT — Darrell Stuckey, Nov. 6, 2011, at San Diego (Nick Novak, kicker)

### **OTHER DEFENSE**

Shutout Posted BY PACKERS — Oct. 31, 2010, at N.Y. Jets (9-0) BY OPPONENT — Nov. 19, 2006, vs. New England (35-0)

**Fumble Returned for Touchdown** BY PACKERS — Clay Matthews, Oct. 5, 2009, at Minnesota (42 yards) BY OPPONENT — Jermaine Phillips, Sept. 28, 2008, at Tampa Bay (38 yards)

<u>Safety Scored</u> BY PACKERS — Team, Jan. 3, 2010, at Arizona (Reggie Wells penalized for holding in the end zone)

BY OPPONENT — Louis Delmas, Nov. 26, 2009, at Detroit (Ryan Grant tackled)

Five Sacks, Individual BY PACKERS — Vonnie Holliday, Dec. 22, 2002, vs. Buffalo BY OPPONENT — Antwan Odom, Sept. 20, 2009, vs. Cincinnati

Four Sacks, Individual BY PACKERS — Kabeer Gbaja-Biamila, Jan. 2, 2005, at Chicago BY OPPONENT — Jared Allen, Oct. 5, 2009, at Minnesota

Three Sacks, Individual BY PACKERS — Erik Walden, Jan. 2, 2011, vs. Chicago BY OPPONENT — Cameron Wake, Oct. 17, 2010, vs. Miami

### MISCELLANEOUS

No Penalties BY PACKERS — Nov. 25, 1990, vs. Tampa Bay, at Milwaukee (County Stadium) BY OPPONENT — Dec. 14, 1997, at Carolina

### Game Without Touchdown

BY PACKERS — Dec. 12, 2010, at Detroit BY OPPONENT — Oct. 16, 2011, vs. St. Louis

50 Points, Game BY PACKERS — 52, Oct. 9, 2005, vs. New Orleans BY OPPONENT — 51, Nov. 24, 2008, at New Orleans

40 Points, Game BY PACKERS — 45, Nov. 14, 2011, vs. Minnesota BY OPPONENT — 51, Nov. 24, 2008, at New Orleans

500 Yards Total Offense BY PACKERS — 507, Oct. 2, 2011, vs. Denver BY OPPONENT — 537, Dec. 20, 2009, at Pittsburgh

### Tie Game

Green Bay 17, Denver 17, Sept. 20, 1987, at Milwaukee

<b>~</b>	Ĺ	=	- 0 7	IN RT 0 132.1 0 132.1	F	-0000m	<b>e</b> °	0 LG	0 52 0 52	0000	<b>1</b> 0 0 0 0 0 0 0			Home	Packers 0-0 14.5 1-5 2-135 2-135	0-0 6-48 0-0 6	9 - 0 - 7 - 0 - 7 - 7	2-2-100% 2-2-100% 2-2-100% 2-2-100% 2-2-20%	32:54
GAME		. 4 17 17 17 17 17		<b>LG</b> 36 36	<b>6</b> 223 233 238 20 20 20 20 20 20 20 20 20 20 20 20 20		0 0 0	TB IN20	۲ 	2000	<b>FC LG</b> 0 1081 0 0	0 10 Opp Rec Yd	0-0-		.0-0 .0-0 .92 3-92 3-83	0-0 	0.000		90:7Z.
∋ 5 mph		<b>1</b>	03 - 1 0 33 33 3	<b>SK/VD TD</b> 2/16 3 2/16 3	<b>YDS</b> 89 12.7 77 12.8 41 10.3 53 17.7 55 17.7 55		YDS AVC	-	14.5 14.5 <b>VG</b>	0.0 5.0	<b>AVG</b> F 67.5 0.0	67.5 TD FF	- 0 - 0		CGs - PATs had blocked vet Punting Average TOTAL RETURN YARDS (not inc. kickoffs) No. and Yards kickoff Returns No. and Yards kickoff Returns			22 22	
Variable	Green Bay Packers	-	2 4 27 10	<b>YDS</b> 312 312	<b>δ</b> ⊬∞4ωσ		<b>NO YE</b> 0		ő	000	<b>YDS</b> 135 0	135 Rec Yd	0000	-	d S (not inc rns	on Returns d Yards . Lost	ttempts	empts IC V	
ηt, Wind:	5.A	C		<b>ATT CMP</b> 35 27 35 27				NO YDS	⁴ ⁴ <b>0</b>	-00-	<b>IS NO</b> 2 2 4	Owi Los			d blockee verage iN YARDS Punt Retu Kickoff Re	Interception Imber and Inber and S	S Made-A	Made-Att FICIENCY EFFICIEN	RESSION
i7 percei	UN	t s	jers	<b>ING</b> Jers	PASS RECEIVING G.Jennings J.Nelson J.Driver J.Einley R.Cinley	tree	INTERCEPTIONS Total	ING	T.Masthay Total PUNT RETURNS	(pe ( s	KICK RETURNS 3.Cobb t'back)	S	ams Ids		FGs - PATs had blocked Net Punting Average TOTAL RETURN YARDS (no No. and Yards Punt Returns. No. and Yards Kickoff Returns.	No. and Yards Interception Returns PENALTIES Number and Yards FUMBLES Number and Lost Ducking	Passing Passin	FIELD GOALS Made-Attempts RED-ZONE EFFICIENCY GOAL-TO-GO EFFICIENCY SAFETIES FINAL SCORE FINAL SCORE	
ımidity: 6	UNHSII	J.Starks R.Grant	J.Kunn A.Rodç Total	PASSING A.Rodgers Total	PASS REG G.Jennings J.Nelson D.Driver J.Finley R.Cohb	J.Kuhn J.Kuhn R.Grant T.Crabtree J.Jones Total	- INTEF Total	- PUNTING	T.Masthay Total	K.Cobb (downed) (t'back) Returns	. KICK   R.Cobb (ťback)	Returns FUMBLES	N.Collins T.Williams S.Shields		FGs - Net P No No No		EX Bel as	FIELD GO RED-ZONE GOAL-TO- SAFETIES FINAL SCO	
38° F, Hı	F	000		N RT 0 112.5 0 112.5	<b>D</b> 0+0++		<b>D</b> 0	_	0 0 23 0 0 23	-00-		TD B0		Home	Packers 24 10 14 14 3-12-67%	0-0-0% 399 64 6.2	27 3.8 2-3	2-16 312 35-27-0 8.0 7-6-4 4-47 5	0 0
ather: 6		-	21 3	<b>ا</b> 36 کا	2333389 33133389 33133389 3314 3314 3314 3314 3314 3314 3314 331		C C	TB IN20	י <b>וב</b> 	0 0 0 0 0 0 0 0 0 0 0 0 0 0 0 0 0 0 0 0	<b>FC</b> 0 57 0 57	т р д о с		⁻   '	Saints Pa 27 5 20 20 9-14-64% 8-1		3.9 3.9 3.9		2-49.U 0
3:09. <b>W</b> €	Saints S AVG	340 3.1 6.2 8.1	3 3.0 3 3.0 81 3.9	<b>SK/YD TD</b> 3/23 3 3/23 3	<b>DS</b> 75 75 10.7 10.7 81 13.5 70 14.0 70 14.0		<b>S AVG</b> 0 0.0	NE	ິິງ	46.0 0.0 0.0 46.0	<b>AVG</b> 38.0 7.0	27.7 <b>TD FF</b>		5	0- 	0	s		
Time: 3	New Orleans Saints	5 the second sec		<b>YDS</b> 419 419	VD 75 6 81 75 75 75 75 75 75 75 75 75 75		ON VD			92 0 0 6	YDS 76 7	Dwn Bec Yd			ACY.	IENCY Je play	I play er and yard	it att. to pas EZ-Touch	erage
. 70,555.	New	C		<b>ATT CMP</b> 49 32 49 32				×	NO NO	N F O N	S NO	Fum Lost	0	7	DOWNS	ARDS ARDS e Plays per offensiver	Plays per rushing oss-numbe	- yards los assing MP-INT Jass play mber-In E	er and Av
ndance	5NI	am nas	S		PASS RECEIVING .).Sproles .).Henderson A.Colston 3.Meachem I.Graham	nas	INTERCEPTIONS Total	DNL	F.Morstead Fotal PUNT RETURNS	ed) () IS	KICK RETURN D.Sproles J.Collins	pack) eturns UMBLES	M.Colston D.Henderson Total		TOTAL FIRST DOWNS By Rushing By Passing By Penatty THIRD-DOWN EFFICIENCY	FOURTH-DOWN EFFICIENCY TOTAL NET YARDS Total Offensive Plays Average gain per offensive play NET YADDS DISCHING	Total Rushing Plays Average gain per rushing play Tackles for a loss-number and yards	Times thrown - yards lost att. to pass Gross yards passing PASS ATT-COMP-INT Ang gain per pass play KICKOFFS Number-In EZ-Touchbacks	Had Blocked
1. Atte	BUISHING	M.Ingram P.Thomas	D.Bree D.Bree Total	<b>PASSING</b> D.Brees Total	PASS D.Sprolo D.Hende M.Colst R.Meacl B.Meacl	P.Thon Total	<b>INTEF</b> Total	PUNT	T.Morstead Total PUNT RE	U.Sproles (downed) (t'back) Returns	<b>KICK RE</b> D.Sproles J.Collins	(T back) Returns FUMBL	D.Henders		TOT By	TOT 10	Ta Ta	<b>PAS</b> RICK	2 E
÷																			
pt. 8, 201 [.]	ackers. The	play of the kie running	in the third	. Hawk was	in the third lance, then	f return for is own, and	g game had nd a tough	orton (82);	e kett	tthews wk hop Iden	liams rnett llins elds	t6 Dietrich- 8 C.Wilson.		<b>Total</b> 34 42	H	432289-		<b>0</b> 0 0 0 0 0 0 0 0 0 0 0 0 0 0 0 0 0 0	
sday, Sept. 8, 201 [.]	reen Bay Packers. The	on the final play of the A Saints rookia running	for a score in the third	. Hawk	3. - end zone in the third keep his balance, then	first kickoff return for return of his own, and	leit like a big game had Jht lights and a tough	e: Buddy Horton (82); ick Creed	cers Defense 79 R.Pickett 90 B.Raji	52 C.Matthews 50 A.Hawk 55 D.Bishop 93 E.Walden 21 C.Woodson		Wi		$\begin{array}{c c} \mathbf{OT} & \mathbf{Total} \\ 0 & 34 \\ 0 & 42 \end{array}$		42 27 27 27 27 27 27 27 27 27 27 27 27 27	34 FF FB Int		
ld, Thursday, Sept. 8, 2011. Attendance: 70,555. Time: 3:09. Weather: 68° F, Humidity: 67 percent, Wind: Variable 5 mph GAM	s and the Green Bay Packers. The	line stand on the final play of the	108 yards for a score in the third	the end zone. to 8 with 2:15 left. left. Green Bay's A.J. Hawk	ver. with 9,656. the Packers' end zone in the third d down to keep his balance, then	he Packers' first kickoff return for ong kickoff return of his own, and	it certainly felf like a big game had for the bright lights and a tough	Field Judge: Buddy Horton (82); Official: Dick Creed	ay Packers Defe LDE 79 R NT 90 B		38 37 37	, CB/S 24 J.Bush, S 26 1 B.Goode, C/G 62 E.Dietric NT 95 H.Green, DE 98 C.Wi				27 27 27 27 27 27 27 27 27	Sek OBH FF FR Int	-0         -0         0         0           0-0         0         0         0         0           0-0         0         0         0         0           0-0         0         0         0         0           0-0         0         0         0         0           0-2.5         0         0         0         0           3-23         9         2         1         0-0	
eau Field, Thursday, Sept. 8, 201			ckoff back 108 yards for a score in the third	the end zone. to 8 with 2:15 left. left. Green Bay's A.J. Hawk	r > 0.0	also was the Packers' first kickoff return for ed with a long kickoff return of his own, and	ursday night certainly teit like a big game had towl." vere ready for the bright lights and a tough		ireen Bay Packers Defe Is LDE 79 R NT 90 B	LOLB 52 C BLB 55 A MLB 55 D ROLB 93 E LCB 21 C	RCB SS FS 36 37 37 37 37	, CB/S 24 J.Bush, S 26 1 B.Goode, C/G 62 E.Dietric NT 95 H.Green, DE 98 C.Wi		<b>H</b> 000			TELTT Sek OBH FF FB Int	4         -10         0         0         0           1         4         0         0         0         0         0           1         4         0         0         0         1         0         0           2         0         0         0         0         0         0         0         0           1         1.0.5-5         0         0         0         0         0         0         0         0         0         0         0         0         0         0         0         0         0         0         0         0         0         0         0         0         0         0         0         0         0         0         0         0         0         0         0         0         0         0         0         0         0         0         0         0         0         0         0         0         0         0         0         0         0         0         0         0         0         0         0         0         0         0         0         0         0         0         0         0         0         0         0         0	
🖡 Lambeau Field, Thursday, Sept. 8, 201			or a kickoff back 108 yards for a score in the third	the end zone. to 8 with 2:15 left. left. Green Bay's A.J. Hawk	r > 0.0	ber 2007. It also was the Packers' first kickoff return for bles answered with a long kickoff return of his own, and	concert. Hurusary inght certainly felt like a big game had inii Super Bowl." that they were ready for the bright lights and a tough		Green Bay Packers Offense Defe G.Jennings LDE 79 R C.Clifton NT 90 B	Lang LOLB 52 C Wells BLB 50 A Sitton MLB 55 D Bulaga ROLB 93 E Finlev LCB 21 C	D.Driver RCB 38 J.Nelson SS 42 A.Rodgers FS 36 R.Grant 3CB 37	, CB/S 24 J.Bush, S 26 1 B.Goode, C/G 62 E.Dietric NT 95 H.Green, DE 98 C.Wi	리	4 7 0 0 0	Visitor	211 2001 217 277	34 <u>al)</u> <u>A TFLTT Sck OBH FF FR mt</u>	4         -10         0         0         0           1         4         0         0         0         0         0           1         4         0         0         0         1         0         0           2         0         0         0         0         0         0         0         0           1         1.0.5-5         0         0         0         0         0         0         0         0         0         0         0         0         0         0         0         0         0         0         0         0         0         0         0         0         0         0         0         0         0         0         0         0         0         0         0         0         0         0         0         0         0         0         0         0         0         0         0         0         0         0         0         0         0         0         0         0         0         0         0         0         0         0         0         0         0         0         0         0         0         0         0         0	
NS 34 Lambeau Field, Thursday, Sept. 8, 201			show. Show. Rodgers and ran a kickoff back 108 yards for a score in the third	the end zone. to 8 with 2:15 left. left. Green Bay's A.J. Hawk	r > 0.0	in September 2007. It also was the Packers' first kickoff return for Darren Sproles answered with a long kickoff return of his own, and	a pregame concert, inursay inght certainly teit like a big game had cd it to a "mini Super Bowl." ince again that they were ready for the bright lights and a tough		Green Bay Packers Offense Def 85 G.Jennings LDE 79 R 76 C.Clifton NT 90 B	T.Lang LOLB 52 C S.Wells BLB 50 A J.Sitton MLB 55 D B.Bulaga ROLB 93 E J.Finley LCB 21 C	80 D.Driver RCB 38 87 J.Nelson SS 42 12 A.Rodgers FS 36 25 R.Grant 3CB 37	, CB/S 24 J.Bush, S 26 1 B.Goode, C/G 62 E.Dietric NT 95 H.Green, DE 98 C.Wi	) & missed)	<b>3</b> 10 7 7 0	Visitor	211 2001 217 277	34 <u>al)</u> <u>A TFLTT Sck OBH FF FR mt</u>	3         1         4         10         1         0         0         0         0         0         0         0         0         0         0         0         0         0         0         0         0         0         0         0         0         0         0         0         0         0         0         0         0         0         0         0         0         0         0         0         0         0         0         0         0         0         0         0         0         0         0         0         0         0         0         0         0         0         0         0         0         0         0         0         0         0         0         0         0         0         0         0         0         0         0         0         0         0         0         0         0         0         0         0         0         0         0         0         0         0         0         0         0         0         0         0         0         0         0         0         0         0         0         0         0         0         0	
IRLEANS 34 Lambeau Field, Thursday, Sept. 8, 201			b stole the show. Job stole the show. down from Rodgers and ran a kickoff back 108 yards for a score in the third	the end zone. to 8 with 2:15 left. left. Green Bay's A.J. Hawk	r > 0.0	Ellis Hobbs in September 2007. It also was the Packers' first kickoff return for tash t over. Darren Sproles answered with a long kickoff return of his own, and	ong lot for a pregame concert, inursay night certainly reit like a big game had gs compared it to a "mini Super Bowl." , proving once again that they were ready for the bright lights and a tough		Green Bay Packers Offense Def 85 G.Jennings LDE 79 R 76 C.Clifton NT 90 B	70 T.Lang LOLB 52 C 63 S.Wells BLB 50 A 71 J.Sitton MLB 55 D 75 B.Bulaga ROLB 93 E 88 J.Finley LCB 21 C	80 D.Driver RCB 38 87 J.Nelson SS 42 12 A.Rodgers FS 36 25 R.Grant 3CB 37	, CB/S 24 J.Bush, S 26 1 B.Goode, C/G 62 E.Dietric NT 95 H.Green, DE 98 C.Wi	.(made ( ) & missed)	<b>2</b> 10 7 7 <b>3</b> <b>4</b> 0 0 0 0	Visitor	211 2001 217 277	34 <u>al)</u> <u>A TFLTT Sck OBH FF FR mt</u>	D. Mayini         H         H         H         H         H         H         H         H         H         H         H         H         H         H         H         H         H         H         H         H         H         H         H         H         H         H         H         H         H         H         H         H         H         H         H         H         H         H         H         H         H         H         H         H         H         H         H         H         H         H         H         H         H         H         H         H         H         H         H         H         H         H         H         H         H         H         H         H         H         H         H         H         H         H         H         H         H         H         H         H         H         H         H         H         H         H         H         H         H         H         H         H         H         H         H         H         H         H         H         H         H         H         H         H         H         H	
EW ORLEANS 34 Lambeau Field, Thursday, Sept. 8, 201			rect more than the show. Randal Cobb stole the show. jht a touchdown from Rodgers and ran a kickoff back 108 yards for a score in the third	the end zone. to 8 with 2:15 left. left. Green Bay's A.J. Hawk	r > 0.0	England's Ellis Hobbs in September 2007. It also was the Packers' first kickoff return for the game wasn't over. Darren Sproles answered with a long kickoff return of his own, and Henderson.	u Held parking lot for a pregame concert, inursay inght certainly teit like a big game had reg Jennings compared it to a "mini Super Bowl." " erformance, proving once again that they were ready for the bright lights and a tough		Green Bay Packers Offense Defe 85 G.Jennings LDE 79 R 76 C.Clifton NT 90 B	70 T.Lang LOLB 52 C 63 S.Wells BLB 50 A 71 J.Sitton MLB 55 D 75 B.Bulaga ROLB 93 E 88 J.Finley LCB 21 C	80 D.Driver RCB 38 87 J.Nelson SS 42 12 A.Rodgers FS 36 25 R.Grant 3CB 37	, CB/S 24 J.Bush, S 26 1 B.Goode, C/G 62 E.Dietric NT 95 H.Green, DE 98 C.Wi	D GOALS (made ( ) & missed)	<b>2</b> 10 7 7 <b>3</b> <b>4</b> 0 0 0 0	Visitor	211 2001 217 277	34 <u>al)</u> <u>A TFLTT Sck OBH FF FR mt</u>	O         D         D         P         P         P         D         D         D         D         D         D         D         D         D         D         D         D         D         D         D         D         D         D         D         D         D         D         D         D         D         D         D         D         D         D         D         D         D         D         D         D         D         D         D         D         D         D         D         D         D         D         D         D         D         D         D         D         D         D         D         D         D         D         D         D         D         D         D         D         D         D         D         D         D         D         D         D         D         D         D         D         D         D         D         D         D         D         D         D         D         D         D         D         D         D         D         D         D         D         D         D         D <thd< th="">         D         D         D</thd<>	0- 0- 0- 0
42, NEW ORLEANS 34 Lambeau Field, Thursday, Sept. 8, 201		ening-night duel with Drew Brees, and the Packers made a goal-li we and cafety Morran Rurnett lad a swarm of Packers defenders wi	ers rookie Randall Cobb stole the show. ers rookie Randall Cobb stole the show. tucky, caught a touchdown from Rodgers and ran a kickoff back 108 yards for a score in the third	the end zone. to 8 with 2:15 left. left. Green Bay's A.J. Hawk	r > 0.0	iet by New England's Ellis Hobbs in September 2007. It also was the Packers' first kickoff return for lead, but the game wasn't over. Darren Sproles answered with a long kickoff return of his own, and to Devery Henderson.	The Lambeau Held parking lot for a pregame concert. Inurgary inght certainly felt like a big game had he game, Greg Jennings compared it to a "mini Super Bowl." Packers' performance, proving once again that they were ready for the bright lights and a tough		SIAH ING LINEUPS Green Bay Packers Offense Defe WR 85 G.Jemings LDE 79 R UT 76 G.Ciffton NT 90 8	LG 70 T.Lang LOLB 52 C C 33 S.Weils BLB 50 A RG 71 J.Sittion MLB 55 D RT 75 B.Bulaga ROLB 93 E TE 81 J.Finley LCB 21 C	WR 80 D.Driver RCB 38 WR 87 J.Matson SS 42 08 12 A.Rodgers FS 36 RB 25 R.Grant 308 37	, CB/S 24 J.Bush, S 26 1 B.Goode, C/G 62 E.Dietric NT 95 H.Green, DE 98 C.Wi	FIELD GOALS (made ( ) & missed)	<b>2</b> 10 7 7 <b>3</b> <b>4</b> 0 0 0 0	Visitor	211 2001 217 277	34 <u>al)</u> <u>A TFLTT Sck OBH FF FR mt</u>	0         0         0         0         0         0         0         0         0         0         0         0         0         0         0         0         0         0         0         0         0         0         0         0         0         0         0         0         0         0         0         0         0         0         0         0         0         0         0         0         0         0         0         0         0         0         0         0         0         0         0         0         0         0         0         0         0         0         0         0         0         0         0         0         0         0         0         0         0         0         0         0         0         0         0         0         0         0         0         0         0         0         0         0         0         0         0         0         0         0         0         0         0         0         0         0         0         0         0         0         0         0         0         0         0         0         0	0-0-0 0 0
BAY 42, NEW ORLEANS 34 Lambeau Field, Thursday, Sept. 8, 201	angover and the NFL lockout weren't about to slow down Aaron Rodgers	ening-night duel with Drew Brees, and the Packers made a goal-li we and cafety Morran Rurnett lad a swarm of Packers defenders wi	revent memory and your your your your way to be the show. s. but Packers rookie Randall Cobb stole the show. out of Kentucky, caught a touchdown from Rodgers and ran a kickoff back 108 yards for a score in the third	the end zone. to 8 with 2:15 left. left. Green Bay's A.J. Hawk	r > 0.0	FL record set by New England's Ellis Hobbs in September 2007. It also was the Packers' first kickoff return for 2000. Trs a 35-20 lead, but the game wasn't over. Darren Sproles answered with a long kickoff return of his own, and touchdown to Devery Henderson.	portion of the Lameau Held parking tot for a pregame concert, Huusday inght certainly felt like a big game had Soling into the game, Greg Jennings compared it to a "mini Super Bow!." about the Packers' performance, proving once again that they were ready for the bright lights and a tough		SIAKING LINEUPS Green Bay Packers offense Offense Defe 90 TriMcBride WR 85 Guennings LDE 79 R 90 A Franking NT 90 8	98 C.Jordan C 6 37 J.Lang LOLB 52 C 97 C.Jordan C 6 33 S.Wells BLB 50 A 52 J.Casiltas 1 2.J.Station MLB 55 D 51 J.Station MLB 55 D 51 J.Nima R1 75 B.Buaga ROLB 93 E 55 S.S.Shahi T 75 B.Buaga ROLB 93 E 55 S.S.Shahi T 75 B.Buaga	33         J.Greer         WR         80         D.Drivér         RCB         38           27         T.Porter         WR         87         J.Melson         S         42           27         M.Jenkins         RB         25         R.Grant         36         37	, CB/S 24 J.Bush, S 26 1 B.Goode, C/G 62 E.Dietric NT 95 H.Green, DE 98 C.Wi		21 2 3 4 0 0 2 2 2 2 2 2 2 2 2 2 2 2 2 2 2 2 2	Visitor	211 2001 217 277	34 <u>al)</u> <u>A TFLTT Sck OBH FF FR mt</u>	$ \begin{array}{cccccccccccccccccccccccccccccccccccc$	0.5-5 0 0 0-0 0-0 5 0 0 0-0
REEN BAY 42, NEW ORLEANS 34 Lambeau Field, Thursday, Sept. 8, 201	angover and the NFL lockout weren't about to slow down Aaron Rodgers	ening-night duel with Drew Brees, and the Packers made a goal-li we and cafety Morran Rurnett lad a swarm of Packers defenders wi	of the goal line. If the goal line. d big games, but Packers rookie Randall Cobb stole the show. draft pick out of Kentucky, caught a touchdown from Rodgers and ran a kickoff back 108 yards for a score in the third	the end zone. to 8 with 2:15 left. left. Green Bay's A.J. Hawk	r > 0.0	n tied an NFL record set by New England's Ellis Hobbs in September 2007. It also was the Packers' first kickoff return for tossum in 2000. 3 the Packers a 35-20 lead, but the game wasn't over. Darren Sproles answered with a long kickoff return of his own, and a 23-yard touchdown to Devery Honderson.	anguining a portion of the Lamoeau Field parking lot for a pregame concert, hursday night certainly felt like a big game had st market. Going into the game, Greg Jennings compared it to a "mini Super Bowl." hing small about the Packers' performance, proving once again that they were ready for the bright lights and a tough		SIAKING LINEUPS Green Bay Packers offense Offense Defe 90 TriMcBride WR 85 Guennings LDE 79 R 90 A Franking NT 90 8	LG 70 T.Lang LOLB 52 C C 33 S.Weils BLB 50 A RG 71 J.Sittion MLB 55 D RT 75 B.Bulaga ROLB 93 E TE 81 J.Finley LCB 21 C	LCB         33         J.Greer         WR         80         D.Drivér         RCB         33           RCB         22         T.Porter         WR         87         D.Drivér         RCB         38           SS         21         R.Deter         WR         87         D.Drivér         RCB         38           SS         41         R.Maton         SS         42         SS         42           SS         27         M.Jenkins         DB         25         R.Grant         308         37	, CB/S 24 J.Bush, S 26 1 B.Goode, C/G 62 E.Dietric NT 95 H.Green, DE 98 C.Wi	(30) (38) FIELD GOALS (made ( ) & missed)	21 2 3 4 0 0 2 2 2 2 2 2 2 2 2 2 2 2 2 2 2 2 2	Play Description (Extra Point) (Drive Info)         Visitor           GJennings 7 yil pass from ARodgers (ML Crossly kick) (9-76, 4-52)         Visitor 0           J Nelson 3 yil pass from ARodgers (ML Crossly kick) (6-36, 3:05)         0           A Meanan 31 yil pass from ARodgers (ML Crossly kick) (6-80, 2:53)         0           R Meanan 31 yil pass from Disres (J.Kasay kick) (6-80, 2:53)         7           R Cobb 32 yil pass from Disres (MCrossly kick) (6-80, 2:26)         7           P. Cobb 32 yil pass from Disres (MCrossly kick) (6-80, 2:20)         7	Disprotes 7.24 punt return (J.Kasay kock) (0-72, 0:00) J.Starks 17 yd. run (M.Crosby kick) (14-80, 6:38) J.Kasay 38 yd. field gord (14-60, 6:38) B.Cobb 108 yd. kick return (M.Crosby kick) (0-108, 0:00) D.Henderson 29 yd. pass from D.Bresel (J.S.46, 1:32) J.Kuhn 1 vd. run (M.Crosby kick) (2-33, 3:10)	J.Graham 5 yd. pass from D.Brees (J.Kasay kick) (12-76, 3.20)	$ \begin{array}{cccccccccccccccccccccccccccccccccccc$	0.5-5 0 0 0-0 0-0 5 0 0 0-0
GREEN BAY 42, NEW ORLEANS 34 Lambeau Field, Thursday, Sept. 8, 201	angover and the NFL lockout weren't about to slow down Aaron Rodgers	ening-night duel with Drew Brees, and the Packers made a goal-li we and cafety Morran Rurnett lad a swarm of Packers defenders wi	am short of the goal line. Id Brees had big games, but Packers rookie Randal Cobb stole the show. sond-round draft pick out of Kentucky, caught a touchdown from Rodgers and ran a kickoff back 108 yards for a score in the third	the end zone. to 8 with 2:15 left. left. Green Bay's A.J. Hawk	r > 0.0	end zone. Pyard return tied an NFL record set by New England's Ellis Hobbs in September 2007. It also was the Packers' first kickoff return for ince Allen Rossum in 2000. return gave the Packers a 35-20 lead, but the game wasn't over. Darren Sproles answered with a long kickoff return of his own, and 9 Saints for a 29-yard touchdown to Devery Henderson.	sive stage enguining a portion of the Lambeau Held parking lottor a pregame concert. Inutrady inght certainly tet like a big game had -L's smallest market. Going into the game, Greg Jennings compared it to a "mini Super Bowl." vasn't anything small about the Packers' performance, proving once again that they were ready for the bright lights and a tough	— Referee: Clete Blakeman (34); Line Judge: Jeff Seeman (45); Head Linesman: Tony Veteri (36); pire: Garth DeFelice (53); Side Judge: Greg Meyer (78); Back Judge: Terrence Miles (111); Replay CTADATING TIMELING	ew Orleans Saints Saints Slatt ING LINEUPS Green Bay Packers Contense Defense Offense Bay Packers Nation UDE 90 Times Contense Defense NR 85 Guennings LDE 79 R 100 NT 90 B A Franking	DIT         98         S.Elis         LC         6         70         1.1.ang         LOIB         52         C           RDE         98         S.Elis         LO         6         30         XWells         BLB         50         A         X         X         X         X         X         X         X         X         X         X         X         X         X         X         X         X         X         X         X         X         X         X         X         X         X         X         X         X         X         X         X         X         X         X         X         X         X         X         X         X         X         X         X         X         X         X         X         X         X         X         X         X         X         X         X         X         X         X         X         X         X         X         X         X         X         X         X         X         X         X         X         X         X         X         X         X         X         X         X         X         X         X         X         X	Dn         LCB         33         J.Greer         WR         80         D.Driver         RCB         38           RCB         22         T.Porter         WR         87         J.Melson         S         42           SS         21         R.Hardor         0B         T.Ardofers         FS         36           FS         27         M.Jenkins         RB         25         R.Grant         308         37	, CB/S 24 J.Bush, S 26 1 B.Goode, C/G 62 E.Dietric NT 95 H.Green, DE 98 C.Wi		<b>2</b> 10 7 7 <b>3</b> <b>4</b> 0 0 0 0	r Time Play Description (Extra Point) (Drive Info) 101: 5 Guinnings 7 yd. pass from ARodgers (M.Crosty kick) (9-76, 4:52) 2:29 J. Neison 3 yd. pass from ARodgers (M.Crosty kick) (6-36, 3:05) 3:37 R.Meachen 31 yd. pass from D.Brees (J.Kasay kick) (6-80, 2:53) 9:34 J.Kasay 30 yd. flag pass from ARodgers (M.Crosty kick) (6-80, 2:20) 9:34 J.Kasay 30 yd. flag pass from ARodgers (M.Crosty kick) (6-80, 2:20)	Disprotes 7.24 punt return (J.Kasay kock) (0-72, 0:00) J.Starks 17 yd. run (M.Crosby kick) (14-80, 6:38) J.Kasay 38 yd. field gord (14-60, 6:38) B.Cobb 108 yd. kick return (M.Crosby kick) (0-108, 0:00) D.Henderson 29 yd. pass from D.Bresel (J.S.46, 1:32) J.Kuhn 1 vd. run (M.Crosby kick) (2-33, 3:10)	2:20 J.Graham 5 yd. pass from D.Brees (J.Kasay kick) (12-76, 3:20)	$ \begin{array}{cccccccccccccccccccccccccccccccccccc$	1 0 5 0.5-5 0 0 0 0-0 2 1 5 0-0 5 0 0 0-0
GREEN BAY 42, NEW ORLEANS 34 Lambeau Field, Thursday, Sept. 8, 201	A Super Bowl hangover and the NFL lockout weren't about to slow down Aaron Rodgers st couldn't keep up	table opening-night duel with Drew Brees, and the Packers made a goal-li ay night. Matthews and safety Mornan Burnett lad a swarm of Packers defenders wi	08 yards for a score	. Hawk	r > 0.0	ramoled to the end zone. Substance that the end zone and NFL record set by New England's Ellis Hobbs in September 2007. It also was the Packers' first kickoff return for a touchdown since Allen Rossum in 2000. Cobb's big return gave the Packers a 35-20 lead, but the game wasn't over. Darren Sproles answered with a long kickoff return of his own, and Brees drove the Saints for a 22-yard touchdown to Devery Henderson.	ve stage enguining a portion of the Lambeau Held parking of this a pregame concert, ihursday inght 's smallest market. Going into the game, Greg Jennings compared it to a "mini Super Bowl." sh't anything small about the Packers' performance, proving once again that they were ready to	inesman: Tony Veteri (36); rrence Miles (111); Replay	New Orleans Saints         STARLING LINEUPS         Green Bay Packers           Offense         Defense         Offense         Defense           12 MColston         LDE         90 Timole         UDE         79 Timole           74 J Bushrod         NT         90 Affankie         NT         90 Bernings         LDE         79 Timole	DIT         98         S.Elis         LC         6         70         1.1.ang         LOIB         52         C           RDE         98         S.Elis         LO         6         30         XWells         BLB         50         A         X         X         X         X         X         X         X         X         X         X         X         X         X         X         X         X         X         X         X         X         X         X         X         X         X         X         X         X         X         X         X         X         X         X         X         X         X         X         X         X         X         X         X         X         X         X         X         X         X         X         X         X         X         X         X         X         X         X         X         X         X         X         X         X         X         X         X         X         X         X         X         X         X         X         X         X         X         X         X         X         X         X         X         X	19         D.Henderson         LCB         33         J.Greer         WR         80         D.Drivér         RCB         38           9         D.Brees         RCB         22         T.Porter         WR         87         D.Brivér         RCB         38           23         P.Thomas         S         41         A.Handerson         S         42         A.Roldors         S         36           45         J.Collins         FS         27         M.Jenkins         30         37         36         37	Wi		21 2 3 4 0 0 2 2 2 2 2 2 2 2 2 2 2 2 2 2 2 2 2	Otr         Time         Play Description (Extra Point) (Drive Info)         Visitor           1         101-2         GJenings 7 vic bass from A Rodgers (M. Crossly kek) (9-76, 4:52)         Visitor         0           1         6:29         Juleison 3 vic bass from A Rodgers (M. Crossly kek) (6-80, 3:05)         0         0         0         0           1         3:37         R. Meachem 31 vic bass from D Brees (JKassy kek) (6-80, 2:53)         0         0         0         0         0         0         0         0         0         0         0         0         0         0         0         0         0         0         0         0         0         0         0         0         0         0         0         0         0         0         0         0         0         0         0         0         0         0         0         0         0         0         0         0         0         0         0         0         0         0         0         0         0         0         0         0         0         0         0         0         0         0         0         0         0         0         0         0         0         0         0         0	<ol> <li>D. Stopfles 7. Zyu. punt return (J.Kasay kick) (19-72, 10:00)</li> <li>J.Starks 17 yd. run (M.Crosby kick) (14-80, 6:38)</li> <li>J.Kasay 38 yd. field gord (14-66, 0:638)</li> <li>R. Cobb 108 yd. kick return (M.Crosby kick) (14-108, 0:00)</li> <li>R. Cobb 108 yd. kick return (M.Crosby kick) (3-46, 1:32)</li> <li>D. Ehndurson 29 yd. pass from D.Bress (J.Kasay kick) (3-46, 1:32)</li> <li>J.F. J. Kurin 1 yd. run (M.Crosby kick) (12-83, 3:10)</li> </ol>	4 2:20 J.Graham 5 yd. pass from D.Brees (J.Kasay kick) (12-76, 3:20)	$ \begin{array}{cccccccccccccccccccccccccccccccccccc$	1 0 5 0.5-5 0 0 0 0-0 2 1 5 0-0 5 0 0 0-0

tt, Wind: NE 11 mph GAME 2	lina Panthers	10 53 5.3 12 13 2.6 1 1 13 2.6 1 1 13 2.6 1 1 13 2.6 1 13 2.6 1 13 2.6 1 13 2.6 1 13 2.6 1 13 2.6 1 13 2.6 1 13 2.6 1 13 2.6 1 13 2.6 1 13 2.6 1 13 2.6 1 13 2.6 1 13 2.6 1 13 2.6 1 13 2.6 1 13 2.6 1 13 2.6 1 13 2.6 1 13 2.6 1 13 2.6 1 13 2.6 1 13 2.6 1 13 2.6 1 13 2.6 1 13 2.6 1 13 2.6 1 13 2.6 1 13 2.6 1 13 2.6 1 13 2.6 1 13 2.6 1 13 2.6 1 13 2.6 1 13 2.6 1 13 2.6 1 13 2.6 1 13 2.6 1 13 2.6 1 13 2.6 1 13 2.6 1 13 2.6 1 13 2.6 1 13 2.6 1 13 2.6 1 13 2.6 1 13 2.6 1 13 2.6 1 13 2.6 1 13 2.6 1 13 2.6 1 13 2.6 1 13 2.6 1 13 2.6 1 13 2.6 1 13 2.6 1 13 2.6 1 13 2.6 1 13 2.6 1 13 2.6 1 13 2.6 1 13 2.6 1 13 2.6 1 13 2.6 1 13 2.6 1 13 2.6 1 13 2.6 1 13 2.6 1 13 2.6 1 13 2.6 1 13 2.6 1 13 2.6 1 13 2.6 1 13 2.6 1 13 2.6 1 13 2.6 1 13 2.6 1 13 2.6 1 13 2.6 1 13 2.6 1 13 2.6 1 13 2.6 1 13 2.6 1 13 2.6 1 13 2.6 1 13 2.6 1 13 2.6 1 13 2.6 1 13 2.6 1 13 2.6 1 13 2.6 1 13 2.6 1 13 2.6 1 13 2.6 1 13 2.6 1 13 2.6 1 13 2.6 1 13 2.6 1 13 2.6 1 13 2.6 1 13 2.6 1 13 2.6 1 13 2.6 1 13 2.6 1 13 2.6 1 13 2.6 1 13 2.6 1 13 2.6 1 13 2.6 1 13 2.6 1 13 2.6 1 13 2.6 1 13 2.6 1 13 2.6 1 13 2.6 1 13 2.6 1 13 2.6 1 13 2.6 1 13 2.6 1 13 2.6 1 13 2.6 1 13 2.6 1 13 2.6 1 13 2.6 1 13 2.6 1 13 2.6 1 13 2.6 1 13 2.6 1 13 2.6 1 13 2.6 1 13 2.6 1 13 2.6 1 13 2.6 1 13 2.6 1 13 2.6 1 13 2.6 1 13 2.6 1 13 2.6 1 13 2.6 1 13 2.6 1 13 2.6 1 13 2.6 1 13 2.6 1 13 2.6 1 13 2.6 1 13 2.6 1 13 2.6 1 13 2.6 1 13 2.6 1 13 2.6 1 13 2.6 1 13 2.6 1 13 2.6 1 13 2.6 1 13 2.6 1 13 2.6 1 13 2.6 1 13 2.6 1 13 2.6 1 13 2.6 1 13 2.6 1 13 2.6 1 13 2.6 1 13 2.6 1 13 2.6 1 13 2.6 1 13 2.6 1 13 2.6 1 13 2.6 1 13 2.6 1 13 2.6 1 13 2.6 1 13 2.6 1 13 2.6 1 13 2.6 1 13 2.6 1 13 2.6 1 13 2.6 1 13 2.6 1 13 2.6 1 13 2.6 1 13 2.6 1 13 2.6 1 13 2.6 1 13 2.6 1 13 2.6 1 13 2.6 1 13 2.6 1 13 2.6 1 13 2.6 1 13 2.6 1 13 2.6 1 13 2.6 1 13 2.6 1 13 2.6 1 13 2.6 1 13 2.6 1 13 2.6 1 13 2.6 1 13 2.6 1 13 2.6 1 13 2.6 1 13 2.6 1 13 2.6 1 13 2.6 1 13 2.6 1 13 2.6 1 13 2.6 1 13 2.6 1 13 2.6 1 13 2.6 1 13 2.6 1 13 2.6 1 13 2.6 1 13 2.6 1 13 2.6 1 13 2.6 1 13 2.6 1 13 2.6 1 13 2.6 1 13 2.6 1 13 2.6 1 13	8. č 71 3.4	T CMP YDS SKYVD TD LG IN RT 6 28 60.9 4/28 1 62 3 72.0 6 28 60.9 4/28 1 62 3 72.0	NO VDS AVG LG TD 8 100 12.5 21 0 4 49 12.3 32 1	23 5.8 10 56 18.7 23 14 7.0 8 34 34.0 34	28 432 15.4 62 1	NO YDS AVG LG TD	0 0.0 0 0	YDS AVG NET TB IN20 I 75 37.5 37.5 0 1 75 77.5 7.5 0 1	/3         3/.3         3/.3           O         YDS         AVG         FC           2         11         5.5         1           2         11         5.5         1	NO         YDS         AVG         FC         LG         TD           5         107         21.4         0         24         0           2         0         0.0         0         0         0	5 107 21.4 0 24 0 Own Opp Out nLost Rec Yds TD FF Rec Yds TD Bds		Visitor Home	FGs - PATs had blocked	s	r and Lost	2 0 3-3		
Humidity: 67 percen		C.Newton D.Williams	J.Stewart Total	PASSING ATT C.Newton 46 Total 46	PASS RECEIVING J.Stewart S.Smith BLafell	D.Williams J.Shockey L.Naanee G.Olsen	Total	INTERCEPTIONS	Total	TING NO	PUNT RETURNS 1 A.Edwards Returns	KICK RETURNS N M.Goodson (t'back)	Returns FUMBLES Fum			FGs - PATS had blocked Net Punting Average TOTAL RETURN YARDS (n No. and Yards Punt Returns	No. and Yards Kickoff Returns No. and Yards Interception Returns PENALTIES Number and Yards .	FUMBLES Number and Lost TOUCHDOWNS	Passing Returns EXTRA POINTS Made-Attempts	Kicking Made-Attempts	GOAL-TO-GO EFFICIENCY SAFETIES FINAL SCORE TIME OF POSSESSION
ne: 3:11. Weather: 64° F, H		9.4 9.4 40 9 9 9	2.0 5.9	SKYYD TD LG IN RT 1/13 2 84t 0 1199 1/13 2 84t 0 1199		55 27.5 49t 1 25 12.5 13 0 84 84,0 84 15 15,0 15 10 10,0 10 0	7.0 7 13.1 36	<b>YDS AVG LG</b>		<b>NET TB IN20 LG</b> 35.0 0 1 47	<b>AVG FC LG</b> 0.0 2 0 0.0 2 0	н 1 20 20 20 20 20 20 20 20 20 20 20 20 20	0.0 0 17.7 0 3 <b>Opp</b> TD FF Rec Yds	0 0 0 0 0 0 0 0 0 0 0 0 0 0 0 0 0 0 0 0	Visitor Home		5-12-42% 6-13-46% 0-1-0% 0-1-0% 419 475	52 71 8.1 6.7 124 71	21 5.9	295 1-13 308	30-19-0 46-28-3 9.5 8.1 7.7-2 6.4-3 3-38.7 2-37.5
2011. Attendance: 73,167. Time: 3:11. Weather: 64° F, Humidity: 67 percent, Wind: NE 11 mph	D Ba	ອ ເ	21 - 15 1	PASSING ATT CMP YDS SI A.Rodgers 30 19 308 1 Total 30 19 308 1	ASS RECEIVING NO YI Finley 5 Starks 3 Grant 3	SS E L	32 4	TERCEPTIONS NO Moodson 2	M.Burnett 1 Total 3	PUNTING         NO         YDS         AVG           T.Masthay         3         116         38.7           T.Masthay         3         116         38.7	<b>T RETURNS NO YDS</b> bb 0 0 0 ms 0 0	teturns NO YDS 2 48 1 5	(t ^{back} ) 3 0 Returns 3 53 <b>Own</b> FUMBLES FumLost Rec Yds	+ 0 0 + + 0 0 +		<b>TOTAL FIRST DOWNS</b> By Rushing By Passing By Penalty	THIRD-DOWN EFFICIENCY FOURTH-DOWN EFFICIENCY TOTAL NET YARDS	Total Offensive Plays Average gain per offensive play NET YARDS RUSHING	Total Rushing Plays Average gain per rushing play Tackles for a loss-number and yards	NET YARDS PASSING Times thrown - yards lost att. to pas: Gross yards passing	PASS A11-COMP-INI Avg gain per pass play KICKOFFS Number-In E2-Touchbacks PUNTS Number and Average Had Blocked
8, 20																					
GREEN BAY 30, CAROLINA 23 Bank of America Stadium, Sunday, Sept. 18,	CHARLOTTE, N.C For the second straight week, Cam Newton threw for more than 400 yards, sidestepped pass rushers and moved the Carolina Denthere in and down the field	releases to Aaron Fordons removed. Lease it to Aaron Rodgers and the Super Bowl champion Green Bay Packers to spoil Newton's home debut. Rodgers threw for 2003 yards and two scores, while the Packers withstood a 432-yard passing day from the No. 1 overall draft pick to beat the		s for a 49-yard touchdown pass and Jordy Nelson for an 84-yard av to the end zone to push the	lead to 30-16 with 2:14 left. Newton went on to crack the 400-yard mark on the ensuing possession, finding Steve Smith deep over the middle for a 62-yard pass before cap- ping the drive with his scoring run. He completed 28 of 46 passes and showed plenty of mobility – he made Matthews miss on tackles at least three times – and finished as Carolina's top tusher with 53 yards.	Newton could'n' have asked for a better start in his home debut in front of a crowd loudly cheering his every move and hoping he'll reverse the franches's sagging fortunes. He threw a 3-yard touchdown pass to Brandon LaFell on his first drive. Then, after a fumbled kickoff return by Randall Coob, Newton directed the first of threw fines drives to take the 1-3-0 Fload.	missions. His first came late in the second quarter by throwing to Smith in double coverage, with Woodson diving in front of Smith near the sideline for the interception.	nterception came when he tried to throw against pressure from Matthews, with Woodson jumping in front of Smith for a second d. Newton Simply overthrew an open Legedu Maanee and the ball ended up in the arms of safety Morgan Burnett near midfield late	Referee: Alberto Riveron (57); Line Judge: Ron Phares (10); Head Linesman: Jim Mello (48); Fleld Judge: Steve Zimmer (33); Scott Dawson (70): Store Judge: Jimmy DeBell (58): Pask: Judge: Grenory Steed (13): Renday Official: Boh Brokton	t damon (10), oue dudge, diminy boon (20), uaek dudge, dread (12), hepdy onteat, bou duyson STARTING LINEUPS Bay Packers Carolina Panthers	Telester         Defense         Defense           76         Pricett         Defense         Defense           76         Pricett         Defense         Defense           90         R.Rait         DE         7         Release           90         R.Rait         DE         7         Release           91         U.Win         DE         6         Hadry           92         J.Winm         LT         69         J.Shockey         DT         97         T.McClain           93         J.Winm         LT         69         J.Shockey         DT         95         S.C.Johnson           52         A.Raithon         RDE         56         J.Anarton         RDE         56         J.Ohnson           55         A.Raithon         RG         67         R.Kaliton         RDE         56         J.Ohnson	ROLB         SE E.Walden         RT         77         B Bell         WLB         50         J.Anderson           LCB         21< C.Woodson	UTIONS — K 2 M. Crosby, P 8 T. Masthay, WR 18 R. Cobb, CB 22 P.Le cs. LB 49 R.Francols. LB 51 D. Smith. LB 57 J.Lattimore, LB 59 B. Jones, Landaes, TE 82 R.Taylor, TE 84 D.Williams, WR 87 J.Nelson, TE 89 J.F. X — 081 01 M.Frynn.		<b>0</b> 00	r Time Play Description (Extra Point) (Drive Info) 320 Bi.Lafell 3 Vu pass from C.Newton (O.Mare kick) (10-85, 5.40) 632 O.Mare 20 vd field Goal (9-24, 424) 14-88 D.Mare 32 vd field Goal (9-24, 424) 958 J.Kumi 1 vd. run (McNoski kick) (11-80, 450)	G.Jennings 49 yd. pass from A Rodgers (M.Crosby kick) (5-80, 2:37) M.Crosby 37 yd. Field Goal (4-1, 1:19) M.Crosby 19 yd. Field Goal (8-67, 3:33) M.Crosby 39 yd. Field Goal (3-33, 4:23)	1005 D. Mare 21 vd. Field Geal (13-77, 5:52). 2:14 J. Meison B4 vd. pass from A Rodgers (M. Crosby kick) (2:96, 0:55) 0:37 C. Newkon 4 vd. run (Jonka kick) (8:83, 1:37).	-	3         0         12         1-13         0         0         0         0         0         0         0         0         0         0         0         0         0         0         0         0         0         0         0         0         0         0         0         0         0         0         0         0         0         0         0         0         0         0         0         0         0         0         0         0         0         0         0         0         0         0         0         0         0         0         0         0         0         0         0         0         0         0         0         0         0         0         0         0         0         0         0         0         0         0         0         0         0         0         0         0         0         0         0         0         0         0         0         0         0         0         0         0         0         0         0         0         0         0         0         0         0         0         0         0         0         0         0 <td>0-0 1 R.Pickett 0 1 0 0-0 1 C.Wilson 1 0 0 0-0 0 Totals 47 17 3 0-0 0</td>	0-0 1 R.Pickett 0 1 0 0-0 1 C.Wilson 1 0 0 0-0 0 Totals 47 17 3 0-0 0

ercent, Wind: S 10 mph GAME 3	Chicago Bears         Chicago Bears         LG         TD           RUSHING         ATT         YDS         AVG         LG         TD           J.Cutler         3         11         3.7         9         0           M.Forte         9         2         0.2         5         0           Total         12         13         1         9         0	Passing Lottler         ATT 37         CMP 21         VDS 21         SKYD 20         TD 20         LG 20         IN 27         RT 27         NN           JCuttler         37         21         302         3/24         2         40         2         78.9           JCuttler         37         21         302         3/24         2         40         2         78.9           PASS RECEIVING         NO         VDS         AVG         LG         TD         0         1         4         2         78.9         0         1         1         1         1         1         1         1         1         1         1         1         1         1         1         1         1         1         1         1         1         1         1         1         1         1         1         1         1         1         1         1         1         1         1         1         1         1         1         1         1         1         1         1         1         1         1         1         1         1         1         1         1         1         1         1         1         1         1	INTERCEPTIONS         NO         YDS         AVG         LG         TD           B.Unlacher         1         0         0.0         0         0         0         0         0         0         0         0         0         0         0         0         0         0         0         0         0         0         0         0         0         0         0         0         0         0         0         0         0         0         0         0         0         0         0         0         0         0         49         APORIS         APORIS         7         289         42.6         APO         49         49         49         49         49         49         49         49         49         49         49         49         49         49         49         49         49         49         49         49         49         49         49         49         49         49         49         49         49         49         49         49         49         49         49         49         49         49         49         49         49         49         49         49         49         49	<b>35 30</b> 21. 21. 21. 21. 21. 21. 21. 21. 21. 21.	Own Opp Opp Opp Opp Opp Opp Opp Opp Opp Op	Visitor         Home           FGs - PATs had blocked.         Packers         Bears           FGs - PATs had blocked.         0-0         0-0           Net Punting Average         33.3.2         37.0           Net Punting Average         3.3.2         37.0           No. and Yards Funt Returns         0-0         0-0           No. and Yards Kickoff Returns         0-0         1-0           No. and Yards Interception Returns         2-0         1-0           No. and Yards Interception Returns         2-0         1-0           No. and Yards Interception Returns         2-0         1-0           Rushing         2         2         2           Rushing         2         2         2           Rushing         2         3-3         2           Returns         3         3         2           Returns         3         3         2           Returns         3-5-60%         1-1         2           Returns         3-5-60%         3         2           Returns         3-5-60%         3         2           Returns         3-5-60%         1-1         2           Returns         3-5-60%         1-1
y, Sept. 25, 2011. Attendance: 62,339. Time: 3:12. Weather: 61° F, Humidity: 85 percent, Wind: S	Green Bay Packers         Green Bay Packers         TD         TD <thtd< th="">         TD         <thtd< th=""></thtd<></thtd<>	PASSING         ATT CMP VDS SKYD TD         LG         IN         RT           ARodgers         38         28         297         255         3         25         11114           Areadies         38         28         297         255         3         25         11114           Areadies         38         28         297         255         3         25         11114           PASS RECEIVING         NO         VDS         AVG         LG         TD           Joines         9         19         132         25         0         0           Joines         4         24         6.0         133         18         0         0           Joines         3         4         35         12         25         0         0         10         13         0         0         0         0         0         0         10         13         0         0         0         0         0         0         11         13         0         0         0         0         0         0         10         0         10         0         10         0         10         10         10         10	INTERCEPTIONS         NO         YDS         AVG         LG         TD           M.Burnett         2         0         0.0         0         0         0         0         0         0         0         0         0         0         0         0         0         0         0         0         0         0         0         0         0         0         0         0         0         0         0         0         0         0         0         0         0         0         0         0         0         0         0         0         0         0         0         0         0         0         0         0         0         0         0         0         0         0         0         0         0         0         0         0         0         0         0         0         0         0         0         0         0         0         0         0         0         0         0         0         0         0         0         0         0         0         0         0         0         0         0         0         0         0         0         0         0         0 <td< td=""><td>PUNT RETURNS         NO         YDS         AVG         FC         LG         T0           R.Cobb         5         39         7.8         2         17         0           R.Cobb         5         39         7.8         2         17         0           Returns         5         39         7.8         2         17         0           Returns         5         39         7.8         2         17         0           Rick RETURNS         NO         YDS         AVG         FC         LG         TD           (tback)         4         0         0.0         0         0         0         0</td><td>Own FUMBLES         Own FumLost Rec Yds         Opp TD         Opp FF         Out TD         Opt TD         Out TD         Out TD         Opt TD         Out TD         Out TD         Opt TD         Opt TD         Opt TD</td><td>Visitor     Home       TOTAL FIRST DOWNS     Packers       By Rushing     12       By Rushing     17       By Rushing     17       By Passing     17       By Passing     17       By Panaty     17       By Panaty     17       By Panaty     17       THIRD-DOWN EFFICIENCY     5-13-38%       FOURTH-DOWN EFFICIENCY     5-13-25%       FOURTH-DOWN EFFICIENCY     5-13-25%       FOURTH-DOWN EFFICIENCY     5-13-25%       FOURTH-DOWN EFFICIENCY     5-13-25%       FOURT NUMBER and yards     5-7       Average gain per of dissive play     5-13       Tackles for a loss-number and yards     5-13       Tackles for a loss-number and yards     2-13       Tackles for a loss-number and Average     5-3       Average gain per outbacks     5-5       Average gain per outbacks     5-5       Average     5-3       Average</td></td<>	PUNT RETURNS         NO         YDS         AVG         FC         LG         T0           R.Cobb         5         39         7.8         2         17         0           R.Cobb         5         39         7.8         2         17         0           Returns         5         39         7.8         2         17         0           Returns         5         39         7.8         2         17         0           Rick RETURNS         NO         YDS         AVG         FC         LG         TD           (tback)         4         0         0.0         0         0         0         0	Own FUMBLES         Own FumLost Rec Yds         Opp TD         Opp FF         Out TD         Opt TD         Out TD         Out TD         Opt TD         Out TD         Out TD         Opt TD         Opt TD         Opt TD	Visitor     Home       TOTAL FIRST DOWNS     Packers       By Rushing     12       By Rushing     17       By Rushing     17       By Passing     17       By Passing     17       By Panaty     17       By Panaty     17       By Panaty     17       THIRD-DOWN EFFICIENCY     5-13-38%       FOURTH-DOWN EFFICIENCY     5-13-25%       FOURTH-DOWN EFFICIENCY     5-13-25%       FOURTH-DOWN EFFICIENCY     5-13-25%       FOURTH-DOWN EFFICIENCY     5-13-25%       FOURT NUMBER and yards     5-7       Average gain per of dissive play     5-13       Tackles for a loss-number and yards     5-13       Tackles for a loss-number and yards     2-13       Tackles for a loss-number and Average     5-3       Average gain per outbacks     5-5       Average gain per outbacks     5-5       Average     5-3       Average
GREEN BAY 27, CHICAGO 17 Soldier Field, Sunday, Sept. 25, 2011. Attenda	CHICAGO – Aaron Rodgers threw for 297 yards, including three touchdown passes to Jermichael Finley, and the Packers shut down Jay Cutler and the Chicago Bears on the way to a 27-17 victory Sunday. The stakes weent as high as the previous method, when the Packers left Chicago's home field celebrating the NFC title on the way to the cham- pionship. Even so, they gave the Bears (1-2) more headcafter in the NFL's hongest-running series. Rodgers led the charge, completing 28 of 38 passes. He threw his first interception of the season, when Brian Urlacher picker leind garter. Packers leading 27-17 in the fourth quarter. The Bears Look over at their 45, but two penalifies holding by Chris Spencer and unnecessary roughness on Devin Hester for a confrontation with Sam Shields ended any shot at a comeback.	Prougers in trimity with a c-yaru to un trug adarty in the bound. Greg Jennings caught nine ac-yaru to un trugted branch. Brunst intercepted outlet revier on passes interned for Roy Williams to help the Packers remain unbeaten. For the Bears, it was simply a brund performance. Their quarterback struggled in a big way and the running game was nonexistent again as Chicago dropped tis second straight after an impressive win over Allanda. Their quarterback struggled in a big way and the running game was nonexistent again as Chicago dropped tis second straight after an impressive the run was algoring things up of a part of the running game was nonexistent again as Chicago dropped tis second straight after an impressive the Ratana. Their quarterback was lighting things up, when he gained 3 yards early in the third period. But it wasn't like the cutter was 21 of 37 with two fourchdowns and threw six straight incompletions to start the second half against a defense that allowed Drew Brees and Cam Newton to throw for more than 400. Worse, the Packers were without Pro Bowl safety Nick Collins, who surfared expansion of 27 with the outcholowers.	ayed healthy after spending most of the second half of that NFC title gam oned his toughness on Twitter. In either for Willness on Twitter. The differ of the stargeted four times and did not catch a r ught four passes for 84 yards, but the Packers clearly controlled this on the Judge: Tim Podraza (47); Head Linesman: Dana McKenzie (8); Fiel dide Judge: Boris Cheek (41); Back Judge: Kirk Dornan (6); Replay Officia STARTING LINEUPS	Green Bay Packers         Chicago Bears           Offense         Offense         Chicago Bears           WR         85 GJennings         LDE         73 R.Pickett         WR         13 J.Knox         LDE         71 I.1donije           LT         76 CJittron         NI         90 Rapia         MRIbin         75 M.Toomije         Defense           C 53 S.Wells         UDB         57 M.Hawk         C         75 M.Toomije         17 I.1donije           C 63 S.Wells         B1B         50 A.Hawk         C         6 67 S.Sparza         RDE         90 J.Peppers           R 6         71 J.Sitton         NI         75 M.Tooana         RDE         90 J.Peppers           R 6         71 J.Sitton         R 73 J.Webb         R 7         50 M.Toomije         81 M.Toomije           R 7         75 J.Sitton         R 667 S.Sparza         RDE         90 J.Peppers         81 M.Godine           R 83 T.Crattree         LOB         91 K.Milams         WR         20 F.Sittore         20 F.Bapiers           W 80 D.Driver         328 S. Spields         WR         20 J.Septreer         21 B.Bainga         81 B.Sittore           W 80 D.Driver         37 S. Scields         08 B.S.Sittore         82 S.G.Sittore	BAY SUBSTITUTIONS — K 2 Mcrosby, P 8 T.Masthay, WR 18 R.Cobb, GB 22 P.Lee, CB/S 24 J.Bush, FB 30 J.Kuhn, S 43       Membrase, IB 449, Kraterook, LB 40 F.Tarkonsk, LB 10 S.Mith, LB 50 S.Mones, LS 61 B.Goode, Cld 52 E.Deitrich-Smith, J.Werhouse, TE 81 A.Quarterook, LB 10 S.Mith, J.Werhouse, TE 81 A.Quarterook, LB 10 S.Mith, LB 50 K.Jones, DE 94 J.Wynn, MT 56 H.Green, C.M. 2000, LM 20 S.Mith, J. Southon, S. Southor, TE 81 A.Quarterook, LB 10 S.Mithans, WR 87 J.Melson, WR 89 J.Jones, DE 94 J.Wynn, MT 56 H.Green, Con. DID NOT PLAY — 08 10 M.Flynn, INACTIVES — RB 20 AGreen, CB 31 D.House, S 36 M.Collins, LB 58 F.Zombo, T/G 78 J. DE 56 M.Wai, LB 57 V.So toto       FIELD GOALS (made () & missed)     (37) (28)       (37) (28)     F.GOALS (made () & missed)       (37) (28)     F.BLD GOALS (made () & missed)       (37) (28)     T.D.Auston, T.D. 2	VISITIOR:         Green Bay Packers         7         10         3         7         0         17           HOME:         Criticago Beards         T         11         122         Limite y Jup Description (Extra Point) (Drive Info)         Nisitor         Misitor         0         17         0         17           Packers         2         11125         Limite y Jup Description (Extra Point) (Drive Info)         Nisitor         Misitor         0         17         17         17         17         17         17         17         17         17         17         17         17         17         17         17         17         17         17         17         17         17         17         17         17         17         17         17         17         17         17         17         17         17         17         17         17         17         17         17         17         17         17         17         17         17         17         17         17         17         17         17         17         17         17         17         17         17         17         17         17         17         17         17         17         17

$ \begin{array}{c} 3.1.1.1.1.1.1.1.1.1.1.1.1.1.1.1.1.1.1.1$	TIONS         NO         YDS         AVG         I           1         60         60.0         30.0         30.0           1         2         2         20.0         30.0         30.0           1         1         2         30.0         30.0         30.0         30.0           1         1         49         49.0         49.0         0         0         0           1         1         49         49.0         49.0         0         0         0           2         7         3.5         0         2         3.5         0         0           2         7         3.5         0         0.0         0         0         0         0         0         0         0         0         0         0         0         0         0         0         0         0         0         0         0         0         0         0         0         0         0         0         0         0         0         0         0         0         0         0         0         0         0         0         0         0         0         0         0         0         0 <th></th>	
Sunday, Oct. 2, 2011.         and the Packers (4-0) remain ouchdowns and three intercep- n Fox chose not to give Tebow ss to Arizona in January 2010.         med in the second half - then oss briefly got back in the game s left in the second duarter. The went back to work.         e Packers to the Denver 8-yard short.         undge: Dyrol Proleau (109); ifficial: Carl Madsen         Judge: Dyrol Proleau (109); ifficial: Carl Madsen         UDE       9.4 Juwim SS 0.5 Dilline. But SS 0.4 Juwim NIB         SS 0.100.B 83 1.0000.DE8 94. Juwim NIB       9.1 Evoloation SC 0.000.0000500 B Rajin SS 0.000.DE8 92. Williams SS 0.000.DE8 93. Juwim NIB         MIB       5.0 Allawk NIB         MIB       5.0 Allawk NIB         MIB       5.0 Allawk NIB         SS 0.000.DE8 92. UNIGNON.         MIB       5.0 Allawk NIB         SS 0.000.DE8 92. UNIGNON.         MIB       5.0 Allawk NIB         MIB       5.0 Allawk NIB         MIB       5.0 Allawk NIB         MIB       5.0 Allawk NIB         SS 0.000.DE8 92. UNIGNON.         MIB       7.17         MIB       7.17         MIB       7.17         MIB       7.17         MIB       9.000.0         MIB       9.14         MIB       17         MID	PTIONS         NO         VDS         AVG         LG           1         1         1         1         1         1         1           2         2         10.0         18         1         1         1         1           2         2         1         1         1         2         10.0         18           2         3         49.0         45.5         0         0         0         0           2         38         49.0         45.5         0         0         0         0         0         0         0         0         0         0         0         0         0         0         0         0         0         0         0         0         0         0         0         0         0         0         0         0         0         0         0         0         0         0         0         0         0         0         0         0         0         0         0         0         0         0         0         0         0         0         0         0         0         0         0         0         0         0         0         0	ו EZ-Touchbacks לעפרמפפ 2-4
GREEN BAY, Wis,Aaron Rodgers GREEN BAY, Wis,Aaron Rodgers Rodgers who in a day winch the threw if please or the anon Rodgers for Rodgers was replaced by backyon Matt Frei. Deckers caught a pair of roundrid mer work when the garme got out of a contract of second-quarters in the resolution of second-quarters for a dogers show a replaced by backyon Matt Packers took a 22-13 lead on Ro a conton threw a pair of second-quarters in Rodgers then shuft for-and-r3s in Rodgers took a 22-17 lead.       Driver got a big chertan wide a replay in controp nut together another drive as Rodgers converted a third-and-r3s in Rodgers converted a third-and in the NLL's al-time ist - and leaving OFFICIALS a lattime ist - and leaving in Rodgers ist and radgers ist in Rodgers ist a stalled for the second is a radger ist ist a stalled for the second is ist a stalled for the ist a stall	Mith Darren Sharper for second           i Judge: Dyrol Prioleau (109);           ifficial: Carl Madsen           ay Packers           ay Packers           befense           Defense           ULDE           79 R.Pickett           NT           Defense           100 B. Raji           F00 B. Raji           F01 B. 50 A.Hawk           BLB 50 A.Hawk           RDB         21 Juynin           LOB 21 Luck CB/S 24           SS 42 M.Burnett           F1 CB 22 P.Lue, CB/S 24           SS 42 M.Burnett           F1 CB 23 E.Walden           RCB 23 E.Walden           RCB 24 M.Burnett           F2 0           7 0           9 7 V.Soritb. JE 95 B.Jones, T 75           7 0           7 0           7 17           8 7 V.Soritb. JE 95 B.Jones, T 75           8 7 V.Soritb. JT 75           8 7 V.Soritb. JT 75           8 9 P.V.Soritb. JT 75           8 9 P.O.           8 9 P.O.           8 9 P.O.           9 9 P.O.           9 9 P.O.           9 9 P.O.           9 9 9 P.O.           9	<b>1</b> 0 0 0 0 0 0 0 0 0 0 0 0 0 0 0 0 0 0 0

GAME 5	nta Falcons YDS /	56 3.5 17 17.0 11 11.0 2 20	9 17 2	<b>T CMP YDS SKYVD TD LG IN F</b> 2 18 167 1/11 1 23 2 55 2 18 167 1/11 1 23 2 55 2 18 167 1/11 1 23 2 55	6 0 0 0 0 0 0 0 0 0 0 0 0 0 0 0 0 0 0 0	4 U.4 4	18 167 9.3 23 1	DNS NO YDS AVG LG TD	<b>AVG NET TB IN</b> 37.8 37.0 0 37.8 37.0 0	INS NO YDS AVG FC LG TD 1 3 30 1 3 0 1 3 30 1 3 0		6 0 0.0 0 0 0 1 1 28 28.0 0 28	Own Opp Lost Rec Vds TD FF Rec Vds T 0 0 0 1 0 0	0 0 0 0 0 0 1 0 0 0 0 0 0 0 0 0 0 0 0 0	Visitor         Home           FGs - PATs had blocked         Packets         Ealcons           FGs - PATs had blocked         0-0         0-0         0-0           Net Punting Average         707L RETURN YARDS (not inc. klockrs). 41.0         37.0           TOTAL RETURN YARDS (not inc. klockrs). 47         3         3           No. and Yards Klootf Returns         2-4         1-3           No. and Yards Klootf Returns         3-65         5-44           PERALTIES Number and Yards         2-43         0-0	1- - - - - - - - - - - - - - - - - - -	EXTRA FOINTS Made-Attempts         22           Kicking Made-Attempts         11         22           Passing Made-Attempts         11         22           Passing Made-Attempts         0-1         20           FIELD GOALS Made-Attempts         0-0         0           RED-ZONE EFFICIENCY         0-3-0%         22-100%           SAFTIES         0         0-3-0%         22-2100%	E 25 14 SESSION
	RUSHING	M.Turner J.Jones J.Rodgers	U.Snelling Total	PASSING M.Ryan Total	T.Gonzalez T.Gonzalez R.White J.Snelling H.Douglas J.Jones	E. Weelins	Total	INTERCEPTIONS	PUNTING M.Bosher Total	PUNT RETURNS E.Weems Returns	KICK RETURNS E Wasme	(t'back) Returns	FUMBLES B.Grimes	V.Walker Total	FGs - PATs had blocked Net Punting Average TOTAL RETURN YARDS No. and Yards Punt Return No. and Yards Kickoff Reti No. and Yards Micception PENALTIES Number and	FUMBLES Num TOUCHDOWNS Rushing	EXTRA POINTS Made-A Koking Made-Attempts Passing Made-Attempts Passing Made-Attempts FIELD GOALS Made-Attempts FIELD GOALS Made-Attempts GOAL-TO-GO EFFICIENCY SAFETIES	FINAL SCORE TIME OF POSSESSION
ay, Oct. 9, 2011. Attendance: 69,576. Time: 3:05. Weather: Indoors.	Green Bay Packers HING ATT YDS AVG LG	n J.Starks 12 40 3.3 11 0 R.Grant 7 18 2.6 9 0 A.Rodgers 1 -1 -1.0 -1 0	d Total 20 57 2.9 11 0	SING         ATT         CMP         VDS         SKVD         TD         LG           Igers         39         26         396         4/27         2         701           39         26         396         4/27         2         701	Structure         No         No	trks btree Illiams ant ren ver	26 396 15.2 70	INTERCEPTIONS NO YDS AVG LG TD J.Bush 1 35 350 35 0 J.Peprah 1 8 8.0 8 0 Total 2 43 0.0 0	PUNTING         NO         VDS         AVG         NET         TB         N20         LC           T.Masthay         2         85         42.5         41.0         0         1         4           T.Otal         2         85         42.5         41.0         0         1         4           Total         2         85         42.5         41.0         0         1         4	n PUNT RETURNS NO YDS AVG FC LG TD R.Cobb 2 4 2.0 3 3 0 Returns 2 4 2.0 3 3 0	KICK RETURNS NO YDS AVG FC LG TD B Cobh 3 67 233 0 23 0	Returns 3 67 22.3 0 23	Own         Opp         Out           FUMBLES         FumLost Rec Vds TD FF Rec Yds TD Bds         R.Grant         1         1         0         0         0         0         0         0         0         0         0         0         0         0         0         0         0         0         0         0         0         0         0         0         0         0         0         0         0         0         0         0         0         0         0         0         0         0         0         0         0         0         0         0         0         0         0         0         0         0         0         0         0         0         0         0         0         0         0         0         0         0         0         0         0         0         0         0         0         0         0         0         0         0         0         0         0         0         0         0         0         0         0         0         0         0         0         0         0         0         0         0         0         0         0         0         0	Total 1 1 0 0 0 0 0 0 0 0	Visitor         Home           TOTAL FIRST DOWNS         Packers         Falcons           TOTAL FIRST DOWNS         19         18           By Rushing         5         5           By Passing         14         11           By Passing         14         11           By Passing         9-15-60%         5-11-45%           FOURTH-DOWN EFFICIENCY         9-15-60%         5-0-0%           TOTAL NET YARDS         426         251	Total Offensive Plays         63           Average gain per offensive play         6.8           NET VARDS RUSHING         57           Total Rushing Plays         20	Average gain per rushing play     2.9       Tackes for a loss-number and varids     3.5       Tackes for a loss-number and varids     3.5       Times thrown - yards loss att. to pass     4-27       Gross yards passing     396       PASS ATT-CoMP-INT     392-6-0       Avd gain per pass play     8.6	KICKÖFFS Number-in EZ-Touchbacks PUNTS Number and Average Had Blocked
GREEN BAY 25, ATLANTA 14 Georgia Dome, Sunday, Oct. 9, 2011. Atten	ATLANTA Aaron Rodgers was down early, but hardly down and out.	Following up on a blown clarifyst Arakius. Following up on a blowurd of the Flactors in last year's playoffs. Rodgers threw for 396 yards and a pair of touchdowns to rally Green Bay fron an early 14-point hole. Keeping the Packers unbeaten with a 25-14 victory Sunday night. The high-society Eackers (5-0) were held without a touchdown in the first half by Atlanta (2-3), while was trying to make up for an embrarassin of 31 host to Cross Boy Liver in Authout a touchdown in the first half by Atlanta (2-3), while was trying to make up for an embrarassin of 31 host to Cross Boy Liver in Authout a concribit Corossio man covins mote them action and and in the first and the second and and and in the first and the second and and and and and and and and and a	4-2-1 process to there not such such and we evolved bound to compare your when they acced to a 14-9 fead early in the second quarter, sconding their first two possessions. After that, the home fans had little to chere about Green Bay settled for three field goals by Mason Crossby, closing to 14-9 before Rodgers got rolling. He connected with James Jones on a 70-yar touchdown that gave Green Bay its first lead late in the third quarter. Then, on the first play of the fourth, Rodgers connected with Greeg Jennings of touchdown that gave Green Bay its first lead late in the third quarter. Then, on the first play of the fourth, Rodgers connected with Greeg Jennings of the fourth.	a c2-yrang soming pair mat streamed ure leador 2.2-14. Crosby clinched if for the Packers with his fourth field goal, a 30-yarder with 1:10 remaining after Rodgers guided the Packers on another lond drive, hitting every pass he needed until Green Bay was safely in range to wrap it up. Aland othor trans 200 rola yrads until Bayene. Matt Nyan had nother longh night against the Packers, throwing for just 167 yards with Wo more interceptions after turning it over three times in the gaone. Matt also havary.	Taking the opening kickoff, Atlanta went 80 yards in 13 plays to grab a 7-0 lead on Ryan's 5-yard touchdown pass to Roddy White. What wa more impressive was the way the Takloons drove the field. The Packers were driving for the matching score when Ryan Grant took a shot from Brent Grimes, knocking the ball loose. Vance Walker fell on the Tumble at the Atlanta 40, giving it back to Ryan and the Falcons offense. The more plays, and it was 1-40. Ryan completed four straight passes for 45 yards. Turner finished it off by powering over from the 1. The Georgi Dome was rocking, and the Falcons looked unstonoble.	But the Super Bown (champer veering four) over. Desire the Super Bown (champer veering four) of the set halthime, then boomed through a 56-yarder that matched the longest field goal in Cross Crossly connected from 32 and 35 yards to make it 14-6 at halthime, then boomed through a 56-yarder that matched the longest field goal in Cross Crossly connected from 32 and 35 yards to make it 14-6 at halthime, then boomed through a 56-yarder that matched the longest field goal in Cross Crossly connected from 32 and 35 yards to make it 14-6 at halthime, then boomed through a 56-yarder that matched the longest field goal in Cross tranches history. An uneasy freeing stated over the auctors crowd, with good reason. After another three-and-out for an Atlanta offense that suddenty R _{GC} and another three and state fractione deep down the middle to Jones, who god a step on Thomas DeCoud, took the throw without breaking stride AGre and assity outran abanes Sanders for the O-yard score. Just like that, the Packers had the lead for the first time. Even after failing on the 2-point try, D.D.H they were in 75-14. The Farlons never recovered	The lead grew on the first play of the fourth quarter. Rodgers threw over the middle to Jennings, who turned on a burst of speed to get around the corner, then stretched out with one hand to get the ball past the pylon.	OFFICIALS — Referee: Jeff Triplette (42); Line Judge: Jeff Bergman (32); Head Linesman: Phil McKinnely (110); Field Judge: Barry Anderson (20); Umpire: Jeff Rice (44); Side Judge: David Wyant (16); Back Judge: Steve Freeman (133); Replay Official: AI Hynes STARTING LINEUPS	Attanta Falcon         Attanta Falcon           Defense         Offense           LDE         79 R.Pickett           NT         90 R.Paji           D         11 J.Jones           D         Real           D         12 S.Baker           D         13 S.Baker	R1         Linul         Dire         State         State <thstate< th="">         State         Stat</thstate<>	80 D.Driver RCB 31 T.Williams 0B 2 M.Ryan 3CB 12 A.Rodgers SS 26 C.Peprah FB 34 0.Mughelli S 25 R.Grant FS 42 M.Burnett RB 33 M.Turner S	GREEN BAY SUBSTITUTIONS — K 2 M.Crosby, P 8 T.Masthay, WR 18 R.Cobb, RB 20 A.Green, CB 22 P.Lee, CB/S 24 J.Bush, FB 30 J.Kuhn, CB 37 S.Binelds, S.A. Maeimings, RB 44 J.Starks, LB 49 R.Francois, LB 51 D.Smth, LB 57 J.Lattimmer, LB 59 B.Jones, L5 61 B.Goode, C/G 62 E.Dietrich-Smith, T/G 78 D.Shercoi, TE 82 R.Taylor, TE 49 D.Williams, WR 83 J.Jones, NT 56 H.Green, DE 98 C.Wilson, DI Dietrich-Smith, T/G 78 D.Shercoi, TE 82 R.Taylor, TE 83 D.Williams, WR 83 J.Jones, NT 56 H.Green, DE 98 C.Wilson, DID NOT PLAY — 08 10 M.Flynn, INACTIVES — 03 12 D.Nues, S.38 M.Collins, LB 56 F.Zonho, T 75 B.Budga, TE 81 A.Quartess, DE 96	M.Neal, LB 97 V.So'oto. M.Crosby (32) (35) (56) (30) FIELD GOALS (made ( ) & missed)	VISITOR: Green Bay Packers 0 1 2 3 4 01 10tal HOME: Attainta Fations 7 7 7 0 0 0 14	Team         Ctr Time         Play Description (Extra Point) (Drive Into)         Visitor         Mestor           Falcons         1         81.5         R. White 5. vd. pass from MRyan (MByarat kick) (13-80, 6.45).         Visitor         0         7           Falcons         1         81.5         R. White 5. vd. pass from MRyan (MByarat kick) (10-66, 6.05).         0         7           Falcons         2         57.26         M. Tumer 1 vick) (10-66, 6.05).         00         14           Packers         2         0.08         MCrossby 22 vd. Field Goal (3-45, 7.06).         00         14           Packers         2         0.08         MCrossby 56 vd. Field Goal (3-45, 7.14).         0         14           Packers         3         2.008         MCrossby 56 vd. Field Goal (3-45, 3-13).         0         14           Packers         3         3.42         Juones 70 vd. pass from A Rodgers (MCrossby kek) (7-68, 2:21)         15         14           Packers         3         4         1451         G.Jannings 29 vd. pass from A Rodgers (MCrossby kek) (7-68, 2:21)         15         14           Packers         4         11:10         MCrossby 30 vd. Field Goal (12-66, 6:22)         14         14         14           Packers         3         4	GREEN BAY DEFENSIVE STATISTICS (official)	UT         A         TELITI         Sck         QBH         FF         FR         Int         PD           7         2         9         11         0         0         0         0         0         0         0         0         0         0         0         0         0         0         0         0         0         0         0         0         0         0         0         0         0         0         0         0         0         0         0         0         0         0         0         0         0         0         0         0         0         0         0         0         0         0         0         0         0         0         0         0         0         0         0         0         0         0         0         0         0         0         0         0         0         0         0         0         0         0         0         0         0         0         0         0         0         0         0         0         0         0         0         0         0         0         0         0         0         0         0         0	s 4 0 0 4 0-0 0 0 0-0 2 <b>Totals 44 20 3 64 1-11 11 0 0 2-4</b> 5 Ms 3 1 0 4 0-0 4 0 0 0-0 0

Lan	
S 3	
, ST. LOUIS 3	
24, ST.	
EEN BAY 24	
GREE	

GREEN BAY, Wis. -- The Green Bay Packers' record remains perfect. The fact that their play has been far from flawless remains a constant source of motivation for Araon Rodgers. Rodgers threw three touchdowns, including a career-long 93-yarder to Jordy Nelson, and the Packers rolled to a 24-3 victory over the St. Louis Rongers threw from 210 yards, delivering touchdowns to Melson, James Jones and Donald Driver. Rodgers threw for 310 yards, delivering touchdowns to Nelson, James Jones and Donald Driver. Rodgers threw for 310 yards, delivering touchdowns to Nelson, James Jones and Donald Driver. Rodgers threw for 310 yards, delivering touchdowns to Nelson, James Jones and Donald Driver. Rodgers threw for 310 yards, delivering touchdowns to Nelson, James Jones and Donald Driver. Rodgers was rayfing but a throwback to the days of leather helmets. Rodgers did offer a wholehearted endorsement of the third uniform earlier in Jackson had 18 carries for 96 yards. The Packers were warring bule-and-gold uniforms designed to replicate a 1929 design. but Rodgers 'ability to scramble out of trouble and make big plays was anything but a throwback to the days of leather helmets. Rodgers did offer a wholehearted endorsement of the third uniform earlier in As Rodgers kept rolling. The Packers continued to brush off a rests batch of injuries. Green Bay got right tackle Ryan Bulaga back from a knee injury after the 2010 first-round pick missed the previous two games. But the Packers will have to live writtout veteran left tackle Chad Chifton individent in hims couldn't get much pressure on Rodgers - and when they did, he chord offer and the more took over for Clifton, but the Rams couldn't get much pressure on Rodgers - and when they did, he

Simply spun away. The Packers siow were banged up a stafty. Neady missing Pro Bowl stafty Nek Collins – out for the season after sustaining a neck injury in Week 2 – relieve steep worken bown in the third quarter when cornerback sam Shields sustained a head injury after he picked off a Bradford Green Bay's secondary took another blow in the third quarter when cornerback sam Shields sustained a head injury after he picked off a Bradford Green Bay's secondary took another blow in the third quarter when cornerback sam Shields sustained a head injury after he picked off a Bradford Bass in the end zone and was hit hard. McCarthy said Shields was still being event for if and Bradford threw incomplete. The Packers got the black and gambed on fourth-and-3 play near the end) of the first quarter, the Rams went for if and Bradford threw incomplete. The Packers got the black and gambed on fourth-and-3 play near the end) if on fourth-and-1 at the 50. James Starks burst through the line for a 55-yard gam. Rodgers showed his mastery of play action on the next play taking a handoff to Starks on the right side. rolling to his left and feivering a perfect pass to Jones in the end zone for a 35-yard touchdown and 10-0 lead. After a fams punt jimed the Packers at their own 7, Rodgers got the best of former teammate Al Harris on his big play to Nelson. Rodgers got the Veetran cornerback to bite on a take and threw wide-open Nelson for an easy score and a 17-0 lead. Bedgers subtogener another drive toward to make a run for the end zone -- then pulled up and flipped the ball to Driver for a touchdown with 1:51 left before halftime.

OFFICIALS — Referee: Ed Hochuli (85), Line Judge: Adrian Hill (29); Head Linesman: Mark Hithner (28); Field Judge: Graig Wrotstad (4); Umpire: Richard Hall (49); Side Judge: Ronald Torbert (62); Back Judge: Don Garey (126); Replay Official; Tom Sifferman

	Green Bay Packers	Offense Defense	3.Jennings LDE 79 R.Pickett	M.Newhouse NT 90 B.Raji			J.Sitton BLB 50 A.Hawk					SS		WR 18 R.Cobb, CB 22 P.Lee, CB/S 24 J.Bush, CB 37 S.Shields, S 43
		-	85 (	74	02		71	75 E	83	87	12 /		_	P.Lee
STARTING LINEUPS			WR	11	LG	C	RG	RT	TE	WR	QB	B	RB	
		Defense	91 C.Long	98 F.Robbins	95 J.Bannan	96 J.Hall	51 B.Poppinga	55 J.Laurinaitis	57 C.Chamberlain	21 J.King	31 A.Harris	43 C.Dahl	27 Q.Mikell	<b>V BAY SUBSTITUTIONS</b> — K 2 M.Crosby, P 8 T.Masthay,
	Rams		Ц	LDT	RDT	RDE	SLB	MLB	WLB	LCB	RCB	SS	R	- SNC
	St. Louis Rams	Offense	11 B.Gibson	76 R.Saffold	63 J.Bell	50 Jason.Brown	62 H.Dahl	77 J.Smith	47 B.Bajema	87 G.Salas	8 S.Bradford	49 B.Miller	39 S.Jackson	EN BAY SUBSTITUTIO
			WR	5	ß	ပ	BG	ВТ	H	WR	QB	æ	HB	GREE

M.Jennings, RB 44.1.Starks, LB 51 D.Smith, LB 57 J.Lattmore, LB 58 F.Zombo, LB 59 M.Jones, LS 61 BGoode, Cl6 62 E.Diertich-Smith, WR 80 D.Diver, FE & R. Livon, TE 84 D.Williams, TE 88 J.Finley, WR 89 J.Jones, NT 59 H.Green, DE 98 F.Kuson, DID NOT FLAY — 0B 10 M.Fhvm, GT 73 R.Domingeraz, T/6 78 D.Sherrod. INACTIVES — RB 20 A.Green, CB 31 D.House, LB 49 R.Francois, T 76 C.Gliffon, TE 81 A.Quarless, DE 96 M.Nael, LB 97 V.Soord. FIELD GOALS (made () & missed)

Josh.Brown			47V	47WR (36)	(9			Ì	5	L.	M.Crosby	Those and the second			(32)	_						
VISITOR: HOME:	St. L. Greei	ouis n Ba	St. Louis Rams Green Bay Packers	s skers								3 00 1	21 30 N		<b>m</b>  00		400	-	0	<b>0</b> 00	<u>3</u> 3 24	
Team Packers Packers Packers Packers Rams	<b>1</b> <u>1</u> <u>1</u> <u>1</u> <u>1</u> <u>1</u> <u>1</u> <u>1</u> <u>1</u> <u>1</u> <u>1</u>	<b>Fime</b> 6:53 9:11 1:51 0:03	<u>a</u> lsonon	1.Cro: Jone Nelsi osh.B	Ilay Description (Extra Point) (D M.Grosby 32 yd. Field Goal (9-49, 4-11 JJones 33 yd. pass from A.Rodgers (1 Helson 33 yd. pass from A.Rodgers (1 Driver 7 yd. pass from A.Rodgers (1 Driver 7 yd. pass from A.Rodgers (1 Josh.Brown 36 yd. Field Goal (10-62, Josh.Brown 36 yd. Field Goal (10-62,	iptio 2 yd. p yd. pa d. pas 36 yc	Field Iss frc ass fr ss fro 1. Fiel	ktra Goal om A. M A.I d Go	Point (9-49, Rodg Rodg Rodge	<b>Jint) (Dr</b> -49, 4:17) odgers (M todgers (M. dgers (M. (10-62, 1:	Play Description (Extra Point) (Drive Info) M.Grosby 32 yd. Field Goal (9-49, 4:17)	) (5-59, 1:25) k) (1-93, 0:13) (11-67, 4:43)	5). 13) 13)						Visitor		Home 3 17 24 24 24	
					GH	SEE!	N B/	ΥC	EFE		GREEN BAY DEFENSIVE STATISTICS (official)	ISTICS (	offic	ial)								
	5	۷	ΞĒ	Ę	Sck		QBH FF			D			5	4	E	E	Sck	QBH		Ë	Int PC	~
D.Bishop	15	5	0	20	0-0		0	0		0-0-0	H.Green		-	e	0	4	0-0	0			0-0	0
A.Hawk	7	9	-	13	1-9	-	0	0		0	B.Raji		-	ო	0	4	0-0	0	0	0	-0-0	_
M.Burnett	2	2	0	₽	0-0	0	-	0		0	J.Bush		ო	0	0	ო	0-0	0	0	0	-0-0	_
C.Peprah	7	2	0	6	0-0	0	0	0	0-0	0	C.Matth	SWS	-	-	-	2	1-7	4	0	0	0-0	~
T.Williams	5	2	0	7	0-0	0	0	0	0-0	~	R.Picket	t	-	-	0	2	0-0	0	0	0	0-0	_
S.Shields	2	-	0	9	0-0	0	0	0	1-0	-	C.Wilson	_	0	-	0	-	0-0	0	0	0	0-0	_
F.Zombo	4	-	0	2	0-0	0	0	0	0-0	0	J.Wynn		0	-	0	-	0-0	0	0	0	0-0	_
C.Woodson	e	-	-	4	1-6	0	0	0	0-0	0	Totals		09	35	ო	95 3	3-22	9	-	0	- -	~
E.Walden	2	<	0	4	0-0	-	0	0	0-0	0												

<b>P</b> °°°°°°	<b>RT</b> 119.6 119.6	<b>6</b> 000-0w	<b>P</b> ° °	67 67	<b>D</b> 0000	<b>e</b> °°°	Out Bds		<b>0</b> ミーク・フローフ ローフ フロー ジャー ジャー シット
	<u> </u>			0			TD Bds	>	Home Packets 29:2 0 0 0 1-0 1-0 3:3 3:3 3:3 3:3 3:3 3:3 3:3 3:3 3:3 3:
15 0 0 15 15 15 15 15 15 15 15 15 15 15 15 15		24 15 351 351 351 351 351 335 335 335 335	0 0 C	1 1 1	<b>L</b> G 0 0 0 0	16 11 16 16	Yds 0	>	<b>2</b>
	<b>LG</b> 93t 93t			8	<b>0</b> 0000	កំខខខ	Opp Rec	-	Visitor         FGs - PATs had blocked.       0.0         Over Purity Varias       0.0         No. and Yards Furth Returns.       32.4         No. and Yards fund Returns.       2.46         No. and Yards Interception Returns.       2.45         EUMBLES Number and Vards       2.45         PRALTITS Number and Lost       2.0         Rushing.       0.0         RTA POINTS Made-Attempts       0.0         RTA POINTS Made-Attempts       0.0         RUSLONC       0.0
rs 3.8 2.1 6.0 3.0 5.0 3.0	3 3 <b>1</b> 0	<b>AVG</b> 13.7 13.5 13.5 20.0 20.0 18.2	<b>AVG</b> 0.0 0.0	<b>NET</b> 29.2 29.2	ш	LL.		-	
<b>Packe</b> <b>3S</b> 49 15 6 1 1 1 96	<b>SKYD</b> 1/7 1/7	<b>DS</b> 252 104 255 355 310 310 355 355 377 370 355 355 355 355 355 355 355 35	<b>0</b> 00	Z < <	<b>AVG</b> 0.0 0.0	<b>AVG</b> 16.0 11.0 13.5	₽° °	>	ki.
Green Bay Packers           ATT YDS         A1           13         YDS         A1           9         25         9         25           1         15         15         1           2         15         1         1         2           32         96         96         96         96			<b>7DS</b> 0 0	<b>AVG</b> 44.4 44.4		-	λds 0	>	
<b>ATT</b> 13 13 2 2 32 32		0000000	8		<b>ХD</b> Х 0 0 0 0	<b>YDS</b> 16 11 27	Own Bec	>	FGs - PATs had blocked Net Purting Average TOTAL RETURN YARDS (not inc No. and Yards Kukoff Returns No. and Yards Kukoff Returns No. and Yards Interception Returns No. and Yards Interception Returns Person Constant and Lost TOUCHDOWNS Returns Ande-Attempts Kicking Made-Attempts Kicking Made-Attempts
Gre A1	CMP 17 17	2	2	YDS 222 222	000+0	0 0	ost		FGs - PATs had blocked Net Punting Average Not and Yards but Returns. No. and Yards Interception Re No. and Yards Interception Re PENALTIES Number and Los FENING
	<b>ATT</b> 28 28	S N	ş	<b>0</b> 2 2 2 2	8 0 0 0 - 1 0	N L L O	EumLost	>	d blo NYA NYA Kicko Some Attember Attember Some Attember Some Some Some Some Some Some Some Some
			10 L		URN ds)	JRNS			s hat g Avage Avage Avage Avage and a start and a start and a start and a start and a start and a start and a star
ers s in G	<b>NG</b> ers	PASS RECEIVING G.Jennlings D.Driver J.Driver J.Starks J.Starks J.Starks J.Starks J.Starks J.Starks J.Starks J.Starks J.Starks J.Starks J.Starks J.Starks J.Starks J.Starks J.Starks J.Starks J.Starks J.Starks J.Starks J.Starks J.Starks J.Starks J.Starks J.Starks J.Starks J.Starks J.Starks J.Starks J.Starks J.Starks J.Starks J.Starks J.Starks J.Starks J.Starks J.Starks J.Starks J.Starks J.Starks J.Starks J.Starks J.Starks J.Starks J.Starks J.Starks J.Starks J.Starks J.Starks J.Starks J.Starks J.Starks J.Starks J.Starks J.Starks J.Starks J.Starks J.Starks J.Starks J.Starks J.Starks J.Starks J.Starks J.Starks J.Starks J.Starks J.Starks J.Starks J.Starks J.Starks J.Starks J.Starks J.Starks J.Starks J.Starks J.Starks J.Starks J.Starks J.Starks J.Starks J.Starks J.Starks J.Starks J.Starks J.Starks J.Starks J.Starks J.Starks J.Starks J.Starks J.Starks J.Starks J.Starks J.Starks J.Starks J.Starks J.Starks J.Starks J.Starks J.Starks J.Starks J.Starks J.Starks J.Starks J.Starks J.Starks J.Starks J.Starks J.Starks J.Starks J.Starks J.Starks J.Starks J.Starks J.Starks J.Starks J.Starks J.Starks J.Starks J.Starks J.Starks J.Starks J.Starks J.Starks J.Starks J.Starks J.Starks J.Starks J.Starks J.Starks J.Starks J.Starks J.Starks J.Starks J.Starks J.Starks J.Starks J.Starks J.Starks J.Starks J.Starks J.Starks J.Starks J.Starks J.Starks J.Starks J.Starks J.Starks J.Starks J.Starks J.Starks J.Starks J.Starks J.Starks J.Starks J.Starks J.Starks J.Starks J.Starks J.Starks J.Starks J.Starks J.Starks J.Starks J.Starks J.Starks J.Starks J.Starks J.Starks J.Starks J.Starks J.Starks J.Starks J.Starks J.Starks J.Starks J.Starks J.Starks J.Starks J.Starks J.Starks J.Starks J.Starks J.Starks J.Starks J.Starks J.Starks J.Starks J.Starks J.Starks J.Starks J.Starks J.Starks J.Starks J.Starks J.Starks J.Starks J.Starks J.Starks J.Starks J.Starks J.Starks J.Starks J.Starks J.Starks J.Starks J.Starks J.Starks J.Starks J.Starks J.Starks J.Starks J.Starks J.Starks J.Starks J.Starks J.Starks J.Starks J.Starks J.Starks J.Starks J.Starks J.Starks J.S	INTERCEPTIONS S.Shields Total	NG Ng	PUNT RETURNS R.Cobb (downed) (out of bounds) Total	KICK RETURNS R.Cobb T.Crabtree Total	ettes		FGs - PATS had blocke Net Punting Average TOTAL RETURN YARD No. and Yards Wickoff No. and Yards Kikoff No. and Yards Mister FURBLES Number and FILL GONLS Made-Af Kicking Made-Afternits Kicking Kicking Kicking Kicking Kicking Kicking Kicking Kicking Kicking K
<b>RUSHING</b> J.Starks R.Grant A.Rodgers R.Cobb J.Kuhn Total	<b>PASSING</b> A.Rodgers Total	<b>PASS R</b> G.Jenning D.Driver J.Nelson J.Starks J.Jones J.Finley Total	INTERC S.Shields Total	PUNTING T.Masthay Total	PUNT R R.Cobb (downed) (out of bc Total	KICK RE R.Cobb T.Crabtree Total	FUMBLES M.Burnett	Igi	FGs - No. TOTAL No. No. No. No. No. Rus Rus Kich Kich Kich FIELD Z RED-Z SAFEL TIME (
<b>~</b> ~ ~ ~ ~ ~ ~ ~ ~ ~ ~ ~ ~ ~ ~ ~ ~ ~ ~	₽₹₽		in α Ε			¥α⊢⊢	ĒZ P	_  .	
₽°°°°°°	<b>RT</b> 76.0 76.0	<b>e</b> ~~~~~~~~~~~~~~~~~~~~~~~~~~~~~~~~~~~~	<b>D</b> 0 0	<b>5</b> 42 <b>6</b>	<b>e</b> °°°°	<b>B</b> 0 0 0	Dut Bds	-	
	N			<b>0</b> ო ო	<b>ග</b> ලටට				Packets           7         7           12         12           12         12           12         12           12         12           12         399           13         303           13         303           12         13           13         33           13         33           13         12           13         12           14         544           544         544
13 13 <b>LG</b>		45 21 13 13 13 145 45 13 145	ن ن <b>د</b>	33 33 33	39 0 33 33 33 33 33 33 33 33 33 33 33 33 3	<b>LG</b> 26 26 26	<b>7ds</b>		
	<b>LG</b> 45 45			<b>81</b> 0 0	<u>0</u> -00-	<b>ပ္</b> ၀၀၀	O D D D D D D D D D D D D D D D D D D D		Visitor Visitor Visitor Visitor 10 22 22 22 22 22 22 22 22 22 22 22 22 22
<b>AVG</b> 5.3 5.0 0.0	<b>P</b> ° °	<b>AVG</b> 9.6 15.2 7.3 5.0 11.5	<b>AVG</b> -3.0 -3.0	<b>NET</b> 32.4 32.4	LL.	LL.			
	<b>SK/YD</b> 3/22 3/22	21 108433 211 108433 211 10843		Z co co	<b>AVG</b> 28.0 0.0 28.0	<b>AVG</b> 20.0 20.0	<b>e</b> °°°°		acks
St. Louis Rams           ATT         YDS           18         96           1         24           1         5           2         0           25         125		YDS 77 91 77 71 71 71 71 10 321	<b>YDS</b> -, -,	<b>AVG</b> 32.4 32.4			<b>Yds</b> 0 16 16 16	-	yards
t: Lou 11 25 25	<b>YDS</b> 321 321	<b>X</b> 0x04440 %	8		<b>YDS</b> 56 0 55	<b>YDS</b> 40 0 40	Own Rec Yds 0 -16 1 -16 -16	-	ENCY ENCY play and att. tr att. tr
St. I ATT 18 18 18 25 25	<b>CMP</b> 28 28	z	z	<b>YDS</b> 162 162	00++0	0000			NS Hhing Have Ave
	<b>H</b> 4 4 4 4	S	S	ი ი <b>ე</b>	ž	Ż	<b>FumLost</b>	⊻	DOW NEFFIC NEFFIC Sissing Sss-nu ASSII AP-IN AP-IN A P-IN A Period
	4	PASS RECEIVING 6.Salas D.Alexander D.Alexander B.Glbson S.Jackson S.Jackson C.Williams Total	INTERCEPTIONS C.Dahl Total		PUNT RETURNS A.Pettis (out of bounds) (fback) Total	KICK RETURNS 2.Porter (†back) fotal	<b>F</b> vanui		TOTAL FIRST DOWNS By Rushing By Passing By Pasning By Penatly THIRD-DOWN EFFICIENCY COURTH-DOWN EFFICIENCY TOTAL NET YARDS TOTAL NET YARDS TOTAL NET YARDS TOTAL NET YARDS TOTAL NET YARDS Average gain per offensive play TOTAL NET YARDS TOTAL NET YARDS TOT
n s n S n S	NG NG	n n n n n n n n n n n n n n n n n n n	CEP.	Ű.	bound	L SET	LES on ord 1anaw		By Rushing By Rushing By Rushing By Passing By Panaty. By Panaty. By Panaty. By Panaty. Data Untain Theorem Average gain Average and Average and Averag
RUSHING S.Jackson C.Williams B.Gibson S.Bradford Total	<b>PASSING</b> S.Bradford Total	PASS I G.Salas D.Alexar L.Kendri B.Gibsor S.Jackso C.Williar Total	INTER C.Dahl Total	<b>PUNTING</b> D.Jones Total	PUNT RETUF A.Pettis (out of bounds) (t'back) Total	KICK R Q.Porter (t'back) Total	FUMBLES F S.Jackson S.Bradford M.Hoomanawanui Toral		OTAI By F By F By F By F By F Aver Aver Tota Aver Aver Aver Cota Cota Cota Cota Cota Cota Cota Cota
T S.E.C.	<b>PAS:</b> S.Bra Total		∎ : P	<b>d</b> ⊡ P	д (; С, А <b>Р</b>	¥ơ∵≏	မ်ိဳးလ်လ်⊇်မြ	= L	

Sunday, Oct. 23, 2011. Attendance: 63,946. Time: 3:05. Weather: Indoors.	Green Bay Packers         Minnesota Vikings           ATT YDS         AVG         LG         TD         RUSHING         ATT         YDS         AVG         L           13         75         5.8         20         0         APterson         24         75         7.3         AVG         L           2         29         3.2         8         0         C.Ponder         4         31         7.8           2         3         3.0         0         Proder         4         31         7.8           2         8         0         0         Pridavin         2         8         4.0           1         1         1.0         1         0         T.Gerthart         1         4.0         7.0           2         4.1         1.0         1         0         T.Gerthart         1         4.0         7.0         7.0         7.0         7.0         7.0         7.0         7.0         7.0         7.6         7.0         7.8         7.8         7.8         7.8         7.8         7.8         7.8         7.8         7.8         7.8         7.8         7.8         7.8         7.9         7.0         7.8	20         114         4.4         20         0 (all         31         21         21         21           ATT CMP YDS SKYD TD         LG         IN         RT         PASSING         ATT CMP YDS SKYD TD         22         21         21         22         22           30         24         335         4/28         3         781         0 (46.5         7.0         0         13         219         2/2         2/2         2/2         2/2         2/2         2/2         2/2         2/2         2/2         2/2         2/2         2/2         2/2         2/2         2/2         2/2         2/2         2/2         2/2         2/2         2/2         2/2         2/2         2/2         2/2         2/2         2/2         2/2         2/2         2/2         2/2         2/2         2/2         2/2         2/2         2/2         2/2         2/2         2/2         2/2         2/2         2/2         2/2         2/2         2/2         2/2         2/2         2/2         2/2         2/2         2/2         2/2         2/2         2/2         2/2         2/2         2/2         2/2         2/2         2/2         2/2         2/2         2/2	PTIONS         NO         YDS         AVG         LG         TD         INTERCEPTIONS         NO         YDS         AVG         L           2         26         13.0         25         0         Total         0         0         0         0         0         0         0         0         0         0         0         0         0         0         0         0         0         0         0         0         0         0         0         0         0         0         0         0         0         0         0         0         0         0         0         0         0         0         0         0         0         0         0         0         0         0         0         0         0         0         0         0         0         0         0         0         0         0         0         0         0         0         0         0         0         0         0         0         0         0         0         0         0         0         0         0         0         0         0         0         0         0         0         0         0         0         0	2     42     21.0     2     42     0     M.Sherels     2     10     0.0     0     0       2     42     21.0     2     42     0     M.Sherels     2     12     6.0     0     10       2     42     21.0     2     42     0     Returns     2     12     6.0     0     10       NO     YDS     AVG     FC     LG     TD     RKIK RETURNS     NO     YDS     AVG     FC     LG       3     71     23.7     0     31     0     P.Havin     2     55     27.5     0     28       3     0     0     0     1     2     12     21.0     0     21       3     0     0     0     0     1.Booker     1     27     21.0     0     21	3     71     23.7     0     31     0     Returns     3     76     25.3     0     28       Own     Opp     Out     Own     Opp     O       FumLost Rec Vds TD FF Rec Vds TDBds     FumLost Rec Vds TD FF Rec Vds TDBd     1     1     0     0     1     0       1     1     0     0     0     0     1     0     0     1     0	Visitor         Home         Visitor         Home           TOTAL FIRST DOWNS         Eackers         Visitor         Nerror         Nerror           By Rushing         55         2         2         2         2           By Rushing         6         2         Nerror         Packers         Nings           By Rushing         1         1         1         2         29.8         29.8           By Paalty         1         1         1         1         2         29.8         29.8           By Paalty         1         1         1         1         2         29.8         29.8         29.8           By Paalty         1         1         1         1         1         1         29.8         29.8         29.8           COURTH-DOWN EFFICIENCY         0-0-0%         0-0-0%         0-0-0%         0-0         0         0         0         0         0         0         0         0         0         0         0         0         0         0         0         0         0         0         0         0         0         0         0         0         0         0         0         0         0
GREEN BAY 33, MINNESOTA 27 Mail of America Field at HHH Metrodome, Sunday, O	MINNEAPOLIS – Despite the disparate records, Aaron Rodgers and the Packers found plenty of competition from Christian Ponder in the fearless rookle's first start for the Vikings. Rodgers was up for the challenge again, and the detending Super Bowk champions still didn't flinch. Rodgers kept Green Bay unbeaten with three J. Starks touchdowns and 335 yards passing, holding off Minnesota 33-27 on Sunday. Ponder was picked off Ywice in the third quarter by Charles Woodson, who atmost grabbed a couple more interceptions, but he kept the Vikings R. Rodgers in it from start o finish after completion a 71-yard pass play to his first snat. Adrian Peterson helped him out by tushing 24 times for 775 yards and a touchdown for the Vikings (1-6), but James Starks put the game away R.Cobb with two big pans for first downs bord for the Zevers income for the Zevers (7-6), but James Starks put the game away B.Cobb with two big pans for first downs bord for the Zevers income for the Zevers (7-6), but James Starks put the game away B.Cobb with two big pans for first downs bord for the Zevers income for the Zevers (7-6), but James Starks put the game away B.Cobb with two big pans for first downs bord for the Zevers income for the Zevers (7-0), J.Kun			B 3 K Williams B 50 LAllen B 50 LAllen B 56 EJ. Henderson B 21 A.Allen B 21 A.Allen B 23 C.Griffin 35 H.Adulah Corrtin 35 H.Adulah 10 Lhouse, S 43	gs, file 44.JStarks, LB 51D Smith, LB 598 Lones, Dis Monte, Prixon, Dr. March, Smith, TE 81 A Quarkes, TE 82 R Taylor, TE 85, RB 44.JStarks, LB 51D Smith, LB 598 Lones, DE 94 LWMn, NY 95 H.Green, LB 97 V.Scoto, DE 98 C.Wilson, TE 80 Lones, DE 94 LWMn, NY 95 H.Green, LB 97 V.Scoto, DE 98 C.Wilson, DE 96 LONE, TE 80 LON	Wisting: $7$ $6$ $20$ $0$ $27$ $10$ $27$ $10$ $27$ $10$ $27$ $10$ $27$ $10$ $27$ $10$ $27$ $10$ $27$ $10$ $27$ $10$ $27$ $10$ $27$ $10$ $27$ $10$ $27$ $10$ $27$ $10$ $27$ $10$ $27$ $10$ $27$ $10$ $27$ $10$ $27$ $10$ $27$ $10$ $27$ $10$ $27$ $10$ $27$ $10$ $27$ $10$ $27$ $10$ $27$ $10$ $27$ $10$ $27$ $10$ $27$ $10$ $10$ $10$ $10$ $10$ $10$ $10$ $10$ $10$ $10$ $10$ $10$ $10$ $10$ $10$ $10$ $10$ $10$ $10$ $10$ $10$ $10$ $10$ $10$ $10$ $10$ $10$ $10$ $10$ $10$ <

	San Diego Chargers RUSHING ATT YDS AVG	t 19 83 1 3	ers 1 -1 -1	Total 21 85 4.0 PASSING ATT CMP VDS SK/VD TD 1.G	46 26 385 2/10 46 26 385 2/10	NO YDS AVG 8 96 12.0 141 20	4 14 201 4 79 19.8 1 59 14.8 5 5 5.0	R.MoMichael 1 3 3.0 3 J.Hester 1 2 2.0 2 Total 26 385 148 38	ERCEPTIONS NO YDS AVG I	Total 0 0.0 0	PUNTING         NO         YDS         AVG         NET         TB         IN2           M.Scifres         2         98         49.0         43.5         0         101         101         101         101         101         101         101         101         101         101         101         101         101         101         101         101         101         101         101         101         101         101         101         101         101         101         101         101         101         101         101         101         101         101         101         101         101         101         101         101         101         101         101         101         101         101         101         101         101         101         101         101         101         101         101         101         101         101         101         101         101         101         101         101         101         101         101         101         101         101         101         101         101         101         101         101         101         101         101         101         101         101         101<	PUNT RETURNS NO YDS AVG FC LG	2 23 11.5 0	URNS NO YDS AVG FC I	3 89 29.7 0 5 0 0.0 0 3 89 29.7 0	Own Opp ES FumLost Rec Yds TD FF Rec Yd 1 0 1 0 0 0	J.Hester 1 0 0 0 0 0 0 0 0 Total 2 0 1 0 0	Visitor Home Packers Chargers	FGs - PATs had blocked0-0 Net Punting Average	No. and Yards Punt Returns	No. and Yards Interception Returns		Passing		FIELD GUALS MAGe-Attempts		TIME OF POSSESSION		
n, Sunday, Nov. 6, 2011. Attendance: 68,908. Time: 3:18. Weather: Rain.	₽	13 66 5.1 20 0 8 52 6.5 25 0	4 16 4.0 6 1 2 2.0 2	136 5.2 25 SK/YD TD LG IN R1	26 21 247 4/15 26 21 247 4/15	YDS AVG LG TD 46 7.7 21 1 465 91.0 521 1	$\begin{array}{cccccccccccccccccccccccccccccccccccc$	90.0 90.0 91.0 11.8	PTIONS NO YDS AVG LG TI 2 116 58.0 76	43.0 43t 53.0 76	PUNTING         NO         YDS         AVG         NET         TB         IN20         LG           T.Masthay         2         108         54.0         42.5         0         55           Total         2         108         54.0         42.5         0         55	± ₽	) 1 0 0.0 0	RETURNS NO YDS AVG FC LG TI	R.Cobb 5 128 25.6 0 30 0 C.Woodson 1 9 9.0 0 9 0 Returns 6 137 22.8 0 30 0	Own         Opp         Out           FUMBLES         FumLost Rec Vds         TD         FF         Rec Vds         TDBds           C.Woodson         0         0         0         0         0         0         0         0         0         0         0         0         0         0         0         0         0         0         0         0         0         0         0         0         0         0         0         0         0         0         0         0         0         0         0         0         0         0         0         0         0         0         0         0         0         0         0         0         0         0         0         0         0         0         0         0         0         0         0         0         0         0         0         0         0         0         0         0         0         0         0         0         0         0         0         0         0         0         0         0         0         0         0         0         0         0         0         0         0         0         0         0         0	0 0 0 0 1 0 0 0 0	Visitor Home Packers Chargers	TOTAL FIRST DOWNS         21         28           By Rushing         8         5         8         5           RV Passing         10         20         20	6-10-60% 5-	TOTAL NETOWN EFFICIENCY U-1-0% U-0-0-0% TOTAL NETONA EFFICIENCY 368 460 TOTAL NETONA DATA TANDA DATA TANDA DATA DATA DATA	nsive play 6.6 ( <b>VG</b> 136		232	10 pass 4-15 247 26-21-0	7.7 Jchbacks 8-8-5	PUNTS Number and Average 2-54.0 2-49.0 Had Blocked 0 :		
GREEN BAY 45, SAN DIEGO 38 Quatcomm Stadiu		Yes, Rodgers had a lot to do with the Green Bay Packers remaining undefeated with a crazy 45-38 win over the staggering San Diego Chargers on Sunday.	Peptan and reamon Williams returned pickoms for fouchdowns in a span of six plays in the first quarter, and Peptan's second pick in the closing seconds seated the win for the Packers (8-0). Addrase completed of a 426 messes for 217 virte and matches NEL Leading Anal to 04 Th thermic Liab Andronicin messes of E virte to Termishand	rougers compreted at 10 rac passes for 241 years and fair instruct earung roug to 24 rp mows. The neu scoring passes of 3 years ro Jennificiaer Finley, 16 ordy Nelseu 21 to Laes Jones and 46 Greg Jennings. The Observed of A bencherkher earricht somen includes condisions of the Marchy Marchan in the Visions City, the of his	The original without a start or under strong in gata strong read or a pass at the tew for vers and on world ying at values only, when rivers inexplicitably furthed a snap in the final minute of equation. Reverses Sunday to the his career high, three of them to Vincent Jackson.			can traped or inter states note are to rein the game. Neues threw two pick-6s that gave the Packers a 21-7 lead. Desmond Bishop tipped a pass intended for tight end Antonio Gates and Peprah intercepted. He broke four tackles during his 40-yard return and	got a big brook by Ligh Antimews. On the next Chargers possession. Williams jumped a route for an interception and 40-yard TD return. Rivers and Mike Tolbert kept the Chargers in the game. Tolbert scored on an 8-yard run and, after the Chargers held the Packers on fourth-and-2	ie San Diego 36, Nixovak kicked a career-best 22-yard field goal to pull to 21-17. Amazingty, the Packers' next driver was just their third of the first haff. Atthough he was sacked twice. Rodgers moved the Packers to the San Diego Bedroe throwing a TD pass to Nelson, who hauled it in at the 1 and then rolled into the end zone for a 28-17 halftime lead.	After Rivers hit Gates with an 11-yard TD pass in the third quarter, Rodgers threw a perfect 21-yarder to Jones and then a 4-yarder to Jennings early in the fourth quarter to seemingly put away the game. OFFICIALS — Referee: Ciete Bisheman (34), the Judge: Jeff Seeman (45), Head Linesman: Tony Veteri (36); Field Judge: Buddy Horton (82); Immice Conth Declinor (50), Cieta Indeo, Conton Marcor (75), etc., Indeo, Conton Mice (141), Declevit, Disk, Died	umprie: datin bet enice (Joy), stue souge: dreg weger (Toy, taka souge: retrence wires (TTT), neprey Onicial. Dick breed STARTING LINEUPS	Green Bay Packers San Diego Char iense Contraction Con	NT 90 B.Raji LT 73 M.McNeill DT 90 LOLB 52 C.Matthews LG 69 T.Green OLB 98	C 61 UNardwick ILB 51 RG 65 LVasquez ILB 56 RT 65 JClary 0LB 99 TE 85 AGates LCB 23		GREEN BAY SUBSTITUTIONS —K 2 M.Crosby, P 8 T.Masthay, WR 18 R.Cobb, GB 22 P.Lee, CBYS 24 J.Bush, FB 30 J.Kuhn, RB 33 B.Saine, S 343 Malanings, RB 44JStarks, LB 56 J.Smith, LB 56 F.Zombo, LB 59 B.Jones, LS 61 B.Goode, CJ 62 S. 42 M.Bush, FB 32 N.Taylor, TE 83 T Crattrian TE 341 Nutlinisme, MR 27 I Netern WD 80 J Income TE 04 J Income TE 04 Come of CG 25 CE 20 D.	z, tro 4. Uwinalis, who for unweaking we so avoites, tre sy 4. Writt, MT 30 ft. defett, be 30 €. Wilsoft. P. <b>PLAY</b> = 0.08 100 M.F.(Mnn, 176 / 78 0. Steprod. IMACTIVES — CB 31 D.House, LB 49 K.Francois, LB 57 J.Lattimore, G/T 73 uez, T 76 6. C.(fitton, DE 96 M.Neal, LB 97 V.So'óto.	FIELD GOALS (made ( ) & missed) M.Crosby (47)	1         2         3         4         OT         Total           Green Bay Packers         21         7         7         3         14         0         45           San Diego Chargers         7         10         7         14         0         45	Otr Time Play Description (Extra Point) (Drive Info) 1 10:37 V.Jackson 23 vd. pass from PRvers I/N Novak kick) (8-80, 4:28) 1 10:37 V.Jackson 23 vd. pass from PRvers I/N Novak kick) (8-80, 4:28)	5:40 1:52	2 14.08 ML IODERT 80. IUN NUVAK NGK) (b-6b. 2:44) 2 5.48 MLovak 52 yd. Field Gaal (10-6b. 2:44) 2 0.18 J.MLstor 15 yd. Jaesd Form (1741-55 6:45) vick) (12-74, 5:30) 2 0.18 MCroson, 47-wir field Form (1741-55 6:45) vick) (12-74, 5:30) 3 17 3	13:00	10:27	GREEN BAY DEFENSIVE STATISTICS (official)	A 1 10 10 00 00 11 11 10 10 10 10 10 10 1	1         0         6         0-0         0         1         0         0         0         0         0         0         0         0         0         0         0         0         0         0         0         0         0         0         0         0         0         0         0         0         0         0         0         0         0         0         0         0         0         0         0         0         0         0         0         0         0         0         0         0         0         0         0         0         0         0         0         0         0         0         0         0         0         0         0         0         0         0         0         0         0         0         0         0         0         0         0         0         0         0         0         0         0         0         0         0         0         0         0         0         0         0         0         0         0         0         0         0         0         0         0         0         0         0         0         0         0	2         5         1-1         6         0         0-0         1         C.Wlison         1         0         1         0-0         0         0         0         0         0         0         0         0         0         0         0         0         0         0         0         0         0         0         0         0         0         0         0         0         0         0         0         0         0         0         0         0         0         0         0         0         0         0         0         0         0         0         0         0         0         0         0         0         0         0         0         0         0         0         0         0         0         0         0         0         0         0         0         0         0         0         0         0         0         0         0         0         0         0         0         0         0         0         0         0         0         0         0         0         0         0         0         0         0         0         0         0         0         0

Weather:         47 F, Humidity:         68 percent, Wind:         SW 13 mph         GAME         9           s         avc         LG         TD         Instants         Instants	SING         ATT CMP         YDS         SKYD         TD           Glars         30         23         250         372         4         25           In         2         2         38         0/0         0         31           In         2         2         38         0/0         0         31           In         2         2         38         0/0         0         31           In         32         255         288         3/22         4         31           Son         00         705         AVG         0         31           Son         00         72         22         36         120           Son         36         122         36         122         36         120           Son         36         12         223         36         120         107           Son         3         36         120         37         145         117           Index         3         36         120         9         9         9         127           Son         3         37         17         9         9         145         117	25 288 11.5 PTIONS NO YDS AVG 1 1 21 21.0 NO YDS AVG NET 7B 1 2 99 49.5 43.0 0 2 99 49.5 43.0 0 2 99 49.5 43.0 0 1 1 0 0.0 1 4 80 20.0 1	KICK RETURNS         NO         VDS         AVG         FC         LG         TD           R.Cobb         2         76         38.0         0         55         0           Total         2         76         38.0         0         55         0           Total         2         76         38.0         0         55         0           Total         2         76         38.0         0         55         0           Methods         Own         Own         Opp         Opt         Out         0         0         0         0         0         0         0         0         0         0         0         0         0         0         0         0         0         0         0         0         0         0         0         0         0         0         0         0         0         0         0         0         0         0         0         0         0         0         0         0         0         0         0         0         0         0         0         0         0         0         0         0         0         0         0         0         0	3         1         1         0         0         0         0         0         0         0         0         0         0         0         0         0         0         0         0         0         0         0         0         0         0         0         0         0         0         0         0         0         0         0         0         0         0         0         0         0         0         0         0         0         0         0         0         0         0         0         0         0         0         0         0         0         0         0         0         0         0         0         0         0         0         0         0         0         0         0         0         0         0         0         0         0         0         0         0         0         0         0         0         0         0         0         0         0         0         0         0         0         0         0         0         0         0         0         0         0         0         0         0         0         0         0         0	FUMBLES Number and Lost         1-0         3-1           FUNCHDOWNS         1         6           Rushing         1         6           Passing         0         4           Passing         0         4           Passing         0         4           Rushing         1-1         6           Rushing         0         4           Passing         0         4           Rushing         1-1         6           Kicking Made-Attempts         1-1         6-6           Kicking Made-Attempts         1-1         6-6           Kicking Made-Attempts         1-1         6-6           RED-ZONE EFFICIENCY         1-1-100%         4-5-80%           GOAL-TO-GO EFFICIENCY         1-1-100%         2-3-67%           SAFETIES         0         2           INAL OF POSSESSION         26:42         33:18
Monday, Nov. 14, 2011. Attendance: 70,519. Time: 2:56. Weather: 47 F, Humid.           d. actually.         Minnesota Vikings           d. actually.         Minnesota Vikings           be unstoppable.         Minnesota Vikings           Arr         YDS         Avg         LG         TD           PHarvin         3         14         51         36         11         0           rety time he took off running.         L.Booker         2         17         8.0         7         0           interception. Rodgers threw a         L.Booker         2         1         6         6         6         0	SING         ATT         CMP         VDS         SKVD         TD         LG           34         16         190         3/28         0         33           34         16         190         3/28         0         33           34         16         190         3/28         0         33           37         15         37         21         16           Vin         52         AVG         33         33         33           Avin         33         37         163         33         33         33         33         33         33         33         33         33         33         33         33         33         33         33         33         33         33         33         33         33         33         33         33         33         33         33         33         33         33         33         33         33         33         33         33         33         33         33         33         33         33         33         33         33         33         33         33         33         33         33         34         34         10         10	Total         16         190         11.9         33         0           INTERCEPTIONS         NO         VDS         AVG         LG         TD           Total         0         VDS         AVG         LG         TD           Total         0         0         0.0         0         0         0           EXRUNE         6         263         43.8         30.5         0         3         53           Total         6         263         43.8         30.5         0         3         53           Total         6         263         43.8         30.5         0         3         53           PUNT RETURNS         NO         VDS         AVG         FC         LG         TD           M.Sherels         2         13         6.5         0         8         0         70           Total         2         13         6.5         0         8         0         70		Other         Other <th< td=""><td>Areage and mericine plays         54         54           NET VARDS RUSHING         104         54           NET VARDS RUSHING         104         54           NET VARDS RUSHING         104         54           Total Rushing Plays         22         31           Average gain per rushing play         2.7         3.7           Tackles for a loss-number and yards         2.7         3.7           Ner YARDS PASSING         102         2.86           Times throw - yards lost att: to pass         3.2         266           Times throw - yards bassing         3.416-1         32.25-0           Gross yards passing         3.416-1         32.25-0           RCKOFFS Number-In EZ-Touchbacks         2.4-1         8.45           PUNTS Number and Average         6.43.8         2.95-0           Had Blocked         0         0         0</td></th<>	Areage and mericine plays         54         54           NET VARDS RUSHING         104         54           NET VARDS RUSHING         104         54           NET VARDS RUSHING         104         54           Total Rushing Plays         22         31           Average gain per rushing play         2.7         3.7           Tackles for a loss-number and yards         2.7         3.7           Ner YARDS PASSING         102         2.86           Times throw - yards lost att: to pass         3.2         266           Times throw - yards bassing         3.416-1         32.25-0           Gross yards passing         3.416-1         32.25-0           RCKOFFS Number-In EZ-Touchbacks         2.4-1         8.45           PUNTS Number and Average         6.43.8         2.95-0           Had Blocked         0         0         0
GREEN BAY. Was Aaron Rodgers was just fine sharing the spotlight with the Green Bay Packers' defense. Thrilled, <b>Monday, Nov. 14, 2011.</b> GREEN BAY. Was Aaron Rodgers was just fine sharing the spotlight with the Green Bay Packers' defense. Thrilled, actually. If the Packers maly payed to their potential against the division ivval Vikings and a for the averse franking by with an interception and limiting running back Adrian Peresson to 15 yards and a touchoown. The Vikings' defense did its best to rough up Rodgers, sacking him three times and hitting him hard virtually every time he took off running. The Vikings' defense did its best to rough up Rodgers, sacking him three times and hitting him hard virtually every time he took off running. The Pressure did its best to rough up Rodgers, work was 23 of 30 for 250 yards without an interception. Rodgers threw a Defensive end off force any uncharacteristic miskless from Ran Kan for the Autochown.		The Packers forced and the purit but and the Whon some more under Packers territory. Cobb then made up for the Resers forced and the purit a s-yar and the Whong recovered deep in Packers territory. Cobb then made up to find and the Whong recovered deep in Packers territory. Cobb then made up to find and the Whong recovered deep in Packers territory. Cobb then made up to find and the Whong recovered deep in Packers territory. Cobb then made up to find and the Whong recovered deep in Packers territory. Cobb then made up to find and the Whong recovered deep in Packers territory. Cobb then made up to the recision drive, finishing it off with a s-yar up to a 31-7 lead. Undee: I and up to a 31-7 lead. Undee: I and up to the Packers at midfledi. Rodgers led yet another precision drive, finishing it off with a s-yar up to a 31-7 lead. Undee: I and up to the Packers at midfledi. Rodgers led yet another precision drive, finishing it off with a s-yar up to the made up to the term of the term to term to the term to the ter	RT         71         71         71         71         71         71         71         71         71         71         71         71         71         71         71         71         71         71         71         71         71         72         81         71         80         71         80         71         80         71         80         71         80         71         80         71         80         71         80         71         71         72         80         73         71         80         71         72         80         73         73         73         73         73         73         74         70         71         71         71         71         72         74         74         74         74         74         74         74         74         74         74         74         74         74         74         74         74         74         74         74         74         74         74         74         74         74         74         74         74         74         74         74         74         74         74         74          74         74         74<	Minnesota Vikings Green Bay Packers Green Bay Packers <b>Chr Time</b> Play Description (Extra Point) (Driv 1 3:42 5:202 G.Jennings 24 vd. parst from A.Rodgers (M.C 2 3:0:45 3 6:21 J.Nelson 17 vd. pass from A.Rodgers (M.C 3 6:21 J.Nelson 17 vd. pass from A.Rodgers (M.C 3 6:21 J.Nelson 4 vd. pass from A.Rodgers (M.C 4 4:27 M.Flynn 3 vd. run (M.Cnsby kick) (9:66.	GREEN BAY DEFENSIVE STATISTICS (official)           UT A TELTT Set QBH FF FB Int PD DBishop         UT A TELTT Set QBH FF FB Int PD CWoolson         UT A TELTT Set QBH FF FB Int PD Attack         UT A TELTT Set QBH FF FB Int PD CWoolson         0         0         0         0         0         0         0         0         0         0         0         0         0         0         0         0         0         0         0         0         0         0         0         0         0         0         0         0         0         0         0         0         0         0         0         0         0         0         0         0         0         0         0         0         0         0         0         0         0         0         0         0         0         0

ty: 66 percent, Wind: N 7 mph GAME10	Green Bay Packers BIISHING ATT VDS AVG IG TD	11 38 3.5 5 28 5.6 5 28 5.6	ay 4 16 4. 1 6 6.	 ATT CMP YDS SKYD TD LG IN	4 23 299 2/12 3 40t 4 23 299 2/12 3 40t	ECEIVING NO YDS	6 53 88.8 1/ 2 72 18.0 35 6 3.0 4 4 35	302		Total 23 299 13.0 40t 3 INTERCEPTIONS NO VDS AVG LG TD	2 28 14.0 28 2 28 14.0 28	PUNTING         NO         YDS         AVG         NET         TB         IN20         LG           T.Masthay         3         163         54.3         42.3         1         1         63           Total         3         163         54.3         42.3         1         1         63	RETURNS NO YDS AVG FC I	R.Cobb 2 69 34.5 1 55 0	Returns 2 69 34.5 1 55 0 KICK DETILIDAIS NO XOS AVG EC 1.6 TD	3 51 17.0 0 21	(downed) 1 0 0.0 0 0 0 (tback) 1 0 0.0 0 0 (tback) 3 51 17.0 0 21 0 Returns 3 51 17.0 0 21 0	Own Opp	FUMBLES FumLost Hec Yds ID Frec Yds IDBds T.Masthay 2 0 1 0 0 0 0 1 Total 2 0 1 0 0 0 0 1 Viceitor Homo	ď	 23 16	No. and Yarus Nekoli Returns		1	EXTRA POINTS Made-Attempts	Passing Made-Attempts0-1 0-0 Passing Made-Attempts0-1 0-0	RED-ZONE EFFICIENCY	<b>SAFETIES</b>		
, Sunday, Nov. 20, 2011. Attendance: 70,498. Time: 3:13. Weather: 32 F, Humidity: 66 percent, Wind: N 7 mph	د ا	<u>~</u> ~~	0.0 C	ATT CMP YDS SK/YD TD LG IN	28 342 2/8 2 3/ 2 90 28 342 2/8 2 37 2 90	YDS AVG 1 132 14.7 0,05 14.0	2 75 15.0 21 2 7 3.5 5 2 7 3.5 5 5 5	1 20 20.0 1 10 10.0 10.0 10.0 10	6.0 1.0	28 342 12.2 37 27 28 342 12.2 37 24 25 27 25 25 25 25 25 25 25 25 25 25 25 25 25	1 7 7.0 7 7.0 7 7.0	PUNTING NO YDS AVG NET TB IN20 LG M.Koenen 3 140 46.7 23.7 0 1 53 Total 3 140 46.7 23.7 0 1 53	T RETURNS NO YDS AVG FC LG	P.Parker 1 16 16.0 0 16 0 (downed) 1 0 0.0 0 0 0 (f*hae/t) 1 0 0.0 0 0 0	1 16 16.0 0 BETHRNG NO VDS AVG EC	6 152 25.3 0 31	Returns 6 152 25.3 0 31 0	Own Opp	FUMBLES         FumLost Rec Vas         ID         Frec Vas         ID Bds           P.Parker         1         0         0         0         1           Total         1         0         0         0         0         1	å	17	FICIENCY 0-11-43% /-1.2-2 FICIENCY 0-1-0% 1-1-10 AFE	Total Offensive Plays 5/0 5/0 5/0 5/0 5/0 5/0 5/0 5/0 5/0 5/0	121	shing play 6.1 umber and yards 3-7	334 2-8	342 38-28-2	8.4 <b>Jchbacks</b> 6-4-1	PUNTS Number and Average 3-46.7 3-54.3 Had Blocked 0 0	
GREEN BAY 35, TAMPA BAY 26 Lambeau Field, Sunday, Nov. 20, 2011. J	GREEN BAY, Wis Aaron Rodgers missed a few more throws than he usually does, and even threw an interception with the game still in doubt. He ints wasn't at his best analies the Tamna Bay Burcraneers on Sunday until he absolutely had to he				ccaneers trailed by only rour points and seemed to have some momentum when they tried a surprise onside kick before halfitme. After view gave the ball to Green Bay at the Tampa Bay 38-yard line, Rodgers drove for a 5-yard touchdown to Nelson that gave the Packers a	offensive pass interference. The	Buccaneers settled for a 32-yard field goal by Connor Barth. The Buccaneers defense got a stop, and Freeman directed an eight-play, 91-yard scoring drive that ended with a 9-yard touchdown pass to Mike Millione.	a Bay tried to the it with a 2-point conversion, but Winslow who had a pair of big gains on the drive dropped a catchable ball in the	end zone. Packers running back James Starks did the majority of the work in an eight-play, 85-yard scoring drive that ended with a 2-yard touchdown run hy tytes.	eption to Elbert Mack only Rodgers' fourth pick this season and Freeman	threw a <i>Sr-Yard</i> pass to Arrelious Bein to set up increand-goal at the 2. Freeman then threw a touchdown to Dezmon Briscoe and the Buccaneers kicked the extra point to cut the Packers' lead to 28-26 with 4:25 left. Tampa Bay tried another onside kick, but the Packers recover and Pdolers found Melson to put the game away.	OFFICIALS — Referee: Alberto Riveron (57); Line Judge: Ron Phares (10); Head Linesman: Jim Mello (48); Field Judge: Steve Zimmer (33); Umpire: Scott Dawson (70); Side Judge: Jimmy DeBell (58); Back Judge: Gregory Steed (12); Replay Official: Bob Boylston	STARTING LINEUPS av Buccaneers Green E	iense Defense Offense Def M.Williams LE 71 M.Bennett WR 85 G.Jennings LDE 791 Deen DT 92 Price NT 901	76 J.Zuttah DT 95 A.Haynesworth LG 70 T.Lang RDE 52 H 52 J.Faine RE 94 A.Clayborn C 63 S.Wells DOLB 50 C	75 UJJOSEPIN SLE 36 UJBACK HG 71 JJOSEPIN BLE 35 1 65 JTrueblood MLE 59 MJESter RT 75 B.Bulaga MLE 33 1 66 Virtuation MLE 59 MJESter 75 10 17-12 0010 54	LGB         25         A.Laub         LE         80         J.Finely         NLD         21         LSU and Ban           REB         20         T.Barber         TE         80         T.Chattree         NCD         87         CW004500           3CB         31         E.Boggers         WR         87         D.Driver         RCB         37         CW004500           3CB         31         E.Boggers         WR         87         D.Driver         RCB         37         UNIBIANS           S         56         J.Driver         RCB         37         UNIBIANS         SS         50         Dentah	FS 42 M.Burnett	GREEN BAY SUBSTITUTIONS —K 2 M.Crosby, P 8 T.Masthay, WR 18 R.Cobb, CB 22 P.Lee, CB/S 24 J.Bush, FB 30 J.Kuhn, FB 33 B.Saine, CB 37 S.Shieds, S 34 M.Janning, FB 44 J.Stark, EB 51 D.Smith, LB 559 Lones, LS 61 B.Goode, C/G 62 E.Dietrich-Smith, TE 81 A.Quarless, T E 82 R.Taylor, WR 87 J.Nelson, WR 89 J.Jones, DE 94 J.Wynn, DE 96 M.Neal, LB 97 V.So'oto, DE 98 C.Wilson, DID NOT PLAY — 08 10 M.Flynn, 1/G 78 D.Shierdo, IMACTIVES — CB 31 D.House, LB 49 R.Francois, LB 57 J.Lattimore, LB 58 F.Zombo, G/T 73 R.Dominguez, T 76 C.Glifton, TE 84 D.Williams.	C Barth (23) (22) FIELD GOALS (made ( ) & missed) M Creebu 2001	VSILUR: Lampa Bay buccaneers 0 10 3 13 0 26 HOME: Green Bay Packers 7 14 0 14 0 35	Otr Time	ers 2 13:44 L.Buont 54 yd. run (C.Barth iko) (2-82, 0:58). ers 2 13:24 L.Buont 54 yd. run (C.Barth iko) (2-82, 0:58). ers 2 3:52 C.Barth 23 yd. Field Goal (12-75, 7:03).	4500	4 7.42 J.Kum Zyd. yun (M.K.Say kek) (255, 525) 4 7.42 J.Kum Zyd. yun (M.K.Say kek) (255, 525) 4 4.25 D.Briscoe 2 yd. pass from J.Freeman (C.Barth kick) (5-50, 1:21)		UT A TELTT Sok OBH FF FR Int PD 6 5 1 11 1-3 1 0 0 0-0 0 C.Matthews 2 0 0 2 0-0 4 0 0 0-0	0         1         9         0         1         0         0         0         0         0         0         0         0         0         0         0         0         0         0         0         0         0         0         0         0         0         0         0         0         0         0         0         0         0         0         0         0         0         0         0         0         0         0         0         0         0         0         0         0         0         0         0         0         0         0         0         0         0         0         0         0         0         0         0         0         0         0         0         0         0         0         0         0         0         0         0         0         0         0         0         0         0         0         0         0         0         0         0         0         0         0         0         0         0         0         0         0         0         0         0         0         0         0         0         0         0         0	4         5         0         9         0-1         2         0         0-10         0         B.Jones         1         0         0         1         0         0         1         0         0         1         0         0         1         0         0         0         1         0         0         1         0         0         1         0         0         1         0         0         1         0         0         1         0         0         1         0         0         1         0         0         1         0         0         1         0         0         1         0         0         1         0         0         1         0         0         1         0         0         1         0         0         1         0         0         1         0         0         1         0         0         1         0         0         1         0         0         1         0         0         1         0         0         1         0         0         1         0         1         0         0         1         0         0         1         0         1 <t< td=""><td>2 1 5 0-0 0 0 0-0 1 Totals 51 18 3 69 2-8 9 0 0 2-28 2 0 5 1-5 0 0 0-0 1 Totals 51 18 3 69 2-8 9 0 0 2-28</td></t<>	2 1 5 0-0 0 0 0-0 1 Totals 51 18 3 69 2-8 9 0 0 2-28 2 0 5 1-5 0 0 0-0 1 Totals 51 18 3 69 2-8 9 0 0 2-28

GAME 11	Detroit Lions ATT YDS AVG L 7 39 5.6 7 36 5.1	M.Stathord 4 31 7.8 22 0 K.Williams 2 19 9.5 16 1 M.Bufeson 1 11 110 11 0 Total 21 136 6.5 22 1	PASSING         ATT CMP YDS         SK/YD         TD         LG         IN         RT           MiStafford         45         32         276         1/3         1         23         66.5           Total         45         32         276         1/3         1         23         66.5	PASS RECEIVING         NO         VDS         AVG         LG         TO           Millensis         5         39         7.8         15         0         0           Millensis         5         39         7.8         15         0         0         15         0           Millensis         5         39         7.8         12         23         1         1         1         0         1         1         0         1         1         0         1         1         1         1         1         1         1         1         1         1         1         1         1         1         1         1         1         1         1         1         1         1         1         1         1         1         1         1         1         1         1         1         1         1         1         1         1         1         1         1         1         1         1         1         1         1         1         1         1         1         1         1         1         1         1         1         1         1         1         1         1         1         1	1 13 13.U 32 276 8.6	<u>ه</u>	4	PUNT RETURNS NO         YDS         AVG         FC         LG         TD           SLogan         1         -2         -2.0         2         0         0         0         0         0         0         0         0         0         0         0         0         0         0         0         0         0         0         0         0         0         0         0         0         0         0         0         0         0         0         0         0         0         0         0         0         0         0         0         0         0         0         0         0         0         0         0         0         0         0         0         0         0         0         0         0         0         0         0         0         0         0         0         0         0         0         0         0         0         0         0         0         0         0         0         0         0         0         0         0         0         0         0         0         0         0         0         0         0         0         0         0         0 <t< th=""><th>KICK RETURNS         VDS         AVG         FC         LG         TD           S.Logan         4         113         28.3         0         33         0           R.Davis         1         16         16.0         0         16         0           (Pack)         1         0         0.0         0         0         0         0</th><th>Yds TD FF Rec Yd 3 0 0 0</th><th>0 0 0 1 0 0 1 3 0 1 0 0</th><th>Visitor Home Packers Lions FGs - PATs had blocked</th><th>(inot inc. kickoris)37.8         3           is:         1-(-2)           is:         3-45           irms         3-45           Fettums         3-45           Vards         3-8           Vards         7-54           ost         7-54</th><th>Rushing         3         2           Rushing         1         1           Passing         2         1           Passing         2         1           Ricking Made-Attempts         2         1           Passing Made-Attempts         3         1-1           Passing Made-Attempts         3-3         1-1           Passing Made-Attempts         2-2         0-0           FIELD GOALS Made-Attempts         2-2         0-1           RED-ZONE EFFICIENCY         2-4-50%         2-2-100%           SAFETIES         0         0         0           SAFETIES         0         1-1-10%         1-1-10%           TIME OF POSSESSION         22100%         15/140%         1-1-10%</th></t<>	KICK RETURNS         VDS         AVG         FC         LG         TD           S.Logan         4         113         28.3         0         33         0           R.Davis         1         16         16.0         0         16         0           (Pack)         1         0         0.0         0         0         0         0	Yds TD FF Rec Yd 3 0 0 0	0 0 0 1 0 0 1 3 0 1 0 0	Visitor Home Packers Lions FGs - PATs had blocked	(inot inc. kickoris)37.8         3           is:         1-(-2)           is:         3-45           irms         3-45           Fettums         3-45           Vards         3-8           Vards         7-54           ost         7-54	Rushing         3         2           Rushing         1         1           Passing         2         1           Passing         2         1           Ricking Made-Attempts         2         1           Passing Made-Attempts         3         1-1           Passing Made-Attempts         3-3         1-1           Passing Made-Attempts         2-2         0-0           FIELD GOALS Made-Attempts         2-2         0-1           RED-ZONE EFFICIENCY         2-4-50%         2-2-100%           SAFETIES         0         0         0           SAFETIES         0         1-1-10%         1-1-10%           TIME OF POSSESSION         22100%         15/140%         1-1-10%
ance: 66,263. Time: 3:08. Weather: Indoors.	Green Bay Packers         LG         TD           NG         ATT         YDS         AVG         LG         TD           6         20         3.3         6         0         1           4         19         4.8         12         0         1	B.Same 2 10 5.0 6 0 N.M.Mhn 5 1.0 1 1.0 1 N.M.Mhn 5 1.0 1 1.0 1 N.M.Mhn 5 2.0 1 1.0 1 N.M.M.M.M.M.M.M.M.M.M.M.M.M.M.M.M.M.M.M	PASSING         ATT CMP YDS         SKYD TD         LG         IN         RT         I           A.Rodgers         33         22         307         2/11         2         65t         0         116.6         1           Total         33         22         307         2/11         2         65t         0         116.6         1           Total         33         22         307         2/11         2         65t         0         116.6         1	Tecening No YDS AVG LG LG TO YDS AVG LG	307 14.0 65t 2	NO         YDS         AVG         LG         TD           1         7         7         7         7         0           1         1         1         1         1         0         1         0           1         1         1         1         1         1         1         0         1         0           3         8         2.7         7         0         0         0         0         0         0         0         0         0         0         0         0         0         0         0         0         0         0         0         0         0         0         0         0         0         0         0         0         0         0         0         0         0         0         0         0         0         0         0         0         0         0         0         0         0         0         0         0         0         0         0         0         0         0         0         0         0         0         0         0         0         0         0         0         0         0         0         0         0	5 207 41.4 37.8 1 4 55	PUNT RETURNS NO         YDS         AVG         FC         LG         TD         R           R.Cobb         1         -2         2.0         1         -2         0         0         0         0         0         0         0         0         0         0         0         0         0         0         0         0         0         0         0         0         0         0         0         0         0         0         0         0         0         0         0         0         0         0         0         0         0         0         0         0         0         0         0         0         0         0         0         0         0         0         0         0         0         0         0         0         0         0         0         0         0         0         0         0         0         0         0         0         0         0         0         0         0         0         0         0         0         0         0         0         0         0         0         0         0         0         0         0         0         0         0 <t< th=""><th>KICK RETURNS         NO         YDS         AVG         FC         LG         TD         I           R.Cobb         2         45         22.5         0         26         0         0         0         0         0         0         0         0         0         0         0         0         0         0         0         0         0         0         0         0         0         0         0         0         0         0         0         0         0         0         0         0         0         0         0         0         0         0         0         0         0         0         0         0         0         0         0         0         0         0         0         0         0         0         0         0         0         0         0         0         0         0         0         0         0         0         0         0         0         0         0         0         0         0         0         0         0         0         0         0         0         0         0         0         0         0         0         0         0         0         <td< th=""><th>J         J         J         J         J         J         J         J         J         J         J         J         J         J         J         J         J         J         J         J         J         J         J         J         J         J         J         J         J         J         J         J         J         J         J         J         J         J         J         J         J         J         J         J         J         J         J         J         J         J         J         J         J         J         J         J         J         J         J         J         J         J         J         J         J         J         J         J         J         J         J         J         J         J         J         J         J         J         J         J         J         J         J         J         J         J         J         J         J         J         J         J         J         J         J         J         J         J         J         J         J         J         J         J         J         J         J</th><th>Total 1 0 1 0 0 0 0 0 0 0 0</th><th>Visitor Home Packers Lions TOTAL FIRST DOWNS 18 23 F</th><th>3 7 1 1 15 15 NCY 2-10-20% 5-10-50% 349 409 1 349 67 1</th><th>45-323 45-323 45-323 45-323 45-323 45-323 45-323 45-323 45-323 45-323 45-323 45-323 45-323 45-323 45-323 45-323 45-323 45-323 45-323 45-323 45-323 45-323 45-323 45-323 45-323 45-323 45-323 45-323 45-323 45-323 45-323 45-323 45-323 45-323 45-323 45-323 45-323 45-323 45-323 45-323 45-323 45-323 45-323 45-323 45-323 45-323 45-323 45-323 45-323 45-323 45-323 45-323 45-323 45-323 45-323 45-323 45-323 45-323 45-323 45-323 45-323 45-323 45-323 45-323 45-323 45-323 45-323 45-323 45-323 45-323 45-323 45-323 45-323 45-323 45-323 45-323 45-323 45-323 45-323 45-323 45-323 45-323 45-323 45-323 45-323 45-323 45-323 45-323 45-323 45-323 45-323 45-323 45-323 45-323 45-323 45-323 45-323 45-323 45-323 45-323 45-323 45-323 45-323 45-323 45-323 45-323 45-323 45-323 45-323 45-323 45-323 45-323 45-323 45-323 45-323 45-323 45-323 45-323 45-323 45-323 45-323 45-323 45-323 45-323 45-323 45-323 45-323 45-323 45-323 45-323 45-323 45-323 45-323 45-323 45-323 45-323 45-323 45-323 45-323 45-323 45-323 45-323 45-323 45-323 45-323 45-323 45-323 45-323 45-323 45-323 45-323 45-323 45-323 45-323 45-323 45-323 45-323 45-323 45-323 45-323 45-323 45-323 45-323 45-323 45-323 45-323 45-323 45-323 45-323 45-323 45-323 45-323 45-323 45-323 45-323 45-323 45-323 45-323 45-323 45-323 45-323 45-323 45-323 45-323 45-323 45-323 45-323 45-323 45-323 45-323 45-323 45-323 45-323 45-323 45-323 45-323 45-323 45-323 45-323 45-323 45-323 45-323 45-323 45-323 45-323 45-323 45-323 45-323 45-323 45-323 45-323 45-323 45-323 45-323 45-323 45-323 45-323 45-323 45-323 45-323 45-323 45-323 45-323 45-323 45-323 45-323 45-323 45-323 45-323 45-323 45-323 45-323 45-323 45-323 45-323 45-323 45-323 45-323 45-323 45-323 45-323 45-323 45-323 45-323 45-323 45-323 45-323 45-323 45-323 45-323 45-323 45-323 45-323 45-323 45-323 45-323</th></td<></th></t<>	KICK RETURNS         NO         YDS         AVG         FC         LG         TD         I           R.Cobb         2         45         22.5         0         26         0         0         0         0         0         0         0         0         0         0         0         0         0         0         0         0         0         0         0         0         0         0         0         0         0         0         0         0         0         0         0         0         0         0         0         0         0         0         0         0         0         0         0         0         0         0         0         0         0         0         0         0         0         0         0         0         0         0         0         0         0         0         0         0         0         0         0         0         0         0         0         0         0         0         0         0         0         0         0         0         0         0         0         0         0         0         0         0         0         0 <td< th=""><th>J         J         J         J         J         J         J         J         J         J         J         J         J         J         J         J         J         J         J         J         J         J         J         J         J         J         J         J         J         J         J         J         J         J         J         J         J         J         J         J         J         J         J         J         J         J         J         J         J         J         J         J         J         J         J         J         J         J         J         J         J         J         J         J         J         J         J         J         J         J         J         J         J         J         J         J         J         J         J         J         J         J         J         J         J         J         J         J         J         J         J         J         J         J         J         J         J         J         J         J         J         J         J         J         J         J         J</th><th>Total 1 0 1 0 0 0 0 0 0 0 0</th><th>Visitor Home Packers Lions TOTAL FIRST DOWNS 18 23 F</th><th>3 7 1 1 15 15 NCY 2-10-20% 5-10-50% 349 409 1 349 67 1</th><th>45-323 45-323 45-323 45-323 45-323 45-323 45-323 45-323 45-323 45-323 45-323 45-323 45-323 45-323 45-323 45-323 45-323 45-323 45-323 45-323 45-323 45-323 45-323 45-323 45-323 45-323 45-323 45-323 45-323 45-323 45-323 45-323 45-323 45-323 45-323 45-323 45-323 45-323 45-323 45-323 45-323 45-323 45-323 45-323 45-323 45-323 45-323 45-323 45-323 45-323 45-323 45-323 45-323 45-323 45-323 45-323 45-323 45-323 45-323 45-323 45-323 45-323 45-323 45-323 45-323 45-323 45-323 45-323 45-323 45-323 45-323 45-323 45-323 45-323 45-323 45-323 45-323 45-323 45-323 45-323 45-323 45-323 45-323 45-323 45-323 45-323 45-323 45-323 45-323 45-323 45-323 45-323 45-323 45-323 45-323 45-323 45-323 45-323 45-323 45-323 45-323 45-323 45-323 45-323 45-323 45-323 45-323 45-323 45-323 45-323 45-323 45-323 45-323 45-323 45-323 45-323 45-323 45-323 45-323 45-323 45-323 45-323 45-323 45-323 45-323 45-323 45-323 45-323 45-323 45-323 45-323 45-323 45-323 45-323 45-323 45-323 45-323 45-323 45-323 45-323 45-323 45-323 45-323 45-323 45-323 45-323 45-323 45-323 45-323 45-323 45-323 45-323 45-323 45-323 45-323 45-323 45-323 45-323 45-323 45-323 45-323 45-323 45-323 45-323 45-323 45-323 45-323 45-323 45-323 45-323 45-323 45-323 45-323 45-323 45-323 45-323 45-323 45-323 45-323 45-323 45-323 45-323 45-323 45-323 45-323 45-323 45-323 45-323 45-323 45-323 45-323 45-323 45-323 45-323 45-323 45-323 45-323 45-323 45-323 45-323 45-323 45-323 45-323 45-323 45-323 45-323 45-323 45-323 45-323 45-323 45-323 45-323 45-323 45-323 45-323 45-323 45-323 45-323 45-323 45-323 45-323 45-323 45-323 45-323 45-323 45-323 45-323 45-323 45-323 45-323 45-323 45-323 45-323 45-323 45-323 45-323 45-323 45-323 45-323 45-323 45-323 45-323 45-323 45-323 45-323 45-323 45-323 45-323 45-323 45-323 45-323 45-323 45-323 45-323 45-323 45-323</th></td<>	J         J         J         J         J         J         J         J         J         J         J         J         J         J         J         J         J         J         J         J         J         J         J         J         J         J         J         J         J         J         J         J         J         J         J         J         J         J         J         J         J         J         J         J         J         J         J         J         J         J         J         J         J         J         J         J         J         J         J         J         J         J         J         J         J         J         J         J         J         J         J         J         J         J         J         J         J         J         J         J         J         J         J         J         J         J         J         J         J         J         J         J         J         J         J         J         J         J         J         J         J         J         J         J         J         J         J	Total 1 0 1 0 0 0 0 0 0 0 0	Visitor Home Packers Lions TOTAL FIRST DOWNS 18 23 F	3 7 1 1 15 15 NCY 2-10-20% 5-10-50% 349 409 1 349 67 1	45-323 45-323 45-323 45-323 45-323 45-323 45-323 45-323 45-323 45-323 45-323 45-323 45-323 45-323 45-323 45-323 45-323 45-323 45-323 45-323 45-323 45-323 45-323 45-323 45-323 45-323 45-323 45-323 45-323 45-323 45-323 45-323 45-323 45-323 45-323 45-323 45-323 45-323 45-323 45-323 45-323 45-323 45-323 45-323 45-323 45-323 45-323 45-323 45-323 45-323 45-323 45-323 45-323 45-323 45-323 45-323 45-323 45-323 45-323 45-323 45-323 45-323 45-323 45-323 45-323 45-323 45-323 45-323 45-323 45-323 45-323 45-323 45-323 45-323 45-323 45-323 45-323 45-323 45-323 45-323 45-323 45-323 45-323 45-323 45-323 45-323 45-323 45-323 45-323 45-323 45-323 45-323 45-323 45-323 45-323 45-323 45-323 45-323 45-323 45-323 45-323 45-323 45-323 45-323 45-323 45-323 45-323 45-323 45-323 45-323 45-323 45-323 45-323 45-323 45-323 45-323 45-323 45-323 45-323 45-323 45-323 45-323 45-323 45-323 45-323 45-323 45-323 45-323 45-323 45-323 45-323 45-323 45-323 45-323 45-323 45-323 45-323 45-323 45-323 45-323 45-323 45-323 45-323 45-323 45-323 45-323 45-323 45-323 45-323 45-323 45-323 45-323 45-323 45-323 45-323 45-323 45-323 45-323 45-323 45-323 45-323 45-323 45-323 45-323 45-323 45-323 45-323 45-323 45-323 45-323 45-323 45-323 45-323 45-323 45-323 45-323 45-323 45-323 45-323 45-323 45-323 45-323 45-323 45-323 45-323 45-323 45-323 45-323 45-323 45-323 45-323 45-323 45-323 45-323 45-323 45-323 45-323 45-323 45-323 45-323 45-323 45-323 45-323 45-323 45-323 45-323 45-323 45-323 45-323 45-323 45-323 45-323 45-323 45-323 45-323 45-323 45-323 45-323 45-323 45-323 45-323 45-323 45-323 45-323 45-323 45-323 45-323 45-323 45-323 45-323 45-323 45-323 45-323 45-323 45-323 45-323 45-323 45-323 45-323 45-323 45-323 45-323 45-323 45-323 45-323 45-323 45-323 45-323 45-323 45-323 45-323 45-323 45-323 45-323 45-323 45-323
7, DETROIT 15 Ford Field, Thursday, Nov. 24, 2011. Attendance: 66,263. Time: 3:08.	DETROIT Aaron Rodgers took every hit the Defroit Lions could dish out. He just kept throwing and winning. Rodgers threw two vorbown passes and the Green Bay Packers built a big lead in the third quarter thanks in part to Ndamukong Suh's ejection during a 27-15 victory in Defroit on Thursday.	an if he had already gotten rid of the ball. Kyle Vanden Bosch was flagged for one of those late hits ugh up the star quarterback even more on the same drive. The first time in tranchse history and have won a team-reaced 17 starbit, including the playoffs, son Derived 17-4. Just of forme out a work to avoid the neveral and mental mistakes that have out?	surported (1 × 1) has to again out a may to account of programmer and management of the programmer o	John Kuhn followed mose tackle B.J. Raji for a 1-yard TD plunge after Suh was flagged on third down, and Green Bay turned Stafford's intercep- tions into wor DDs and a field gual. Definition the NEL's first team to win three games in a season after trailing by 17 points with Sunday's comeback win over Carolina, but the Packers proved they went as vulnerable as at the Pathers. The Lions finally scored when Keiland Willems ran for a Heyard D with 13:11 left and added the 2-point conversion on a pass from Stafford to The Lions finally scored when Keiland Willems ran for a Heyard D with 13:11 left and added the 2-point conversion on a pass from Stafford to Thus Young that trimmed Green Bay's lead to 16. They scored a meaningless TD on Stafford's 3-yard pass to Calvin on horson with 11 seconds left. Detoring that trimmed eventations for a competitive and entertaining game during its amutual showcase after losing the last seven games by three plus. TDS on avirage.	The close well it close early in a punctatic penatry-nined it is in then simply couldn't keep up with rooger's passing attack and rated to stay disciplined. Provide doesn't need any help, but he did get an assist when Detroit lost three defensive backs to injuries, leaving the Lions with receiver Rashied	<ul> <li>Observing and accounted provides the threw a 3-yard TD pass to Greg Jennings with 4:51 left in the first half for the first score of the game and ac6-yard pass to James a Jones in thrind for a 21-0 lead.</li> <li>Stafford was 22 of 45 for 276 yards. He was picked of the Woodson. CBy Matthews and Rob Francois.</li> <li>Stafford was 22 of 45 for 276 yards. He was picked of the Woodson. CBy Matthews and Rob Francois.</li> <li>Green Bay's winning streak, including its run in the 2010 playoffs, equals the streak the Oakland Raiders had during the 1976-77 seasons.</li> <li>OFFICIALS — Referee: Terry McAulay (77); Line Judge: Michael Banks (72); Baod Lunge: Leavy Judge: Terry Brown (43); Umpire: Paul King (121); Side Judge: Michael Banks (72); Baod Lunge: Leavy Lunge: Leavy Official: Earnie Frantiz</li> </ul>	SIAKIING LINEUPS Detroit Lions	Offense         Defense         Defense           WR         13 MBurdeson         E         22 C           LT         76 J.Backus         DT         90 N           LT         76 J.Backus         DT         90 N           C         51 D.Basims         DT         90 N           C         51 D.Basims         DT         90 N           R         66 S.Peterman         MLB         55 S	TE 87 BPettigrees 0.cb 34 TE 87 BPettigrees 0.cb 34 WR 81 C.Johnson RCB 21 WR 16 T.Young 308 32 0B 9 MStafford SS 42 RB 30 K.Smith FS 26	T.Masthay, WR 18 R.Cobb, CB 22 P.Lt D.Smith, LB 59 B.Jones, LS 61 B.Goo Wym, NT 95 H.Green, DE 96 M.Nadl, e, LB 57 J.Lattimore, LB 58 F.Zombo,	FIELD GOALS (made () & missed) J.Hanson 47WL	$\begin{array}{c ccccccccccccccccccccccccccccccccccc$	Play Description (Extra Point) (Drive Into)         Visitor         Mistion           GLamma 33 via         MC forsely kick) (1-75, cossi) kick) (1-65, cossi) kick) (1-65, cossi)         Vianto 200, cossi)         Vianto 200, cossi)           Juone 55 via         MC forsely kick) (1-75, cossi)         Vick) (1-65, cossi)         Vianto 200, cossi)         Vianto 200, cossi)           Juone 56 via         MC forsely kick) (1-65, cossi)         Vick) (1-76, cossi)         Vick) (1-65, cossi)         Vick) (1-76, cossi)         Vick)         Vick) (1-76, cossi)         Vick) (	GREEN BAY DEFENSIVE STATISTICS (official)           CK OBH FF FN Int PD           UT A TELTT Set OBH FF FN Int PD           0-0         0         0         0-0         0         0-0         0         0-0         0         0-0         0         0-0         0         0-0         0         0-0         0         0-0         0         0-0         0         0-0         0         0-0         0         0-0         0         0-0         0         0-0         0         0-0         0         0-0         0         0-0         0         0-0         0         0-0         0         0-0         0         0-0         0         0-0         0         0-0         0         0-0         0         0-0         0         0-0         0         0-0         0         0-0         0         0-0         0         0-0         0         0-0         0         0         0-0         0         0         0         0         0         0         0         0         0         0         0         0         0         0         0         0         0         0         0         0         0         0         0         0
<b>GREEN BAY 27</b>	DETROIT Aaron Rodgers took every hit the Detroit Lions could dish out He just kept throwing and winning. Rodgers threw two touchdown passes and the Green Bay Packers built a L during a 27-15 victory in Detroit on Thursday. Detroit's best chance to beak the Packers was to knock Rodgers out of t	winning streak. The Lions gave that tactic a shot, hitting him eve and could ve drawn another penalty for trying to rou The detending charging mackers are archer teas. While the Packers are working on a nerter teas.	the team on the playoff bubble after a 5-0 start. Suh's day might lead to another fine and poss He was tossed for stomping or Evan Dietrich-St The Parkers how advantage of Suh's missten line	John Kuhn followed rose tackle B.J. Raji for a tuons into two Tb's and a field yoar. Detroft became the NLL's first team to win three Packers proved they verent as vunterable as the P2 The Lons finally scored when Kelland Williams. The Lons finally scored when Kelland Williams. Thus Young that trimmed Green Bay's lead to 16. Th Detroft had raised expectations for a competitiv plus. The yon average.	The cloins kept it close early In a punt-anu p stay disciplined. Rodgers doesn't need any help, but he did get an Dovicine the consordance	OFFICIALS - The There are a contract and the second	reen Bay Packe	Offens 85 G.Je 74 M.N 70 T.La 63 S.W 71 J.SiV	J. Durange J. D. Driver J. Nelson A. Rodgers J. Starks J. Starks FS	GREEN BAY SUBSTITUTIONS — K 2 M.Cros RB 33 B.Saine, S 43 M.Jennings, LB 49 R.Francois, TE 82 R.Jaylor, TE Sar T.Crabtee, WR 89 J.Jones, I M.Flynn, T/G 78 D.Sherrod, INACTIVES — CB 31 D.Williams, LB 97 V.So'oto.	M.Crosby (35) (32)	Green Bay   Detroit Lior	Team         Otr Time         Piav Description           Packers         2         3         370. ap           Packers         3         9.06 J.Kuhm 194. run 194. run 194. run 194. run 195. ap         370. ap           Packers         3         3.52 J. Juones 65 yur apsis         370. rag           Packers         3         1.10 most 65 yur apsis         370. rag           Packers         3         1.13. run Kuliams 16 yur apsis         370. rag           Packers         3         1.31. rk Kuliams 16 yur apsis         370. rag           Packers         4         2.43 M.Crosty 32.04 rag         320. rag           Packers         4         2.43 M.Crosty 32.04 rag         370. rag	CHEAN         TH. IT         Sck. QBH           E.Walden         7         3         0         10         -0         3           A.Hawk         5         2         0         7         -0         1           D.Smith         5         2         0         7         0         0         0           D.Smith         6         0         6         0         6         0         0           M.Burnett         6         0         6         0         6         0         0           C.Woodson         5         0         0         6         0         5         0         0         5           C.Preprah         3         1         0         4         0         0         5         0         5         0         5         0         5         0         5         0         5         0         5         0         0         5         0         0         5         0         0         5         0         0         5         0         0         5         0         0         0         0         0         0         0         0         0         0 <td< td=""></td<>

r: 67%, Wind: South 9 mph GAME12	New York Giants	ATT YDS AVG	s 59 7. haw 11 38 3.	3.0	Total 20 100 5.0 14 1	PASSING         ATT CMP YDS SK/YD TD         LG         IN         RT           E.Manning         40         23         347         1/0         3         67t         1         100.7	0 23 347 1/0	PASS RECEIVING         NO         YDS         AVG         LG         TD           V.Gruz         7         119         17.0         42         0           V.Gruz         7         139         17.0         42         0           H.Micks         7         88         12.6         51         2	A.Bradshu 2 4, 1, 2, 1, 2, 2, 2, 2, 2, 2, 2, 2, 2, 2, 2, 2, 2,	23 347 15.1 6	INTERCEPTIONS         NO         YDS         AVG         LG         TD           C.Blackburn         1         9         9.0         9         0           Total         1         9         9.0         9         0	PUNTING         NO         YDS         AVG         NET         TB         N20         LG           S.Weatherford         4         177         44.3         42.8         0         2         49           Total         4         177         44.3         42.8         0         2         49	T RETURNS NO YDS A	A.Ross         0         0         0.0         2         0         0         0         0         0         0         0         0         0         0         0         0         0         0         0         0         0         0         0         0         0         0         0         0         0         0         0         0         0         0         0         0         0         0         0         0         0         0         0         0         0         0         0         0         0         0         0         0         0         0         0         0         0         0         0         0         0         0         0         0         0         0         0         0         0         0         0         0         0         0         0         0         0         0         0         0         0         0         0         0         0         0         0         0         0         0         0         0         0         0         0         0         0         0         0         0         0         0         0         0         0         0<	RETURNS NO YD: as 3 7 mon 1 3 ski 1 1	00	Own Opt Out FUMBLES FumLost Rec Vds TD FF Rec Vds TD Bds E.Manning 1 1 0 0 0 0 0 0 0	Total 1 1 0 0 0 0 0 0 0	Visitor Home Packers Giants	Not and Store and Sto	turns	FOUNDLES NUMBER and LOSt         1-1         1-1           TOUNDLED NUMBER         1         1           Rushing         0         1           Passing         0         3	Interceptions 10 00 00 00 00 00 00 00 00 00 00 00 00	s	<b>CY</b> . 1-1-100% 3 0 38:03
Sunday, Dec. 4, 2011. Attendance: 80,634. Time: 3:29. Weather: 52 F, Humidity: 67%, Wind: South 9 mph	Green Bay Packers	ATT YDS AVG LG TI	rs 4 32 8.0 13 13 29 2.2 8	hn 2 7 rrks 3 5	28 89 3.2 13	SING ATT CMP YDS SK/YD TD LG IN dgers 46 28 369 2/9 4 33 1	R.Cobb 1 0 0 0/0 0 0 39.6 Total 47 28 369 2/9 4 33 1 103.9	SSRECEIVING NO YDS / nnings 7 94 levin 6 87 levin 6 94	Net 1 2 2 2 2 2 2 2 2 2 2 2 2 2 2 2 2 2 2	arress 1 / / / / / / /	INTERCEPTIONS         NO         YDS         AVG         LG         TD           C.Matthews         1         38         38.0         38t         1           Total         1         38         38.0         38t         1	PUNTING         NO         YDS         AVG         NET         TB         IN20         LG           TMasthay         5         221         44.2         44.2         0         4         55           Total         5         221         44.2         44.2         0         4         55	RETURNS NO YDS AVG FC LG .	2 6 3.0 2 6 3.0	KICK RETURNS         NO         VDS         AVG         FC         LG         TD           R.Cobb         3         76         25.3         0         36         0           R.Cobb         3         76         25.3         0         36         0           R.Cobb         3         76         25.3         0         36         0         0         0         0         0         0         0         0         0         0         0         0         0         0         0         0         0         0         0         0         0         0         0         0         0         0         0         0         0         0         0         0         0         0         0         0         0         0         0         0         0         0         0         0         0         0         0         0         0         0         0         0         0         0         0         0         0         0         0         0         0         0         0         0         0         0         0         0         0         0         0         0         0         0 <t< th=""><th>36</th><th>Opp 01 TD FF Rec Vds TDBd 0 1 0 0 0</th><th>otal 0 0</th><th>Visitor Home Packers Glants</th><th>By Passing 21 15 21 15 21 15 21 15 21 15 21 15 21 15 21 15 21 15 21 15 21 15 21 21 21 21 21 21 21 21 21 21 21 21 21</th><th>THIRD-DOWN EFFICIENCY         7-12-58%         5-11-45%           FOURTH-DOWN EFFICIENCY         0-0-0%         0-0-0%         0-0-0%           TOTAL NET YARDS         449         447         77           TANN DRAWN         DAMS         77         64</th><th>Vota Outatisive Flags Average gain per offensive play 5.8 7.3 NET YARDS RUSHING Total Rushing Plays 28 20</th><th>shing play 3.2 ( umber and yards 5-13 1 NG 360 3</th><th>ast attempting to pass 2-9 369 47-28-1 40-5</th><th>7.3 <b>EZ-Touchbacks</b> 6-3-1 <b>Average</b> 5-44.2 0</th></t<>	36	Opp 01 TD FF Rec Vds TDBd 0 1 0 0 0	otal 0 0	Visitor Home Packers Glants	By Passing 21 15 21 15 21 15 21 15 21 15 21 15 21 15 21 15 21 15 21 15 21 15 21 21 21 21 21 21 21 21 21 21 21 21 21	THIRD-DOWN EFFICIENCY         7-12-58%         5-11-45%           FOURTH-DOWN EFFICIENCY         0-0-0%         0-0-0%         0-0-0%           TOTAL NET YARDS         449         447         77           TANN DRAWN         DAMS         77         64	Vota Outatisive Flags Average gain per offensive play 5.8 7.3 NET YARDS RUSHING Total Rushing Plays 28 20	shing play 3.2 ( umber and yards 5-13 1 NG 360 3	ast attempting to pass 2-9 369 47-28-1 40-5	7.3 <b>EZ-Touchbacks</b> 6-3-1 <b>Average</b> 5-44.2 0
GREEN BAY 38, N.Y. GIANTS 35 MetLife Stadium, Sunday, Dec. 4, 2011. At	EAST RUTHERFORD, N.J Tied with less than a minute to play and 80 yards from the end zone, Aaron Rodgers wasn't going to wait until	llime. 2 Admer completed passes of 24–27 and 48 varde in a lichthion-onick fina-nlav drive to cet un a 34 vard field nod hv Mason Proshv on the	York Giants on Sunday. Vew Orleans Sunday, the	ees captured the hor horm. Sodges hit all four of his passes in the 58-second drive that sent the Glants (6-6) to their fourth straight loss, starting with a 24-yard laser to tight Hermichael Finky just over the hands of rookie linebacker Jacquian Williams.	The second one covered 24 yards to Jordy Nelson down the left sideline and moved the ball to the New York 29. An 18-yard pass to Greg Jennings plays later moved the ball to the 12. The third toss was a 1-yard loss.	aren bay caled unter out wint seconds tog og, and tren trosoy deitvered nis winning kick. Angens harassed by the Giants' front four and sacked three times, finished 28 of 46 for 369 yards. He threw touchdown passes of 7 and 13 yards and Driver and 12 to Finite) in addition to the one to Jamings.	The Glarits tied it on a 2-yard touchdown pass from Eli Manning to Hakeem Nicks, and a 2-point conversion run by D.J. Ware on a Manning Die will pust under annulte toptaver in Travis Beckinn and 4 and 2 vards in Nicks. Reardon Jacobe scored on a 1-aard run after a rare inter- Admining functioners covered 67-aards in Travis Beckinn and 4 and 2 vards in Nicks. Reardon Jacobe scored on a	to more Rodges and Lawrence Tymes kicked two field governments of the fourth quarter gretting New York within 28-27. Todges hooked up with Driver on a 7-yard TD with 3:34 to go to push the lead to 35-27.	We way the nuclear would sent up due to U.T. Rodges had other fides, though, and the Packers continued their run at trying to match Miami's perfect season in 1972. D.D. Rodges had other fides, though, and the Packers continued the Denver and company were a game on 1997. If and they knocked off B.S. the New York search in the Super Bowl in February 2008 when Tom Brady and company were a game from perfection. New York search to be in control until Manning made a mistake on a play-action pass on the first play of the second quarter. With his primary T.G. New York search of the in control until Manning made a mistake on a play-action pass on the first play of the second quarter. With his primary T.G.	iver covered, waiming intew a suberine pass to Aminau Biaushaw in Holit of the Fackets benefit and maturews jumped une route and returned it ards for a touchdown and a 14-10 fead. Models had only been intereated four times all season but linebacker Chase Blackburn, sioned Wednesdav, nikked him off at the Green Bay 21	and returned the ball to the 12. Two plays later, Jacobs plowed in from the 1 to give New York a 17-14 edge. Rodgers atomed for the error on the next series, driving the Packers 80 yards in 11 plays with the biggest play being an 11-yard scramble on a hird-and-10 from New York 43. Rodgers capped the march with a 13-yard, third-down touchdown pass to a wide-open Driver on a play in which the flams secondary have the crowraw.	iplette (42); Line Judge 9 (44); Side Judge: Dav	SIAHTING LINEUPS New York Giants	Offense         Defense         Offense         Offense         Offense         Offense         Effect         LE         LE         Difect         LE         LE         LE         LE         TA         Annow         Annow<	RG         62. E. Dietrich-Smith BLB         49. R.Francois         RG         62. E. Dietrich-Smith BLB         49. R.Francois         R1         75. B. Budaga         20. B.         94. N.Kwanuka           RT         75. B. Budaga         MLB         34. R. Kwanuka         R1         67. K.Mckenzle         MLB         36. Jones           TE         88. J. Finley         ROLB         35. E.Wadden         TE         85. J.Ballard         WLB         59. G.Metsix           TE         81. A.Duaries         LOB         35. E.Wadden         TE         86. J.Ballard         WLB         59. G.Metsix           TE         81. A.Duaries         LOB         37. E.Wadden         TE         88. A.Nucs         E.OB         26. S.OF           WR         89. A.Duaries         LOB         37. W.Nuranuka         D.P.Metsix         LCB         25. C.Webster	3.Pascoe SS 21 A.Bradshaw FS 26	GREEN BAY SUBSTITUTIONS V 2 M Crosby, P 8 T. Masthay, WR 18 R Cobb, CB 22 P.Lee, CBS 24 J Bush, FB 30 J.Kulm, FB 33 Example 23 T. Stather S 23 X S. Shelds, S 43 M. Jennings, RB 44 J.Starks, LB 59 B.Jones, LE 61 B.Goode, TE 82 R.Taylor, TE 83 T.Crabtree, WR 87 J Melson, WR 89 J.Jones, LE 94 J.Wynn, DE 96 M.Maai, LB 97 V.So'oto, DE 98 C.Wilson. DID NOT PLAY — GB 10 M.Flynn, LB 58 F.Zombo, GY 73 R.Dominguez, T/G 78 D.Sherrod.	<b>issed)</b> (38) (50)	VISITOR: Green Bay Packers 7 12 3 4 01 Total HOME: New York Glants 10 7 7 11 0 15	Otr         Time         Play Description (Extra Point) (Drive Info)         Visitor         Visitor         I           1         13:24         1.Beckum 67 yd. pass from E.Maning (L.Tynes kick) (3-79, 1:36)         Visitor         0           1         5:06         J.Finley 12 yd. pass from A.Rodgers (MCrosby kick) (6-64, 2:56)         0         0	Datams         I         2.0         Liyna so yo. interception reum (M.Croshy kick)         14         17           Patams         2         14:50         C.Matthews as yu. interception return (M.Croshy kick)         14         17           Reatist         2         6:44         B.Jacobs 1 yd. un (L.Ymes kick) (2-12, 0:36)         14         17           Reaters         3         9:50         G.Jennings 2 yd. un (L.Ymes kick) (1-80, 5:34)         14         17           Reaters         3         9:50         G.Jennings 2 yd. pass from A.Rodgers (M.Croshy kick) (1-80, 5:34)         21         17	0.0530 10530 10530 10530 10530 10530 10530 10530 10530 10530 10530 10530 10530 10530 10530 10530 10530 10530 10530 10530 10530 10530 10530 10530 10530 10530 10530 10550 10550 10550 10550 10550 10550 10550 10550 10550 10550 10550 10550 10550 10550 10550 10550 10550 10550 10550 10550 10550 10550 10550 10550 10550 10550 10550 10550 10550 10550 10550 10550 10550 10550 10550 10550 10550 10550 10550 10550 10550 10550 10550 10550 10550 10550 10550 10550 10550 10550 10550 10550 10550 10550 10550 10550 10550 10550 10550 10550 10550 10550 10550 10550 10550 10550 10550 10550 10550 10550 10550 10550 10550 10550 10550 10550 10550 10550 10550 10550 10550 10550 10550 10550 10550 10550 10550 10550 10550 10550 10550 10550 10550 10550 10550 10550 10550 10550 10550 10550 10550 10550 10550 10550 10550 10550 10550 10550 10550 10550 10550 10550 10550 10550 10550 10550 10550 10550 10550 10550 10550 10550 10550 10550 10550 10550 10550 10550 10550 10550 10550 10550 10550 10550 10550 10550 10550 10550 10550 10550 10550 10550 10550 10550 10550 10550 10550 10550 10550 10550 10550 10550 10550 10550 10550 10550 10550 10550 10550 10550 10550 10550 10550 10550 10550 10550 10550 10550 10550 10550 10550 10550 10550 10550 10550 10550 10550 10550 10550 10550 10550 10550 10550 10550 10550 10550 10550 10550 10550 10550 10550 10550 10550 10550 10550 10550 10550 10550 10550 10550 10550 10550 10550 10550 10550 10550 10550 10550 10550 10550 10550 10550 10550 10550 10550 10550 10550 10550 10550 10550 10550 10550 10550 10550 10550 10550 10550 10550 10550 10550 10550 10550 10550 10550 10550 10550 10550 10550 10550 10550 10550 10550 10550 10550 10550 10550 10550 10550 10550 10550 10550 10550 10550 10550 10550 10550 10550 10550 10550 10550 10550 10550 10550 10550 10550 10550 10550 10550 10550 10550 10550 10550 10550 10550 10550 10550 10550 10550 10550 10550 10550 10550 10550 10550 10550 10550 10550 10550 10550 10550 10550 10550 10550 10550 10550 10550 10550 10550 10550 10550 10550 10550 10550 100500 10000 10000 10000 100000000		1         0         9         0         0         0         0         0         0         0         0         0         0         0         0         0         0         0         0         0         0         0         0         0         0         0         0         0         0         0         0         0         0         0         0         0         0         0         0         0         0         0         0         0         0         0         0         0         0         0         0         0         0         0         0         0         0         0         0         0         0         0         0         0         0         0         0         0         0         0         0         0         0         0         0         0         0         0         0         0         0         0         0         0         0         0         0         0         0         0         0         0         0         0         0         0         0         0         0         0         0         0         0         0         0         0         0	0     6     0-0     0     0-0     1     H.Green     1     1     0     2     0-0     0     0     0       0     6     0-0     0     0     0     0     0     0     0     0     0     0     0     0       1     5     0-0     0     0     0     1     J.Wynn     0     0     0     0     1     0       1     5     0-0     0     0     0     1     J.Wynn     0     0     0     1     0       1     4     0     0     0     0     0     0     1     1     1     1

# National Football League Game Summary

NFL Copyright © 2011 by The National Football League. All rights reserved. This summary and play-by-play is for the express purpose of assisting media in their coverage of the game; any other use of this material is prohibited without the written permission of the National Football League. Updated: 12/4/2011

	ay, 12/4	/2011		Green Bay Pac at MetLife Sta	<b>kers at New</b> dium, East Ruth				Sta	irt Time	: 4:15 F	PM EST
				Game	Day Weather							
Game Weat	her: Fai	r			Temp	52°	F (11.1° C	) Humid	ity: 67%	, Wind:	South 9	9 mph
Played on	Turf: Fi€	ldTurf										
					Officials —							
Referee Line Judge	•				Rice, Jeff (44) Nyant, David (14	5)			nan: Mck dge: And		•	,
Back Judge	: Freem	an, Stev	ve (133)	Replay Official: H	lynes, Al							
					Lineups —							
		Gree	n Bay Packer		•		P	lew Yor	k Giants			
(	Offense			Defense		,	Offense			Defe	nse	
WR 85	G.Jennir	ngs	LE	79 R.Pickett	WR	80	V.Cruz		LE	91 J.Tu	ick	
TE 81	A.Quarle	ess	NT	90 B.Raji	LT	66	D.Diehl		LDT	97 L.Jo	seph	
LT 74	M.Newh	ouse	RE	95 H.Green	LG	62	M.Petrus		RDT	99 C.Ca	anty	
LG 70	T.Lang		LOLB	52 C.Matthews	С	77	K.Boothe		RE	90 J.Pi€	erre-Pau	I
C 63	S.Wells		BLB	49 R.Francois	RG	76	C.Snee		SLB	94 M.K	iwanuka	
RG 62	E.Dietric	h-Smith	MLB	51 D.Smith	RT	67	K.McKenzie		MLB	53 G.Jo	ones	
RT 75	B.Bulaga	a	ROLB	93 E.Walden	TE	85	J.Ballard		WLB	59 M.B	oley	
TE 88	J.Finley		LCB	21 C.Woodson	WR	88	H.Nicks		LCB	23 C.W	ebster	
WR 80	D.Driver		RCB	38 T.Williams	QB	10	E.Manning		RCB	31 A.Ro	oss	
QB 12	A.Rodge	ers	SS	26 C.Peprah	FB	86	B.Pascoe		SS	21 K.Pł	nillips	
RB 25	R.Grant		FS	42 M.Burnett	RB	44	A.Bradshaw	1	FS	26 A.Ro	olle	
		— Su	bstitutions -				S	ubstitu	itions —			
J.Bush, FB 30 M.Jennings, R	J.Kuhn, B 44 J.S	RB 33 B tarks, LE	.Saine, CB 37 3 59 B.Jones, L	, CB 22 P.Lee, CB/S 2 S.Shields, S 43 S 61 B.Goode, TE 82 WR 89 J.Jones, DE 9	WR 15 D.T B.Jacobs, F	homa RB 28	as, CB 20 P.4 D.Ware, S 3 Hynoski, TE	Mukama 34 D.Gra	nra, DB 22 nt, S 36 W	D.Martir /.Blackmo	n, RB 27 on, S 39	
J.Bush, FB 30 M.Jennings, R R.Taylor, TE 8	J.Kuhn, B 44 J.S 33 T.Crat	RB 33 B tarks, LE otree, W , LB 97 V	.Saine, CB 37 3 59 B.Jones, L	S.Shields, S 43 S 61 B.Goode, TE 82 WR 89 J.Jones, DE 9	WR 15 D.T B.Jacobs, F 4 T.Sash, FB S.Paysinge	homa RB 28 45 H r, LB	as, CB 20 P.A D.Ware, S 3 I.Hynoski, TE 57 J.William 93 C.Blackbu	Mmukama 34 D.Gra 47 T.Be s, C 63 J	nra, DB 22 nt, S 36 W ckum, LS .Cordle, D 5 R.Berna	D.Martir /.Blackmo 51 Z.De0 E 69 J.Tr	n, RB 27 on, S 39 Ossie, LB	8 55
J.Bush, FB 30 M.Jennings, R R.Taylor, TE 8 J.Wynn, DE 9	J.Kuhn, B 44 J.S 33 T.Crat 6 M.Neal	RB 33 B tarks, LE otree, W , LB 97 V	.Saine, CB 37 3 59 B.Jones, L R 87 J.Nelson, V.So'oto, DE 9 d Not Play	S.Shields, S 43 S 61 B.Goode, TE 82 WR 89 J.Jones, DE 9	WR 15 D.T B.Jacobs, F 4 T.Sash, FB S.Paysinge D.Tollefsor	homa 8B 28 45 F r, LB i, LB	as, CB 20 P.A D.Ware, S 3 I.Hynoski, TE 57 J.William 93 C.Blackbu	mukama 34 D.Grai 34 T.Be s, C 63 J irn, DT 9	nra, DB 22 nt, S 36 W ckum, LS .Cordle, D 5 R.Berna	D.Martir /.Blackmo 51 Z.De0 E 69 J.Tr	n, RB 27 on, S 39 Ossie, LB	8 55
J.Bush, FB 30 M.Jennings, R R.Taylor, TE & J.Wynn, DE 9  QB 10 M.Flyni	J.Kuhn, B 44 J.S 33 T.Crat 6 M.Neal	RB 33 B tarks, LE otree, W , LB 97 V Die F.Zombo	.Saine, CB 37 3 59 B.Jones, L R 87 J.Nelson, V.So'oto, DE 9 d Not Play	S.Shields, S 43 S 61 B.Goode, TE 82 WR 89 J.Jones, DE 9 8 C.Wilson	WR 15 D.T B.Jacobs, F 4 T.Sash, FB S.Paysinge D.Tollefsor	homa 8B 28 45 F r, LB i, LB	as, CB 20 P.Å D.Ware, S 3 I.Hynoski, TE 57 J.William 93 C.Blackbu	mukama 34 D.Grai 34 T.Be s, C 63 J irn, DT 9	ara, DB 22 ht, S 36 W ckum, LS .Cordle, D 5 R.Berna <b>Play</b> —	D.Martir /.Blackmo 51 Z.De0 E 69 J.Tr	n, RB 27 on, S 39 Ossie, LB	8 55
J.Bush, FB 30 M.Jennings, R R.Taylor, TE 8 J.Wynn, DE 9 QB 10 M.Flyni D.Sherrod CB 31 D.Hous	J.Kuhn, B 44 J.S 33 T.Crat 6 M.Neal n, LB 58 e, LB 50	RB 33 B tarks, LE btree, W , LB 97 V F.Zombo F.Zombo A.Hawk	.Saine, CB 37 3 59 B.Jones, L R 87 J.Nelson, V.So'oto, DE 9 d Not Play - 5, G/T 73 R.Do	S.Shields, S 43 S 61 B.Goode, TE 82 WR 89 J.Jones, DE 9 8 C.Wilson	WR 15 D.T B.Jacobs, F 4 T.Sash, FB S.Paysinge D.Tollefsor QB 8 D.Car	homa 8B 28 45 F r, LB n, LB rr, T	as, CB 20 P.Å D.Ware, S 3 I.Hynoski, TE 57 J.William 93 C.Blackbu	Amukama 34 D.Grai 547 T.Be 5, C 63 J Irrn, DT 9 Did Not Not Ac	ara, DB 22 ht, S 36 W ckum, LS .Cordle, D 5 R.Berna <b>Play</b> tive 4 D.Baas,	: D.Martir /.Blackmo 51 Z.De( E 69 J.Tr rd DE 72 0	n, RB 27 on, S 39 Ossie, LE rattou, D	3 55 DE 71
I.Bush, FB 30 M.Jennings, R R.Taylor, TE 8 I.Wynn, DE 9 DB 10 M.Flyni D.Sherrod CB 31 D.Hous 71 J.Sitton, T	J.Kuhn, B 44 J.S 33 T.Crat 6 M.Neal n, LB 58 e, LB 50	RB 33 B tarks, LE btree, W , LB 97 V F.Zombo F.Zombo A.Hawk	.Saine, CB 37 3 59 B.Jones, L R 87 J.Nelson, V.So'oto, DE 99 d Not Play - o, G/T 73 R.Do ot Active - , LB 55 D.Bish 84 D.Williams	S.Shields, S 43 S 61 B.Goode, TE 82 WR 89 J.Jones, DE 9 8 C.Wilson minguez, T/G 78 op, LB 57 J.Lattimore <b>Field Goal</b>	WR 15 D.T B.Jacobs, F 4 T.Sash, FB S.Paysinge D.Tollefsor QB 8 D.Car , G RB 33 D.Sc DT 73 J.Ke	homa RB 28 45 H r, LB n, LB r, T r, T	as, CB 20 P.A D.Ware, S 3 D.Hynoski, TE 57 J.William 93 C.Blackbu 79 J.Brewer B 58 M.Herz y, T 78 S.An	Amukama 34 D.Grai 547 T.Be 5, C 63 J Irrn, DT 9 Did Not Not Ac	rra, DB 22 nt, S 36 W ckum, LS .Cordle, D 5 R.Berna Play — tive — 4 D.Baas, /R 82 M.M	D.Martir /.Blackmo 51 Z.Dec E 69 J.Tr rd DE 72 O lanningh:	n, RB 27 on, S 39 Ossie, LE rattou, D	3 55 DE 71
I.Bush, FB 30 M.Jennings, R R.Taylor, TE 8 I.Wynn, DE 9 2B 10 M.Flyni D.Sherrod CB 31 D.Hous	J.Kuhn, B 44 J.S 33 T.Crat 6 M.Neal n, LB 58 e, LB 50	RB 33 B tarks, LE btree, W , LB 97 V F.Zombo F.Zombo A.Hawk	.Saine, CB 37 3 59 B.Jones, L R 87 J.Nelson, V.So'oto, DE 9 d Not Play - b, G/T 73 R.Do ot Active - , LB 55 D.Bishu	S.Shields, S 43 S 61 B.Goode, TE 82 WR 89 J.Jones, DE 9 8 C.Wilson minguez, T/G 78 op, LB 57 J.Lattimore <b>Field Goal</b>	WR 15 D.T B.Jacobs, F 4 T.Sash, FB S.Paysinge D.Tollefsor QB 8 D.Car , G RB 33 D.Sc DT 73 J.Ke	homa RB 28 45 H r, LB n, LB r, T r, T	as, CB 20 P.A D.Ware, S 3 D.Ware, S 3 J.Hynoski, TE 57 J.William 93 C.Blackbu 93 C.Blackbu 79 J.Brewer 	Amukama 34 D.Grai 547 T.Be 5, C 63 J Irrn, DT 9 Did Not Not Ac	ara, DB 22 ht, S 36 W ckum, LS .Cordle, D 5 R.Berna <b>Play</b> tive 4 D.Baas,	D.Martir /.Blackmo 51 Z.Dec E 69 J.Tr rd DE 72 O lanningh:	n, RB 27 on, S 39 Ossie, LE rattou, D	3 55 DE 71
I.Bush, FB 30 M.Jennings, R R.Taylor, TE 8 I.Wynn, DE 9 28 10 M.Flyni D.Sherrod CB 31 D.Hous 71 J.Sitton, T M.Crosby	J.Kuhn, B 44 J.S 33 T.Crat 6 M.Neal n, LB 58 	RB 33 B tarks, LE tree, W , LB 97 ' <b>Di</b> F.Zombo F.Zombo M A.Hawk ton, TE	.Saine, CB 37 3 59 B.Jones, L R 87 J.Nelson, V.So'oto, DE 99 d Not Play - b, G/T 73 R.Do ot Active - , LB 55 D.Bishi 84 D.Williams 43WR	S.Shields, S 43 S 61 B.Goode, TE 82 WR 89 J.Jones, DE 9 8 C.Wilson minguez, T/G 78 op, LB 57 J.Lattimore <b>Field Goal</b>	WR 15 D.T B.Jacobs, F 4 T.Sash, FB S.Paysinge D.Tollefsor QB 8 D.Car , G RB 33 D.Sc DT 73 J.Ke s (made ( ) & n L.Tynes	homa RB 28 45 H r, LB n, LB r, T r, T	as, CB 20 P.A D.Ware, S 3 D.Ware, S 3 J.Hynoski, TE 57 J.William 93 C.Blackbu 93 C.Blackbu 79 J.Brewer B 58 M.Herz y, T 78 S.An ed) 2	Amukama 4 D.Grai 47 T.Be s, C 63 J Jirn, DT 9 Did Not Not Ac clich, C 6 drews, V	rra, DB 22 nt, S 36 W ckum, LS .Cordle, D 5 R.Berna Play	DE 72 O	n, RB 27 on, S 39 Ossie, LE rattou, D .Umenyi am	3 55 DE 71 ora, Total
I.Bush, FB 30 M.Jennings, R R.Taylor, TE 8 I.Wynn, DE 9 20B 10 M.Flyni D.Sherrod CB 31 D.Hous 71 J.Sitton, T M.Crosby VISITOR:	J.Kuhn, B 44 J.S 33 T.Crat 6 M.Neal 6 M.Neal n, LB 58 	RB 33 B tarks, LE btree, W , LB 97 ' <b>Di</b> F.Zombo M A.Hawk ton, TE en Bay F	.Saine, CB 37 3 59 B.Jones, L R 87 J.Nelson, V.So'oto, DE 99 d Not Play - o, G/T 73 R.Do ot Active - , LB 55 D.Bish 84 D.Williams 43WR Packers	S.Shields, S 43 S 61 B.Goode, TE 82 WR 89 J.Jones, DE 9 8 C.Wilson minguez, T/G 78 op, LB 57 J.Lattimore <b>Field Goal</b>	WR 15 D.T B.Jacobs, F 4 T.Sash, FB S.Paysinge D.Tollefsor QB 8 D.Cat , G RB 33 D.Sc DT 73 J.Ke s (made ( ) & n L.Tynes 1 7	homa RB 28 45 H r, LB n, LB r, T r, T	as, CB 20 P.A D.Ware, S 3 D.Ware, S 3 J.Hynoski, TE 57 J.William 93 C.Blackbu 93 C.Blackbu 79 J.Brewer B 58 M.Herz y, T 78 S.An ed) 2 14	Amukama A D.Grai 4 T T.Be s, C 63 J Jirn, DT 9 Did Not Not Ac dich, C 6 drews, V 3 7	rra, DB 22 nt, S 36 W ckum, LS .Cordle, D 5 R.Berna Play	DE 72 O	n, RB 27 on, S 39 Dssie, LE rattou, D .Umenyi am OT 0	3 55 DE 71 ora, Total 38
J.Bush, FB 30 M.Jennings, R R.Taylor, TE 8 J.Wynn, DE 9 2B 10 M.Flyni D.Sherrod CB 31 D.Hous 71 J.Sitton, T M.Crosby	J.Kuhn, B 44 J.S 33 T.Crat 6 M.Neal 6 M.Neal n, LB 58 	RB 33 B tarks, LE tree, W , LB 97 ' <b>Di</b> F.Zombo F.Zombo M A.Hawk ton, TE	.Saine, CB 37 3 59 B.Jones, L R 87 J.Nelson, V.So'oto, DE 99 d Not Play - o, G/T 73 R.Do ot Active - , LB 55 D.Bish 84 D.Williams 43WR Packers	S.Shields, S 43 S 61 B.Goode, TE 82 WR 89 J.Jones, DE 9 8 C.Wilson minguez, T/G 78 op, LB 57 J.Lattimore Field Goal (31)	WR 15 D.T B.Jacobs, F 4 T.Sash, FB S.Paysinge D.Tollefsor QB 8 D.Cat , G RB 33 D.Sc DT 73 J.Ke s (made () & n L.Tynes 1 7 10	homa RB 28 45 H r, LB n, LB r, T r, T	as, CB 20 P.A D.Ware, S 3 D.Ware, S 3 D.Hynoski, TE 57 J.William 93 C.Blackbu 93 C.Blackbu 79 J.Brewer B 58 M.Herz y, T 78 S.An ed) 2	Amukama 4 D.Grai 47 T.Be s, C 63 J Jirn, DT 9 Did Not Not Ac clich, C 6 drews, V	rra, DB 22 nt, S 36 W ckum, LS .Cordle, D 5 R.Berna Play	DE 72 O	n, RB 27 on, S 39 Ossie, LE rattou, D .Umenyi am	3 55 DE 71 ora, Total
J.Bush, FB 30 M.Jennings, R R.Taylor, TE 8 J.Wynn, DE 9 28 10 M.Flyni D.Sherrod CB 31 D.Hous 71 J.Sitton, T M.Crosby VISITOR:	J.Kuhn, B 44 J.S 33 T.Crat 6 M.Neal 6 M.Neal n, LB 58 	RB 33 B tarks, LE btree, W , LB 97 ' <b>Di</b> F.Zombo M A.Hawk ton, TE en Bay F	.Saine, CB 37 3 59 B.Jones, L R 87 J.Nelson, V.So'oto, DE 99 d Not Play - o, G/T 73 R.Do ot Active - , LB 55 D.Bish 84 D.Williams 43WR Packers	S.Shields, S 43 S 61 B.Goode, TE 82 WR 89 J.Jones, DE 9 8 C.Wilson minguez, T/G 78 op, LB 57 J.Lattimore Field Goal (31)	WR 15 D.T B.Jacobs, F 4 T.Sash, FB S.Paysinge D.Tollefsor QB 8 D.Cat , G RB 33 D.Sc DT 73 J.Ke s (made ( ) & n L.Tynes 1 7	homa RB 28 45 H r, LB n, LB r, T r, T	as, CB 20 P.A D.Ware, S 3 D.Ware, S 3 J.Hynoski, TE 57 J.William 93 C.Blackbu 93 C.Blackbu 79 J.Brewer B 58 M.Herz y, T 78 S.An ed) 2 14	Amukama A D.Grai 4 T T.Be s, C 63 J Jirn, DT 9 Did Not Not Ac dich, C 6 drews, V 3 7	rra, DB 22 nt, S 36 W ckum, LS .Cordle, D 5 R.Berna Play	DE 72 O	n, RB 27 on, S 39 Dssie, LE rattou, D .Umenyi am OT 0	3 55 DE 71 ora, Total 38
I.Bush, FB 30 M.Jennings, R R.Taylor, TE 8 I.Wynn, DE 9 20B 10 M.Flyni D.Sherrod CB 31 D.Hous 71 J.Sitton, T M.Crosby VISITOR:	J.Kuhn, B 44 J.S 33 T.Crat 6 M.Neal 6 M.Neal n, LB 58 	RB 33 B tarks, LE otree, W , LB 97 V — Di F.Zombo F.Zombo M.Hawk (ton, TE — N A.Hawk (ton, TE — N en Bay F v York G	Saine, CB 37 59 B.Jones, L R 87 J.Nelson, V.So'oto, DE 99 d Not Play	S.Shields, S 43 S 61 B.Goode, TE 82 WR 89 J.Jones, DE 9 8 C.Wilson minguez, T/G 78 op, LB 57 J.Lattimore Field Goal (31)	WR 15 D.T B.Jacobs, F 4 T.Sash, FB S.Paysinge D.Tollefsor QB 8 D.Car , G RB 33 D.Sa DT 73 J.Ke s (made ( ) & n L.Tynes 1 7 10 ccoring Plays	homa RB 28 45 H r, LB n, LB r, T r, T	as, CB 20 P.A D.Ware, S 3 D.Ware, S 3 J.Hynoski, TE 57 J.William 93 C.Blackbu 93 C.Blackbu 79 J.Brewer B 58 M.Herz y, T 78 S.An ed) 2 14	Amukama A D.Grai 4 T T.Be s, C 63 J Jirn, DT 9 Did Not Not Ac dich, C 6 drews, V 3 7	rra, DB 22 nt, S 36 W ckum, LS .Cordle, D 5 R.Berna Play	DE 72 O	n, RB 27 on, S 39 Dssie, LE rattou, D .Umenyi am OT 0	3 55 DE 71 ora, Total 38 35
I.Bush, FB 30 M.Jennings, R R.Taylor, TE 8 I.Wynn, DE 9 2B 10 M.Flyni D.Sherrod CB 31 D.Hous 71 J.Sitton, T M.Crosby VISITOR: HOME:	J.Kuhn, B 44 J.S 33 T.Crat 6 M.Neal n, LB 58 e, LB 50 76 C.Clif Gre Nev	RB 33 B tarks, LE otree, W , LB 97 V — Di F.Zombo F.Zombo M.Hawk (ton, TE — N A.Hawk (ton, TE — N en Bay F v York G	Saine, CB 37 59 B.Jones, L R 87 J.Nelson, V.So'oto, DE 99 d Not Play	S.Shields, S 43 S 61 B.Goode, TE 82 WR 89 J.Jones, DE 9 B C.Wilson minguez, T/G 78 op, LB 57 J.Lattimore <b>Field Goal</b> (31)	WR 15 D.T B.Jacobs, F 4 T.Sash, FB S.Paysinge D.Tollefsor QB 8 D.Car , G RB 33 D.Sc DT 73 J.Ke s (made ( ) & n L.Tynes 1 7 10 coring Plays	homa RB 28 45 H r, LB n, LB rr, T	as, CB 20 P.A D.Ware, S 3 D.Ware, S 3 D.Hynoski, TE 57 J.William 93 C.Blackbu 79 J.Brewer B 58 M.Herz y, T 78 S.An ed) 2 14 7	Amukama A D.Grai 4 T T.Be s, C 63 J Jirn, DT 9 Did Not Not Ac dich, C 6 drews, V 3 7	rra, DB 22 nt, S 36 W ckum, LS .Cordle, D 5 R.Berna Play	DE 72 O	n, RB 27 on, S 39 Dssie, LE rattou, D .Umenyi am OT 0 0	3 55 DE 71 ora, <b>Total</b> 38 35
I.Bush, FB 30 M.Jennings, R 2.Taylor, TE 8 I.Wynn, DE 9 20 10 M.Flyni D.Sherrod CB 31 D.Hous 11 J.Sitton, T M.Crosby VISITOR: HOME: Team	J.Kuhn, B 44 J.S 33 T.Crat 6 M.Neal 6 M.Neal n, LB 58 e, LB 50 76 C.Clif Gre Nev Qtr	RB 33 B tarks, LE otree, W , LB 97 V — Di F.Zombo F.Zombo A.Hawk fton, TE en Bay F v York G Time	Saine, CB 37 59 B.Jones, L R 87 J.Nelson, V.So'oto, DE 99 d Not Play	S.Shields, S 43 S 61 B.Goode, TE 82 WR 89 J.Jones, DE 9 B C.Wilson ominguez, T/G 78 op, LB 57 J.Lattimore Field Goal (31) Sotion (Extra Point)	WR 15 D.T B.Jacobs, F 4 T.Sash, FB S.Paysinge D.Tollefsor QB 8 D.Car , G RB 33 D.Sc DT 73 J.Ke s (made ( ) & m L.Tynes 1 7 10 coring Plays ining (L.Tynes kicl	homa RB 28 45 H r, LB n, LB T, T T toott, I nned <b>iisse</b>	as, CB 20 P.A D.Ware, S 3 D.Ware, S 3 D.Hynoski, TE 57 J.William 93 C.Blackbu 79 J.Brewer B 58 M.Herz y, T 78 S.An 2 14 7 7 79, 1:36)	Amukama A D.Grai 4 T T.Be s, C 63 J Jirn, DT 9 Did Not Not Ac dich, C 6 drews, V 3 7	rra, DB 22 nt, S 36 W ckum, LS .Cordle, D 5 R.Berna Play	DE 72 O	n, RB 27 on, S 39 Dssie, LE rattou, D .Umenyi am OT 0 0 Visitor	3 55 DE 71 ora, Total 38 35 • Home
I.Bush, FB 30 M.Jennings, R 2.Taylor, TE 8 I.Wynn, DE 9 20 10 M.Flyni D.Sherrod CB 31 D.Hous 11 J.Sitton, T M.Crosby VISITOR: HOME: Team Giants	J.Kuhn, B 44 J.S 33 T.Crat 6 M.Neal 6 M.Neal n, LB 58 e, LB 50 76 C.Clif Gre Nev Qtr 1	RB 33 B tarks, LE otree, W , LB 97 V — Di F.Zombo F.Zombo A.Hawk fton, TE en Bay F v York G Time 13:24	Saine, CB 37 5 99 B.Jones, L R 87 J.Nelson, V.So'oto, DE 99 d Not Play	S.Shields, S 43 S 61 B.Goode, TE 82 WR 89 J.Jones, DE 9 B C.Wilson ominguez, T/G 78 op, LB 57 J.Lattimore Field Goal (31) Sotion (Extra Point) yd. pass from E.Man	WR 15 D.T B.Jacobs, F S.Paysinge D.Tollefsor QB 8 D.Car , G RB 33 D.Sc DT 73 J.Ke s (made ( ) & n L.Tynes 1 7 10 coring Plays (Drive Info) ning (L.Tynes kick)	homa RB 28 45 H r, LB n, LB T, T T toott, I nned <b>iisse</b>	as, CB 20 P.A D.Ware, S 3 D.Ware, S 3 D.Hynoski, TE 57 J.William 93 C.Blackbu 79 J.Brewer B 58 M.Herz y, T 78 S.An 2 14 7 7 79, 1:36)	Amukama A D.Grai 4 T T.Be s, C 63 J Jirn, DT 9 Did Not Not Ac dich, C 6 drews, V 3 7	rra, DB 22 nt, S 36 W ckum, LS .Cordle, D 5 R.Berna Play	DE 72 O	n, RB 27 on, S 39 Dssie, LE rattou, D .Umenyi am OT 0 Visitor 0	3 55 DE 71 ora, Total 38 35 • Home
.Bush, FB 30 A.Jennings, R 2.Taylor, TE 8 .Wynn, DE 9 28 10 M.Flyni D.Sherrod 28 31 D.Hous 11 J.Sitton, T 	J.Kuhn, B 44 J.S 33 T.Crat 6 M.Neal 6 M.Neal n, LB 58 e, LB 50 76 C.Clif Gre Nev Qtr 1 1	RB 33 B tarks, LE otree, W , LB 97 V — Di F.Zombo A.Hawk fton, TE en Bay F v York G Time 13:24 5:06	Saine, CB 37 3 59 B.Jones, L R 87 J.Nelson, V.So'oto, DE 99 d Not Play	S.Shields, S 43 S 61 B.Goode, TE 82 WR 89 J.Jones, DE 9 8 C.Wilson minguez, T/G 78 op, LB 57 J.Lattimore Field Goal (31) Sotion (Extra Point) yd. pass from E.Man d. pass from A.Rodge	WR 15 D.T B.Jacobs, F S.Paysinge D.Tollefsor QB 8 D.Car , G RB 33 D.Sc DT 73 J.Ke s (made ( ) & m L.Tynes 1 7 10 coring Plays (Drive Info) ning (L.Tynes kicl rs (M.Crosby kick) :06)	homa RB 28 45 H r, LB rr, T T cott, I nned hisse (6-6	as, CB 20 P.A D.Ware, S 3 D.Ware, S 3 D.Hynoski, TE 57 J.William 93 C.Blackbu 79 J.Brewer B 58 M.Herz y, T 78 S.An 2 14 7 7 79, 1:36)	Amukama A D.Grai 4 T T.Be s, C 63 J Jirn, DT 9 Did Not Not Ac dich, C 6 drews, V 3 7	rra, DB 22 nt, S 36 W ckum, LS .Cordle, D 5 R.Berna Play	DE 72 O	n, RB 27 on, S 39 Dssie, LE rattou, D .Umenyi am OT 0 0 Visitor 0 7	3 55 DE 71 ora, Total 38 35 • Home
I.Bush, FB 30 M.Jennings, R A.Taylor, TE 8 I.Wynn, DE 9 20 10 M.Flyni D.Sherrod CB 31 D.Hous 11 J.Sitton, T M.Crosby VISITOR: HOME: Team Giants Packers Giants	J.Kuhn, B 44 J.S 33 T.Crat 6 M.Neal 6 M.Neal n, LB 58 e, LB 50 76 C.Clif Gre Nev Qtr 1 1 1 1	RB 33 B tarks, LE otree, W , LB 97 V E.Zombo F.Zombo A.Hawk fton, TE en Bay F v York G Time 13:24 5:06 2:00	Saine, CB 37 59 B.Jones, L R 87 J.Nelson, V.So'oto, DE 99 d Not Play - o, G/T 73 R.Do o, G/T 73 R.Do ot Active - , LB 55 D.Bish 84 D.Williams 43WR Packers iants Play Descrip T.Beckum 67 J.Finley 12 yo L.Tynes 38 yo C.Matthews 3	S.Shields, S 43 S 61 B.Goode, TE 82 WR 89 J.Jones, DE 9 8 C.Wilson minguez, T/G 78 op, LB 57 J.Lattimore Field Goal (31) Sotion (Extra Point) yd. pass from E.Man d. pass from A.Rodge d. Field Goal (6-51, 3	WR 15 D.T B.Jacobs, F S.Paysinge D.Tollefsor QB 8 D.Car , G RB 33 D.Sc DT 73 J.Ke s (made ( ) & n L.Tynes 1 7 10 ccoring Plays (Drive Info) ning (L.Tynes kick) :06) turn (M.Crosby kick)	homa RB 28 45 H r, LB rr, T T cott, I nned hisse (6-6	as, CB 20 P.A D.Ware, S 3 D.Ware, S 3 D.Hynoski, TE 57 J.William 93 C.Blackbu 79 J.Brewer B 58 M.Herz y, T 78 S.An 2 14 7 7 79, 1:36)	Amukama A D.Grai 4 T T.Be s, C 63 J Jirn, DT 9 Did Not Not Ac dich, C 6 drews, V 3 7	rra, DB 22 nt, S 36 W ckum, LS .Cordle, D 5 R.Berna Play	DE 72 O	n, RB 27 on, S 39 Dssie, LE rattou, D .Umenyi am OT 0 Visitor 0 7 7	55 DE 71 ora, Total 38 35 Home 7 7 10
I.Bush, FB 30 M.Jennings, R Taylor, TE 8 I.Wynn, DE 9 20 10 M.Flyni D.Sherrod CB 31 D.Hous 11 J.Sitton, T M.Crosby VISITOR: HOME: Team Giants Packers Giants Packers Packers	J.Kuhn, B 44 J.S 33 T.Crat 6 M.Neal 6 M.Neal n, LB 58 e, LB 50 76 C.Clift Gre New Qtr 1 1 1 2	RB 33 B tarks, LE otree, W , LB 97 V — Di F.Zombo A.Hawk fton, TE w York G Time 13:24 5:06 2:00 14:50	Saine, CB 37 : 59 B.Jones, L R 87 J.Nelson, V.So'oto, DE 99 d Not Play - o, G/T 73 R.Do o, G/T 73 R.Do ot Active - , LB 55 D.Bish 84 D.Williams 43WR Packers iants Play Descrip T.Beckum 67 J.Finley 12 yo L.Tynes 38 yo C.Matthews 3 B.Jacobs 1 yo	S.Shields, S 43 S 61 B.Goode, TE 82 WR 89 J.Jones, DE 9 8 C.Wilson minguez, T/G 78 op, LB 57 J.Lattimore Field Goal (31) Sotion (Extra Point) yd. pass from E.Man d. pass from A.Rodge d. Field Goal (6-51, 3 89 yd. interception rei	WR 15 D.T B.Jacobs, F S.Paysinge D.Tollefsor QB 8 D.Car QB 8 D.Car , G RB 33 D.Sc DT 73 J.Ke s (made ( ) & n L.Tynes 1 7 10 ccoring Plays (Drive Info) ning (L.Tynes kick) :06) turn (M.Crosby kick) :06)	homa RB 28 45 H r, LB n, LB rr, T cott, I nned hisse (6-6 ck) (3-	as, CB 20 P.A D.Ware, S 3 D.Hynoski, TE 57 J.William 93 C.Blackbu 	Amukama A D.Grai 4 T T.Be s, C 63 J Jirn, DT 9 Did Not Not Ac dich, C 6 drews, V 3 7	rra, DB 22 nt, S 36 W ckum, LS .Cordle, D 5 R.Berna Play	DE 72 O	n, RB 27 on, S 39 Dssie, LE rattou, D	55 DE 71 ora, <b>Total</b> 38 35 <b>Home</b> 7 7 10 10
I.Bush, FB 30 M.Jennings, R R.Taylor, TE 8 I.Wynn, DE 9 28 10 M.Flyni D.Sherrod CB 31 D.Hous 71 J.Sitton, T M.Crosby VISITOR: HOME: Team Giants Packers Giants Packers Giants Packers Giants	J.Kuhn, B 44 J.S 33 T.Crat 6 M.Neal 6 M.Neal n, LB 58 re, LB 50 76 C.Clift Gre New Qtr 1 1 1 2 2	RB 33 B tarks, LE btree, W , LB 97 V Di, F.Zombo M A.Hawk ton, TE N A.Hawk ton, TE Since 13:24 5:06 2:00 14:50 6:44	Saine, CB 37 59 B.Jones, L R 87 J.Nelson, V.So'oto, DE 99 d Not Play - o, G/T 73 R.Do o, G/T 73 R.Do ot Active - , LB 55 D.Bish 84 D.Williams 43WR Packers iants Play Descrip T.Beckum 67 J.Finley 12 yo L.Tynes 38 yo C.Matthews 3 B.Jacobs 1 yo D.Driver 13 yo	S.Shields, S 43 S 61 B.Goode, TE 82 WR 89 J.Jones, DE 9 8 C.Wilson minguez, T/G 78 op, LB 57 J.Lattimore Field Goal (31) Sotion (Extra Point) yd. pass from E.Man d. pass from A.Rodge d. Field Goal (6-51, 3 89 yd. interception rei 1. run (L.Tynes kick)	WR 15 D.T B.Jacobs, F B.Jacobs, F S.Paysinge D.Tollefsor QB 8 D.Car , G RB 33 D.Sc DT 73 J.Ke s (made ( ) & n L.Tynes 1 f coring Plays (Drive Info) ning (L.Tynes kick) co6) turn (M.Crosby kick) co6) turn (M.Crosby kick) co6)	homa RB 28 45 H r, LB n, LB T, T T, T tott, I isse (6-6 k) (11	as, CB 20 P.A D.Ware, S 3 D.Ware, S 3 D.Hynoski, TE 57 J.William 93 C.Blackbu [ 79 J.Brewer  B 58 M.Herz y, T 78 S.An ed) 2 14 7 79, 1:36) 4, 2:56) -80, 5:34)	Amukama A D.Grai A T.Be s, C 63 J Jirn, DT 9 Did Not Not Ac clich, C 6 drews, V 3 7 7 7	rra, DB 22 nt, S 36 W ckum, LS .Cordle, D 5 R.Berna Play	DE 72 O	n, RB 27 on, S 39 Dssie, LE rattou, D .Umenyi am OT 0 0 Visitor 0 7 7 14 14	55 DE 71 ora, <b>Total</b> 38 35 <b>Home</b> 7 7 10 10 17
.Bush, FB 30 A.Jennings, R 2.Taylor, TE 8 .Wynn, DE 9 28 10 M.Flyni D.Sherrod 28 31 D.Hous 11 J.Sitton, T 	J.Kuhn, B 44 J.S 33 T.Crat 6 M.Neal 6 M.Neal n, LB 58 e, LB 50 76 C.Clif Gre Nev Qtr 1 1 1 1 2 2 2 2	RB 33 B tarks, LE btree, W , LB 97 V Di, F.Zombo M A.Hawk ton, TE N V York G Time 13:24 5:06 2:00 14:50 6:44 1:10	Saine, CB 37 59 B.Jones, L R 87 J.Nelson, V.So'oto, DE 99 d Not Play - o, G/T 73 R.Do o, G/T 73 R.Do ot Active - , LB 55 D.Bish 84 D.Williams 43WR Packers iants Play Descrip T.Beckum 67 J.Finley 12 yo L.Tynes 38 yo C.Matthews 3 B.Jacobs 1 yo D.Driver 13 y G.Jennings 20	S.Shields, S 43 S 61 B.Goode, TE 82 WR 89 J.Jones, DE 9 8 C.Wilson minguez, T/G 78 op, LB 57 J.Lattimore Field Goal (31) Sotion (Extra Point) yd. pass from E.Man d. pass from A.Rodge d. Field Goal (6-51, 3 89 yd. interception ref d. pass from A.Rodge	WR 15 D.T B.Jacobs, F S.Paysinge D.Tollefsor QB 8 D.Car , G RB 33 D.Sc DT 73 J.Ke s (made ( ) & n L.Tynes 1 7 10 coring Plays (Drive Info) ning (L.Tynes kick) co6) turn (M.Crosby kick) co6) turn (M.Crosby kick) dgers (M.Crosby kick)	homa RB 28 45 H r, LB n, LB T, T T, T tott, I insec (6-6 k) (111 ick) (111 ick) (111) ick) (111)	as, CB 20 P.A D.Ware, S 3 D.Ware, S 3 D.Hynoski, TE 57 J.William 93 C.Blackbu 79 J.Brewer EB 58 M.Herz y, T 78 S.An ed) 2 14 7 79, 1:36) 4, 2:56) -80, 5:34) (10-80, 5:10)	Amukama A D.Grai A T.Be s, C 63 J Jirn, DT 9 Did Not Not Ac clich, C 6 drews, V 3 7 7 7	rra, DB 22 nt, S 36 W ckum, LS .Cordle, D 5 R.Berna Play	DE 72 O	n, RB 27 on, S 39 Dssie, LE rattou, D .Umenyi am OT 0 0 Visitor 0 7 7 14 14 21	55 DE 71 ora, Total 38 35 Home 10 10 10 11 11
I.Bush, FB 30 M.Jennings, R R.Taylor, TE 8 I.Wynn, DE 9 28 10 M.Flyni D.Sherrod CB 31 D.Hous 71 J.Sitton, T M.Crosby VISITOR: HOME: Team Giants Packers Giants Packers Giants Packers Packers Packers Packers	J.Kuhn, B 44 J.S 33 T.Crat 6 M.Neal 6 M.Neal n, LB 58 ee, LB 50 76 C.Clift Gre New Qtr 1 1 1 1 2 2 2 3	RB 33 B tarks, LE btree, W , LB 97 V <b>Di</b> F.Zombo M A.Hawk fton, TE N V York G Time 13:24 5:06 2:00 14:50 6:44 1:10 9:50 6:30	Saine, CB 37 59 B.Jones, L R 87 J.Nelson, V.So'oto, DE 99 d Not Play - o, G/T 73 R.Do o,	S.Shields, S 43 S 61 B.Goode, TE 82 WR 89 J.Jones, DE 9 B C.Wilson minguez, T/G 78 op, LB 57 J.Lattimore Field Goal (31) Sotion (Extra Point) yd. pass from E.Man d. pass from A.Rodge d. Field Goal (6-51, 3 89 yd. interception ref d. run (L.Tynes kick) d. pass from A.Rodge 0 yd. pass from A.Rodge	WR 15 D.T B.Jacobs, F S.Paysinge D.Tollefsor QB 8 D.Car , G RB 33 D.Sc DT 73 J.Ke s (made ( ) & n L.Tynes 1 f coring Plays (Drive Info) ning (L.Tynes kick) (06) turn (M.Crosby kick) (2-12, 0:36) ers (M.Crosby kick) g (L.Tynes kick) (9	homa RB 28 45 H r, LB n, LB T, T T, T tott, I insec (6-6 k) (111 ick) (111 ick) (111) ick) (111)	as, CB 20 P.A D.Ware, S 3 D.Ware, S 3 D.Hynoski, TE 57 J.William 93 C.Blackbu 79 J.Brewer EB 58 M.Herz y, T 78 S.An ed) 2 14 7 79, 1:36) 4, 2:56) -80, 5:34) (10-80, 5:10)	Amukama A D.Grai A T.Be s, C 63 J Jirn, DT 9 Did Not Not Ac clich, C 6 drews, V 3 7 7 7	rra, DB 22 nt, S 36 W ckum, LS .Cordle, D 5 R.Berna Play	DE 72 O	n, RB 27 on, S 39 Dssie, LE rattou, D .Umenyi am OT 0 0 Visitor 0 7 7 14 14 21 28	55 DE 71 ora, Total 38 35 Home 7 7 10 10 17 17 24
I.Bush, FB 30 M.Jennings, R R.Taylor, TE 8 I.Wynn, DE 9 DB 10 M.Flyni D.Sherrod CB 31 D.Hous 71 J.Sitton, T M.Crosby VISITOR: HOME: Team Giants Packers Giants Packers Giants Packers Giants Packers Giants Packers Giants	J.Kuhn, B 44 J.S 33 T.Crat 6 M.Neal 6 M.Neal n, LB 58 ee, LB 50 76 C.Clif 0 6 C.Clif 1 1 1 1 2 2 2 3 3	RB 33 B tarks, LE btree, W , LB 97 V <b>Di</b> F.Zombo M A.Hawk fton, TE N V York G Time 13:24 5:06 2:00 14:50 6:44 1:10 9:50 6:30	Saine, CB 37 59 B.Jones, L R 87 J.Nelson, V.So'oto, DE 99 d Not Play - o, G/T 73 R.Do o, G/T 73 R.Do ot Active - , LB 55 D.Bish 84 D.Williams 43WR Packers iants Play Descrip T.Beckum 67 J.Finley 12 yo L.Tynes 38 yo C.Matthews 3 B.Jacobs 1 yo D.Driver 13 y G.Jennings 20 H.Nicks 4 yd. L.Tynes 50 yo	S.Shields, S 43 S 61 B.Goode, TE 82 WR 89 J.Jones, DE 9 8 C.Wilson minguez, T/G 78 op, LB 57 J.Lattimore <b>Field Goal</b> (31) <b>Field Goal</b> (31) <b>Sotion (Extra Point)</b> yd. pass from E.Man d. pass from A.Rodge d. Field Goal (6-51, 3 89 yd. interception ref d. run (L.Tynes kick) d. pass from A.Rodge 0 yd. pass from A.Rodge	WR 15 D.T B.Jacobs, F S.Paysinge D.Tollefsor QB 8 D.Car , G RB 33 D.Sc DT 73 J.Ke s (made ( ) & n L.Tynes 1 coring Plays (Drive Info) ning (L.Tynes kick) (06) turn (M.Crosby kick) (2-12, 0:36) ers (M.Crosby kick) (g (L.Tynes kick) (§ 6:29)	homa RB 28 45 H r, LB n, LB rr, T rr, T toott, I nned iisse (6-6 k) (111 ick) (0 5-71,	as, CB 20 P.A D.Ware, S 3 D.Ware, S 3 D.Hynoski, TE 57 J.William 93 C.Blackbu 79 J.Brewer B 58 M.Herz y, T 78 S.An ed) 2 14 7 79, 1:36) 4, 2:56) -80, 5:34) (10-80, 5:10) 3:20)	Amukama A D.Grai A T.Be s, C 63 J Jirn, DT 9 Did Not Not Ac clich, C 6 drews, V 3 7 7 7	rra, DB 22 nt, S 36 W ckum, LS .Cordle, D 5 R.Berna Play	DE 72 O	n, RB 27 on, S 39 Dssie, LE rattou, D .Umenyi am OT 0 0 Visitor 0 7 7 14 14 21 28 28	55 DE 71 ora, Total 38 35 Home 10 10 10 10 10 10 10 10 10 10 10 10 10
J.Bush, FB 30 M.Jennings, R R.Taylor, TE 8 J.Wynn, DE 9 QB 10 M.Flyni D.Sherrod CB 31 D.Hous 71 J.Sitton, T M.Crosby VISITOR: HOME: Team Giants Packers Giants Packers Giants Packers Giants Packers Giants Packers Giants Packers Giants	J.Kuhn, B 44 J.S 33 T.Crat 6 M.Neal 6 M.Neal e, LB 50 76 C.Clif 0 6 C.Clif 1 1 1 1 2 2 2 3 3 4	RB 33 B tarks, LE btree, W , LB 97 V <b>Di</b> F.Zombo M A.Hawk fton, TE v York G Time 13:24 5:06 2:00 14:50 6:44 1:10 9:50 6:30 10:53	Saine, CB 37 59 B.Jones, L R 87 J.Nelson, V.So'oto, DE 99 d Not Play - b, G/T 73 R.Do o,	S.Shields, S 43 S 61 B.Goode, TE 82 WR 89 J.Jones, DE 9 8 C.Wilson minguez, T/G 78 op, LB 57 J.Lattimore Field Goal (31) Sotion (Extra Point) yd. pass from E.Man J. pass from A.Rodge J. Field Goal (6-51, 3 8 yd. interception ref J. run (L.Tynes kick) d. pass from A.Rodge 0 yd. pass from A.Rodge	WR 15 D.T B.Jacobs, F B.Jacobs, F S.Paysinge D.Tollefsor QB 8 D.Car , G RB 33 D.Sc DT 73 J.Ke s (made ( ) & n L.Tynes 1 f coring Plays (Drive Info) ning (L.Tynes kick) (06) turn (M.Crosby kick) (2-12, 0:36) ers (M.Crosby kick) (5:29) s (M.Crosby kick) (5 6:29)	homa RB 28 45 H r, LB n, LB rr, T rr, T tott, I nned iisse (6-6 k) (111 ick) (6 5-71, (8-5	as, CB 20 P.A D.Ware, S 3 D.Ware, S 3 D.Mynoski, TE 57 J.William 93 C.Blackbu [ 79 J.Brewer  B 58 M.Herz y, T 78 S.An ed) 2 14 7 79, 1:36) 4, 2:56) -80, 5:34) (10-80, 5:10) 3:20) 7, 3:34)	Amukama A D.Grai A T.Be s, C 63 J Jirn, DT 9 Did Not Not Ac clich, C 6 drews, V 3 7 7 7	rra, DB 22 nt, S 36 W ckum, LS .Cordle, D 5 R.Berna Play	DE 72 O	n, RB 27 on, S 39 Dssie, LE rattou, D .Umenyi am OT 0 0 Visitor 0 7 7 14 14 28 28 28 28	3 55 DE 71 ora, Total 38 35
I.Bush, FB 30 M.Jennings, R R.Taylor, TE 8 I.Wynn, DE 9 DB 10 M.Flyni D.Sherrod CB 31 D.Hous 71 J.Sitton, T M.Crosby VISITOR: HOME: Team Giants Packers Giants Packers Giants Packers Giants Packers Giants Packers Giants Packers Giants Packers Giants Packers Giants Packers Giants Packers	J.Kuhn, B 44 J.S 33 T.Crat 6 M.Neal 6 M.Neal n, LB 58 e, LB 50 76 C.Clif 0 6 C.Clif 1 1 1 1 2 2 2 3 3 4 4	RB 33 B tarks, LE btree, W , LB 97 V F.Zombo F.Zombo M A.Hawk fton, TE V York G Time 13:24 5:06 2:00 14:50 6:44 1:10 9:50 6:30 10:53 3:34	Saine, CB 37 59 B.Jones, L R 87 J.Nelson, V.So'oto, DE 99 d Not Play - o, G/T 73 R.Do o,	S.Shields, S 43 S 61 B.Goode, TE 82 WR 89 J.Jones, DE 9 8 C.Wilson minguez, T/G 78 op, LB 57 J.Lattimore Field Goal (31) Sotion (Extra Point) yd. pass from E.Man 1. pass from A.Rodge d. Field Goal (6-51, 3 8 yd. interception rei d. pass from A.Rodge 0 yd. pass from A.Rodge 0 yd. pass from A.Rodge 1. Field Goal (14-68, - 1. pass from A.Rodger	WR 15 D.T B.Jacobs, F S.Paysinge D.Tollefsor QB 8 D.Car , G RB 33 D.Sc DT 73 J.Ke s (made ( ) & m L.Tynes 1 f coring Plays (Drive Info) ning (L.Tynes kick) (06) turn (M.Crosby kick) (2-12, 0:36) ers (M.Crosby kick) (2-12, 0:36) ers (M.Crosby kick) (2-12, 0:36) ers (M.Crosby kick) (3 (L.Tynes kick) (9 6:29) s (M.Crosby kick) (9 6:29)	homa RB 28 45 H r, LB n, LB rr, T rr, T tott, I nned iisse (6-6 k) (111 ick) (6 5-71, (8-5	as, CB 20 P.A D.Ware, S 3 D.Ware, S 3 D.Mynoski, TE 57 J.William 93 C.Blackbu [ 79 J.Brewer  B 58 M.Herz y, T 78 S.An ed) 2 14 7 79, 1:36) 4, 2:56) -80, 5:34) (10-80, 5:10) 3:20) 7, 3:34)	Amukama A D.Grai A T.Be s, C 63 J Jirn, DT 9 Did Not Not Ac clich, C 6 drews, V 3 7 7 7	rra, DB 22 nt, S 36 W ckum, LS .Cordle, D 5 R.Berna Play	DE 72 O	n, RB 27 on, S 39 Dssie, LE rattou, D .Umenyi am OT 0 0 Visitor 0 7 7 14 14 28 28 28 28 35	3 55 DE 71 ora, Total 38 35 Total 38 35 7 7 7 7 10 10 10 10 17 17 24 27 27

# **Final Individual Statistics**

(	Gree	n Ba	y Pac	kers							Nev	v Yo	rk Gi	ants			
RUSHING			ATT	YDS	AVG	LG	TD	RUS	HING				ATT	YDS	AVG	LG	TD
A.Rodgers			4	32	8.0	13	0	B.Jac	obs				8	59	7.4	14	1
R.Grant			13	29	2.2	8	0	A.Bra	adshaw				11	38	3.5	8	0
B.Saine			6	16	2.7	5	0	D.Wa	are				1	3	3.0	3	0
J.Kuhn			2	7	3.5	5	0										
J.Starks			3	5	1.7	6	0										
Total			28	89	3.2	13	0	Total					20	100	5.0	14	1
PASSING	ATT	СМР	YDS	SK/YD	TD L	GIN	RT	PASS	SING		ATT	СМР	YDS	SK/YD	TD LG	IN	RT
A.Rodgers	46	28	369	2/9	43	3 1 1	06.2	E.Ma	nning		40	23	347	1/0	3 <b>67</b>	11	00.7
R.Cobb	1	0	0	0/0	0	0 0	39.6										
Total	47	28	369	2/9	4 3	3 1 1	03.9	Total			40	23	347	1/0	3 67	11	00.7
PASS RECEIVING	i	TAR	REC	YDS	AVG	LG	TD	PAS	S RECE	IVING			REC	YDS	AVG	LG	TD
G.Jennings		14	7	94	13.4	20	1	V.Cru				9	7	119	17.0	42	0
J.Finley		11	6	87	14.5	24	1	H.Nic	cks			12	7	88	12.6	51	2
J.Nelson		4	4	94	23.5	33	0	J.Bal	lard			6	3	47	15.7	17	0
D.Driver		4	4	34	8.5	13	2	A.Bra	adshaw			5	2	9	4.5	7	0
B.Saine		6	4	29	7.3	22	0	D.Wa	are			3	2	8	4.0	12	0
R.Grant		1	1	17	17.0	17	0	T.Be	ckum			1	1	67	67.0	67	1
T.Crabtree		2	1	7	7.0	7	0	R.Ba	rden			3	1	9	9.0	9	0
A.Quarless		1	1	7	7.0	7	0	B.Jac	obs			1	0	0	0.0	0	0
J.Kuhn		1	0	0	0.0	0	0										
R.Cobb		1	0	0	0.0	0	0										
Total		45	28	369	13.2	33	4	Total				40	23	347	15.1	67	3
INTERCEPTIONS			NO	YDS	AVG	LG	TD	INTE	RCEP	TIONS			NO	YDS	AVG	LG	TD
C.Matthews			1	38	38.0	38	1	C.Bla	ckburn				1	9	9.0	9	0
Total			1	38	38.0	38	1	Total					1	9	9.0	9	0
PUNTING	NO		AVG	NET	тв	IN20	LG	PUN	TING		NO	YDS	AVG	NET	TB II	120	LG
T.Masthay	5	221	44.2	44.2	0	4	55	S.We	atherfo	rd	4	177	44.3	42.8	0	2	49
Total	5	221	44.2	44.2	0	4	55	Total			4	177	44.3	42.8	0	2	49
PUNT RETURNS		NO	YDS	AVG	FC	LG	TD	PUN	T RETU	JRNS		NO	YDS	AVG	FC	LG	TD
R.Cobb		2	6	3.0	2	5	0	A.Ro	SS			0	0	0.0	2	0	0
								J.Jer	nigan			0	0	0.0	1	0	0
								[DOV	VNED]			2	0	0.0	0	0	0
Total		2	6	3.0	2	5	0	Total				0	0	0.0	3	0	0
KICKOFF RETURN	١S	NO	YDS	AVG	FC	LG	TD	KIC	OFF R	ETURN	IS	NO	YDS	AVG	FC	LG	TD
R.Cobb		3	76	25.3	0	36	0	D.Th	omas			3	78	26.0	0	31	0
[TOUCHBACK]		4	0	0.0	0	0	0	W.Bla	ackmon			1	32	32.0	0	32	0
								H.Hy	noski			1	15	15.0	0	15	0
								-	ICHBAC	к1		1	0	0.0	0	0	0
Total		3	76	25.3	0	36	0	Total				5	125	25.0	0	32	0
Green Bay																	
FUMBLES	Pace	(ers		FUN	11051	. OWI	N-RFC	vos	TD FO	RCED	OPP.	RFC	YD	тр	OUT-BD	s	
C.Matthews					) (		0		0	1	••••	0	0	0	00.00	0	
B.Raji	<b>b</b>						0		0	0		1	1	0		0	
Total							0		0	1		1	1	0		0	
	<b>C</b> 1	••		(	, (	,	U	0	0	1		I	I	U		0	
New York FUMBLES	Gian	is		FUM	LOST	· 0\//	N-RFC	YDS	TD FO	RCFD	OPP.	REC	YD	חד ו	OUT-BD	S	
E.Manning				101			0		0	0	5	0	0	0		0	
Total							0		0	0		0	0	0		0	
i Utai					. 1		0	0	0	0		U	0	U		0	

# **Final Team Statistics**

	Visitor	Home
	Packers	Giants
TOTAL FIRST DOWNS	29	24
By Rushing	5	7
By Passing	21	15
By Penalty	3	2
THIRD DOWN EFFICIENCY	7-12-58%	5-11-45%
FOURTH DOWN EFFICIENCY	0-0-0%	0-0-0%
TOTAL NET YARDS	449	447
Total Offensive Plays (inc. times thrown passing)	77	61
Average gain per offensive play	5.8	7.3
NET YARDS RUSHING	89	100
Total Rushing Plays	28	20
Average gain per rushing play	3.2	5.0
Tackles for a loss-number and yards	5-13	1-1
NET YARDS PASSING	360	347
Times thrown - yards lost attempting to pass	2-9	1-0
Gross yards passing	369	347
PASS ATTEMPTS-COMPLETIONS-HAD INTERCEPTED	47-28-1	40-23-1
Avg gain per pass play (inc.# thrown passing)	7.3	8.5
KICKOFFS Number-In End Zone-Touchbacks	6-3-1	7-5-4
PUNTS Number and Average	5-44.2	4-44.3
Had Blocked	0	0
FGs - PATs Had Blocked	0-0	0-0
Net Punting Average	44.2	42.8
TOTAL RETURN YARDAGE (Not Including Kickoffs)	44	9
No. and Yards Punt Returns	2-6	0-0
No. and Yards Kickoff Returns	3-76	5-125
No. and Yards Interception Returns	1-38	1-9
PENALTIES Number and Yards	4-30	6-55
FUMBLES Number and Lost	0-0	1-1
TOUCHDOWNS	5	4
Rushing	0	1
Passing	4	3
Interceptions	1	0
EXTRA POINTS Made-Attempts	5-5	4-4
Kicking Made-Attempts	5-5	3-3
Rushing Made-Attempts	0-0	1-1
FIELD GOALS Made-Attempts	1-2	2-2
RED ZONE EFFICIENCY	4-5-80%	3-4-75%
GOAL TO GO EFFICIENCY	1-1-100%	3-3-100%
SAFETIES	0	0
FINAL SCORE	38	35
TIME OF POSSESSION	33:03	26:57

# **Ball Possession And Drive Chart**

#	Time Recd	Time Lost		How Ball Obtained	Drive Began	# Play	Yds Gain	Yds Pen	Net Yds	1st Down	Last Scrm	How Given Up
1	13:24	9:45	3:39	Kickoff	GB 18	8	18	10	28	2	GB 46	Punt
2	8:02	5:06	2:56	Punt	GB 36	6	64	0	64	3	* NYG 12	Touchdown
3	2:00	0:53	1:07	Kickoff	GB 40	3	2	0	2	0	GB 42	Punt
4	12:31	10:31	2:00	Punt	GB 10	6	15	-5	10	1	GB 20	Punt
5	8:11	7:20	0:51	Punt	GB 6	2	4	0	4	0	GB 10	Interceptior
6	6:44	1:10	5:34	Kickoff	GB 20	11	80	0	80	5	* NYG 13	Touchdown
7	0:26	0:00	0:26	Fumble	50	4	25	0	25	1	NYG 25	Missed FG
8	15:00	9:50	5:10	Kickoff	GB 20	10	60	20	80	5	* NYG 20	Touchdown
9	6:30	2:22	4:08	Kickoff	GB 20	8	30	0	30	2	50	Punt
10	10:53	8:13	2:40	Kickoff	GB 23	8	26	5	31	3	NYG 46	Punt
11	7:08	3:34	3:34	Punt	GB 43	8	57	0	57	4	* NYG 7	Touchdown
12	0:58	0:00	0:58	Kickoff	GB 20	5	68	0	68	3	* NYG 12	Field Goal

(306) Average GB 26

#	Time Recd	Time Lost		How Ball Obtained	Drive Began	# Play	Yds Gain	Yds Pen	Net Yds	1st Down	Last Scrm	How Given Up
1					°,	3	79	0	79			•
I	15:00			Kickoff	NYG 21	-		-		2		Touchdown
2	9:45	8:02	1:43	Punt	NYG 14	3	2	0	2	0	NYG 16	Punt
3	5:06	2:00	3:06	Kickoff	NYG 29	6	51	0	51	1	* GB 20	Field Goal
4	0:53	14:50	1:03	Punt	NYG 14	3	25	0	25	2	NYG 39	Interception
5	14:50	12:31	2:19	Kickoff	NYG 20	5	15	20	35	3	GB 45	Punt
6	10:31	8:11	2:20	Punt	NYG 25	6	28	-5	23	1	NYG 48	Punt
7	7:20	6:44	0:36	Interception	GB 12	2	12	0	12	2	* GB 1	Touchdown
8	1:10	0:26	0:44	Kickoff	NYG 33	4	20	-5	15	1	NYG 48	Fumble
9	9:50	6:30	3:20	Kickoff	NYG 29	5	76	-5	71	3	* GB 4	Touchdown
10	2:22	10:53	6:29	Punt	NYG 1	14	68	0	68	4	GB 31	Field Goal
11	8:13	7:08	1:05	Punt	NYG 13	3	2	0	2	0	NYG 15	Punt
12	3:34	0:58	2:36	Kickoff	NYG 31	9	69	0	69	5	* GB 2	Touchdown

(318) Average NYG 26

_____ * inside opponent's 20

_____

Time of Possession by Quarter	1st	2nd	3rd	4th	от	Total
Visitor Green Bay Packers	7:42	8:51	9:18	7:12		33:03
Home New York Giants	7:18	6:09	5:42	7:48		26:57
Kickoff Drive NoStart Average	Packers: 7 -	GB 23	Gia			

_____

## Green Bay Packers vs New York Giants 12/4/2011 at MetLife Stadium Final Defensive Statistics

### **Green Bay Packers Regular Defensive Plays Special Teams** Misc TKL AST COMB SK /YDS TFL QH IN PD FF FR TKL AST FF FR BL TKL AST FF FR C.Peprah D.Smith M.Burnett C.Woodson T.Williams R.Francois E.Walden S.Shields R.Pickett H.Green C.Matthews B.Raji J.Bush J.Nelson 0 0 **B.Saine** 0 0 M.Crosby T.Crabtree J.Finley Total

TKL /TK=Tackle AST /AS=Assist COMB=Combined TFL=Tackles for a Loss QH=Quarterback Hit

IN=Interception PD=Pass Defense FF =Forced Fumble FR=Fumble Recovery

New York Giants		Regular Defensive Plays							Special Teams				Misc							
	TKL	AST	сомв	SK /	YDS	TFL	QH	IN	PD	FF	FR	TKL	AST	FF	FR	BL	TKL	AST	FF	FR
L.Joseph	9	0	9	0	0	1	0	0	0	0	0	0	0	0	0	0	0	0	0	0
J.Williams	5	2	7	0	0	0	0	0	1	0	0	0	1	0	0	0	0	0	0	0
A.Rolle	5	1	6	0	0	0	0	0	0	0	0	0	0	0	0	0	0	0	0	0
C.Canty	3	3	6	0	0	0	1	0	0	0	0	0	0	0	0	0	0	0	0	0
J.Tuck	4	1	5	1	7	1	1	0	0	0	0	0	0	0	0	0	0	0	0	0
C.Webster	4	1	5	0	0	1	0	0	0	0	0	0	0	0	0	0	0	0	0	0
A.Ross	4	1	5	0	0	0	0	0	0	0	0	0	0	0	0	0	0	0	0	0
C.Blackburn	1	4	5	0	0	0	0	1	2	0	0	2	0	0	0	0	0	0	0	0
M.Boley	4	0	4	0	0	0	0	0	0	0	0	0	0	0	0	0	0	0	0	0
M.Kiwanuka	3	1	4	0	0	1	0	0	0	0	0	1	0	0	0	0	0	0	0	0
J.Pierre-Paul	3	0	3	0	0	2	2	0	2	0	0	0	0	0	0	0	0	0	0	0
D.Tollefson	1	2	3	1	2	1	1	0	0	0	0	0	0	0	0	0	0	0	0	0
D.Grant	2	0	2	0	0	1	0	0	0	0	0	0	0	0	0	0	0	0	0	0
W.Blackmon	2	0	2	0	0	0	0	0	0	0	0	0	0	0	0	0	0	0	0	0
P.Amukamara	0	2	2	0	0	0	0	0	0	0	0	0	0	0	0	0	0	0	0	0
K.Phillips	1	0	1	0	0	0	1	0	1	0	0	0	0	0	0	0	0	0	0	0
R.Bernard	0	1	1	0	0	0	0	0	0	0	0	0	0	0	0	0	0	0	0	0
T.Sash	0	0	0	0	0	0	0	0	0	0	0	1	1	0	0	0	0	0	0	0
D.Thomas	0	0	0	0	0	0	0	0	0	0	0	1	0	0	0	0	0	0	0	0
Z.DeOssie	0	0	0	0	0	0	0	0	0	0	0	0	1	0	0	0	0	0	0	0
T.Beckum	0	0	0	0	0	0	0	0	0	0	0	0	1	0	0	0	0	0	0	0
C.Snee	0	0	0	0	0	0	0	0	0	0	0	0	0	0	0	0	1	0	0	0
Total	51	19	70	2	9	8	6	1	6	0	0	5	4	0	0	0	1	0	0	0

# First Half Summary

		PE	RIOD	SCORE	ES				Janni	-	OF POSSE	SSION	I				
Packers				' 14 =				Packe	ers		16:33		-				
Giants			1	0 7 =	17			Giant	S		13:27						
								Scori	ng Plays -								
Team	Qtr	Time	Play [	Descrip	tion (Ex	tra Poi	nt) (Dr								Vis	sitor	Home
Giants	1	13:24	T.Beck	um 67 g	yd. pass f	from E.I	Manning	(L.Tyne	es kick) (3-79,	1:36)						0	7
Packers	1						-	1.Crosby	kick) (6-64, 2	2:56)						7	7
Giants Packers	1 2		-	-	. Field Go			(M Cros	by kiek)							7 14	10 10
Giants	2				3 yd. inte . run (L.T	•			Dy KICK)							14	10
Packers	2			-		-			y kick) (11-80	), 5:34)						21	17
		-			1				, , , , , , , , , , , , , , , , , , , ,		ireen Bay	Dack	ore	No	w Yor		
TOTAL FIRST	DOWNS									G	neen bay		12	INC		K GI	12
First Dow	/ns Rushir	ng-Pass	sing-by	Penalty								3 - 8	- 1			5 -	5 - 2
THIRD DOWN		NCY										4-7-57	%			1-5-	-20%
TOTAL NET Y													08				232
NET YARDS R	ensive Pla	iys											39 46				31 52
NET YARDS P													46 62				53 179
	ards Passi	na											69				179
	rown-yard	0	ttemptin	g to pas	ss								-7				1-0
Pass Attempt	s-Comple	tions-H	ad Inte	erceptee	d							24 - 13	- 1			20 - 1	1 - 1
Punts-Numbe		-										3 - 46					43.3
Penalties-Nun												4 -				3	3 - 25
Fumbles-Num		ost											- 0			1 0	1 - 1
Red Zone Effi Average Drive	-											2-2-100 GB					-50% G 30
		Gre	on Ba	ay Pac	kors						Nic	ew Yo	rk Gia	ants			
				-				тр	DUCUING						AV/C		. TD
RUSHING				ATT	YDS	AVG	LG		RUSHING				ATT	YDS	AVG	LC	
A.Rodgers R.Grant				3 7	26 10	8.7 1.4	13 5		A.Bradshav B.Jacobs	N			7 3	27 26	3.9 8.7	8 14	
J.Starks				3	5	1.4	6		D.Jacobs				3	20	0.7	14	+ 1
J.Kuhn				1	5	5.0	5										
Total				14	46	3.3	13		Total				10	53	5.3	14	1 1
PASSING		ATT	СМР	YDS	SK/YD	TD	LG IN	RT	PASSING		ATT	СМР	YDS	SK/YD	TD L	GIN	RT
A.Rodgers		23	13	169	1/7	2	33 1	90.7	E.Manning		20	11	179	1/0	1 <b>6</b>	<b>7</b> 1	81.0
R.Cobb		1	0	0	0/0	0	0 0	39.6									
Total		24	13	169	1/7	2	33 1	87.0	Total		20	11	179	1/0	1 6	57 1	81.0
PASS RECEIV	ING		TAR	REC	YDS	AVG	LG		PASS REC	EIVING	3	TAR	REC	YDS	AVG	LG	
J.Finley G.Jennings			7 8	5 3	63 30	12.6 10.0	23 18		V.Cruz H.Nicks			6 4	5 2	85 15	17.0 7.5	42 11	
B.Saine			4	3	30	10.0	22		T.Beckum			4	2	67	67.0	67	
J.Nelson			1	1	33	33.0	33		R.Barden			3	1	9	9.0	ç	
D.Driver			1	1	13	13.0	13	1	A.Bradshav	w		2	1	7	7.0	7	0
R.Cobb			1	0	0	0.0	C	0	D.Ware			1	1	-4	-4.0	-4	ł 0
J.Kuhn			1	0	0	0.0	C		J.Ballard			3	0	0	0.0	C	
Total			23	13	169	13.0	33	2	Total			20	11	179	16.3	6	7 1
Green Bay	Packer	s			Regul	ar De	fensi	/e Pla	ys		Specia	l Tean	ns		Mi	SC	
C 1M		Т		со от			YDS T		IN PD F		1	ST FF			KL AS		
C.Woodson M.Burnett			4 3	0 0	4 3	0 0	0 0	00	0 0 0 2	0 0 0 0	0		0 C 0 C	0	0 0		0 C 0 C
C.Peprah			3	0	3	0	0	0 0	0 2	0 0			0 C	0	0		0 0
T.Williams			3 2	1	3	0	0	0 0	0 0	0 0			5 0 5 0	0	0		0 0 0 0
Totals:			12	1	13	0	0	<b>0</b> 0		<b>o o</b>	0	0 0		0	0 0		<b>o o</b>
Now York Cir	nto				Dog	ular De	fonciv	Diave			Spor		me		Mi	<u>.</u>	
New York Gia	1115	T	KL AS	ят со			efensive YDS T	FL QH	IN PD F	FFR	-	ial Tea ST FF		BL T	KL AS		FR
J.Williams			5	1	6	0	0	0 0	0 1	0 0	0		0 0	0	0		0 0
C.Canty			3	1	4	0	0	0 0	0 0	0 0	0	0 0	0 0	0	0	0 0	0 0
L.Joseph			3	0	3	0	0	0 0	0 0	0 0	0	0 0	0 C	0	0	0 0	0 0
A.Ross			2	1	3	0	0	0 0	0 0	0 0	0		0 C	0	0		0 0
Totals:			13	3	16	0	0	0 0	01	0 0	0	1 (	0 0	0	0	0 (	0 0

	Gi	•								
Play By Play			Fi	rst (	Qua	rte	r			12/4/201
	ects to Receive, and GB	elects to de	fend th	e Nort	h goa	1.				
	1 yards from GB 35 to N				-		yards	(B.Sa	ine).	
New York Giants	at 15:00, (1st play from	n scrimma	ge 14:5	55)						
1-10-NYG 21	(14:55) E.Manning pass	short right	to A.B	radsha	w to l	NYG	28 for	7 yard	ds (C.Woodson).	
2-3-NYG 28	(14:19) A.Bradshaw lef	t guard to N	YG 33	for 5	yards	(D.Sı	nith).			R1
<u>1-10-NYG 33</u>	(13:44) E.Manning pas	s deep righ	t to T.	Becku	ım foi	r 67 y	ards,	TOU	CHDOWN.	P2
	L.Tynes extra point is C	OOD, Cent	er-Z.D	eOssie	e, Hol	der-S	Weatl	nerford	d.	
	GB	0 NYG 7, 3	plays.	, 79 ya	ırds,	1:36	drive,	1:36	elapsed	
L.Tynes kicks 65	yards from NYG 35 to G	B 0. R.Cob	b to GI	3 18 fo	or 18 y	ards	(T.Sas	sh, J.W	Villiams).	
Green Bay Packe	ers at 13:24, (1st play fr	om scrimm	age 13	:16)						
1-10-GB 18	(13:16) R.Grant right er	to GB 23	for 5 y	ards (	M.Bol	ley, C	.Webs	ster).		
2-5-GB 23	(12:42) R.Grant right er	to GB 21	for -2	yards	(M.Ki	wanu	ka, C.	Canty)	).	
3-7-GB 21	(12:01) (Shotgun) A.Ro	dgers pass s	hort le	ft to J.	Finley	y to G	B 32 1	for 11	yards (J.Williams).	P1
<u>1-10-GB 32</u>	(11:19) PENALTY on G	B-M.Newho	ouse, F	alse Si	art, 5	yard.	s, enfo	rced a	at GB 32 - No Play.	
1-15-GB 27	(10:54) (Shotgun) A.Ro	dgers pass i	ncomp	lete sh	ort le	ft to J	.Kuhn			
2-15-GB 27	(10:45) A.Rodgers pass	short left to	J.Finle	ey to C	GB 31	for 4	yards	(M.Ki	iwanuka).	
	PENALTY on NYG-M.K	'iwanuka, F	ace Ma	ısk (15	Yard	s), 15	yards	, enfoi	rced at GB 31.	X2
<u>1-10-GB 46</u>	(10:20) A.Rodgers pass	incomplete	deep r	ight to	G.Jer	nning	5.			
2-10-GB 46	(10:11) (Shotgun) A.Ro	dgers pass i	ncomp	lete sh	ort rig	ght to	R.Col	ob.		
3-10-GB 46	(10:07) (Shotgun) A.Ro	dgers pass i	ncomp	lete de	ep lef	ìt.				
4-10-GB 46	(9:56) T.Masthay punts	40 yards to	NYG	14, Ce	nter-E	B.Goo	de, do	wned	by GB-R.Francois.	
New York Giants	s at 9:45									
1-10-NYG 14	(9:45) A.Bradshaw left	guard to NY	'G 17 f	for 3 y	ards (	B.Raj	i, H.G	reen).		
2-7-NYG 17	(9:07) A.Bradshaw righ	t tackle to N	YG 16	6 for -1	yard	s (R.F	ranco	is, C.N	Matthews).	
3-8-NYG 16	(8:23) (Shotgun) E.Man	ning pass ir	compl	ete sho	ort rig	ht to 1	R.Barc	len.		
4-8-NYG 16	Z.DeOssie).	ints 49 yard	s to GI	3 35, 0	Center	-Z.De	Ossie	. R.Co	bbb to GB 36 for 1 yard (C.Black)	ourn,
Green Bay Packe		( CD 20	c 2	1 //						
1-10-GB 36	(8:02) J.Starks left tackl		•			•		1. (6		D2
2-7-GB 39	(7:28) A.Rodgers pass (						•			P3
	(7:01) (No Huddle) J.St (6:24) A.Rodgers pass s					•				P4
	(5:49) (Shotgun) A.Rod								•	F4
2-8-NYG 12	(5:16) (Shotgun) A.Ro	-	-						• • •	P5
2-0-101012	M.Crosby extra point is			-		-		-	, TOUCHDOWN.	15
	• •	7 NYG 7, (							elansed	
M Crosby kicks 6	7 yards from GB 35 to N								-	
•	s at 5:06, (1st play from				<u> </u>	101 0	Julu			
	(4:58) E.Manning pass	-			IYG 3	84 for	5 varo	ls (CA	Woodson)	
2-5-NYG 34							•		.Williams) [C.Matthews].	P3
<u>1-10-GB 24</u>	(3:30) A.Bradshaw righ						•			
2-2-GB 16	(2:53) (Shotgun) E.Man			•						
3-6-GB 20	(2:12) (Shotgun) E.Man	• •						•		
		• •	-						vas Upheld. (Timeout #1.)	
4-6-GB 20	(2:05) L.Tynes 38 yard	field goal	is GOO	DD, C	enter-	Z.De	Ossie,	, Hold	ler-S.Weatherford.	
		NYG 10, (								
•	yards from NYG 35 to G				or 36 y	ards	(D.Th	omas,	T.Beckum).	
	ers at 2:00, (1st play fro		0	·						
•	(1:53) R.Cobb pass inco				0		hillips	s). Har	ndoff to R.Grant, who gave ball to	R. Cobb.
1-10-GB 40	-	the to $\mathbf{GR} 4'$		-						
1-10-GB 40 2-10-GB 40	(1:46) R.Grant right tac		1 -	ete sho				nnings	s [J.Pierre-Paul].	
1-10-GB 40 2-10-GB 40 3-8-GB 42	(1:08) (Shotgun) A.Rod	gers pass in	-							
1-10-GB 40 2-10-GB 40 3-8-GB 42 4-8-GB 42	(1:08) (Shotgun) A.Rod (1:01) T.Masthay punts	gers pass in	-	14, Ce	nter-E	8.Goo	de, fai	r catcł	h by A.Ross.	
1-10-GB 40 2-10-GB 40 3-8-GB 42 4-8-GB 42 New York Giants	(1:08) (Shotgun) A.Rod (1:01) T.Masthay punts at 0:53	gers pass in 44 yards to	NYG							
1-10-GB 40 2-10-GB 40 3-8-GB 42 4-8-GB 42 New York Giants 1-10-NYG 14	(1:08) (Shotgun) A.Rod (1:01) T.Masthay punts <b>s at 0:53</b> (:53) B.Jacobs left tackl	gers pass in 44 yards to e to NYG 2	NYG : 5 for 1	1 yard	s (C.P	eprah	, R.Fr			R4
1-10-GB 40 2-10-GB 40 3-8-GB 42 4-8-GB 42 New York Giants 1-10-NYG 14 <u>1-10-NYG 25</u>	(1:08) (Shotgun) A.Rod (1:01) T.Masthay punts <b>at 0:53</b> (:53) B.Jacobs left tackl (:18) B.Jacobs right gua	gers pass in 44 yards to e to NYG 2 rd to NYG	NYG 5 for 1 39 for 1	1 yard 14 yar	s (C.P ds (M	eprah	, R.Fr ett).	ancois	s).	R4 R5
1-10-GB 40 2-10-GB 40 3-8-GB 42 4-8-GB 42 New York Giants 1-10-NYG 14 <u>1-10-NYG 25</u>	(1:08) (Shotgun) A.Rod (1:01) T.Masthay punts <b>s at 0:53</b> (:53) B.Jacobs left tackl (:18) B.Jacobs right gua	gers pass in 44 yards to e to NYG 2 rd to NYG <b>Time</b>	NYG 5 for 1 39 for 1 Fir	1 yard 14 yar <b>st Do</b>	s (C.P ds (M <b>wns</b>	eprah Burn	, R.Fr ett). Et	ancois f <b>ficien</b>	s).	
1-10-GB 40 2-10-GB 40 3-8-GB 42 4-8-GB 42 New York Giants 1-10-NYG 14	(1:08) (Shotgun) A.Rod (1:01) T.Masthay punts <b>s at 0:53</b> (:53) B.Jacobs left tackl (:18) B.Jacobs right gua <b>TER</b> Score	gers pass in 44 yards to e to NYG 2 rd to NYG	NYG 5 for 1 39 for 1	1 yard 14 yar	s (C.P ds (M	eprah	, R.Fr ett). Et	ancois f <b>ficien</b> wn 4	s).	

	Second Quarter 12	0/1/0
Play By Play		2/4/20
	(15:00) E.Manning pass short left intended for A.Bradshaw INTERCEPTED by C.Matthews at NYG 38.	
Green Bay Packe	C.Matthews for 38 yards, TOUCHDOWN. rs at 14:50	
	M.Crosby extra point is GOOD, Center-B.Goode, Holder-T.Masthay.	_
	GB 14 NYG 10, 0 plays, 38 yards, 0:00 drive, 0:10 elapsed	
-	3 yards from GB 35 to NYG -8. D.Thomas, Touchback.	
New York Giants		
	(14:50) E.Manning pass incomplete deep right to V.Cruz.	
	PENALTY on GB-C. Woodson, Illegal Contact, 5 yards, enforced at NYG 20 - No Play.	X
	(14:42) A.Bradshaw right tackle to NYG 32 for 7 yards (C.Woodson, H.Green).	
	(14:10) A.Bradshaw left end to NYG 36 for 4 yards (C.Peprah, T.Williams).	R
<u>1-10-IN 1 G 50</u>	(13:33) E.Manning pass incomplete short right to V.Cruz [C.Woodson].	X
<u>1-10-GB 49</u>	PENALTY on GB-C.Woodson, Roughing the Passer, 15 yards, enforced at NYG 36 - No Play. (13:21) E.Manning pass incomplete short left to V.Cruz (M.Burnett, T.Williams).	Λ
	(13:14) E.Manning pass short left to H.Nicks pushed ob at GB 45 for 4 yards (T.Williams).	
	(12:48) (Shotgun) E.Manning pass incomplete deep right to H.Nicks.	
	(12:39) S.Weatherford punts 35 yards to GB 10, Center-Z.DeOssie, fair catch by R.Cobb.	
Green Bay Packe		
1-10-GB 10	(12:31) (Shotgun) J.Starks left guard to GB 16 for 6 yards (J.Williams).	
	(12:11) (No Huddle, Shotgun) A.Rodgers pass incomplete short right to J.Finley (J.Williams).	
3-4-GB 16	(12:07) (No Huddle, Shotgun) A.Rodgers pass short left to J.Finley to GB 29 for 13 yards (D.Grant, P.Amukamara)	Р
	[K.Phillips].	
<u>1-10-GB 29</u>	(11:43) (No Huddle) A.Rodgers pass short right to G.Jennings to GB 32 for 3 yards (A.Ross).	
	(11:14) (No Huddle, Shotgun) A.Rodgers pass incomplete short right to J.Finley.	
	(11:06) PENALTY on GB-R.Pickett, False Start, 5 yards, enforced at GB 32 - No Play.	
3-12-GB 27	(11:06) (Shotgun) A.Rodgers sacked at GB 20 for -7 yards (J.Tuck).	
	(10:39) T.Masthay punts 55 yards to NYG 25, Center-B.Goode, fair catch by J.Jernigan.	
New York Giants		
	(10:31) E.Manning pass incomplete deep right to H.Nicks.	
	(10:25) PENALTY on NYG-H.Hynoski, False Start, 5 yards, enforced at NYG 25 - No Play.	
	(10:25) (Shotgun) E.Manning pass short left to R.Barden to NYG 29 for 9 yards (S.Shields).	Р
	<ul><li>(9:51) E.Manning pass deep right to V.Cruz pushed ob at NYG 47 for 18 yards (C.Peprah).</li><li>(9:15) (Shotgun) E.Manning pass incomplete deep middle to J.Ballard.</li></ul>	Р
	(9:04) A.Bradshaw right tackle to NYG 48 for 1 yard (R.Pickett, D.Smith).	
	(8:27) (Shotgun) E.Manning pass incomplete short left to R.Barden.	
	(8:20) S.Weatherford punts 46 yards to GB 6, Center-Z.DeOssie, fair catch by R.Cobb.	
Green Bay Packe		
•	(8:11) R.Grant left tackle to GB 10 for 4 yards (C.Blackburn, D.Tollefson).	
	(7:32) A.Rodgers pass short right intended for G.Jennings INTERCEPTED by C.Blackburn at GB 21. C.Blackburn	
	to GB 12 for 9 yards (J.Finley).	
New York Giants	at 7:20	
	(7:20) E.Manning pass short right to H.Nicks pushed ob at GB 1 for 11 yards (M.Burnett).	P
	(6:50) B.Jacobs right guard for 1 yard, TOUCHDOWN.	R
	L.Tynes extra point is GOOD, Center-Z.DeOssie, Holder-S.Weatherford.	
I. T	GB 14 NYG 17, 2 plays, 12 yards, 0:36 drive, 8:16 elapsed	
	yards from NYG 35 to GB -4. R.Cobb, Touchback.	
Green Bay Packe 1-10-GB 20	(6:44) A.Rodgers pass short left to G.Jennings to GB 29 for 9 yards (A.Rolle).	
	(6:15) J.Kuhn up the middle to GB 34 for 5 yards (J.Tuck).	R
	(5:40) A.Rodgers pass deep right to J.Finley to NYG 43 for 23 yards (K.Phillips, C.Blackburn). NYG-K.Phillips wa	
1 10 00 04	injured during the play.	
<u>1-10-NYG 43</u>	(5:12) R.Grant up the middle to NYG 40 for 3 yards (L.Joseph).	
2-7-NYG 40	(4:26) R.Grant left end to NYG 43 for -3 yards (J.Pierre-Paul).	
	(3:47) (Shotgun) A.Rodgers scrambles up the middle to NYG 32 for 11 yards (J.Williams).	R
	(3:10) R.Grant right end to NYG 31 for 1 yard (L.Joseph, C.Blackburn).	
	(2:26) (Shotgun) A.Rodgers scrambles right end ran ob at NYG 18 for 13 yards (J.Williams).	R
Two-Minute Warr		
	(2:00) A.Rodgers pass incomplete short left to G.Jennings (J.Pierre-Paul).	
	(1:56) (Shotgun) A.Rodgers pass short left to B.Saine to NYG 13 for 5 yards (C.Canty, A.Ross).	
	(1:17) (Shotgun) A.Rodgers pass short right to D.Driver for 13 yards, TOUCHDOWN.	Р
	M.Crosby extra point is GOOD, Center-B.Goode, Holder-T.Masthay.	

1-10-NYG 33 (1:03) (Shotgun) E.Manning pass incomplete short middle to J.Ballard (R.Francois).

2-10-NYG 33 (:59) (Shotgun) E.Manning pass short middle to V.Cruz to NYG 46 for 13 yards (S.Shields).

<u>1-10-NYG 46</u>	(:40) (No Huddle, Sho	tgun) E.Man	ning pass	s short mic	dle to	o V.Cruz t	o GB 47 for 7 yards (C.Woodson).					
	Timeout #2 by NYG a	t 00:32.										
2-3-GB 47	(:32) (Shotgun) PENALTY on NYG-M.Petrus, False Start, 5 yards, enforced at GB 47 - No Play.											
2-8-NYG 48	(:32) (Shotgun) E.Manning sacked at NYG 41 for -7 yards (C.Matthews). FUMBLES (C.Matthews), RECOVERED by GB-B.Raji at GB 49. B.Raji to 50 for 1 yard (C.Snee). Officially, a sack for 0 yards. The Replay Assistant challenged the fumble ruling, and the play was Upheld.											
Green Bay Pack	ers at 0:26											
1-10-50	(:26) (Shotgun) A.Rod	gers pass she	ort right t	o B.Saine	to N	YG 28 for	22 yards (C.Webster, J.Williams).	P12				
	Timeout #1 by GB at (	0:17.										
<u>1-10-NYG 28</u>	(:17) (Shotgun) A.Rodgers pass incomplete short left to B.Saine (J.Pierre-Paul).											
2-10-NYG 28	(:12) (Shotgun) A.Rod	gers pass she	ort right t	o B.Saine	push	ed ob at N	YG 25 for 3 yards (J.Williams).					
3-7-NYG 25	(:03) M.Crosby 43 yar	d field goal i	s No Goo	od, Wide F	Right,	Center-B.	Goode, Holder-T.Masthay.					
END OF QUAR	TER	Time	First	t Downs		Effici	encies					
	Score	Poss	R I	P X	Т	3 Down	4 Down					
Green Bay Pack	ers 21	8:51	3	4 0	7	3/4	0/0					
New York Gian	ts 17	6:09	2	3 2	7	1/3	0/0					

	Green Bay Packers vs New York Giants at MetLife Stadium	
Play By Play	Third Quarter	12/4/2011
	vive, and NYG elects to defend the North goal.	
	yards from NYG 35 to GB -8. R.Cobb, Touchback.	
Green Bay Pack	•	
1-10-GB 20	(15:00) (Shotgun) B.Saine up the middle to GB 22 for 2 yards (L.Joseph).	
2-8-GB 22	(14:25) (Shotgun) A.Rodgers pass incomplete deep left to G.Jennings.	
	PENALTY on NYG-P.Amukamara, Defensive Pass Interference, 20 yards, enforced at GB 22 - No Play.	X13
1-10-GB 42	(14:15) A.Rodgers pass short right to G.Jennings to NYG 47 for 11 yards (A.Ross).	P14
1-10-NYG 47	(13:42) R.Grant left guard to NYG 44 for 3 yards (L.Joseph, M.Kiwanuka).	
2-7-NYG 44	(13:07) R.Grant right tackle to NYG 40 for 4 yards (J.Tuck, C.Canty).	
	Timeout #1 by GB at 12:25.	
3-3-NYG 40	(12:25) (Shotgun) A.Rodgers pass short right to D.Driver ran ob at NYG 33 for 7 yards. New York Giants challenged the pass completion ruling, and the play was Upheld. (Timeout #1.)	P15
	(12:17) B.Saine up the middle to NYG 28 for 5 yards (A.Rolle, C.Canty).	
2-5-NYG 28	(11:42) A.Rodgers pass short right to A.Quarless pushed ob at NYG 21 for 7 yards (A.Rolle).	P16
	(11:17) R.Grant left tackle to NYG 18 for 3 yards (L.Joseph, D.Tollefson).	
2-7-NYG 18	(10:39) R.Grant right end to NYG 20 for -2 yards (J.Pierre-Paul).	
3-9-NYG 20	(10:01) (Shotgun) A.Rodgers pass deep left to G.Jennings for 20 yards, TOUCHDOWN. The Replay Assistant challenged the pass completion ruling, and the play was Upheld.	P17
	M.Crosby extra point is GOOD, Center-B.Goode, Holder-T.Masthay.	
	GB 28 NYG 17, 10 plays, 80 yards, 1 penalty, 5:10 drive, 5:10 elapsed	
M.Crosby kicks 6	6 yards from GB 35 to NYG -1. D. Thomas to NYG 29 for 30 yards (J. Nelson).	
New York Giant	s at 9:50, (1st play from scrimmage 9:43)	
1-10-NYG 29	(9:43) E.Manning pass deep middle to H.Nicks to GB 20 for 51 yards (T.Williams).	P13
	Timeout #2 by NYG at 08:59.	
<u>1-10-GB 20</u>	(8:59) E.Manning pass short middle to H.Nicks pushed ob at GB 13 for 7 yards (R.Francois, C.Woodson).	
2-3-GB 13	(8:34) A.Bradshaw right guard to GB 8 for 5 yards (C.Matthews).	
	PENALTY on NYG, Illegal Formation, 5 yards, enforced at GB 13 - No Play.	
2-8-GB 18	(8:05) E.Manning pass short middle to H.Nicks to GB 9 for 9 yards (M.Burnett).	P14
<u>1-9-GB 9</u>	(7:23) A.Bradshaw left end to GB 4 for 5 yards (R.Francois).	
2-4-GB 4	(6:39) E.Manning pass short right to H.Nicks for 4 yards, TOUCHDOWN.	P15
[	L. Tynes extra point is GOOD, Center-Z.DeOssie, Holder-S.Weatherford.	
	GB 28 NYG 24, 5 plays, 71 yards, 3:20 drive, 8:30 elapsed	
	yards from NYG 35 to GB -7. R.Cobb, Touchback.	
Green Bay Pack		
1-10-GB 20	(6:30) J.Kuhn right end to GB 22 for 2 yards (J.Tuck).	
1 0 CD 22	Timeout #2 by GB at 05:45.	
2-8-GB 22	(5:45) (Shotgun) R.Grant right tackle to GB 25 for 3 yards (M.Boley, J.Williams).	<b>D</b> 10
3-5-GB 25	(5:05) (Shotgun) A.Rodgers scrambles left end pushed ob at GB 31 for 6 yards (J.Pierre-Paul, P.Amukamara).	R18
<u>1-10-GB 31</u> 2 10 GB 31	<ul><li>(4:44) A.Rodgers pass incomplete short left to B.Saine.</li><li>(4:32) A.Rodgers pass short right to R.Grant to GB 48 for 17 yards (A.Rolle, C.Blackburn).</li></ul>	P19
2-10-GB 31 1-10-GB 48	(4:32) A.Rodgers pass short right to R.Grant to GB 48 for 17 yards (A.Rolle, C.Blackburn). (3:56) (Shotgun) B.Saine right guard to NYG 48 for 4 yards (L.Joseph).	F19
	(3:23) B.Saine right tackle to 50 for -2 yards (L.Joseph).	
2-6-NYG 48 3-8-50	(3:23) B.Saine right tackle to 50 for -2 yards (L.Joseph). (2:40) (Shotgun) A.Rodgers pass incomplete short left to J.Finley [C.Canty].	
4-8-50	(2:30) T.Masthay punts 49 yards to NYG 1, Center-B.Goode, downed by GB-J.Bush.	
New York Giant		
1-10-NYG 1	(2:22) E.Manning pass incomplete short left to B.Jacobs [C.Matthews].	
2-10-NYG 1	(2:12) Edulating pass meanpied short for to Educors [C.Waldews]. (2:18) B.Jacobs up the middle to NYG 5 for 4 yards (E.Walden, C.Peprah).	
3-6-NYG 5	(1:39) (Shotgun) E.Manning pass short left to V.Cruz to NYG 17 for 12 yards (S.Shields).	P16
	(:54) B.Jacobs up the middle to NYG 29 for 12 yards (D.Smith, C.Peprah).	R17
	(:16) B.Jacobs left guard to NYG 35 for 6 yards (D.Smith).	
END OF QUAR		
	Score Poss R P X T 3 Down 4 Down	
Green Bay Pack		
New York Giant	s 24 5:42 1 4 0 5 1/1 0/0	

	Green Bay Packers vs New York Giants at MetLife Stadium	
Play By Play	Fourth Quarter	2/4/20
New York Giants	continued.	
2-4-NYG 35	(15:00) B.Jacobs left guard to NYG 38 for 3 yards (D.Smith, E.Walden).	
3-1-NYG 38	(14:25) B.Jacobs left tackle to NYG 46 for 8 yards (C.Peprah).	R18
	(13:41) E.Manning pass incomplete deep left to H.Nicks.	
	(13:33) (Shotgun) D.Ware right tackle to NYG 49 for 3 yards (C.Woodson, D.Smith).	
3-7-NYG 49	(12:56) (Shotgun) E.Manning pass deep left to J.Ballard ran ob at GB 34 for 17 yards.	P19
<u>1-10-GB 34</u>	(12:27) A.Bradshaw left tackle to GB 33 for 1 yard (R.Pickett).	
2-9-GB 33	(11:50) E.Manning pass short right to A.Bradshaw to GB 31 for 2 yards (C.Peprah).	
3-7-GB 31	(11:05) (Shotgun) E.Manning pass incomplete deep right to H.Nicks (C.Peprah, T.Williams).	
4-7-GB 31	(10:58) L.Tynes 50 yard field goal is GOOD, Center-Z.DeOssie, Holder-S.Weatherford.	
	GB 28 NYG 27, 14 plays, 68 yards, 6:29 drive, 4:07 elapsed yards from NYG 35 to GB 1. R.Cobb to GB 23 for 22 yards (C.Blackburn, T.Sash).	
•	ers at 10:53, (1st play from scrimmage 10:47)	
1-10-GB 23	(10:47) A.Rodgers pass incomplete short middle to J.Finley.	
2-10-GB 23	(10:42) (Shotgun) A.Rodgers pass short right to J.Nelson ran ob at GB 36 for 13 yards.	P20
1-10-GB 36	(10:11) (Shotgun) A.Rodgers pass incomplete deep middle to J.Finley (C.Blackburn) [J.Pierre-Paul].	
2-10-GB 36	(10:02) (Shotgun) A.Rodgers pass incomplete short middle to G.Jennings.	
3-10-GB 36	(9:58) (Shotgun) A.Rodgers sacked at GB 25 for -11 yards (sack split by D.Tollefson and J.Pierre-Paul).	
	PENALTY on NYG-J.Williams, Illegal Contact, 5 yards, enforced at GB 36 - No Play.	X2.
<u>1-10-GB 41</u>	(9:39) A.Rodgers pass short right to G.Jennings to NYG 44 for 15 yards (A.Ross). NYG-J.Pierre-Paul was injured	P22
	during the play.	
	(9:04) (Shotgun) A.Rodgers sacked at NYG 46 for -2 yards (D.Tollefson).	
	(8:35) (Shotgun) A.Rodgers pass incomplete short middle to G.Jennings.	
	(8:28) (Shotgun) A.Rodgers pass incomplete short left.	
	(8:21) T.Masthay punts 33 yards to NYG 13, Center-B.Goode, fair catch by A.Ross.	
New York Giant	s at 8:13	
	(8:13) E.Manning pass incomplete deep right to H.Nicks (S.Shields).	
	(8:07) A.Bradshaw left tackle to NYG 15 for 2 yards (R.Pickett, E.Walden).	
3-8-NYG 15	(7:28) (Shotgun) E.Manning pass incomplete short right to D.Ware.	
4-8-NYG 15	(7:20) S.Weatherford punts 47 yards to GB 38, Center-Z.DeOssie. R.Cobb to GB 43 for 5 yards (M.Kiwanuka).	
Green Bay Packe		
1-10-GB 43	(7:08) A.Rodgers pass short right to D.Driver to 50 for 7 yards (C.Webster).	
2-3-50	(6:30) R.Grant right end to NYG 42 for 8 yards (L.Joseph).	R2
	(5:51) (Shotgun) B.Saine right guard to NYG 38 for 4 yards (M.Boley, R.Bernard).	
2-6-NYG 38	(5:10) A.Rodgers pass short left to T.Crabtree to NYG 31 for 7 yards (M.Boley).	P24
	(4:33) A.Rodgers pass incomplete deep middle to T.Crabtree.	Da
	(4:22) (Shotgun) A.Rodgers pass deep left to J.Nelson pushed ob at NYG 10 for 21 yards (W.Blackmon).	P2:
	(4:13) B.Saine right end to NYG 7 for 3 yards (M.Kiwanuka, A.Rolle). NYG-C.Canty was injured during the play	
2-7-NYG 7	(3:46) (Shotgun) A.Rodgers pass short right to D.Driver for 7 yards, TOUCHDOWN. The Replay Assistant challenged the pass completion ruling, and the play was Upheld. M.Crosby extra point is GOOD, Center-B.Goode, Holder-T.Masthay.	P20
	GB 35 NYG 27, 8 plays, 57 yards, 3:34 drive, 11:26 elapsed	
2	9 yards from GB 35 to NYG 16. H.Hynoski to NYG 31 for 15 yards (T.Crabtree). GB-A.Quarless was injured duri	ng
he play. New York Giant	s at 3:34, (1st play from scrimmage 3:29)	
	(3:29) (Shotgun) E.Manning pass short right to J.Ballard pushed ob at NYG 46 for 15 yards (J.Bush).	P20
	(3:22) (Shotgun) E.Manning pass short light to J.Ballard to GB 39 for 15 yards (M.Burnett, C.Peprah).	P2
1-10-GB 39	(2:41) (Shotgun) E.Manning pass short left to 3.Danae to GD 39 for 19 yards (M.Burlett, C.I. epital).	12
2-10-GB 39	(2:31) (Shotgun) E.Manning pass short middle to V.Cruz to GB 17 for 22 yards (C.Peprah).	P22
1-10-GB 17	(2:03) (Shotgun) A.Bradshaw left tackle to GB 14 for 3 yards (D.Smith, T.Williams).	1 22
Two-Minute War		
2-7-GB 14	(1:56) (Shotgun) E.Manning pass short left to D.Ware to GB 2 for 12 yards (D.Smith, M.Burnett).	P23
<u>1-2-GB 2</u>	(1:16) (Shotgun) E.Manning pass short let to D. wat to OD 2 to 12 yards (D.Shinai, M.Dained). (1:16) (Shotgun) E.Manning pass incomplete short right to V.Cruz.	12.
2-2-GB 2	(1:07) E.Manning pass incomplete short right to A.Bradshaw [E.Walden].	
3-2-GB 2	(1:02) E.Manning pass short right to H.Nicks for 2 yards, TOUCHDOWN.	P24
52002	TWO-POINT CONVERSION ATTEMPT. D.Ware rushes left guard. ATTEMPT SUCCEEDS.	1 24
	GB 35 NYG 35, 9 plays, 69 yards, 2:36 drive, 14:02 elapsed	
L.Tynes kicks 66	varus Irolli N I O 55 to OD -1, K.Cobb, Touchback.	
-	yards from NYG 35 to GB -1. R.Cobb, Touchback. ers at 0:58	
Green Bay Packo	ers at 0:58	р <i>?</i>
Green Bay Packo 1-10-GB 20	ers at 0:58 (:58) (Shotgun) A.Rodgers pass short right to J.Finley pushed ob at GB 44 for 24 yards (A.Rolle).	
Green Bay Packo 1-10-GB 20 <u>1-10-GB 44</u>	res at 0:58 (:58) (Shotgun) A.Rodgers pass short right to J.Finley pushed ob at GB 44 for 24 yards (A.Rolle). (:51) (Shotgun) A.Rodgers pass deep left to J.Nelson ran ob at NYG 29 for 27 yards.	
Green Bay Packer 1-10-GB 20 <u>1-10-GB 44</u> <u>1-10-NYG 29</u>	res at 0:58 (:58) (Shotgun) A.Rodgers pass short right to J.Finley pushed ob at GB 44 for 24 yards (A.Rolle). (:51) (Shotgun) A.Rodgers pass deep left to J.Nelson ran ob at NYG 29 for 27 yards. (:44) (Shotgun) A.Rodgers pass short right to B.Saine to NYG 30 for -1 yards (C.Webster).	P27 P28 P20
Green Bay Packer 1-10-GB 20 <u>1-10-GB 44</u> <u>1-10-NYG 29</u>	<ul> <li>is at 0:58</li> <li>(:58) (Shotgun) A.Rodgers pass short right to J.Finley pushed ob at GB 44 for 24 yards (A.Rolle).</li> <li>(:51) (Shotgun) A.Rodgers pass deep left to J.Nelson ran ob at NYG 29 for 27 yards.</li> <li>(:44) (Shotgun) A.Rodgers pass short right to B.Saine to NYG 30 for -1 yards (C.Webster).</li> <li>(:21) (Shotgun) A.Rodgers pass short left to G.Jennings to NYG 12 for 18 yards (W.Blackmon, C.Blackburn).</li> </ul>	P28
Green Bay Packa 1-10-GB 20 <u>1-10-GB 44</u> <u>1-10-NYG 29</u> 2-11-NYG 30	res at 0:58 (:58) (Shotgun) A.Rodgers pass short right to J.Finley pushed ob at GB 44 for 24 yards (A.Rolle). (:51) (Shotgun) A.Rodgers pass deep left to J.Nelson ran ob at NYG 29 for 27 yards. (:44) (Shotgun) A.Rodgers pass short right to B.Saine to NYG 30 for -1 yards (C.Webster).	

END OF QUARTER	Time	F	irst D	owns		Efficiencies			
	Score	Poss	R	Р	Х	Т	3 Down	4 Down	
Green Bay Packers	38	7:12	1	8	1	10	0/1	0/0	
New York Giants	35	7:48	1	6	0	7	3/5	0/0	

# **Miscellaneous Statistics Report**

Green Bay Packers vs New York Giants

#### 12/4/2011 at MetLife Stadium

Ten Longest Plays for Green Bay Packers										
Yards Qtr		Play Start	Play Description							
33	1	2-7-GB 39	(7:28) A.Rodgers pass deep right to J.Nelson to NYG 28 for 33 yards (C.Webster).							
27	4	1-10-GB 44	(:51) (Shotgun) A.Rodgers pass deep left to J.Nelson ran ob at NYG 29 for 27 yards.							
24	4	1-10-GB 20	(:58) (Shotgun) A.Rodgers pass short right to J.Finley pushed ob at GB 44 for 24 yards (A.Rolle).							
23	2	1-10-GB 34	(5:40) A.Rodgers pass deep right to J.Finley to NYG 43 for 23 yards (K.Phillips, C.Blackburn). NYG-K.Phillips was injured during the play.							
22	2	1-10-50	(:26) (Shotgun) A.Rodgers pass short right to B.Saine to NYG 28 for 22 yards (C.Webster, J.Williams).							
21	4	2-10-NYG 31	(4:22) (Shotgun) A.Rodgers pass deep left to J.Nelson pushed ob at NYG 10 for 21 yards (W.Blackmon).							
20	3	3-9-NYG 20	(10:01) (Shotgun) A.Rodgers pass deep left to G.Jennings for 20 yards, TOUCHDOWN. The Replay Assistant challenged the pass completion ruling, and the play was Upheld.							
19	1	2-15-GB 27	(10:45) A.Rodgers pass short left to J.Finley to GB 31 for 4 yards (M.Kiwanuka). PENALTY on NYG-M.Kiwanuka, Face Mask (15 Yards), 15 yards, enforced at GB 31.							
18	1	2-14-NYG 32	(6:24) A.Rodgers pass short left to G.Jennings pushed ob at NYG 14 for 18 yards (A.Ross).							
18	4	2-11-NYG 30	(:21) (Shotgun) A.Rodgers pass short left to G.Jennings to NYG 12 for 18 yards (W.Blackmon, C.Blackburn).							
Ten Longest Plays for New York Giants										
Yards Qtr		Play Start	Play Description							
67	1	1-10-NYG 33	(13:44) E.Manning pass deep right to T.Beckum for 67 yards, TOUCHDOWN.							

- 51 3 1-10-NYG 29 (9:43) E.Manning pass deep middle to H.Nicks to GB 20 for 51 yards (T.Williams).
- 42 1 2-5-NYG 34 (4:18) E.Manning pass deep middle to V.Cruz to GB 24 for 42 yards (T.Williams) [C.Matthews].
- 4 2-10-GB 39 (2:32) (Shotgun) E.Manning pass short middle to V.Cruz to GB 17 for 22 yards (C.Peprah).
- 18 2 3-6-NYG 29 (9:51) E.Manning pass deep right to V.Cruz pushed ob at NYG 47 for 18 yards (C.Peprah).
- 17 4 3-7-NYG 49 (12:56) (Shotgun) E.Manning pass deep left to J.Ballard ran ob at GB 34 for 17 yards.
- 15 4 1-10-NYG 31 (3:29) (Shotgun) E.Manning pass short right to J.Ballard pushed ob at NYG 46 for 15 yards (J.Bush).
- 15 4 1-10-NYG 46 (3:21) (Shotgun) E.Manning pass short left to J.Ballard to GB 39 for 15 yards (M.Burnett, C.Peprah).
- 14 1 1-10-NYG 25 (:18) B.Jacobs right guard to NYG 39 for 14 yards (M.Burnett).
- 13 2 2-10-NYG 33 (:59) (Shotgun) E.Manning pass short middle to V.Cruz to NYG 46 for 13 yards (S.Shields).

Touchdown S		Offense Defense Special Teams													
VISITOR:	Green Bay Packers					4		1		0					
HOME:	New York Giants					4		0		0					
Player Scorin															
Club Player		TD Rush TD		Rec TD	KO Punt TD TD		Int TD	t Fum Misc D TD TD		FG	XP 2Pt Rush		2Pt Sfty Points Rec		
GB D.Driver	GB D.Driver		0	2	0	0	0	0	0	0	0	0	0	0	12
GB M.Crosby		0	0	0	0	0	0	0	0	1	5	0	0	0	8
GB G.Jennings		0	0	1	0	0	0	0	0	0	0	0	0	0	6
GB J.Finley		0	0	1	0	0	0	0	0	0	0	0	0	0	6
GB C.Matthews		0	0	0	0	0	1	0	0	0	0	0	0	0	6
NYG H.Nicks		0	0	2	0	0	0	0	0	0	0	0	0	0	12
NYG L.Tynes		0	0	0	0	0	0	0	0	2	3	0	0	0	9
NYG B.Jacobs		0	1	0	0	0	0	0	0	0	0	0	0	0	6
NYG T.Beckum		0	0	1	0	0	0	0	0	0	0	0	0	0	6
NYG D.Ware		0	0	0	0	0	0	0	0	0	0	1	0	0	2
Possession Detail		First Half				Second Half				Game					
	Visitor	or Home		Visitor		tor	Home			Visitor		Home			
Largest Lead		4	7			11 0				11		7			
Drives Leading		3	2		4		4	0			7		2		
Time of Possession Leading		3:17	2:46		15:32		:32	0:00			18:49		2:46		
Largest Deficit		-7	-4				0	0 -11			-7		-11		
Drives Trailing		4	4				0 4				4		8		
Time of Possession Trailing		13:16	5:59		0:		:00 13:30				13:16		19:29		
Times Score Tied Up				1				1						2	
Lead Changes				5				1						6	



# 2011 BIOGRAPHIES

#### 55 Desmond Bishop, LB, 5th Year, California

2011 Season: Entrenched starter at the 'Mack' ILB position, opened the first 11 games before suffering a calf injury at Detroit in Week 12 and sitting out Week 13 at the N.Y. Giants...Ranks as the team's leading tackler with 119 stops (94 solo) and has also set a new career high with five sacks...Tied for the team lead in tackles in eight of the first 11 games. ▶vs. New Orleans Saints (9/8): Placed second on the defense with 11 tackles (all solo) and was also credited with a QB hit...Stopped RB Mark Ingram for no gain on a third-and-1 late in the third quarter...Came in unblocked behind DE Jarius Wynn, meeting Ingram at the line of scrimmage...New Orleans turned the ball over on downs on the ensuing play.

► at Carolina Panthers (9/18): Led the defense with 12 tackles (nine solo) and was credited with his fifth career sack when he touched QB Cam Newton down for a 13-yard loss in the second quarter...Ran a cross blitz with fellow LB A.J. Hawk and came free outside the right tackle...LB Clay Matthews had the initial pressure on Newton, who spun away but went down before being hit by Bishop...Also contributed to a red-zone defense that allowed just two TDs in six trips during the game...Stopped RB Jonathan Stewart after a 3-yard catch to the Green Bay 2-yard line on third down early in the first quarter to force a FG...Game marked the eighth double-digit tackle outing of his career.

► at Chicago Bears (9/25): Led the team in tackles with seven (five solo, one for loss), and helped key a run defense that allowed just 13 net yards on the afternoon...Shot between C and RG to help Matthews drop RB Matt Forté for a loss of a yard early in the first quarter...Solo tackle for loss was credited when he hit Forté in the backfield in a goal-line situation later in the second quarter...On the play, again filled a large hole between C and RG, wrapping up Forté at the Green Bay 4-yard line.

▶vs. Denver Broncos (10/2): Led the way with a season-high 13 tackles (11 solo), a sack and a key forced fumble in the Packers' 49-23 defeat of Denver...Forced fumble came in the third quarter deep inside Green Bay territory when he missed a jam at the line on Daniel Fells and was trailing the TE down the seam...Gave up a completion but caught up in time to make the tackle and strip the ball from behind; fumble was recovered by S Morgan Burnett...The offense drove 86 yards in five plays for a TD, extending the lead to 42-17...Second sack of the season came on Denver's next possession when he ran a cross blitz with Hawk and dropped QB Kyle Orton for an 8-yard loss after he'd stepped up in the pocket to avoid Matthews...Also made a successful denial of Denver's two-point conversion attempt late in the fourth quarter...Shot through the line of scrimmage and dropped RB Knowshon Moreno in the backfield to thwart the attempt and keep the score at 49-23.

► at Atlanta Falcons (10/9): Paced the defense in tackles for the fourth consecutive week with nine stops (seven solo, two for loss) and his career-high tying third sack of the season...First tackle for loss came on the Falcons' opening drive when he shot through RG and RT and dropped RB Michael Turner in the backfield for a 2-yard loss...Also stopped Turner twice for no gains at the line of scrimmage...Sack came on a first-and-10 in the fourth quarter with Atlanta driving at the Green Bay 29-yard line... On the play, delayed his rush and then surged past LT Sam Baker, who had collapsed in to help block NT B.J. Raji, and dropped QB Matt Ryan for an 11-yard loss...Forced the Falcons into a second-and-21 and Ryan was intercepted on the next play by S Charlie Peprah.

▶vs. St. Louis Rams (10/16): Recorded a career-high 20 tackles (15 solo) for a defense that did not allow a TD for the first time in 2011...Was awarded a defensive game ball after posting the highest tackle total by a Green Bay player since Hawk tallied 20 at Seattle on Nov. 27, 2006...One of his stops came on a third-down play on the first drive of the second half when he corraled physical RB Steven Jackson after a short completion to force a punt...Helped key a red-zone defense that kept the Rams from scoring on three trips inside the 20 en route to a 24-3 Packers win.

► at Minnesota Vikings (10/23): Led the defense with 12 tackles (11 solo, one for loss)...Tackle for loss came on the game's opening drive when he shot through the line to drop RB Adrian Peterson for a 1-yard loss on first-and-goal from the 1-yard line.

► at San Diego Chargers (11/6): Finished with a team-high 10 tackles (six solo, one for loss), his career-high fourth sack, and a pass defensed...Credited with a pass defensed after running in coverage with TE Antonio Gates down the seam and deflecting a pass that was intercepted by S Charlie Peprah and utimately returned 40 yards for a TD to give Green Bay it's first lead, 14-7...Set a new single-season career high for himself with his 9-yard sack of QB Philip Rivers early in the fourth quarter...On the play, lined up outside of Matthews on the left edge of the defensive front and used an outside rush, ripping through and turning past RT Jeromey Clary to drop Rivers in the backfield for the Packers' second sack of the game.

▶vs. Minnesota Vikings (11/14): Led the defense with 12 tackles (eight solo, one for loss), also recording a sack and a pass defensed...Fifth sack of the season came late in the third quarter when he blitzed off the left edge outside of Matthews...Sped past RT Phil Loadholt and then barrled through Peterson to nail QB Christian Ponder for an 8-yard loss, forcing a third-and-long on a drive that resulted in a turnover on downs two plays later.

▶vs. Tampa Bay Buccaneers (11/20): Tied for the team lead with nine tackles (all solo, two for loss)...First tackle for loss came in the second quarter when he shot through C and RG and combined with DT Howard Green to drop RB LeGarrette Blount for a 3-yard loss...Second TFL came when he fought off a block by FB Erik Lorig and corraled Blount for a 1-yard loss in the third quarter.

► at Detroit Lions (11/24): Started the game and recorded four tackles (two solo) in the earlygoing, but suffered a calf injury late in the first quarter and did not return.

► at New York Giants (12/4): Was held out of practice throughout the week with the calf injury and landed on the gameday inactive list for the first time since Week 2 of 2010.

#### 75 Bryan Bulaga, T, 2nd Year, Iowa

**2011 Season:** Second-year man who exited training camp as the unquestioned starter at RT after opening the final 12 games of his rookie season and all of the postseason contests there in 2010...Started each of the first three games of 2011 before suffering a knee injury at Chicago in Week 3 and landing on the inactive list for the first time in his career vs. Denver and at Atlanta in Weeks 4 and 5...Returned to the starting lineup at his familiar RT position in Week 6, having rehabilitated the injury.

▶vs. New Orleans Saints (9/8): Started at RT for an offense that generated 399 yards of offense and five scoring drives in the season opener...Offensive line yielded just two sacks in 37 dropbacks and neither was charged to him...On James Starks' 17-yard TD run late in the second quarter, sealed the backside with a sound block on his former college teammate, DT Mitch King.

► at Carolina Panthers (9/18): Sound in protection once again as the unit helped the offense to a 400-yard, 30-point outing, while only yielding one sack and not surrendering any turnovers in 52 plays...Made a great drive block on Starks' game-long 40-yard rush in the third quarter, pushing DE Greg Hardy wide to the right away from the line of scrimmage.

► at Chicago Bears (9/25): Started the game, but suffered a knee injury on the offense's second drive in the first quarter and did not return.

▶ vs. Denver Broncos (10/2): Inactive after missing the practice week due to a knee sprain suffered at Chicago the week prior, the first game he's missed in his young career.

►at Atlanta Falcons (10/9): Inactive (knee).

▶vs. St. Louis Rams (10/16): Returned to the starting lineup at RT after missing the first two games of his young career with a knee injury and helped Rodgers to another 300-yard/three TD passing day...Showed few signs of rust and had a strong outing, matched against St. Louis DE Chris Long for most of the game...Blocked out of Long on Rodgers' 35-yard play-action bootleg TD pass to WR James Jones early in the second quarter on what was a run-fake to his side...Withstood a strong bull-rush from Long, allowing Rodgers to escape to his left to find WR Donald Driver for a 7-yard TD just before halftime that put the Packers ahead 24-0.

► at Minnesota Vikings (10/23): Helped block for another prolific passing performance by Rodgers, one that saw him net 335 yards and three TDs

through the air, en route to posting the second-highest QB rating of his career (146.5)...Found himself matched regularly against emerging pass rusher DE Brian Robison, holding him to just two tackles and no sacks during the game...Was an integral part of a the "four-minute" situational drive at the end of the fourth quarter that allowed Starks to pound out 55 rushing yards on six carries to burn the final 2:30 off the clock...On the series, Starks gashed the Vikings' front for runs of 15, 20 and 13 yards...On the first play of the drive, Bulaga and Sitton worked cohesively to step out on a cross blitz by LBs E.J. Henderson and Chad Greenway, allowing Starks to power forward for 15 yards...Two plays later, drove Robison well to the outside, allowing Starks to motor around right end for a pickup of 20...On the 13-yard run that converted a third-and-7 and allowed the Packers to kneel on the ball, he blocked down on DT Kevin Williams, putting him on the turf as Starks surged through a hole in the right side of the line.

► at San Diego Chargers (11/6): Part of an offense that had an efficient day, putting together five scoring drives that netted 31 points, despite only having eight true possessions...Consistent protection allowed Rodgers to set a single-season NFL record by recording his eighth consecutive passer rating higher than 110 (145.8) and also become the first QB in league history to throw for 2,600 yards and 24 TDs in the first eight games of a season.

▶vs. Minnesota Vikings (11/14): Helped protect for yet another productive outing that saw Rodgers complete 23-of-30 for 250 yards and four TDs with no INTs...Was again matched regularly against Robison, who he shut out of the sack column and limited to just two tackles (one solo)...Offense reeled off six scoring drives, including four consecutive that resulted in TDs to open the second half, putting the game out of reach.

▶vs. Tampa Bay Buccaneers (11/20): Started as part of an offense that yielded five TD drives and surrendered just two sacks, the lowest total allowed since Week 6 vs. St. Louis...Got out to the second level and made an excellent drive block on LB Quincy Black, helping to create the lane used by Starks on his game-long 20-yard run in the fourth quarter.

► at Detroit Lions (11/24): Helped silence one of the most talented defensive lines in the league, as the Packers limited the Lions front four to just one sack en route to another 300-yard passing day for Rodgers...Matched regularly against DE Cliff Avril, who he helped hold to just two tackles... Maintained good protection against DT Andre Fluellen on Rodgers' 24-yard completion to WR James Jones in the fourth quarter.

► at New York Giants (12/4): Held up proficiently in protection once again, facing a host of different Giants defensive linemen throughout the game... Helped Rodgers complete 28-of-46 passes for 369 yards and four TDs, setting new single-season franchise records for 300-yard games (eight) and three-plus TD passes (nine)...Maintained outstanding protection as the lone one-on-one blocker against a three-man rush on a prolonged play that ended with Rodgers' 7-yard TD pass to WR Donald Driver in the fourth quarter.

## 42 Morgan Burnett, S, 2nd Year, Georgia Tech

**2011 Season:** Second-year safety who reclaimed his starting SS position during 2011 training camp after missing the final 12 games and playoffs of 2010 with a season-ending knee injury suffered Oct. 3 vs. Detroit... Shifted to FS this season following a season-ending neck injury to Nick Collins and currently ranks No. 2 on the team with 79 tackles (60 solo)... Has 10 passes defensed in addition to a career-high three INTs...Is also tied for the team lead with two forced fumbles, in addition to a sack and a fumble recovery.

►vs. New Orleans Saints (9/8): Started his first regular-season game since Week 4 of 2010 and picked up where he left off, posting a career-high and team-leading 14 tackles (nine solo) from the SS position...Most critical tackle came on the game's final play at the goal line when he came over the top of the first wave of defenders and teamed with LB Clay Matthews to stop RB Mark Ingram from advancing as time expired, preserving the win. ►at Carolina Panthers (9/18): Showed his dynamic array of skills throughout the game, finishing with three tackles (all solo), a sack, a forced fumble and his second career INT...Punched the ball out from WR Steve Smith following a 25-yard gain off of a deep-in in the third quarter...Pursued Smith to the sideline and when the WR tried to switch the ball to his outside hand, Burnett dislodged it forward where it was recovered by Woodson...On the following possession, made his second career INT on an overthrown ball by former Atlanta high school foe QB Cam Newton...Was in a deep zone behind WR Legedu Naanee who was running to the post when the ball sailed beyond his hands and Burnett dove at the Carolina 49 to pick it off...First career sack game on a third down near the goal line when his coverage responsibility, TE Greg Olsen, stayed in to block and he chased a rolling Newton to the right sideline, dropping him for a 3-yard loss... The Panthers would turn the ball over on downs following the ensuing fourth-down play...Became the first Packers defender since Woodson on 11/26/09 at Detroit to record a sack, INT and caused fumble in the same game.

▶at Chicago Bears (9/25): Led the secondary and placed second on the defense with six tackles (all solo) and two passes defensed, also posting the first two-INT game of his young career and tied for the NFL lead when he collected his second and third picks of the season...Flashed his impressive range on the first INT with 4:21 remaining in the first quarter when he came from the hashes to haul in a deep QB Jay Cutler pass intended for WR Roy Williams along the Chicago sideline ... Williams had gotten behind CB Tramon Williams following a double-move and would have had a long gain had Burnett misplayed the throw or been late to arrive...The second INT came early in the fourth quarter when he was in a zone coverage, with depth behind Williams, who was running to the post...Cutler sailed the throw and though he was running to his right, he reached back high and to his left to secure the ball before being tackled...With the two INTs, became the first Packer since S Chuck Cecil in 1988 to record four INTs in his first seven NFL games...Also teamed with Woodson to become the first Packers teammates to register two-INT games in back-to-back weeks since Cecil and CB Ron Pitts did so in Weeks 5 and 6 in 1988.

▶vs. Denver Broncos (10/2): Tallied five tackles (four solo), his first career fumble recovery and a pass defensed against the Broncos...Picked up a fumble forced by LB Desmond Bishop inside the Packers' 5-yard line in the third quarter...Returned it 10 yards and the offense went 86 yards in five plays for a TD to push the lead to 42-17...Made an excellent pre-snap read on a third down inside the red zone in the first quarter when he noticed WR Eric Decker motioning into a stack formation on the right side of the formation...Burst forward to drop the WR after a 1-yard gain to force a FG...Also nearly made another INT when he jumped a route intended for WR Brandon Lloyd, dove to get his hands on the ball, breaking up the play, but could not hang on.

► at Atlanta Falcons (10/9): Placed second in the secondary with seven tackles (five solo) and helped limit Atlanta's dynamic pass offense to just 167 yards on 31 attempts...Helped provide coverage over the top on the explosive WR tandem of Julio Jones and Roddy White who combined for just seven catches and 66 yards (9.4 avg.) during the game.

▶vs. St. Louis Rams (10/16): Suffered a fracture in his right hand at practice during the week and played the game with a club cast...Still managed to place third on the defense with 10 tackles (five solo) and his second forced fumble of the season...Lowered his shoulder into the back of RB Steven Jackson on a fourth-quarter carry, jarring the ball loose on impact, though it was recovered by St. Louis...Was given the weekly "Big Hit" award for a shot he put on RB Cadillac Williams after a 1-yard completion two plays later in the fourth quarter, when he put a punishing hit on the back in the left flat.

▶at Minnesota Vikings (10/23): Finished with four tackles (three solo).

► at San Diego Chargers (11/6): Played his third consecutive game with the club cast and was limited to two tackles (one solo) and a pass defensed... Broke up a first-quarter pass intended for Pro Bowl TE Antonio Gates when he drilled him the back, jarring the ball loose, where it was nearly intercepted by Woodson on the Chargers' second drive of the game.

▶vs. Minnesota Vikings (11/14): Posted five tackles (three solo) and a pass defensed as part of a secondary that limited QB Christian Ponder to just 190 passing yards and a 52.3 QB rating, the lowest by a Packers opponent through nine games.

►vs. Tampa Bay Buccaneers (11/20): Ranked third on the defense with seven tackles (six solo).

► at Detroit Lions (11/24): Played with a less restrictive cast on his hand for the first time and led the secondary with six tackles (all solo), helping to

limit the Lions' explosive passing game to just 178 yards in the first three quarters, while the Packers mounted a 24-0 lead.

► at New York Giants (12/4): Finished with six tackles (all solo) and a careerhigh three passes defensed...One pass defensed came when he closed hard to break up a second-quarter throw from QB Eli Manning on a crossing route to WR Victor Cruz.

## 24 Jarrett Bush, CB/S, 6th Year, Utah State

**2011 Season:** Versatile, aggressive defender and core special teams player has contributed in both areas in the 2011 season's first 12 games... Has appeared in every game with one start, playing most extensively at Carolina (Sept. 18) and at Minnesota (Oct. 23) when the defense was without starting CB Tramon Williams and nickel CB Sam Shields, respectively... For the season, has totaled 15 tackles (13 solo), a career-high 1½ sacks, an INT and six passes defensed.

▶vs. New Orleans Saints (9/8): Played as the team's fourth CB and also on special teams...Saw extended action in the final four minutes of the fourth quarter when starter Tramon Williams suffered a shoulder injury and did not return...Posted one solo tackle and a pass defensed and was credited with his first career sack when he split one with LB A.J. Hawk on New Orleans' first drive of the fourth guarter...Sack came out of the 6-DB 'Bat' formation, when he blitzed from the slot and came through unblocked between LT Jermon Bushrod and LG Carl Nicks...Hawk came in behind him and the two dropped QB Drew Brees for a 10-yard loss, forcing a punt... Came in as an injury replacement for Williams later in the fourth and was tested on his first play...Covered WR Devery Henderson one-on-one on a corner route and made a good play on the ball when he turned and broke up the Brees pass in the end zone...Had one of the key blocks on WR Randall Cobb's NFL record-tying 108-yard KR-TD when he teamed with TE Andrew Quarless to combination block DE Junior Galette and maintained the play long enough to get Cobb into the open field...Also nearly downed a P Tim Masthay punt at the 1-yard line late in the fourth guarter, but officials determined his foot was touching the goal line when he caught the ball and ruled it a touchback.

▶at Carolina Panthers (9/18): Saw extensive action as the nickel CB in the absence of regular starter Tramon Williams (shoulder) and recorded a career-high seven tackles (six solo) and a pass defensed during the game...Pass break-up came when he closed swiftly and batted away QB Cam Newton's pass intended for TE Greg Olsen on a quick-out in the second quarter...Also played with a continued physicality near the line of scrimmage, including a run play where he fought off a block by Olsen and dropped RB DeAngelo Williams after just a 1-yard gain in the third quarter. ▶at Chicago Bears (9/25): Appeared on seven snaps on defense, but made them count, recording the first full sack of his career and a pass defensed in his limited scrimmage action ... Pass defensed came when he was in coverage of WR Dane Sanzenbacher near the goal line...Ran with the WR toward the sideline and was in position to deflect the ball when it was thrown behind the WR by QB Jay Cutler, nearly intercepting it...Sack came on a second down with 3:10 remaining in the fourth quarter when he blitzed from the right slot...Knifed his way to the inside, fighting off blocks by both RB Matt Forté and RT Frank Omiyale, closing as Cutler stepped up in the pocket to take him down for an 8-yard loss...The Bears turned it over on downs two plays later, ending any threat of a comeback in what was a 27-17 victory.

▶vs. Denver Broncos (10/2): Played sparingly on defense and did not record any statistics...Also was limited on special teams as the game featured a combined three punts between the two teams...Was part of the surprise onside kick that the Packers recovered late in the first quarter, helping TE Tom Crabtree wall off LB Nate Irving to allow WR Jordy Nelson time to secure the ball and seize the possession that ultimately resulted in a Green Bay TD.

► at Atlanta Falcons (10/9): Appeared on defense briefly as part of the dime package, but recorded his first INT of the season on Atlanta's final drive of the fourth quarter when he picked off QB Matt Ryan...Collected the ball after it was slightly overthrown and had hit off of the hands of WR Roddy White...Made a career-long 30-yard return before going to the ground to close out the 25-14 comeback win for Green Bay.

▶vs. St. Louis Rams (10/16): Came on in relief of injured CB Sam Shields, who left the game late in the third quarter with a concussion...Appeared on 18 defensive plays in the fourth quarter, registering three solo tackles and helping to keep St. Louis from scoring a TD in the 24-3 victory.

▶at Minnesota Vikings (10/23): Saw extensive playing time, making his first start of the season and first since Oct. 3, 2010 vs. Detroit, serving as the team's nickel corner in the absence of Shields (concussion), and finished with two tackles (both solo) and two passes defensed...First pass defensed came on the Vikings' third drive of the game when he broke on an out pattern by Michael Jenkins and dove in front of the WR to knock the ball away...Second one came on a third-down stop early in the fourth quarter, when he broke up a pass intended for WR Michael Jenkins in the end zone to force Minnesota into a FG attempt...Made an outstanding play as a gunner on the punt-coverage team late in the fourth guarter to help down a Masthay kick deep inside Minnesota territory...Beat a double team at the line of scrimmage and raced down the field to catch up to the ball that was rolling quickly toward the end zone...Got in front of it to slap the ball back and away from the goal line, allowing CB Pat Lee to down it at the Minnesota 2-yard line, where they were faced with going the length of the field and were ultimately forced to punt.

►at San Diego Chargers (11/6): Appeared briefly on defense and on special teams but did not record any statistics.

►vs. Minnesota Vikings (11/14): Saw increased playing time with the defense employing its dime package on several passing downs...Defense limited Minnesota to just 16-of-34 passing for 190 yards and an INT, the lowest opponent QB rating (52.3) in the season's first nine games...Also saw his normal action on special teams where he drew the difficult assignment of blocking Minnesota DE Everson Griffen, who serves as a gunner on the Vikings' punt coverage team...Steered Griffen just enough to help create the lane used by WR Randall Cobb at the beginning of his 80-yard punt return TD early in the first quarter.

▶vs. Tampa Bay Buccaneers (11/20): Saw time both on defense and special teams but did not record any statistics...Had the initial block on CB E.J. Biggers that sprung Cobb's 55-yard punt return in the fourth quarter... Also downed a Masthay punt at the Buccaneers 9-yard line late in the third quarter.

► at Detroit Lions (11/24): Had a season-high three tackles on special teams and also appeared briefly on defense, where he recorded an assisted tackle...Picked up two tackles in kickoff coverage and one on the punt team, helping Masthay down a season-high four punts inside the Detroit 20-yard line, forcing the Lions into an average starting position at their own 16-yard line following each of his five punts...Was a critical cog in limiting elusive WR Stefan Logan to just one punt return, a play that saw him drop the returner for a 2-yard loss.

► at New York Giants (12/4): Appeared on 12 defensive plays where he did not record any statistics, but was a force on special teams where as a gunner he helped keep the Giants from returning any of Masthay's five punts and also downed a kick at the 1-yard line late in the third quarter...Helped Masthay become the first player in franchise history to land four or more punts inside the 20-yard line in back-to-back games since the statistic began being kept in 1976.

# 76 Chad Clifton, T, 12th Year, Tennessee

**2011 Season:** Veteran protector who has climbed the franchise's alltime list for games played and service time over the course of his 12-year career...Opened each of the first five games at his familiar LT post providing his usually superb pass protection as a critical piece to an offense that led the NFL in scoring through five games (34.6 ppg avg) and ranked No. 4 in total offense...Suffered a significant hamstring injury on the offense's second possession of the Week 6 game at Atlanta (Oct. 9) and has not played since.

▶vs. New Orleans Saints (9/8): Became just the fourth offensive lineman in franchise history to have appeared in 160 games, starting his 155th at LT in the season opener...Consistent protection against an aggressive, blitz-happy Saints defense allowed Rodgers time to complete 27-of-35 attempts for 312 yards and three TDs...Had a good set against DE Junior Galette on Rodgers' 32-yard TD pass to WR Randall Cobb late in the first quarter, and

was part of a line that allowed just two sacks in 37 dropbacks with both coming on blitzes.

►at Carolina Panthers (9/18): Had another solid performance as part of a protection unit that yielded just one sack in 30 dropbacks and helped clear the way for a 400-yard output...Was matched primarily against DE Charles Johnson for most of the game...Sealed the backside with his block of Johnson on RB James Starks' game-long 40-yard run in the third quarter...Also had sound protection against the noted pass rusher on Rodgers' 84-yard TD pass to WR Jordy Nelson late in the fourth quarter...Also had a good set against DE Greg Hardy on Rodgers' 39-yard hookup with TE Jermichael Finley near the start of the second quarter...Hardy tried to beat him with an inside move, but the veteran held him off, allowing Rodgers time to scan the secondary and throw deep downfield.

► at Chicago Bears (9/25): Helped create a consistent pocket against an attacking Chicago front seven led by perennial Pro Bowl DE Julius Peppers...Helped limit Peppers to just one sack on 40 passing plays as the OL surrendered only two total during the game...Sustained a bull rush from Peppers that allowed Rodgers time to find TE Jermichael Finley for a 24-yard gain early in the second quarter...Also made a good block on DE Israel Idonije on RB Ryan Grant's game-long 14-yard run early in the fourth quarter...Teamed with LG T.J. Lang against Peppers to seal the left side of the pocket, allowing Rodgers to roll right and find Finley for a 7-yard TD early in the second quarter.

▶vs. Denver Broncos (10/2): Saw most of his snaps opposite DE Elvis Dumervil and pitched a shutout against the noted pass rusher, limiting him to just one tackle and no sacks on the afternoon...Part of a protection unit that helped the offense to a 500-yard performance and six scoring drives en route to a 49-23 victory, the highest single-game scoring output by a Green Bay team since 2005...Pinned Dumervil to the inside on a 16-yard run off by Starks off the left edge late in the first quarter...Also teamed with Lang to stay in front of Dumervil on Rodgers' 50-yard TD pass to Nelson on the following play, the offense's first TD of the game...Also worked with Lang to execute a combination block on DT Kevin Vickerson on the backside of Starks' game-long 22-yard run early in the fourth quarter.

► at Atlanta Falcons (10/9): Started the game, but sustained a hamstring injury on the offense's second possession and did not return.

▶ vs. St. Louis Rams (10/16): Inactive due to the hamstring injury, missing his first contest since Week 8 of 2009.

▶ at Minnesota Vikings (10/23) - at New York Giants (12/4): Inactive (hamstring).

## 18 Randall Cobb, WR, Rookie, Kentucky

**2011 Season:** A dynamic talent who has already made significant contributions both in the return game and as a WR early in his rookie season... Is No. 7 in the NFL in kickoff return average through 12 games at 27.8 yards per attempt, having taken back 28 kicks for 772 yards and a TD... Has also served as the team's primary punt returner, returning 22 punts for 261 yards (11.9 avg.) and a TD...Ranks No. 7 in the NFL in punt return average...Continues to create a role for himself amongst a deep, experienced receiving corps and has collected 17 catches for 255 yards (15.0 avg.) and a TD on offense...Became the first rookie in franchise history to record both a kickoff and punt return for a TD in a single season when he returned a punt 80 yards for a score in Week 10 vs. Minnesota...With the punt return, also became the first rookie since the AFL-NFL merger in 1970 to record both a 100-plus yard kickoff return and an 80-plus yard punt return in the same season.

▶vs. New Orleans Saints (9/8): Exploded onto the NFL landscape with a memorable performance in his first professional game...Made two catches for 35 yards and returned two kickoffs for 135 yards...Offensive performance was highlighted by a 32-yard catch-and-run TD from QB Aaron Rodgers late in the first quarter that staked Green Bay to a 21-7 lead...On the TD, admitted to having run the wrong route, a slant against S Roman Harper that saw him catch the ball over the middle at the 26-yard line before knifing up the seam...Put a move on S Malcolm Jenkins at the 15 and went aerial from the 4-yard line into the end zone, becoming the first Packers WR to catch a TD pass in his first career game since Javon Walker did so on Sept. 8, 2002...On his KR-TD, caught the ball near the back of the end zone and advanced it beyond the 20-yard line where he spun out of a hit by CB Leigh Torrance...Nearly lost his footing but was held up by teammate FB John Kuhn...Fully returned to his feet and took off, going the rest of the way untouched for the score...Play tied former New England Patriot Ellis Hobbs' (Sept. 9, 2007) NFL record for the longest kickoff return in league history...Became the first player since Bill Bowman of the Detroit Lions on Sept. 26, 1954, (100-yard KO, 9-yard recept.) to score two TDs, one of them a kickoff return TD, in his NFL debut...Also marked Green Bay's first KR-TD since CB Allen Rossum had one on Nov. 19, 2000, vs. Indianapolis (92 yards) and set the franchise record for distance previously held by Al Carmichael (106, vs. Chicago Bears, Oct. 7, 1956)...Became the first Green Bay player to have both a KR-TD and touchdown reception in the same game since Wuert Engelmann on Oct. 25, 1931...At 21 years, 17 days, also became the youngest NFL player to return a kickoff for a TD since the Chicago Bears' Andy Livingston did so on Dec. 13, 1964 (20 years, 53 days).

► at Carolina Panthers (9/18): Had two catches for 25 yards (12.5 avg.) in a reserve role on offense and was limited to just two kickoff returns for 48 yards (24.0 avg.) on special teams...Fumbled his first kickoff return of the game after slamming into the back of teammate TE Ryan Taylor after an 18-yard return in the first quarter...Had a 30-yard return in the fourth quarter on his only other opportunity.

► at Chicago Bears (9/25): Made one catch for 13 yards, a quick-hit throw from Rodgers at the snap that he advanced for a first down in the second quarter...Also returned five punts for 39 yards (7.8 avg.), including a career-long 17-yarder late in the first quarter...Downed all four kickoffs he received for touchbacks.

▶vs. Denver Broncos (10/2): Finished with two catches for 75 yards, including a career-long 61-yarder late in the third quarter...On the play, lined up in the right slot and ran vertically into a zone that featured LB Wesley Woodyard underneath and S Rahim Moore over the top...Hauled in a perfectly placed throw by Rodgers that cleared just over Woodyard's head, broke a tackle by converging LB Joe Mays and was clear into the secondary...Briefly stumbled after breaking the tackle, allowing veteran S Brian Dawkins time to close and catch him down the field...Play marked the longest reception by a Packers rookie since WR James Jones' 79-yard TD at Denver on Oct. 29, 2007...Joined Greg Jennings and Jordy Nelson as the first trio of Packers to each record 75 or more receiving yards in a game since Nov. 4, 2007, at Kansas City.

► at Atlanta Falcons (10/9): Tallied two catches for 26 yards (13.0 avg.), the first of which converted a key third down to keep the chains moving on the final play of the third quarter...Rodgers connected with Jennings on the ensuing first down for a 29-yard TD that extended the Packers' lead to 22-14 in an eventual 25-14 victory.

▶vs. St. Louis Rams (10/16): Caught a swing pass behind the line of scrimmage and advanced it for a 6-yard gain in the third quarter, his lone offensive touch of the game...Also had one kickoff return for 16 yards.

► at Minnesota Vikings (10/23): Had one catch for 7 yards and his first professional carry for 1 yard, but his biggest contribution came on special teams, where he overcame what was a muffed punt that Minnesota recovered in the second quarter to record his season-long 42-yard return early in the third...Started the return on the right side of the field, side-stepping CB Brandon Burton and then cutting all the way across to his left, just beyond the reach of LB Kenny Onatolu and up the sideline...Broke a tackle attempt by P Chris Kluwe before advancing and eventually being tackled out of bounds by DE Everson Griffen at the Minnesota 32-yard line... Rodgers would find TE Jermichael Finley four plays later for a 2-yard TD that extended the Packers lead to 27-17 with 10:35 remaining in the third quarter...With the return, became the first rookie and just the third player in franchise history to record both a 100-yard kickoff and 40-yard punt return in the same season (Al Carmihcael, 1955; Roell Preston, 1998).

► at San Diego Chargers (11/6): Returned a career-high five kickoffs for 128 yards (25.6 avg.) and saw his lone punt return go for 11 yards...Did not record any statistics on offense for the first time in his young career.

▶vs. Minnesota Vikings (11/14): Made another tremendous splash in front of a national television audience...Following a three-and-out forced by the Green Bay defense on Minnesota's opening possession, took the first punt of the game back 80 yards for a TD to give Green Bay a 7-0 lead with

13:42 remaining in the first quarter...On the play, fielded the ball in the air outside of the left hashmark before darting to his right and then slashing diagonally upfield through a crease created by a handful of good blocks... Shed a late tackle attempt by a diving Onatolu, turning on the jets to outrun the remainder of the coverage unit to the end zone...Play made him the first rookie in team history to have both a kickoff and punt return TD in a season and was the first punt return for a TD by a Packer since CB Will Blackmon's 65-yarder at Minnesota on Nov. 9, 2008...The punt return was not his only special teams highlight, as he also returned a third-quarter kickoff 55 yards to set up a TD drive...Became the first NFL player to record both an 80-plus yard punt return and 55-plus yard kickoff return in the same game since WR Dante Hall did so on Dec. 8, 2002, and the first Packer to do so since RB Travis Williams on Nov. 2, 1969...Also saw his most extensive playing time of the season from scrimmage and recorded a season-high three catches for 36 yards (12.0 avg.).

▶vs. Tampa Bay Buccaneers (11/20): Became the first Packer since Billy Grimes in 1950 to record a punt return of 55 yards or more in back-toback games with his 55-yarder in the fourth quarter...On the play, caught the ball outside the numbers on the left side of the field at the 10-yard line, running first to his right before darting upfield...Cut diagonally across the hashmarks at the 25 yard-line, stepping through a diving tackle attempt by P Michael Koenen and exploding into the open field toward the right sideline before being tripped up by RB Kregg Lumpkin at the Tampa Bay 30...Totaled with two punt returns for 69 yards (34.5 avg.) and three kickoff returns for 51 yards (17.0 avg.)...Also had one catch for 11 yards on offense.

► at Detroit Lions (11/24): Recorded two catches on offense for 21 yards (10.5 avg.) and also returned two kickoffs for 45 yards (22.5 avg.)...Made a 12-yard catch to convert a third-and-7 in the fourth quarter on a drive that resulted in a 32-yard FG by K Mason Crosby.

► at New York Giants (12/4): Did not record any receiving statistics but did attempt his first professional pass when he took a first-quarter reverse from RB Ryan Grant and fired deep downfield incomplete for Jennings... Also returned three kickoffs for 76 yards (25.3 avg.) and two punts for 6 yards (3.0 avg.).

#### 36 Nick Collins, S, 7th Year, Bethune-Cookman

**2011 Season:** Three-time Pro Bowl defender who had embarked on yet another successful campaign in the secondary before suffering a season-ending neck injury in the second half of the team's Week 2 game at Carolina (Sept. 18)...Placed on injured reserve Oct. 12...At the time of his injury, had posted 10 tackles (nine solo), a forced fumble and a pass defensed for the season.

▶vs. New Orleans Saints (9/8): Started his seventh consecutive season opener and finished with seven tackles (six solo) and a forced fumble...On the Saints second offensive play with 9:37 remaining in the first quarter, came up and hit WR Margues Colston after a 12-yard gain, jarring the ball loose...Fumble was recovered by CB Tramon Williams at the New Orleans 36-yard line and the Packers offense would need just six plays to score its second TD of the guarter, extending the lead to 14-0...Forced fumble was Collins' first since Oct. 12, 2008, at Seattle...Also added a special teams tackle when he brought down FB Jed Collins after a 7-yard kickoff return. ▶at Carolina Panthers (9/18): Secondary stalwart started and recorded three tackles (all solo) and a pass defensed, but was taken off the field on a stretcher after suffering a season-ending neck injury early in the fourth quarter...On the play, came up to stop RB Jonathan Stewart following a completion in the left flat...Stewart leaped over a fallen LB A.J. Hawk, and when Collins dove headfirst, the crown of his helmet awkwardly made contact with the runner's backside and he fell motionless to the ground... Before the injury, had turned in one of his typically well-rounded performances, including on special teams where he contributed two tackles in kickoff coverage...Pass defensed came on the first play of the second quarter when he closed hard on a in-breaking route by WR Steve Smith and stepped in front of a QB Cam Newton pass, nearly making the INT in the front of the end zone...Forced a FG two plays later as part of a red-zone defense that forced three FGs and a turnover on downs during the game. ▶at Chicago Bears (9/25): Inactive (neck) for the first time since Nov. 22,

2007 at Detroit.

►vs. Denver Broncos (10/2): Inactive (neck).

►at Atlanta Falcons (10/9): Inactive (neck).

## Streaks & Milestones

• Had started 95 of a possible 98 regular-season games in career before suffering the injury at Carolina.

• With four, is tied with Johnny (Blood) McNally for fifth on the Packers' all-time list for INT returns for TDs. Needs one to tie Darren Sharper and Bobby Dillon for third.

#### 83 Tom Crabtree, TE, 2nd Year, Miami (Ohio)

**2011 Season:** A core special teams player and rugged blocker who has continued to carve out his niche on a roster loaded with talent at the skill positions...Has appeared in all 12 games with a career-high six starts and has set new career highs in each of the receiving categories with five catches for 31 yards (6.2 avg.) and a TD, having also added five tackles and a forced fumble on special teams.

►vs. New Orleans Saints (9/8): Saw action as part of various two-and-three TE sets and finished with one reception for 4 yards...Catch came on a thirdand-3 late in the second quarter and the first down extended what was ultimately a 14-play, 80-yard drive that culminated with a 17-yard James Starks TD run two plays later...Also made a good block on LB Will Herring on a 10-yard run by RB Ryan Grant on the second drive of the first quarter, driving Herring completely out of the play to his side.

► at Carolina Panthers (9/18): Started the game and also saw extensive action as part of the inverted wishbone, three-man backfield, effectively serving as a second FB and lead blocker...On Starks' game-long 40-yard rush in the third quarter, came out of the backfield to the left side of the line of scrimmage and helped seal the backside with a sturdy block of LB James Anderson, allowing Starks to come clean through the linebacker level and into the secondary.

► at Chicago Bears (9/25): Started his second consecutive game and set the tone on the opening snap when he motioned into the backfield to serve as a lead blocker...Came through the line between RG and RT and slammed LB Nick Roach, helping to free Grant for a 13-yard gain...Also lined up at FB on Grant's game-long 14-yard run early in the fourth quarter, again coming through the right side of the offensive line, this time shielding LB Brian Urlacher, allowing Grant to get into the secondary.

▶vs. Denver Broncos (10/2): Did not have any receptions, but was productive as a blocker yet again, helping the offense rack up 507 net yards, maintaining a consistent balance between run and pass...Late in the first quarter, lined up in the backfield and made a backside cut on DE Robert Ayers, freeing Starks for a 16-yard gain off the left edge...On the following play, stayed in to block as part of an eight-man protection on QB Aaron Rodgers' 50-yard pass to WR Jordy Nelson on the offense's first TD of the afternoon...On the play, teamed with FB John Kuhn to hold off Ayers long enough for Rodgers to scan the secondary and hit Nelson in stride for the score...Also made one of the two critical blocks on the successful surprise onside kick executed by Green Bay late in the first quarter...Charged forward to block LB Nate Irving as one of only two Denver players on his side of the formation...Allowed Nelson to secure the ball behind him, yielding the Packers offense vet another possession that would result in a TD drive. ▶at Atlanta Falcons (10/9): Started for the third time in five games and contributed one catch for 15 vards...Released into the right flat on a first down play late in the second quarter and hauled in the pass from Rodgers near the sideline, advancing forward for 15 vards...Also recorded a special teams tackle, cutting down explosive return man WR Eric Weems on the Falcons' lone kickoff return of the game.

▶vs. St. Louis Rams (10/16): Started yet again, but did not record any receiving statistics...Helped get the initial push on DE Chris Long as part of a play-action run fake that resulted in a 35-yard TD pass from Rodgers to WR James Jones.

► at Minnesota Vikings (10/23): Appeared in the game on both offense and special teams but did not record any statistics.

► at San Diego Chargers (11/6): Appeared in the game but did not record any statistics...Stayed in to block on a play-action bootleg by Rodgers early in the fourth quarter and teamed with Kuhn to keep LB Darryl Gamble at

bay...Allowed Rodgers time to roll out and find Nelson deep down the field for a 64-yard gain.

▶vs. Minnesota Vikings (11/14): Played on both offense and special teams but did not record any statistics.

▶vs. Tampa Bay Buccaneers (11/20): Started as part of a two-TE formation and finished with two catches for 5 yards (2.5 avg.), the first of which was a 5-yard TD early in the second quarter, the first regular-season TD of his career...On the play, released to the right side of the end zone on what was a play-action fake and looked the ball into his hands to give Green Bay a 14-0 lead...Game also marked the first multi-catch outing of his career... Also recorded a forced fumble on special teams when he tackled WR Preston Parker on a second-half punt return, but the ball bounced out of bounds and did possession did not change.

► at Detroit Lions (11/24): Appeared in the game, and was effective as a blocker, despite not recording any receiving statistics...Lined up in the backfield and had a powerful lead block on LB Stephen Tulloch on Starks' game-long 12-yard carry in the second quarter...Also made his fourth coverage tackle of the season when he brought down WR Stefan Logan on a kickoff return in the third quarter.

► at New York Giants (12/4): Made one catch for 7 yards and also contributed a special teams tackle in kickoff coverage...Reception converted a secondand-6 and the offense scored a TD four plays later to extend the Packers' lead to 35-27 late in the fourth quarter.

## 2 Mason Crosby, K, 5th Year, Colorado

2011 Season: Reliable veteran specialist who is on his way to having a career year, having opened the 2011 season 19-for-21 on FG attempts, in addition to having converted each of his 51 PAT tries...Dating back to Week 13 of 2010, had converted 23 consecutive FGs in the regular season, breaking Chris Jacke's record (17) for the longest streak in franchise history, before hitting the right upright on a 29-yard attempt in Week 11 vs. Tampa Bay ... Tied his own team record (set in Week 1 of 2010) with a 56-yard FG at Atlanta (Oct. 9), and then exceeded it two weeks later with a franchise-best 58-yarder at Minnesota (Oct. 23)...Is now the only kicker in the NFL to have three 56-yard FGs since the start of 2010...Was named the PK on Pro Football Weekly's Midseason All-Pro team...Has also been the benficiary of the new kickoff rules, using his powerful leg to boom a career-high 35 touchbacks...Is tied for fourth in the league among kickers with 108 points on the season and his touchback total ranks tied for third... Also executed a surprise onside kick in Week 4 vs. Denver, his third consecutive success in that respect, dating back to the 2009 playoffs.

▶vs. New Orleans Saints (9/8): Converted all six of his PAT tries but did not attempt a FG...Was also the beneficiary of the new kickoff rules that have moved the kick to the 35-yard line, banging four touchbacks, a single-game career high for the veteran.

► at Carolina Panthers (9/18): Led the team in scoring with 12 points after converting all three of his FG attempts (37, 19, 34 yards) and all three PATs...Also boomed two touchbacks and limited the Panthers kickoff returners to a 21.4-yard average on five returns...All three of his FGs came in the third quarter and came courtesy of turnovers created by the Packers' defense...Marked the third time in his career he has hit three FGs in a quarter (also at St. Louis, 9/27/09, and vs. Detroit, 10/18/09).

► at Chicago Bears (9/25): Converted each of his FG opportunities, connecting from both 37 and 28 yards, and was good on all three PAT tries...Also drilled three touchbacks on kickoffs and helped limit the Bears' dangerous returners to a 21.3-yard average on three returns...Has been successful on his first five FG attempts to open the season for the second consecutive year...Boomed three touchbacks...Was also credited with an assisted tackle in kickoff coverage when came up and put a hit on WR Johnny Knox, helping LB D.J. Smith finish the tackle on the opening kickoff of the second half.

▶vs. Denver Broncos (10/2): Connected on each of his career-high seven PAT tries, but did not attempt a FG...His play of the game came on a successful surprise onside kick late in the first quarter...Put perfect height and distance on the ball, spiking it high and to his right, allowing WR Jordy Nelson to camp underneath it, giving the ball back to the offense for what was a TD drive that extended the Packers' lead to 21-3...Has now converted

three consecutive onside tries dating back to the 2009 Wild Card playoff at Arizona (1/10/10) and four of his last six since the start of the 2009 season. ► at Atlanta Falcons (10/9): Continued his impressive start to the season and received NFC Special Teams Player of the Week honors for tying his career high with four successful FGs made on the road against the Falcons...Was the third time in his career he'd been named for the award (Week 1, 2007 and Week 1, 2010)...Marked the fourth time in his career he has made four FGs in a game...Hit from 32, 25, 56 and 30 yards and made his lone PAT, accounting for 13 of the club's 25 points in the game...The 56-yard make in the third quarter tied his the team record for distance he set in Week 1 of 2010 at Philadelphia (Sept. 12) and marked the 11th conversion of 50 yards or more in his career...Also doubled his previous single-game career high for touchbacks, powering six into or beyond the Atlanta end zone, limiting Pro Bowl returner Eric Weems to just one return for 28 yards.

▶vs. St. Louis Rams (10/16): Tied Jacke's team record with his 17th consecutive FG conversion, a 32-yard make in the first quarter that kicked off 24 straight point by the Packers en route to a 24-0 halftime lead...Was a perfect 3-for-3 on PAT tries and boomed three touchbacks while limiting St. Louis' returners to 40 yards on just two returnable kicks (20.0 avg.).

►at Minnesota Vikings (10/23): Earned NFC Special Teams Player of the Week acclaim for the second time in three weeks and equaled his career high with 15 points, making all four of his FG attempts (also tying a career high) and three PATs, setting two new franchise records in the process... Passed Jacke for the longest FG streak in team history by converting his 18th consecutive kick, a 39-yarder in the second quarter...Also eclipsed his own team record when he hit a 58-yard try in the waning moments of the third quarter, the second-longest successful FG in the NFL this season (Janikowski, 63)...Now has a pair of four-FG games in a season for just the second time in his career (2007)...Also added four more touchbacks and was an integral part of helping to hold Minnesota to an average starting position at their own 20-yard line on 11 possessions.

► at San Diego Chargers (11/6): Drilled his lone FG from 47 yards and was good on all six PAT tries in a 45-38 Green Bay win...Also banged five touchbacks and was credited with his second coverage tackle of the season when he tripped up WR Richard Goodman after a 42-yard kickoff return late in the first quarter.

▶vs. Minnesota Vikings (11/14): Succeeded on a 25-yard FG attempt early in the second quarter and converted each of his six PATs...Also hit four touchbacks.

▶vs. Tampa Bay Buccaneers (11/20: Saw his franchise-record streak of consecutive FGs come to an end at 23 when his 29-yard fourth-quarter attempt banged off the right upright and was no good...Did succeed on each of his five PAT tries.

► at Detroit Lions (11/24): Got back on track after seeing his record streak end the previous week, converting FGs from both 32 and 35 yards and succeeding on each of his three PATs.

►at New York Giants (12/4): Made the second game-winning kick of his professional career when he split the uprights from 31 yards out as time expired in the fourth quarter to give Green Bay a 38-35 victory over the Giants...Marked the first game-winner he'd made since a 42-yarder vs. Philadelphia in his first career game on Sept. 9, 2007...Recovered from missing a 43-yard kick just before halftime and came on after QB Aaron Rodgers led the offense 68 yards down the field in four plays with the game tied and less than a minute remaining...Also succeeded on all five of his PATs and hit a touchback.

## Streaks & Milestones

• His 509 points from 2007-10 ranked No. 2 in NFL record books for a player in his first four seasons, trailing only New England K Stephen Gostkowski, who had 513 from 2006-09.

• Has 12 FGs of 50 yards or more in his career, and 17 games with three or more FGs.

• Reached 505 points after 63 career games (after the 15th game of 2010), the second-fastest player to hit the 500-mark in club history behind only RB Paul Hornung (60 contests).

• In his career, is 126-of-158 (79.7) on FGs, and 239-of-240 on PATs (99.6).

## 62 Evan Dietrich-Smith, C/G, 2nd Year, Idaho State

**2011 Season:** Young veteran who returned to action this regular season after making his initial NFL debut when he made the team as a non-drafted free agent in 2009...Has appeared in all 12 games, making his first career start at the N.Y. Giants in Week 13 (Dec. 4)...Saw most of his time on special teams before an injury to RG Josh Sitton (knee) at Detroit in Week 12 thrust him into the offensive lineup.

▶ vs. New Orleans Saints (9/8) - vs. St. Louis Rams (10/16): Saw action on special teams as part of the protection unit for placements.

► at Minnesota Vikings (10/23): Appeared in the game on special teams and helped protect for each of K Mason Crosby's four successful FG attempts, including his franchise-record 58-yard make late in the third quarter.

►at San Diego Chargers (11/6) - vs. Tampa Bay Buccaneers (11/20): Played on special teams.

► at Detroit Lions (11/24): Saw the most meaningful playing time from scrimamge of his young career when he came on in relief of an injured RG Josh Sitton late in the first half...Afforded himself well against a deep and talented Detroit front, and was involved in the game's most memorable play in the third quarter when he found himself on the receiving end of a personal foul, unsportsmanlike conduct penalty called against standout Lions DT Ndamukong Suh...The penalty resulted in Suh's ejection from the game and a first-and-goal for Green Bay that resulted in a 1-yard TD by FB John Kuhn two plays later...Also did a good job of selling a run fake and made a block on DT Nick Fairley on QB Aaron Rodgers' 65-yard play-action TD to WR James Jones later in the third quarter.

► at New York Giants (12/4): Made his first career start in a hostile road environment against a deep and talented Giants defensive line...Helped provide sufficient time for Rodgers to complete 28-of-46 passes for 369 yards and four TDs, while the line yielded just two sacks during the game.

## 73 Ray Dominguez, G/T, Rookie, Arkansas

**2011 Season:** Non-drafted free agent who was signed to the team's practice squad after being released at the conclusion of training camp.... Spent the first five weeks of the regular season on the practice squad and was signed to the active roster on Oct. 12 to provide depth at both the guard and tackle positions.

▶ vs. St. Louis Rams (10/16): Was active on gameday, but was one of three players who did not appear in the game.

▶at Minnesota Vikings (10/23) - at Detroit Lions (11/24): Inactive.

► at New York Giants (12/4): Dressed for the game with G Josh Sitton inactive due to a knee injury, but did not see any action.

## 80 Donald Driver, WR, 13th Year, Alcorn State

**2011 Season:** With a stranglehold on the receiving pages of the franchise's record book, he continues to further his footprint in team history with every passing reception...Has started 11 of 12 games and recorded 27 catches for 282 yards (10.4 avg.) and four TDs.

▶vs. New Orleans Saints (9/8): Started at WR and made four catches for 41 yards (10.3 avg.), tying WR James Lofton for the franchise's all-time receiving yardage record with 9,656 career yards...With his second reception of the game, an 8-yard grab in the first quarter, he became the first player in franchise history to record 700 career catches and just the 33rd player in NFL history to reach the mark...A member of the 'hands' team, used his still exceptional leaping skills to snare an onside kick attempt by K John Kasay with 2:15 remaining in the game to preserve the possession for Green Bay.

► at Carolina Panthers (9/18): Became the franchise's all-time receiving yardage leader with a 10-yard reception in the third quarter...Thought he had taken ownership of the record two plays previously, but had a 14-yard catch called back due to a holding at the line of scrimmage...Helped preserve the victory for the second consecutive week when as a member of the onside kick return team, he leapt to snag a high onside kick by K Olindo Mare and actually returned it five yards...The Packers kneeled on the ball on the ensuing play to win the game 30-23.

► at Chicago Bears (9/25): Appeared in the game but did not record a reception for just the third time in his last 145 regular-season games.

▶vs. Denver Broncos (10/2): Started and finished with three catches for 20

yards (6.7 avg.), including an 8-yard TD to cap the Packers' scoring with 7:46 to play in the fourth quarter...Left the game with 12:18 remaining in the second quarter after he was inadvertently kicked by S Brian Dawkins at the end of QB Aaron Rodgers' 11-yard rushing TD that put Green Bay ahead 21-3...Was accidentally kicked in the knee and was taken in for X-rays... Returned to the game at the start of the second half, and scored his 54th career receiving TD to extend the Packers lead to 49-17 late in the final period...On the play, wiggled between LB Wesley Woodyard and S Rahim Moore, making himself small between their zones and going to the ground to catch a bullet from Rodgers for his first TD of the season...Joined Greg Jennings, James Jones and Jordy Nelson as the first WR quartet in franchise history to each record a TD in a game, the first group to do so in the NFL since the 1991 season.

at Atlanta Falcons (10/9): Battled back from the injury suffered the previous week and started at WR, recording one catch for 5 yards.

▶vs. St. Louis Rams (10/16): Overcame an early drop to finish second on the team with three catches for 25 yards (8.3 avg.) and the 55th TD reception of his career just before halftime...On the TD, lined up in the left slot from the 7-yard line...Was double-covered in the end zone by S Craig Dahl and CB Justin King, but both players bit up on a scrambling Rodgers, leaving Driver to separate behind them, where the QB hit him for the score to extend Green Bay's lead to 24-0.

► at Minnesota Vikings (10/23): Started and finished with one catch for 6 yards.

► at San Diego Chargers (11/6): Started the game and made two catches for 18 yards (9.0 avg.).

►vs. Minnesota Vikings (11/14): Tied for second with three catches for 36 yards (12.0 avg.)...Game-long 22-yard catch came on a third down on the Packers' first possession, a leaping grab of a high back-shoulder throw that he wrestled away from CB Asher Allen...Catch moved the chains on what was an eventual TD drive that gave Green Bay an early 14-0 lead.

►vs. Tampa Bay Buccaneers (11/20): Had his most productive output to this point in the season, catching four passes for a season-high 72 yards (18.0 avg.), including his season-long 35-yard catch-and-run that converted a third-and-long in the third quarter...The play made him just the second player in franchise history to eclipse the 10,000 total yards from scrimmage plateau, joining RB Ahman Green (11,048)...Also had a 19-yard catch in the third quarter to convert a third-and-10, as three of his four catches went for first downs...Drew a pass interference against CB E.J. Biggers to give the offense a first-and-goal at the 2-yard line on a TD drive in the fourth quarter...The offense would cash in on the following play on a 2-yard carry by FB John Kuhn.

► at Detroit Lions (11/24): Moved into a fifth-place tie with T Forrest Gregg for the most games played in franchise history, suiting up for the 187th time at Detroit...Made one catch for 15 yards, moving the chains on a TD drive in the third quarter.

►at New York Giants (12/4): Started and finished with four catches for 34 yards (8.5 avg.) and matched his total through 11 games (and his singlegame career high) with a season-high two TDs...Marked his first multi-TD game since Nov. 21, 2005 at Minnesota and tied him with Antonio Freeman for the third-most receiving TDs in franchise history (57)...First TD capped an 11-play, 80-yard drive late in the second quarter...Scored on a 13-yard floater from Rodgers in the right side of the end zone when a blown coverage left him all alone on a corner route, giving the Packers a 21-17 lead just before halftime...Second TD came when he fought free from CB Corey Webster in the corner of the end zone and worked his way back toward Rodgers, catching the ball against the sideline and barely getting his feet down...Play was reviewed and upheld and gave Green Bay a 35-27 lead... Also moved past Gregg and into sole possession of fifth place all-time by appearing in his 188th career game.

## Streaks & Milestones

• The club's all-time leading receiver, now has a team-record 725 catches during his career for 9,897 yards and 57 TDs...The yardage total now ranks No. 1 ahead of James Lofton for the most in team annals...Also ranks tied for third all-time in team history in TD receptions.

- Is tied for fourth in club history with 22 career 100-yard receiving games.
- Reached 50 catches for nine consecutive seasons (2002-10) a team

record – and had over 1,000 yards receiving in six straight seasons (2004-09).

• Ranks first in receptions (340) and yards (4,662) at Lambeau Field.

• Has now also surpassed Lofton for No. 2 all-time in team history for total yards from scrimmage (10,080; 217 rush, 9,897 rec.) and trails only RB Ahman Green (11,048; 8,322 rush, 2,726 rec.).

• A four-time Pro Bowl selection who was credited with an appearance in 2010 despite missing the game to participate in Super Bowl XLV.

## 88 Jermichael Finley, TE, 4th Year, Texas

**2011 Season:** An athletic, explosive playmaker who has returned to the field following a season-ending knee injury in 2010...Presents matchup problems for opposing coordinators and players alike given his exceptional size and speed, and has at times become the focus of opposing defensive schemes early in the 2011 season...Has started 10 of the first 12 games and ranks third on the team with 42 catches for 600 yards (14.3 avg.) and a career-high-six TDs.

▶vs. New Orleans Saints (9/8): Returned to action for the first time since Week 5 of 2010, starting at TE and making three catches for 53 yards (17.7 avg.)...All three of his catches went for first downs...Game-long 20-yard catch came on a back-shoulder throw from QB Aaron Rodgers against S Roman Harper, who had run with him down the numbers.

► at Carolina Panthers (9/18): Led the team in receiving with five catches for 68 yards (13.6 avg.) on the afternoon...Made four of his catches for 51 yards on the team's 11-play, 80-yard TD drive early in the second quarter, their first scoring series of the game...Two of them kept the chains moving on critical third downs, including his long catch of 39 yards deep down the field...On the play, a third-and-7 from the Green Bay 23, released vertically up the seam into an eight-man zone coverage, but broke off his route to work back to the right side of the field toward Rodgers...Caught the ball in front of S Jordan Pugh for a 39-yard gain, his longest reception in the regular season since a 62-yard TD at Minnesota, 10/5/09...Nearly had another of his acrobatic TDs on a fade pattern in the end zone in the third quarter, leapt to secure the ball over CB Captain Munnerlyn, but did not control the ball all the way through after hitting the ground, and it was ruled incomplete.

▶at Chicago Bears (9/25): Started and finished with seven catches for 85 yards (12.1 avg.) and a career-high three TDs against the rival Bears... Became just the second TE in franchise history to catch three TD passes in a single game, joining Keith Jackson, who did so on 9/1/96 at Tampa Bay...Game marked the second multi-TD game of his career (vs. Baltimore, 12/7/09)...First TD came on the team's opening drive of the game when he was split out wide to the left of the formation...Chicago was flagged for offsides, but he stuck with his route, freezing S Brandon Meriweather with a juke move near the goal line, and cutting to the inside to haul in a 6-yard throw from Rodgers to give Green Bay the early lead...Had his game-long 24-yard catch come on a back-shoulder throw early in the second quarter when he was motioned out wide to the right and ran vertically against S Craig Steltz ... Two plays later, cashed in for his second TD to put the Packers up 14-0...On that play, lined up in the right slot and thought it was a called run...Came off the ball attempting to block LB Lance Briggs, but looked back to see Rodgers scrambling to his side and disengaged from Briggs just in time to make a diving catch at the goal line, falling into the end zone...Final TD came early in the fourth guarter when he was again split out wide to the right, releasing inside of CB Tim Jennings on a fade to the end zone...Caught the ball behind Steltz, who was late getting over, to extend the Packers lead to 27-10...Five of his seven receptions in the game went for 10 yards or more, and the only two that did not were his 6 and 7-yard TDs...Now has 21 catches for 270 yards (12.9 avg.) and three TDs in his last three games against Chicago.

►vs. Denver Broncos (10/2): Started the game and despite not having a gaudy statistical performance - three catches for 28 yards (9.3 avg.) - his presence was felt as the focus of Denver's defensive game plan from a coverage standpoint...Drew a double team that allowed WR Greg Jennings to go uncovered and untouched for a 17-yard TD just before halftime...On the play, lined up wide to the right opposite CB Cassius Vaughn, but attracted help in the form of S Brian Dawkins who charged too far over to the side-

line, allowing Jennings a free path to the end zone down the seam...Also showed his continued refinement of chip-blocking techniques, leveling DE Elvis Dumervil before going out on his route on a third-and-13 during the opening drive of the second half...On the play, Rodgers found WR James Jones for a gain of 18 yards on what was an eventual TD drive...Finley was awarded the 'Big Hit' honor for the week from the coaching staff for his effort on the play.

► at Atlanta Falcons (10/9): Had an up-and-down day from a receiving stand point, but hung tough and finished tied for second on the team with four catches for 67 yards (16.8 avg.)...Three of his four catches went for first downs on third-down plays, two of them third-and-longs.

▶vs. St. Louis Rams (10/16): Started and finished with one catch for 20 yards, a reception he made on the offense's opening drive of the game...Also helped create the hole used by RB James Starks on his game-long 15-yard run on a fourth-and-1 early in the second quarter...Pushed S Quintin Mikell to the outside, creating a large hole through left tackle for Starks to convert the first down...Rodgers hit WR James Jones on the following play for a 35-yard TD.

► at Minnesota Vikings (10/23): Held to just two catches for 13 yards, but scored his fourth TD in the third quarter, ultimately the difference in a 33-27 Green Bay win...On the TD, lined up tight to the formation along the line of scrimmage on the right side and ran an out route against LB E.J. Henderson, mirroring a scrambling Rodgers, who had rolled right to escape pressure...Used his speed and athletic ability to separate from Henderson just enough to make a diving catch of Rodgers' throw just in front of the end line in the back of the end zone for the TD...Is now one shy of tying his single-season career high for TDs.

► at San Diego Chargers (11/6): Started and tied for second on the offense with five catches for 44 yards (8.8 avg.), and his career-high tying fifth TD catch of the season (also had five in 2009)...TD capped the Packers' first possession of the game, coming on the first play after a pass interference call gave Green Bay the ball first-and-goal from the San Diego 5-yard line... Motioned to be split out to the right and was matched 1-on-1 with S Steve Gregory...Turned to gain position for the ball that was thrown to his back shoulder, and beat the safety on a jump-ball fade to tie the score at 7-7.

▶vs. Minnesota Vikings (11/14): Posted a team-high 67 receiving yards on three catches (22.3 avg.)...First catch was a 25-yarder that converted a fourth-and-5 with the offense just beyond FG range...Also hauled in a 31-yard pass from QB Matt Flynn in the fourth quarter that set up a TD three plays later to extend the lead to 45-7, the game's final score.

▶vs. Tampa Bay Buccaneers (11/20): Finished with one catch for 30 yards...On the play, turned to adjust to the ball in the air, hauling it in behind S Corey Lynch and securing it tightly to his body with one arm on the way to the ground...The offense would score three plays later to extend the lead to 21-10 late in the second quarter.

► at Detroit Lions (11/24): Made two catches for 38 yards (19.0 avg.)...Saw his game-long 26-yard reception come on the second play of the third quarter when he was split out to the left and matched in single coverage against S Amari Spievey...Ran a fade along the sideline and outjumped the defender, wrestling the ball away near midfield, sparking what was eventually an 11-play, 77-yard TD drive.

► at New York Giants (12/4): Placed second on the team with six catches for 87 yards (14.5 avg.) and his career-high sixth TD...Reached the 600-yard mark in the season's 12th game, joining Paul Coffman as just the second TE in team history to record two 600-yard seasons (also had 676 yards in 2009)...Saw his TD come on a 12-yard play that capped the offense's second drive of the first quarter...On the play, turned a quick-out vertically on what was a second-reaction play that saw Rodgers rolling to his right... Went low to catch a bullet from Rodgers before diving forward into the end zone to tie the score at 7-7...Also threw a decleating "thump" block on DE Dave Tollefson on a fourth-quarter play that allowed Rodgers to roll out and hit WR Jordy Nelson for a 13-yard gain and first down...Saw five of his six catches result in first downs or TDs and his critical 24-yard gain on the first play of the offense's final possession of the fourth quarter enabled and ignited the drive that resulted in a 31-yard game-winning FG by K Mason Crosby as time expired.

#### 10 Matt Flynn, QB, 4th Year, Louisiana State

**2011 Season:** A developing passer enjoying his fourth season as Aaron Rodgers' primary understudy, but appears primed to be a starter at the pro level...Has appeared in just two games in 2011, completing 2-of-3 attempts for 38 yards...Threw three TDs and posted a 100.2 passer rating in his first professional start in Week 15 of 2010 at New England in the absence of an injured Rodgers (concussion).

▶vs. New Orleans Saints (9/8) - at Chicago Bears (9/25): Active, but did not appear in the game.

▶ vs. Denver Broncos (10/2): Saw his first game action of the season when he came on in relief of Rodgers late in the fourth quarter of a 49-23 victory... Was the victim of bad luck when his only pass attempt carromed off the fingertips of WR Randall Cobb and was intercepted by S Rahim Moore.

► at Atlanta Falcons (10/9) - at San Diego Chargers (11/6): Active, but did not appear in the game.

▶vs. Minnesota Vikings (11/14): Came on in place of Rodgers in the fourth quarter of a 45-7 Green Bay win...Took the offense 66 yards in nine plays on his only true possession, ending it with a 3-yard TD run, the first rushing TD of his career.

▶ vs. Tampa Bay Buccaneers (11/20) - at New York Giants (12/4): Active, but did not appear in the game.

## 49 Robert Francois, LB, 2nd Year, Boston College

**2011 Season:** Versatile reserve LB who has spent time at both inside and outside LB positions during his career in Green Bay...Figures in on the various special teams units, having appeared in seven games, posting three coverage tackles...Saw his first significant playing time of the 2011 season in Week 12 when injuries decimated the ILB position, playing the entire second half and recording a key INT in the game...Made his second career start the following week at the N.Y. Giants (Dec. 4) in absence of regular starters Desmond Bishop and A.J. Hawk...Defensively for the season, has nine tackles (seven solo), two passes defensed and the INT.

▶vs. New Orleans Saints (9/8): Opened the season on the active roster for the first time in his career and dressed...Saw action on special teams, but did not record any statistics.

► at Carolina Panthers (9/18): Played on special teams, recording his first tackle of the season in the third phase when he teamed with fellow LB Brad Jones to take down RB Mike Goodson at the Carolina 17-yard line in the fourth quarter.

► at Chicago Bears (9/25): Active, but appeared only on special teams...Made the tackle on the team's first kickoff of the game in the first quarter... Fought off a block from TE Kyle Adams and dropped WR Devin Hester at Chicago's 22-yard line...Also had a decleat block on LS Patrick Mannelly on WR Randall Cobb's 17-yard punt return late in the first quarter, winning the team's "Big Hit" Award for the week. .

▶vs. Denver Broncos (10/2): Posted one tackle in kickoff coverage when he brought down WR Quan Cosby at the Denver 22-yard line in the fourth quarter.

► at Atlanta Falcons (10/9): Appeared in the game on special teams but did not record any statistics.

▶vs. St. Louis Rams (10/16) - vs. Tampa Bay Buccaneers (11/20): Inactive.

▶at Detroit Lions (11/24): Saw his most extended playing time of the season on defense, coming on in relief of an injured A.J. Hawk (calf), finishing the second quarter and playing the entire second half at the 'Buck' LB position...Was the last man standing after fellow reserve LB D.J. Smith had already replaced an injured Bishop, who suffered a calf injury of his own... Finished the game with four tackles (three solo) and made an outstanding play to record his first career INT in the third quarter...Had given up short completions on back-to-plays on the Lions' first drive of the second half... On the next play, dropped into zone coverage in the middle of the field as LB Clay Matthews carried TE Brandon Pettigrew down the seam behind him and to his left...QB Matthew Stafford tried to lead Pettirgrew with a throw over Francois' head, but the LB adjusted and made a leaping INT at the Green Bay 34-yard line...The Packers offense would score a TD on the first play of the ensuing possession on a 65-yard TD pass from QB Aaron Rodgers to WR James Jones that extended the lead to 21-0 against the division-rival Lions.

►at New York Giants (12/4): Started his second career game (first of 2011) as both Bishop and Hawk were inactive with calf injuries...Finished with five tackles (four solo, one for loss) and a pass defensed...Broke up a QB Eli Manning pass intended for TE Jake Ballard on a crossing route late in the second quarter...Undercut the throw and nearly intercepted it, instead knocking it away...Tackle for loss came on the Giants' second drive of the first quarter when he crashed through the line of scrimmage past C Kevin Boothe and dropped RB Ahmad Bradshaw in the backfield for a 1-yard loss.

#### 61 Brett Goode, LS, 4th Year, Arkansas

**2011 Season:** Dependable specialist who has performed flawlessly in each of the team's 65 regular-season and playoff games since being signed on the eve of the 2008 season...Served as the point man for each of K Mason Crosby's 16 successful FG attempts to start the 2011 season, in addition to the seven he made to close the 2010 regular season, which passed Chris Jacke for the most consecutive FGs made in the regular season in team history (17, 1993).

▶vs. New Orleans Saints (9/8): Opened his fourth consecutive regular season as the team's snapper...Snapped for all six PATs and four punts during the game.

► at Carolina Panthers (9/18): Snapped for all of the placements and punts, including Crosby's three successful FGs (37, 19, 34 yards) during the game.

► at Chicago Bears (9/25): Snapped for both of Crosby's successful FGs (from both 37 and 28 yards) and was also a helpful coverage player on punts where the unit downed three and forced a fair catch, limiting the Bears to just two returns.

▶vs. Denver Broncos (10/2): Was successful on the operation of all of Crosby's career-high seven PAT tries and on the lone punt attempt by P Tim Masthay.

► at Atlanta Falcons (10/9): Delivered on each of Crosby's career-high tying four FGs, including his franchise-record-tying 56-yarder in the third quarter.

▶vs. St. Louis Rams (10/16): Overcame what was a particularly windy day with gusts over 30 mph, snapping for all five punts, three extra points, and Crosby's franchise-record-tying 17th consecutive FG conversion, a 32-yard make that opened the game's scoring with 6:53 remaining in the first quarter.

► at Minnesota Vikings (10/23): Centered both a FG and punt operation that had excellent performances inside the Metrodome...Delivered on Crosby's franchise-record 18th consecutive FG, a 39-yarder in the second quarter, and later on his 58-yard make late in the third quarter that now stands as the longest FG in team history...Also executed three snaps on each of Masthay's three punts, all of which landed inside the 20-yard line giving Masthay career-highs in both gross (59.3) and net (55.3) average (min. three attempts).

► at San Diego Chargers (11/6): Snapped for Crosby's successful 47-yard FG that capped the opening drive of the second half and each of his six PAT conversions.

▶ vs. Minnesota Vikings (11/14): Snapped for Crosby's 25-yard FG in the second quarter, all six of his PATs and both of Masthay's punts in what was a sound all-around performance by the Green Bay special teams units.

▶vs. Tampa Bay Buccaneers (11/20: Centered each of Crosby's five successful PATs and delivered four snaps out of the punt formation...One of the snaps came on a punt protection that saw LB Jacob Cutrera come free on a rush and forced Masthay to tuck the ball and carry it 6 yards for a first down to continue the drive.

► at Detroit Lions (11/24): Snapped for each of Crosby's successful FGs (32 and 35 yards) and all three of his PATs...Also centered Masthay's five punts, seeing a season-high four of them be downed inside the Detroit 20-yard line.

► at New York Giants (12/4): Delivered on each of Crosby's five PATs and also his game-winning 31-yard FG as time expired, his first participation in a game-winning kick in his four-year career...Also snapped for each of Masthay's five punts, seeing four of them land inside the 20-yard line, as he became the first punter in franchise history to drop four or more inside

the 20 in back-to-back games...As part of the punt-coverage unit, helped limit the Giants to zero return yards as three were fair caught and two were downed.

## 25 Ryan Grant, RB, 5th Year, Notre Dame

**2011 Season:** Returned to the team after missing the final 15 games and postseason due to an injury (ankle) in 2010 and looks to have resumed his hard-charging form...Has started 10 of the 11 games in which he has appeared, carrying 92 times for 316 yards (3.4 avg.) and catching 12 passes for 106 yards (8.8 avg.), as one-half of an imposing running back tandem that also features second-year man James Starks.

▶vs. New Orleans Saints (9/8): Returned to the field for the first time in almost a year after suffering a season-ending ankle injury in the 2010 season opener at Philadelphia (Sept. 12)...Started the game and carried nine times for 40 yards (4.4 avg.) with a long run of 10 yards...Successfully picked up a blitz ing S Roman Harper on QB Aaron Rodgers' game-long 36-yard completion to WR Jordy Nelson on the offense's opening drive of the first quarter...The drive culminated with a 7-yard TD pass to WR Greg Jennings three plays later.

► at Carolina Panthers (9/18): Carried six times for 25 yards (4.2 avg.) and also added three catches for 14 yards (4.7 avg.), helping to provide balance for what was ultimately a 419-yard offensive output on the afternoon...Combined with Starks, the duo produced 15 carries for 110 yards (7.3 avg.) against the Carolina defense, the offense's first 100-plus yard net rushing output of the young season.

► at Chicago Bears (9/25): Led a productive rushing effort, carrying 17 times for a season-high 92 yards (5.4 avg.), his highest single-game yardage total since the end of the 2009 season when he posted 97 yards in a win over Seattle (12/27/09)...Established the run right away against a formidable Chicago front seven when he charged through the line for a 13-yard gain on the game's opening play...Had five carries of more than 10 yards, three of them coming over a four-play stretch on the offense's second drive of the third quarter, including his game-long 14-yarder...The drive culminated with a 28-yard K Mason Crosby field goal that put Green Bay ahead 20-10.

▶ vs. Denver Broncos (10/2): Inactive with a kidney injury suffered late in the game against Chicago a week prior.

► at Atlanta Falcons (10/9): Started at RB, but carried just seven times for 18 yards (2.6 avg.) and had one reception for six yards...Lost a fumble on a carry on the offense's first possession when CB Brent Grimes hit him right on the ball...Play broke a career-long streak of 333 rushing attempts without losing a fumble, one that dated back to the 2008 season finale (vs. Detroit, 12/28/08)...Was helpful in protection throughout the game, including when he picked up a blitzing CB Kelvin Hayden on Rodgers' 70-yard TD to WR James Jones late in the third quarter that gave Green Bay its first lead at 15-14.

▶vs. St. Louis Rams (10/16): Carried nine times for 25 yards (2.8 avg.) and made two catches for 27 yards (13.5 avg.), including a season-long 15-yarder on a second-quarter scoring drive.

► at Minnesota Vikings (10/23): Totaled nine carries for 29 yards (3.2 avg.) as part of a rushing offense that eclipsed the 100-yard mark for the fifth time in the season's first seven games.

► at San Diego Chargers (11/6): Started and carried four times for 16 yards (4.0 avg.).

▶vs. Minnesota Vikings (11/14): Struggled to get going in the run game, carrying eight times for just 6 yards (0.8 avg.)...Did however contribute as a receiver, making his season-long 17-yard catch midway through the third quarter...Rodgers would find FB John Kuhn on the next play for a 9-yard TD that extended the Packers' lead to 31-7.

►vs. Tampa Bay Buccaneers (11/20: Carried four times for 16 yards (4.0 avg.).. ►at Detroit Lions (11/24): Carried six times for 20 yards (3.3. avg.) and added three catches for 20 yards (6.7 avg.)...Helped sell the run fake on Rodgers' 65-yard play-action TD pass to Jones that extended the Packers' lead to 21-0 in the third quarter.

► at New York Giants (12/4): Carried a team-high 13 times, but netted only 29 yards (2.2 avg.) against a stingy Giants run defense...Posted his season-long 17-yard reception in the third quarter.

# 20 Alex Green, RB, Rookie, Hawaii

**2011 Season:** A promising young weapon who had begun to see his role in the offense increase each week following an early-season Achilles injury...Had appeared in four games, seeing time on special teams and as the No. 3 RB on offense before suffering a season-ending knee injury at Minnesota in Week 7...Placed on injured reserve, Oct. 31.

▶vs. New Orleans Saints (9/8): Saw action in his professional contest, mostly on special teams...Made a good block on WR Randall Cobb's NFL recordtying 108-yard KR-TD, walling off S Isa Abdul-Quddus just long enough to allow Cobb a lane to run through at the beginning of the return...Also caught the action at the tail end of the return and finished off DE Junior Galette, who was still trailing the play.

►at Carolina Panthers (9/18): Listed as a gameday inactive after suffering an Achilles injury in practice on Sept. 16.

►at Chicago Bears (9/25): Inactive.

▶vs. Denver Broncos (10/2): Returned to the gameday lineup in the absence of the injured Ryan Grant (kidney), serving as the top backup at RB and seeing time on special teams during the game...Saw his first action from scrimmage as a pro late in the fourth quarter when the team began resting its starters...Carried three times for 11 yards (3.7 avg.), ripping off an 8-yard run through the left side on his first carry.

► at Atlanta Falcons (10/9): Appeared in the game, mostly on special teams but also briefly on offense where he recorded his first reception as a pro, a 6-yard gain to convert a key third-and-2 late in the first half...Drive resulted in the then-trailing Packers' second FG of the game, tightening the score to 14-6 just before halftime of what was eventually a 25-14 victory.

#### ▶vs. St. Louis Rams (10/16): Inactive.

► at Minnesota Vikings (10/23): Appeared in the game, but suffered a significant knee injury while blocking on the Packers' first kickoff return in the first quarter and did not return...The following day, it was announced that he would miss the remainder of the season due to the injury.

## 95 Howard Green, NT/DE, 7th Year, Louisiana State

**2011 Season:** Massive, well-traveled veteran continues to provide bulk and depth up front...Has appeared in each game, starting two, and has recorded 13 tackles (three solo) as a reserve DL while also serving as an interior protector and rusher on the placement units.

▶vs. New Orleans Saints (9/8): Active, but played only sparingly as the Packers employed their nickel defense featuring only two down linemen for most of the game.

► at Carolina Panthers (9/18): Saw limited snaps for the second consecutive week with the defense in nickel for most of the game.

► at Chicago Bears (9/25): Dressed but appeared only on placement rushes and protections as he did not see any time on defense.

▶vs. Denver Broncos (10/2): Appeared on 17 plays, making two tackles (one solo).

► at Atlanta Falcons (10/9): Saw action on seven defensive snaps, but did not record any statistics...Served as part of the protection unit on each of K Mason Crosby's career-high tying four FGs, including his then franchise record-tying 56-yarder in the third quarter.

▶vs. St. Louis Rams (10/16): Was particularly productive in limited action, being credited with a season-high four tackles (one solo) in 10 plays as part of a defense that did not give up a TD during the game...Occupied two blockers on LB A.J. Hawk's second-quarter sack when Hawk twisted around Green to drop QB Sam Bradford for a 9-yard loss.

►at Minnesota Vikings (10/23): Appeared on a season-high 23 plays and recorded an assisted tackle...Was credited with a QB pressure when he came free from from a block by G Steve Hutchinson to pressure QB Christian Ponder into a throwaway on the Vikings' final drive of the fourth quarter that would ultimately end with a punt...Again served as part of the interior-protection unit for all four of Crosby's successful FG attempts, including his franchise-record 58-yarder in the third quarter.

► at San Diego Chargers (11/6): Saw 21 plays on defense and recorded an assisted tackle.

▶vs. Minnesota Vikings (11/14): Significant part of a defense that limited All-Pro RB Adrian Peterson to just 51 yards on 14 carries (3.6) during the game...Was credited with one assisted tackle and saw increased action in the defense's effort to limit Minnesota's dangerous running game.

▶vs. Tampa Bay Buccaneers (11/20): Started for the first time in 2011 with the defense opening in its base 3-4 alignment against the Buccaneers' powerful rushing attack...Posted two assisted tackles, the first coming when he combined with LB Desmond Bishop to drop RB LeGarrette Blount for a 3-yard loss in the backfield in the second quarter...Tackle behind the line extended the down-and-distance on a red-zone drive that ultimately ended with a FG.

► at Detroit Lions (11/24): Appeared briefly on defense and on special teams but did not record any statistics.

► at New York Giants (12/4): Made his second start of the season, appearing on 25 plays and tallying two tackles (one solo).

#### 50 A.J. Hawk, LB, 6th Year, Ohio State

**2011 Season:** Defensive signal caller and consistent defender who opened the first 11 games of the season at the 'Buck' LB position and is second on the defense with 75 tackles (50 solo), four passes defensed and 1½ sacks...Suffered a calf injury at Detroit in Week 12 and landed on the inactive list for the first time in his career at the N.Y. Giants in Week 13.

►vs. New Orleans Saints (9/8): Started at BLB and recorded five tackles (four solo) in the season opener...Also was featured on a variety of blitzes and was credited with a half-sack and three pressures...Half-sack came on a third-and-4 on New Orleans' first drive of the fourth quarter...Initially attempted to penetrate the line through its right side but with too much traffic, twisted around past LG Carl Nicks and teamed with CB/S Jarrett Bush to drop QB Drew Brees for a 10-yard loss, forcing a punt.

► at Carolina Panthers (9/18): Started at BLB and was credited with three tackles (one solo) and a pass defensed...Broke up a QB Cam Newton pass intended for WR Legedu Naanee over the middle inside the Green Bay 5-yard line late in the fourth quarter.

► at Chicago Bears (9/25): Posted three tackles (all solo), contributing to a stingy run defense that yielded just 13 yards on 12 attempts (1.1 avg.), tied for the fourth-lowest total in team history...Made a third-down stop on RB Matt Forté after a 9-yard completion late in the third quarter...Initially dropped into a deep zone coverage, but changed directions to come up and tackle the elusive RB short of a first down to force a punt...The offense would score on the ensuing drive to extend the lead to 27-10.

▶vs. Denver Broncos (10/2): Made seven tackles (five solo) and deflected a pass that resulted in an INT for S Charlie Peprah in the fourth quarter...On the play, was in coverage of WR Eric Decker and delivered a hit just as the WR tried to haul in the pass, jarring it loose...The ball carromed up into the air and was secured by Peprah, allowing Green Bay to run out the remaining 1:54 on the clock...Also crossed with fellow ILB Desmond Bishop on a cross blitz in the third quarter, occupying blockers to free Bishop for an 8-yard sack.

► at Atlanta Falcons (10/9): Matched his previous week total with seven tackles (five solo), also recording a QB hit and a pass defensed as part of a defense that did not allow a single point beyond the 12:29 mark of the second quarter...Also helped limit RB Michael Turner to just 56 rushing yards on 16 carries (3.5 avg.), including just 20 on six tries in the second half.

▶vs. St. Louis Rams (10/16): Had one of his most active, productive games of recent memory, recording a season-high 13 tackles (seven solo, one for loss) and his first full sack of the season, keying a defense that did not give up a TD for the first time in 2011...Made impactful plays on back-to-back snaps early in the second quarter...On the first, a first-down play at the Green Bay 42-yard line, dropped in coverage and tackled WR Brandon Gibson for no gain at the line of scrimmage after he'd slipped free of CB Tramon Williams' grasp...On the following play, used a delayed rush to the inside, twisting around DT Howard Green, who was engaged with two blockers...Found a huge gap in the middle of the protection and buried QB Sam Bradford for a 9-yard loss to force a third-and-long and an eventual punt...Also had another pressure just before halftime when he twisted with DE Jarius Wynn, shooting past LG Jacob Bell and into the pocket where Bradford was forced to throw the ball away.

► at Minnesota Vikings (10/23): Finished with six tackles (five solo) and a QB hit...Forced QB Christian Ponder into a wide throw on a third-and-12 late in

the second quarter when he brought pressure by blitzing up the middle and slamming into RB Adrian Peterson in the backfield, nearly hitting Ponder and forcing the him to get rid of the ball.

► at San Diego Chargers (11/6): Finished second on defense with seven tackles (four solo) and a QB hit.

▶vs. Minnesota Vikings (11/14): Ranked third on the defense with eight tackles (seven solo).

▶vs. Tampa Bay Buccaneers (11/20): Tallied nine tackles (four solo) and a pass defensed...Made a powerful hit on TE Luke Stocker on the game's fourth play from scrimmage, coming up to drill the TE after a 1-yard completion in the right flat...Two plays later, blitzed between C and RG, beating C Jeff Faine to QB Josh Freeman and batting the QB's arm to cause a wobbly pass to fall incomplete, forcing a punt.

► at Detroit Lions (11/24): Started the game and recorded seven tackles (five solo) and a pass defensed, but sustained a calf injury late in the first half and did not return...Broke up a pass from QB Matthew Stafford intended for TE Brandon Pettigrew on the Lions' first possession, diving in to knock the ball from the TE's grasp...Also was quick to diagnose a screen pass to RB Kevin Smith on the Lions' second possession and knifed through blockers to drop the RB after a gain of just 1 yard.

► at New York Giants (12/4): Missed the first game of his six-year professional career, a streak of 98 consecutive games that came to an end with his being listed as an inactive due to the calf injury suffered the previous week at Detroit.

#### 31 Davon House, CB, Rookie, New Mexico State

**2011 Season:** Rookie fourth-round draft pick who missed parts of training camp and the regular season with injuries...Dressed for the first time in Week 4 vs. Denver (Oct. 2), and made his professional debut at Minnesota (Oct. 23).

▶vs. New Orleans Saints (9/8): Inactive...Was held out during the practice week due to an ankle injury suffered in the preseason finale vs. Kansas City (Sept. 1).

▶at Carolina Panthers (9/18): Inactive.

▶at Chicago Bears (9/25): Inactive.

▶vs. Denver Broncos (10/2): Active for the first time in his young career, but did not appear in the game.

▶at Atlanta Falcons (10/9): Inactive.

▶vs. St. Louis Rams (10/16): Inactive.

► at Minnesota Vikings (10/23): Saw the first regular-season playing time of his young career, appearing on special teams, but did not record any statistics...Was active due to the absence of Sam Shields (concussion), who missed the entire week of practice and was inactive for the game.

▶at San Diego Chargers (11/6) - at New York Giants (12/4): Inactive.

## 85 Greg Jennings, WR, 6th Year, Western Michigan

**2011 Season:** Standout WR who has picked up where he left off with a similar output and productivity that he showed in the second half of 2010 and throughout the team's extended postseason run...Has started each of the first 11 games and has registered a team-leading 65 catches for 929 yards (14.3 avg.) and nine TDs...Yardage total ranks sixth in the NFC and eigth in the NFL, and he ranks sixth in the conference and tied for seventh in the league in receptions...Has eight catches of 25 or more yards through 12 games.

▶vs. New Orleans Saints (9/8): Opened the 2011 season with a bang, posting a team-leading seven catches and 89 yards, also adding a TD...Made his 41st career TD catch, a seven-yard score, to cap the offense's opening drive of the game in the first quarter...TD came when he was split out left in single coverage against CB Patrick Robinson, releasing to the outside at the snap and catching a perfect back-shoulder throw from QB Aaron Rodgers...Executed a similiar, albeit longer play later in the third quarter against CB Jabari Greer...Ran vertically after being split to the right side of the formation and looked back to haul in the 22-yard pass as he fell to the ground away from the defender...Made the catch despite being interfered with on the play, a penalty that was declined.

► at Carolina Panthers (9/18): Finished the game with two catches for 55 yards, the second of which was a 49-yard TD reception on the fifth play of

the second half...On the play, gained an inside release on CB Chris Gamble and was passed off to the responsibility of S Jordan Pugh...Ran vertically with Pugh outside the hashes, losing the safety when he faked to outside and cut inward toward the post...Hauled in the pass inside the 5-yard line and trotted into the end zone for the 42nd time in his career...Has now been on the receiving end of 27 TDs from Rodgers, and their next connection will move the duo into 10th place all time among the most productive TD combinations in team history...Helped produced the game's longest rush later in the third guarter when his collision with S Sherrod Martin pushed the safety just beyond RB James Starks' running lane, allowing him to break into the secondary for a 40-yard gain...Also made a jarring block to help fellow WR Jordy Nelson finish his 84-yard TD that sealed the game for the Packers in the closing minutes of the fourth guarter...Came from the opposite side of the field to get a perfect angle on CB Captain Munnerlyn, who was pursuing Nelson...Leveled Munnerlyn from the side, allowing Nelson to go the final 25 yards and put the Packers ahead 30-16 with 2:26 remaining.

► at Chicago Bears (9/25): Set a new career high with nine catches for 119 yards (13.2 avg.), consistently finding holes in the Bears' noted Cover-2 zone coverages...Stormed out of the gate with catches of 12, 19, 11 and 19 yards on the opening series of the game, accounting for 61 yards on an 80-yard scoring drive that culminated with a 6-yard TD from Rodgers to TE Jermichael Finley...Had six of his catches in the first quarter alone, the most by a Packer since WR Sterling Sharpe recorded the same number vs. Denver on 10/10/93...His game-long 25-yard catch came on a crossing route he ran from the left slot against CB D.J. Moore early in the fourth quarter...The game marked the 20th 100-yard performance of his career, tying WR Antonio Freeman for No. 5 all-time in franchise history, and the 119-yard output moved him past WR Carroll Dale (5,422) and into ninth place all-time on the team's career receiving yardage list.

▶vs. Denver Broncos (10/2): Started and recorded his 21st career 100-yard receiving game, collecting seven catches for 103 yards (14.7 avg.) and a TD...Kicked off the festivities on the offense's first drive of the game in the first quarter when he ran vertically from the left slot past CB Jonathan Wilhite and S Rahim Moore, hauling in a 43-yard pass from Rodgers to the Denver 21-yard line...Catch marked his league-leading 29th of more than 40 yards since 2007, and he joined Nelson and WR Randall Cobb as the first trio of Packers to eclipse the 75-yard mark in the same game since Nov. 4, 2007...Scored a 17-yard TD with 24 seconds remaining before halftime, when he took advantage of a blown coverage and trotted into the end zone untouched, putting Green Bay ahead 28-17 at the intermission.... Joined Donald Driver, James Jones and Nelson as the first WR quartet in team history to all score TDs in the same game, also becoming the first group to accomplish the feat in the NFL since the 1991 season.

► at Atlanta Falcons (10/9): Finished with four catches for 82 yards (20.5 avg.) and a TD, scoring on a 29-yard catch-and-run at the start of the fourth quarter to put Green Bay ahead 22-14, a lead it would never relinquish...On the TD, beat a jam near the line of scrimmage by CB Brent Grimes, breaking toward the middle of the field underneath what was a two-deep safety zone by the Falcons...Caught the ball from Rodgers at the 17-yard line, cutting across the field to evade S Thomas DeCoud and then racing up the opposite sideline past CB Dunta Robinson and S James Sanders before diving into the end zone from the 3-yard line...Marked the 29th time he and Rodgers have connected for a TD, tying them with Brett Favre/Bubba Franks and Arnie Herber/Don Hutson for the eighth-highest total in team history...With his final catch, the 351st of his career, surpassed RB Ahman Green for sole possession of seventh place all-time in team history for career receptions.

▶vs. St. Louis Rams (10/16): Led the offense with six catches for 82 yards (13.7 avg.), with a long of 24...Was held out of the end zone for just the second time in the season's first six games, but made his presence felt with three catches resulting in first downs during the game.

► at Minnesota Vikings (10/23): Led the way once again with a team-high seven catches for 147 yards (21.0 avg.) and a TD...Yardage total was the third-highest single game output of his career...Scored a 79-yard TD on the second play of the second half, when he got behind CB Asher Allen on a go-route down the right sideline...S Husain Abdullah bit hard on a

Rodgers pump-fake, leaving Jennings deep down the field by himself, 15 yards beyond the nearest defender...Trotted the remaining 40 yards for the TD, the fifth longest of his career...Play also made him and Rodgers the seventh most productive TD tandem in team history, despite it being just their fourth season together as starters...Suffered a bruised hand during the game but did not miss any action.

►at San Diego Chargers (11/6): Led the team with six catches for 46 yards (7.7 avg.) and a TD...Made a diving 13-yard catch on a key third down late in the second quarter to extend a drive that culminated in a 16-yard TD from Rodgers to Nelson to give Green Bay a 28-17 halfitme lead... Game-long 21-yard catch came on a second-and-9 late in the third quarter when he ran an out-and-up double-move against CB Quentin Jammer, fully extending his arms to pluck the ball and advance it for a first down on an eventual TD drive...Also drew a defensive holding penalty on Jammer that resulted in a first down on a second-quarter drive...Sixth TD catch of the season came early in the fourth quarter, extending the lead to 45-24, and would be Green Bay's final points of the game...On the play, a 4-yard strike from Rodgers, caught a back-shoulder throw in the right side of the end zone, working against Jammer who had his back turned to the QB.

▶vs. Minnesota Vikings (11/14): Finished with three catches for 32 yards (10.7 avg.) and his seventh TD of the season...Opened the offense's scoring with a 24-yard TD to cap the unit's first possession of the game in the first quarter...Play extended a 7-0 lead that came courtesy of an 80-yard punt return TD by WR Randall Cobb before the offense had possessed the ball in the first quarter.

►vs. Tampa Bay Buccaneers (11/20): Held to a season-low two catches for 6 yards.

► at Detroit Lions (11/24): Bounced back from a challenging game against Tampa Bay and led the way with five catches for 74 yards (14.8 avg.) and his eighth TD of the season...Eclipsed the 6,000-yard receiving mark in his 86th career game, joining WR James Lofton as the second faster to reach 6,000 in franchise history, trailing only WR Sterling Sharpe (84 games)... Scored the game's first points on a 3-yard TD pass from Rodgers in the second quarter...Two plays before the TD, drew a pass interference call against CB Brandon McDonald that set up a first-and-goal from the 1-yard line...Also had 19-yard catches on back-to-back plays on the opening possession of the second half, a drive that culminated with a TD...Game-long 31-yard catch came on a stutter-and-go that he ran along the left sideline against CB Aaron Berry in the fourth quarter.

► at New York Giants (12/4): Led the way with seven catches for 94 yards (13.4 avg.) and his ninth TD of the season...With their 34th scoring hook-up, he and Rodgers moved into fourth place all-time in team history among proudctive TD duos...Also drew a pass interference call against CB Prince Amukamara early in the third quarter, a 20-yard penalty on a drive that he ended with a TD...On the TD play, was split out to the left against Amukamara once again, running straight at the DB before faking to the outside and cutting inward, catching a rainbow from Rodgers in the end zone to cap an 11-play, 80-yard drive that opened the second half and put Green Bay ahead 28-17...Made another of his signature clutch catches on the offense's final possession of the game, a hurry-up drive that culminated with a game-winning 31-yard FG by K Mason Crosby...On the play, caught a quick-out from Rodgers and advanced it quickly up the field, gaining 18 yards to the New York 12-yard line, setting up a more makeable kick that won the game.

#### Streaks & Milestones

• In 2010, became the fifth player in team history to post three straight 1,000-yard receiving seasons, joining WRs James Lofton, Sterling Sharpe, Antonio Freeman, and Donald Driver...His total of 1,265 in 2010 was the 12th highest in club history...Is now also tied for fourth in franchise annals with 22 100-yard receiving games.

• Has 6,151 yards on 387 receptions (15.9 avg.) in his career...Ranks 8th in the team record book in yardage and is seventh in catches.

• Of his 49 career TD catches, 18 have been at least 40 yards in length.

## 43 M.D. Jennings, S, Rookie, Arkansas State

**2011 Season:** Non-drafted free agent player who made the club out of training camp as the team's No. 4 safety...Has been a regular on the

gameday roster following the season-ending neck injury to veteran S Nick Collins, having participated exclusively on special teams in Weeks 2-11. >vs. New Orleans Saints (9/8): Inactive.

► at Carolina Panthers (9/18): Made his NFL debut, appearing only on special teams, but did not record any statistics.

► at Chicago Bears (9/25): Saw action on special teams, nearly blocking a third-quarter punt when he came through clean between C and LG and dove in front of P Adam Podlesh, narrowly missing contact with the ball.

▶vs. Denver Broncos (10/2): Appeared in the game on special teams, but did not record any statistics.

► at Atlanta Falcons (10/9): Appeared in the game on special teams, but did not record any statistics.

▶ vs. St. Louis Rams (10/16): Appeared in the game on special teams, and was credited with his first career special teams tackle when he helped LB D.J. Smith bring down RB Quinn Porter inside the Rams' 20-yard line on a second-quarter kickoff return.

► at Minnesota Vikings (10/23): Saw action on special teams, but was not credited with any tackles.

► at San Diego Chargers (11/6): Saw action on special teams, but did not record any statistics.

▶vs. Minnesota Vikings (11/14): Saw action on special teams, making a great effort by sustaining his block on S Eric Frampton all the way down the field, helping to spring WR Randall Cobb's 80-yard punt return for a TD early in the first quarter..

▶ vs. Tampa Bay Buccaneers (11/20): Appeared on special teams where he was credited with two tackles on the kickoff coverage unit...Also made a good block on S Corey Lynch at the start of Cobb's 55-yard punt return in the fourth quarter.

► at Detroit Lions (11/24): Bested his career high of two special teams tackles from the previous week by tying for a team high with three at Detroit... Recorded all three of his stops on the kickoff team, helping to hold explosive return-man WR Stefan Logan to a long of 33 yards in four attempts. ► at New York Giants (12/4): Appeared in the game on special teams but did

not record any statistics.

## 59 Brad Jones, LB, 3rd Year, Colorado

**2011 Season:** Reserve OLB and productive special teams player, has appeared in 11 games and is tied for second on the team with nine special teams tackles.

▶vs. New Orleans Saints (9/8): Appeared in the game, but was limited to special teams duty and did not record any statistics.

►at Carolina Panthers (9/18): Saw 11 plays on defense, recording two assisted tackles...One of his tackles came early in the second quarter when he stacked TE Jeremy Shockey on a run to his side and joined LB Desmond Bishop in stopping RB DeAngelo Williams after a 1-yard gain...Also posted a team-high three special teams tackles for the third time in his career (also at St. Louis 9/27/09, and vs. Detroit 10/18/09)...Made two tackles on the kickoff team and one in punt coverage, including when he teamed with TE Ryan Taylor to drop WR Armanti Edwards after a 7-yard punt return in the first quarter...Also combined with fellow LB Robert Francois to stop RB Mike Goodson at the Carolina 17-yard line on a fourth quarter kickoff.

► at Chicago Bears (9/25): Saw action on special teams and was credited for a tackle in punt coverage when he stopped WR Devin Hester following a 21-yard return in the first quarter...In coverage on both punts and kickoffs, helped limit Bears' explosive returners to just two punt returns netting 30 yards (15.0 avg.) and three kickoff returns for 64 yards (21.3 avg.).

▶vs. Denver Broncos (10/2): Inactive after missing the week of practice with a hamstring injury suffered at Chicago a week prior.

► at Atlanta Falcons (10/9): Appeared in the game on special teams, but did not record any statistics.

▶vs. St. Louis Rams (10/16): Played on special teams, and maintained his tie for the team lead, by adding his fifth coverage tackle of the season on a second-quarter kickoff.

► at Minnesota Vikings (10/23): Saw eight plays on defense but figured more prominently on special teams, where he contributed to coverage units that helped Green Bay win the field position battle by 122 yards and limited the Vikings to an average starting position at their own 20-yard line on 11

possessions.

► at San Diego Chargers (11/6): Appeared on special teams and briefly on defense...Earned a special teams game ball and was credited with a tackle in punt coverage when he took down WR Patrick Crayton at the San Diego 31-yard line before the Chargers started their final drive of the game with 1:05 remaining.

▶vs. Minnesota Vikings (11/14): Appeared on special teams and also on defense late in the game...Recorded a special teams tackle and was part of coverage units that limited the Vikings to a total of 69 return yards on a combined six returns (four kickoff, two punt)...Also made a well-sustained block upfield on LB Larry Dean on WR Randall Cobb's 80-yard punt return TD that gave Green Bay a 7-0 lead early in the first quarter.

▶vs. Tampa Bay Buccaneers (11/20): Saw action both in his regular special teams duty and on defense in a limited rotation at OLB...Tallied his seventh special teams tackle of the season when he brought down WR Sammie Stroughter at the Tampa Bay 18-yard line early in the second quarter...Also recorded a solo tackle on defense.

► at Detroit Lions (11/24): Appeared both on special teams and briefly on defense, recording a tackle in each phase...Eclipsed his previous career high (8, 2009) with his ninth coverage tackle of the season, this one coming as a member of the kickoff team.

► at New York Giants (12/4): Played exclusively on special teams and did not record any statistics, but was part of the punt coverage team that held the Giants without any returns in five attempts.

## 89 James Jones, WR, 5th Year, San Jose State

**2011 Season:** Another of the talented, maturing weapons in Green Bay's offensive stable, he adds depth and big-play ability to a dynamic receiving corps...Has appeared in all 12 games and ranks sixth on the team with 24 catches for 450 yards (18.8 avg.) and five TDs, having seen his breakout 2011 performance come in Week 5 at Atlanta, where he led the team with five catches for 140 yards (28.0 avg.) and a TD.

▶vs. New Orleans Saints (9/8): Played in the game, but recorded just one catch for 1 yard.

► at Carolina Panthers (9/18): Saw action on offense, making a 15-yard catchand-run on the offense's opening drive of the game, his lone reception.

► at Chicago Bears (9/25): Had four catches for 24 yards (6.0 avg.), with a long catch of 13...Made a good block on CB Tim Jennings after lining up wide to the right and seeing QB Aaron Rodgers connect with WR Randall Cobb at the snap of the ball near the line of scrimmage...Block gave Cobb a lane as he picked up 13 yards on the play.

▶vs. Denver Broncos (10/2): Made his most significant receiving contributions of the season to that point, making three catches for 48 yards (16.0 avg.) and his first TD of 2011, a 16-yard strike from Rodgers late in the third quarter...On the play, released to the outside against CB André Goodman but curved the route back in toward the post, catching the ball from Rodgers just shy of the end line in the back of the end zone...Joined Driver, Jennings and Jordy Nelson as the first WR quartet in team history to each score a TD in the same game, and became the first group to do it for any team in the NFL since the 1991 season (Houston Oilers).

► at Atlanta Falcons (10/9): Led the team in receiving with a career-high 140 yards on five catches (28.0 avg.), including a 70-yard TD, his fourth TD of more than 65 yards in his career...On the play, released from the right slot and found himself matched in one-on-one coverage against S Thomas DeCoud deep in the secondary...Turned DeCoud around with a move to the inside, catching the ball from Rodgers inside the Atlanta 45-yard line and going the rest of the way for the TD to give Green Bay its first lead, 15-14...Yardage output bested his previous career high of 132 yards at Jacksonville, Dec. 14, 2008.

▶vs. St. Louis Rams (10/16): Finished with just one catch, but made it count as the reception went for a 35-yard TD in the second quarter...On the play, lined up to the right against CB Justin King and dragged a backside post across the hashes in-step with a bootlegging Rodgers, who had rolled to his left...Separated from King near the end zone and hauled in a perfect ball from Rodgers beyond the goal line, the offense's first TD of the game and first of three consecutive TD drives of the quarter...Play marked the third consecutive game in which he has caught a TD pass, the first and longest

#### such streak of his career.

▶at Minnesota Vikings (10/23): Placed second on the team with four catches for 63 yards (15.8 avg.)...His longest catch came on a TD drive in the third quarter when he was split out to the right and ran a deep in, in front of S Husain Abdullah...Caught the ball and spun away from Abdullah a tthe 19, getting all the way to the Vikings 6-yard line on what was a 27-yard pickup...The offense would score a TD two plays later to extend the lead to 27-17...Also drew a pass-interference call against CB Asher Allen on a drive in the second quarter that resulted in a 39-yard FG by K Mason Crosby.

► at San Diego Chargers (11/6): Saw his lone catch go for a 21-yard TD to extend the Packers' lead to 38-24 early in the fourth quarter...On the play, was split out to the left side of the formation and ran a stutter-and-go against CB Marcus Gilchrist, hauling in a rainbow from Rodgers as he crossed the goal line for his fourth TD of the season.

▶vs. Minnesota Vikings (11/14): Made one catch for 9 yards, converting a third-and-2 on a drive that ended four plays later with a 4-yard TD from Rodgers to Nelson that extended Green Bay's lead to 38-7.

▶vs. Tampa Bay Buccaneers (11/20): Appeared in the game both on offense and special teams but was held without a reception for the first time since Week 1...Drew an illegal contact penalty against CB E.J. Biggers on a third-quarter incompletion that resulted in an automatic first down for the offense...Helped block for Cobb's 55-yard punt return in the fourth quarter, initially sealing RB Kregg Lumpkin at the start of the return..

► at Detroit Lions (11/24): Led the team in yardage with 94 yards on three catches (31.3 avg.), and his career-high tying fifth TD of the season, a 65-yard exclamation point that extended the Packers' lead to 21-0 in the third quarter...On the play, ran a post against CB Brandon McDonald, as Rodgers ran a play-action fake to RB Ryan Grant, drawing up S Chris Harris and all three Detroit LBs...Gained a stride on McDonald and caught the ball inside the Detroit 40, cutting across the field diagonally, outrunning the trailing defenders to the end zone...Became the fourth player on the team to eclipse the five-receiving TD plateau in 2011, just the second time in franchise history that a Green Bay team accomplished that feat, and is the only player on the current roster to have scored at least five TDs in each of the last three seasons...Earlier in the game, drew a defensive pass interference on CB Eric Wright on a third down during the first drive of the second quarter to move the chains.

► at New York Giants (12/4): Appeared on both offense and special teams, but did not record any statistics.

## 30 John Kuhn, FB, 6th Year, Shippensburg

**2011 Season:** Steady, veteran utility player who continues to produce both as a blocker, ball carrier and receiver on offense, and also as a core player on special teams...Has appeared in all 12 games, with three starts at FB, having carried 16 times for 27 yards (1.7 avg.) and four rushing TDs, also adding 12 catches for 56 yards (4.7 avg.) and two receiving scores... Is the only player on the team to have recorded both a rushing and receiving TD so far this season and the first Packer to have both in four straight seasons since RB Ahman Green did so from 2001-04.

▶vs. New Orleans Saints (9/8): Short-yardage hammer carried twice for five yards in the season opener, scoring the team's final points on a 1-yard TD with 11:50 remaining in the fourth quarter...Took the handoff from QB Aaron Rodgers and charged forward between C and RG, going untouched into the end zone for his seventh career rushing TD...Also added two receptions for seven yards...On special teams, made one of the plays of the game when he helped keep WR Randall Cobb from hitting the ground after spinning out of a hit on a third quarter kick return...Held Cobb up and redirected his balance, allowing him to advance the ball another 70-plus yards for a TD, tying the NFL record with a 108-yard KR-TD.

► at Carolina Panthers (9/18): Started at FB and made his typically impactful, if not always publicized contributions on both offense and special teams... Continued to be a productive weapon near the goal line, again scoring on a 1-yard run up the middle for the team's first points in the second quarter...Also had a pair of good blocks on explosive plays...The first came on RB James Starks' 40-yard jaunt in the third quarter...Out of a three-man backfield with TE Tom Crabtree also serving as a FB, led the way through the right side of the line, covering up LB Thomas Davis and allowing Starks to make his way into the secondary untouched...On Rodgers' 84-yard TD pass to WR Jordy Nelson late in the fourth quarter, stayed in to block on a play-action fake to Starks and teamed with the RB to pick up a blitzing S Charles Godfrey...The score put Green Bay ahead 30-16 with 2:26 remaining...Also added one reception for seven yards.

▶at Chicago Bears (9/25): Had one catch for 7 yards and was an integral part of the blocking unit that cleared the way for RB Ryan Grant's 92-yard day...Consistently made it to the linebacker level to joust with standout LBs Lance Briggs and Brian Urlacher...Made a good block on Urlacher on an 11-yard run by Grant early in the third quarter...Was also credited with a tackle in punt coverage when he helped bring down the explosive WR Devin Hester, who the unit limited to just one return during the game. ▶vs. Denver Broncos (10/2): Had one carry for 3 yards and one reception for 5 yards, also contributing as a blocker on key plays through the game... Stayed in as part of an eight-man protection on Rodgers' 50-yard TD strike to Nelson, and teamed with TE Tom Crabtree to wall off DE Robert Ayers to give Rodgers time to throw downfield...Lone carry came on a third-and-1 that he successfully converted in the third quarter, leading to a Rodgers 8-yard TD run two plays later...Also had an excellent lead block on standout LB D.J. Williams on Starks' game-long 22-yard run in the fourth guarter.

► at Atlanta Falcons (10/9): Made one catch for 6 yards, but did not carry the ball...Stayed in to protect against a 5-man pressure on a first-and-10 late in the third quarter, picking up a blitzing LB Curtis Lofton, allowing Rodgers to find WR James Jones for a 70-yard TD that put the Packers ahead 15-14, their first lead of the game...Also picked up LB Stephen Nicholas following a play-action fake on Rodgers' 29-yard TD hookup with WR Greg Jennings.

▶ vs. St. Louis Rams (10/16): Carried the ball twice in short-yardage situations, gaining just a yard on the two combined rushes...As usual, was dependable as a blocker and early in the in the second quarter, spun and flattened LB James Laurinaitis in the hole between LG and LT, freeing Starks for his game-long 15-yard carry...Rodgers found Jones for a 35-yard TD on the following play, the Packers' first TD of the game.

► at Minnesota Vikings (10/23): Finished with one carry for 1 yard and had his lone catch go for a 2-yard TD to kick off Green Bay's scoring in what was a 33-27 win...On the play, lined up at FB and released through the middle of the line of scrimmage on a quick out to the left...Found a hole in a zone between LB Erin Henderson and S Husain Abdullah and caught a bullet from Rodgers just inside the goal line, his first receiving TD of the season and the seventh of his career...Also had a key block on RB Ryan D'Imperio to free WR Randall Cobb further up the sideline on his season-long 42-yard punt return that set up a TD early in the third quarter.

► at San Diego Chargers (11/6): Had one catch for 4 yards and converted his lone short-yardage rushing opportunity when he plowed forward for 2 yards on a third-and-1 just before the two-minute warning of the first half...The offense scored a TD six plays later to extend the lead to 28-17 at halftime...Also was helpful as a blocker, staying in on Rodgers' game-long 64-yard completion to Nelson early in the fourth quarter, teaming with Crabtree to block LB Darryl Gamble while Rodgers bootlegged out to the right side...Also picked up his second special teams tackle of the season on the punt-coverage unit.

▶vs. Minnesota Vikings (11/14): Made two catches for 9 yards (4.5 avg.), including his career-high tying second receiving TD of the season in the third quarter...TD came from nine yards out, extending the Packers' lead to 31-9, the eighth receiving TD of his career.

►vs. Tampa Bay Buccaneers (11/20): Had a handful of meaningful, if not statistically glamorous contributions in a hard-fought victory...Lone rush came on a goal-line carry in the fourth quarter that he took behind center and bulled over LB Adam Hayward on his way into the end zone for a 2-yard TD, his third rushing TD of the season and ninth of his career...Made a clutch recovery of an onside kick attempt late in the fourth quarter, emerging from a pile with the ball to maintain possession with the Packers clinging to a 28-26 lead with under five minutes remaining in the game...On the ensuing drive, made an excellent pickup of a blitzing CB Ronde Barber, allowing Rodgers time to find Nelson for a 40-yard TD that extended the lead to 35-26, sealing the game for Green Bay...Also made one reception during the game.

► at Detroit Lions (11/24): Finished with a season-high five carries for 5 yards and his career-high-tying fourth rushing TD of the season...TD came on a 1-yard plunge off of RT when he followed a lead block by NT B.J. Raji who lined up in the backfield...Extended the lead to 14-0 and capped an 11-play, 77-yard drive to open the second half...Also added a season-long 10-yard reception.

► at New York Giants (12/4): Carried twice for 7 yards (3.5 avg.) and contributed in protection against an aggressive Giants' front...Picked up and made an excellent block on blitzing LB Michael Boley on Rodgers' 20-yard TD pass to Jennings to cap the opening drive of the second half.

## 70 T.J. Lang, G, 3rd Year, Eastern Michigan

**2011 Season:** First-year starter at LG regarded as a physical player with good athleticism and the nastiness required to play on the interior at the pro level...Has held his own in his first 12 games, blocking for the league's No. 1-ranked scoring offense (35.0 ppg.), No. 4 yardage offense (405.3 ypg.) and No. 1-rated passer (125.3).

▶vs. New Orleans Saints (9/8): Made his first career start at LG, also his first start at any position since late in the 2009 season when he filled in at LT... Had a solid performance up front, helping the unit generate 399 yards of total offense and score 35 of the team's 42 points, the second most in a season opener in franchise history...Made one of his better plays in protection when he picked up a blitzing LB Jonathan Casillas to allow QB Aaron Rodgers time to hit WR Randall Cobb for a 32-yard catch-and-run TD later in the first quarter...Also executed a good block on RB James Starks' 17-yard TD run in the second quarter, quickly making his way out to the second level to account for LB Jonathan Vilma, allowing Starks additional time to break tackles and score.

▶at Carolina Panthers (9/18): Fared well on the interior for the second consecutive week, helping protect for another 300-yard passing day by Rodgers and a 5.9-yard average per carry in the running game...Made a sound block on NT Sione Fua on Starks' game-long 40-yard carry in the third guarter...C Scott Wells passed Fua off and he successfully spun him away from the play, allowing Starks to come through the line untouched. ▶at Chicago Bears (9/25): Helped clear the way for a 392-yard output, producing a balance between both run and pass against the formidable Chicago defense...Line allowed just two sacks of Rodgers in 40 dropbacks and also created consistent running lanes for RB Ryan Grant to rush for 92 yards on 17 carries (5.4 avg.)...Made an excellent block at the second level on LB Lance Briggs on Grant's game-long 14-yard run early in the third quarter...Also had an impressive blitz pick-up on Rodgers' 24-yard completion to TE Jermichael Finley early in the second quarter...At the snap, helped C Scott Wells with DT Anthony Adams, but turned to pick up a blitzing LB Brian Urlacher, allowing Rodgers just enough time to release the ball.

▶vs. Denver Broncos (10/2): Part of a protection unit that allowed for 507 yards of total offense and six TD drives en route to a 49-23 victory over Denver...Line yielded just two sacks (none of which were charged to him) and also blocked for a healthy 4.0-yard average per carry in the run game... Had a pair of blocks on Starks' game-long 22-yard run early in the fourth quarter, starting in combination with Clifton against DT Kevin Vickerson and extending to the LB level to block LB Von Miller, freeing Starks into the secondary.

► at Atlanta Falcons (10/9): Helped maintain continuity for an OL that played most of the game with young backups at each of the tackle positions due to injuries to starters Bryan Bulaga and Clifton...Admirable performance allowed Rodgers to complete 26-of-39 for 396 yards and two TDs in a come-from-behind 25-14 road win over the Falcons...Had a nice play in protection when he teamed with Wells to block DT Peria Jerry on Rodgers' 70-yard TD pass to WR James Jones...Also contributed to another scoring play when he walled off DT Jonathan Babineaux on Rodgers' 29-yard TD pass to WR Greg Jennings on the first play of the fourth quarter.

▶vs. St. Louis Rams (10/16): Had yet another sound day in protection, allowing Rodgers to throw for 300 yards and three TDs while only being sacked once on the afternoon...Blocked out on DE James Hall, allowing LT

Marshall Newhouse to pick up a blitzing LB Chris Chamberlain on Rodgers' career-long 93-yard TD to WR Jordy Nelson in the second quarter...Play marked the fourth longest completion in team history.

► at Minnesota Vikings (10/23): Had one of his better games against a talented Vikings front, allowing Rodgers time to eclipse the 300-yard passing plateau for the sixth time in seven games while also recording the second-highest passer rating of his career (146.5)...Part of an offensive line that helped burn the final 2:30 off the game clock in the fourth quarter with a "four-minute" situational drive that saw Starks gain 55 yards on six carries...Sealed the backside with a block on LB Erin Henderson on Starks' 15-yard burst on the first play of the drive, one that also featured runs of 20 and 13 yards before the Packers kneeled on the ball...Also served on the protection unit for all four of K Mason Crosby's FG attempts, including his franchise record 58-yarder in the third quarter.

► at San Diego Chargers (11/6): Helped key an efficient offensive effort that netted 31 points on five scoring drives...Allowed Rodgers time to complete 21-of-26 for 247 yards and four TDs, his NFL record eighth consecutive game with a 110-plus QB rating...Got great movement on DT Tommie Harris, pushing him well to the right on Starks' game-long 20-yard carry off LG in the second quarter...On Rodgers' 25-yard scramble late in the second quarter, started by blocking DT Tommie Harris to the inside and then helped RG Josh Sitton on DT Cam Thomas, freeing the QB for the third-longest rush of his career.

▶vs. Minnesota Vikings (11/14): Part of another impressive effort by an offense that netted 38 points and put together a streak of four consecutive TD drives in the second half...Allowed Rodgers to complete 23-of-30 attempts for 250 yards and four TDs, becoming just the second QB in league history to post three consecutive games (min. 15 attempts) with a 140-plus passer rating (140.1).

▶vs. Tampa Bay Buccaneers (11/20): Helped control the Tampa front, as the line allowed just two sacks during the game...Allowed Rodgers to break the NFL record with his 10th consecutive 110-plus rating game, as he guided five TD drives to help the offense meet its league-leading scoring average and outscore Tampa en route to a 35-26 victory.

►at Detroit Lions (11/24): Helped silence an aggressive, powerful Detroit front, allowing Rodgers to complete 22-of-33 for 307 yards and become the first QB in NFL history to post a 100-plus QB rating in 11 straight games...Offensive line allowed just one negative yardage sack (the other was a zero-yard scramble) and helped Green Bay mount a 24-0 lead through three quarters...Help sell the run-fake and the maintain his set against DT Corey Williams on Rodgers' 65-yard play-action TD pass to WR James Jones that extended the lead to 21-0 in the third quarter.

► at New York Giants (12/4): Had a solid day in protection against a deep and talented Giants defensive line, allowing Rodgers to complete 28-of-46 attempts for 369 yards and four TDs in a hostile road environment... Rodgers set single-season franchise records for 300-yard games (eight) and three or more TD passes (nine) and was sacked just twice during the game...Identified and made a good pick-up of a blitzing LB Jacquian Williams on Rodgers' 20-yard TD throw to Jennings that capped an 11-play, 80-yard TD drive to open the second half.

## 57 Jamari Lattimore, LB, Rookie, Middle Tennessee State

**2011 Season:** An upside prospect and one of three non-drafted free agents to make the club out of training camp...Put together an impressive preseason after making the conversion from collegiate DE to OLB... Has appeared in five games, almost exclusively on special teams, having recorded three tackles on the various coverage units.

▶vs. New Orleans Saints (9/8): The first non-drafted rookie to see game action for the Packers in 2011, made his NFL debut on special teams in the season opener...Made an excellent block on WR Randall Cobb's NFL record-tying 108-yard KR-TD, when he flattened LB Will Herring at the beginning of the return...Also appeared on the coverage units but did not record any statistics.

► at Carolina Panthers (9/18): Appeared on special teams, notching his first career tackle on the game's opening kickoff, when he weaved his way through traffic and off of a block to drop RB Mike Goodson at the Carolina 15-yard line.

► at Chicago Bears (9/25): Made two tackles in kickoff coverage and was awarded a special teams game ball as he helped limit the Bears returners to a 21.3-yard average on three returns...Fought his way through a double team on the team's first kickoff of the first quarter, forcing his way into the return path of WR Devin Hester who tried to hurdle him and was tackled by LB Robert Francois...Following the Packers final TD early in the fourth quarter, covered the ensuing kickoff and came through clean to drop WR Johnny Knox at the Chicago 17-yard line after only a 13-yard return...Also saw his first scrimmage action of the season on the final three plays of the game when LB Clay Matthews was removed (coach's decision).

▶vs. Denver Broncos (10/2): Inactive (shoulder).

► at Atlanta Falcons (10/9): Returned to action, appearing exclusively on special teams, but did not record any statistics as the Falcons were limited to just two returns (one punt, one KO) during the game.

▶vs. St. Louis Rams (10/16): Appeared in the game on special teams but did not record any statistics.

► at Minnesota Vikings (10/23): Aggravated the shoulder injury against St. Louis and missed the game, listed as a gameday inactive.

▶at San Diego Chargers (11/6) - at New York Giants (12/4): Inactive.

#### 22 Pat Lee, CB, 4th Year, Auburn

**2011 Season:** Maturing defender who provides depth in the secondary and is a regular on special teams...Has played in all 12 games, primarily on special teams, where he is now tied for second on the team with a career-high nine tackles on the coverage units.

▶vs. New Orleans Saints (9/8): Saw most of his playing time on special teams, but was also used on 12 defensive snaps late in the game following an injury to CB Tramon Williams (shoulder)

► at Carolina Panthers (9/18): Played exclusively on special teams and did not record any statistics.

► at Chicago Bears (9/25): As a gunner in punt coverage, played a critical role in allowing just two returns during the game as the unit downed three kicks and forced a fair catch...Downed a 45-yard, third-quarter punt by P Tim Masthay at the Chicago 2-yard line late in the third quarter.

▶vs. Denver Broncos (10/2): Appeared in the game on special teams, making two tackles in kickoff coverage, and also playing an integral role on a successful surprise onside kick attempt late in the first quarter...On the play, charged forward from the right side of the kickoff formation, effectively blocking S Quinton Carter and knocking him far enough backwards that WR Jordy Nelson was able to secure the ball and retain possession for Green Bay...The offense went 53 yards in seven plays for a TD to extend the lead to 21-3.

► at Atlanta Falcons (10/9): Appeared in the game, strictly on special teams and shared a tackle on Atlanta's lone punt return.

▶vs. St. Louis Rams (10/16): Appeared in the game on special teams but did not record any statistics.

► at Minnesota Vikings (10/23): Made his fourth coverage tackle of the season as a gunner on the punt team late in the first quarter...Beat CB Asher Allen down the field, allowed CB Marcus Sherels to field the ball cleanly, but closed instantly to wrap the returner up at the Minnesota 10-yard line... The Vikings were also flagged for an illegal block on the play, backing their drive origin up to their own 5-yard line...Also down Masthay's 64-yard punt at the Minnesota 2-yard line later in the fourth quarter after CB/S Jarrett Bush swatted the ball backwards to keep it from going into the end zone... The negative field position had a direct effect on Minnesota's drive, one that ultimately ended with a punt that allowed Green Bay to run out the remaining clock.

► at San Diego Chargers (11/6): Appeared in the game on special teams but did not record any statistics.

▶vs. Minnesota Vikings (11/14): Help key a dominant special teams performance, posting a season-high three tackles on coverage units that limited Minnesota to 69 total return yards on six total returns (four kickoff, two punt) and also helped spring WR Randall Cobb for an 80-yard punt return TD early in the first quarter.

▶vs. Tampa Bay Buccaneers (11/20): Recorded two tackles on special teams for the second consecutive week, making both on kickoff coverage where he twice brought down WR Sammie Stroughter.

► at Detroit Lions (11/24): Appeared in the game on special teams but was penalized for a personal foul just before halftime and was disqualified from the game.

►at New York Giants (12/4): Played on special teams and although he did not add to his tackle total, he played a critical role as a punt-team gunner, consistently beating blockers down the field and helping to keep the Giants from returning any of Masthay's five punts...Masthay became the first player in franchise history to land four or more punts inside the 20-yard line in back-to-back games since the stastic began being recorded in 1976.

#### 8 Tim Masthay, P, 2nd Year, Kentucky

**2011 Season:** Second-year specialist who appears to be finding his groove in the second half of 2011, similar to his strong finish down the stretch in 2010...Has had more limited opportunities this season given the success of the NFL's top scoring offense, but has punted 41 times for 1,847 yards, a 45.0-yard gross average (36.9-yard net), dropping 16 inside the 20.

▶vs. New Orleans Saints (9/8): Punted four times for 170 yards and a 42.5yard average, but saw his net numbers decimated by a 72-yard TD return by RB Darren Sproles...With 1:16 remaining in the fourth quarter, had a near-perfect end-over-end kick caught by CB/S Jarrett Bush at the NO 1-yard line, but Bush's foot was touching the goal line and the play was ruled a touchback.

► at Carolina Panthers (9/18): Punted three times for 116 yards (38.7 avg., 35.0 net), with a long of 47...Pinned the Panthers at their own 13-yard line on a second quarter punt that was fair caught by WR Armanti Edwards... Kick was his first to be downed inside the 20-yard line on the young season and the ensuing drive resulted in an INT by CB Charles Woodson.

► at Chicago Bears (9/25): Had a productive day, limiting Chicago to just two returns, while having three punts downed and forcing a fair catch...Used mostly Aussie-style kicks, emphasizing hang time to allow the coverage unit time to get down the field to contain the explosive Devin Hester... In total, punted six times for 229 yards (38.2 avg.) and a net average of 33.2...His lone inside-the-20 kick came in the third quarter when CB Pat Lee downed a 45-yarder at the Chicago 2-yard line.

▶vs. Deriver Broncos (10/2): Due to the offensive profiency that resulted in six TD drives, was limited to a regular-season career-low one punt for 49 yards.

► at Atlanta Falcons (10/9): Punted twice, only one of which was returned by explosive Pro Bowl return man Eric Weems, who gained just 3 yards on his lone attempt...Other kick was fair caught by Weems at the Atlanta 16-yard line, beginning a drive that ultimately resulted in an INT for Green Bay...Also served flawlessly as the holder for K Mason Crosby's careerhigh tying four FGs, including his franchise record-tying 56-yarder in the third quarter.

▶vs. St. Louis Rams (10/16): Punted five times for 222 yards (44.4 avg.), including a career-long 67-yarder in the fourth quarter that was the longest by a Green Bay player since Jon Ryan's 72-yarder vs. Detroit on Dec. 30, 2007...First punt was downed inside the St. Louis 20-yard line for a fair catch in the first quarter...Also recorded his first special teams tackle of the season when he took down WR Austin Pettis after a 39-yard return early in the fourth quarter.

► at Minnesota Vikings (10/23): Set career highs in both gross (59.3) and net (55.3) averages (min. three attempts), landing a season-high three punts inside the 20-yard line, helping to limit Minnesota to an average starting position at their own 20 on 11 possessions...Net average was the highest by a Packer with three or more attempts since the NFL began tracking net punting average in 1976...Was also the highest gross average by a Green Bay punter with three or more attempts since Don Chandler's 59.7 mark on Oct. 10, 1965...Longest kick of the game was his 65-yarder early in the fourth quarter ...Most critical of his kicks was a 64-yarder that came late in the fourth quarter when the Packers punted from their own 34-yard line holding a narrow 33-27 advantage...Masthay had to rush to get the ball off as it was nearly blocked by DE Everson Griffen...Boomed the ball deep in Vikings territory and benefited from a roll that took it all the way to the Minnesota 2-yard line where they were forced to start a drive that ultimately ended in a punt and was the last time they possessed the ball.

► at San Diego Chargers (11/6): Was not asked to punt until the fourth quarter, but again came through when called upon, with two attempts for 108 yards, a 54.0 avg. (42.5 net)...Got both kicks off in the face of intense pressure as San Diego attempted to fight their way back late in the contest... Also held for Crosby's successful 47-yard FG.

▶vs. Minnesota Vikings (11/14): Punted twice for 99 yards (49.5 avg., 43.0 net), limiting Minnesota to just 13 return yards.

▶vs. Tampa Bay Buccaneers (11/20): Had three punts for 163 yards (54.3 avg., 42.3 net), landing one inside the 20 and seeing one roll through the end zone for a touchback...Also recorded his first career carry, tucking the ball to keep it from being blocked on the Packers' first possession of the game...On the play, LB Jacob Cutrera came free on a rush, forcing Masthay to pull it down and run...Cutrera punched the ball out, but Masthay recovered it in stride and advanced 6 yards for a first down... The offense assumed the possession and scored a TD 10 plays later to take an early 7-0 lead...Had his final punt downed by CB/S Jarrett Bush at the Tampa Bay 9-yard line late in the third quarter, his eighth kick to land inside the 20 in 2011.

► at Detroit Lions (11/24): Punted five times for 207 yards (41.4 avg., 37.8 net), dropping a season-high four punts inside the Detroit 20-yard line, a key factor in the Packers winning the game's field position battle by more than 150 yards...Average starting position for the Lions following his five punts was their own 16-yard line and he was instrumental in limiting explosive return man WR Stefan Logan to just one return that resulted in a 2-yard loss.

► at New York Giants (12/4): Punted five times for 221 yards (44.2 avg., 44.2 net), landing four of his kicks inside the 20-yard line for the second consecutive week, and not allowing the Giants a single return...Became the first punter in franchise history to drop four or more punts inside the 20 in back-to-back games since the statistic began being recorded in 1976... Game marked the second time in his career that he did not allow a return (at Atlanta, Nov. 28, 2010, two att.)...The Giants' average starting position following his five punts was at their own 13-yard line and their possessions that followed his punts ended with an INT, three punts of their own and a FG...Best kick came late in the third quarter when his 49-yard boot was downed by Bush at the Giants' 1-yard line.

## 52 Clay Matthews, LB, 3rd Year, Southern California

**2011 Season:** Dynamic All-Pro defender who has continued to punish opposing offenses in 2011, both as a pass rusher, against the run at the line of scrimmage and in coverage where he has set new career highs with two INTs and eight passes defensed...Has started all 12 games at LOLB and has 49 tackles (36 solo), leads the team with six sacks, also tying for the team lead with two forced fumbles.

▶vs. New Orleans Saints (9/8): Started at his familiar LOLB post, recording five tackles (three solo, one for loss), and was a integral part of a shortyardage defensive stand to help preserve a victory in the season opener for the second consecutive year...Was also credited with five QB hits and a pressure by the coaching staff...Tackle for loss came on an impressive play when he beat what was a designed double team...Got a strong initial punch on RT Zach Strief, freeing himself up to bounce TE David Thomas backwards and then met RB Mark Ingram in the backfield for a 2-yard loss...Forced a turnover on downs late in the third quarter when he made a move to beat Strief, penetrating the backfield and teaming with DE Jarius Wynn to pressure QB Drew Brees into throwing the ball away on fourth down...On the game's final play, got clear of T Charles Brown and fought off a block from Thomas to lay the initial hit on Ingram at the goal line...Got help from S Morgan Burnett, stopping Ingram's progress as time expired and preserving the win.

► at Carolina Panthers (9/18): Finished the game with seven tackles (four solo, one for loss), a sack and a pass defensed, again making one of the game's more impactful plays when he forced a turnover on downs with a critical tackle in the fourth quarter...Fourth-down stop came with Carolina threatening for the game-tying score inside the Green Bay 10-yard line... On fourth-and-4, spun his way toward the back of the pocket, forcing QB Cam Newton to step forward...Disengaged from a block by RT Byron Bell as Newton stepped up to run, chasing the QB down and tackling him after a

3-yard gain, short of the first down...The Packers assumed possession and on the second play of the ensuing drive, QB Aaron Rodgers hit WR Jordy Nelson for an 84-yard TD to extend the lead to 30-16...Was credited with a zero-yard sack when in the fourth quarter, he played a containment technique designed to keep the elusive Newton in the pocket...Chased the QB to the sideline where he was run out of bounds for no gain...Saw his pass defensed come in the third quarter when he jumped up at the line of scrimmage to knock down a Newton pass intended for TE Jeremy Shockey .... The next play, a third-and-long, Newton was intercepted by S Morgan Burnett...Part of a stingy red-zone defense that yielded just two TDs in six trips, stuffed a stretch run to his side early in the first quarter...On the play, fought off a block from Shockey and dropped RB DeAngelo Williams for a loss of two yards at the Green Bay 15, forcing a FG two plays later...Was not awarded the sack but was the first to pressure Newton when he came free on a third-down rush in the second quarter...The QB spun away from him, but slipped and was touched down by LB Desmond Bishop for a loss of 13 yards that forced a punt.

▶at Chicago Bears (9/25): Despite not recording a sack, was a menace against the run from the opening whistle and was one of the most active members of a front seven that limited Chicago to 13 yards on 12 rushing attempts (1.1 avg.), tied for the fourth-lowest single-game net vardage total in franchise history....Was credited with five tackles (all solo, four for loss) and six QB hits...Set the tone for what was a dominating performance up front when on the Bears' first play from scrimmage, he shot off the ball unblocked into the backfield, slipping past and beating pulling LG Chris Williams inside to engulf RB Matt Forté for a 1-yard loss...Also beat RT Frank Omiyale to the inside to help trip up Forté four plays later, teaming with Bishop for another 1-yard loss...Later in the first guarter, similar to the first play of the game, immediately identified a run and exploded across the line unblocked, again beating a pulling Williams and TE Kellen Davis to wrap up Forté and slam the RB for a 4-yard loss...Early in the fourth quarter, stunted between C and RG, drawing a holding penalty against RG Chris Spencer...Two plays later, chased QB Jay Cutler out of bounds after a 2-yard gain to force a third-and-long and a subsequent punt on fourth down.

▶vs. Denver Broncos (10/2): Credited with three tackles (one solo) and four QB hits despite once again being the focus of Denver's various protection schemes...Late in the third quarter, finally came free on a rush when he invaded the pocket before RB Knowshon Moreno could get over to pick him up...Just missed QB Kyle Orton, who stepped up at the last moment, but was ultimately sacked by Bishop for a loss of 8 yards.

► at Atlanta Falcons (10/9): Did not trigger the sack column, but once again made significant contributions that helped dictate the positive outcome of the game...Tallied four tackles (three solo) and four QB hits, helping to shut out the Falcons throughout the second half, limiting them to just 251 total yards for the game...With Green Bay trailing 14-3 in the second quarter, drew a holding call against RT Tyson Clabo that negated a 47-yard completion from QB Matt Ryan to WR Harry Douglas...The penalty forced a third-and-20 and the Falcons punted two plays later, the start of Green Bay's comeback...Clabo was also flagged later in the third quarter for an illegal use of the hands that extended a third-and-2 to a third-and-12 and led to a punt...Registered one of his QB hits on Charlie Peprah's fourth-quarter INT, when he stunted inside of RG Garrett Reynolds and pressured Ryan into putting too much on the ball, allowing Peprah to tip it to himself and secure it for a critical turnover late in the game.

►vs. St. Louis Rams (10/16): Credited with two tackles (one solo), a careerhigh three passes defensed and his second sack of the season in the team's 24-3 defeat of St. Louis...Also drew a holding call on TE Michael Hoomanawanui on a rush by RB Steven Jackson in the first quarter, that extended the down and distance on a drive that resulted in a punt... Recorded his first pass defensed when he dropped in coverage against TE Lance Kendricks in the first quarter...Broke hard on QB Sam Bradford's throw and nearly intercepted the ball in the right flat, but was shoved by Kendricks at the last moment, jarring the ball out of his grasp...Second pass break-up came late in the second quarter on a blitz when he penetrated the middle of the line and deflected a Bradford pass intended for WR Brandon Gibson...Made his career-high third deflection late in the third quarter when he jumped at the line after bull-rushing RT Jason Smith and batted down another Bradford pass...Registered his first sack since Week 2 on the Rams' final drive of the game after he lined up on the inside and darted past LG Jacob Bell to drop Bradford for a 7-yard loss that resulted in a turnover on downs and allowed Green Bay to run out the remaining clock.

► at Minnesota Vikings (10/23): Tallied six tackles (all solo, two for loss) and picked up his second sack in as many weeks on a second-down rush late in the second quarter...On the sack, used his speed to get past RT Phil Loadholt and then dipped his shoulder to turn the corner, chasing down QB Christian Ponder for a 2-yard loss to force a third-and-12 and ultimately a FG attempt...Saw his pass defensed come when he rushed unblocked off the line of scrimmage, closing on a scrambling Ponder, who was rolling to his right...Leapt and deflected the thrown ball, nearly intercepting it... Made another impressive tackle for loss against the run when he shot in well-before pulling G Steve Hutchinson could get to him and dropped RB Adrian Peterson for a 5-yard loss on the first play of the fourth quarter.

► at San Diego Chargers (11/6): Finished with one tackle and four QB hits, despite being double-teamed on a significant number of his rushes...One of his hits came after he used an excellent spin move to beat RG Louis Vasquez on an inside rush that forced QB Philip Rivers into an intentional grounding in the fourth quarter...On the very next play, used a delayed rush and pressured Rivers again, forcing him to throw the ball away on third down, resulting in a punt.

▶vs. Minnesota Vikings (11/14): Posted six tackles (five solo) and registered a season-high two sacks, the sixth multi-sack game of his career...Sacked QB Christian Ponder on the Vikings' opening drive of the game, also jarring the ball loose, but it was recovered by Minnesota...Second sack came in the third quarter when he ripped his way past Loadholt and chased Ponder before slamming him down for an 11-yard loss on a drive the ended with a turnover on downs...Moved into a second-place tie with LB Tim Harris for the most sacks by a Green Bay player in his first three seasons in the NFL (28.5) and needs only one more to tie LB Tony Bennett (29.5) for the most in team history.

▶vs. Tampa Bay Buccaneers (11/20): Had a relatively quiet day by his standards, starting at LOLB and finishing with two solo tackles...Made a nogain stop of RB LeGarrette Blount on a fourth-quarter carry, fighting clear of TE Luke Stocker to touch the RB down at the line of scrimmage.

▶at Detroit Lions (11/24): Finished with five tackles (four solo), two passes defensed and his second career INT...First pass defensed came on an impressive awareness play in the second quarter when he rushed off the right edge, but saw the LG, LT and RB releasing behind him into the flat... Quickly retreated backwards and jumped to knock down a high throw by QB Matthew Stafford that was intended for RB Maurice Morris, forcing a punt...On the Lions' next possession, dropped in coverage against TE Brandon Pettigrew and charged forward after DE/NT Ryan Pickett deflected Stafford's pass high into the air...Matthews stormed beneath it, catching it in the air and falling forward for a 7-yard return...Play marked his second career INT, gave him a new career high for passes defensed in a season (seven), and set up the Green Bay offense to score the game's first points two plays later, making the score 7-0...Drew a holding call on Pettigrew on the second series of the first quarter when he overpowered the TE on his way to the QB, a penalty the pushed Lions out of FG range and forced a punt two plays later...Also made a no-gain stop on a run by Morris late in the third quarter, shooting between RT and TE to take down the back as he approached the line of scrimmage.

► at New York Giants (12/4): Had arguably his best all-around performance of the season, making the kind of game-changing plays that have defined his young career with the Packers...Finished with three tackles (two solo), and forced two turnovers with a sack-fumble and his career-high second INT...Became the first Packers LB since Nick Barnett in 2003 to record an INT in back-to-back games when he intercepted QB Eli Manning on the first play of the second quarter, returning it 38 yards for a TD, his second career INT-TD...On the play, drifted back from the LOLB position at the line and the showed great instinct and acceleration by darting forward toward the sideline, stepping in front of Manning's pass intended for RB Ahmad Bradshaw...Caught the ball in stride and went untouched down the sideline to give Green Bay its first lead, 14-10...With the return, became the first player in franchise history to score a defensive TD (fumble or INT return) in each of his first three seasons in the league and he is already tied with Mike Douglass for first place in franchise history for TD returns among LBs...Later in the quarter, recorded his sixth sack of the season when he fought past RT Kareem McKenzie and hit Manning, forcing the ball out as the QB cocked his arm back to release it...Appeared to be an incomplete pass, but NT B.J. Raji picked up the ball and upon review it was ruled a fumble, robbing the Giants of yet another possession.

## 96 Mike Neal, DE, 2nd Year, Purdue

**2011 Season:** Powerful physical specimen who flashed immense potential in brief action as a rookie in 2010, suffered a knee injury during training camp and made his 2011 regular-season debut in Week 11 vs. Tampa Bay (11/20).

▶vs. New Orleans Saints (9/8): Inactive...Practiced on a limited basis during the week, recovering from of a knee injury suffered during a non-contact drill during training camp.

► at Carolina Panthers (9/18): Inactive...Underwent surgery on his injured knee during the week and was ruled out for the game.

►at Chicago Bears (9/25) - vs. Minnesota Vikings (11/14): Inactive.

▶vs. Tampa Bay Buccaneers (11/20): Made his awaited 2011 season debut, appearing on defense, most often as a situational rusher on passing downs, but did not record any statistics.

► at Detroit Lions (11/24): Saw action in a reserve role on defense for the second consecutive game, doubling his snap count from the previous week, but did not record any statistics.

► at New York Giants (12/4): Once again appeared prominently in the rotation up front, but did not register any statistics.

## 87 Jordy Nelson, WR, 4th Year, Kansas State

**2011 Season:** Ascending fourth-year receiver who has continued to come into his own as a key piece in the team's vertical-passing attack in 2011...Has developed a knack for the big play and his 18.3-yard average per reception ranks No. 2 in the NFL behind San Diego's Vincent Jackson (18.7) among players with more than 40 catches...Has already tied the single-season franchise record by posting two TDs of more than 80 yards...Ranks second on the team with 48 catches for 876 yards and nine TDs, new career highs in each category.

▶vs. New Orleans Saints (9/8): Picked up close to where he left off in Super Bowl XLV, making a regular-season career-high six catches for 77 yards and a TD...Set the tone early with a game-long 36-yard catch on the offense's opening drive to set up a TD three plays later...With S Roman Harper blitzing, got an outside release in one-on-one coverage against CB Patrick Robinson and ran a 'go' route vertically up the left sideline...Gained just enough separation to haul in a perfect pass from QB Aaron Rodgers for what was the Packers' longest completion of the game...On the following possession, found a soft spot in an 8-man coverage and caught a 3-yard TD in front of Harper in the right side of the end zone to put Green Bay ahead 14-0, his seventh career TD catch in the regular season...Also was on the field for WR Randall Cobb's NFL record-tying 108-yard KR-TD and executed a continuous side-by-side block on Harper for almost the entire final third of the return.

► at Carolina Panthers (9/18): Made his lone reception a memorable one, with a career-long 84-yard catch-and-run TD in the waning minutes of the fourth quarter as the Packers tried to preserve a narrow 23-16 lead...With 2:26 remaining, responded to an audible by Rodgers out of a running play, instead running a skinny post inside of CB Captain Munnerlyn, catching the ball near the hashes at the Green Bay 29-yard line, before cutting to the outside past S Sherrod Martin who had lost his footing early in the play...Raced ahead of the two trailing defenders, but was nearly caught by Munnerlyn at the Carolina 25, before getting an assist in the form of a tremendous block by Jennings and ran the rest of the way to extend the lead to 30-16, the ultimate difference in the game...Play marked his second 80-plus yard TD in his last four regular season games (80-yd TD vs. New York Giants, 12/26/10), and was third of Rodgers' career to span that distance. ► at Chicago Bears (9/25): Registered three catches for 40 yards (13.3 avg.), two of which went for first downs...Long catch of 18 yards converted a third-and-7 in the second quarter on a drive that ended with a 37-yard FG by K Mason Crosby.

▶vs. Denver Broncos (10/2): Finished second on the team with five catches for 91 yards and his career-high third TD of the season against the Broncos... Kicked off what an impressive scoring performance by the offense with the team's first TD late in the first quarter...On the play, a first-and-10 from midfield, came in motion from left to right and on a play-action bootleg, got past both CB Cassius Vaughn and S Brian Dawkins running to the post, catching a perfectly placed ball from Rodgers at the 2-yard line and going into the end zone for the 50-yard score...Joined Jennings and Cobb as the first Packers trio to each post 75 or more receiving yards in the same game since Nov. 4, 2007, at Kansas City...Joined Driver, Jennings and Jones as the first Green Bay WR foursome to each score a TD in a single game, marking the first time it had been done by any team since the 1991 season...Also impacted the game on special teams when as a part of the kickoff coverage team, he recovered a surprise onside kick following CB Charles Woodson's 30-yard INT-TD late in the first guarter...Lined up wide to the right of the kickoff formation, coming off the ball to camp under a high kick by K Mason Crosby...Made sure he was the requisite 10 yards from the 35-yard line point of origin and secured the ball at the 46-yard line...Green Bay would take full advantage of the additional possession, marching 53 yards in seven plays for a TD to extend the lead to 21-3.

►at Atlanta Falcons (10/9): Finished with three catches for 17 yards (5.7 avg.).

▶vs. St. Louis Rams (10/16): Became the first player in the NFL to post two 80-plus yard TD catches in 2011 with a career-long 93-yard catch-and-run in the second quarter...Added another catch later in the game to finish with two for 104 yards (52.0 avg.) and the TD...On the play, lined up wide to the left of the formation, releasing to the inside of veteran CB AI Harris... Executed a double-move when he faked to the inside to bluff a slant in concert with a Rodgers pump-fake that drew Harris, and then took off vertically to the outside...Slowed to catch the underthrown ball at the Green Bay 34, cutting inside of converging S Darian Stewart who then collided with a pursuing Harris, taking both players off of their feet and sending Nelson off to the races for the fourth-longest completion in franchise history...Play made him the first player since the AFL-NFL merger in 1970 to score three 80-plus yard TDs over an eight-game stretch dating back to his 80-yard TD in Week 16 of 2010 vs. New York...The game marked the second 100-yard outing of his career and his two 80-plus yard TDs in 2011 tied the franchise record for most in a single season...Now trails only Jennings (four) in the team record book for 80-plus yard TD catches in a career.

► at Minnesota Vikings (10/23): Tied for second on the team with four catches for 52 yards (13.0 avg.), with each reception going for a first down...Also drew a pass interference call against CB Cedric Griffin on a third-and-2 in the third quarter, resulting in a first down on a drive that culminated with a 24-yard Crosby FG...Registered the first special teams tackle of his career on the game's opening kickoff when he wrapped up explosive WR Percy Harvin at the Minnesota 27-yard line.

▶at San Diego Chargers (11/6): Registered his second 100-yard effort in three games (third career), with five catches for a team-high 105 yards (21.0 avg.) and a TD...Scored his fifth TD of the season to cap a two-minute drive at the end of the first half, making an excellent 16-vard catch of a low backshoulder throw to extend the Packers' lead to 28-17 just before halftime... Matched against CB Marcus Gilchrist along the right sideline, turned back to a whistling throw from Rodgers and went to the ground to secure the ball before rolling into the end zone...Posted his third 60-plus yard reception of the season on the offense's second possession of the fourth quarter when he ran a double-move against Gilchrist and hauled in a 64-yard throw off of a play-action bootleg by Rodgers...Caught the ball near the 20-yard line and spun back to the outside, eluding defenders before being brought down at the 4-yard line...Two plays later, Rodgers found Jennings for a 4-yard TD, pushing the lead to 45-24...Also drew a defensive pass interference on Gilchrist that setup the Packers' first TD on the offense's opening possession of the first quarter.

▶vs. Minnesota Vikings (11/14): Made his fourth start of the season as part of a three WR set and led the team with five catches for 63 yards (12.6 avg.) and two TDs, the first multi-TD game of his career...Yardage total helped him eclipse his previous career high for a season (582 in 2010) and the two TDs moved him into a tie with Jennings for the team lead with seven...First score from 17 yards out to cap the opening drive of the second half to extend Green Bay's lead to 24-0...On the play, caught a pass from Rodgers at the line of scrimmage and then stiff-armed his way past CB Cedric Griffin, driving the defender to the ground before making his way into the end zone...Second TD came as part of a broken play when he slipped away from defenders in the back left corner of the end zone and a scrambling Rodgers found him for a 4-yard score that made it 38-7 early in the fourth quarter.

▶vs. Tampa Bay Buccaneers (11/20): Continued his torrid stretch by recording his third 100-yard receiving game in his last five contests, leading the team with six catches for a season-high 123 vards and two TDs...Scored his eighth and ninth TDs, giving him the most by a Packers WR other than Jennings since Javon Walker scored 12 in 2004...Scored his first TD on a slant from 5 yards out, catching a guick pass in front of standout CB Agib Talib before powering forward into the end zone to extend the Green Bay lead to 21-10 just before halftime...Sealed the game with his 40-yard TD late in the fourth quarter, beating CB Myron Lewis down the left sideline to make it a two-possession game at 35-26, the game's final score...On the play, looked back for a back-shoulder throw, but Rodgers had led him deeper down the field...Resumed the route quickly enough to get behind the DB and under the ball, going the rest of the way untouched, giving him his second multi-TD game in as many weeks...Became the first Packer to record multiple TD catches in back-to-back games since TE Tyrone Davis did so in 1998, and first WR to do it since Anotnio Freeman in 1996.

► at Detroit Lions (11/24): Placed second on the team with four catches for 26 yards (6.5 avg.).

▶at New York Giants (12/4): Eclipsed his previous single-season total for catches by adding four, tying for the team high with 94 yards (23.5 avg) and a long gain of 33...Reception total gave him 48 for the season, surpassing his previous best of 45 in 2010...Game long 33-vard catch came on the Packers' second possession of the first quarter when he ran a wheel route out of a bunch formation on the right side and made a terrific adjustment in the air to turn his body and catch a back-shoulder throw against CB Corey Webster...Also made a similarly acrobatic catch on a back-shoulder throw against CB Will Blackmon, somehow getting both feet down along the sideline to pick up 21 yards on a fourth-quarter drive that resulted in a TD two plays later...Most meaningful play came on the offense's final drive of the game, one that started with 58 second remaining at the Green Bay 20-yard line ... On the series' second snap, ran a stop-and-go double-move against Blackmon along the left sideline, hauling in the pass from Rodgers and getting out bounds after a gain of 27 that moved the offense into FG range at the New York 29-yard line...Also filled in on special teams where he served as the safety on the kickoff coverage unit and recorded a career-high two tackles.

## 74 Marshall Newhouse, T, 2nd Year, Texas Christian

**2011 Season:** Developing, naturally gifted young lineman who has performed well in more extended duty at both tackle positions when injuries have hit the offensive line...Has appeared in all 12 games, starting Weeks 4 and 5 at RT in the absence of Bryan Bulaga (knee) and now Weeks 6-13 at LT while veteran Chad Clifton nurses a significant hamstring injury... Switched to LT on the second series of Week 5 at Atlanta when veteran Clifton went down with the hamstring injury and looks to remain in the starting lineup throughout Clifton's rehabilitation, having started his first pro game at LT vs. St. Louis in Week 6.

▶vs. New Orleans Saints (9/8): Made his regular-season NFL debut after being listed as an inactive for the first 15 games of his rookie season before being placed on injured reserve...Dressed as the top backup at both T positions but saw action only on special teams as part of the placement protection units.

► at Carolina Panthers (9/18): Participated for the second consecutive week, but played only on special teams.

► at Chicago Bears (9/25): Came on in relief of an injured Bryan Bulaga eight minutes into the game and played the duration of the contest at RT, the first regular-season scrimmage action of his career...Acquitted himself well against an attacking Chicago front seven, helping the line allow just two sacks in 40 dropbacks, on what was a 392-yard day for the offense... On QB Aaron Rodgers' 24-yard completion to TE Jermichael Finley early in the second quarter, he withstood a spin move by DE Nick Reed, holding his ground to maintain a clean pocket...Also played well in the run game, where RB Ryan Grant rushed for 92 yards on 17 carries (5.4 avg.)...Made a good block on DE Israel Idonije on a 13-yard Grant run in the second quarter.

▶vs. Denver Broncos (10/2): Made his first career start in the absence of the injured Bulaga (knee), and drew the task of often facing rookie phenom Von Miller...Was able to neutralize Miller on several plays en route to the offense posting 507 net yards and six scoring drives en route to a 49-23 defeat of the Broncos...Drove Miller wide and deep past the pocket creating part of what was a massive rushing lane between RG and RT for Rodgers to run through for his 11-yard TD early in the second quarter...Also had a good block on Miller on Rodgers' 61-yard completion to WR Randall Cobb late in the third quarter...Also made a good block on DE Derrick Harvey on RB James Starks' game-long 22-yard run in the fourth quarter, moving the defender wide to the right away fromt he hole.

► at Atlanta Falcons (10/9): Started at RT but made the difficult in-game switch to LT on the offense's second possession when veteran LT Chad Clifton went down with a hamstring injury...Rookie Derek Sherrod came on at RT and Newhouse switched to LT, where he started 38 games as a collegian...The two young players played well given the hostile environment and difficult game circumstances (trailing 14-0, second quarter) in which they were forced to adjust...Consistent protection allowed Rodgers to complete 26-of-39 for 396 yards, the fourth-highest single-game passing output in a road game in franchise history...Had a good set against DT Vance Walker on Rodgers' 70-yard TD to WR James Jones in the third quarter that gave the Packers a 15-14 lead, their first of the contest.

▶vs. St. Louis Rams (10/16): Made his first career start at LT in place of the injured Clifton, affording himself well yet again while often matched against veteran DE James Hall in what was another 300-yard/three-TD passing effort by Rodgers...On Rodgers' 93-yard TD pass to WR Jordy Nelson in the second quarter, he pushed Hall to the inside at the snap and then fanned back to pick up a blitzing LB Chris Chamberlain, giving Rodgers time to complete the ball deep down the field.

► at Minnesota Vikings (10/23): Started at LT and spent most of the game matched against NFL sack leader and noted pass rusher DE Jared Allen... Had an up-and-down day against the veteran Allen on the fast track of the Metrodome, but was not charged with any penalties and helped block for an offense that still netted 421 yards on 60 plays (7.0 avg.)...Line allowed Rodgers to complete 24-of-30 for 335 yards and three TDs good for a 146.5 QB rating, the second-highest of his career...Also contributed to the clock-killing, "four-minute" situational drive that helped seal the victory for Green Bay at the end of the fourth quarter...Helped clear the way for Starks to carry six times for 55 yards on the drive, burning all of Minnesota's timeouts and the two-minute warning...Made a good backside block on Allen on Starks' back-breaking 13-yard run that converted a third-and-7 with 1:17 to play, the clinched the win.

► at San Diego Chargers (11/6): Part of an OL that cleared the way for five scoring drives and 31 points despite a season-low eight possessions during the game...Allowed Rodgers time to complete 21-of-26 attempts for 247 yards and four TDs, his eighth consecutive game with a passer rating of more than 110 (145.8)...Also helped key a productive running game that netted 136 yards on 26 attempts (5.2 avg.)...Helped spring Starks on his game-long 20-yard carry in the second quarter by pinning LB Antwan Barnes to the inside, driving him past the hole, allowing the RB a clear path to the second level.

▶vs. Minnesota Vikings (11/14): Started once again at LT, matched often against the dangerous Allen...Was able to control the talented DE enough to allow for six scoring drives and give Rodgers time to complete to 23-of-30 for 250 yards and four TD passes...Rodgers' rating of 140.1 made him just the second QB in NFL history to post three consecutive 140-plus rating games (min. 15 attempts).

▶vs. Tampa Bay Buccaneers (11/20): Started at LT and helped clear the way for five TD drives and a near 300-yard passing effort by Rodgers (299), while the line yielded just two sacks...Rodgers set an NFL record with his 10th consecutive 100-plus QB rating (112.3) and threw three TD passes, extending his single-season franchise record to 10 consecutive games with at least two TDs.

► at Detroit Lions (11/24): Had arguably his finest performance of the season against the Lions' talented defensive line, pitching a virtual shutout against veteran DE Kyle Vanden Bosch, whom he limited to four tackles and no sacks on the afternoon...Maintained good protection on Vanden Bosch on the backside on Rodgers' 65-yard play-action TD to Jones in the third quarter that pushed the Green Bay lead to 21-0...Overall helped keep Rodgers upright to throw for 307 yards on 23-of-33 attempts and two TDs, becoming just the third QB in league history to throw two-plus TD passes in each of the first 11 games of a season.

►at New York Giants (12/4): Experienced what was an up-and-down day against an athletic, deep Giants defensive front that rotated a handful of talented pass rushers throughout the game...Line managed to only yield two sacks, allowing Rodgers to complete 28-of-46 attempts for 369 yards and four TDs...Marked the third-highest passing total for the QB through 12 games and fourth four-TD output of the season's first three quarters.

## 26 Charlie Peprah, S, 6th Year, Alabama

**2011 Season:** Cerebral, reliable veteran defender who has again found himself in the starting lineup due to injuries in the back end...Came on in relief of an injured Nick Collins (neck) at Carolina in Week 2 and has started the ensuing four games at SS with Morgan Burnett moving over to FS... Has appeared in all 12 games, posting 63 tackles (52 solo), along with career highs in passes defensed (10) and INTs (four) and ranks No. 4 in the NFL in INT return yardage (126).

►vs. New Orleans Saints (9/8): Saw action only on special teams and did not record any statistics.

► at Carolina Panthers (9/18): Posted an assisted tackle in kickoff coverage on special teams and was pressed into action for the final 21 defensive plays after an injury to Collins (neck)...Finished with three tackles (two solo) in the aftermath of the injury helping the Packers secure the win...Injury thrusted him back into a starting role, similar to the 2010 season when he took over as the starter at SS after a season-ending injury to Burnett in Week 4 and spent the remainder of the regular season and playoffs as a regular in the secondary.

► at Chicago Bears (9/25): Started at SS and saw his first extended action from scrimmage of the young season, appearing on 48 plays and registering four tackles (all solo, one for loss) and a pass defensed on the afternoon.

▶vs. Denver Broncos (10/2): Started and recorded five tackles (four solo), two passes defensed and his first INT of the season, late in the fourth quarter... INT came on a deflection when LB A.J. Hawk broke up a pass intended for WR Eric Decker and the ball carromed up into the air...Peprah secured it and returned it 2 yards, giving him three INTs in his last six regular-season starts.

► at Atlanta Falcons (10/9): Finished with a secondary-leading eight tackles and two passes defensed, adding his career-high tying second INT of the season in the fourth quarter...On the play, had help over the top on a vertical seam route by TE Tony Gonzalez...Tipped a slightly overthrown ball by QB Matt Ryan in the air to himself and adjusted to secure it for the INT, protecting what was at the time a one-possession 22-14 Packers lead...The offense ended the ensuing possession with a FG by K Mason Crosby that extended the lead to 25-14, putting the game out of reach.

▶vs. St. Louis Rams (10/16): Placed second in the secondary with nine tackles (seven solo, one for loss), as the defense kept St. Louis out of the end zone for the entire game...Made a strong play in run support when he came up to drop powerful RB Steven Jackson for a 1-yard loss on a third down on the game's opening drive...Play forced a 47-yard FG attempt by K Josh Brown that was no good, kicking off what was a first-half shutout by the defense.

▶at Minnesota Vikings (10/23): Tied for the lead among the secondary with

six tackles (all solo)...One of his tackles was a no-gain stop of RB Adrian Peterson when he attacked the line of scrimmage after a short completion on a screen in the second quarter...Four plays later, came in untouched on a blitz, forcing QB Christian Ponder to throw the ball into the ground to avoid a sack.

▶at San Diego Chargers (11/6): Registered six tackles (four solo) and set a new career-high by collecting both his third and fourth INTs of the season, the first multi-INT game of his career...Both INTs were particularly meaningful, the first resulting in a 40-yard TD return (the first TD of his career) and the second sealing the game in the final seconds with San Diego driving for the tying score...Set a new single-game franchise record (since 1940) with his 116 INT return yards, besting the previous mark of 99 yards, held by three players...First INT came on the Chargers' second drive of the first quarter when he closed on a QB Philip Rivers pass intended for TE Antonio Gates that was deflected by nearby LB Desmond Bishop and landed in his hands...Eluded a handful of would-be tacklers, picking up blocks as he crossed the field and swerved his way into the end zone to give Green Bay its first lead of the game, 14-7...Second INT came with :33 remaining in the fourth guarter with San Diego driving for the game-tying score...Dropped into a deep zone along the left half of the field and came up to intercept Rivers' underthrown ball inteded for WR Vincent Jackson...

Weaved his way back across the field once again, extending the play into a career-long 76-yard return before being brought down at San Diego's 6-yard line.

▶ vs. Minnesota Vikings (11/14): Finished with four tackles (three solo) and a pass defensed, as the defense allowed its second-fewest points (7) and first downs (14) through the season's first nine games.

▶vs. Tampa Bay Buccaneers (11/20): Posted five tackles (all solo, one for loss) and a pass defensed...Tackle for loss came on a third-and-11 on Tampa Bay's second possession, when he read a shallowing crossing route by WR Arrelious Benn...Broke hard on the play, nailing the WR for a 1-yard loss to force a punt...Pass defensed came on the Bucs' second-to-last play from scrimmage late in the fourth quarter...Dove to knock away a QB Josh Freeman pass intended for TE Kellen Winslow on a third-and-15 play with 46 seconds remaining in the game...Forced a turnover on downs after the ensuing fourth-down play, allowing the Packers to kneel on the ball to finalize the 35-26 win.

► at Detroit Lions (11/24): Totaled four tackles (all solo) in helping to hold Detroit scoreless during the first three quarters of the game.

► at New York Giants (12/4): Tied for the team lead with nine tackles (six solo) and pass defensed.

# 79 Ryan Pickett, DE/NT, 11th Year, Ohio State

**2011 Season:** Sturdy, veteran anchor of the defensive front who rotates between DE and NT as a critical cog in the team's run defense...Has started each of the first 12 games and is tops among defensive linemen with 47 tackles (20 solo), also adding two passes defensed.

▶vs. New Orleans Saints (9/8): Had a productive day, often splitting time with DE Jarius Wynn as the down lineman opposite NT B.J. Raji...Led the defensive line with six tackles (two solo) and was part of the swarm at the goal line that stopped RB Mark Ingram's progress and sealed the win as time expired...On the play, shot underneath RT Zach Strief to clear a lane for LB Clay Matthews and S Morgan Burnett to apply the hit to Ingram.

► at Carolina Panthers (9/18): Started at LDE and recorded an assisted tackle, helping to hold the Panthers to just 71 yards on 21 carries (3.4-yard avg.)...53 of those yards came on scrambles or designed runs by QB Cam Newton, but Carolina's RB tandem of Jonathan Stewart and DeAngelo Williams were limited to a mere 18 yards on 11 carries (1.6-yard avg.)... Appeared on 34 plays before he suffered a foot injury in the second half and did not return.

► at Chicago Bears (9/25): Started and finished with one tackle, but made significant, if not statistically glamorous contributions occupying blockers up front as the run defense yielded just 13 yards on 12 carries (1.1 avg.)... Lone tackle went for a loss when he lined up over the nose and shed C Roberto Garza as he moved laterally down the line of scrimmage before corraling RB Matt Forté for a 2-yard loss early in the third quarter.

▶vs. Denver Broncos (10/2): Started at LDE and made a season-high five

tackles (two solo) up front.

► at Atlanta Falcons (10/9): Led the defensive line with five tackles (one solo) and was an integral part in helping to limit the effectiveness of standout RB Michael Turner, who finished with 56 yards on his 16 carries (3.5 avg.), including just 20 rushing yards in the second half.

▶vs. St. Louis Rams (10/16): Saw action on 31 plays in what was an excellent collective defensive performance against the team with which he spent the first five years of his career...Credited with two tackles (one solo) as part of a defense that forced five punts, three turnovers on downs, a missed FG and an INT en route to a 24-3 Packers' win.

► at Minnesota Vikings (10/23): Credited with five tackles (four solo) despite being repeatedly double teamed up front...Made a no-gain stop when he shed G Brandon Fusco and dropped RB Adrian Peterson at the line of scrimmage on the Vikings' final drive of the game, one that culminated with a punt and allowed the Packers to run out the clock for the win.

► at San Diego Chargers (11/6): Led the DL with six tackles (two solo) and his first pass defensed of the season...Reached up to deflect a second-quarter pass by QB Philip Rivers intended for RB Mike Tolbert on a drive that saw the defense ultimately hold San Diego to a FG.

▶vs. Minnesota Vikings (11/14): Helped key a stingy defensive front that limited the explosive Peterson to just 51 yards on 14 carries (3.6 avg.), his second-lowest total through the season's first nine games...Credited with three tackles (one solo) during the game.

▶vs. Tampa Bay Buccaneers (11/20): Led the defensive line with five tackles (three solo, one for loss) and helped calm a run defense that allowed just 33 rushing yards in the second half...Tackle for loss came on Tampa's second drive of the game when he shot between C Jeff Faine and LG Jeremy Zuttah, dropping RB LeGarrette Blount for a 3-yard loss in the backfield.

► at Detroit Lions (11/24): Posted four tackles (one solo) and also recorded a pass defensed when he was on the front end of one of the game's most impactful turnover plays in the second quarter...On the play, lined up at LDE, first engaging a block, but then sliding laterally into a shallow zone coverage where he read QB Matthew Stafford's throw and got his hand on the ball, deflecting it high into the air where LB Clay Matthews was able to come up and intercept it...As a result of the turnover, the Green Bay offense would score the game's first points two plays later on a short TD pass from QB Aaron Rodgers to WR Greg Jennings.

► at New York Giants (12/4): Led the defensive line with four tackles (two solo).

# 81 Andrew Quarless, TE, 2nd Year, Penn State

**2011 Season:** Promising young TE who had made noticeable strides with his blocking and plays regularly as part of various two-TE sets or out of the backfield in more of a FB role...Played in each of the first four games, but suffered a knee injury in Week 4 and was inactive at Atlanta in Week 5... Returned to the lineup in Week 7 and had appeared in 10 games overall, making two start and recording three catches for 36 yards (12.0 avg.)... Suffered a significant knee injury on special teams in the fourth quarter at the N.Y. Giants in Week 13 and was lost for the season.

▶vs. New Orleans Saints (9/8): Saw action both as a reserve on offense, where he was featured in the various multiple TE sets, and also on special teams...Most significant special teams contribution came on WR Randall Cobb's NFL record-tying 108-yard KR-TD in the third quarter...Teamed with CB/S Jarrett Bush to combo block DE Junior Galette at the beginning of the runback...The duo maintained the block cleanly for a significant amount of time, allowing Cobb to regain his footing and speed past the defender untouched to go an additional 70 yards for the score.

►at Carolina Panthers (9/18): Did not have any receiving statistics, but was effective once again as a blocker...Stayed in to protect on QB Aaron Rodgers' 49-yard TD to WR Greg Jennings on the first drive of the second half...Held his block against DE Greg Hardy following a play-action fake, allowing Rodgers time to find Jennings deep down the field to give Green Bay its first lead of the game...Also lined up as part of a three-man backfield on the Packers final drive of the fourth quarter, serving as a lead blocker for RB James Starks...Smashed LB James Anderson on the left side of the line of scrimmage, effectively sealing the backside to allow Starks a 12-yard gain...Rodgers hit WR Jordy Nelson for an 84-yard TD on

the subsequent play to put Green Bay ahead 30-16.

► at Chicago Bears (9/25): Appeared in spot duty on offense and again contributed as a blocker...Stayed in to help protect against a Chicago pressure on the opening drive of the game...Teamed with T Chad Clifton to block DE Julius Peppers, giving Rodgers time to find Jennings for a 19-yard gain on what was an eventual TD drive.

▶vs. Denver Broncos (10/2): Played on both offense and special teams, but saw more limited action as the offense instead used multiple-WR sets.

►at Atlanta Falcons (10/9): Inactive (knee).

## ▶vs. St. Louis Rams (10/16): Inactive.

► at Minnesota Vikings (10/23): Recorded his first reception of the season on the offense's first drive of the second quarter, a 21-yard play on a drive that culminated with K Mason Crosby's 39-yard FG...Play was particularly impressive as he started lined up in the left slot before "thumping" Minnesota DE Jared Allen with a violent chip block that leveled the NFL's sack leader, allowing Rodgers time to find him down the field...Also lined up in the backfield and made a good lead block on LB Chad Greenway on a 16-yard run by Starks in the first quarter...Also sealed DE Brian Robison to the outside on Starks' 15-yard run on the first play of a clock-killing drive late in the fourth quarter that secured the win for Green Bay.

► at San Diego Chargers (11/6): Started his first game since 12/12/10 at Detroit, but did not record any receiving statistics.

▶ vs. Minnesota Vikings (11/14): Recorded one catch for 8 yards, a grab thatgave the offense first-and-goal from the Vikings' 4-yard line early in the fourth quarter...Rodgers hit Nelson for a TD two plays later to extend the lead to 38-7.

▶vs. Tampa Bay Buccaneers (11/20: Saw action on both offense and special teams, and made his first coverage tackle of the season when he brought down WR Sammie Stroughter at the Tampa Bay 24-yard line on a kickoff return late in the second quarter...Also made an excellent seal block on the outside against DE Michael Bennett on Starks' game-long 20-yard run on a TD drive in the fourth quarter.

► at Detroit Lions (11/24): Did not record any receiving statistics, but was instrumental in helping to first sell a run-fake and then block DE Cliff Avril on Rodgers' play-action 65-yard TD to WR James Jones in the third quarter that extended Green Bay's lead to 21-0...Was also credited with a special teams tackle in kickoff coverage.

► at New York Giants (12/4): Started as part of a two-TE set and made one catch, a 7-yarder that picked up a first down on a third quarter scoring drive...Suffered a severe knee injury while covering a kickoff late in the fourth quarter and did not return.

## 90 B.J. Raji, NT, 3rd Year, Boston College

**2011 Season:** Third-year big man who keys the team's run defense and is also a developing force as a pass rusher...Has started each of the first 12 games and has 33 tackles (15 solo), three sacks, three passes defensed and a fumble recovery to his credit...Also received his first-ever carry vs. Tampa Bay in Week 11, scoring from 1 yard out, his first career offensive TD.

▶vs. New Orleans Saints (9/8): Started and displayed his impressive physical conditioning by appearing on 67 of the unit's 76 defensive plays against the fast-tempo New Orleans offense...Credited with four tackles (three solo) and a pass defensed...Pass defensed came late in the fourth quarter with the Saints at the GB 5-yard line...Jumped up to deflect a QB Drew Brees pass intended for WR Devery Henderson in the end zone...Was also part of the goal line stand at the end of the game, pushing forward inside of G Jahri Evans to force RB Mark Ingram outside and into the grasp of LB Clay Matthews and S Morgan Burnett, short of the goal line as time expired.

► at Carolina Panthers (9/18): Started at NT and made four tackles (three solo, one for loss) and his first sack of the young season...Set the tone for what would be a strong defensive day inside the red zone when he shot through C and LG, shedding C Ryan Kalil, to drop RB Jonathan Stewart for a 2-yard loss at the Green Bay 3-yard line on Carolina's opening drive...On his sack, clubbed his way past LG Travelle Wharton, beating him up the field and tripping up QB Cam Newton for a 12-yard loss...Helped hold the Panthers formidable RB duo of Jonathan Stewart and DeAngelo Williams

to a combined 18 yards on 11 carries (1.6 avg.) during the game.

► at Chicago Bears (9/25): Appeared on 46 plays and recorded an assisted tackle as part of a defensive front that tied the fourth-lowest net rushing yardage total allowed in franchise history (13 yards) against the rival Bears...Teamed with fellow linemen Ryan Pickett and Jarius Wynn to consistently tie up blockers to free up linebackers to make plays...Was also credited with two QB hits during the game.

▶vs. Denver Broncos (10/2): Tallied three tackles (one solo, one for loss) in the Packers' 49-23 win...Tackle for loss came early in the first quarter when he shed LG Zane Beadles and dropped QB Tim Tebow for a 1-yard loss in the backfield on a shotgun QB-keeper.

► at Atlanta Falcons (10/9): Registered three tackles and a QB hit, and his work up front allowed inside LBs Desmond Bishop and A.J. Hawk to combine for 16 tackles for a defense that pitched a shutout after the 12:29 mark of the second quarter...Run defense was again stout, limiting Pro Bowl RB Michael Turner to just 56 yards on 16 carries (3.5 avg.), his second lowest output of the season to that point.

▶vs. St. Louis Rams (10/16): Totaled four tackles (one solo) as part of a defense that did not allow a TD for the first time in 2011...Helped consume enough blocks to allow Bishop and Hawk to combine for 33 tackles, including Bishop's career-high 20, the most by a Green Bay player in almost five years...Defense forced five punts, three turnovers on downs, an INT and a missed FG in the 24-3 win.

►at Minnesota Vikings (10/23): Led the defensive line with six tackles (two solo) and a sack in a 33-27 Green Bay win...Saw his second sack of the season come when he chased Minnesota QB Christian Ponder toward the sideline on a third-and-5 rollout on the Vikings' first possession of the second half...Grasped the QB near the sideline, running him out of bounds for zero-yard sack that forced a punt...Ensuing punt was returned 42 yards by WR Randall Cobb and set up another Green Bay TD...Also drew a hold-ing call against C Joe Berger on a fourth-quarter play that negated a 7-yard scramble by Ponder.

► at San Diego Chargers (11/6): Totaled two tackles (one solo) and a QB hit... Fought off a double-team on a fourth-quarter rush to pressure QB Philip Rivers into an incomplete pass on a third down to force a punt...The Packers scored three plays later to extend the lead to 45-24...Bull-rushed G Tyronne Green on San Diego's final drive, walking the lineman back into Rivers and getting the QB in the grasp before he threw the ball away.

▶vs. Minnesota Vikings (11/14): Statistically, was credited with one assisted tackle, but was a significant part of a run defense that limited Pro Bowl RB Adrian Peterson to just 51 yards on 14 carries (3.6 avg.)...Defense forced six punts, two turnovers on downs and a turnover in 11 Minnesota possessions.

▶vs. Tampa Bay Buccaneers (11/20: Credited with an assisted tackle and a batted pass...Personal highlight of the game came on the offensive side of the ball, when he lined up in the backfield on a second-and-goal from the 1-yard line on the 15th play of the Packers' opening possession...Took a handoff from QB Aaron Rodgers and surged forward for a 1-yard TD to put the Packers ahead 7-0, the first offensive TD of his career...With the TD, became just the fourth NFL DL since the AFL-NFL merger in 1970 to score a rushing TD in a regular-season game.

► at Detroit Lions (11/24): Posted two tackles (one solo) and his third sack of the season in what was a dominating defensive performance for most of the game...On the sack, lined up on the nose and fought his past RG Stephen Peterman, chasing QB Matthew Stafford forward into the pocket and dropping him for a 3-yard loss in the fourth quarter...Also appeared on offense for the second consecutive week, seeing time in the backfield on consecutive goal-line plays in the third quarter...Threw an excellent lead block on LB Stephen Tulloch to pave the way for FB John Kuhn to score a 1-yard TD, capping an 11-play, 77-yard drive to open the second half.

► at New York Giants (12/4): Started in his home state of New Jersey and finished with two tackles (one solo) and his first career fumble recovery... Alertly picked up a ball that had been jarred loose following a Matthews sack, but was believed to have been an incomplete pass...Replay reviews showed QB Eli Manning's arm had not come forward with the ball and the possession was awarded to the Packers, who had enough time to get in position for a FG attempt just before halftime.

## 12 Aaron Rodgers, QB, 7th Year, California

2011 Season: The frontrunning MVP candidate who has stormed through the regular season in a statistically dominating fashion, leading the franchise to an 12-0 record for the first time in its illustrious history... Named the NFC's Offensive Player of the Month for September 2011 after opening the season by leading the Packers to a 3-0 record and completing 74-of-103 (71.8 pct.) passes for 917 yards, eight TDs and one INT... Followed that up by garnering the honor again for his performance in October, his third consecutive claim to the award (December 2010, September 2011, October 2011), joining Hall of Fame RB Barry Sanders as the only players who have ever won the Offensive Player of the Month award three consecutive times...Led the team to a 4-0 record in the season's second month, completing 97-of-136 (71.3 pct.) for 1,455 yards with 12 TDs and two INTs for an NFL-best passer rating of 129.4...Became the first player since the introduction of the Player of the Month Award in 1986 to win it in four consecutive months when he received the honor in November...Completed 89-of-123 (72.4 pct.) for 1,103 yards and 13 TDs with just one interception, leading the team to another 4-0 record, including three wins over a grueling 11 day stretch between Weeks 10-12... Passer rating of 131.6 was his highest for any month and helped Green Bay become just the second defending champion to start a season 11-0... Was named the midseason MVP by Sports Illustrated and also a first-team midseason All-Pro by Pro Football Weekly...With each passing game, continues his assault on the franchise's single-game and single-season record books, while gradually climbing in various career categories during what is just his fourth season as the starter...Now owns the single-season record for 300-yard passing games (eight) and three-plus TD outings (nine)... For the season, has completed 288-of-408 attempts for 3,844 yards and an already career-high 37 TDs against just five INTs, a cumulative passer rating of 125.3...Ranks No. 1 in the NFL in completion percentage (70.6), passer rating, yards per attempt (9.42), INT percentage (1.2) and TD passes...Also ranks third in yards and fourth in completions, at the controls of the league's No. 1 scoring offense.

▶vs. New Orleans Saints (9/8): Named the NFC's Offensive Player of the Week after kicking off the season with yet another outstanding passing performance against an aggressive, pressure-oriented New Orleans defense...Finished the game 27-of-35 for 312 yards and three TDs with no interceptions...The game marked his 15th with more than 300 passing vards and his 132.1 QB rating was the 26th time he has been over 100 in that respect...The 312 passing yards were the most by a Green Bay QB in a season opener since Favre's 333 vs. Oakland on Sept. 12, 1999... Appeared to be locked-in from the opening gun as he completed 14-of-15 attempts for 188 yards and three TDs in the first quarter, becoming just the second QB in NFL history to throw three TDs in the first quarter of a season opener (joining Buffalo's Jack Kemp - Sept. 13, 1964)...The yardage mark for the quarter was also his personal best in any quarter of any game in his career...Had his game-long completion to WR Jordy Nelson on the game's opening drive, stepping up in the face of a seven-man pressure to deliver a near-perfect ball to Nelson down the left sideline for a 36-vard gain...Also showed his continued mastery of the back-shoulder throw, particularly with WR Greg Jennings, hitting the receiver for a 7-yard TD to cap the opening drive and also for a 22-yard gain later in the contest...Led a 14-play, 80-yard drive that spanned 6:36 later in the second guarter and was punctuated by a 17-yard TD run by RB James Starks...Also directed a 12-play, 93-yard drive between the third and fourth quarters that ended with a 1-yard TD plunge by FB John Kuhn to put Green Bay ahead 42-27, the ultimate difference in the game ... Rodgers was 6-of-6 for 77 yards on the drive.

► at Carolina Panthers (9/18): Became the first QB in franchise history to throw for 300 or more yards in the first two games of a season when he finished the game 19-of-30 for 308 yards and two TDs, leading the team to a gritty victory in its first road contest of the year...Completed 9-of-13 attempts for 209 yards and two TDs in the second half, the first coming on a near-perfect 49-yard connection with Jennings on the fifth play of the third quarter...Ran a play-action fake to the left side of the formation to RB Ryan Grant, turning to roll back to the right and patienty scanning the field

before firing deep, hitting Jennings in stride inside the 5-yard line for the score, putting Green Bay ahead 14-13...Sealed the game with an 84-yard TD to Jordy Nelson in the waning minutes of the fourth quarter that put the Packers up 30-16 with just 2:26 remaining...On the play, audibled out of a designed run, instead play-faking to RB James Starks and delivering the ball to Nelson who was running to the post...Nelson hauled it in at the 29-yard line and went the rest of the way for the game-deciding score... Posted a 119.9 passer rating, the 27th time he has started and eclipsed the 100-plus plateau.

▶at Chicago Bears (9/25): Led five scoring drives in a 27-17 road win against the division rival Bears...Completed 28-of-38 for 297 yards, three TDs and his first INT of the season...Connected with TE Jermichael Finlev on all three TD passes, making him the second TE in team history to score three times in a single game (Keith Jackson, 9/1/96)...Came out firing on the opening drive of the game, completing 6-of-8 for 67 yards and a 6-yard TD to Finley in the back of the end zone on an defensive offsides free play .... Second TD came early in the second guarter, when he scrambled out of the right side of the pocket to avoid pressure, pump-faked LB Brian Urlacher and then threw across his body to hit Finley at the goal line to put Green Bay ahead 14-0...Ended the Packers' scoring when he found Finley for a 10-yard TD early in the fourth guarter...Identified a blown coverage as S Craig Steltz was late reacting to Finley being passed off on a fade route in the right side of the end zone...Threw an excellent ball that the big TE went up and got to extend the lead to 27-10 in the final period...With his 111.4 rating (the 28th of his career over the 100.0 mark), he broke Tony Romo's record for the most 100-plus passer rating performances in a QB's first 50 starts (since 1970).

▶vs. Denver Broncos (10/2): Had arguably the most statistically dominant performance in his three-plus years as a starter, accounting for six TDs (four passing, two rushing) and netting a career-high 408 yards passing on 29-of-38 attempts...Became the first QB in NFL history to ever throw for 400 yards, four TDs and also have two rushing TDs in a single game ... Also became the first QB in franchise history to eclipse the 400-yard mark on more than one occasion (404 vs. New York Giants, 12/26/10) and now owns two of the five 400-plus passing performances in team annals...Led the offense to TDs on six of its nine possessions, including five out of six TD drives between the late first and third quarters...Opened the season with QB ratings exceeding 110.0 in each of the first four games, becoming the first QB in NFL history to have streaks of four straight 110.0-plus games in three consecutive seasons...First points of the game came late in the first guarter from midfield, when he ran a play-action bootleg from to his right and found Nelson streaking toward the post ahead of two defenders...Hit the WR in stride near the goal line for the 50-yard TD...Took advantage of a surprise onside kick recovery following a 30-yard INT-TD by CB Charles Woodson, and led the offense on a seven-play, 53-yard drive that culminated with his 11-yard rushing TD to put Green Bay ahead 21-3... On the play, a five-wide shotgun spread formation, identified a gaping hole in the middle of Denver's defense, pump faked to the right corner and took off for the goal line, absorbing a hit from S Brian Dawkins as he crossed into the end zone...Connected with Jennings on a 17-yard scoring strike just before halftime...Made it his first-career multi-rushing TD game when he again scrambled in for an 8-yard TD on the opening drive of the second half, extending the ball across the goal line as he was tackled to extend the lead to 35-17...Completed 5-of-7 passes for 62 yards on the 12-play, 80-yard series that burned 6:34 off the clock...Score marked the 15th rushing TD of his career, moving him past Favre and into a tie with Bart Starr for second place all time in team history among QBs...Made another excellent throw when he hit WR James Jones for a 16-yard TD with 1:16 remaining in the third quarter to put Green Bay ahead 42-17...Saw Jones release to the outside and ran over the top of CB André Goodman to the back of the end zone...With Goodman turned, Rodgers placed the ball where only Jones could catch it just shy of the end-line in the back of the end zone for the score...Point total was the highest by the franchise in a regular-season game since Oct. 9, 2005

► at Atlanta Falcons (10/9): Put on yet another impressive passing display, this time on the road in the hostile, emotionally charged Georgia Dome where he dissected the Falcons in the Divisional playoff round less than

nine months prior...Completed 26-of-39 attempt for 396 yards and two TDs, tying a team record by distributing the ball to 12 different recievers... Guided the offense to 25 unanswered points after falling behind 14-0 early in the second quarter...Overcame an early fumble by RB Ryan Grant on the offense's opening drive and also the departure of veteran LT Chad Clifton (hamstring) to lead the unit to scores on five of the next six possessions (3 FG, 2 TD)...Passing yardage total was the fourth highest in a road contest in team history and his 1,721 yards through five games are the most ever by a Green Bay QB to start a season...Threw for 269 yards in the second half, the most by a Packers QB in a second half since 1991...Also posted a rating of 117.0, making him the first QB since the AFL-NFL merger in 1970 to start a season with five 110-plus rating games...Gave the team its first lead when he found Jones deep down the middle and placed a perfect throw beyond S Thomas DeCoud that Jones finished for a 70-yard TD...Play marked Rodgers' eighth 70-plus yard completion since 2008, tying him with New Orleans' Drew Brees for the most in the NFL over that span...Threw his 100th TD as a starter to Jennings on the first play of the fourth quarter in just his 52nd career start, setting a new franchise record and tying him with Dallas' Tony Romo as fastest to reach the milestone among active QBs...On the play, hit Jennings over the middle underneath a two-deep safety zone and watched the WR take it the rest of the way for a 29-yard TD, the 29th time the two have connected for a TD in their careers. ▶vs. St. Louis Rams (10/16): Matched his single-season career high by notching his fifth 300-yard passing performance in the first six games, completing 18-of-29 attempts for 316 yards and three TDs with one INT...Numbers were particularly impressive when factoring the adverse wind conditions that had a noticeable effect on the game with gusts as high as 30 mph... Finished with a QB rating of 119.6, becoming the first QB since the AFL-NFL merger to have six-straight 110-plus passer rating games to start a season and also tied his career-high for 110-plus rating games in an entire season (2009, 2010)...Engineered scoring drives on three consecutive second guarter possessions, rifling all three of his TD passes in the frame to stake the Packers to a 24-0 halftime lead...Game marked the second time in his career that he has thrown three TDs in a single quarter, having also done so in the first quarter of the season opener vs. New Orleans... First TD pass came early in the quarter when he ran a play-action fake to Starks and bootlegged out to the left, before planting and throwing to the end zone where Jones had come free on a backside post...Delivered a perfect strike that Jones caught in stride just beyond the goal line for the game's first TD...Saw his career-long completion come on a 93-yard hook-up with Nelson with 9:11 remaining in the second quarter...On the play, pump-faked a slant to Nelson to bait veteran CB Al Harris on what was a double-move to a go-route deep to the outside...Nelson caught it at the Green Bay 34-yard line and took it the distance to extend the lead to 17-0... Final TD came just before halftime when he bought time by scrambling out of the pocket to his left on a play that originated from the Rams' 7-yard line...Drew both S Craig Dahl and CB Justin King away from their coverage assignment with his threat to run, and stepped away from the closing defenders to hit Driver - whom they'd strayed from - in the end zone to put the Packers ahead 24-0.

▶ at Minnesota Vikings (10/23): Posted the third-highest single-game completion percentage (80.0 pct.) and second-highest QB rating (146.5) of his career, throwing for 335 yards and three TDs on 24-of-30 attempts, while leading the offense on seven scoring drives in a hostile road environment against the division-rival Vikings...Completed his first 13 passes of the game, matching his career-best streak and the stretch marked the most since Favre's 13 at Minnesota five years prior on Oct. 23, 1995...His six overall incompletions were accounted for by two drops, two throwaways, a clock-killing spike and one errant throw in what was his most efficient passing performance of the season...Notched new career highs with his sixth 300-yard game and seventh 110-plus passer rating outing (146.5) before hitting the season's midpoint...Matched Steve Young's record streak of seven straight games with a 110-plus passer rating (1994), the longest such streak by an NFL QB in a single season since the merger in 1970...Also became the first QB in league history for have both 2,300 passing yards and 20 or more TDs through seven games in a season... Game marked the third 80-percent completion percentage effort of his

career, matching the franchise record held by Lynn Dickey...Completed TDs of 2, 79, and 2 yards, the 79-yarder coming on the second play of the second half when he rolled to his right and found Jennings deep behind the defense in what was an obvious coverage gaff by the Minnesota secondary...Play gave him a 70-yard TD pass in his third consecutive game, making him just the third QB since the AFL-NFL merger in 1970 to accomplish the feat (Craig Morton - 1970, Drew Brees - 2004)...Also moved him and Jennings past Arnie Herber and Don Hutson for seventh place in team history among TD combinations...Capitalized on good field position that came a result of a 42-yard punt return by Cobb on the very next possession, cashing in another TD with a 2-yard pass to Finley...On the play, rolled to his right and led the athletic TE with a dart in the back of the end zone that only he could catch.

►at San Diego Chargers (11/6): Earned NFC Offensive Player of the Week honors for the third time in 2011 and set a new NFL record by becoming the first QB in league history to register a 110-plus passer rating in eight consecutive games in a single season...Completed 21-of-26 for 247 yards and four TDs (145.8 rating) in a 45-38 road win in his home state and also became the first QB in NFL history to have both 2,600 passing yards and 24 TDs in the first eight games of a season...Was efficient with limited opportunities, as the offense only possessed the ball eight times, but managed five scoring drives and 31 points...Equaled his regular-season career highs with four TD passes and also 52 rushing yards on eight attemps (6.5 avg.), becoming the first QB in franchise history to have four TDs and 50 rushing yards in a single game...Led TD drives on two of what was only three first half possessions, overcoming a significant lag time between drives due to back-to-back INT-TDs by the Green Bay defense... Recorded the third-longest carry of his career with a 25-yard scramble in the second guarter...On the play, broke containment and sprinted toward the left sideline, converting a third-and-9 on a drive that culminated with his 16-vard TD pass to Nelson...On the back-shoulder TD to Nelson, fired what was almost an indefensible bullet low and away that the WR dove to catch before rolling into the end zone to give Green Bay a 28-17 halftime lead...Also hit Jones on a 21-yard TD off a stutter-and-go early in the fourth quarter that extended the lead to 38-24...Found Nelson for his game-long 64-yard completion on the first play of the offense's second possession of the fourth quarter, running a play-action fake to his left before bootlegging out to the right and firing deep downfield, setting up a 4-yard TD to Jennings two plays later...Was charged with only five incompletions and joined Lynn Dickey and David Whitehurst as the only QBs in franchise history to throw for four TD passes with five or fewer incompletions in a game.

▶vs. Minnesota Vikings (11/14): Joined Kurt Warner as the only two QBs in NFL history to post three consecutive 140-plus rating games in a single season by completing 23-of-30 for 250 yards and four TDs, good for a 140.1 mark in a 45-7 dismantling of the Vikings on *Monday Night Football*...Also broke Favre's franchise records for 110-plus rating games in a season (eight, 2007) and for consecutive games with at least two TD passes (eight, 1994), doing each so for the ninth time in 2011, while leading five scoring drives, including three consecutive TD marches to open the second half...Showed impressive calm and poise in the face of heavy pressure early in the game, settling into a groove that saw him deliver yet another excellent performance...Threw TDs of 24, 17, 9 and 4 yards, and did not throw an INT for the third consecutive game.

▶vs. Tampa Bay Buccaneers (11/20): Had what he described as an "off" day by his standards, but still managed to complete 23-of-34 attempts for 299 yards and three TDs, setting the NFL record with 10 consecutive games with a 100-plus passer rating (112.3)...Inched himself closer to Young's single-season record of 11 overall 110-plus rating games and his 31 TD passes were the third-most in league history by a QB through 10 games... Also extended his own franchise record by posting his 10th consecutive game with at least two TD passes, and set new franchise records for the most yards (3,169) and TD passes (31) through the first 10 games of a season...Led five TD drives and sealed the game with his game-long 40-yard TD pass to Nelson that came with 2:55 remaining in the fourth quarter to put Green Bay ahead 35-26, the game's final score...On the play, Nelson stuttered along the sideline looking for a back-shoulder throw, but Rodgers placed the ball perfectly out in front of him where the WR caught it in stride, outrunning the defense to the end zone...Also led a 15-play, 88-yard TD drive that chewed 8:27 off the clock on the offense's first possession of the game, capping it by handing off to NT B.J. Raji who bulled forward for a 1-yard TD to give Green Bay an early 7-0 lead...Threw a rare INT in the fourth quarter, just his fourth of the season through 10 games and what was his first in 117 pass attempts.

▶at Detroit Lions (11/24): Piloted the team to the first 11-0 start in franchise history and helped set a new franchise record with 382 points through 11 games, the fourth most by an NFL team through 11 contests since the AFL-NFL merger in 1970...Completed 22-of-33 attempts for 307 yards and two TDs in a clean performance against an aggressive, attacking defense... His passer rating of 116.6 made him the first QB in NFL history to post a 100-plus rating in 11 consecutive games and he joined Johnny Unitas (1959) and Peyton Manning (2004) as the only players to ever throw twoplus TD passes in each of the first 11 games of a season...Tied Young's single-season record by posting his 11th game with a 110-plus QB rating... Showed patience and efficiency operating the offense, putting together TD drives on three of four possessions between the second and third quarters, while again posting a clean sheet in the turnover department...Again led the offense on a scoring drive on the opening possession of the second half, directing a march that spanned 77 yards over 11 plays and culminated with a 1-yard TD run by Kuhn...On the following possession, made an excellent play-action fake to RB Ryan Grant on a run to the right, attracting all three LBs and S Chris Harris toward the line scrimmage, but dropping back to find Jones deep on a post pattern that the WR took the distance for a 65-yard TD, extending Green Bay's lead to 21-0.

▶at New York Giants (12/4): Finished with his third-highest passing vardage total through the season's first three guarters, having completed 29-of-46 attempts for 369 yards and four TDs in a hostile road environment against an energized opponent in need of a win...Remained consistent throughout the game despite falling victim to a handful of drops and what was at times heavy pressure...TD total matched his single-game career high and he extended his NFL record of consecutive games with a 100-plus passer rating to 12 (106.2)...Set new single-season franchise records by posting his eighth 300-yard passing and ninth three-plus TD game of 2011...Led his first significant two-minute drive of the season, driving the offense 68 yards in just four plays with the game tied at 35-35 with less than one minute remaining in the fourth quarter...Drive started at the Green Bay 20-yard line with 58 seconds left on the clock and the Packers holding one timeout...Surgically completed four consecutive throws to Finley (24 yards), Nelson (27), RB Brandon Saine (-1) and Jennings (18), advancing the ball to the New York 12-yard line and setting up Crosby to convert a 31-yard game-winning FG to give Green Bay a 38-35 win as time expired... Also led two 80-yard TD drives to close the first half and open the second, capping each with scoring passes to Driver and Jennings respectively... Was also the offense's leading rusher with 32 yards on four carries (8.0 avg.), converting first downs on three of his scrambles...

## 33 Brandon Saine, RB, Rookie, Ohio State

**2011 Season:** Rookie free agent who was signed to the team's practice squad following the conclusion of training camp...Spent the first seven weeks of the regular season on the practice squad and was signed to the active roster following the season-ending injury to RB Alex Green (knee) on Oct. 31...Made his regular-season debut at San Diego (Nov. 6), and has appeared in five games this season, both on special teams and in what is becoming an expanded role on offense...Has carried twice for 10 yards (5.0 avg.) and recorded one catch for 9 yards...Has also posted three tackles as a member of the kickoff coverage team.

► at San Diego Chargers (11/6): Dressed for the game and made his professional debut on special teams, registering his first career tackle, on the kickoff coverage unit when he dropped WR Richard Goodman at the San Diego 16-yard line in the third quarter.

▶vs. Minnesota Vikings (11/14): Appeared for the second time in as many weeks, and again notched a tackle in kickoff coverage when he nailed RB Lorenzo Booker after just a 5-yard return in the fourth quarter.

▶vs. Tampa Bay Buccaneers (11/20): Proved productive on special teams once

again, making the tackle on the game's opening kickoff, bringing down WR Sammie Stroughter at the Tampa Bay 23-yard line...Made a good block of S Sean Jones that helped spring WR Randall Cobb's 55-yard punt return in the fourth quarter.

► at Detroit Lions (11/24): Saw his first snaps from scrimmage as a pro and afforded himself well, carrying twice for 10 yards (5.0 avg.) and making a 9-yard reception...Entered the game with the Packers driving for a TD in the third quarter...Caught a swing pass from QB Aaron Rodgers and followed blockers down to the Detroit 3-yard line...The offense would cash in two plays later on a 1-yard TD run by FB John Kuhn.

► at New York Giants (12/4): Appeared in his fifth consecutive game, this time seeing his role increased even more, particularly after RB James Starks left the game with an ankle injury in the first half and did not return...Carried a season-high six times for 16 yards (2.7 avg.) and caught a season-best four passes for 29 yards (7.3 avg.) during the game...Made a pair of catches on a drive that followed a turnover just before halftime, netting 25 yards, including a season-long 22-yarder on a screen to help set up a FG attempt.

## 78 Derek Sherrod, T, Rookie, Mississippi State

**2011 Season:** Club's top selection in the 2011 NFL Draft, a long, rangy prospect with good physical tools and an impressive academic resume who has appeared at times in inaugural season due to injuries at the tackle positions...Was inactive for the first three contests but saw the field for the first time in Weeks 4 and 5, playing extensively at Atlanta (Oct. 9) when veteran T Chad Clifton was lost for the game to a hamstring injury on the offense's second possession.

▶vs. New Orleans Saints (9/8): Inactive.

►at Carolina Panthers (9/18): Inactive.

▶at Chicago Bears (9/25): Inactive.

▶vs. Denver Broncos (10/2): Dressed for the first time in his young career due to the absence of the injured Bryan Bulaga (knee), and entered the game late in the fourth quarter in place of Clifton (coaches' decision, rest).

► at Atlanta Falcons (10/9): Saw his most extensive action of the season after Clifton exited on the offense's second series with a significant hamstring injury...Was slotted in at RT with second-year man Marshall Newhouse shifting over to LT...Played the rest of the game at RT in a hostile road environment, helping the offense to scores on five of the ensuing six possessions (3 FGs, 2 TDs), posting 25 unanswered points en route to a 25-14 victory...On QB Aaron Rodgers' 70-yard TD to WR James Jones, blocked DE Lawrence Sidbury to the inside, allowing Rodgers time to hit Jones deep in the secondary to put Green Bay ahead 15-14.

▶vs. St. Louis Rams (10/16) - Dressed for the game as the top backup at both tackle positions, but did not see any game action.

▶vs. Minnesota Vikings (11/14): Appeared for the first time since Week 5, coming on in relief of Bulaga, but seeing the field only for three kneel-downs in the fourth quarter as the Packers ran out the remaining 1:34 on the clock in what was a 45-7 victory.

▶vs. Tampa Bay Buccaneers (11/20) - at New York Giants (12/4): Active, but did not play.

# 37 Sam Shields, CB, 2nd Year, Miami

**2011 Season:** A young talent with exceptional speed and developing coverage skills who placed a stranglehold on the defense's nickel CB position as a rookie in 2010...Has appeared in 11 games with six starts, posting 28 tackles (24 solo), and has tied his career highs with nine passes defensed and two INTs.

▶vs. New Orleans Saints (9/8): Saw extensive action as the Packers spent most of the game in their nickel defense against the Saints' wide-open passing attack...Started the game and appeared on 72 plays, finishing with new career highs in both tackles (six, five solo) and passes defensed (three), also forcing his first career fumble...One of his pass break-ups came on the first play of the Saints' two-minute drive at the end of the first half when he ran step for step in man coverage with New Orleans' speedster WR Devery Henderson on a go-route down the sideline...Turned to the ball and deflected it away, nearly making the interception...Another came in coverage of a WR Robert Meachem slant early in the fourth quarter as he closed quickly and got an arm in to bat the ball away...Recorded his first career forced fumble when he stripped Henderson's following a 9-yard gain in the third quarter and ball rolled out of bounds...Made one of the more unsung plays of the game on special teams, serving as the 'safety' on the kickoff coverage team...Again showed his impressive speed by coming from the opposite side of the field to track down RB Darren Sproles and run him out of bounds following a 57-yard return in the third quarter, likely saving a TD as the last line of defense.

► at Carolina Panthers (9/18): Started at RCB in the absence of the injured Williams (shoulder), recording a solo tackle.

► at Chicago Bears (9/25): Resumed his nickel CB role upon Williams' return to the starting lineup, but opened the game as the defense came out in its familiar 5-DB personnel grouping...Registered three solo tackles and a pass defensed...Broke up a fourth-down pass intended for WR Johnny Knox in the fourth quarter to force a turnover on downs, keeping the score 27-17 and essentially sealing the win for Green Bay...On the play, quickly closed on Knox's in-breaking route and wrapped the WR up as the ball arrived, jarring it loose and keeping him from making the reception...Also drew a 15-yard personal foul against WR Devin Hester late in the fourth quarter after the two sparred following the end of a play...Maintained his composure and came up big on the following play when he made a nice open-field tackle of RB Matt Forté on a third-and-long to force a punt.

▶vs. Denver Broncos (10/2): Had an up-and-down day in coverage against premier WR Brandon Lloyd, but scored a victory for himself with an INT early in the fourth quarter...On the play, was in single coverage on Lloyd, briefly biting on a fake to the outside, but recovering in time to close on the ball and jump to haul it in inside the Green Bay 5-yard line...Circled through the end zone and used his speed to bring it out and advance it for a career-long 60-yard return to the Denver 46-yard line...Possession led to an eight-play, 46-yard TD drive that culminated with a 8-yard TD pass from QB Aaron Rodgers to WR Donald Driver to extend the Packers' lead to 49-23.

► at Atlanta Falcons (10/9): Finished with two tackles (both solo) in what was arguably his most consistent performance of the young season...Was matched often with rookie phenom Julio Jones and helped limit the WR to just one catch for 16 yards...Atlanta receivers as a whole combined for just 10 catches for 86 yards (8.6 avg.) and the Falcons' gross passing total of 167 yards was a season-low for the defense...Pass defensed came when he was matched in man-coverage against Jones on a vertical route down the left sideline...Jumped to break up the pass, knocking the ball away despite a distinct height advantage for the WR.

▶vs. St. Louis Rams (10/16): Tied his career-high set in the season opener with six tackles (five solo) and also matched his career-best from his rookie season by recording his second INT...INT came when he thwarted a Rams' red-zone drive late in the third quarter by capitalizing on good position and an underthrown ball to pick off a QB Sam Bradford fade in the end zone late in the third quarter...Play was particularly impressive given that he was matched against WR Danario Aleander who holds a distinct height advantage at six-foot-five...The play was bittersweet because while attempting to return the ball out of the end zone, he ran horizontally and was side-swiped by WR Brandon Gibson, who delivered a punishing hit that caused Shields to suffer a concussion and he did not return to the game.

► at Minnesota Vikings (10/23): Missed the practice week while dealing with lingering effects of the concussion, and was inactive on gameday for the first time since Week 5 of the 2010 regular season.

► at San Diego Chargers (11/6): Started the game with the defense in its nickel alignment and finished with three tackles (all solo) and a pass defensed... Broke up a pass by QB Philip Rivers intended for WR Vincent Brown on the Chargers' unsuccessful final drive of the fourth quarter...Rivers was intercepted by S Charlie Peprah on the following play to seal the game for the Packers.

▶vs. Minnesota Vikings (11/14): Started as the third CB and helped limit the Minnesota pass offense to just 190 yards, the defense's second-lowest yield in the season's first nine games...The Vikings' WRs accounted for just 101 of those yards.

►vs. Tampa Bay Buccaneers (11/20): Credited with two tackles (both solo)... Also drew an offensive pass interference penalty against TE Kellen Winslow on a play in the end zone that was initially ruled a TD...Ensuing third-and-long fell incomplete and the Bucs were forced to settle for a FG. ► at Detroit Lions (11/24): Finished with three solo tackles and was part of a secondary that helped limit Detroit WRs to just 101 total yards on 10 catches (10.1 avg.).

► at New York Giants (12/4): Totaled two tackles (both solo) and his careerhigh tying ninth pass defensed of the season...Saw extended action in the fourth quarter after CB Charles Woodson suffered a concussion and did not return...Pass defensed came on the second play after Woodson departed when he was matched in single coverage on a vertical route along the right sideline against WR Hakeem Nicks...Leapt to deflect a QB Eli Manning first-down pass intended for Nicks on a drive that ended with a punt two plays later.

## 71 Josh Sitton, G, 4th Year, Central Florida

**2011 Season:** Powerful, consistent blocker has evolved into one of the top players at his position across the league and is beginning to receive the appropriate recognition for his steady play...Had started all 11 games at RG before suffering a knee sprain at Detroit in Week 12 and landing on the inactive list at the N.Y. Giants (Dec. 4) for the first time since Week 3 of his rookie season in 2008...Had started 48 straight games (including play-offs) dating back to the 2008 season finale...Prior to the injury, had been an integral part of the blocking unit for the league's No. 1-ranked scoring offense (35.0 ppg.) and No. 4 yardage offense (405.3 ypg.).

▶vs. New Orleans Saints (9/8): Helped pave the way for an excellent offensive performance that saw the unit rack up 399 total yards while allowing just two sacks to the Saints' aggressive defense...Helped control the line of scrimmage against a formidable interior defensive line as the Packers' two primary ball-carriers, RB Ryan Grant and RB James Starks, combined for 97 yards on 21 carries (4.6 avg.)...Made an outstanding pair of blocks on Starks' 17-yard TD toward the end of the second quarter...Started with a combination block with T Bryan Bulaga on DT Mitch King, but quickly moved to the second level where he cut down LB Jonathan Casillas on the backside, allowing Starks to ultimately go in for the score.

► at Carolina Panthers (9/18): Part of a protection unit that allowed QB Aaron Rodgers to be sacked just once, as the offense posted 419 net yards in its first road outing of the season...Made a pair of excellent blocks on Starks' game-long 40-yard run in the third quarter...With Starks knifing between he and C Scott Wells, he started out with in concert with Wells to combination-block DT Terrell McClain briefly before getting out on LB Dan Connor, sealing him to help spring Starks for the explosive gain...Also fanned back to help Bulaga on DE Charles Johnson on an outside rush on the offense's first scoring drive during the second quarter...Protection allowed Rodgers time to find TE Jermichael Finley downfield for a 39-yard gain on third down.

► at Chicago Bears (9/25): Part of an offensive line that cleared the way for a 392-yard offensive output and controlled the Bears' aggressive defensive front for most of the game...Had a pair of good blocks on RB Ryan Grant's 13-yard run on the game's first play...Started in combination with Wells on DT Matt Toeaina, but disengaged to move out to the second level on LB Brian Urlacher...Also made a sealing block on LB Lance Briggs on another 13-yard cutback run by Grant in the second quarter...Blocked down on DT Anthony Adams on Grant's game-long 14-yard carry in the third quarter and the RB finished with 92 yards on 17 carries (5.4 avg.) for the game.

►vs. Denver Broncos (10/2): Played a critical role in helping pave the way for an offense that totaled more than 500 yards and six TD drives against the Broncos...Helped create time for Rodgers to pass for more than 400 yards for the second time in his career and only be sacked twice in 40 dropbacks (neither of which were charged to Sitton)...Helped create the enormous rushing lane on Rodgers' 11-yard TD run early in the second quarter when he pushed DT Brodrick Bunkley to the inside, creating a gaping hole between RG and RT...Also blocked LB Joe Mays on Starks' game-long 22-yard run early in the fourth quarter.

► at Atlanta Falcons (10/9): Helped clear the way for another 400-plus net yardage day, despite the OL being without each of its starting tackles for most of the game...Created consistent time for Rodgers to complete 26-of-39 attempts for 396 yards, the fourth-highest passing output on the road in franchise history.

▶vs. St. Louis Rams (10/16): Played the entire game despite suffering an ankle injury at Atlanta the week before and being limited in practice throughout the week...Helped keep Rodgers upright for the balance of the game, as the line yielded just one sack in 28 pass attempts, their second one-sack outing of the season (also at Carolina)...Made a sturdy block on DT Justin Bannan on Rodgers' 93-yard TD pass to WR Jordy Nelson in the second quarter...Allowed Rodgers to throw for 300 yards for the fifth time in the season's first six games.

►at Minnesota Vikings (10/23): Part of a protection unit that overcame a difficult road environment to allow Rodgers to throw for more than 300 yards for the sixth time in seven games en route to the second-highest single-game passer rating of his career (146.5)...Found himself matched yet again with perennial Pro Bowl DT Kevin Williams for most of the game, affording himself well as the defender was credited with just two tackles in the official statistics...Helped pilot a clock-killing, "four-minute" drive late in the fourth quarter that saw Starks carry six times for 55 yards into the teeth of the Vikings' defense...The RB ripped off runs of 15, 20 and 13 on the drive, all three of which came to the right side of the line...Teamed with Bulaga to make an excellent pick up of an LB run blitz, blocking up LB Chad Greenway on Starks' 15-yarder on the first play of the series... On Starks' back-breaking 13-yard run to convert a third-and-7 with 1:17 to play, kicked out to the second level to again seal Greenway, getting Starks into the secondary for the game's clinching play.

► at San Diego Chargers (11/6): Part of an offense that produced five scoring drives and 31 points despite only having eight true possessions during the game...Made a good drive block on DE Vaughn Martin on Starks' game-long 20-yard carry in the second quarter...Also teamed with G T.J. Lang to block DT Cam Thomas on Rodgers' 25-yard scramble on a TD drive late in the second quarter...Sustained protection against powerful DT Antonio Garay on a Rodgers' play-action bootleg that resulted in a 64-yard completion to Nelson early in the fourth quarter.

▶vs. Minnesota Vikings (11/14): Blocked for yet another productive output by the offense, one that featured six total scoring series, including four consecutive TD drives to open the second half...Created sufficient time for Rodgers to complete 23-of-30 for 250 yards and four TDs for a QB rating of 140.1, his third consecutive 140-plus outing...Again helped contain Williams on the interior, who finished the game with just two total tackles and no sacks.

▶vs. Tampa Bay Buccaneers (11/20): Part of an OL that cleared the way for five TD drives and 378 yards of offense on the afternoon...Protection unit yielded just two sacks, their lowest total since Week 6 vs. St. Louis and allowed Rodgers to post his NFL record 10th consecutive game with a 100-plus passer rating (112.3)...Exited to the second level and made a good block on LB Mason Foster on Starks' game-long 20-yard run in the fourth quarter.

► at Detroit Lions (11/24): Started the game and was matched regularly with standout DT Ndamukong Suh, whom he kept contained for the balance of the first half before suffering a knee injury...Left the game just before halftime after another player fell on the back of his leg and did not return. ► at New York Giants (12/4): Was ruled out of the game early in the week and was inactive for the first time since Week 3 of his rookie season, ending a starting streak that had spanned 48 games (including playoffs).

## 51 D.J. Smith, LB, Rookie, Appalachian State

**2011 Season:** Instinctive, productive collegiate defender who was been an immediate contributor on special teams in his first professional season...Has appeared in all 12 contests, making his first career start at the N.Y. Giants in Week 13 (Dec. 4)...Has been a regular on special teams throughout the season and is tied for second on the team with nine tackles on the coverage units...Saw his first extended playing time from scrimmage at Detroit in Week 12 after injuries hit the ILB position...For the season, has 16 tackles (12 solo) on defense.

▶vs. New Orleans Saints (9/8): As expected, made a statistical impact on special teams in his first pro contest, posting a team-high two special teams tackles against the Saints...First tackle came in kickoff coverage when he slipped beneath a block and dropped RB Darren Sproles at the New Orleans 17-yard line...Also caught Sproles following a 20-yard punt

return, preventing an even more explosive gain.

► at Carolina Panthers (9/18): Returned to his native Charlotte in just his second NFL game, appearing on special teams, recording a tackle in kickoff coverage when he corraled RB Mike Goodson on a third-quarter return at the Carolina 23-yard line.

► at Chicago Bears (9/25): Recorded his fourth special teams tackle of the season on the opening kickoff of the second half when he spun off a block by LB Brian Iwuh and tackled WR Johnny Knox at the Chicago 26-yard line...Helped contain the Bears explosive return game to a 21.3-yard average on kickoffs and only two returnable punts on the afternoon.

▶vs. Denver Broncos (10/2): Appeared in the game, but did not record any statistics.

► at Atlanta Falcons (10/9): Appeared in the game, but with the Falcons posting a combined two returns between both punts and kickoffs, he did not record any tackle statistics.

▶vs. St. Louis Rams (10/16): Played on special teams and notched his fifth coverage tackle when he dropped RB Quinn Porter at the Rams' 19-yard line on a second-quarter kickoff return.

► at Minnesota Vikings (10/23): Picked up his sixth special teams tackle when he beat a block by LB Kenny Onatolu to drop RB Lorenzo Booker at the Minnesota 20-yard line on a kickoff return late in the third quarter...Also made a good block on LB Erin Henderson on WR Randall Cobb's seasonlong 42-yard punt return that set up a TD early in the third quarter.

► at San Diego Chargers (11/6): Appeared in the game on special teams but not record any statistics.

▶ vs. Minnesota Vikings (11/14): Recorded his seventh coverage tackle of the season when he brought down CB Marcus Sherels after a 5-yard punt return in the second quarter...A critical part of the coverage teams that allowed the Vikings just 69 total combined return yards on both kickoffs and punts (four kickoffs, two punts).

▶vs. Tampa Bay Buccaneers (11/20): Credited with a tackle on the kickoff coverage team.

▶at Detroit Lions (11/24): Appeared in his usual role on the various special teams units, but entered the game near the end of the first quarter after starter Desmond Bishop left the game with a calf injury...Played the remaining three quarters in what was an impressive defensive performance against one of the league's top scoring and yardage offenses entering the game...Finished with seven tackles (four solo) and a QB hit... Made his presence felt on his very first play from scrimmage, attacking the line on a run play, shedding TE Brandon Pettigrew and dropping RB Kevin Smith for no gain...Also credited with a tackle on kickoff coverage when he blasted WR Stefan Logan at the Detroit 21-yard line in the second quarter.
▶at New York Giants (12/4): Started his first career game at the 'Mack' LB position after both Bishop and A.J. Hawk were rendered inactive due to calf injuries...Tied for the team lead with nine tackles (eight solo) and was also credited with a pressure.

## 97 Vic So'oto, LB, Rookie, Brigham Young

**2011 Season:** Non-drafted, converted DE who made the club out of training camp after coming on strong with excellent performances in the final two preseason games...Has appeared in four games, seeing time almost exclusively on special teams.

▶vs. New Orleans Saints (9/8): Inactive...Suffered a back injury during the week of preparation and was held out of action.

- ▶at Carolina Panthers (9/18): Inactive.
- ▶at Chicago Bears (9/25): Inactive.

▶vs. Denver Broncos (10/2): Made his professional debut, appearing on special teams and for one play late in the game on defense, but did not record any statistics.

▶at Atlanta Falcons (10/9): Inactive.

▶vs. St. Louis Rams (10/16): Inactive.

► at Minnesota Vikings (10/23): Appeared in the game on special teams and recorded the first coverage tackle of his career when he fought off a block to drop explosive return man WR Percy Harvin at the Minnesota 25-yard line in the first quarter.

▶at San Diego Chargers (11/6): Inactive.

▶vs. Minnesota Vikings (11/14): Returned to the lineup, playing primarily on

special teams, where he notched his second special teams tackle of the season in kickoff coverage...Also saw time late in the game on defense, where he recorded his first career tackle.

►vs. Tampa Bay Buccaneers (11/20: Appeared both on defense and special teams, seeing time in the rotation at ROLB and recording a solo tackle. ►at Detroit Lions (11/24): Inactive.

► at New York Giants (12/4): Appeared exclusively on special teams, but did not record any statistics.

## 44 James Starks, RB, 2nd Year, Buffalo

**2011 Season:** Physical young runner who has combined with veteran Ryan Grant to spearhead the rushing attack for the NFL's No. 4-ranked yardage offense (405.3 ypg)...Has played in all 12 games, starting two... For the season, leads the team with 565 yards on 127 carries (4.4 avg.) and a TD, while also ranking fourth on the team with 28 catches for 210 yards (7.5 avg.) in the passing game.

▶ vs. New Orleans Saints (9/8): Led the team with 57 yards on 12 carries (4.8) and his first career regular-season TD, showing both the power and elusiveness that made him a helpful contributor during the team's playoff run in 2010...Highlight play came on his 17-yard TD to cap a 14-play, 80-yard drive later in the second quarter...Knifed into the left side of the line of scrimmage, working his way to the second level where he stepped over a diving S Malcolm Jenkins and then took on S Roman Harper, dragging him the rest of the way into the end zone...Teamed with fellow RB Ryan Grant to provide balance (combined 21 carries, 97 yards, 4.6 avg.) for the Packers' proficient passing attack.

▶at Carolina Panthers (9/18): Carried nine times for a regular-season careerhigh 85 yards (9.4 avg.), also adding three catches for 30 yards in the passing game (10.0 avg.)...Saw his career-long rush come on the offense's third drive of the second half, racing 40 yards on a first-down run...Lined up behind TE Tom Crabtree and FB John Kuhn as part of a three-man backfield...Took the handoff and exploded between C and RG, wiggling through the second level past LB Dan Connor and S Sherrod Martin and into the open field before being run out of bounds at the Carolina 28-yard line after the gain of 40...The carry marked the longest by a Green Bay player since Brandon Jackson's 71-yard run at Washington in Week 5 of 2010...Also had an important run with the offense buried deep inside its own territory late in the fourth guarter...Green Bay took over at its own 4-yard line following a turnover of downs...His 12-yard carry on first down allowed the offense sufficient breathing room for Rodgers to check to a pass and hit WR Jordy Nelson for an 84-yard TD on the following play...On the throw to Nelson, teamed with FB John Kuhn to pick up a blitzing S Charles Godfrey from the right side of the formation.

▶at Chicago Bears (9/25): Made three catches for 9 yards (3.0 avg.) and carried 11 times for just five yards against Chicago...Did make a good play in protection when he helped pick up a blitzing S Brandon Meriweather as part of a six-man pressure on the offense's opening drive of the game ... Block allowed Rodgers time to find WR Greg Jennings for a gain of 19 yards on what was an eventual TD drive that gave Green Bay the early lead. ▶vs. Denver Broncos (10/2): Made his first career regular-season start in the absence of an injured Grant (kidney) and carried 13 times for 63 yards (4.8 avg.), also notching then career highs in both catches and yards, collecting five for 38 (7.6 avg.) in the passing game...Made his career-long 16-yard catch-and-run on a 16-varder during a two-minute drive to close out the first half...On the play, made a chip block on LB Von Miller, but released to catch the ball from Rodgers and take it up field for the long gain...Rodgers found WR Greg Jennings on the following play for a 17-yard TD to put Green Bay ahead 28-17 going into halftime...Game-long 22-yard run came early in the fourth quarter when he stormed through the right side of line and into the secondary on the well-blocked play.

► at Atlanta Falcons (10/9): Led the team in rushing with 12 carries for 40 yards (3.3 avg.), also contributing in the passing game where he posted two catches for 19 yards (9.5 avg.)...Helped the offense score on five of six possessions in the second and fourth quarters as part of a 25-unanswered point output en route to a 25-14 victory.

▶vs. St. Louis Rams (10/16): Carried a team-high 13 times for 49 yards (3.8 yards) and had two catches for 17 yards (8.5 avg.)...Game-long 15-yard

run came through LG and LT early in the second quarter, and the subsequent first down resulted in a 35-yard TD from Rodgers to WR James Jones.

►at Minnesota Vikings (10/23): Led the team in rushing with 13 carries for 75 yards (5.8 avg.), also adding three catches for 24 yards (8.0 avg.)... Average per carry was his career high (min. 10 attempts)...Most impressive was his performance on the game's final drive, a "four-minute" situation where the offense attempted to run the final 2:30 off the clock...On the drive, carried six times for 55 yards despite eight and nine-man Minnesota fronts desperate to stop the run and get the ball back to its offense... Ripped off runs of 15, 20 and 13 yards on the drive to help burn each of Minnesota's three timeouts and the two-minute warning...On the 20-yard run around right end, broke tackle attempts by both S Husain Abdullah and LB Erin Henderson and stayed in-bounds, forcing the Vikings to use their final timeout...Back-breaking run came three plays later on a third-and-7, when he exploded through a hole between C and RG, breaking tackles by LB Chad Greenway and CB Asher Allen for a 13-yard gain the yielded Green Bay a first down and allowed Rodgers to kneel to close out the game.

► at San Diego Chargers (11/6): Finished with a team-high 66 yards on 13 carries (5.1 avg.) and also made one catch for 9 yards...His game-long 20-yard carry came on his first attempt of the game when he slashed through the left side of the line, avoiding a tackle by blitzing CB Dante Hughes and then breaking an arm tackle by S Steve Gregory before being brought down deeper in the secondary...Was also useful in protection where he helped G T.J. Lang with a block against DE Jacques Cesaire on Rodgers' 21-yard TD pass to Jones early in the fourth quarter.

▶vs. Minnesota Vikings (11/14): Helped create a sound balance offensively with 13 carries for 63 yards (4.8 avg.) in what was another impressive scoring outing for the unit...Also added three catches for 11 yards (3.7 avg.)...Had back-to-back carries that netted 24 yards on a third-quarter TD drive, highlighted by his game-long 15-yarder through the right side of the line...Offense would cash in with a TD three plays later to extend the lead to 31-7.

▶vs. Tampa Bay Buccaneers (11/20): Illustrated once again that he must be accounted for in the passing game, tying for the team lead with six catches for 53 yards, new career highs in both categories...Also carried 11 times for 38 yards (3.5 avg.) with a long of 20...Had six touches on a key fourthquarter TD drive that netted 55 (2-26 rush, 4-29 rec.) of the offense's 85 yards on a series that culminated with a 2-yard TD run by Kuhn...Suffered a knee injury at the tail end of a carry with just over three minutes remaining in the game and did not return.

► at Detroit Lions (11/24): Rehabilitated the knee injury during a short preparation week and made his second start of the season at Detroit...Carried four times for 19 yards (4.8 avg.), but was rested for most of the second half once the game was in hand.

► at New York Giants (12/4): Appeared briefly in the game, carrying three times for 5 yards (1.7 avg.) but suffered an ankle injury in the first half and did not return.

# 82 Ryan Taylor, TE, Rookie, North Carolina

**2011 Season:** Seventh-round draft pick who made the team after an impressive training camp and preseason...Has made an immediate impact as a core player on each of the special teams units, and leads the team with 10 coverage tackles.

▶vs. New Orleans Saints (9/8): Inactive.

► at Carolina Panthers (9/18): As expected, made his presence felt immediately on special teams upon returning to his home state for his professional debut...Set the tone on the opening kickoff when he slammed into LB Omar Gaither and ran him back a number of yards, destroying the return lane for RB Mike Goodson, allowing LB Jamari Lattimore to make an easy tackle at Carolina's 15-yard line...Also made two tackles of his own, one each on the kickoff and punt coverage units...Shared a tackle with LB Brad Jones on a 7-yard punt return by WR Armanti Edwards in the first quarter and added an additional assist in kickoff coverage.

► at Chicago Bears (9/25): Played exclusively on special teams and did not record any statistics...Made a good block on TE Kyle Adams at the start of WR Randall Cobb's 17-yard punt return late in the first quarter, pushing

him past the point where Cobb caught the ball.

▶ vs. Denver Broncos (10/2): Appeared on special teams, sharing a tackle on the opening kickoff with fellow rookie TE D.J. Williams, when the pair corraled WR Quan Cosby at the Denver 16-yard line.

► at Atlanta Falcons (10/9): Played on special teams, helping limit the Falcons to a total of just two returns of both punts and kickoffs combined...Was credited with a tackle on WR Eric Weems lone kickoff return of the contest.
 ► vs. St. Louis Rams (10/16): Appeared in the game, only on special teams but did not record any statistics.

► at Minnesota Vikings (10/23): Played on special teams and his block on LB Kenny Onatolu helped spring WR Randall Cobb's then season-long 42-yard punt return in the third quarter.

► at San Diego Chargers (11/6): Made a career-high two tackles on special teams, one each on kickoff and punt coverage...Fought off a block by FB Jacob Hester and nailed WR Richard Goodman at the San Diego 17-yard line on a kickoff return in the first quarter...Also brought down WR Patrick Crayton on a punt return in the fourth quarter.

▶vs. Minnesota Vikings (11/14): A key part of what was a banner day for the kickoff and punt coverage units that allowed just 69 total return yards in six attempts (four kickoffs, two punts)...Tallied his seventh coverage tackle of the season when he brought down RB Lorenzo Booker at the Minnesota 21-yard line after an 18-yard kickoff return early in the fourth quarter... Also made a key block on FB Ryan D'Imperio to help create the wide lane used by Cobb at the beginning of his 80-yard punt return for a TD early in the first quarter.

▶vs. Tampa Bay Buccaneers (11/20): Appeared in the game on special teams but did not record any statistics...Again made a good block to help spring a long punt return...This time, it was his block on LB Adam Hayward that helped create the initial lane used by Cobb on what was a 55-yard punt return in the fourth quarter.

► at Detroit Lions (11/24): Credited with two special teams tackles in kickoff coverage and was part of the units that helped the Packers win the field position battle by more than 150 yards during the game.

► at New York Giants (12/4): Appeared in the game on special teams but did not record any statistics.

## 93 Erik Walden, LB, 4th Year, Middle Tennessee State

**2011 Season:** A mid-season pick-up in 2010 who has started the first 12 games of 2011 at ROLB opposite Clay Matthews...For the season, ranks fourth on the defense with 68 tackles (40 solo), three sacks and two passes defensed.

▶vs. New Orleans Saints (9/8): Opened the regular season as a starter for the first time in his pro career and answered the bell with six tackles (four solo), a sack and a pass defensed against the Saints...Sack came on a critical third-and-2 from the Green Bay 7-yard line...Came through unblocked on a rush from the ROLB position in an apparent miscommunication by the New Orleans OL...Dropped QB Drew Brees for a 13-yard loss, limiting the Saints to a 38-yard FG on fourth down...Pass deflection came in coverage of athletic TE Jimmy Graham...Carried Graham down the seam and dove to deflect the pass from Brees on a drive that ultimately ended with a punt. ▶at Carolina Panthers (9/18): Again started at ROLB, seeing time on 66 plays and recording five tackles (four solo) and two QB hits...Part of a front that was particularly stingy against the run throughout the game, allowing the Panthers RB tandem of Jonathan Stewart and DeAngelo Williams a mere 18 yards on 11 carries (1.6 avg.).

► at Chicago Bears (9/25): Made five tackles (four solo, one for loss) from his ROLB post, helping to set the edge for a run defense that allowed just 13 yards on 12 carries (1.1 avg.) during the game...Tackle for loss came on a run to his side that saw him stack TE Kellen Davis at the line of scrimmage, free up an arm, and bring down RB Matt Forté a 1-yard loss, despite still being somewhat engaged in the block...Was also credited with two QB hits. ►vs. Denver Broncos (10/2): Started and finished with four tackles (three solo) and two QB hits.

► at Atlanta Falcons (10/9): Returned to his native state and posted five tackles (two solo) and a season-high four QB hits for a defense that did not yield a single point after the 12:29 mark of the second quarter.

▶vs. St. Louis Rams (10/16): Started at ROLB, but rotated regularly with LB

Frank Zombo, who returned to the lineup for the first time in 2011... Finished with four tackles (two solo) and a QB hit...Also drew a hold on LT Rodger Saffold on the second play from scrimmage that negated a 14-yard completion from QB Sam Bradford to WR Greg Salas.

► at Minnesota Vikings (10/23): Tallied six tackles (three solo) and matched his season high with four QB hits...One of his four QB hits came when he exploded past WR Michael Jenkins on a third-quarter rush, closing ferociously on QB Christian Ponder, who threw the ball errantly to avoid taking a sack.

► at San Diego Chargers (11/6): Finished with five tackles (three solo, two for loss), a team-leading six QB hits and a pass defensed in what was one of his better performances in the season's first half...Picked up his second sack of the season when he beat LT Marcus McNeill around the corner and pursued QB Philip Rivers all the way to the opposite sideline, dropping him for a 1-yard loss in the third quarter...Had a pair of impressive efforts on back-to-back plays on San Diego's second to last series of the fourth quarter...On the first, slipped inside of McNeill and dropped RB Mike Tolbert for a 1-yard loss...On the next play, stunted inside on a blitz and was engaged with C Nick Hardwick, but still managed to deflect a Rivers pass intended for WR Vincent Jackson behind him...Also drew a holding penalty on TE Randy McMichael when he set the edge on San Diego's first play of the third quarter, a run by RB Mike Tolbert to his side.

▶vs. Minnesota Vikings (11/14): Credited with three tackles (all solo) and rarely exited the field with Zombo listed as a gameday inactive due to a hamstring injury...Part of a defense that yielded a total of 14 first downs and forced six punts, two turnovers on downs and an INT in 11 Minnesota possessions.

▶vs. Tampa Bay Buccaneers (11/20): Led the defense with a season-high 11 tackles (six solo, one for loss) and his third sack of the season...On the sack, shot past TE Luke Stocker who had come from across the formation to block him, wrestling QB Josh Freeman to the ground for a 3-yard loss... Third sack of the season matched his career high set in 2010...Also lined up at LOLB and flushed Freeman out of the pocket, helping to force the first of his two INTs, the first coming late in the second quarter.

► at Detroit Lions (11/24): Finished as the team's leading tackler for the second consecutive week with 10 stops (seven solo), also adding three QB hits during the game...Did not record a sack but drew an illegal use of the hands penalty against LT Jeff Backus that put Detroit at first-and-20 on a drive that ended with a punt three plays later...Had what would have been his second sack in as many weeks negated by a Detroit penalty...Had chased down QB Matthew Stafford, dropping him for a 1-yard loss, but a chop block executed against LB D.J. Smith drew the accepted flag.

► at New York Giants (12/4): Tallied four tackles (two solo, one for loss) and three QB hits during the game.

## 63 Scott Wells, C, 8th Year, Tennessee

**2011 Season:** Gritty veteran leader who has started the last 44 games (including playoffs) at C and is beginning to receive recognition nationally for his consistency and performance...Was named to *Sports Illustrated's* Midseason All-Pro team...Has started each game so far this season, helping the offense rank No. 4 in the NFL at 405.3 yards per game.

▶vs. New Orleans Saints (9/8): Had one of his finest games in the season opener, directing all of the line calls and protections against the exotic blitz schemes presented by the Saints' aggressive defense...Helped pave the way for 399 yards of total offense and five scoring drives, helping the team to 42 points, the second most in a season opener in franchise history...Made an excellent block on RB James Starks'17-yard TD run in the second quarter, sealing DT Sedrick Ellis and allowing Starks to work his way through the line and ultimately into the end zone.

►at Carolina Panthers (9/18): Had another strong performance inside and was an instrumental cog in some of the game's biggest plays...On the first drive of the third quarter, he flattened NT Sione Fua on a play-action runfake to the left side...QB Aaron Rodgers rolled back the right and found WR Greg Jennings for a 49-yard TD on the play to put the Packers up 14-13... Made blocks on both DT Terrell McClain and Fua on Starks' game-long 40-yard carry in the third quarter...Started on Fua, but finished McClain on a well-blocked play by the entire line that saw Starks power through the large crease created by he and RG Josh Sitton...Also was perfect with the snap operation in the team's first road game of the young season.

►at Chicago Bears (9/25): Had a strong performance in a difficult road environment against a talented Chicago DL/LB group...Did not have an errant snap and helped the offense maintain a balance en route to 392 net yards on the day...Teamed with Sitton on the game's first play to block DT Matt Toeaina when RB Ryan Grant steamed forward for 13 yards on an eventual TD drive...Also flattened DT Anthony Adams on a 10-yard run by Grant in the third quarter.

▶vs. Denver Broncos (10/2): Cleared the way for the most prolific offensive performance to date this season, a 500-yard net output and six TD drives against Denver...Allowed Rodgers to become the first QB in NFL history to throw for 400-plus yards, four TDs and have two rushing TDs in the same game...Made a good block on DT Ryan McBean on Starks' game-long 22-yard run early in the fourth quarter, helping to create a lane through C and RG...Line allowed just two sacks in 40 dropbacks and allowed for a 4.0-yard per carry average in the run game (111 yards on 28 attempts).

► at Atlanta Falcons (10/9): Helped maintain communication and cohesiveness up front in a hostile environment, even though the line played the bulk of the game without either of its starting tackles...Created time for Rodgers to throw for 396 yards and two TDs, the fourth-highest yardage output by a Green Bay QB on the road in team history...Offense scored 25 unanswered points between the second and fourth quarters, embarking on five scoring drives in six possessions after the team fell behind 14-0...Teamed with LG T.J. Lang to block DT Peria Jerry on Rodgers' 70-yard TD pass to WR James Jones in the third quarter.

▶vs. St. Louis Rams (10/16): Part of an OL that helped Rodgers eclipse the 300-yard plateau for the fifth time in the season's first six games, while being sacked just once...Offense scored TDs on three consecutive scoring drives in the second quarter to mount a 24-0 halftime lead...Made a good block when he flattened DT Justin Bannan on Starks' game-long 15-yard run to convert a fourth-and-1 early in the second quarter...Rodgers threw a 35-yard TD to Jones on the ensuing first down.

► at Minnesota Vikings (10/23): Had another excellent performance, highlighted by a particularly strong finish in a difficult road environment against a talented Minnesota front...Helped protect Rodgers en route to another 300yard passing day, one that also featured his second-highest single-game QB rating (146.5) and three TD passes...Keyed an outstanding finish by the OL in a clock-killing "four-minute" situation late in the fourth quarter...The offense assumed possession at its own 20-yard with 2:30 remaining and Minnesota holding all of its timeouts...Proceeded to dominate the Vikings front on the ensuing five plays, allowing Starks to carry six times for 55 yards on the drive to secure the 33-27 Green Bay victory...Executed a pair of near-perfect reach blocks on DT Fred Evans on the final drive, first on 20-yard Starks' run around right end and then on a back-breaking 13-yard carry between C and RG three plays later that converted a third-and-7 with just over a minute remaining.

► at San Diego Chargers (11/6): Keyed an efficient offense that cranked out five scoring drives and 31 points in eight possessions and allowed Rodgers to post a passer rating of 145.8 during the game...Also helped Rodgers become the first QB in NFL history to have 2,600 yards and 24 TDs through eight games of the season...Made a good block when he moved out to the second level to seal LB Takeo Spikes, who just missed Starks on his game-long 20-yard carry in the second quarter...Picked up a blitzing Spikes and single blocked the LB as part of a five-man pressure, allowing Rodgers to find Nelson for a 16-yard TD just before halfitme.

▶vs. Minnesota Vikings (11/14): Part of an OL that protected for another proficient Rodgers passing outing, one that saw him complete 23-of-30 for 250 yards and four TDs...The offense produced six scoring drives, including four consecutive TDs to open the second half that put the game out of reach.

▶vs. Tampa Bay Buccaneers (11/20): Helped neutralize former college teammate and powerful DT Albert Haynesworth, limiting the veteran to just one tackle and helping clear the way for five TD drives and Rodgers' NFL record 10th consecutive 100-plus passer rating game (112.3).

► at Detroit Lions (11/24): Again comandeered the operation in a hostile environment against an aggressive and deep defensive line, allowing Rodgers to stay mostly clean while completing 22-of-33 for 307 yards and two TDs...Game marked the NFL-record 11th straight that Rodgers eclipsed the 100-plus passer rating plateau and the QB became just the third player in NFL history to throw two or more TD passes in each of the first 11 games of a season.

► at New York Giants (12/4): Part of a front that helped protect Rodgers en route to his single-season franchise record eighth 300-yard passing game and ninth with three or more TD passes...Overall, the QB completed 28-of-46 for 369 yards and four TDs...Yardage total was his third highest of the season through the first 12 games, and his TD output matched his regular-season career high that he had also posted three previous times in 2010...Made a good kick block in the open field on LB Jacquian Williams late in the second quarter to spring RB Brandon Saine for a 22-yard gain on a screen.

## 84 D.J. Williams, TE, Rookie, Arkansas

**2011 Season:** An accomplished collegiate pass-catcher and fifth-round draft choice who was one of five tight ends to make the club's opening day roster in 2011...Has appeared in nine games as a regular on special teams and saw his most extensive playing time on offense in Week 5 at Atlanta when fellow reserve TE Andrew Quarless missed the game due to injury.

▶vs. New Orleans Saints (9/8): Made his NFL debut both on special teams and on offense as part of various multiple-TE sets, but did not record any statistics.

► at Carolina Panthers (9/18): Saw action strictly on special teams and did not record any statistics.

▶at Chicago Bears (9/25): Again played only on special teams.

▶vs. Denver Broncos (10/2): Recorded his first career special teams tackle when on the game's opening kickoff, he teamed with fellow rookie TE Ryan Taylor to bring down WR Quan Cosby at the Denver 16-yard line.

► at Atlanta Falcons (10/9): Saw his most extensive playing time of the season in the absence of an inactive Quarless (knee) and made his first reception as a pro, a 7-yard completion in the second quarter...On the play, made an impressive chip block, leveling DE Lawrence Sidbury before releasing to the right side to haul in the pass from QB Aaron Rodgers.

▶ vs. St. Louis Rams (10/16): Played on special teams and also saw action once again on offense with Quarless listed a gameday inactive...Did not record any receiving statistics or tackles on the coverage units.

► at Minnesota Vikings (10/23): Made his second special teams tackle of the season when he covered P Tim Masthay's 65-yard kick and ran CB Marcus Sherels out of bounds at the Minnesota 14-yard line early in the fourth quarter...Part of a punt-coverage unit that allowed just two returns for 12 yards and contributed to Masthay's career-high gross-and-net yardage averages (min. three attempts).

►at San Diego Chargers (11/6): Appeared in the game on special teams but did not record any statistics.

▶vs. Minnesota Vikings (11/14): Appeared in the game and did not record any statistics, but made a key decleating block of LS Cullen Loeffler on WR Randall Cobb's 80.-yard punt return TD early in the first quarter.

▶ vs. Tampa Bay Buccaneers (11/20): Listed as a gameday inactive for the first time this season.

►at Detroit Lions (11/24): Inactive.

► at New York Giants (12/4): Inactive.

## 38 Tramon Williams, CB, 5th Year, Louisiana Tech

2011 Season: Standout cover man who has battled a shoulder injury for much of this season, but appears to be close to returning to full health...For the season, has started all 11 games in which he has played, posting 45 tackles (36 solo), four INTs and leads the team with 18 passes defensed. ►vs. New Orleans Saints (9/8): Finished with four tackles (three solo, one for loss) a fumble recovery and a pass defensed in the season opener... Displayed his now well-known nose for the football when he recovered a WR Marques Colston fumble that was forced by S Nick Collins on the Saints' second play from scrimmage...Recovery was the fourth of his career...Tackle for loss came on the Saints' first possession of the second quarter when he attacked the line of scrimmage to drop Colston for a loss of a yard after a quick completion...Broke hard on a deep-in route intended for Colston in the first quarter, deflecting the ball and nearly making the INT...Left the game early later in the fourth quarter after suffering a shoulder injury and did not return.

► at Carolina Panthers (9/18): Saw his streak of 65 consecutive games played come to an end when the shoulder injury he suffered late in the season opener forced him to the inactive list for the first time in his career.

► at Chicago Bears (9/25): Returned to the lineup after missing the first game of his career and made his presence felt in the secondary, appearing on all 54 defensive plays and finishing with one solo tackle and two passes defensed...Prevented a TD on his first pass break-up when he identified a quick slant to WR Roy Williams near the goal line in the second quarter... Arrived at the same time as the ball and collided with the WR to jar it loose. ►vs. Denver Broncos (10/2): Appeared on all 59 defensive plays and finished with five tackles (all solo).

► at Atlanta Falcons (10/9): Posted four tackles (all solo) and two passes defensed in what was the secondary's best performance of the young season...Helped contain Atlanta WRs to a combined 86 yards on 10 catches (8.6 avg.)...Impactful pass defensed came on what was a critical challenge by head coach Mike McCarthy in the fourth quarter...Forced WR Harry Douglas out of bounds after what was initially ruled a 21-yard completion on a third-and-7...Play was overturned when replays showed the WR did not maintain possession all the way through before landing out of bounds...Decision led to a punt.

▶vs. St. Louis Rams (10/16): Had seven tackles (five solo) and two passes defensed...Made two plays on a first-quarter drive to help force a turnover on downs...Saw his first pass defensed come when he jumped a short route to WR Danario Alexander and dove in to nearly intercept the ball, knocking it away...Two plays later on a fourth-and-3, had blanket coverage on Alexander on a go-route down the right sideline and the pass went incomplete turning the possession over to the Packers offense.

► at Minnesota Vikings (10/23): Finished with two tackles (both solo, one for loss) and two passes defensed...First pass defensed came when he was matched in single coverage against WR Devin Aromashodu on a go-route down the left sideline in the third quarter...Ran step for step with the WR, took inside position, and leapt to deflect the ball away upon its arrival... Second one came on the Vikings' final drive of the game on a similar play when he ran with WR Michael Jenkins down the sideline, leaping to intercept the ball, but landing out of bounds...Minnesota was forced to punt two plays later...Also made an impressive tackle for loss when he attacked the line of scrimmage and wrapped up explosive RB Adrian Peterson in the backfield for a 1-yard loss on Minnesota's second possession of the second half.

► at San Diego Chargers (11/6): Made two tackles and recorded his first INT of the season in the first quarter, one that he returned 43 yards for the first regular-season TD of his career...On the play, broke hard on a quick out to the sideline thrown by QB Philip Rivers intended for WR Patrick Crayton...Stepped in front of the throw before the WR turned for the ball and was off to the races, going untouched down the sideline for the score to extend Green Bay's lead to 21-7 late in the first quarter...Also recorded a pass defensed when he broke up a deep throw by Rivers intended for WR Vincent Jackson near the sideline on a third down in the second quarter, forcing the Chargers to kick a FG.

▶vs. Minnesota Vikings (11/14): Posted two passes defensed and his second INT in as many weeks in a 45-7 rout of the division-rival Vikings...INT came on a second quarter play that saw him stay true to his coverage assignment, running vertically down the seam with WR Devin Aromashodu despite a handoff to Peterson...Peterson pitched back to QB Christian Ponder on a flea-flicker, and the QB tried to fit a deep throw to Aromashodu between Williams and trailing S Morgan Burnett...Williams undercut the WR and intercepted the ball, returning it 21 yards...Marked the fourth time in the CB's career that he has posted an INT in back-to-back games...

Was credited with three tackles (all solo) and also drew an offensive pass interference call against WR Percy Harvin in the first quarter when the WR pushed off of his coverage near the goal line on what was initially ruled a 31-yard catch pre-penalty.

▶vs. Tampa Bay Buccaneers (11/20): Racked up a season-high nine tackles (all solo), and recorded the first regular-season multi-INT game of his career

with two picks of QB Josh Freeman...Marked his third consecutive game with an INT, the second such stretch of his career (Weeks 4-6, 2008)...The first came on Tampa Bay's two-minute drive at the end of the first half... On the play, lined up wide to the right in man-coverage against WR Mike Williams...Trailed Benn on a deep in route that he ultimately continued by dragging all the way across the field...Undercut the route after Freeman released the ball, darting in front of Williams to make the diving INT... Second INT came late in the fourth quarter when Freeman tried to hit TE Kellen Winslow on a shallow crossing route...Winslow reached up for the ball and it deflected off of his fingertips and into the hands of Williams who was in coverage behind the play...Returned the ball 28 yards on what was his fourth INT of the season and 20th of his career.

► at Detroit Lions (11/24): Totaled two tackles (one solo) and three passes defensed, serving as a central piece of the gameplan designed to stop explosive Detroit WR Calvin Johnson...Matched against the Pro Bowl WR for much of the game, Johnson finished with just four catches for 49 yards (12.3 avg.), with just one of them, a 5-yard completion coming against Williams...The CB saw two near INTs slip through his hands, the first on an overthrow in the first quarter and then later when he broke hard on a quick-in route by Johnson, breaking up the play but being unable to maintain possession for what would have been a 24-yard TD return...Also matched Johnson on his signature jump ball play, breaking up a pass in the end zone on a third down just before halftime that forced what was an unsuccessful FG attempt.

► at New York Giants (12/4): Finished with six tackles (five solo) and a pass defensed.

## 98 C.J. Wilson, DE, 2nd Year, East Carolina

**2011 Season:** Reserve defensive lineman who provides depth in the rotation up front and also on special teams where he serves in both placement protection and rush...For the season, has played in all 12 games, registering 23 tackles (13 solo).

▶vs. New Orleans Saints (9/8): Saw action but was limited to just a handful of snaps on defense and did not register any statistics...The Packers spent most of the game with only two defensive linemen on the field in an attempt to defend the Saints' spread passing attack.

► at Carolina Panthers (9/18): Saw action on 13 plays on defense and also contributed on special teams...Recorded one tackle.

► at Chicago Bears (9/25): Appeared in a reserve role on defense and tallied two tackles (one solo).

▶vs. Deriver Broncos (10/2): Saw his most extensive playing time of the season, appearing on 20 plays and making three tackles (two solo) in reserve duty.

► at Atlanta Falcons (10/9): Finished with a season-high four tackles (two solo, one for loss) as part of a defensive front that helped limit powerful Falcons RB Michael Turner to just 56 yards on 16 carries (3.5 avg.) during the game...Impressive tackle for loss came on the first play of Atlanta's second possession late in the first quarter, when he fought off of a block by veteran TE Reggie Kelly and corraled Turner for a 3-yard loss in the backfield.

▶ vs. St. Louis Rams (10/16): Appeared on 28 plays, rotating regularly with DE Jarius Wynn and finished with an assisted tackle.

► at Minnesota Vikings (10/23): Saw continued playing time with the Packers using both three and four-man fronts to combat the Vikings' powerful running game and registered two tackles (one solo).

► at San Diego Chargers (11/6): Appeared on 22 plays, making one solo tackle. ► vs. Minnesota Vikings (11/14): Credited with six tackles (three solo, one for loss), the second highest total of his career...Aided the defense's effort in containing Pro Bowl RB Adrian Peterson, who rushed for just 51 yards on 14 carries (3.6 avg.) during the game.

▶vs. Tampa Bay Buccaneers (11/20: Saw action on both defense and special teams but did not record any statistics.

► at Detroit Lions (11/24): Saw playing time as a part of the rotation up front and finished with three tackles (two solo) in what was an impressive overall performance by the defense.

► at New York Giants (12/4): Appeared on 11 plays, but did not record any statistics.

## 21 Charles Woodson, CB, 14th Year, Michigan

2011 Season: Veteran stalwart CB and jack-of-all-trades in the secondary, has continued to make game-changing, momentum-turning plays in what is his sixth season in Green Bay... Has started all 12 games, posting 63 tackles (51 solo), with six INTs and has 16 passes defensed...Also has two sacks and a fumble recovery...INT total ranks tied for No. 2 in the NFL. ▶vs. New Orleans Saints (9/8): Joined FS Nick Collins as the only two players on the field for every defensive play...Posted two tackles and a pass defensed, playing primarily as the slot CB in the team's nickel defense... Broke up a QB Drew Brees pass intended for WR Marques Colston on a third down during the Saints' first drive of the second quarter, forcing a FG. ▶at Carolina Panthers (9/18): Started and spent most of the game on the outside away from his familiar slot position in the absence of CB Tramon Williams...Rose the occasion with a trio of takeaway plays that ultimately turned the tide in Green Bay's favor...The three turnover plays came in a span of four Carolina possessions between the second and third quarters that helped the Packers turn a 13-7 deficit into a 20-13 lead...Recorded eight tackles (six solo), two INTs and a fumble recovery, the sixth two-INT and third three-takeaway game of his brilliant career...At 34 years, 346 days old, became the oldest Green Bay player to record a two INT game since Tom Brown did so at Tampa Bay on 12/3/89 at 36 years, 321 days old...The first INT came with 3:11 remaining in the second guarter... Passed WR Steve Smith off, but quickly identified the receiver running a corner route and ran full speed vertically before darting toward the sideline underneath Smith, undercutting the route and diving to intercept rookie QB Cam Newton at the Green Bay 36-yard line...Stung the Panthers again two possessions later early in the third guarter...This time, trailed Smith on a shallow crossing route, waiting for the perfect time to burst in front of the WR to pick off the high throw by Newton at the Carolina 25, returning it 5 yards before being wrestled out of bounds by Smith...Play marked the 49th INT of his career...On the next possession gave a completion to Smith on a deep-in, but pursued the play to the opposite sideline where SS Morgan Burnett dislodged the football and Woodson recovered it, the 10th fumble recovery of his career.

► at Chicago Bears (9/25): Returned to his position in the slot with WIlliams back in the lineup on the outside and played all 54 defensive snaps...Also saw time at safety in some of the team's various sub-packages in the absence of the injured Nick Collins (neck)...Finished with three tackles (two solo), and his support in the run game from the slot helped the defense post what tied for the fourth-lowest single-game net rushing total in franchise history (13 yards on 12 attempts, 1.1 avg.).

▶vs. Denver Broncos (10/2): Finished with five tackles (four solo) and an INT that he returned 30 yards for a TD in the first quarter...The INT was the landmark 50th of his career as he became just the 37th player in league history to eclipse the half-century mark...Play served as the 11th INT-TD of his career, moving him into a tie for second place all-time behind only Rod Woodson (12)...Now has six straight seasons with an INT-TD, further extending the NFL record he set last year, as no player has ever had more than four...On the play, changed the coverage just before the snap, taking the trailing WR Eric Decker into the flat out of a stack formation...Identified the route and broke hard on QB Kyle Orton's throw, undercutting the route and securing the ball at the 30-yard line before charging ahead to the end zone to push Green Bay's lead to 14-3 late in the first quarter.

► at Atlanta Falcons (10/9): Posted four tackles (three solo) and helped contain Atlanta's explosive pass offense to just 167 yards on 31 attempts... The Falcons' talented receiving trio of TE Tony Gonzalez, WR Julio Jones and WR Roddy White combined for just 13 catches for 126 yards (9.7 avg.) against the Green Bay secondary and were held off the scoreboard completely in the second half.

▶vs. St. Louis Rams (10/16): Recorded four tackles (three solo) and his first sack of the season, as part of a defense that kept St. Louis out of the end zone for the balance of the game...One of his tackles was a third-down stop of WR Greg Salas after a 3-yard gain in the second quarter that forced a punt...The Green Bay offense scored for the third consecutive time on the ensuing possession to extend the lead to 24-0...Registed the 14½ sack of his career on the Rams' next drive, a two-minute, no-huddle series just

before halftime...On the play, knifed between RT and RG and fought off a block by RB Steven Jackson to drop QB Sam Bradford for a 6-yard loss. ▶at Minnesota Vikings (10/23): Tied for the lead in the secondary with six tackles (five solo), posted a career-high six passes defensed and added his NFL-leading fourth and fifth INTs on back-to-back third quarter possessions to help the franchise to a 7-0 start for the first time since 1962... First of his passes defensed came on a third-and-4 on Minnesota's third possession when he was matched against Percy Harvin in the right flat, colliding with the WR as the ball arrived to break up the play...Recorded his first INT when he was matched in coverage against TE Visanthe Shiancoe on another out-route on a third-and-4 on the Vikings second drive of the third quarter...Undercut the route as the TE broke for the sideline and stepped in front of the throw, intercepting it with his momentum carrying him out of bounds, prohibiting a return...Second INT came three plays later on Minnesota's next possession...On the play, trailed WR Michael Jenkins on a deep crossing route out of the right slot, again undercutting the throw and picking it off in front of the WR and returning it 25 yards to set up what was ultimately K Mason Crosby's franchise record 58-yard FG that extended the lead to 33-17...Game marked the sixth multi-INT game of his Green Bay career, tying him for fourth all-time in team history with S LeRoy Butler...Now has 35 career INTs as a Packer, one shy of tying S Darren Sharper for the fifth most in team history...Broke up two other passes on the Vikings' final drive of the fourth quarter, first on a slant intended for WR Devin Aromashodu and then later on a deep-in by WR Greg Camarillo, coming in each time as the ball arrived to break up the plays...Drive ended with a punt and the Packers ran out the remaining 2:30 of the game clock for the win.

► at San Diego Chargers (11/6): Credited with six tackles (five solo) and a forced fumble...Knocked the ball loose on a second-quarter rush when he was shoved past QB Philip Rivers, but managed to stick his arm out to dislodge the ball...Rivers recovered it and shoveled it to RB Mike Tolbert, who advanced for a 9-yard gain.

▶vs. Minnesota Vikings (11/14): Finished second on defense with nine tackles (eight solo, one for loss) and had a team-high four passes defensed in what was one of his finest all-around performances of the season...Nearly intercepted Ponder for the third time this season when he wrestled the ball away from Shiancoe on a first-quarter pass...Play was initially ruled an INT, but was challenged and replays showed he did not control the ball completely before it touched the ground...Tackle for loss came early in the third quarter when he came through unblocked on a blitz and wrapped up RB Adrian Peterson in the backfield for a 6-yard loss...Also broke up passes on back-to-back plays in the fourth guarter on a drive that ended with one of the Vikings' six punts...On the first, came free on a rush out of the slot off the right edge, closing quickly on Ponder before leaping up to deflect his attempted pass...On the following play, again blitzed, this time between C and LG, jumping to bat a Ponder pass, but instead making contact with the ball with his helmet, sending a deflection high into the secondary that fell incomplete.

▶vs. Tampa Bay Buccaneers (11/20): Finished with five tackles (three solo, one for loss), a sack and a pass defensed...Broke up a third-down pass intended for WR Preston Parker on the Bucs' opening drive, nearly intercepting a ball whose flight had already been altered by LB A.J. Hawk who hit QB Josh Freeman's arm in the pocket...Became the first Packers DB since sacks became an official statistic in 1982 to register two or more sacks in four straight seasons when he dropped Freeman for a 5-yard loss on the Bucs' final possession of the game...On the play, slashed between RT and RG, using a swim move to get past RB Kregg Lumpkin, before wrapping himself around Freeman's right leg, forcing him down to end the play... Marked his second sack of the season and he now has 15¹/₂ for his career. ▶at Detroit Lions (11/24): Made another Thanksgiving Day splash with five tackles (all solo), two passes defensed and his sixth INT of the season against the division rival Lions...INT came when he lined up in his familiar slot position on the left side of the defense...Identified and closed hard on a quick-out to TE Brandon Pettigrew, acrobatically diving over the TEs left shoulder to pluck the pass from QB Matthew Stafford...With his sixth INT, joined CB Bobby Dillon as the only two players in franchise history to register four seasons with six-plus INTs...Play stood as his 36th INT since

joining the Packers in 2006, a total that is now tied with S Darren Sharper as the fifth highest in team history...Also was the 53rd INT of his career and tied him with Ty Law and Deion Sanders for the 23rd highest total in league history...Earlier in the game, also drew a holding call against WR Nate Burleson that wiped out a 16-yard gain by RB Kevin Smith on Lions opening possession.

► at New York Giants (12/4): Finished with six tackles (five solo), but suffered a concussion early in the fourth quarter and did not return.

# 94 Jarius Wynn, DE, 3rd Year, Georgia

**2011 Season:** Developing young veteran who has been pressed into starting duty in place of the injured Mike Neal (knee) in the season's earlygoing...Has appeared in all 12 games, making four starts and recording career highs with 26 tackles (16 solo) and three sacks...Sack total ranks tied for No. 3 on the team.

▶vs. New Orleans Saints (9/8): Had arguably his finest performance as a pro, seeing extended playing time in the absence of Neal (knee) and tallying a then career-high four tackles (all solo, including one for loss) and a sack... On his sack, came from a standing position outside of LT Jermon Bushrod, delaying his rush to the outside and then working back in to drop QB Drew Brees at the line of scrimmage...Tackle for loss came on an equally impressive play where he fought off an initial block by LG Carl Nicks, identified a screen pass to RB Darren Sproles, quickly attacking it and hitting the ball-carrier for a loss of four yards...Also made back-to-back plays to force a turnover on downs late in the third quarter...On third-and-1, got significant push on TE David Thomas at the line, allowing Bishop to fly in untouched to make the hit on RB Mark Ingram, stopping him for no gain...On the ensuing fourth-down attempt, shed a cut block by Thomas and pressured Brees along with LB Clay Matthews, forcing a throw-away that led to New Orleans' surrendering of the possession.

► at Carolina Panthers (9/18): Started his first career game, at RDE, with the defense opening in its base 3-4 alignment...Saw action on a career-high 59 plays and topped his previous week's career-high output with a personalbest five tackles (three solo) on the afternoon...Committed to improving against the run, he shed G Geoff Hangartner and dropped RB Jonathan Stewart after a gain of 1 yard on a second-down play in the first quarter, forcing a third-and-long...Part of a stingy front that allowed the Panthers' notable RB tandem of Stewart and DeAngelo Williams to rush for just 18 yards on 11 carries (1.6 avg.) during the game.

► at Chicago Bears (9/25): Was the team's leading sack-man through three games after posting the first two-sack game of his career against the rival Bears...First sack came on a first down at the beginning of the third quarter, when he lined up as the RDE in the base 3-4 front...Came through unblocked as part of a 5-man pressure and took down QB Jay Cutler for an 8-yard loss...The play created both a second- and third-and-long and an eventual punt...Made his second sack just two drives later, when he lined up outside the shoulder of LT J'Marcus Webb and used an upfield rush... Used his momentum and leverage to shove Webb aside and create separation, then changing direction to move forward into the pocket to drop Cutler for another 8-yard loss...Was credited with three tackles (two solo) during the game and doubled his previous career sack total (1½ between 2009-10) three games into the young season.

▶vs. Denver Broncos (10/2): Finished with three tackles (two solo, one for loss) on the afternoon...Tackle for loss came on Denver's the final drive of the game when he fought off a block from G Chris Kuper and dropped RB Lance Ball for a 1-yard loss.

► at Atlanta Falcons (10/9): Started and saw action on 33 plays, posting two tackles (one solo) as part of a defense that held the Falcons to just 251 total yards of offense, including 108 in the second half when they were kept off the scoreboard entirely.

▶vs. St. Louis Rams (10/16): Saw action on 33 plays while rotating with DE C.J. Wilson and was credited with one assisted tackle...Helped the defense force five punts and three turnovers on downs and freed up LBs A.J. Hawk and Bishop to combine for 33 tackles on the afternoon.

► at Minnesota Vikings (10/23): Appeared on 12 defensive plays but did not record any statistics.

►at San Diego Chargers (11/6): Saw action on 29 plays and finished with two

tackles (one solo).

▶vs. Minnesota Vikings (11/14): Posted three tackles (one solo).

▶vs. Tampa Bay Buccaneers (11/20: Saw action both on defense and special teams but did not tally any statistics for the second conseuctive week.

► at Detroit Lions (11/24): Appeared on 18 plays and finished with three tackles (two solo).

► at New York Giants (12/4): Appeared in the game, seeing his most limited action of the season on defense, and did not record any statistics.

## 58 Frank Zombo, LB, 2nd Year, Central Michigan

**2011 Season:** Second-year LB who was competing to start at the ROLB position opposite Clay Matthews during the 2011 training camp when he suffered a broken scapula in warm-ups prior to the second exhibition contest vs. Arizona (Aug. 19)...Spent the remainder of the preseason and the first three weeks of the regular season rehabilitating his injury before returning to practice in Week4 leading up to the Denver game...Made his 2011 debut vs. St. Louis in Week 6, but hyperextended his knee during the game...For the season, has appeared in two games, totaling eight tackles (five solo) and a QB hit.

►vs. New Orleans (9/8) - at Atlanta Falcons (10/9): Inactive with shoulder blade injury suffered during the preseason.

▶vs. St. Louis Rams (10/16): Returned to the lineup for the first time since Week 2 of the preseason, making his regular-season debut in rotation with LB Erik Walden at the ROLB position...Appeared on 34 defensive plays and finished with five tackles (four solo) as part of a defense that kept the opponent out of the end zone for the first time in 2011...Suffered a knee injury during the game, playing through it, but would miss time during the ensuing practice week.

► at Minnesota Vikings (10/23): Inactive (knee) with the injury suffered during his first playing time of the season vs. St Louis the week before.

► at San Diego Chargers (11/6): Returned to action, seeing 17 plays in a rotation at ROLB, making three tackles (one solo) and registering a QB hit... Suffered a hamstring injury in the second half and did not return.

▶vs. Minnesota Vikings (11/14): Inactive (hamstring).

▶vs. Tampa Bay Buccaneers (11/20): Inactive (hamstring).

► at Detroit Lions (11/24): Inactive.

▶at New York Giants (12/4): Dressed for the game, but did not see any action.