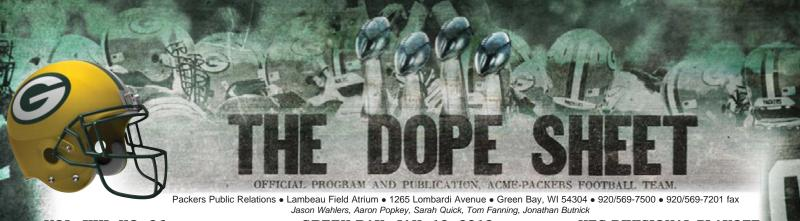


## PACKERS WEEKLY MEDIA INFORMATION PACKET

GREEN BAY PACKERS VS NEW YORK GIANTS SUNDAY, JANUARY 15, 2012 @ 3:30 PM CST - LAMBEAU FIELD



VOL. XIII; NO. 26

**GREEN BAY, JAN. 10, 2012** 

NFC DIVISIONAL PLAYOFF

PLAYOFFS

N.Y. GIANTS (10-7) AT GREEN BAY (15-1) Sunday, Jan. 15 ● Lambeau Field ● 3:30 p.m. CST

#### PACKERS AND GIANTS TO MEET IN NFC DIVISIONAL CONTEST

The Packers will host their first playoff game at Lambeau Field since the 2007 season when the N.Y. Giants come to town this Sunday for an NFC Divisional playoff contest.

- ►It will be the second meeting between the clubs this season, with Green Bay topping New York, 38-35, in Week 13 at MetLife Stadium.
- ►This marks the fifth time in franchise history that the Packers have faced the Giants during the regular season and the playoffs in the same season, with the other instances coming in 1938, 1944, 1961 and 2007.
- ► Two of the most venerable franchises in professional football history, the Packers and Giants have combined for 20 championships. Green Bay ranks No. 1 among all NFL franchises with 13 titles, while New York checks in at No. 3 with seven championships.
- ► Since the advent of free agency in 1993, there has been only one season (1999) that didn't include either the Packers or Giants in the playoffs. Since 2006, Green Bay ranks No. 1 in the NFC in regular-season winning percentage (.656, 63-33), while New York checks in at No. 3 in the conference (.594, 57-39) behind only New Orleans (.646, 62-34).
- ► The Packers and Giants squared off in five NFL championship games, with Green Bay winning four of those contests. New York won the 1938 title at the Polo Grounds in New York, but the Packers defeated the Giants in the championship game in 1939, 1944, 1961 and 1962.
- ► Green Bay holds a 31-23-2 edge in the all-time series, which includes a 4-2 postseason record. The teams first met in 1928 in New York.
- ▶ Including playoffs, the Packers have won 21 of their last 22 games. That included 19 straight wins from Week 16 last season through Week 14 this season. The 19-game winning streak was the second longest in NFL history, including playoffs, behind only the 21-game winning streak registered by the 2003-04 New England Patriots.
- ► For the first time since 1996, Green Bay is the No. 1 seed in the NFC playoffs. Last season, the Packers became only the second No. 6 seed to win a Super Bowl since the NFL went to a 12-team playoff format in 1990.

#### WITH THE CALL

FOX Sports, now in its 18th season as an NFL network television partner, will broadcast the game to a national audience.

- ▶ Play-by-play man **Joe Buck** and color analyst **Troy Aikman** will have the call from the broadcast booth with **Pam Oliver** reporting from the sidelines.
- ► Milwaukee's WTMJ (620 AM), airing Green Bay games since 1929, heads up the 52-station Packers Radio Network, with Wayne Larrivee (play-by-play) and two-time Packers Pro Bowler Larry McCarren (color) calling the action. The duo is in its 13th season of broadcasts together across the Packers Radio Network, which covers 43 markets in five states.
- ► Westwood One radio will air the game across the country. **Kevin Harlan** (play-by-play) and **Dan Fouts** (analyst) will call the action, with **Hub Arkush** reporting from the sidelines. **Scott Graham** hosts pregame and halftime shows.

#### **BACK IN THE POSTSEASON**

Green Bay's 27th postseason berth in team history marks the franchise's 14th appearance in the last 19 seasons and the fourth berth in the past five seasons under Head Coach **Mike McCarthy**.

- ► The Packers are the only NFC team to make four playoff appearances in the last five seasons.
- Green Bay is the lone NFC club to advance to the Divisional round of the playoffs each of the past two seasons.
- ▶ Green Bay's 27 playoff appearances rank tied for No. 3 in NFL history behind only the N.Y. Giants (31) and Dallas (30).
- ► The Packers' 14 postseason appearances in the free-agency era (1993-2011) are the most of any team in the NFL.
- ▶ Among teams with three or more playoff games, the Packers own the league's best postseason winning percentage (.644, 29-16), ahead of the team they defeated last season in Super Bowl XLV, the Pittsburgh Steelers (.611, 33-21). Green Bay trails only the Steelers and the Cowboys (33 each) for the most playoff victories in NFL history.
- ► Green Bay posted a 6-0 record this season against 2011 playoff teams, with three of the wins coming at home (New Orleans, Week 1; Denver, Week 4; Detroit, Week 17) and three coming away from Lambeau Field (Atlanta, Week 5; Detroit, Week 12; N.Y. Giants, Week 13).
- ► Since the NFL went to a 12-team playoff format in 1990, the Packers have had a first-round bye on three other occasions (No. 1 seed in 1996, No. 2 seed in 1997 and 2007). Green Bay is 3-0 in the Divisional round coming off a first-round bye.

#### **REGULAR SEASON** Opponent Date Time Thu., Sept. 8 Sun., Sept. 18 Sun., Sept. 25 Sun., Oct. 2 DENVER BRONCOS (Gold Pkg.) . . . . . . W, 49-23 (70,529) Sun., Oct. 9 Sun., Oct. 16 Sun., Oct. 23 Sun., Oct. 30 Sun., Nov. 6 Mon., Nov. 14 TAMPA BAY BUCCANEERS (Gold Pkg.) .. W, 35-26 (70,498) Sun., Nov. 20 Thu., Nov. 24 Sun., Dec. 4 Sun., Dec. 11 Sun., Dec. 18 Sun., Dec. 25 Sun., Jan. 1

NFL POSTSEASON DATES

Jan. 14-15 .....AFC and NFC Divisional Playoffs

Jan. 22 ...... AFC and NFC Championship Games
Jan. 29 ..... AFC-NFC Pro Bowl at Aloha Stadium, Honolulu

Feb. 5 ...... Super Bowl XLVI at Lucas Oil Stadium, Indianapolis, Indiana





#### **PUT IT ON THE BOARD**

With 560 points this season, the Packers easily eclipsed the franchise record for the most points scored in a season, besting the previous mark by nearly 100 points:

<u>Season</u> 1. 2011	<u>Total Points</u> 560
2. 2009	461
3. 1996	456

► Green Bay's scoring total was good for No. 2 in NFL history behind only the 2007 New England Patriots:

<u>Team</u>	<b>Total Points</b>
1. New England, 2007	589
2. Green Bay, 2011	560
3. Minnesota, 1998	556

► Green Bay's average of 35.0 points per game ranked No. 1 in franchise annals and was good for No. 5 in NFL history:

<u>Season</u>	Points Per Game
1. 2011	35.0
2. 1962	29.6
3. 2009	28.8

<u>Team</u>	Points Per Game
1. L.A. Rams, 1950	38.8
2. New England, 2007	36.8
3. Houston, 1961	36.6
4. Chicago, 1941	36.0
5. Green Bay, 2011	35.0

► With the average of 35.0 points per game, the Packers led the league in scoring for the first time since 1996 (28.5 points per game):

<u>Team</u>	Points Per Game
1. Green Bay	35.0
2. New Orleans	34.2
3. New England	32.1

► Green Bay set a single-season franchise record with 70 TDs this season, with two of the top three totals coming over the past three seasons:

<u>Season</u>	<u>Touchdowns</u>
1. 2011	70
2. 1996	56
3. 2009	54

► The TD total was tied for No. 2 in NFL history:

<u>Team</u>	<b>Touchdowns</b>
1. New England, 2007	75
2t. Green Bay, 2011	70
2t. Miami, 1984	70

► The Packers ranked No. 2 in the NFL this season with an average of 40.1 points per game at home, a home average that also ranks No. 2 since the 1970 AFL-NFL merger:

<u>Team</u>	Points Per Game/Home
1. New Orleans, 2011	41.1
2. Green Bay, 2011	40.1
3. San Diego, 1982	39.5
4. St. Louis, 2000	36.5
5. Indianapolis, 2004	36.1

▶ This season's home scoring average ranked No. 1 in franchise history:

<u>Season</u>	Points Per Game/Home
1. 2011	40.1
2. 1942	38.0
3. 1945	34.6

- ► The Packers outscored their opponents 560-359 this season, a 201-point differential that ranked **No. 2 in the NFL** behind only New Orleans (plus-208, 547-339).
- ▶ It marked the third straight season that the Packers outscored their opponents by at least 145 points on the season. The last NFL team to accomplish that feat was the San Francisco 49ers from 1991-95.
- ► The Packers scored at least 24 points in each of the first 13 games this season, a streak that topped an eight-game one (Sept. 22-Nov. 10, 1963) for the longest single-season streak in franchise annals.
- ► Green Bay scored at least 24 points in every game but one this season (14 points at Kansas City in Week 15). That is tied for the second most in a season by a team in NFL history:

<u>Team</u>	24-Point Games
1. Minnesota, 1998	16
2t. Green Bay, 2011	15
2t. Washington, 1983	15
2t. Miami, 1984	15
2t. New England, 2007	15

► With 45 points in the season finale vs. Detroit, Green Bay moved to the top of the NFL record book for the most 42-point games in a season since the merger:

<u>Team</u>	42-Point Games
1. Green Bay, 2011	6
2. Dallas, 1971	5
3. Several teams	4

- ► The Packers scored 28-plus points in the first half in Week 14 vs.

  Oakland for a franchise-record fourth time this season. The other 31 teams in the NFL combined for 12 first halves with 28-plus points this season.
- ► Green Bay had six games this season with 24-plus points in the first half, the most in franchise history. That topped the previous mark of four 24-plus point first halves in 1983.
- ► Under McCarthy, Green Bay has a 39-2 mark (.951) in the regular season when it scores 30 or more points.

#### **GIANTS AT PACKERS - NFC DIVISIONAL PLAYOFF**

#### POSTSEASON PROFICIENCY

As productive as QB **Aaron Rodgers** has been during the regular season in his four years as the starter, he has further elevated his play during the playoffs.

- ▶ Rodgers capped off the 2010 postseason with a 304-yard, three-TD effort vs. Pittsburgh that earned him Super Bowl XLV honors. He became just the **fourth quarterback in NFL history** to throw for 300 yards and three TDs in a Super Bowl, joining Joe Montana, Steve Young and Jake Delhomme.
- ► His passer rating of 111.5 in Super Bowl XLV was his fourth game with a 110-plus rating in five postseason starts. That already **ties him for third in league history** behind only Montana (six in 23 starts) and Brett Favre (five in 24 starts).
- ► A look at where Rodgers ranks in NFL postseason history in several categories (min. 150 attempts):

<u>Quarterback</u>	Passer Rating
1. Aaron Rodgers, GB	112.6
2. Drew Brees, SD/NO	106.2
3. Bart Starr, GB	104.8

<u>Quarterback</u>	Completion Pct.
1. Aaron Rodgers, GB	67.8
2. Drew Brees, SD/NO	67.7
3. Kurt Warner, STL/ARI	66.5

<u>Quarterback</u>	Yards/Attempt
1. Aaron Rodgers, GB	8.72
2. Kurt Warner, STL/ARI	8.55
3. Joe Theismann, WAS	8.45

<u>Quarterback</u>	INT Pct.
1. Drew Brees, SD/NO	0.60
2. Bart Starr, GB	1.41
3. Aaron Rodgers, GB	1.72

- ▶ Rodgers threw for 1,094 yards in the 2010 postseason, good for No. 2 in NFL history behind only Warner's 1,147 yards with Arizona in 2008. His nine TDs in last year's playoffs tied him for No. 3 in NFL postseason history behind only Montana (1989) and Warner (2008), who threw for 11 TDs each.
- ► With his three-TD passing performance at Atlanta in the NFC Divisional Playoff, Rodgers brought his TD total in his first three playoff games to 10, the most in NFL history. That topped the mark of nine held by Jeff George, Daryle Lamonica and Dan Marino in their first three playoff starts.
- ▶ Rodgers posted a 136.8 rating in the game against the Falcons, the third time he registered a 120-plus rating in three playoff starts. Rodgers became the **first quarterback in NFL history** to post a 120-plus rating in each of his first three playoff starts. No other QB in league history had posted a 120-plus rating in their first two postseason starts.
- ► Rodgers holds both of the top single-game passing yardage marks in postseason history with a 423-yard outing at Arizona in the 2009 post-season and a 366-yard effort last season at Atlanta.
- ► This will be the first time Rodgers has faced the Giants in the postseason. In two regular-season meetings, he posted a combined 121.2 passer rating (53-83, 773 yards, eight TDs, one INT).

#### WHERE THEY STAND

A look at where some current Packers rank in the career postseason franchise record book:

<u>Player</u> Ru:	shing TDs
1. Edgar Bennett	5
2. Dorsey Levens	4
3t. <b>Ryan Grant</b> , Paul Hornung, Ahman Green	3

<u>Player</u>	Passing Yards
1. Brett Favre	5,311
2. Bart Starr	1,753
3. Aaron Rodgers	1,517

<u>Player</u>	Passing TDs
1. Brett Favre	39
2. Bart Starr	15
3. Aaron Rodgers	13

<u>Player</u>	300-Yard Games
1t. Aaron Rodgers, Brett Favre	3
3t. Bart Starr, Lynn Dickey	1

<u>Player</u>	<u>Receptions</u>
1. Antonio Freeman	47
2. Donald Driver	46
3. Robert Brooks	45
4. Dorsey Levens	41
5. Greg Jennings	36

<u>Player</u>	Receiving Yards
1. Antonio Freeman	748
2. Robert Brooks	651
3. Donald Driver	630

<u>Player</u>	Receiving TDs
1. Antonio Freeman	10
2t. Greg Jennings	5
2t. Boyd Dowler	5

<u>Player</u>	100-Yard Rec. Games
1t. Greg Jennings	3
1t. Robert Brooks	3
1t. Antonio Freeman	3

<u>Player</u>	Interceptions
1t. Herb Adderley	4
1t. Craig Newsome	4
1t. Eugene Robinson	4
4t. <b>Tramon Williams</b> , three others	3



# THE DOPE ON THIS WEEK'S OPPONENT:

Packers vs. New York Giants: All-time regular season:

27-21-2

All-time, postseason: 4-2

All-time, in Green Bay: 8-6-0

Streaks: The Packers have won six of the

last eight meetings.

Last meeting, in Green Bay:

Dec. 26, 2010, at Lambeau Field; Packers won, 45-17

#### **COACHES CAPSULES**

**Mike McCarthy:** 67-35-0, .657, (incl. 5-2 postseason); 6th NFL season **Tom Coughlin:** 151-121-0, .555 (incl. 9-7 postseason); 16th NFL

season (8th with Giants) **Head to Head:** McCarthy 3-1

vs. Opponent: McCarthy 3-1 vs. Giants; Coughlin 2-5 vs. Packers

MIKE McCARTHY...Is in sixth year as the Packers' 14th head coach.

- ▶ Joined Vince Lombardi and Mike Holmgren as the only coaches to guide the Packers to a Super Bowl title with a win over Pittsburgh in Super Bowl XLV. Has led the Packers to four playoff appearances in six seasons as head coach.
- ► His .714 winning percentage (5-2) in the postseason is tied for first among active NFL head coaches, matching the mark of New England's Bill Belichick (15-6).
- ▶ One of only two coaches, along with New Orleans' Sean Payton, to have his offense ranked in the top 10 in total yardage each of the last six seasons (2006-11).
- ► Was named Packers head coach on Jan. 12, 2006, his first head-coaching job after 13 years as an NFL assistant.
- ► Honored as the 2007 Motorola NFL Coach of the Year and NFL Alumni Coach of the Year.
- ▶ Became the first Packers coach since Lombardi to lead the team to a championship game in his second season.

**TOM COUGHLIN**...Is in eighth year as the Giants' 16th head coach.

- ▶ In his 16 seasons as an NFL head coach, has won five division titles and led his team to the playoffs nine times, with one Super Bowl title (2007).
- ► Has led two different franchises to four consecutive postseason berths (Giants, 2005-08; Jacksonville Jaguars, 1996-99), one of only three coaches in league history to accomplish the feat.
- ► Was the original head coach of the expansion Jaguars for their first eight seasons (1995-2002).
- ► Also was a head coach in the collegiate ranks with Boston College (1991-93).

#### THE PACKERS-GIANTS SERIES

- ► Two of the most venerable franchises in professional football history, the teams have combined for 20 championships. Green Bay (13 titles) ranks No. 1 among all NFL franchises, while the Giants (seven) rank third.
- ▶ Their first five postseason meetings, prior to the 2007 NFC Championship, were all NFL title games (1938, '39, '44, '61, '62), with the Packers going 4-1 in those games. Brooklyn-born Vince Lombardi, formerly an offensive assistant with the Giants before accepting the head coach and GM position in Green Bay in 1959, led the Packers over the Giants in the 1961 and '62 NFL championships.
- With both teams finishing 8-8 in 2006, it took four tiebreakers and percentage points to give the Giants – and not the Packers – the NFC's second Wild Card berth that year.


#### NOTABLE CONNECTIONS

Packers RB Ryan Grant entered the NFL as a non-drafted free agent with the Giants in 2005; he spent the '05 season on the team's practice squad and the '06 campaign on the non-football injury reserve list. Grant was born in Nyack, N.Y. and attended Don Bosco Prep in Ramsey, N.J. ...S Charlie Peprah was the Giants' fifth-round pick in 2006 and was claimed off waivers by Green Bay before the start of the '06 season... Packers NT B.J. Raji was born in New York City and attended Westwood Regional High in Washington Township, N.J. ... Packers RB James Starks is a Niagara Falls, N.Y. native and attended the University at Bufalo... Packers special teams assistant Chad Morton played two seasons for the Giants (2005-06)...Giants CB Will Blackmon was a fourth-round pick of the Packers in 2006 and played four seasons in Green Bay (2006-09)... Giants S Derrick Martin played two seasons for the Packers (2009-10)... Giants DE Dave Tollefson was a seventh-round draft choice by the Packers in 2006...Giants head coach Tom Coughlin was wide receivers coach in Green Bay for two seasons (1986-87) under Forrest Gregg... Packers defensive coordinator Dom Capers was Coughlin's defensive coordinator for the Jaguars for two seasons (1999-2000); Giants defensive coordinator Perry Fewell was on Capers' defensive staff as DB coach...Giants QB David Carr played for the Texans when Capers was the head coach in Houston...Giants defensive line coach Robert Nunn coached defensive tackles in Green Bay for four seasons (2005-08)... Giants linebackers coach Jim Herrmann was in his first season as the University of Michigan's defensive coordinator (1997) when Packers CB Charles Woodson won the Heisman Trophy and the Wolverines won the national title...Herrmann and Giants running backs coach Jerald Ingram were college teammates of Packers defensive line coach Mike Trgovac at Michigan...Trgovac and Ingram coached together at Michigan and Ball State...Packers running backs coach Jerry Fontenot and Giants asst. strength and conditioning coach Marcus Paul were teammates with the Chicago Bears...Giants strength and conditioning coach Jerry Palmieri was on the Saints' staff in 2003 with Packers head coach Mike McCarthy and asst. head coach/inside LB Winston Moss...Giants asst. off. line coach Jack Bicknell Jr. was the head coach at Louisiana Tech for Packers CB Tramon Williams' entire college career there (2002-05)...Williams and Giants RB Brandon Jacobs were teammates at Assumption High School in Napoleonville, La. ... Packers offensive coordinator Joe Philbin and Giants offensive line coach Pat Flaherty coached at the University of Iowa together in 1999...Giants TE Travis Beckum is from Milwaukee and played collegiately at Wisconsin...Former college teammates include Grant and Giants DE Justin Tuck (Notre Dame), Packers T Chad Clifton and C Scott Wells and Giants S Deon Grant (Tennessee), Packers LS Brett Goode and Giants G Mitch Petrus and T Tony Ugoh (Arkansas), Packers CB Sam Shields and Giants S Kenny Phillips (Miami), Packers QB Matt Flynn and Giants CB Corey Webster (LSU), Webster and Packers DE Howard Green (LSU), Packers RB Brandon Saine and Giants TE Jake Ballard and C Jim Cordle (Ohio State), Raji and Packers LB Robert Francois and Blackmon, Giants LB Mark Herzlich and LB Mathias Kiwanuka (Boston College), Packers DE C.J. Wilson and Giants DT Linval Joseph (East Carolina), Packers TE Ryan Taylor and Giants WR Hakeem Nicks (North Carolina), Packers TE Jermichael Finley and Giants CB Aaron Ross (Texas), Packers T Bryan Bulaga and Giants S Tyler Sash (Iowa), and Packers DE Jarius Wynn and Giants RB D.J. Ware (Georgia).

#### LAST MEETING, IN GREEN BAY

Dec. 26, 2010, at Lambeau Field; Packers won, 45-17

- ▶QB Aaron Rodgers returned after missing the previous game (concussion) to throw for 404 yards and four TDs.
- ► A pair of Green Bay WRs cleared the 100-yard mark, with Greg Jennings leading the way (7-142). Jordy Nelson added 124 yards on four grabs, highlighted by an 80-yard TD catch in the first quarter.
- ►FB John Kuhn scored a career-high three TDs, rushing for two and catching a TD pass.
- ►Green Bay's defense recorded a season-high six takeaways, including four interceptions of Giants QB Eli Manning. The takeaway total matched the best mark under Head Coach Mike McCarthy (six at Chicago, Dec. 31, 2006).



#### **ON ALL CYLINDERS**

For the sixth consecutive season, Green Bay was one of the most productive offenses in the league.

► The Packers ranked **No. 3 in the NFL** in total offense, their highest finish since a No. 2 ranking in 2007.

Team 1. New Orleans 2. New England 3. Green Bay 4. Philadelphia	<u>Yards Per Game</u> 467.1 428.0 <b>405.1</b> 399.1
4. Philadelphia	399.1
5. Detroit	396.1

- ► Green Bay has finished in the top 10 in total offense in every season under Head Coach **Mike McCarthy**. The only other team in the league to accomplish that feat over the past six seasons is New Orleans.
- ► The Packers registered at least 390 yards of total offense in the first seven games this season, the **first time in franchise history** they accomplished that feat in seven straight games at any point in a season.
- ▶ Green Bay was the only team in the league to post at least 315 yards of offense in every game this season. Dating back to last season, the Packers have registered 315-plus yards of offense in 22 of their last 24 regular-season games.
- ► The Packers set a franchise record with 6,482 yards on the season. Three of the top five totals in team history have come under McCarthy's direction:

<u>Season</u>	<u>Total Yards</u>
1. 2011	6,482
2. 2004	6,357
3. 1983	6,172
4. 2009	6,065
5. 2007	5,931

► The Packers ranked No. 3 in the NFL this season with an average of 307.8 passing yards per game:

<u>Team</u>	Passing Yards Per Game
1. New Orleans	334.2
2. New England	317.8
3. Green Bay	307.8

► Green Bay set a franchise record with 4,924 net passing yards on the season:

<u>Season</u>	Net Passing Yards
1. 2011	4,924
2. 2004	4,449
3. 1983	4,365

▶ The Packers tied an NFL record for the most TD passes as a team:

<u>Team</u>	Passing TDs
1t. Green Bay, 2011	51
1t. Indianapolis, 2004	51
3. New England, 2007	50

- ► This season marked the third straight campaign that the Packers averaged at least 250.0 net passing yards. Prior to 2009-11, Green Bay had never accomplished that feat in back-to-back seasons.
- ► The Packers had the No. 5 passing offense in 2010 at 257.8 yards per contest, following up an average of 261.3 net passing yards per game in 2009.
- Green Bay ranked No. 2 in the NFL in yards per play at 6.56 this season, well above its 5.73-yard average in 2010 that ranked No. 6 in the NFL:

Team 1. New Orleans	<u>Yards Per Play</u> 6.69	
2. Green Bay	6.56	
3. New England	6.33	
4. Carolina	6.24	
5. Philadelphia	6.16	

#### **RACKING UP WINS**

With 15 victories in the regular season, the Packers became just the sixth team in NFL history to post a record of 15-1 or better:

<u>Team</u>	Record/Season Result
1. New England, 2007	16-0, lost in Super Bowl XLII
2t. Green Bay, 2011	15-1, ??
2t. San Francisco, 1984	15-1, won Super Bowl XIX
2t. Chicago, 1985	15-1, won Super Bowl XX
2t. Minnesota, 1998	15-1, lost in NFC Championship
2t. Pittsburgh, 2004	15-1, lost in AFC Championship

► The Packers won their first 13 games this season, the best start in franchise annals. A look at the best starts in team history:

<u>Season</u> 1. 2011	<u>Start</u> 13-0	Record/Season Result 15-1, ??
2t. 1929	10-0	12-0-1, won NFL Championship
2t. 1962	10-0	13-1, won NFL Championship

Green Bay set the franchise record for the most wins in the regular season:

Season	Wins/Regular Season
1. 2011	15
2t. 1962, 1996, 1997, 2007	13

► With the 13 consecutive victories this season, the Packers posted the longest single-season winning streak in the regular season in team history:

Season	Consecutive Wins/Season	
1. 2011	13	
2t. 1929, 1962	10	
4t. 1931, 1936	9	

► Green Bay's 25 wins in the regular season from 2010-11 were the second most in franchise history over a two-year period (26 from 1996-97).



#### **HOME SWEET HOME**

When the Packers take the field Sunday, it will mark their first playoff contest in front of the home crowd at Lambeau Field since the 2007 post-season when they hosted the Seahawks and Giants in Green Bay.

- ► Green Bay has won 13 straight regular-season contests at Lambeau Field and 19 of its last 20 at home. It is tied for the fourth-longest home winning streak in franchise history and is the longest current home winning streak in the NFL. The Packers' lone defeat over that span came vs. Miami last season in Week 6.
- ► The Packers' 19-1 mark (.950) over their past 20 regular-season games at home is tied with New England (19-1) for the best home record in the league over that span.
- ► Green Bay recorded a perfect 8-0 mark at home for the first time since 2002. Since the NFL went to a 16-game schedule in 1978, the Packers have posted undefeated home records four times (1996, 1997, 2002, 2011).
- ► The Packers joined Baltimore and New Orleans as the only teams in the NFL to register undefeated home records this season.
- ► Green Bay averaged a franchise-record 40.1 points per game at home this season, eclipsing the previous mark of 38.0 in 1942.
- ► The Packers have a 15-3 all-time record (.833) in home playoff games (13-3 in Green Bay, 2-0 in Milwaukee).

#### SUCCESS IN THE DIVISION

Green Bay's 45-41 victory over Detroit on in the season finale gave the Packers a perfect 6-0 mark in divisional games this season.

- ▶It marked the first time that the Packers had posted an undefeated record in their division since the NFL went to a divisional format in 1967.
- ► Green Bay became the first team to sweep the NFC North/Central since the 1987 Chicago Bears (7-0).
- ► The Packers have a 27-9 (.750) regular-season record against NFC North opponents under Head Coach **Mike McCarthy**, a divisional record that ranks **No. 2 in the NFL** over that span:

<u>Team</u>	W-L Record	Pct.
1. New England	28-8-0	.778
2. Green Bay	27-9-0	.750
3. San Diego	26-10-0	.722
4. Pittsburgh	25-11-0	.694
5. Indianapolis	24-12-0	.667

► Green Bay has won 15 of 18 NFC North games at Lambeau Field under McCarthy, which is tied for the No. 1 divisional home mark in the league since 2006:

Team 1t. Green Bay 1t. Indianapolis 1t. New England	W-L Record 15-3-0 15-3-0 15-3-0	Pct. .824 .824 .813
1t. New England 4t. Several teams	15-3-0 13-5-0	.813 .722

► The Packers have posted a winning record in their division every season under McCarthy. Green Bay and New England are the only teams in the league to accomplish that feat each season from 2006-11.

#### AS THE WEATHER TURNS

In 2009 and 2010, the Packers' late-season success was instrumental in advancing to the postseason. Since McCarthy took over in 2006, the Packers have been one of the best teams in the league down the stretch.

►The Packers have a 19-9 regular-season record in December/January games since 2006, a .679 winning percentage that is tied for No. 5 in the NFL over that span:

ı	<u>Team</u>	Dec./Jan. W-L Record	Pct.
ı	1t. New England	26-3-0	.897
ı	1t. San Diego	26-3-0	.897
ı	<ol><li>Philadelphia</li></ol>	22-7-0	.759
ı	4. Pittsburgh	20-9-0	.690
ı	5t. Green Bay	19-9-0	.679
ı	5t. Baltimore	19-9-0	.679

► That includes a 13-2 record at Lambeau Field in December/January, the No. 3 mark in the league at home since 2006:

<u>Team</u>	Dec./Jan. W-L Record (Home) Pct.	
1. New England	14-0-0	1.000
2. San Diego	13-1-0	.929
3. Green Bay	13-2-0	.857
4. Indianapolis	13-3-0	.813

#### SEVEN PACKERS EARN PRO BOWL SELECTIONS

The NFL announced Pro Bowl rosters on Dec. 27, and the Packers were represented with seven selections on this year's team.

- ► WR Greg Jennings, FB John Kuhn, LB Clay Matthews, QB Aaron Rodgers, NT B.J. Raji, C Scott Wells and CB Charles Woodson were all named to the team, with Kuhn, Matthews, Rodgers and Woodson selected as starters for the NFC squad.
- ▶The seven players are the most the Packers have had voted into the Pro Bowl since 1967. The last time Green Bay had five players selected as starters was in 1998.
- ► For three of the players (Kuhn, Raji, Wells), it marks the first Pro Bowl selections of their careers.
- ► Kuhn became the first Green Bay fullback to be honored since William Henderson in 2004.
- ► For Jennings, it is his second straight Pro Bowl selection as he becomes the first Green Bay wide receiver to be honored in back-to-back years since Donald Driver (2006-07).
- ► Matthews becomes the first Packer since RB John Brockington (1971-73) to earn Pro Bowl recognition each of his first three seasons in the league.
- ▶ Raji is the first Green Bay DT to be honored since Bob Brown in 1972.
- ► Rodgers, who also was named to the Pro Bowl in 2009, was selected as the starter for the NFC for the first time in his career.
- ► Wells is the first Packers center to be honored since Mike Flanagan in 2003.
- ► Woodson has earned his eighth career Pro Bowl bid and fourth straight as a member of the Packers (also four straight years as a starter). He is the first Green Bay cornerback since Herb Adderley (1963-67) to be selected to the Pro Bowl in four consecutive seasons.



#### AT THE HELM

Having led Green Bay to the playoffs in four of his six seasons as head coach, **Mike McCarthy** is joined by Vince Lombardi and Mike Holmgren as the only coaches to guide the Packers to a Super Bowl win with a victory over Pittsburgh last season in Super Bowl XLV.

- ► McCarthy led the Packers to a Super Bowl win in his fifth season in Green Bay, the same point that Holmgren led the Packers for the first time to the NFL title game in 1996.
- ► McCarthy joined Pittsburgh's Bill Cowher (2005) as the only Super Bowlwinning coaches to lead their respective teams to three road wins as the No. 6 seed in the postseason en route to a world title.
- ►The Packers' 21-14 win at Chicago last season was their second NFC Championship Game appearance in four seasons, the only team in the conference to do so over that span.
- ►Including playoffs, McCarthy has a 68-35 record since taking over as head coach in 2006, a .660 winning percentage that ranks No. 3 among current NFL head coaches (minimum 50 games):

Coach 1. Mike Tomlin, PIT 2. John Harbaugh, BAL 3. Mike McCarthy, GB 4. Bill Belichick, NE/CLE	Winning Pct682 (60-28) .676 (48-23) .660 (68-35) .648 (190-103)
4. Bill Belichick, NE/CLE	.648 (190-103)
5. Mike Smith, ATL	.642 (43-24)

- ► Since taking over as head coach in 2006, McCarthy has a 63-33 regularseason record (.656) and a 5-2 mark (.714) in the postseason.
- ► McCarthy's .714 winning percentage in the playoffs is tied for No. 1 among active NFL head coaches, matching the mark of Belichick (15-6). McCarthy trails only the legendary Lombardi (9-1, .900) for the top post-season winning percentage in franchise annals. With the five postseason wins, McCarthy trails only Lombardi and Holmgren (nine each) for the most in Packers history.
- ►With 68 overall wins, McCarthy ranks No. 4 in team history:

Coach	Overall Wins
1. Curly Lambeau, 1921-49 2. Vince Lombardi, 1959-67	212 98
3. Mike Holmgren, 1992-98	84
4. Mike McCarthy, 2006-	68
5. Mike Sherman, 2000-05	59

►A look at where the Packers rank in the NFL in winning percentage and wins since 2009 (including postseason):

<u>Team</u>	Winning Pct.
1. New Orleans	.774 (41-12)
2. Green Bay	.755 (40-13)
3. New England	.740 (37-13)

Team 1. New Orleans	Overall Wins 41
2. Green Bay	40
<ol><li>New England</li><li>Baltimore, Pittsburgh</li></ol>	37 35

#### SPREAD THE WEALTH

The Packers made history last season with three wide receivers (**Greg Jennings**, **Donald Driver** and **James Jones**) each hitting the 50-catch plateau for the first time in franchise history, and Green Bay displayed another balanced aerial attack in 2011.

- ► All five of Green Bay's wide receivers (**Jordy Nelson**, 68; Jennings, 67; Jones, 38; Driver, 37; **Randall Cobb**, 25) had at least 25 catches.
- ▶ It marked the **first time in franchise history** that the Packers had five different WRs catch at least 25 passes, topping the previous record of five WRs with 16-plus catches in 2007. The last NFL team to have five WRs with 25-plus catches each was the **1996 Atlanta Falcons**.
- ▶ In the Week 4 victory over Denver, Jennings, Nelson, Driver and Jones all had TD catches, the first time in franchise history that four different wide receivers caught TD passes in the same game.
- ► The last time an NFL team had four different listed wide receivers catch touchdown passes in the same game was on **Oct. 27**, **1991**, when the Houston Oilers' foursome of Drew Hill, Haywood Jeffires, Ernest Givins and Tony Jones all caught TD passes against the Cincinnati Bengals.
- ▶ Among the wide receivers, Nelson led the way with 1,263 receiving yards with Jennings (949) and Jones (635) checking in behind him. With Driver (445) and Cobb (375) coming in behind them, the Packers have five wide receivers with 300-plus yards for the **first time in franchise history**.
- ► The Packers' wide receivers accounted for 3,667 receiving yards this season, an average of 229.2 per game that **led the NFL**, and a **league-best** 38 TD catches:

<u>Team</u>	Rec. Yards from WRs
1. Green Bay	3,667 (229.2)
2. N.Y. Giants	3,439 (214.9)
3. Pittsburgh	3,207 (200.4)

<u>Team</u>	Rec. TDs from WRs
1. Green Bay	38
2. Dallas	27
3. Detroit	25

► A look at where the yardage and TD totals from the Green Bay wide receivers this season ranked in franchise history:

<u>Season</u>	Rec. Yards from WRs
1. 2011	3,667 (229.2)
2. 2004	3,215 (200.9)
3. 2007	3,140 (196.3)

Season	Rec. TDs from WRs
1. 2011	38
2. 1994	26
3t. 1995, 2004, 2010	23

- ▶ Green Bay's 38 TDs from its wide receivers ranked No. 2 in NFL history behind only the 39 TDs posted by New England's WRs in 2007.
- ► With Jones catching his seventh TD pass of the season in Week 16, he became the third Green Bay wide receiver (Nelson, Jennings) this season to do so. It was the **first time in franchise history** that Green Bay has had three wide receivers with seven-plus TD catches in a season.



#### **BIG-PLAY WAYS**

In his fourth NFL season, WR **Jordy Nelson** posted career bests in every statistical category.

Nelson led the team with 15 TD receptions, a total that also ranked No. 3 in the NFL:

<u>Player</u>	Receiving TDs
<ol> <li>Rob Gronkowski, NE</li> </ol>	17
2. Calvin Johnson, DET	16
3. Jordy Nelson, GB	15

▶ Nelson's receiving TD total was good for No. 3 in franchise history:

<u>Player</u>	Receiving TDs
1. Sterling Sharpe, 1994	18
2. Don Hutson, 1942	17
3. Jordy Nelson, 2011	15

- ▶ Nelson posted a career-high three TD catches in the season finale vs. Detroit, along with a career-best 162 receiving yards on nine receptions. The nine catches matched his career high set in last year's Super Bowl XLV win over Pittsburgh.
- ▶ Nelson joined WR Javon Walker (at Indianapolis, Sept. 26, 2004) as the **only players in franchise history** to have eight-plus receptions, 150-plus receiving yards and three TD catches in a game.
- Nelson led the Packers and ranked No. 9 in the league with 1,263 receiving yards this season. He checked in at No. 7 in the NFL in receiving yardage among wide receivers:

<u>Player</u>	Receiving TDs
1. Calvin Johnson, DET	1,681
2. Wes Welker, NE	1,569
3. Victor Cruz, NYG	1,536
4. Larry Fitzgerald, ARI	1,411
5. Steve Smith, CAR	1,394
6. Roddy White, ATL	1,296
7. Jordy Nelson, GB	1,263

- ►In Week 6 vs. St. Louis, Nelson moved into a tie for the No. 2 spot in team history for the most 80-yard TD catches with the third of his career. WR **Greg Jennings** holds the career franchise mark with four.
- ►All three of those touchdown catches came over an eight-game span in the regular season (Week 16, 2010-Week 6, 2011). According to the Elias Sports Bureau, Nelson is the **only NFL player since the 1970 AFL-NFL merger** to have three 80-yard TD catches over an eight-game span in the regular season.
- ► Nelson's career-long 93-yard TD catch in Week 6 vs. St. Louis was the fourth-longest catch in franchise history.
- ► With two TD grabs of 80-plus yards this season, Nelson tied the singleseason franchise record:

<u>Player</u> 1t. Jordy Nelson, 2011	80-Yard TDs
1t. Billy Howton, 1952	2
1t. Antonio Freeman, 1998	2
1t. Donald Driver, 2002	2
1t. Greg Jennings, 2007	2

► Nelson's 18.6-yard receiving average ranked **No. 2 in the NFL** among players with 50-plus receptions.

<u>Player</u>	Receiving Avg.
1. Victor Cruz, NYG	18.7
2. Jordy Nelson, GB	18.6
3. Vincent Jackson, SD	18.4

► Among Packers with 50-plus receptions in a season, Nelson's receiving average ranked No. 5 in franchise history:

<u>Player</u>	Receiving Avg.
1. Billy Howton, 1952	23.2
2. James Lofton, 1983	22.4
3. James Lofton, 1984	22.0
4. Billy Howton, 1956	21.6
5. Jordy Nelson, 2011	18.6

- ► Over the past 19 games (including playoffs), Nelson has caught 89 passes for 1,549 yards (17.4 avg.) and 17 TDs.
- ► Nelson averaged 33.8 yards per TD catch this season, which ranked No. 5 in the league among players with at least seven TD receptions.

<u>Player</u>	Receiving Avg./TD
1. Victor Cruz, NYG	52.0
2. Julio Jones, ATL	42.1
3. Mike Wallace, PIT	37.8
4. Torrey Smith, BAL	34.4
5. Jordy Nelson, GB	33.8

Nelson's career TD average ranks No. 3 among active players with 20-plus TDs:

<u>Player</u>	Receiving Avg./TD
1. DeSean Jackson, PHI	42.8
2. Mike Wallace, PIT	40.0
3. Jordy Nelson, GB	32.1

#### **PLENTY OF 70-YARDERS**

On the Packers' opening drive of the second half at Minnesota in Week 7, QB **Aaron Rodgers** connected with wide-open WR **Greg Jennings** for a 79-yard TD. For Rodgers, it was his third straight game with a TD pass of at least 70 yards.

- ► According to the Elias Sports Bureau, Rodgers became just the **third quarterback since the 1970 AFL-NFL merger** to throw a 70-yard TD pass in three consecutive games, joining Cowboys QB Craig Morton (Oct. 25-Nov. 8, 1970) and Saints QB Drew Brees (Dec. 12-26, 2004).
- ▶ Rodgers **tied for the NFL lead** (Giants QB Eli Manning) with four passes of 70-plus yards this season, and his 10 completions of 70-plus yards since taking over as the starter in 2008 also lead the NFL:

<u>Player</u>	70-yard passes (since '08)
1. Aaron Rodgers, GB	10
2. Drew Brees, NO	8
3t. Tony Romo, DAL; Eli Manı	ning, NYG 7



#### **KEEPING THE CHAINS MOVING**

2011 was the fifth straight season that the Packers finished in the top 10 on third down, one of only three teams in the league to do so over that span (New Orleans, New England).

► The Packers converted at a 48.1-percent clip on third down this season, good for No. 3 in the NFL:

<u>Team</u>	Third-Down Conversion Rate
1. New Orleans	56.7 (118-208)
2. San Diego	48.8 (103-211)
3. Green Bay	48.1 (91-189)
4. Pittsburgh	45.9 (90-196)
5. New England	45.9 (89-194)

► This season's third-down percentage was the second-best mark posted by the Packers since the merger. Two of the top four seasons since 1970 have come under Head Coach **Mike McCarthy**:

<u>Season</u>	Third-Down Conversion Rate
1. 1995	49.1 (108-220)
2. 2011	48.1 (91-189)
3. 2004	47.3 (98-207)
4. 2009	47.0 (103-219)

► The Packers' 51.6 conversion rate at Lambeau Field this season was the team's best mark at home since 1993, according to STATS LLC, and the No. 2 rate at home in the NFL this season:

<u>Season</u> 1. 2011	Third-Down Conversion Rate 51.6 (49-95)
2. 1996	49.1 (56-114)
3. 2010	47.4 (46-97)
4. 2009	47.0 (54-115)

- ▶On third-and-medium (4-6 yards), the Packers checked in at **No. 4 in the league** at 57.5 percent (23-of-40).
- ► Green Bay ranked **No. 2 in the NFL** on third-and-long (more than 6 yards) at 40.0 percent (36-of-90).
- ►Over the past 23 regular-season games, the Packers have converted at a 50-percent-or-better clip on third down in 13 of those contests (12-1 in those games).
- ► A look at where Green Bay's offense ranks in the NFL on third down since 2009:

<u>Team</u>	Third-Down Conversion Rate
1. New Orleans	50.2 (312-622)
2. San Diego	46.1 (278-603)
3. New England	45.9 (274-597)
4. Green Bay	45.5 (279-613)
5. Atlanta	44.4 (302-680)

#### **MASTERFUL PERFORMANCES**

- P **Tim Masthay** may have not had many opportunities to punt the ball this season, but he made the most of the chances he did get in 2011.
- ► Masthay set a **single-season franchise record** (min. 35 punts) with a gross punting average of 45.6 yards on the season:

<u>Player</u>	Punting Avg.
1. Tim Masthay, 2011	45.6
2. Craig Hentrich, 1997	45.0
3. Jerry Norton, 1963	44.7

► Masthay also set a franchise record for net punting average (since 1976). He now holds the top two marks in franchise history:

<u>Player</u>	Net Punting Avg.
1. Tim Masthay, 2011	38.56
2. Tim Masthay, 2010	37.65
3. Jon Ryan, 2007	37.60

- ▶ Over the final 10 games, Masthay posted a gross average of 48.1 yards and a net average of 43.6. He placed 19 of his 34 punts (55.9 percent) inside the 20-yard line over that span.
- ►At Kansas City in Week 15, Masthay posted career highs (min. four attempts) in gross average (53.4) and net average (46.2). He boomed a career-long 71-yard punt, the longest by a Packer since Jon Ryan's 72-yarder vs. Detroit on Dec. 30, 2007. The gross average ranks No. 4 in team annals and the net average checks in at No. 3 (since 1976).
- ▶In Week 13 at the N.Y. Giants, Masthay placed four punts inside the 20-yard line, the second straight week he had done so. He earned NFC Special Teams Player of the Week honors for the performance against New York, the second straight season he won the award after an outing at MetLife Stadium (Week 8 at N.Y. Jets in 2010).
- ► Masthay became the first Green Bay punter to post four punts inside the 20-yard line in consecutive games since the statistic began to be recorded in 1976.
- ►In Week 7 at Minnesota, Masthay only punted three times, but he registered a gross average of 59.3 and a net average of 55.3.
- ► His 59.3-yard gross average was the best by a Green Bay punter with three or more attempts since Don Chandler registered a 59.7-yard average on three punts vs. San Francisco on Oct. 10, 1965.
- ► Masthay's 55.3-yard net average at Minnesota in Week 7 was the **best by a Packers punter** with three or more attempts since the NFL began tracking net punting average in 1976. It also the third best by an NFL punter in a game (min. three attempts) since 1976.
- ► Masthay recorded a punt of 65 yards or more in Weeks 6 and 7. He was the first Green Bay punter to accomplish that feat in back-to-back games since Chandler did so in 1965.
- ▶The Packers punted just 55 times this season. That was the franchise record for the fewest punts by Green Bay since the NFL went to a 16-game schedule in 1978, besting the previous mark of 62 punts in 2007.
- ► Green Bay ranked No. 3 in the league in fewest punts this season behind only New Orleans and San Diego (47 punts each).



#### **RODGERS ROLLING**

QB **Aaron Rodgers** connected on 343-of-502 passes (68.3 percent) for 4,643 yards and a career-high 45 TDs with six INTs this season.

► Rodgers' 122.5 passer rating set an NFL single-season record:

<u>Quarterback</u>	Passer Rating
1. Aaron Rodgers, GB, 2011	122.5
2. Peyton Manning, IND, 2004	121.1
3. Tom Brady, NE, 2007	117.2

► With the 45 TD passes, Rodgers set the **single-season franchise record** (Brett Favre, 39, 1996). The total ranked No. 5 in NFL annals:

<u>Quarterback</u>	TD Passes
1. Tom Brady, NE, 2007	50
2. Peyton Manning, IND, 2004	49
3. Dan Marino, MIA, 1984	48
4. Drew Brees, NO, 2011	46
5. Aaron Rodgers, GB, 2011	45

- ➤ Rodgers set a team record this season with 10 games with at least three TD passes (Favre, eight games, 1996). He is one of only **three QBs in NFL history** to have 10 or more games with three-plus TDs (Dan Marino, 1984; Tom Brady, 2007).
- ► Rodgers threw at least two TD passes in each of the first 13 games this season, a streak that tied Colts QB Peyton Manning (2004) and Brady (2010-11) for the longest in NFL history.
- ► Rodgers' 4,643 passing yards were a **franchise record** (Lynn Dickey, 4,458 in 1983). Rodgers now has two of the top three single-season passing yardage marks in franchise history (4,434 in 2009).
- ► With eight 300-yard passing games this season, Rodgers set the singleseason franchise record:

<u>Quarterback</u>	300-Yard Games
1. Aaron Rodgers, 2011	8
2t. Brett Favre, 1995, 2007	7

- ► Rodgers set a franchise record in Week 14 by reaching the 4,000-yard passing mark in just the 13th game of the season (previous record was 15 games). It is also tied for the second fastest to 4,000 yards in NFL history behind only Saints QB Drew Brees (12 games in 2011).
- ► Rodgers joins Favre (five) as the only Green Bay quarterbacks to post three or more 4,000-yard passing seasons.
- ▶ Rodgers became the first 4,000-yard passer in NFL history to throw six or fewer INTs in that season.
- ► This was also his second season with at least 500 attempts and seven or fewer INTs. He is the **only QB in league history** to accomplish that feat in two seasons (Jason Campbell, 2008; Brett Favre, 2009).
- ► Rodgers has connected on 477-of-699 passes (68.2 percent) for 6,370 yards, 59 TDs and just nine INTs for a 119.7 passer rating over his past 21 starts (including playoffs).
- ► The Packers have averaged 28.3 points per game in Rodgers' 62 career starts, **No. 1 among NFL QBs** since 1950 (min. 50 starts):

Quarterback	Points Per Game
1. Aaron Rodgers, GB	28.3
2. Philip Rivers, SD	27.5
3t. Otto Graham, CLE	27.1
3t. Norm Van Brocklin, LA/PHI	27.1

► A look at where Rodgers ranked in the NFL this season:

Quarterback	Passer Rating
1. Aaron Rodgers, GB	122.5
2. Drew Brees, NO	110.6
3. Tom Brady, NE	105.6

<u>Quarterback</u>	<b>Touchdowns</b>
1. Drew Brees, NO	46
2. Aaron Rodgers, GB	45
3. Matthew Stafford, DET	41

<u>Quarterback</u> 1. Aaron Rodgers, GB	Yards/Attempt 9.25
2. Tom Brady, NE	8.50
3. Matt Schaub, HOU	8.49

<u>Quarterback</u>	Completion Pct.
1. Drew Brees, NO	70.7
2. Aaron Rodgers, GB	68.3
3. Tom Brady, NE	65.6

<b>Quarterback</b>	Yards Per Game
1. Drew Brees, NO	342.3
2. Tom Brady, NE	327.2
3. Matthew Stafford, DET	314.9
4. Aaron Rodgers, GB	309.5

<u>Quarterback</u>	TD/INT Ratio
1. Aaron Rodgers, GB	7.50
2. Tom Brady, NE	3.27
3. Tony Romo, DAL	3.22

► Rodgers' yards per attempt average this season ranked No. 4 since the merger (min. 200 attempts):

<u>Quarterback</u>	Yards/Attempt
1. Kurt Warner, STL, 2000	9.88
2. Chris Chandler, ATL, 1998	9.65
3. Ken Stabler, OAK, 1976	9.41
4. Aaron Rodgers, GB, 2011	9.25

- ► Rodgers posted a regular-season career-high 408 passing yards in Green Bay's 49-23 win over Denver in Week 4. He became the first QB in team history to record two 400-yard passing games, and now has two of the top four single-game marks in franchise annals.
- ▶ Against Denver, Rodgers matched his career high with four TD passes and added a career-best two rushing TDs. He became the first QB in team history to post four passing TDs/two rushing TDs in a game.
- ► Even more noteworthy, Rodgers became the **first quarterback in**NFL history to register 400 passing yards/four passing TDs/two rushing TDs in a game, according to the Elias Sports Bureau.
- ► With two TD passes at Atlanta in Week 5, Rodgers hit the 100-TD mark as a starter. He accomplished that feat in his 52nd career start, besting the previous franchise mark of 59 starts by Favre. Among active QBs, Rodgers tied with Cowboys QB Tony Romo for the fewest starts needed to hit the 100-TD mark as a starter.

#### **A RATINGS SUCCESS**

QB **Aaron Rodgers** was the **first NFL quarterback** to start a season with 11 straight 110-rating games since the AFL-NFL merger in 1970. No other QB has done it in more than five games to begin a season.

- ► Rodgers' 11 consecutive 110-rating games was also a single-season NFL record, topping 49ers QB Steve Young's mark of seven straight in 1994.
- ► No quarterback in team history has posted more than five straight 110-rating games in a season, and Rodgers' 12 total games with a 110-plus rating is a single-season team record, topping the previous mark of eight by Brett Favre in 2007.
- ► Rodgers posted a 100-plus passer rating in each of the first 12 games, a streak that **topped the NFL single-season mark** of nine set by Colts QB Peyton Manning in 2004.
- ▶ Rodgers is the **first NFL quarterback** to record a stretch of four (or more) straight 110-rating games in three straight seasons since the AFL-NFL merger in 1970. No other NFL signal-caller over the past 42 seasons has ever posted four straight 110-rating games in back-to-back seasons, let alone three straight like Rodgers has registered.
- ▶ By posting at least six games with a 110-plus passer rating in each of the last three seasons, Rodgers joins Young (1992-94) as the only quarterbacks since the 1970 merger with at least six 110-rating games in three consecutive seasons.
- ► Including the postseason, Rodgers has recorded a 110-plus passer rating in 20 of his last 26 starts.
- ► With a 140.3 rating in Week 10 vs. Minnesota, Rodgers became just the **second QB in NFL history** to post three consecutive 140-plus rating games (min. 15 attempts) in a season. Rams QB Kurt Warner (1999) is the only other signal-caller to accomplish the feat.
- ► A look at where Rodgers' ranks in league single-season annals for 100-plus passer rating games, 110-plus games and 140-plus games:

<u>Quarterback</u>	100-rating games
1. Aaron Rodgers, GB, 2011	13
2t. Steve Young, SF, 1994	12
2t. Tom Brady, NE, 2010	12

<u>Quarterback</u>	110-rating games
1. Aaron Rodgers, GB, 2011	12
2. Steve Young, SF, 1994	11
3. Tom Brady, NE, 2007	10

<u>Quarterback</u>	140-rating games
1t. Aaron Rodgers, GB, 2011	4
1t. Tom Brady, NE, 2007, 2010	4
1t. Roger Staubach, DAL, 1973	4

#### TAKING HIS PLACE AMONG THE GAME'S BEST

Rodgers surpassed the 1,500-attempt plateau for his career in 2010, the benchmark to qualify for passer rating in the NFL record book.

►Rodgers has completed 1,381-of-2,113 passes (65.4 percent) in his career for 17,366 yards and 132 touchdowns with 38 interceptions for a 104.1 passer rating in the regular season, No. 1 in NFL history:

<u>Quarterback</u>	Career Passer Rating
1. Aaron Rodgers, GB	104.1
2. Tony Romo, DAL	96.9
3. Steve Young, TB/SF	96.8

- ► Rodgers became only the fourth quarterback in NFL history to register three straight 100-plus passer rating seasons. He joins Peyton Manning (2004-06), Young (1991-94) and Philip Rivers (2008-10).
- ► Rodgers has thrown just 37 interceptions in his four seasons as a starter, a 1.8 interception percentage that leads the league over that span among guarterbacks with 50 or more starts.
- ► A look at where Rodgers ranks in NFL history in career interception percentage:

<u>Quarterback</u>	Career Int. Pct.
1. Aaron Rodgers, GB	1.8
2. Neil O'Donnell, PIT/NYJ/CIN/TEN 3. Donovan McNabb, PHI/WAS/MIN	2.1 2.2

►With six INTs on 502 passing attempts this season, Rodgers tied the top mark in franchise history for the lowest interception percentage (min. 200 attempts) in a season:

Quarterback 1t. Aaron Rodgers, 2011	<u>Season Int. Pct.</u> 1.20 (6 INTs, 502 att.)
1t. Bart Starr, 1966	1.20 (3 INTs, 251 att.)
3. Aaron Rodgers, 2009	1.29 (7 INTs, 541 att.)

- ► When he hit the 100-TD mark for his career, Rodgers had thrown just 34 INTs to that point, the fewest in NFL history by a player at the time he threw his 100th career TD pass, according to the Elias Sports Bureau.
- With 4,643 passing yards this season, Rodgers brought his total in four seasons as a starter to 17,037. That ranks No. 1 in NFL history for the most passing yards by a QB in his first four seasons as a starter, topping the previous mark held by Peyton Manning (16,418, 1998-2001).
- ▶In 62 regular-season career starts, Rodgers has eclipsed the century mark in passer rating 38 times and recorded 22 games of 300-plus yards. His 28 games with a 100-plus passer rating in his first 50 starts set an NFL record among quarterbacks whose careers began since 1970, topping the previous mark of 27 held by Dallas QB Tony Romo.
- Where Rodgers ranks among active NFL quarterbacks since he took over as the starter in 2008:

Quarterback 1. Drew Brees, NO 2. Philip Rivers, SD 3. Aaron Rodgers, GB	Passing Yards 19,553 17,597 <b>17,037</b>
Quarterback 1. Drew Brees, NO 2. Aaron Rodgers, GB 3. Philip Rivers, SD	<u>Passing TDs</u> 147 <b>131</b> 119
Quarterback 1. Aaron Rodgers, GB 2. Tom Brady, NE 3. Drew Brees, NO	Passer Rating 105.0 103.9 101.4
Quarterback 1. Philip Rivers, SD 2. Aaron Rodgers, GB 3. Tom Brady, NE	<u>Yards/Attempt</u> 8.43 <b>8.29</b> 8.11
Quarterback 1. Aaron Rodgers, GB 2. Drew Brees, NO 3. Philip Rivers, SD	<b>25-yard passes</b> <b>150</b> 146 142



#### THIRD DOWN IS THE CHARM

QB **Aaron Rodgers** connected on 80-of-122 passes (65.6 percent) for 1,136 yards and nine TDs with two INTs on third down this season. His passer rating of 113.3 on third down ranked **No. 2** in the NFL:

<u>Quarterback</u>	Passer Rating on 3rd Down
1. Drew Brees, NO	127.4
2. Aaron Rodgers, GB	113.3
3. Eli Manning, NYG	109.4

- ▶ Over the final seven games in 2010 (missed Week 15 at New England), Rodgers was No. 2 in the NFL with a 133.7 passer rating on third down, trailing only New England's Tom Brady (136.3) over that span.
- ▶In '09, Rodgers ranked No. 1 in the NFL in passer rating on third down at 133.5. No other quarterback in the league threw for as many yards (1,710) or touchdowns (14) on third down as Rodgers, and his passer rating was the best in the NFL since Kurt Warner's 137.3 rating in 1999 with St. Louis.
- ► In 62 career starts, Rodgers has posted a 100-plus passer rating on third down in 35 of those contests.
- ► A look at some of Rodgers' numbers on third down since 2009:

Quarterback 1. Aaron Rodgers, GB 2. Drew Brees, NO 3. Tom Brady, NE	Passer Rating 115.2 109.3 106.2
Quarterback 1. Drew Brees, NO 2t. Aaron Rodgers, GB 2t. Eli Manning, NYG	Passing TDs 41 34 34
Quarterback 1. Aaron Rodgers, GB 2. Eli Manning, NYG 3. Philip Rivers, SD	Yards/Attempt 9.31 8.62 8.60 * min. 100 attempts

#### **COOL UNDER FIRE**

QB **Aaron Rodgers** was one of the most effective passers in the league the past two seasons against the blitz, and that strong play continued in 2011.

- ► According to STATS LLC, Rodgers posted a career-high (min. 10 attempts) passer rating of 151.6 against the blitz (when a defender not lined up on the line of scrimmage rushes the QB, or more than four players rush the QB) in Week 1 vs. New Orleans.
- ▶Rodgers connected on 14-of-18 passes (77.8 percent) for 207 yards and two TDs against the Saints. The 151.6 rating topped his previous personal best of 130.4 at Minnesota on Nov. 21, 2010.
- ►The 151.6 rating was the third-best one by a Green Bay QB since 1993 (min. 10 attempts), according to STATS, trailing only Brett Favre's 158.3 rating at Oakland (Dec. 22, 2003) and his 155.9 rating at Carolina (Sept. 27, 1998).
- ► Rodgers posted a 155.8 rating in Week 5 at Atlanta (8-of-9, 168 yards, TD), but fell one attempt short of the required 10 attempts to qualify.
- ►In 2011, Rodgers ranked **No. 1 in the NFL** against the blitz with a 131.4 passer rating (85-of-125, 1,500 yards, 11 TDs, two INTs).

► A glance at where some of Rodgers' numbers against the blitz ranked this season (according to STATS LLC, min. 100 attempts):

Quarterback 1. Aaron Rodgers, GB 2. Tom Brady, NE 3. Alex Smith, SF	Passer Rating 131.4 110.9 96.3
Quarterback 1. Aaron Rodgers, GB 2. Drew Brees, NO 3. Tom Brady, NE	Completion Pct. 68.0 62.1 61.6
Quarterback 1. Aaron Rodgers, GB 2. Tom Brady, NE 3. Eli Manning, NYG	Yards/Attempt 12.00 9.25 8.82

► A look at the top blitz seasons in the NFL since 1993 (according to STATS):

<ul><li>Quarterback</li><li>1. Peyton Manning, IND, 2004</li><li>2. Aaron Rodgers, GB, 2011</li><li>3. Steve Young, SF, 1994</li></ul>	Passer Rating 136.8 131.4 129.2
Quarterback 1. Aaron Rodgers, GB, 2011 2. Kurt Warner, STL, 1999 3. Drew Brees, NO, 2009	Yards/Attempt 12.00 9.83 9.74

► Rodgers ranks No. 1 in the league with a 114.7 passer rating against the blitz since 2009. He ranks No. 1 in yards per attempt (9.96) and No. 3 in TDs (33) over that span.

#### IN THE ZONE

This season, Rodgers ranked **No. 1 in the NFL** (min. 60 attempts) with a 107.0 passer rating in the red zone. He was tied for **No. 2 in the league** with 29 TD passes and threw just one interception all season (Week 14 vs. Oakland).

► A look at where Rodgers ranks in three red-zone categories among active quarterbacks (min. 100 attempts) since 2008:

Quarterback	Red-Zone TDs
1. Drew Brees, NO	96
2. Aaron Rodgers, GB	84
3. Philip Rivers, SD	74

<u>Quarterback</u>	Red-Zone Comp. Pct.	
1. Aaron Rodgers, GB	62.3	
2. Drew Brees, NO	61.5	
3. Peyton Manning, IND	61.2	

#### GIANTS AT PACKERS - NFC DIVISIONAL PLAYOFF

#### **DOWN THE MIDDLE**

In his fifth NFL season, K **Mason Crosby** registered the finest season of his career.

- ► Crosby ranked No. 4 among kickers this season with 140 points and No. 3 in the league with 49 touchbacks. His 85.7 field goal percentage (24-of-28), a career-high, ranked No. 10 in the league.
- ► Crosby became only the **second player in franchise history** (Paul Hornung) and the **sixth player in NFL history** to register two or more seasons with 140-plus points:

Player 1. David Akers 2t. Mason Crosby 2t. Gino Cappelletti 2t. Priest Holmes 2t. Paul Hornung	140-Point Seasons 3 2 2 2 2 2 2
2t. Paul Hornung	2
2t. Mike Vanderjagt	2

► Crosby joined Ryan Longwell (eight seasons) as the only players in franchise history to post five 100-point seasons. Crosby holds the top two scoring marks (**no TDs**) in team history:

<u>Player</u>	Most Points (No TDs)
1. Mason Crosby, 2007	141
2t. Mason Crosby, 2011	140
2t. Ryan Longwell, 2000	131

► This season, Crosby broke Chris Jacke's franchise record for the most consecutive field goals made in the regular season. Dating back to Week 13 last season, Crosby made 23 consecutive FGs before his 29-yard attempt in Week 12 vs. Tampa Bay hit the right upright:

<u>Kicker</u>	Consecutive FGs Made
1. Mason Crosby, 2010-11	23
2. Chris Jacke, 1993	17
3. Chris Jacke, 1989-90	15

► Crosby set a franchise record for extra points made and posted the second-highest total by a kicker since the 1970 AFL-NFL merger:

<u>Kicker</u>	Extra Points Made
1. Stephen Gostkowski, NE, 2007	74
2. Mason Crosby, GB, 2011	68
3. Uwe von Schamann, MIA, 1984	66

- ► Crosby's 58-yard FG at Minnesota in Week 7 topped the previous franchise mark of 56 yards he set at Philadelphia in 2010 and earlier this season in Atlanta in Week 5.
- ► Crosby is the **only kicker in the NFL** with three field goals of 56-plus yards since 2010.
- ► With 649 career points (No. 5 in team history), Crosby set an NFL record for the most points scored by a player in his first five seasons in the league.

<u>Player</u>	Most Points	(First 5 Seasons)
1. Mason Crosby, GB, 20	07-11	649
2. Chip Lohmiller, WAS, 1988	3-92	625
3. Nate Kaeding, SD, 2004-08	}	607

#### **FINDING FINLEY**

Through the first four games last season, TE **Jermichael Finley** appeared poised to set franchise records for receptions and receiving vards by a tight end before he sustained a season-ending knee injury.

- ►In 2011, a healthy Finley played in every game and picked up where he left off last season, ranking No. 3 on the team with 55 receptions for a career-high 767 yards (13.9 avg.) and eight TDs.
- ▶The reception total matched Finley's career high set in 2009, as he became the first tight end in franchise history to post two seasons with 55-plus catches:

Tight End	Receptions
1. Paul Coffman, 1979	56
2t. Jermichael Finley, 2011	55
2t. Jermichael Finley, 2009	55

Finley's yardage total was good for No. 2 in franchise history among tight ends:

Tight End	Receiving Yards
1. Paul Coffman, 1983	814
2. Jermichael Finley, 2011	767
3. Paul Coffman, 1979	711

► With the eight TDs, Finley easily topped his career high (five in 2009) and ranked No. 3 among NFL tight ends this season:

Tight End	TD Catches
1. Rob Gronkowski, NE	17
2. Jimmy Graham, NO	11
3t. Jermichael Finley, GB	8

► His TD total ranked No. 5 in single-season franchise history among TEs:

Tight End	TD Catches
1. Paul Coffman, 1983	11
2. Keith Jackson, 1996	10
3t. Paul Coffman, 1984	9
3t. Bubba Franks, 2001	9
5. Jermichael Finley, GB, 2011	8

- ▶Three of those scores came at Chicago in Week 3 as Finley **became just the second tight end in franchise history** to catch three TD passes in a game. He joined Keith Jackson, who accomplished the feat on Sept. 1, 1996, at Tampa Bay. Finley was the only tight end in the league with a three-TD game this season.
- ► Finley ranked No. 3 in receiving average among NFL tight ends this season (min. 40 receptions:

Tight End	Rec. Avg.
1. Jared Cook, TEN	15.5
2. Rob Gronkowski, NE	14.7
3. Jermichael Finley, GB	13.9



#### PRODUCTION APLENTY INSIDE THE 20

Green Bay had one of the most best red-zone offenses in the league in 2010, and the Packers were even more efficient in that area in 2011.

► This season, the Packers ranked No. 1 in the NFC and No. 3 in the NFL in red-zone efficiency:

<u>Team</u>	Red-Zone TD Efficiency
1. N.Y. Jets	65.5
2. New England	65.3
3. Green Bay	65.2

- ►In their final nine regular-season games this season, the Packers scored TDs on 27-of-38 trips to the red zone (71.1 percent).
- ► Green Bay scored points on 62 of its 66 red-zone trips this season:

Team	Red-Zone Scoring Efficiency 93.9
1. Green Bay	93.9
<ol><li>Detroit</li></ol>	93.1
3. San Francisco	92.6

- ► This season marked the fourth straight top-10 finish in the category for the Packers. Last year, Green Bay checked in at No. 6 in the NFL at 60.4. The team finished No. 9 in 2009 (54.8) and No. 6 in 2008 (60.4).
- ► Green Bay was one of only two teams in the NFL (Tennessee) to finish in the top 10 in red-zone efficiency each year from 2009-11.
- ► Of the Packers' five best TD-efficiency marks in the red zone since 1995, three have come under Head Coach **Mike McCarthy**:

<u>Season</u>	Red-Zone TD Efficiency
1. 1995	66.67 (40-60)
2. 2004	65.38 (34-52)
3. 2011	65.15 (43-66)
4. 2008	60.42 (29-48)
5. 2010	60.38 (32-53)

#### **OUTSIDE THE ZONE**

In addition to their red-zone success in 2011, the Packers also displayed a high level of production outside that area.

► This season, the Packers ranked **No. 1 in the league** in scoring outside the red zone:

<u>Team</u>	Points Outside Red Zone	
1. Green Bay	154	
2. New Orleans	149	
3. San Diego	137	

- ▶In 2010, the Packers were tied for No. 14 in the league with 100 points outside the red zone on the season. Green Bay's best mark since 1995 prior to this season came in 2007, when the team scored 150 points outside the red zone.
- ▶Green Bay led the league in touchdowns outside the red zone this season:

<u>Team</u>	TDs Outside Red Zone	
1. Green Bay	20	
2. New Orleans	18	
3t. Four teams	14	

#### DYNAMIC DEBUT

Rookie WR **Randall Cobb** made a splash in his pro debut vs. New Orleans with a 108-yard kickoff return for a TD that matched the NFL record, and he continued that production throughout his rookie season.

► Cobb checked in among the league leaders in both kickoff returns and punt returns. He ranked No. 1 in kickoff return average and No. 2 in punt return average among NFL rookies:

<u>Player</u>	Kickoff Return Avg.
1. Joe McKnight, NYJ	31.6
2. Randall Cobb, GB	27.7
3. Ted Ginn Jr., SF	27.6

<u>Player</u>	Punt Return Avg.
1. Devin Hester, CHI	16.2
2. Patrick Peterson, ARI	15.9
3. Javier Arenas, KC	12.8
4. Ted Ginn Jr., SF	12.3
5. Davone Bess, MIA	11.9
6. Joshua Cribbs, CLE	11.4
7. Randall Cobb, GB	11.3

Cobb's kickoff return average ranked No. 3 in franchise history for players with 25 or more returns in a season:

<u>Player</u>	Kickoff Return Avg.
1. Dave Hampton, 1971	28.6
2. Al Carmichael, 1956	28.1
3. Randall Cobb, 2011	27.7

- ► Cobb set a rookie franchise record with 941 kickoff return yards this season. That bested the previous mark held by Charles Wilson (798 yards in 1990).
- ▶ Cobb posted an 80-yard punt return for a TD vs. Minnesota in Week 10, becoming the first rookie in team history to post a punt return for a TD and a kickoff return for a TD in the same season. He also became the first player in team history and the **first NFL rookie since the merger** to register a 100-yard kickoff return and an 80-yard punt return in the same season.
- ► Cobb added a 55-yard kickoff return in the third quarter against the Vikings to become the first Packer since Travis Williams (at Pittsburgh, Nov. 2, 1969) to post an 80-yard PR and a 55-yard KR in the same game.
- ▶ Cobb tied for No. 3 in the league this season in total kick return TDs:

<u>Player</u>	Total Kick Return TDs
1. Patrick Peterson, ARI	4 (4 PR, 0 KR)
2. Devin Hester, CHI	3 (2 PR, 1 KR)
3t. Randall Cobb, GB	2 (1 PR, 1 KR)
3t. Ted Ginn Jr., SF	2 (1 PR, 1 KR)

- ► According to the Elias Sports Bureau, Cobb became just the **second**NFL player to register a touchdown reception and a kickoff return for a score in his pro debut, joining Detroit's Bill Bowman (9-yard reception, 100-yard kickoff return, vs. Chicago on Sept. 26, 1954).
- ► Cobb also joined Williams and Robert Brooks as the only players in franchise history to register a receiving touchdown, a punt return for a TD and a kickoff return for a score in the same season.

#### GIANTS AT PACKERS - NFC DIVISIONAL PLAYOFF

#### THE PRODUCTION CONTINUES

CB **Charles Woodson** enjoyed the finest season of his career in 2009, his first year in the 3-4 scheme, and has continued to make his presence felt ever since.

▶In 2011, Woodson **tied for the NFL lead** with seven interceptions. It marked the second time in three seasons (2009) that he has shared the league lead:

<u>Player</u> 1t. Charles Woodson, GB	Interceptions 7
1t. Kyle Arrington, NE	7
1t. Eric Weddle, SD	7
4t. Four players	6

- ► This is Woodson's fourth season with seven-plus INTs as a Packer. He joined Bobby Dillon as the only players in franchise history to accomplish that feat and is the only NFL player to have four seven-plus INT seasons since 2006.
- ►In the Week 7 win at Minnesota, he intercepted QB Christian Ponder two times on the afternoon, Woodson's sixth multi-INT game in a Green Bay uniform.

<u>Player</u>	Multi-INT Games
1. Bobby Dillon, 1952-59	12
2. Don Hutson, 1935-45	8
3. Herb Adderley, 1961-69	7
4t. Charles Woodson, 2006-11	6
4t. LeRoy Butler, 1990-2001	6

►In the Week 4 win over Denver, Woodson picked off QB Kyle Orton and returned the interception 30 yards for a TD, his 11th career INT return for a TD to move into a tie for the **No. 2 spot in NFL history**:

<u>Player</u>	Interception TDs
1. Rod Woodson, 1987-2003	12
2t. Charles Woodson, 1998-2011	11
2t. Darren Sharper, 1997-2010	11

►The INT for a score against Denver gave Woodson 12 defensive scores for his career, which ties him for No. 3 in NFL annals:

<u>Player</u>	<b>Defensive TDs</b>
1t. Rod Woodson, 1987-2003	13 (12 INT, 1 FR)
1t. Darren Sharper, 1997-2010	13 (11 INT, 2 FR)
3t. Charles Woodson, 1998-2011	12 (11 INT, 1 FR)
3t. Aeneas Williams, 1991-2004	12 (9 INT, 3 FR)

- ►Woodson has now returned an INT for a touchdown in six straight seasons (2006-11), becoming the first player in NFL history to do so. No other NFL player has accomplished the feat in more than four consecutive seasons.
- ► Woodson's nine interceptions for TDs since 2006 rank No. 1 in the league over that span, more than double the total of the nine players tied for the No. 2 spot with four each.
- ► Woodson's nine interception TDs over the past six seasons (2006-11) are tied for the most by a player over a six-year period in NFL history, matching the mark of Houston Oilers safety Ken Houston (1967-72).

- ► With his first INT for a TD coming in his rookie season of 1998, the time from Woodson's first INT TD to his most recent spans 14 seasons (1998-2011). That ranks tied for No. 3 in NFL history behind only Rod Woodson (1987-2002) and Deion Sanders (1990-2004), according to the Elias Sports Bureau.
- ► His INT return for a score against the Broncos was his ninth career with the Packers, further extending his franchise record. Adderley ranks No. 2 in team annals (seven, 1961-69)
- ►It was also Woodson's 10th defensive TD (nine INTs, one fumble return) in a Green Bay uniform, which further extended his franchise mark.
- ►He led the Packers with a career-high five forced fumbles in 2010. He was the only defensive back in the NFL to register four forced fumbles each season in 2009 and 2010.
- ► Woodson is the only Packers defensive back since 1994 to record four forced fumbles in a season, and he has done it twice.
- ► Woodson achieved the highest individual honor bestowed upon a defensive player, taking home *The Associated Press* Defensive Player of the Year award in 2009.
- ► Woodson's INT return for a TD in Week 4 last season against the Lions was the third straight year that he had returned an INT for a TD against Detroit. He became the first player in NFL history to return an interception for a TD in three consecutive seasons against the same team.
- ► Woodson has registered two sacks in 2011, his fourth straight season with two-plus sacks. He is the **first defensive back in franchise history** (since 1982) to accomplish that feat.
- ▶In 2009, Woodson became the fourth player in NFL history since sacks became an official statistic to record at least nine interceptions and two sacks in a single season.
- ▶ There's no doubt Woodson's career has undergone a revitalization since coming to Green Bay. He now has 54 career interceptions, which is second among active NFL players. Of his interceptions, 37 have come in 93 games with Green Bay. In 106 games with the Raiders, he had 17.
- ► A look at where Woodson ranks in several categories since 2008:

TOOK at Whole Woodson lanks in seve	orar catogorios sinos 2000.
Player  1. Charles Woodson, GB  2t. Ed Reed, BAL  2t. Asante Samuel, PHI	Interceptions 25 23 23
Player  1. Charles Woodson, GB  2t. Four players	Interception TDs 7 4
Player 1. Ed Reed, BAL 2. Charles Woodson, GB 3. Nick Collins, GB	INT Return Yards 583 <b>459</b> 439
Defensive Back 1. Roman Harper, NO 2. Charles Woodson, GB 3. Brian Dawkins, DEN	<u>Sacks</u> 12.0 <b>9.0</b> 8.0
Defensive Back 1. Charles Tillman, CHI 2t. Charles Woodson, GB 2t. Oshiomogho Atogwe, WAS 2t. Bernard Pollard, BAL 2t. Roman Harper, NO	Forced Fumbles 17 11 11 11 11



#### **PICKING PACK**

The Packers led the league in interceptions for the second time in the past three seasons (2009), registering eight more picks than the No. 2 teams:

<u>Team</u>	Interceptions
1. Green Bay	31
2t. New England, San Francisco	23
4. Seattle	22

<u>Team</u>	Interception TDs
1. Detroit	5
2t. Green Bay, three other teams	4

<u>Team</u>	<b>INT Return Yards</b>
1. Green Bay	468
2. Seattle	462
3. Detroit	458

► Green Bay's interception total this season was the best by the team since the 1970 AFL-NFL merger and the most since the Packers also recorded 31 INTs in 1962. A look at the best team totals since 1970:

<u>Season</u> 1. 2011	Interceptions 31
2t. 1981	30
2t. 2009	30

- ▶The Packers' 55 INTs from 2010-11 were the most by the team over a two-year span since they posted 55 INTs from 1965-66. The last NFL team to record more over a two-year span was Tampa Bay in 2001-02 (59).
- ► The Packers have finished in the top six in the league in INTs every season under Head Coach **Mike McCarthy** (2006-11).
- ► Green Bay was the **only team in the league** to have six players with three or more interceptions this season. The last time the Packers had six or more players each post three-plus INTs was 1981 (seven players).
- ▶The Packers' two INTs for touchdowns in Week 9 at San Diego gave them three for the season, their franchise-record fourth straight season recording at least three interception returns for TDs. The last NFL team to register four straight seasons with at least three INT returns for TDs was the Los Angeles Rams from 1983-86.
- ► The Packers' 1,948 INT return yards since 2008 are the most by an NFL team over a four-year period since the merger. A look at where Green Bay ranks in several categories since 2008:

	9
Team 1. Green Bay 2. Baltimore 3. New England	Interceptions 107 82 80
<u>Team</u> <b>1. Green Bay</b> 2t. Baltimore, Buffalo, Tampa Bay	Interception TDs 16 11
Team 1. Green Bay 2. Baltimore 3. Tampa Bay	1,948 1,287 1,205

#### **KEEPING THEM OUT**

Since 2010, the Packers have been one of the best defenses in the league when it comes to keeping their opponents out of the end zone.

- ▶ The Packers ranked **No. 2 in the league** in scoring defense last season, allowing the opposition an average of just 15.0 points per game, as they trailed only Pittsburgh (14.5) in the category. This season, Green Bay ranked No. 19 in the NFL in scoring defense (22.4).
- ► Since 2010, Green Bay ranks **No. 4 in the league** in scoring defense at 18.7 points per game:

<u>Team</u>	Points Allowed Per Game
1. Pittsburgh	14.3
2. Baltimore	16.8
3. San Francisco	18.0
4. Green Bay	18.7
5. Chicago	19.6

► Including last year's playoffs, the Packers have allowed 17 or fewer points in 17 of their last 36 games (15-2 record in those contests).

#### STIFLING SIGNAL-CALLERS

Over the past two seasons, Green Bay's defense has been one of the best in the league in opponent passer rating.

► Since 2010, opposing quarterbacks have completed 686-of-1,164 passes for 7,903 yards and 45 touchdowns with 55 interceptions against the Packers. The 74.6 passer rating registered by opposing signal-callers ranks **No. 4 in the NFL** over that span:

<u>Team</u>	Oppponent Passer Rating
1. Pittsburgh	72.4
2. Baltimore	72.8
3. N.Y. Jets	73.4
4. Green Bay	74.6
5. Chicago	76.9

- ►This season, oppposing quarterbacks recorded a passer rating of 80.6 against the Packers, which ranked No. 10 in the league.
- ►With the opponent passer rating of 80.6 and Green Bay's offensive passer rating of 122.6, the Packers ranked **No. 1 in the league** in passer-rating differential this season:

<u>Team</u>	Passer-Rating Differential
1. Green Bay	42.0 (122.6-80.6)
<ol> <li>New Orleans</li> <li>Houston</li> </ol>	24.1 (110.5-86.4) 23.7 (92.7-69.0)

►The Packers' passer-rating differential this season was the best mark posted by the team since the 1970 AFL-NFL merger:

<u>Season</u> 1. 2011	Passer-Rating Differential 42.0 (122.6-80.6)
2. 1996	40.3 (95.7-55.4)
3. 2009	33.0 (101.8-68.8)

#### GIANTS AT PACKERS - NFC DIVISIONAL PLAYOFF

#### MAKING THEM PAY AFTER TAKING IT AWAY

The Packers were once again one of the most productive teams in the league from when it came to converting turnovers into points.

►In 2011, Green Bay ranked **No. 5 in the NFL** in takeaway points.

<u>Team</u>	Takeaway Points
1. Detroit	139
2. Buffalo	127
3. New England	126
4. Houston	119
5. Green Bay	118

- ►It marked the fourth straight top-five finish for the Packers, the only team in the league to do so from 2008-11.
- ► Since 2008, the Packers have scored 494 points off of takeaways, the **most in the NFL** over that span.
- ► The Packers have been productive at Lambeau Field, having scored points off a turnover in 21 of their last 26 home games.
- ►The Packers either won the turnover battle or come out even in the category in every game this season. They were the only team in the NFL to accomplish that feat this season.
- ► Green Bay ranked No. 2 in the league this season with a plus-24 turnover differential.

<u>Team</u>	Turnover Margin (2011)
1. San Francisco	plus-28
2. Green Bay	plus-24
3. New England	plus-17

<u>Team</u>	Turnover Margin (Since 2006)
1. New England	plus-76
2. Green Bay	plus-69
3. San Diego	plus-36

►The Packers' plus-24 turnover differential this season was tied for No. 2 in franchise history. Two of the top five ratios have come under Head Coach Mike McCarthy:

<u>Season</u> 1. 1943	Turnover Margin (2011) plus-26
2t. 2011	plus-24
2t. 1941	plus-24
2t. 1965	plus-24
2t. 2009	plus-24

- ► The Packers have posted at least three INTs for TDs in each of the last four seasons. That is the first time in franchise history that Green Bay has accomplished that feat. The Packers have posted at least three INTs for TDs in five of six seasons under McCarthy.
- ▶ During McCarthy's tenure, the Packers have a 48-6 (.889) regularseason record when they come out ahead in the game in turnover ratio, and a 6-20 (.231) record when they lose the takeaway battle. Under McCarthy, Green Bay is 27-3 (.900) when its turnover margin is plus-2 or better.

Turnover Margin	GB Record Since 2006
minus-3 or worse	0-2 (.000)
minus-2	1-7 (.125)
minus-1	5-11 (.313)
even	9-7 (.563)
plus-1	21-3 (.875)
plus-2	12-1 (.923)
plus-3 or more	15-2 (.882)

► Green Bay was tied for No. 1 in the league this season in total takeaways:

<u>Team</u>	Total Takeaways
1t. Green Bay	38
1t. San Francisco	38
3t. Detroit, New England	34

<u>Team</u>	Total Takeaways Since 2008
1. Green Bay	138
2. Chicago	126
3. Philadelphia	125

#### FEW FLAGS ON THE FIELD

One area of emphasis for the Packers last season was reducing penalties, and that focus continued to pay dividends in 2011.

► The Packers tied for the league lead for fewest penalties and ranked No. 2 in the NFL in fewest penalty yards:

<b>Penalties</b>
76
76
77

<u>Team</u>	Penalty Yards
1. Indianapolis	549
2. Green Bay	591
3. Jacksonville	680

▶Both totals set 16-game franchise records:

<u>Season</u>	<u>Penalties</u>
1. 2011	76
2. 2010	78
3t. 1983, 2001	80

<u>Season</u>	Penalty Yards
1. 2011	591
2. 1995	604
3. 2001	633

- ► Green Bay's defense ranked No. 1 in the league in fewest penalty yards (185) and the offense ranked No. 4 in the NFL in fewest penalty yards (308) this season, according to STATS LLC.
- ► The Packers were not whistled for a penalty vs. Chicago in Week 16, the first time since Nov. 25, 1990, vs. Tampa Bay in Milwaukee.





#### **NOT IN A GIVING MOOD**

The Packers have always prided themselves on their ability to take care of the football, an emphasis that has helped place them among the league leaders once again this season.

▶In 2011, the Packers ranked No. 2 in the league in the category:

<u>Team</u>	Total Giveaways (2011)
1. San Francisco	10
2. Green Bay	14
3. New England	17

▶The 14 giveaways marked a single-season franchise record:

<u>Season</u> 1. 2011	<u>Total Giveaways</u> 14
2. 2009	16
3. 1972	19

► Since '09, Green Bay has turned the ball over just 52 times, which ranks No. 2 in the NFL over that span:

<u>Team</u>	Total Giveaways Since 2009
1. New England	49
2. Green Bay	52
3. San Francisco	57

- ► The Packers' 52 giveaways since 2009 are the fewest over a three-year span by the Packers since the NFL went to a 16-game schedule in 1978, besting the previous mark of 59 from 2008-10.
- ► When the Packers have turned the ball over the past two seasons, the defense has helped limit opponent scoring following those giveaways.
- ►This season, Green Bay ranked No. 4 in the NFL in giveaway points allowed:

<u>Team</u>	Giveaway Points (2011)
1. San Francisco	26
3. New England	47
3. Seattle	51
4. Green Bay	55
5t. New Orleans, Tennesse	ee 63

- ▶In 2010, the Packers gave up just 39 points following their 22 turnovers on the season, an average of 1.77 points per giveaway that ranked No. 4 in the league. Green Bay's three TDs off of giveaways were tied for No. 2 in the NFL last season.
- ► The Packers' average of 1.77 points off of giveaways last season was the best mark posted by Green Bay since 1.70 in 2000.
- ► Since 2010, Green Bay ranks No. 3 in the league in fewest points allowed off of giveaways:

<u>Team</u>	Giveaway Points (Since 2010)
1. New England	71
2. San Francisco	85
3. Green Bay	94

- ► Since taking over as the starting quarterback in 2008, **Aaron Rodgers** hasn't thrown an interception in 35 regular-season games. In those contests, the Packers have a 28-7 (.800) record.
- ▶If the Packers don't commit a turnover, they're almost guaranteed to win. They are 48-5 (.906) regular-season games playing turnover-free football since a loss at Dallas, Nov. 18, 1996. Green Bay's only losses in such games during that stretch came three times against Minnesota, twice in Minneapolis (2005, '08) and once at home (2009), in Week 15 in 2009 at Pittsburgh, and in Week 15 this season at Kansas City.

Giveaways in game	GB Record Since 2006
None	23-4 (.852)
One	20-8 (.714)
Two	14-11 (.560)
Three-plus	5-10 (.333)

#### **BREAKING DOWN THE 53**

It's a balanced roster for the Packers, which holds 25 offensive players, 25 defensive players and three specialists.

- ► Of the 53 players on Green Bay's roster, 30 of them (56.6 percent) were drafted by the Packers.
- ► With nine non-drafted free agents on the roster having started their NFL career with Green Bay, 39 of the 53 players (73.6 percent) began their pro career with the Packers. For 46 of the 53 (86.8 percent) players, the only team they have played for in the regular season is Green Bay.
- ➤ Seven of the team's draft picks from 2011 made the opening-day roster, and for the second straight season, so did three non-drafted free agents (S M.D. Jennings, LB Jamari Lattimore and LB Vic So'oto). A pair of non-drafted rookies, G/T Ray Dominguez and RB Brandon Saine, have been elevated to the practice squad during the season.
- ► Nearly 60 percent of the players (31) on Green Bay's roster entered the league as a sixth-round or seventh-round pick or as an undrafted player.
- ► Of the 53 players on the roster, 45 of them (84.9 percent) are 28 years old or younger.
- ► For the sixth straight season, the Packers' roster was one of the five youngest teams in the league (based on Kickoff Weekend rosters). This season, Green Bay checked in tied for No. 3 with an average age of 25.74, trailing only Tampa Bay (25.17) and Seattle (25.72).
- ► The Packers were the youngest team in the league for four straight seasons (2006-09) before checking in at No. 5 in 2010 (25.92).

easons (2006-09) before checking in at No. 5 in 2010 (25.92).		
GREEN BAY'S ROSTER		
BY AGE		
21-24	21 players	
25-28	24 players	
29-32	4 players	
33-plus	4 players	
BY EXPERIENCE		
R/1	11 players	
2-3	18 players	
4-5	13 players	
6-9	7 players	
10-plus	4 players	
BY DRAFT ROUND		
1st	7 players	
2nd/3rd	9 players	
4th/5th	6 players	
6th/7th	14 players	
Undrafted	17 players	

#### MATTHEWS MAKES HIS WAY TO THE QUARTERBACK

LB **Clay Matthews** has been one of the most productive players in the NFL since he entered the league in 2009 when it comes to getting after the quarterback.

- ► Matthews has registered 29.5 sacks since 2009, which is tied for No. 9 in the league over that span.
- ► Matthews' six sacks this season led the team. He has now paced the defense in sacks each of his first three seasons (2009-11) in Green Bay.
- ►While Matthews doesn't rank among the league leaders in sacks this season, he has continued to provide consistent pressure on opposing signal-callers.
- ► According to STATS LLC, Matthews ranked No. 4 in the league in combined guarterback knockdowns and hurries this season:

<u>Player</u>	QB Knockdowns/Hurries
1. Cameron Wake, MIA	43.5 (26.5/17.0)
2. DeMarcus Ware, DAL	40.5 (29.5/11.0)
3. Tamba Hali, KC	39.5 (24.5/15.0)
4. Clay Matthews, GB	38.5 (24.0/14.5)
5t. Jared Allen, MIN	37.5 (34.5/3.0)
5t. Jason Babin, PHI	37.5 (29.0/8.5)
5t. Jason Pierre-Paul, NYG	37.5 (30.5/7.0)

- ► When Matthews intercepted Giants QB Eli Manning at New York in Week 13 and returned the pick 38 yards for a score, it marked the third straight season that Matthews had scored a defensive TD.
- ▶ By doing so, Matthews became the first player in franchise history to score a defensive TD (interception or fumble return) in each of his first three seasons in the league.
- ► Matthews is one of only two NFL linebackers (Miami LB Kevin Burnett) to record an interception for a score each of the past two seasons.
- ► Matthews has posted a career-high three interceptions this season. It is tied for the most in a season by a Green Bay linebacker since 1984.
- ► Matthews was named to his third straight Pro Bowl this season, becoming the first Packer since RB John Brockington (1971-73) to earn Pro Bowl recognition in each of his first three seasons in the league.
- ► He received first-team All-Pro honors from *The Associated Press* in 2010, the first Packer LB to earn that recognition since Tim Harris in 1989. Matthews finished second to only Pittsburgh S Troy Polamalu in the *AP* Defensive Player of the Year voting.
- ► With a sack of QB Jon Kitna in the second quarter in Week 9 last season against Dallas, Matthews became the first Packer since the stat became official in 1982 to register a double-digit sack total in each of his first two seasons in the NFL.
- ► According to the Elias Sports Bureau, Matthews became the **first NFL**player since sacks became an official statistic in 1982 to register

  double-digit sacks and a defensive TD in each of his first two seasons
  in the NFI
- ▶ With two sacks of Falcons QB Matt Ryan in the Divisional contest last season, Matthews became the **first player in team history** (since 1982) to post at least one sack in each of his first three career postseason games. With 4.5 career sacks in the postseason, Matthews already ranks No. 2 in team playoff annals behind only DE Reggie White (eight).
- ► Matthews' 3.5 sacks last postseason were the most in franchise history (since 1982) in a single postseason.

- ► Matthews has posted two or more sacks in a game six times in his career. Five of those two-sack games came in Matthews' first 18 games in a Packers uniform, breaking White's franchise mark of four in his first 18 games with Green Bay (1993-94).
- ▶ In 2009, Matthews set a Packers rookie record with 10 sacks on his way to earning Pro Bowl honors, the first Green Bay rookie to be named to the all-star game since Hall of Fame WR James Lofton in 1978.
- ► Matthews tied the top mark in team history (since 1982) for the most sacks by a Packer in his first three seasons in the NFL:

Player 1t. Clay Matthews, 2009-11	<u>Sacks</u> 29.5	
1t. Tony Bennett, 1990-92	29.5	
3. Tim Harris, 1986-88	28.5	
4. Kabeer Gbaja-Biamila, 2000-02	27.0	

► A look at where Matthews' sack total in his first 20 games ranked in NFL history (since 1982):

<u>Player</u>	<u>Sacks</u>	
1. Clay Matthews, GB	17.0	
2t. Leslie O'Neal, SD	16.5	
2t. John Abraham, NYJ	16.5	

#### **SHARING THE SCORING**

When three different Packers scored their first touchdowns of the 2011 season in Week 14 vs. Oakland, it brought Green Bay's total number of players with a TD this season to 19.

►With 19 players scoring TDs this season, the Packers set a singleseason franchise record:

<u>Season</u>	Play	ers Scoring TD
1. 2011		19
2. 2008		18
3t. 1931, 1	1990, 1996, 1998. 2002	15

- ► Green Bay's total was two shy of the single-season NFL record of 21, a number posted by several teams, most recently by New England in 2007.
- ► Six Green Bay players scored at least six TDs this season, as the Packers were one of only two teams (New Orleans) in the league to accomplish that feat in 2011.
- ►It marked the first time in franchise history that the Packers have accomplished that feat.
- ► The Packers checked in at **No. 1 in the league this season** with the 19 different players having scored TDs:

<u>Team</u>	Players Scoring TD
1. Green Bay	19
2. Chicago	17
3t. Buffalo, Tennessee	16

#### **OUT OF THE BREAK**

For the second straight season, the Packers were one of the most productive teams in the league in the third guarter of games.

►The Packers have outscored their opponents 150-66 in the third quarter this season, an 84-point differential that ranked No. 2 in the league:

<u>Team</u>	Third-Quarter Scoring Differential
1. New England	+91 (141-50)
2. Green Bay	+84 (150-66)
3. San Francisco	+61 (101-40)
4. New Orleans	+59 (126-67)
5. Detroit	+51 (125-74)

- ►In 2010, Green Bay also finished No. 2 in the NFL in third-quarter scoring differential at plus-74, outscoring its opponents 110-36. That trailed only San Diego, who posted a 76-point margin (107-31) in the third quarter.
- ► The Packers were efficient on their opening drives in the second half, scoring seven touchdowns and two field goals this season:

<u>Team</u>	Points On First Poss. of 2nd Half
1. San Diego	62
2. Green Bay	55
3. Houston	50

- ►The Packers won the coin toss and deferred seven times this season. In those seven games, Green Bay has scored a TD on the opening possession of the second half four times (at Carolina, at Minnesota, vs. Minnesota, at Detroit) and scored once on a field goal (at San Diego).
- ► Green Bay tied for No. 7 in the NFL in 2010 with 37 points on the opening possession of the second half, which topped the Packers' mark of 20 points in 2009 (No. 20 in the NFL).
- ► The high mark by the Packers since 1995 (according to STATS LLC) prior to this season came in 2004, when they led the NFL with 55 points.

#### STARTING AND CLOSING

Green Bay was efficient starting games this season as well, scoring 59 points on game-opening drives. That total ranked **No. 1 in the NFL** and more than doubled the Packers' 23-point output in 2010:

<u>Team</u>	Points On First Possession
1. Green Bay	59
2. Houston	58
3. Atlanta	51

- ► Green Bay's 59-point total was the **best posted by the Packers** since STATS LLC began recording the statistic in 1995. It is the best mark in the league since New England registered 71 points on game-opening drives in 2007.
- ► The Packers posted 58 points in the final two minutes of the first half this season. That easily topped Green Bay's season total of 31 points in 2010 and was the best by the team since 64 points in 2002:

<u>Team</u>	Points In Final Two Min./1st Half
<ol> <li>Philadelphia</li> </ol>	61
2. Green Bay	58
2. Oakland	56

#### TRAMON TAKES IT AWAY

After getting off to a slow start when it came to interceptions early this season, CB **Tramon Williams** made his presence felt in the second half.

- ► Williams posted an INT in three straight games (Weeks 9-11), only the second time in his career that he had accomplished that feat. That included a regular-season career-high two INTs vs. Tampa Bay in Week 11.
- ► His four INTs over that span were a career-high for a three-game stretch.
- ► Williams is the only undrafted player in the league to record at least four INTs in each of the past four seasons (2008-11).
- ►In Green Bay's Week 9 win at San Diego, Williams posted the first TD of his career in the regular season on a 43-yard INT return for a score.
- ► Williams led the team in INTs last season with a career-high six picks, and added three more during the 2010 postseason.
- ►Including playoffs, Williams ranks No. 1 in the NFL in both interceptions and interception return yards since 2010:

<u>Player</u> 1. Tramon Williams, GB	Interceptions 13
2. Ed Reed, BAL	11
3t. Three players	10

<u>Player</u>	INT Return Yards
1. Tramon Williams, GB	258
2. Chris Houston, DET	225
3. Brandon Browner, SEA	220

#### **PACKERS IN WEEKLY 2011 TEAM RANKINGS NFL Offense NFL Defense** After <u>Week</u> Opp. **Total** Rush **Pass Total** Rush **Pass** NŌ 29T at Car at Chi DEN 15T at Atl STL at Min (bye) at SD MIN TB at Det at NYG OAK at KC CHI DFT Packers in 2010 Packers in 2009 Packers in 2008 Packers in 2007 Packers in 2006 Packers in 2005 Packers in 2004 Packers in 2003 Packers in 2002 Packers in 2001 Packers in 2000 Packers in 1999 Packers in 1998 Packers in 1997 Packers in 1996 Packers in 1995

#### ON THE ROAD AGAIN

Green Bay went 7-1 on the road this season, with the seven road wins setting a single-season franchise record.

- ► The Packers have been able to stay above the .500 mark on the road during McCarthy's tenure, a notable achievement in the National Football League.
- ► Since 2006, McCarthy's first season as the head coach in Green Bay, only 10 of 32 NFL teams have regular-season road records above .500.

<u>Team</u> 1. New England	<u>W-L record</u> 35-13-0	<u>Pct.</u> .729
2. N.Y. Giants	31-17-0	.646
3. New Orleans	30-18-0	.625
4. Philadelphia	29-18-1	.615
5t. Green Bay	28-20-0	.583
5t. Indianapolis	28-20-0	.583
7t. Dallas	27-21-0	.563
7t. Pittsburgh	27-21-0	.563
9. San Diego	26-22-0	.542
10. Tennessee	25-23-0	.521

#### **301 AND COUNTING**

Another packed house at Lambeau Field against the Lions on Sunday brought the stadium's consecutive sellouts streak to 301 games (285 regular season, 16 playoffs).

- ►The Week 7 crowd in 2010 of 71,107 vs. Minnesota was the third-largest regular-season crowd in Lambeau Field history.
- ▶The league's longest-tenured stadium, Lambeau Field is hosting its 55th season of football this year. A total of 566,362 fans made their way through the turnstiles in the eight home contests in 2010.
- ► Across American professional sports, only Boston's Fenway Park (1912) and Chicago's Wrigley Field (1914) have longer tenures.

#### THE LAMBEAU ADVANTAGE

The crown jewel of the National Football League, Lambeau Field has long been known as one of the tougher venues to play in, particularly during the harsh Wisconsin winter.

- ▶ Re-establishing home-field advantage after a 4-4 mark in 2008 was one of the goals of 2009, and with the Packers finishing 6-2 at home, they accomplished that goal. Green Bay followed that up with a 7-1 mark at Lambeau Field in 2010 and a perfect 8-0 record this season, the first undefeated home mark since 2002.
- ► Head Coach **Mike McCarthy** stated consistently upon his arrival in Green Bay that one of the team's goals would be to reclaim the mystique of playing at Lambeau Field. Mission accomplished. The team is 34-8 (.810) at home over the past 42 regular-season games, good for No. 2 in the NFL over that span behind only New England (38-4, .905).
- ► Since Ron Wolf and Mike Holmgren began the revitalization of the franchise in 1992, Green Bay owns the best home record in the NFL. A look at the top regular-season home W-L records since the '92 season:

Team 1. Green Bay 2. Pittsburgh 3. New England 4. Baltimore (since '96)	W-L record 122-38-0 116-43-1 111-49-0 88-39-1	Pct. .763 .728 .694 .691
5. Denver	109-51-0	.681

#### **HOME COOKING**

The Packers' win over Dallas at Lambeau in November 2009 was the first step to a 7-1 finish and a playoff berth for Green Bay.

► Since that Week 10 victory over the Cowboys in '09, the Packers have been the best team in the league at home. Green Bay's lone defeat since then came to Miami last season in Week 6 when the Packers fell to the Dolphins in overtime.

<u>Team</u>	W-L record	<u>Pct.</u>
1. Green Bay	19-1-0	.950
<ol> <li>New England</li> <li>Baltimore</li> </ol>	18-1-0 18-2-0	.947 .900

#### IN THE FREE-AGENCY ERA

Talk of unrestricted free agency in the early '90s led many to forecast tough times for the small-town Green Bay Packers.

- ► However, Green Bay has remained among the most successful teams since the advent of free agency in 1993. The Packers have won 10 or more games 10 times since '93 and captured seven division crowns.
- ► A look at the most successful teams in the free-agency era:

<u>Team</u>	W-L since '93	<u>Pct.</u>	Playoff berths
1. New England	198-106-0	.651	
2. Green Bay	194-110-0	.638	14
3. Pittsburgh	193-110-1	.637	13
4. Indianapolis	176-128-0	.579	13
5. Denver	174-130-0	.572	9

#### IN THE LEAGUE RANKINGS, 2011







N.Y. GIANTS (Team)		GREEN BAY (Team)	
Category NFC	<u>NFL</u>	<u>Category</u> <u>NFC</u>	NFL
Turnover Margin (+7) 6	7T	Turnover Margin (+24) 2	2
Points Scored (24.6)7	9	Points Scored (35.0) 1	1
Points Allowed (25.0) 12	25	Points Allowed (22.4) 9	19
Total Offense (385.1) 6	8	Total Offense (405.1) 2	3
Rushing (89.2) 16	32	Rushing (97.4) 13	27
Passing (295.9) 4	5	Passing (307.8) 2	3
Total Defense (376.4) 13	27	Total Defense (411.6) 16	32
vs. Rush (121.3)11	19	vs. Rush (111.8)	14
vs. Pass (255.1)14	29	vs. Pass (299.8)16	32
Third-Down Offense (37.4%) 8	14	Third-Down Offense (48.1%) 2	3
Third-Down Defense (38.2%)9	17	Third-Down Defense (42.6%)13	26
Red-Zone Offense (57.1%)5	8	Red-Zone Offense (66.2%)1	3
Red-Zone Defense (55.7%)12	21T	Red-Zone Defense (55.4%)11	20
N.Y. GIANTS (Individual)		GREEN BAY (Individual)	
Category NFC	<u>NFL</u>	<u>Category</u> <u>NFC</u>	<u>NFL</u>
Rushing: Bradshaw (659)14	29	Rushing: Starks (565) 18	38
Passing: Manning (92.9)5	7	Passing: Rodgers (122.5)1	1
Receptions: Cruz (82)7	9	Receptions: Nelson (68)18T	30T
Rec. Yds.: Cruz (1,536) 2	3	Rec. Yds.: Nelson (1,263)7	9
Sacks: Pierre-Paul (16.5) 4	4	Sacks: Matthews (6.0) 26T	48T
Interceptions: Webster (6) 2T	4T	Interceptions: Woodson (7) 1	1T



#### **2012 OPPONENTS SET**

The Packers' 2012 schedule includes six games against 2011 playoff teams. Three of those games (Detroit, New Orleans, San Francisco) will be at Lambeau Field, while three (Detroit, Houston, N.Y. Giants) will come on the road.

- ► Including its six games against division opponents, Green Bay also will play two opponents, New Orleans and the N.Y. Giants, that it faced in 2011.
- ▶The Packers will play the four teams from the AFC South for the first time since 2008 while also playing the teams from the NFC West for the second time in the past four seasons (2009).
- ► A closer look at Green Bay's 2012 opponents:

		Last Overall	Last Lambeau Field
<b>Home Games</b>	'11 Record	Meeting/Result	Meeting/Result
Arizona	8-8	1/3/10, W, 33-7	10/29/06, W, 31-14
Chicago	8-8	12/25/11, W, 35-21	12/25/11, W, 35-21
Detroit	10-6	1/1/12, W, 45-41	1/1/12, W, 45-41
Jacksonville	5-11	12/14/08, L, 20-16	12/19/04, W, 28-25
Minnesota	3-13	11/14/11, W, 45-7	11/14/11, W, 45-7
New Orleans	13-3	9/8/11, W, 42-34	9/8/11, W, 42-34
San Francisco	13-3	12/5/10, W, 34-16	12/5/10, W, 34-16
Tennessee	9-7	11/2/08, L, 19-16*	11/11/04, L, 48-27
Totals	69-59	(.539)	

<sup>\* -</sup> overtime

	Last Overall	Last Meeting
Road Games '11 Record	Meeting/Result	at Site/Result
Chicago8-8	12/25/11, W, 35-21	9/25/11, W, 27-17
Detroit10-6	1/1/12, W, 45-41	11/24/11, W, 27-15
Houston	12/7/08, L, 24-21	11/21/04, W, 16-13
Indianapolis2-14	10/19/08, W, 34-14	9/26/04, L, 45-31
Minnesota3-13	11/14/11, W, 45-7	10/23/11, W, 33-27
N.Y. Giants 9-7	12/4/11, W, 38-35	12/4/11, W, 38-35
St. Louis	10/16/11, W, 24-3	9/27/09, W, 36-17
Seattle	12/27/09, W, 48-10	10/12/08, W, 27-17
Totals 51-77	(.398)	
Overall 120-136	(.469)	

#### **POPULAR PACKERS**

In a recent poll conducted by Public Policy Polling, 22 percent of those surveyed said the Green Bay Packers were their favorite team in the NFL, double the percentage of the next-closest team:

Team 1. Green Bay Packers 2. Dallas Cowboys 3t. Chicago Bears 3t. N.Y. Giants	Pct. 22.0 11.0 8.0 8.0
3t. Pittsburgh Steelers	8.0

► Public Policy Polling surveyed 700 American voters from Dec. 16-18. The margin of error for the survey is +/-3.7 percent.

#### 2011 HONOR ROLL

#### WR Randall Cobb

Pepsi NFL Rookie of the Week - Week 1 (vs. New Orleans)

#### K Mason Crosby

NFC Special Teams Player of the Week - Week 5 (at Atlanta)
NFC Special Teams Player of the Week - Week 7 (at Minnesota)
Midseason All-Pro Team - *Pro Football Weekly* 

#### QB Matt Flynn

NFC Offensive Player of the Week - Week 17 (vs. Detroit) FedEx Air NFL Player of the Week - Week 17 (vs. Detroit)

#### WR Greg Jennings

2012 Pro Bowl selection (second career)

#### FB John Kuhn

2012 Pro Bowl selection (first career) Second-Team All-Pro - *The Associated Press* 

#### P Tim Masthay

NFC Special Teams Player of the Week - Week 13 (at N.Y. Giants)

#### **LB Clay Matthews**

Midseason All-Pro Team - *Sports Illustrated* 2012 Pro Bowl selection (third career)

#### NT B.J. Raji

2012 Pro Bowl selection (first career)

#### QB Aaron Rodgers

NFC Offensive Player of the Week - Week 1 (vs. New Orleans)

NFC Offensive Player of the Month - September

NFC Offensive Player of the Week - Week 4 (vs. Denver)

FedEx Air NFL Player of the Week - Week 4 (vs. Denver)

FedEx Air NFL Player of the Week - Week 5 (at Atlanta)

FedEx Air NFL Player of the Week - Week 6 (vs. St. Louis)

FedEx Air NFL Player of the Week - Week 7 (at Minnesota)

NFC Offensive Player of the Month - October

Midseason All-Pro Team - *Pro Football Weekly* 

Midseason All-Pro Team - Sports Illustrated

NFC Offensive Player of the Week - Week 9 (at San Diego)

FedEx Air NFL Player of the Week - Week 9 (at San Diego)

NFC Offensive Player of the Month - November

Professional Athlete of the Year - Sporting News

Male Athlete of the Year - The Associated Press

2012 Pro Bowl selection (second career)

First-Team All-Pro - The Associated Press

#### **C Scott Wells**

Midseason All-Pro Team - *Sports Illustrated* 2012 Pro Bowl selection (first career)

#### CB Charles Woodson

2012 Pro Bowl selection (eighth career)
First-Team All-Pro - The Associated Press

#### **PLAYOFFS PARTICIPATION**

	Career	Green Bay
<u>Player</u>	<u>GP GS</u>	GP GS
Desmond Bishop	6 4	6 4
Bryan Bulaga	4 4	4 4
Jarrett Bush		7 1
Chad Clifton		12 12
Tom Crabtree	4 0	4 0
Mason Crosby	7 0	7 0
Evan Dietrich-Smith	1 0	1 0
Donald Driver	. 13 9	1 0 13 9 1 1
Jermichael Finley	1 1	
Matt Flynn	1 0	1 0
Robert Francois	4 0	4 0
Brett Goode	5 0	5 0
Ryan Grant	3 3	3 3
Howard Green	7 3	3 3
A.J. Hawk	7 6	4 0 5 0 3 3 7 6 7 5
Greg Jennings	5 0 7 3 7 6 7 5	
Brad Jones	1 1	1 1 7 1
James Jones		7 1
John Kuhn	7 2	7 2
T.J. Lang	5 0	5 0 3 0
Pat Lee	3 0	3 0
Tim Masthay	4 0	4 0
Clay Matthews	5 5	4 0 5 5 6 2 7 6
Jordy Nelson	5 3	5 3
Charlie Peprah	6 2	6 2
Ryan Pickett	. 13 9	7 6
B.J. Raji	5 4	5 4
Aaron Rodgers	6 5	6 5
Sam Shields	4 2	5 4 6 5 4 2 5 5
Josh Sitton		4 5 5 6 7 5 6 4 5 4 5 4 5 4
James Starks	4 4	4 4

	Ca	reer	Gree	n Bay
<u>Player</u>	GP	GS	GP	GS
Erik Walden		3	3	3
Scott Wells		7	8	7
Tramon Williams		5	7	5
C.J. Wilson		1	4	1
Charles Woodson		13	7	6
Jarius Wynn	4	0	4	0
Frank Zombo	1	1	1	1
Totals	211	121	193	110

	Ga	ames
Coach	Career	Green Bay
Mike McCarthy	15	7
Winston Mosš	9	7
Dom Capers		5
Mark Lovat	13	13
Joe Philbin		10
Shawn Slocum		7
Edgar Bennett		7
James Campen	8	Ŕ
Tom Clements	ğ	8 7 7
Jerry Fontenot	7	7
Kevin Greene	5	
Ben McAdoo		5 7
Scott McCurley		, 7
Chad Morton	,	5
Darren Perry		5 5 5 5
John Rushing		5
Mike Trgovac	16	5
Joe Whitt Jr.	10	5
Totals		122
Totals	102	122

#### PACKERS THE BEST IN THE POSTSEASON

In the midst of their 14th playoff appearance in the last 19 years, including three trips to the Super Bowl and two world titles, the Packers own the best postseason winning percentage (min. three games) in National Football League history. They have won 28 of 44 playoff games since their first-ever postseason contest — the 1936 NFL championship, a 21-6 victory over the Boston Redskins. The standings:

Franchise Houston Texans Green Bay Packers	<u>W</u> 1 29	<u>L</u> 0 16	Pct 1.000 . <b>644</b>	<u>Pts</u> 31 <b>1,116</b>	<u>Opp</u> 10 <b>893</b>
Pittsburgh Steelers	33	21	.611	1,283	1,123
Baltimore Ravens	9 6	6 4	.600	292	202
Carolina Panthers San Francisco 49ers	25	17	.600 .595	219 1,044	203 853
*New England Patriots	21	15	.583	765	727
*Oakland Raiders	25	18	.581	1,028	797
*Washington Redskins	23	17	.575	819	707
Dallas Cowboys	33	25	.569	1,355	1,098
Denver Broncos	18	15	.545	723	817
Miami Dolphins	20	20	.500	789	875
*Indianapolis Colts	19	20	.487	785	796
Philadelphia Eagles	19	20	.487	<u>757</u>	720
Chicago Bears	17	18	.486	751	726
Buffalo Bills	14	15	.483	681	658
New York Jets New York Giants	12 21	13 24	.480 .467	510 787	508 835
*Arizona Cardinals			.462	305	361
New Orleans Saints	6	7 7	.462	332	376
Jacksonville Jaguars	6 6 5	6	.455	262	288
*St. Louis Rams	19	24	.442	770	944
*Tennessee Titans	14	19	.424	579	762
Minnesota Vikings	19	26	.422	900	1,017
Seattle Seahawks	8	11	.421	421	438
Tampa Bay Buccaneers	8 6 7	.9	.400	230	279
Detroit Lions		11	.389	393	449
*San Diego Chargers	10	16	.385	488	592
*Kansas City Chiefs	8 11	13 20	.381 .355	340	445 728
Cleveland Browns Atlanta Falcons		11	.353	629 345	432
Cincinnati Bengals	6 5	10	.333	287	343
Omominati Dongais		10	.000	201	070

<sup>\*—</sup> **Arizona** totals include two games when franchise was in Chicago (won 28-21, lost 7-0) and three games when franchise was in St. Louis (lost 30-14, lost 35-23, lost 41-16); **Indianapolis** totals include 15 games when franchise was in Baltimore (won 8, lost 7, 264 points scored, 262 points allowed); **Kansas City** totals include one game while franchise was Dallas Texans (won 20-17); **New England** totals include two games when franchise was in Boston (won 26-8, lost 51-10); **Oakland** totals include 12 games when franchise was in Los Angeles (won 6, 268 points scored, 224 points allowed); **St. Louis Rams** totals include one game when franchise was in Cleveland (won 15-14) and 32 games played when franchise was in Los Angeles (won 12, lost 20, 486 points scored, 683 points allowed); **San Diego** totals include one game when franchise was in Los Angeles (lost 24-16); **Tennessee** totals include 22 games when franchise was in Houston and known as the Oilers (won 9, lost 13, 371 points scored, 533 points allowed); **Washington** totals include one game when franchise was in Boston (lost 21-6).

#### STREAKS & MILESTONES

#### **76 CHAD CLIFTON**

- ► Has played in 164 career games, including 159 starts. Is one of only 15 players and four offensive linemen in team history to play 160 career games in a Green Bay uniform. Now trails only Forrest Gregg (187) for most games played by an offensive lineman in franchise history.
- ► Has started 128 of the last 144 games since returning from a serious pelvic injury that ended his 2002 season.

#### **2 MASON CROSBY**

- ► His 649 points from 2006-11 rank No. 1 in NFL history for the most points scored by a player in his first five seasons, topping the mark of Washington K Chip Lohmiller (625, 1988-92).
- ► Holds the NFL record for most points scored by a player in his first three seasons (397), breaking the mark held by New England K Stephen Gostkowski (388, 2006-08).
- ► Set a franchise record with a 58-yard field goal in Week 7 at Minnesota, eclipsing the mark of 56 yards he held (Week 1 at Philadelphia, 2010; Week 5 at Atlanta, 2011).
- ► For his career, has hit 90-of-99 field goals (90.9 percent) from 39 yards and closer.
- ► Has hit 29-of-42 field goals (69.0 percent) from 40-49 yards.
- ► Has hit 12-of-24 field goals (50.0 percent) from 50-plus yards.
- ► Ranks No. 5 in team annals with 649 career points, having surpassed Jim Taylor (546) at Atlanta in Week 5.
- ► Made 23 straight field goals from Week 13 last season through Week 10 this season, the longest regular-season streak in franchise history as he eclipsed Chris Jacke's mark of 17 (1993).

#### **80 DONALD DRIVER**

- ► Has 10,060 career receiving yards, which ranks No. 1 on the franchise's all-time list. Surpassed James Lofton (9,656) at Carolina in Week 2.
- ► Surpassed Sterling Sharpe (595) in 2009 to become the franchise's all-time leader in receptions. Driver now has 735 career catches.
- ► Had a reception in 133 consecutive games, besting the franchise's previous long streak of Sharpe's 103 (1988-94), before not catching a pass in Week 7 last season against Minnesota.
- ▶ In 2010, had 50-plus receptions for the ninth time, extending his franchise record. Lofton and Sharpe each had seven seasons with 50-plus catches.
- ►Is the all-time leading receiver at Lambeau Field, with 4,951 career receiving yards at the stadium.
- ► Also is Lambeau Field's all-time leader in receptions with 358.
- ► Topped the 1,000-yard receiving mark for a seventh overall season and sixth consecutive in 2009, extending his own team record in each category.
- ► Ranks No. 2 in team annals with 25 TD catches at Lambeau Field, trailing only WR Antonio Freeman (36) in the stadium's history.
- ► Has 22 career 100-yard receiving games, which is tied for No. 4 in team history. Needs two more games to equal No. 3 Don Hutson (24) on the all-time list.
- ► With 59 career TD receptions, joins Hutson (99), Sharpe (65), Freeman (57) and Max McGee (50) as the only Packers with 50 career TD catches.
- ► Ranks No. 2 all-time in yards from scrimmage with 10,277, trailing only RB Ahman Green (11,048).
- ▶ Ranks No. 3 in team history for the most games played with 192.

#### **50 A.J. HAWK**

- ► Has played in 94 of a possible 96 games in his career, including 90 starts, and has posted 27 double-digit tackle games.
- ▶ Posted a career-high three interceptions in 2010, a total that also was tied for No. 1 among NFL LBs.
- ► In 2009, was one of only 10 NFL linebackers to record at least 85 tackles, two interceptions and a sack.
- ► Has led the team in tackles three times during his career (2006, 2008, 2010).

#### **85 GREG JENNINGS**

- ► With 12 TD receptions in 2010, joined Sterling Sharpe, Antonio Freeman and Billy Howton as the only Packers to post 12-plus TD catches in two seasons.
- ▶ By eclipsing the 1,000-yard receiving mark last season, became the fifth player in team history to post three straight 1,000-yard receiving seasons, joining Lofton, Sharpe, Freeman and Driver.
- ► His four career catches of 80-plus yards are a franchise record.
- ► His 30 catches of 40-plus yards since 2007 lead all NFL players.
- ► Had 147 receiving yards in Week 7 at Minnesota for his 22nd career 100yard game, which moved him into a tie for the No. 4 spot in franchise history with Donald Driver.
- ►In Week 12 vs. Detroit, surpassed 6,000 career receiving yards in his 86th career game, which tied him for the second fastest to 6,000 yards receiving in team annals behind only WR Sterling Sharpe (84 games).
- ▶ Ranks No. 8 in team history with 6.171 career receiving yards.
- ► Ranks No. 7 in franchise annals with 389 career catches. Surpassed Ahman Green (350) at Atlanta in Week 5.
- ► Is tied for No. 6 in team history with 49 TD catches. Surpassed Billy Howton (43) at Atlanta in Week 5. Needs one more TD to surpass fellow No. 6 James Lofton (49).

#### **52 CLAY MATTHEWS**

- ► His 17 sacks in his first 20 games were the most by an NFL player to start his career, eclipsing the mark of 16.5 set by Leslie O'Neal (1986, 1988) and John Abraham (2000-01).
- ▶ Is the first NFL player since sacks became an official stat in 1982 to post a double-digit sack total and a defensive TD in each of his first two seasons in the league.
- ► First player in franchise annals to post 10-plus sacks in each of his first two years in the NFL.
- Only player in team history to score a defensive TD in each of his first three seasons in the league.
- ► Ranks No. 9 in team history with 29.5 career sacks. Needs three sacks to surpass No. 8 Vonnie Holliday (32.0).
- ► Is tied for No. 1 in team history with Tony Bennett for the most sacks by a Packer in his first three seasons in the league with 29.5.

  \*\*Program and Score Card Todays Game For Program And Score Card Todays Gam
- ► Became first player in team history since sacks became an official league statistic in 1982 to post back-to-back three-sack games (Weeks 1-2, 2010).
- ►Is tied for No. 9 in the NFL with 29.5 sacks since 2009.
- ► Set franchise rookie record with 10 sacks in 2009.



Two years after he co-founded the Packers with Curly Lambeau, George Calhoun began writing a piece called The Dope Sheet, which served as the official press release and game program from 1921-24.

#### **STREAKS & MILESTONES**

#### **12 AARON RODGERS**

- ▶ Ranks No. 1 in NFL history with a 104.1 career passer rating.
- ►With a 101.2 rating last season, became the first quarterback in team history to post back-to-back 100-plus passer rating seasons. Now has done it in three straight seasons.
- ▶ Became the first player in NFL history to post 4,000 yards passing in each of his first two seasons as a starter (2008-09).
- ► Surpassed the 10,000-yard mark for his career in 2010 at Washington in Week 5, becoming just the sixth QB in franchise history to top that mark.
- ▶Threw 70 TD passes in his first 40 career starts, a franchise record.
- ► Has thrown a TD pass in 29 straight regular-season games at Lambeau Field, a team record (previous mark was 25 by Brett Favre, 1992-96).
- ► Finished the '09 season with 4,434 passing yards, No. 2 on the franchise's single-season list behind Lynn Dickey (4,458, 1983).
- ►His passer rating of 103.2 in 2009 was the second-best single-season mark in franchise history, behind Bart Starr's 105.0 in 1966 (min. 200 attempts).
- ►In 2009, became first QB in NFL history to throw 30 or more TDs, seven or fewer INTs, and rush for five TDs in the same season.
- ► Joined Steve Young (San Francisco, 1998) as the only quarterbacks in NFL history to throw for 4,000 yards and 30 TDs and rush for 300 yards and five TDs in the same season.
- ► Has 22 career 300-yard games, 24 three-TD games and 35 zero-INT games.
- ▶Is the only QB in team history with two 400-yard passing games.
- ►In 62 career starts, has posted a 100-plus passer rating 38 times. Set an NFL record for quarterbacks whose careers started since 1970 with 28 games with a 100-plus passer rating in his first 50 starts.
- ►His 155.4 passer rating at Cleveland in Week 7 in 2009 was the franchise's highest single-game total (min. 20 attempts), besting Brett Favre's 154.9 rating set in Oakland on Dec. 22, 2003.
- ► Has registered a passer rating over 110.0 in four consecutive games three times in his career (Weeks 3-7, 2009; Week 9, Weeks 11-13, 2010; Weeks 1-7, 9-12, 2011), one of only two quarterbacks in franchise history (Bart Starr, 1966) to accomplish the feat in a single season.
- ▶Is the only NFL QB since the 1970 merger to post four straight 110-plus rating games in three straight seasons. Is the only Packers QB to record more than seven straight 110-plus passer rating games in a single season.
- ► Is one of four QBs in Packers history to surpass the 4,000-yard mark in a season, joining Lynn Dickey (1). Brett Favre (5) and Don Majkowski (1).
- ► Has posted four or more rushing TDs each of the past three seasons (2008-10), becoming only the second Packers QB to accomplish that feat (Tobin Rote, 1954-56), and has eclipsed 300 rushing yards in back-to-back seasons (2009-10), the first since Rote in 1954-56.
- ► His four-TD, zero-INT game vs. the N.Y. Giants last season in Week 16 was the 10th game in which he had three-or-more touchdown passes and no interceptions. That was an NFL record for the most games of that type by a quarterback within three seasons of his first NFL start, topping

- Kurt Warner's mark of nine from 1999-2001.
- ►With 16 career rushing TDs, ranks No. 2 in team history among QBs behind only Tobin Rote (29).

#### **38 TRAMON WILLIAMS**

- ▶Led the team with a career-high 24 passes defensed this season.
- ► Including playoffs, leads the NFL with 13 interceptions since 2010.
- ▶Posted a career-high six interceptions in 2010, topping his previous career best of five in 2008.
- ► Is the only non-drafted free agent in the NFL to post four or more interceptions each of the past four seasons (2008-11).

#### 21 CHARLES WOODSON

- ► His 10 defensive touchdowns with Green Bay (nine interceptions, one fumble recovery) are a team record.
- ► With nine interception returns for scores, ranks No. 1 on Green Bay's all-time list, eclipsing the previous mark set by Herb Adderley (seven, 1961-69).
- For his career, has 11 INT-return TDs, which ranks tied for No. 2 in NFL history with Darren Sharper behind only Rod Woodson (12).
- ► Ranks No. 1 in the NFL with 25 interceptions since 2008.
- ► Ranks No. 2 in the league with 459 INT return yards since 2008, trailing only Baltimore S Ed Reed (583).
- ► His five forced fumbles in 2010 were a career high and the most by a Packer since LB/DE Keith McKenzie posted five in 1999.
- ►In 2009, established career highs in interceptions (9, tied league lead), and interception returns for TDs (3, tied league lead and team record), and matched a then career high with four forced fumbles.
- ► Has 54 career interceptions, 37 in 93 games since coming to Green Bay in 2006. Woodson had 17 interceptions in 106 games with Oakland. Ranks No. 5 in team history with the 37 interceptions.
- ▶ Became the fourth player in NFL history since sacks became an official statistic in 1982 to record at least nine interceptions and two sacks in a single season. Is the only player in NFL history to post at least seven interceptions and two sacks in back-to-back seasons.
- ►In 2009, became the first NFC player to win the conference's Defensive Player of the Month award multiple times in one season (Sept., Nov., Dec.).
- ► With nine interceptions in 2009, became only the second player in franchise history to post at least seven interceptions in three different seasons (Bobby Dillon, 1953-57).
- ►With two interceptions against Minnesota in Week 7, recorded the seventh multi-interception game of his career. Six of those games have come with Green Bay.
- ▶ Became the first NFL player since sacks became an official statistic in 1982 to record two interceptions, an interception for a touchdown, a sack and a fumble recovery in the same game when he posted all of those statistics at Detroit on Thanksgiving in 2009.
- ► Is the only defensive back in Packers history (since 1982) to register at least two sacks in four straight seasons (2008-11).

#### **PRONUNCIATION GUIDE**

# PLAYERSBryan Bulagabuh-LAH-gahRobert Francoisfran-swahBrett GoodeGEWDGraham HarrellHAIR-uhlJohn KuhnKOONTim MasthayMAS-tayRyan PickettPICK-ettB.J. RajiRAH-jeeJosh SittonSITT-enVic So'otoso-OH-toe

Tramon Williams.....truh-MAHN

#### **COACHES**

James Campen		KAMP-en
Tom Clements	KL	EMM-ints
Jerry Fontenot	F	ON-tin-oh
Ben McAdoo	MAC	CK-ah-doo
Shawn Slocum	SLC	W-kumm
Mike Trgovac	TEI	R-guh-vac

#### PACKERS STARTERS - OFFENSE

#### WR Greg Jennings, 5-11, 198, 6th Year, Western Michigan

- Finished No. 2 on the team team in receptions (67), receiving yards (949) and receiving TDs (nine) despite missing the final three games.
- ► Leads the NFL with 30 catches of 40-plus yards since 2007 and leads the league with 58 receptions of 25-plus yards over that span.
- ► One of just five receivers in team history to post three consecutive 1,000-yard seasons and one of only four to catch 12 touchdown passes in two different years.
- ► Ranks in the top 10 in franchise history in receiving yards (8th, 6,171), receptions (7th, 389) and touchdown catches (T-6th, 49).

#### LT Chad Clifton, 6-5, 320, 12th Year, Tennessee

- ► Earned Pro Bowl recognition in 2010 for the second time in his career as he was voted into the all-star game for the first time, having served as an injury replacement in 2007.
- ► Has blocked for five of the top eight single-season rushers in franchise history (Ahman Green, 2001-03; Ryan Grant; 2008-09), and has helped pave the way for a 1,000-yard rusher in eight of his 12 seasons in Green Bay.
- ► Reached the 160-game career milestone in Week 1 this season, making him only the fourth offensive lineman in franchise history to do so.
- ► Has started 128 of 144 games in the regular season at left tackle since returning to the field in '03 from the serious pelvic injury that ended his 2002 season.

#### LG T.J. Lang, 6-4, 318, Third Year, Eastern Michigan

- ▶One of only two offensive players (C Scott Wells) to start all 16 games this season (15 at LG, one at RT), a career high.
- Served as reserve at tackle and guard in his second season while also seeing limited action on defense as an emergency lineman in short-yardage situations.
- ▶ Played three different positions up front during his rookie campaign, starting games at both tackle spots and becoming the first Packers rookie to start consecutive games at left tackle since Chad Clifton in 2000.
- ▶ Began his college career as a defensive lineman, but converted to the offensive line as a sophomore and started 36 straight games (10 at RT, 26 at LT) over his final three years.

#### C Scott Wells, 6-2, 300, 8th Year, Tennessee

- ► Earned Pro Bowl recognition this season for the first time in his career, the first Green Bay center to be honored since Mike Flanagan in 2003.
- ► Has played in 112 games with 100 starts during his eight seasons in Green Bay, with 88 starts at center the past six seasons.
- ► Started all 16 contests for the third time in his career, one of only two offensive players to do so in 2011. Was the only offensive lineman to start every game at the same position.
- ▶ Part of an offense that ranked No. 9 in the league in total yards last season, the fifth straight year the offense has ranked in the top 10.

#### RG Josh Sitton, 6-3, 318, 4th Year, Central Florida

- ► Was named 2010 Offensive Lineman of the Year by the NFL Alumni Association and was selected as a Pro Bowl alternate.
- ► Was the only Packer on either side of the ball to not miss a snap from 2009-10. Has started 47 of the past 49 regular-season games, missing Weeks 13-14 this season due to a knee injury.
- ► According to STATS LLC, allowed just two sacks over the past two seasons (2010-11).
- ► Has been a part of top-10 offenses in each of his three seasons as a starter (2009-11).

#### RT Bryan Bulaga, 6-5, 314, 2nd Year, Iowa

- ► Started 12 games at RT this season, missing Weeks 4-5 and Weeks 16-17 due to knee injuries.
- ► Started the final 12 games of 2010 and the entire postseason at right tackle after taking over for veteran Mark Tauscher (shoulder), the most regular-season starts by a Packers rookie tackle since Tauscher's 14 in 2000.
- ▶ Named to the *Pro Football Weekly*/PFWA all-rookie team last season.
- ► Capped his impressive rookie season by becoming the youngest player, according to STATS LLC, to ever start in the Super Bowl (21 years, 322 days) and turned in a strong performance against Pittsburgh pass rusher LaMarr Woodley.

#### TE Jermichael Finley, 6-5, 247, 4th Year, Texas

- ► Matched his career high (2009) with 55 catches this season as he became the first TE in team history to record two 55-catch seasons.
- ► His 767 receiving yards on the season rank No. 2 in franchise annals behind only Paul Coffman's 814 yards in 1983.
- ▶ In breakout 2009 campaign, posted second-most catches in a single season by a Green Bay tight end (55) and sixth-most yards (676), despite missing three games with a knee injury.
- ► Finished '09 with Green Bay playoff-record 159 receiving yards in NFC Wild Card loss at Arizona, the second-most productive game by a tight end in NFL postseason history behind San Diego's Kellen Winslow (166 yards, Jan. 2, 1982, vs. Miami).

#### WR Donald Driver, 6-0, 194, 13th Year, Alcorn State

- ► Ranks first on the franchise's all-time list for receptions (735) and receiving yards (10,060).
- ► Has caught 50 or more passes in a season a franchise-best nine times, topping Lofton and Sterling Sharpe (seven each).
- ► Ranks No. 3 in franchise history in games played with 192, trailing only QBs Brett Favre (255) and Bart Starr (196).
- ► Extended two team records in 2009 with his seventh 1,000-yard season and sixth straight. Indianapolis' Reggie Wayne was the only other player in the league to have a 1,000-yard season each of those six years (2004-09).

#### QB Aaron Rodgers, 6-2, 225, 7th Year, California

- ► Led the NFL this season in passer rating (122.5), yards per attempt (9.25) and TD/INT ratio (7.50). Ranked No. 2 in touchdowns (45) completion percentage (68.3) and No. 4 in passing yards (309.5).
- ➤ Set the NFL single-season record with the 122.5 rating, and set league records for the most 100-plus rating games (13) and the most 110-rating games (12).
- ► Earned first-team All-Pro honors from *The Associated Press* and was selected as the starting QB for the NFC Pro Bowl squad.
- ► His career passer rating of 104.1 ranks No. 1 in NFL history (min. 1,500 attempts).
- ▶ In 62 regular-season starts, has posted 22 games with 300-plus passing yards, 35 without an interception and 38 with a 100-plus passer rating.
- ► Has posted 17,037 passing yards as a starter (since 2008). That ranks No. 1 in NFL history for the most passing yards by a QB in his first four seasons as a starter (Peyton Manning, 16,418, 1998-2001).

#### RB Ryan Grant, 6-1, 222, 5th Year, Notre Dame

- ▶ Ranked No. 2 on the team with 559 yards on 134 carries (4.2 avg.), having been sidelined with a kidney injury in Week 4. Came back from a season-ending ankle injury suffered in the 2010 season opener at Philadelphia, which ended a streak of 48 consecutive games played (51 including playoffs).
- ► Topped 1,200 rushing yards in both 2008 and 2009, only the third back in team history to do so in consecutive years (Ahman Green, 2001-03; Jim Taylor, 1961-62) and one of only four backs in the NFL to do so those years (Adrian Peterson, Thomas Jones, Chris Johnson).
- Surpassed 3,000 yards rushing in just 41 games with the Packers, the third fastest to do so in team history (Green, 37; John Brockington, 40), Ranks No. 5 in franchise history with 3,968 rushing yards.

#### FB John Kuhn, 6-0, 250, 6th Year, Shippensburg

- ► Earned Pro Bowl recognition for the first time in his career, the first Green Bay fullback to be honored since William Henderson in 2004.
- ► Has played in 78 of 80 games (84 of 86 including playoffs) during his four-plus seasons in Green Bay.
- ► Led Green Bay running backs with six TDs (four rushing, two receiving) this season.
- ▶ Only player on the team to have a rushing and receiving touchdown each of the past four seasons, and is the first Packer to achieve that feat since RB Ahman Green (2001-04).
- ► Has converted 13-of-16 opportunities (81.3 percent) on third-and-1 or fourth-and-1 since 2010.

#### **PACKERS STARTERS - DEFENSE**

#### LDE Ryan Pickett, 6-2, 340, 11th Year, Ohio State

- ► Has played in 162 of a possible 176 regular-season games during his career, missing just nine contests due to injury.
- ▶ Led the defensive line with 54 tackles (24 solo) this season.
- ▶ Unselfishly made the transition to left defensive end in 2010 after serving as the starting nose tackle in 2009, the first year of defensive coordinator Dom Capers' 3-4 scheme. Played in 14 games with 12 starts last season, finishing with 53 tackles (27 solo), a sack, a fumble recovery and a pass defensed.
- ► Key component of Packers' No. 1-ranked rushing defense in 2009 (franchise-record 83.3 yards allowed per game), the first time in team history that Green Bay led the league in that category.

#### NT B.J. Raji, 6-2, 337, 3rd Year, Boston College

- ► Earned Pro Bowl recognition for the first time in his career, the first Green Bay defensive tackle to be honored since Bob Brown in 1972.
- ►Tied for the lead on the defensive line this season with three sacks. Led all NFL nose tackles with 6½ sacks in 2010, the third most recorded by a nose tackle since 1990 (according to STATS LLC).
- ► Was the only Green Bay defensive lineman to open every game in 2010, and was one of only two defensive players (S Morgan Burnett) to start every game in 2011.
- ► Posted 12 tackles, a sack, two passes defensed and an interception in the 2010 postseason, highlighted by an 18-yard INT return for a score at Chicago in the NFC Championship Game that put Green Bay up 21-7 in the eventual 21-14 victory.

#### RDE Howard Green, 6-2, 340, 7th Year, Louisiana State

- ▶ Played in all 16 games for the first time in his career with five starts this season, the second-most starts in his career behind only his 12 with New Orleans in 2004.
- ► Claimed by the Packers off waivers from the N.Y. Jets last season, he went on to appear in nine games with three starts for the Packers in 2010. Has appeared in 75 career games with five different teams.
- ► Entered the league as a sixth-round draft choice of the Houston Texans in 2002 when defensive coordinator Dom Capers was the head coach in Houston.

#### LOLB Clay Matthews, 6-3, 255, 3rd Year, Southern California

- ▶ Became the first Packer since RB John Brockington (1971-73) to earn Pro Bowl recognition in each of his first three seasons in the NFL.
- Named first-team All-Pro by The Associated Press in 2010, the first Green Bay LB to earn that honor since Tim Harris in 1989. Finished second to Pittsburgh safety Troy Polamalu in the AP's Defensive Player of the Year voting.
- ► Is the only Packer (since 1982) to record a double-digit sack total in each of his first two seasons in the league. Is tied for No. 9 in the NFL with 29.5 sacks since 2009.
- ► Was named NFL Defensive MVP by *Pro Football Weekly*, and also earned NFL Defensive Player of the Year recognition from *Sporting News* and NFC Defensive Player of the Year honors from the Committee of 101 in 2010.

#### BLB A.J. Hawk, 6-1, 247, 6th Year, Ohio State

- ► Has finished in the top three in tackles in each of his six seasons with the Packers.
- ► Has only missed two games in his career (Weeks 13-14 this season), playing in 94 contests with 91 starts. The only three non-starts came in both Minnesota games in '09 and the season opener in 2010 at Philadelphia when Packers opened in nickel defense.
- ► Tied for No. 1 among NFL linebackers in 2010 with a career-high three interceptions, and tied for No. 1 with five interception from 2009-10. Earned first career Pro Bowl selection in 2010.
- ► Has posted 730 tackles (517 solo), 10½ sacks, eight interceptions, 34 passes defensed, two forced fumbles and four fumble recoveries during his career.

#### MLB Desmond Bishop, 6-2, 238, 5th Year, California

▶ Led the team with a career-high 142 tackles (109 solo) and ranked No. 2 with a career-high five sacks despite missing three games with a calf injury. Posted a career-high 20 tackles (15 solo) vs. St. Louis in Week 6, the most by a Packer since Hawk registered 20 at Seattle (Nov. 27, 2006).

- Has posted a double-digit tackle total in 14 of his last 25 regular-season starts.
- Started the final 12 games of the season in 2010 and finished second on the team with 121 tackles (82 solo), three sacks and an interception, all career highs.
- ▶ Led the linebackers with a career-high 10 passes defensed in 2010, the most by a Green Bay LB since John Anderson registered 15 in 1981.

#### ROLB Erik Walden, 6-2, 250, 4th Year, Middle Tennessee St.

- ► Ranked No. 5 on the team with a career-high 86 tackles (50 solo) on the season, and had three sacks.
- ► Signed by the Packers as a free agent on Oct. 27, 2010, went on to appear in nine games with two starts along with another three starts in the postseason.
- ► Earned NFC Defensive Player of the Week honors for his Week 17 performance vs. Chicago when he recorded a career-high three sacks and a career-best 16 tackles.
- Originally a sixth-round draft choice by the Dallas Cowboys in 2008, he played in a total of 28 games for Kansas City and Miami from 2008-10.

#### LCB Charles Woodson, 6-1, 202, 14th Year, Michigan

- ► Tied for the NFL lead with seven interceptions this season and ranks No. 1 in the NFL with 25 interceptions since 2008.
- ► Earned fourth straight and eighth career Pro Bowl bid in 2011, the first Green Bay CB to be honored four straight seasons since Herb Adderley (1963-67). Also earned first-team All-Pro honors this season.
- ► Is tied for No. 2 in NFL history (with Darren Sharper) with 11 INT returns for TDs, trailing only Rod Woodson (12).
- ▶ Named NFL Defensive Player of the Year by *The Associated Press* in 2009, becoming only the second Packer to win the award (DE Reggie White, 1998) and the oldest defensive back to earn the honor.
- ► In '09, posted a career-high nine interceptions, and earned NFC Defensive Player of the Month honors three times. Became first defensive player in the NFL to win a monthly award three times in the same season.

#### RCB Tramon Williams, 5-11, 191, 5th Year, Louisiana Tech

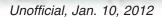
- ► Led the team with a career-high 24 passes defensed this season, his third straight season with 20-plus passes defensed.
- ► Including playoffs, ranks No. 1 in the NFL in interceptions (13) and INT return yards (258) since 2010.
- ▶ Posted career highs in tackles (63), interceptions (six) and passes defensed (23) on his way to being selected to the Pro Bowl in 2010 as an injury replacement.
- ► With three interceptions during the 2010 playoffs, tied Joe Laws (1944) and Craig Newsome (1996) for the franchise single-postseason record.

#### SS Charlie Peprah, 5-11, 203, 6th Year, Alabama

- ► Was tied for No. 3 among NFL safeties with a career-high five interceptions this season. Posted a career-best 96 tackles (80 solo) and a career-high 14 passes defensed.
- ► Ranked No. 4 in the league with 147 INT return yards, highlighted by a franchise-record (since 1940) 116-yard effort at San Diego in Week 9.
- ► Stepped into the starting SS spot in 2010 following rookie Morgan Burnett's season-ending knee injury in Week 4 and posted career highs in every major statistical category.
- ▶ Played in 37 games for the Packers from 2006-08, primarily on special teams and returned to Green Bay in 2010 after spending the second half of the 2009 season with Atlanta.

#### FS Morgan Burnett, 6-1, 209, 2nd Year, Georgia Tech

- ▶ Led the secondary with 107 tackles (83 solo) and was one of only two players on the team (Woodson) to record a sack, an interception, a fumble recovery and a forced fumble this season.
- ►Lone member of the secondary and one of only two defensive players (Raji) to start every game this season.
- ▶ Became the first Packer to post four interceptions in his first seven games since S Chuck Cecil (1988).
- ►In 2010, became only the second Packers rookie to open the season as a starter at safety since Cecil in 1988, joining teammate and three-time Pro Bowl selection Nick Collins (2005).
- ► Started the first four games of the season at SS before sustaining a season-ending knee injury vs. Detroit in Week 4.



OLLEIN DE	OF	FFE	NS	E
-----------	----	-----	----	---

WR:	85	Greg Jennings	89	James Jones	<u>18</u>	Randall Cobb
LT:	76	Chad Clifton	74	Marshall Newhouse	72	Herb Taylor
LG:	70	T.J. Lang	62	Evan Dietrich-Smith		
C:	63	Scott Wells	62	Evan Dietrich-Smith		
RG:	71	Josh Sitton	<u>73</u>	Ray Dominguez		
RT:	75	Bryan Bulaga	74	Marshall Newhouse	72	Herb Taylor
TE:	88	Jermichael Finley	83	Tom Crabtree	<u>84</u>	D.J. Williams
					<u>82</u>	Ryan Taylor
WR:	80	Donald Driver	87	Jordy Nelson		
QB:	12	Aaron Rodgers	10	Matt Flynn	<u>6</u>	Graham Harrell
RB:	25	Ryan Grant	44	James Starks	<u>33</u>	Brandon Saine
FB:	30	John Kuhn				
				DEFENSE		
LDE:	79	Ryan Pickett	98	C.J. Wilson		
NT:	90	B.J. Raji	95	Howard Green		
RDE:	95	Howard Green	94	Jarius Wynn	96	Mike Neal
LOLB:	52	Clay Matthews	59	Brad Jones	<u>97</u>	Vic So'oto
BLB:	50	A.J. Hawk	49	Robert Francois		
MLB:	55	Desmond Bishop	<u>51</u>	D.J. Smith		
ROLB:	93	Erik Walden	58	Frank Zombo	<u>57</u>	<u>Jamari Lattimore</u>
LCB:	21	Charles Woodson	24	Jarrett Bush	22	Pat Lee
RCB:	38	Tramon Williams	37	Sam Shields	<u>31</u>	Davon House
SS:	26	Charlie Peprah	<u>43</u>	M.D. Jennings		
FS:	42	Morgan Burnett	<u>43</u>	M.D. Jennings		
			S	PECIAL TEAMS		
K:	2	Mason Crosby	8	Tim Masthay		
P:	8	Tim Masthay	2	Mason Crosby		
H:	8	Tim Masthay	<u>18</u>	Randall Cobb		
PR:	<u>18</u>	Randall Cobb	<u>+5</u> 87	Jordy Nelson	38	Tramon Williams
KR:	18	Randall Cobb	87	Jordy Nelson	22	Pat Lee
LS:	61	Brett Goode	62	Evan Dietrich-Smith		

## Rookies and first-year players are underlined ##

#### **COACH LOCATIONS**

- ► Coaches' Box: Dom Capers (defensive coordinator), Joel Hilgenberg (offensive quality control), Scott McCurley (defensive quality control), Joe Philbin (offensive coordinator), John Rushing (asst. wide receivers/special teams) and Joe Whitt Jr. (secondary cornerbacks).
- ▶ Sideline: Edgar Bennett (wide receivers), James Campen (offensive line), Tom Clements (quarterbacks), Mike Eayrs (research and development), Jerry Fontenot (running backs), Kevin Greene (outside linebackers), Ben McAdoo (tight ends), Chad Morton (special teams assistant), Winston Moss (inside linebackers/asst. head coach), Darren Perry (secondary safeties), Shawn Slocum (special teams coordinator) and Mike Trgovac (defensive line).

## THE DOPE SHEET (YATA

#### HOW THE PACKERS WERE BUILT

Year	Record	Draft (30)	Trades (1)	Free Agents (19)
1999	8-8-0	WR Donald Driver D7b		
2000	9-7-0	T Chad Clifton D2		
2001	12-4-0			
2002	12-4-0			
2003	10-6-0			
2004	10-6-0	C Scott Wells D7 (FA-04)		
2005	4-12-0	QB Aaron Rodgers D1		
2006	8-8-0	LB A.J. Hawk D1		DE Ryan Pickett (UFA)
		WR Greg Jennings D2b		CB Tramon Williams
				CB Charles Woodson (UFA)
2007	13-3-0	WR James Jones D3a	RB Ryan Grant (NYG)	
		LB Desmond Bishop D6b		
		K Mason Crosby D6c		
2008	6-10-0	WR Jordy Nelson D2a		LS Brett Goode
		CB Pat Lee D2c		
		TE Jermichael Finley D3		
		G Josh Sitton D4b		
		QB Matt Flynn D7a		
2009	11-5-0	NT B.J. Raji D1a		LB Robert Francois
		LB Clay Matthews D1b		
		G T.J. Lang D4		
		DE Jarius Wynn D6a (FA-10)		
		LB Brad Jones D7		
2010	10-6-0	T Bryan Bulaga D1		TE Tom Crabtree
		DE Mike Neal D2		C/G Evan Dietrich-Smith
		S Morgan Burnett D3		QB Graham Harrell
		T Marshall Newhouse D5b		P Tim Masthay
		RB James Starks D6		S Charlie Peprah
		DE C.J. Wilson D7		CB Sam Shields
				LB Erik Walden
				LB Frank Zombo
2011	15-1-0	WR Randall Cobb D2		G/T Ray Dominguez
		CB Davon House D4		S M.D. Jennings
		TE D.J. Williams D5		LB Jamari Lattimore
		LB D.J. Smith D6b		RB Brandon Saine
		TE Ryan Taylor D7a		LB Vic So'oto
		-		T Herb Taylor

Waivers (3): CB/S Jarrett Bush (from Carolina), 2006; FB John Kuhn (from Pittsburgh), 2007; DE/NT Howard Green (from N.Y. Jets), 2010.



#### **2011** REGULAR-SEASON STATISTICS

	Packers	Opponent
TOTAL FIRST DOWNS	353	358
RUSHING	89	96
PASSING	230	246
PENALTY	34	16
3RD DOWN: MADE/ATT	91/189	83/195
3RD DOWN PCT	48.1	42.6
4TH DOWN: MADE/ATT	4/8	4/16
4TH DOWN PCT	50.0	25.0
POSSESSION AVG	30:29	29:31
TOTAL NET YARDS	6482	6585
AVG. PER GAME	405.1	411.6
TOTAL PLAYS	988	1049
AVG. PER PLAY	6.6	6.3
NET YARDS RUSHING	1558	1789
AVG. PER GAME	97.4	111.8
TOTAL RUSHES	395	383
NET YARDS PASSING	4924	4796
AVG. PER GAME	307.8	299.8
SACKED/YARDS LOST	41/237	29/192
GROSS YARDS	5161	4988
ATT./COMPLETIONS	552/376	637/390
COMPLETION PCT	68.1	61.2
HAD INTERCEPTED	8	31
PUNTS/AVERAGE	55/45.6	58/43.0
NET PUNTING AVG	55/38.6	58/37.2
PENALTIES/YARDS	76/591	122/948
FUMBLES/BALL LOST	15/6	19/7
TOUCHDOWNS	70	41
RUSHING	12	10
PASSING	51	29
RETURNS	7	2

PACKERS OPPONENTS		1	<b>Q1</b> 32 66	<b>Q2</b> 154 97	<b>Q3</b> 150 66	<b>Q4</b> 124 130	<b>OT</b> 0 0	<b>PTS</b> 560 359
	TD 0 15 9 8 7 6 6 6 3 3 3 3 1 1 1 1 1 1 1 1 1 1 1 1 1			97			-	
Tramon Williams	1 70 41 s <i>0-1</i>	0 12 10 , <i>Op</i>	0 51 29 pon	1 1 7 2 ents 4-6	68/69 35/35	24/28 22/27	0 0 <b>0</b>	6 <b>560</b> <b>359</b>

SACKS: Clay Matthews 6, Desmond Bishop 5, B.J. Raji 3, Erik Walden 3, Jarius Wynn 3, Charles Woodson 2, Jarrett Bush 1.5, A.J. Hawk 1.5, Morgan Burnett 1, Brad Jones 1, Vic So'oto 1, Frank Zombo 1, PACKERS 29, OPPONENTS 41

4	R-SEASON STATIS	Ί	ICS					
	RUSHING James Starks Ryan Grant Aaron Rodgers John Kuhn Brandon Saine Alex Green Tim Masthay Randall Cobb B.J. Raji Matt Flynn PACKERS OPPONENTS			No 133 134 60 30 18 3 1 2 1 13 395 383	Yds 578 559 257 78 69 11 6 5 1 -6 1558 1789	4.3 4.2 4.3 2.6 3.8 3.7 6.0 2.5 1.0 -0.5 3.9 4.7	Long 40 47t 25 12 8 8 6 4 1t 3t 47t 54t	TD 1 2 3 4 0 0 0 1 1 1 1 12 10
	RECEIVING Jordy Nelson. Greg Jennings. Jermichael Finley James Jones. Donald Driver James Starks Randall Cobb Ryan Grant John Kuhn Brandon Saine Tom Crabtree Andrew Quarless. D.J. Williams. Alex Green Ryan Taylor. PACKERS OPPONENTS.			No 68 67 55 38 37 29 25 19 15 10 6 3 2 1 1 376 390	Yds 1263 949 767 635 445 216 375 268 77 69 38 36 13 6 4 5161 4988	Avg 18.6 14.2 13.9 16.7 12.0 7.4 15.0 14.1 5.1 6.9 6.3 12.0 6.5 6.0 4.0 13.7 12.8	Long 93t 79t 41 70t 35t 17 61 80t 11 22 15 21 7 6 4t 93t 72	TD 15 9 8 7 6 0 1 1 2 0 0 1 51 29
	INTERCEPTIONS Charles Woodson Charlie Peprah Tramon Williams Sam Shields Clay Matthews Morgan Burnett Jarrett Bush Robert Francois D.J. Smith PACKERS OPPONENTS			No 7 5 4 4 3 3 3 2 2 1 31 8	Yds 63 147 92 68 47 0 39 1 11 468 63	9.0 29.4 23.0 17.0 15.7 0.0 19.5 0.5 11.0 <b>15.1</b> <b>7.9</b>	20t 76 43t 60 38t 0 35 1 11 76 30	TD 1 1 1 0 0 0 0 0 4 0
	PUNTING         N           Tim Masthay         5           PACKERS         55           OPPONENTS         55	5 <b>5</b>	Yds 2506 <b>2506</b> <b>2492</b>	<b>Avg</b> 45.6 <b>45.6 43.0</b>	Net 38.6 38.6 37.2	TB 4 4 2	23 71 23 71 23 71 18 71	0 0 0
	PUNT RETURNS           Randall Cobb           Jarrett Bush           Jordy Nelson           PACKERS           OPPONENTS		Ret 26 1 0 27 24	FC 18 0 1 19 10	Yds 295 0 0 <b>295</b> <b>305</b>	Avg 11.3 0.0 0.0 10.9 12.7	80t 0 0 <b>80t</b> <b>72t</b>	<b>TD</b> 1 0 0 1 1 1
	KICKOFF RETURNS			No 34 2 2 1 1 1 41 59	Yds 941 5 40 11 -1 9 1005 1378	Avg 27.7 2.5 20.0 11.0 -1.0 9.0 24.5 23.4	Long 108t 5 20 11 -1 9 108t 57	TD 1 0 0 0 0 0 1 0
	FIELD GOALS Mason Crosby. PACKERS. OPPONENTS.		1-19 1/1 1/1 1/1	4	/5 <b>/5</b>	30-39 14/14 14/14 10/11	<b>40-49</b> 3/5 <b>3/5</b> <b>2/5</b>	50+ 2/3 2/3 3/4

Crosby: ( ) (37G, 19G, 34G) (37G, 28G) ( ) (32G, 35G, 56G, 30G) (32G) (39G, 45G, 24G, 58G) (47G) (25G) (29RU) (35G, 32G) (43N, 31G) (34G, 38G, 49G, 33G) (54N) ( ) (22G, 47N) Opponents: (30G, 38G) (20G, 33G, 21G) (25G) (27G) ( ) (47N, 36G) (52G, 46G) (52G) (52N) (23G, 32G) (47N) (38G, 50G) () (19G, 32G, 46G, 20G) (49N, 35G, 30G) (30G, 39N)

<u>PASSING</u>	Att	Cmp	Yds	Cmp%	Yds/Att	TD	TD%	Int	Int%	Long	Sack/Lost	Rating
Aaron Rodgers	502	343	4643	68.3	9.25	45	9.0	6	1.2	93t	36/219	122.5
Matt Flynn	49	33	518	67.3	10.57	6	12.2	2	4.1	80t	5/18	124.8
Randall Cobb	1	0	0	0.0	0.0	0	0.0	0	0.0	0	0/0	39.6
PACKERS	552	376	5161	68.1	9.35	51	9.2	8	1.4	93t	41/237	122.6
OPPONENTS	637	390	4988	61.2	7.83	29	4.6	31	4.9	72	29/192	80.6

## THE DOPE SHEET (1917)

#### **2011** REGULAR-SEASON DEFENSIVE STATISTICS

Official totals - based on coaches' film review, through Jan. 1 vs. Detroit

	Total			Sacks/	Int/	Fum	For	Pass
<u>Player</u>	<b>Tackles</b>	Solo	<u>Asst</u>	<u>Yards</u>	<b>Yards</b>	Rec	<u>Fum</u>	<u>Def</u>
Desmond Bishop	142	109	33	5.0/49.0	0/0	0	2	2
Morgan Burnett	107	83	24	1.0/3.0	3/0	2	2	14
A.J. Hawk	104	73	31	1.5/14.0	0/0	0	0	5
Charlie Peprah	96	80	16	0.0/0.0	5/147	0	1	14
Erik Walden		50	36	3.0/17.0	0/0	1	0	2
Charles Woodson	83	68	15	2.0/11.0	7/63	1	1	20
Clay Matthews	69	49	20	6.0/29.0	3/47	0	3	9
Tramon Williams	65	51	14	0.0/0.0	4/92	1	0	24
Ryan Pickett	54	24	30	0.0/0.0	0/0	0	0	2
B.J. Raji		19	24	3.0/15.0	0/0	1	0	3
D.J. Smith	38	26	12	0.0/0.0	1/11	0	0	2
Sam Shields	36	32	4	0.0/0.0	4/68	0	1	14
C.J. Wilson	35	21	14	0.0/0.0	0/0	0	0	0
Jarius Wynn	32	17	15	3.0/16.0	0/0	0	0	0
Robert Francois	21	15	6	0.0/0.0	2/1	0	1	3
Jarrett Bush	21	14	7	1.5/13.0	2/39	0	0	8
Howard Green	21	6	15	0.0/0.0	0/0	0	0	0
Frank Zombo	15	11	4	1.0/7.0	0/0	0	0	0
Brad Jones	12	6	6	1.0/7.0	0/0	0	0	0
Nick Collins		9	1	0.0/0.0	0/0	0	1	1
Vic So'oto	7	5	2	1.0/11.0	0/0	0	0	0
Mike Neal		3	2	0.0/0.0	0/0	0	0	0
Totals	1102	771	331	29.0/192.0	31/468	6	12	123

#### **SPECIAL TEAMS**

Player	TT	FR	FF
Jarrett Bush	12	0	0
Pat Lee	12	0	0
Brad Jones	11	0	0
D.J. Smith	11	0	0
Ryan Taylor	10	0	0
M.D. Jennings	9	0	0
Tom Crabtree	6	0	1
Sam Shields	6	0	0
Robert Francois	4	0	0
Jamari Lattimore	4	0	0
Charlie Peprah		0	0
Nick Collins	3	0	0
Mason Crosby		1	0
John Kuhn	3	0	0
Jordy Nelson	3	0	0
Brandon Saine		0	0
Vic So'oto	3	0	0
Andrew Quarless	2	0	0
D.J. Williams		0	0
Morgan Burnett	1	0	0
Brett Goode	1	0	0
Davon House	1	0	0
Tim Masthay	1	0	0
Erik Walden	1	0	1
Totals	116	1	2

#### **DEFENSIVE SCORING**

		Int	Fum	
<u>Player</u>	TD	Ret	Ret	<u>Safeties</u>
Clay Matthews	1	1	0	0
Charlie Peprah		1	0	0
Erik Walden	1	0	1	0
Tramon Williams	1	1	0	0
Charles Woodson	1	1	0	0
Totals	5	4	1	0

#### Defensive touchdowns (5):

Matthews — 38-yard INT return at N.Y. Giants (12/4) Peprah — 40-yard INT return at San Diego (11/6) Walden — 5-yard fumble return vs. Oakland (12/11) Williams — 43-yard INT return at San Diego (11/6) Woodson — 30-yard INT return vs. Denver (10/2)

#### MISCELLANEOUS TACKLES

<u>Player</u>	<u>Tackles</u>
Jermichael Finley	. 2
T.J. Lang	
Tom Crabtree	. 1
Greg Jennings	
James Jones	
Jordy Nelson	
Derek Sherrod	
Totals	

		Section 1			CASAL SACOR	NFL	THE REAL PROPERTY AND ADDRESS OF THE PERSON NAMED IN COLUMN TWO PERSONS AND ADDRESS OF THE PERSON NAMED IN COLUMN TWO PERSON NAMED IN COLUMN TRANSPORT NAMED IN COLUMN TWO PERSON NAMED	Section 1
No	ALPHABETICAL ROS	TERPos	Ht	Wt	Birthdate	Ехр	College	High School Hometown
55	Bishop, Desmond	LB	6-2	238	7/24/84	5	California	Fairfield, Calif.
75	Bulaga, Bryan	T	6-5	314	3/21/89	2	lowa	Woodstock, III.
42	Burnett, Morgan	S	6-1	209	1/13/89	2	Georgia Tech	College Park, Ga.
24	Bush, Jarrett	CB/S	6-0	200	5/21/84	6	Utah State	Vacaville, Calif.
76	Clifton, Chad	T	6-5	320	6/26/76	12	Tennessee	Martin, Tenn.
18	Cobb, Randall	WR	5-10	192	8/22/90	R	Kentucky	Alcoa, Tenn.
83	Crabtree, Tom	TE	6-4	245	11/4/85	2	Miami (Ohio)	Carroll, Ohio
2	Crosby, Mason	K	6-1	207	9/3/84	5	Colorado	Georgetown, Texas
62	Dietrich-Smith, Evan		6-2	308	7/19/86	2	Idaho State	Salinas, Calif.
73	Dominguez, Ray		6-4	334	7/12/88	R	Arkansas	Bainbridge, Ga.
80	Driver, Donald	WR	6-0	194	2/2/75	13	Alcorn State	Houston, Texas
88	Finley, Jermichael	TE	6-5	247	3/26/87	4	Texas	Diboll, Texas
10	Flynn, Matt	QB	6-2	225	6/20/85	4	Louisiana State	Tyler, Texas
49	Francois, Robert	LB	6-2	255	5/14/85	2	Boston College	Byfield, Mass.
61	Goode, Brett	LS	6-1	255	11/2/84	4	Arkansas	Fort Smith, Ark.
25	Grant, Ryan	RB	6-1	222	12/9/82	5	Notre Dame	Ramsey, N.J.
95	Green, Howard	DE/NT	6-2	340	1/12/79	7	Louisiana State	Donaldsonville, La.
6	Harrell, Graham	QB	6-2	215	5/22/85	1	Texas Tech	Ennis, Texas
50	Hawk, A.J	LB	6-1	247	1/6/84	6	Ohio State	Centerville, Ohio
31	House, Davon	CB	6-0	195	7/10/89	R	New Mexico State	Palmdale, Calif.
85	Jennings, Greg	WR	5-11	198	9/21/83	6	Western Michigan	Kalamazoo, Mich.
43	Jennings, M.D	s	6-0	187	7/25/88	R	Arkansas State	Calhoun City, Miss.
59	Jones, Brad.	LB	6-3	242	4/1/86	3	Colorado	East Lansing, Mich.
89	Jones, James	WR	6-1	208	3/31/84	5	San Jose State	San Jose, Calif.
30	Kuhn, John	FB	6-0	250	9/9/82	6	Shippensburg	York, Pa.
70	Lang, T.J.	G	6-4	318	9/20/87	3	Eastern Michigan	Birmingham, Mich.
57	1 11	LB	6-2	230	10/6/88	R	Middle Tennessee State	Hialeah, Fla.
22	Lee, Pat	CB	6-0	196	2/20/84	4	Auburn	Miami, Fla.
8	Masthay, Tim	Р	6-1	200	3/16/87	2	Kentucky	Murray, Ky.
52	Matthews, Clay	LB	6-3	255	5/14/86	3	Southern California	Agoura Hills, Calif.
96	Neal, Mike	DE	6-3	294	6/26/87	2	Purdue	Merrillville, Ind.
87	Nelson, Jordy	WR	6-3	217	5/31/85	4	Kansas State	Riley, Kan.
74	Newhouse, Marshall	Т	6-4	319	9/29/88	2	Texas Christian	Dallas, Texas
26		s	5-11	203	2/24/83	6		
79	Peprah, Charlie	DE					Alabama Ohio State	Plano, Texas
	Pickett, Ryan		6-2	340	10/8/79	11	Ohio State	Zephyrhills, Fla.
90	Raji, B.J.	NT	6-2	337	7/11/86	3	Boston College	Washington Township, N.J.
12	Rodgers, Aaron	QB	6-2	225	12/2/83		California	Chico, Calif.
33	Saine, Brandon	RB	5-11	220	12/14/88	R	Ohio State	Piqua, Ohio
37	Shields, Sam	CB	5-11	184	12/8/87	2	Miami	Sarasota, Fla.
71	Sitton, Josh	G	6-3	318	6/6/86	4	Central Florida	Pensacola, Fla.
51	Smith, D.J.	LB	5-11	239	2/24/89	R	Appalachian State	Charlotte, N.C.
97	So'oto, Vic	LB	6-3	263	1/1/87	R	Brigham Young	Carlsbad, Calif.
44	Starks, James	RB	6-2	218	2/25/86	2	Buffalo	Niagara Falls, N.Y.
72	Taylor, Herb		6-4	305	9/22/84	3	Texas Christian	Houston, Texas
82	Taylor, Ryan		6-3	254	11/16/87	R	North Carolina	Winston-Salem, N.C.
93	Walden, Erik	LB	6-2	250	8/21/85	4	Middle Tennessee State	Dublin, Ga.
63	Wells, Scott	C	6-2	300	1/7/81	8	Tennessee	Brentwood, Tenn.
84	Williams, D.J.		6-2	245	9/10/88	R	Arkansas	Little Rock, Ark.
38	Williams, Tramon	CB	5-11	191	3/16/83	5	Louisiana Tech	Napoleonville, La.
98	Wilson, C.J	DE	6-3	290	3/30/87	2	East Carolina	Pinetown, N.C.
21	Woodson, Charles		6-1	202	10/7/76	14	Michigan	Fremont, Ohio
94	Wynn, Jarius	DE	6-3	285	8/29/86	3	Georgia	Lincolnton, Ga.
58	Zombo, Frank	LB	6-3	254	3/5/87	2	Central Michigan	Sterling Heights, Mich.
Practice S	Saund							
	<del></del>	WD	0.0	100	10/10/00	R	litale Chata	0-14 0-14
19	Borel, Diondre		6-0	199	12/12/88		Utah State	Oakley, Calif.
69	Campbell, Chris		6-5	328	9/22/86	1	Eastern Illinois	Chicago, III.
65	Genus, Sampson		6-0	315	5/2/88	R	South Florida	Lake City, Fla.
86	Gurley, Tori		6-4	216	11/22/87	R	South Carolina	Rock Hill, S.C.
35	Hoese, Jon	FB	6-2	238	7/4/89	<u>R</u>	Minnesota	Glencoe, Minn.
67	Jones, Johnny		6-4	310	10/19/88	R	Marshall	Clewiston, Fla.
34			5-11	199	3/27/87	1	Tennessee State	Winston-Salem, N.C.
	Levine, Anthony	S						
39	Ross, Brandian	CB	6-0	191	9/28/89	R	Youngstown State	Richmond, Va.
	Ross, Brandian	-	6-0	191	9/28/89	R	Youngstown State	Richmond, Va.
Injured Re	Ross, Brandian	CB				R	·	
Injured Re	Ross, Brandian eserve Collins, Nick		5-11	207	8/16/83	7	Bethune-Cookman	Oct. 12 (neck)
1njured Re 36 20	Ross, Brandian  eserve  Collins, Nick  Green, Alex	CB S RB	5-11 6-0	207 225	8/16/83 6/23/88	7 R	Bethune-Cookman Hawaii	Oct. 12 (neck) Oct. 31 (knee)
36 20 91	Ross, Brandian  eserve Collins, Nick Green, Alex Guy, Lawrence		5-11 6-0 6-4	207 225 304	8/16/83 6/23/88 3/17/90	7 R R	Bethune-Cookman Hawaii Arizona State	Oct. 12 (neck) Oct. 31 (knee) Sept. 3 (concussion)
1njured Re 36 20 91 81	Ross, Brandian  eserve Collins, Nick Green, Alex Guy, Lawrence Quarless, Andrew	SRBDETE	5-11 6-0 6-4 6-4	207 225 304 252	8/16/83 6/23/88 3/17/90 10/6/88	7 R R 2	Bethune-Cookman Hawaii Arizona State Penn State	Oct. 12 (neck) Oct. 31 (knee) Sept. 3 (concussion) Dec. 7 (knee)
36 20 91	Ross, Brandian  eserve Collins, Nick Green, Alex Guy, Lawrence	S	5-11 6-0 6-4	207 225 304	8/16/83 6/23/88 3/17/90	7 R R	Bethune-Cookman Hawaii Arizona State	Oct. 12 (neck) Oct. 31 (knee) Sept. 3 (concussion)

## THE DOPE SHEET (YELL

		PARTY	100	125000	CHICAN	NFL	<b>经</b>	How	Reg. season
No	NUMERICAL ROSTER	Pos	Ht	Wt	Age	Exp	College	Acquired	GP/GS/DNP/IA
2	Mason Crosby	K	6-1	207	27	5	Colorado	D6c-07	16/0/0/0
6	Graham Harrell	QB	6-2	215	25	1	Texas Tech	FA-10	0/0/1/3
8	Tim Masthay	P	6-1	200	24	2	Kentucky	FA-10	16/0/0/0
10	Matt Flynn	QB	6-2	225	26	4	Louisiana State	D7a-08	5/1/11/0
12	Aaron Rodgers	QB	6-2	225	28	7	California	D1-05	15/15/0/1
18	Randall Cobb	WR	5-10	192	21	R	Kentucky	D2-11	15/0/0/1
21	Charles Woodson	CB	6-1	202	35	14	Michigan	UFA-06 (Oak)	15/15/0/1
22	Pat Lee	CB	6-0	196	27	4	Auburn	D2c-08	16/0/0/0
24	Jarrett Bush	CB/S	6-0	200	27	6	Utah State	W-06 (Car)	16/2/0/0
25	Ryan Grant	RB	6-1	222	29	5	Notre Dame	T-07 (NYG)	15/14/0/1
26	Charlie Peprah		5-11	203	28	6	Alabama	FA-10	16/14/0/0
30	John Kuhn	FB	6-0	250	29	6	Shippensburg	W-07 (Pitt)	16/3/0/0
31	Davon House	CB	6-0	195	22	R	New Mexico State	D4-11	2/0/2/12
33	Brandon Saine	RB	5-11	220	23	R	Ohio State	FA-11	8/0/0/1
37	Sam Shields	CB	5-11	184	24	2	Miami	FA-10	15/7/0/1
38	Tramon Williams	CB	5-11	191	28	5	Louisiana Tech	FA-06	15/15/0/1
42	Morgan Burnett	S	6-1	209	23	2	Georgia Tech	D3-10	16/16/0/0
43	M.D. Jennings.	S	6-0	187	23	R	Arkansas State	FA-11	15/0/0/1
44	James Starks	RB	6-2	218	25	2	Buffalo	D6-10	13/2/0/3
49	Robert Francois	LB	6-2	255	26	2	Boston College	FA-09	11/2/0/5
50	A.J. Hawk	LB	6-1	247	28	6	Ohio State	D1-06	14/14/1/1
51	D.J. Smith.	LB	5-11	239	22	R	Appalachian State	D6b-11	16/3/0/0
52	Clay Matthews		6-3	255	25	3	Southern California	D1b-09	15/15/0/1
<u>55</u>	Desmond Bishop	LB LB	6-2 6-2	238	27	5	California Middle Tennessee State	D6b-07	13/13/0/3
<u>57</u>	Jamari Lattimore			230	23 24	R 2		FA-11	9/0/0/7
<u>58</u> 59	Frank Zombo.	LB LB	6-3	254	24 25	3	Central Michigan	FA-10 D7-09	<u>5/1/1/10</u> 15/1/0/1
61	Brad Jones	LS	6-3	242 255	27	3 4	Colorado Arkansas	FA-08	16/0/0/0
62	Evan Dietrich-Smith		6-2	308	25	2	Idaho State	FA-10	16/3/0/0
63	Scott Wells	C	6-2	300	31	8	Tennessee	D7-04 (FA-04)	16/16/0/0
70	T.J. Lang.	G	6-4	318	24	3	Eastern Michigan	D4-09	16/16/0/0
71	Josh Sitton	G	6-3	318	25	4	Central Florida	D4b-08	14/14/0/2
72	Herb Taylor	T	6-4	305	27	3	Texas Christian	FA-11	0/0/2/0
73	Ray Dominguez.	G/T	6-4	334	23	R	Arkansas	FA-11	0/0/6/5
74	Marshall Newhouse	T	6-4	319	23	2	Texas Christian	D5b-10	16/13/0/0
75	Bryan Bulaga	T	6-5	314	22	2	lowa	D1-10	12/12/0/4
76	Chad Clifton	T	6-5	320	35	12	Tennessee	D2-00	6/6/0/10
79	Ryan Pickett	DE	6-2	340	32	11	Ohio State	UFA-06 (StL)	14/14/0/2
80	Donald Driver	WR	6-0	194	36	13	Alcorn State	D7b-99	16/15/0/0
82	Ryan Taylor	ТЕ	6-3	254	24	R	North Carolina	D7a-11	15/0/0/1
83	Tom Crabtree	TE	6-4	245	26	2	Miami (Ohio)	FA-09	16/9/0/0
84	D.J. Williams	TE	6-2	245	23	R	Arkansas	D5-11	13/0/0/3
85	Greg Jennings	WR	5-11	198	28	6	Western Michigan	D2b-06	13/13/0/3
87	Jordy Nelson	WR	6-3	217	26	4	Kansas State	D2a-08	16/9/0/0
88	Jermichael Finley	TE	6-5	247	24	4	Texas	D3-08	16/13/0/0
89	James Jones	WR	6-1	208	27	5	San Jose State	D3a-07	16/0/0/0
90	B.J. Raji	NT	6-2	337	25	3	Boston College	D1a-09	16/16/0/0
93	Erik Walden	LB	6-2	250	26	4	Middle Tennessee State	FA-10	16/15/0/0
94	Jarius Wynn	DE	6-3	285	24	3	Georgia	D6a-09 (FA-10)	16/4/0/0
95	Howard Green	DE/NT	6-2	340	33	7	Louisiana State	W-10 (NYJ)	16/5/0/0
96	Mike Neal		6-3	294	24	2	Purdue	D2-10	7/0/0/9
97	Vic So'oto	LB	6-3	263	25	R	Brigham Young	FA-11	7/0/1/8
98	C.J. Wilson	DE	6-3	290	24	2	East Carolina	D7-10	16/2/0/0
Practice S	quad								
19	Diondre Borel	WR	6-0	199	23	R	Utah State	FA-11	0/0/0/0
34	Anthony Levine	S	5-11	199	24	1	Tennessee State	FA-10	0/0/0/0
35	Jon Hoese	FB	6-2	238	22	R	Minnesota	FA-11	0/0/0/0
39	Brandian Ross	CB	6-0	191	22	R	Youngstown State	FA-11	0/0/0/0
65	Sampson Genus	C	6-0	315	23	R	South Florida	FA-11	0/0/0/0
67	Johnny Jones	DL	6-4	310	23	R	Marshall	FA-11	0/0/0/0
69	Chris Campbell	I	6-5	328	25	1	Eastern Illinois	FA-10	0/0/0/0
86	Tori Gurley	WR	6-4	216	23	R	South Carolina	FA-11	0/0/0/0
1-1 - 1-									
Injured Re		WE	F 4 *	000	0.4		l lank	FA 44	0101015
9	Shaky Smithson		5-11	202	24	R	Utah	FA-11	0/0/0/0
20	Alex Green	RB	6-0	225	23	R	Hawaii Rethung Cookman	D3-11	4/0/0/3
36	Nick Collins.	S T/G	5-11	207	28	7 R	Bethune-Cookman Mississippi State	D2a-05	2/2/0/3
78 81	Derek Sherrod	TE	6-5 6-4	321 252	22 23	R2	Mississippi State Penn State	D1-11 D5a-10	5/0/6/3 10/2/0/2
91	Lawrence Guy	DE	6-4	304	23	2 R	Arizona State	D5a-10 D7b-11	0/0/0/0
91	Lawience duy	DE	0-4	3U4	۷1	n	MIZUIIA SIAIE	וויעזע	<u>U/U/U/U</u>

## TEAM STATISTICS/STARTERS

OFF	E	NSE								owns	s	Third	Fourth	To	tal Off	ense	Net	Rushi	ing	Net I	Pass	ing			QB	Punts	Punts	Pen	Fumbles	2-pt	
Date/0	рр		_ 1	2	3	4	ОТ	Tot	Ru	Pa	Pe	Downs	Downs	PI	Yds	Avg	Att	Yds	ΤĎ	Att-0	Com	-Int	Yds	TD :	Sacked	No/Avg	NetAvg	No/Yds	No-Lost	Conv	Poss
9/8		NO	21	7	7	7	0	24	10	14	0	8-12	0-0	64	399	6.2	27	103	2	35	27	0	296	3	2	4/42.5	14.5	6/48	0-0	0-0	10
9/18	at	Car	0	7	16	7	0	16	5	9	2	5-12	0-1	52	419	8.1	21	124	1	30	19	0	295	2	1	3/38.7	35.0	7/57	1-1	0-0	12
9/25	at	Chi	7	10	3	7	0	24	6	17	1	5-13	0-0	69	392	5.7	29	100	0	38	28	1	292	3	2	6/38.2	33.2	7/35	2-1	0-0	14
10/2		Den	14	14	14	7	0	26	7	18	1	9-13	0-1	69	507	7.3	28	111	2	39	29	2	396	4	2	1/49.0	49.0	3/27	0-0	0-0	11
10/9	at	Atl	0	6	9	10	0	19	5	14	0	9-15	0-0	63	426	6.8	20	57	0	39	26	0	369	2	4	2/42.5	41.0	6/55	1-1	0-1	10
10/16		StL	3	21	0	0	0	20	7	12	1	4-13	1-1	61	399	6.5	31	90	0	29	18	1	309	3	1	5/44.4	29.2	3/16	0-0	0-0	11
10/23	at	Min	7	6	20	0	0	25	6	16	3	2-8	0-0	60	421	7.0	26	114	0	30	24	0	307	3	4	3/59.3	55.3	6/44	1-1	0-0	11
11/6	at	SD	21	7	3	14	0	21	8	10	3	6-10	0-1	56	368	6.6	26	136	0	26	21	0	232	4	4	2/54.0	42.5	5/33	0-0	0-0	9
11/14		Min	14	3	14	14	0	23	4	15	4	7-13	2-2	66	356	5.4	31	90	1	32	25	0	266	4	3	2/49.5	43.0	1/5	3-1	0-0	10
11/20		TB	7	14	0	14	0	24	6	15	3	7-12	1-1	59	378	6.4	23	91	2	34	23	1	287	3	2	3/54.3	42.3	5/37	2-0	0-0	12
11/24	at	Det	0	7	17	3	0	18	3	11	4	2-10	0-0	53	349	6.6	18	53	1	33	22	0	296	2	2	5/41.4	37.8	7/54	1-0	0-0	11
12/4	at	NYG	7	14	7	10	0	29	5	21	3	7-12	0-0	77	449	5.8	28	89	0	47	28	1	360	4	2	5/44.2	44.2	4/30	0-0	0-0	12
12/11		0ak	14	17	12	3	0	22	6	13	3	3-11	0-0	60	391	6.5	24	136	2	32	17	1	255	2	4	1/40.0	40.0	5/35	0-0	0-0	13
12/18	at	KC	0	0	7	7	0	16	5	10	1	6-14	0-1	57	315	5.5	18	102	1	35	17	0	213	1	4	5/53.4	46.2	5/37	2-0	0-0	9
12/25		Chi	7	7	14	7	0	19	3	15	1	5-9	0-0	51	363	7.1	21	81	0	29	21	0	282	5	1	4/44.0	42.3	0/0	1-0	0-0	10
1/1		Det	10	14	7	14	0	27	3	20	4	6-12	0-0	71	550	7.7	24	81	0	44	31	1	469	6	3	4/44.0	42.0	6/78	1-1	0-0	16
SEAS	ON		132	154	150 1	124	0	353	89	230	34	91-189	4-8	988	6482	6.6	395	1558	12	552	376	8	4924	51	41	55/45.6	38.6	76/591	15-6	0-1	181

DEF	EI	NSI	Ξ					Fir	st D	owns		Third	Fourth	Tota	al Offe	ıse	Net	Rushi	ing	Net	Pass	sing			QB	Punts	Punts	Pen	Fumbles	2-pt	
Date/0	Орр		_ 1	2	3	4	ОТ	Tot	Ru	Pa	Pe	Downs	Downs	PI	Yds	Avg	Att	Yds		Att-	Com	-Int	Yds '	TD S	Sacked	No/Avg	NetAvg	No/Yds	No-Lost	Conv	Poss
9/8		NO	7	10	10	7	0	27	5	20	2	9-14	0-1	73	477	6.5	21	81	0	49	32	0	396	3	3	2/49.0	36.5	3/15	2-1	0-0	10
9/18	at	Car	10	3	0	10	0	26	6	18	2	6-13	0-1	71	475	6.7	21	71	1	46	28	3	404	1	4	2/37.5	37.5	6/50	1-1	0-0	12
9/25	at	Chi	0	10	0	7	0	12	1	11	0	3-12	0-1	52	291	5.6	12	13	0	21	37	2	278	2	3	7/42.6	37.0	10/70	2-0	0-0	14
10/2		Den	3	14	0	6	0	18	5	13	0	4-11	1-1	56	384	6.9	23	119	0	32	22	3	265	3	1	2/49.0	45.5	3/24	1-1	0-1	11
10/9	at	Atl	7	7	0	0	0	18	5	11	2	5-11	0-0	55	251	4.6	22	95	1	32	18	2	156	1	1	5/37.8	37.0	5/44	0-0	0-0	10
10/16		StL	0	3	0	0	0	22	8	14	0	3-13	1-4	72	424	5.0	24	118	0	45	29	1	306	0	3	5/32.4	32.4	7/45	2-0	0-0	11
10/23	at	Min	7	10	0	10	0	22	9	12	1	9-16	0-0	65	435	6.7	31	218	1	32	13	2	217	2	2	4/40.3	29.8	9/91	0-0	0-0	11
11/6	at	SD	7	10	7	14	0	28	5	20	3	5-11	0-0	69	460	6.7	21	85	1	46	26	3	375	4	2	2/49.0	43.5	8/64	2-0	0-0	12
11/14		Min	0	0	7	0	0	14	6	8	0	5-14	0-2	59	266	4.5	22	104	1	34	16	1	162	0	3	6/43.8	30.5	10/80	1-0	0-0	11
11/20		TB	0	10	3	13	0	22	5	17	0	5-11	0-1	60	455	7.6	20	121	1	38	28	2	334	2	2	3/46.7	23.7	9/55	1-0	0-1	11
11/24	at	Det	0	0	0	15	0	23	7	15	1	5-10	0-0	67	409	6.1	21	136	1	45	32	3	273	1	1	4/37.0	32.5	11/82	1-0	1-1	11
12/4	at	NYG	10	7	7	11	0	24	7	15	2	5-11	0-0	61	447	7.3	20	100	1	40	23	1	347	3	1	4/44.3	42.8	6/55	1-1	1-1	12
12/11		0ak	0	0	7	9	0	23	9	14	0	5-13	1-2	73	357	4.9	29	117	1	43	24	4	240	1	1	5/49.4	44.2	11/89	1-1	0-0	13
12/18	at	KC	6	0	3	10	0	23	5	18	0	4-12	0-1	70	438	6.3	39	139	1	31	23	0	299	0	0	2/49.5	49.5	7/55	0-0	0-0	10
12/25		Chi	0	3	7	11	0	24	11	13	0	6-12	0-0	70	441	6.3	42	199	0	28	19	2	242	1	0	2/49.0	45.0	6/28	2-0	1-1	10
1/1		Det	9	10	15	7	0	32	2	27	3	4-11	1-2	76	575	7.6	15	73	0	59	36	2	502	5	2	3/47.0	47.0	11/101	2-2	1-1	14
SEAS	SON		66	97	66	130	0	358	96	246	16	83-195	4-16	1049	6585	6.3	383	1789	10	637	390	31	4796	29	29	58/43.0	37.2	122/948	3 19-7	4-6	183

OFFE	FENSIVE STARTERS  Split End 3rd WR TE LT LG C RG RT 2nd TE Flanker QB RB FB  NO G.Jennings J.Nelson J.Finley C.Clifton T.Lang S.Wells J.Sitton B.Bulaga D.Driver A.Rodgers R.Grant														
			Split End			_		_			2nd TE		<u>QB</u>		<u>FB</u>
9/8				J.Nelson	,		-			•			•		
9/18		Car	G.Jennings		T.Crabtree	C.Clifton	T.Lang		J.Sitton	B.Bulaga		D.Driver	A.Rodgers	R.Grant	J.Kuhn
9/25	at		G.Jennings		J.Finley	C.Clifton	T.Lang		J.Sitton	B.Bulaga	T.Crabtree	D.Driver	A.Rodgers	R.Grant	
10/2		Den	G.Jennings	J.Nelson	J.Finley	C.Clifton	T.Lang		J.Sitton	M.Newhouse		D.Driver	A.Rodgers	J.Starks	
10/9	at	Atl	G.Jennings		J.Finley	C.Clifton	T.Lang		J.Sitton	M.Newhouse	T.Crabtree	D.Driver	A.Rodgers	R.Grant	
10/16		StL	G.Jennings		T.Crabtree	M.Newhouse	•		J.Sitton	B.Bulaga		J.Nelson	A.Rodgers	R.Grant	J.Kuhn
10/23	at	Min	G.Jennings		J.Finley	M.Newhouse	•	S.Wells	J.Sitton	B.Bulaga		D.Driver	A.Rodgers	R.Grant	J.Kuhn
11/6	at	SD	G.Jennings		J.Finley	M.Newhouse	T.Lang	S.Wells	J.Sitton	B.Bulaga	A.Quarless	D.Driver	A.Rodgers	R.Grant	
11/14		Min	G.Jennings	J.Nelson	J.Finley	M.Newhouse	T.Lang	S.Wells	J.Sitton	B.Bulaga		D.Driver	A.Rodgers	R.Grant	
11/20		TB	G.Jennings		J.Finley	M.Newhouse	T.Lang	S.Wells	J.Sitton	B.Bulaga	T.Crabtree	D.Driver	A.Rodgers	R.Grant	
11/24	at	Det	G.Jennings	J.Nelson	J.Finley	M.Newhouse	T.Lang	S.Wells	J.Sitton	B.Bulaga		D.Driver	A.Rodgers	J.Starks	
12/4	at	NYG	G.Jennings		J.Finley	M.Newhouse	T.Lang	S.Wells	E.Dietrich-Smith	B.Bulaga	A.Quarless	D.Driver	A.Rodgers	R.Grant	
12/11		Oak	G.Jennings	J.Nelson	J.Finley	M.Newhouse	T.Lang	S.Wells	E.Dietrich-Smith	B.Bulaga		D.Driver	A.Rodgers	R.Grant	
12/18	at	KC	J.Nelson		T.Crabtree	M.Newhouse	T.Lang	S.Wells	E.Dietrich-Smith	B.Bulaga		D.Driver	A.Rodgers	R.Grant	J.Kuhn
12/25		Chi	J.Nelson		J.Finley	M.Newhouse	E.Dietrich-Smith	S.Wells	J.Sitton	T.Lang	T.Crabtree	D.Driver	A.Rodgers	R.Grant	
1/1		Det	J.Nelson		J.Finley	C.Clifton	T.Lang	S.Wells	J.Sitton	M.Newhouse	T.Crabtree	D.Driver	M.Flynn	R.Grant	
DEFE	NSI	IVE STA	RTERS												
			<u>LDE</u>	<u>NT</u>	RDE	<u>LOLB</u>	<u>BLB</u>	MLB	ROLB	3rd CB	<u>LCB</u>	RCB	<u>ss</u>	<u>FS</u>	5th LB
9/8		NO	R.Pickett	B.Raji		C.Matthews	A.Hawk	D.Bishop	E.Walden	S.Shields	C.Woodson	T.Williams	M.Burnett	N.Collins	
9/18	at	Car	R.Pickett	B.Raji	J.Wynn	C.Matthews	A.Hawk	D.Bishop	E.Walden		C.Woodson	S.Shields	M.Burnett	N.Collins	
9/25	at	Chi	R.Pickett	B.Raji		C.Matthews	A.Hawk	D.Bishop	E.Walden	S.Shields	C.Woodson	T.Williams	C.Peprah	M.Burnett	
10/2		Den	R.Pickett	B.Raji	J.Wynn	C.Matthews	A.Hawk	D.Bishop	E.Walden		C.Woodson	T.Williams	C.Peprah	M.Burnett	
10/9	at	Atl	R.Pickett	B.Raji	J.Wynn	C.Matthews	A.Hawk	D.Bishop	E.Walden		C.Woodson	T.Williams	C.Peprah	M.Burnett	
10/16		StL	R.Pickett	B.Raji	J.Wynn	C.Matthews	A.Hawk	D.Bishop	E.Walden		C.Woodson	T.Williams	C.Peprah	M.Burnett	
10/23	at	Min	R.Pickett	B.Raji		C.Matthews	A.Hawk	D.Bishop	E.Walden	J.Bush	C.Woodson	T.Williams	C.Peprah	M.Burnett	
11/6	at	SD	R.Pickett	B.Raji		C.Matthews	A.Hawk	D.Bishop	E.Walden	S.Shields	C.Woodson	T.Williams	C.Peprah	M.Burnett	
11/14		Min	R.Pickett	B.Raji		C.Matthews	A.Hawk	D.Bishop	E.Walden	S.Shields	C.Woodson	T.Williams	C.Peprah	M.Burnett	
11/20		TB	R.Pickett	B.Raji	H.Green	C.Matthews	A.Hawk	D.Bishop	E.Walden		C.Woodson	T.Williams	C.Peprah	M.Burnett	
11/24	at	Det	R.Pickett	B.Raji		C.Matthews	A.Hawk	D.Bishop	E.Walden	S.Shields	C.Woodson	T.Williams	C.Peprah	M.Burnett	
12/4	at	NYG	R.Pickett	B.Raji	H.Green	C.Matthews	R.Francois	D.Smith	E.Walden		C.Woodson	T.Williams	C.Peprah	M.Burnett	
12/11		Oak	R.Pickett	B.Raji	H.Green	C.Matthews	R.Francois	D.Smith	E.Walden		C.Woodson	T.Williams	C.Peprah	M.Burnett	
12/18	at	KC	C.Wilson	B.Raji	H.Green	C.Matthews	A.Hawk	D.Smith	E.Walden		C.Woodson	T.Williams	C.Peprah	M.Burnett	
12/25		Chi	C.Wilson	B.Raji	H.Green	C.Matthews	A.Hawk	D.Bishop	E.Walden		C.Woodson	T.Williams	C.Peprah	M.Burnett	
1/1		Det	R.Pickett	B.Raji		B.Jones	A.Hawk	D.Bishop	F.Zombo	J.Bush	S.Shields		C.Peprah	M.Burnett	
				,											

### **INDIVIDUAL STATISTICS, OFFENSE**

<b>RUSHING</b>									J.K	uhn				A.G	reen				A.R	odge	ers			B.Sa	aine			
	No Yo	s Avg	Lg	TD:	No	<u>Yds</u>	Avg	Lg	TD No	<u>Yds</u>	Avg	Lg	TD:	No	<u>Yds</u>	Avg	Lg	<u>TD</u> :	No	Yds	Avg	Lg	TD:	No	<u>Yds</u>	Avg	Lg :	TD
9/8 NO	9 4	0 4.4	10	0 :	12	57	4.8	17t	1; 2	5	2.5	4	1 :	0	0	0.0	0	0 :	4	1	0.3	2	0 :	(F	ractio	e Squ	ad)	
9/18 at Car	6 2	5 4.2	9	0 :	9	85	9.4	40	0:1	1	1.0	1t	1:		(lı	nactive	)	:	5	13	2.6	8	0:	(F	Practic	e Squ	ad)	
9/25 at Chi	17 9	2 5.4	14	0 :	11	5	0.5	8	0 : 0	0	0.0	0	0 :		(lı	nactive	)	:	1	3	3.0	3	0 :	(F	ractio	e Squ	ad)	
10/2 Den		(Inactiv	e)	:	13	63	4.8	22	0: 1	3	3.0	3	0:	3	11	3.7	8	0:	9	36	4.0	11t	2:	(F	Practic	e Squ	ad)	
10/9 at Atl	7 1	8 2.6	9	0 :	12	40	3.3	11	0 : 0	0	0.0	0	0 :	0	0	0.0	0	0 :	1	-1	-1.0	-1	0 :	(F	Practic	e Squ	ad)	
10/16 StL	9 2	5 2.8	6	0:	13	49	3.8	15	0: 2	1	0.5	1	0 ;		(lı	nactive	)	:	7	15	2.1	9	0:	(F	ractio	e Squ	ad)	
10/23 at Min	9 2	9 3.2	8	0 :	13	75	5.8	20	0:1	1	1.0	1	0 :	0	0	0.0	0	0 :	2	8	4.0	9	0 :	(F	Practic	e Squ	ad)	
11/6 at SD	4 1	6 4.0	6	0 :	13	66	5.1	20	0: 1	2	2.0	2	0 :		(Injur	ed Res	erve)	:	8	52	6.5	25	0 :	0	0	0.0	0	0
11/14 Min	8	6.0	3	0 :	13	63	4.8	15	0:0	0	0.0	0	0:		(Injur	ed Res	erve)	:	6	21	3.5	9	0:	0	0	0.0	0	0
11/20 TB	4 1	6 4.0	5	0 :	11	38	3.5	20	0 : 1	2	2.0	2t	1 :		(Injur	ed Res	erve)	:	5	28	5.6	11	0 :	0	0	0.0	0	0
11/24 at Det	6 2	0 3.3	6	0:	4	19	4.8	12	0: 5	5	1.0	3	1:		(Injur	ed Res	erve)	:	1	-1	-1.0	-1	0:	2	10	5.0	6	0
12/4 at NYG	13 2	9 2.2	8	0 :	3	5	1.7	6	0: 2	7	3.5	5	0 :		(Injur	ed Res	erve)	:	4	32	8.0	13	0 :	6	16	2.7	5	0
12/11 Oak	10 8	5 8.5	47t	2 :		(Ir	nactive	:)	: 10	46	4.6	12	0 :		(Injur	ed Res	erve)	:	0	0	0.0	0	0 :	1	7	7.0	7	0
12/18 at KC	12 6	6 5.5	18	0 :		(Ir	nactive	:)	: 2	0	0.0	0	0 :		(Injur	ed Res	erve)	:	3	32	10.7	19	1:		(Ina	ctive)		
12/25 Chi	8 4	4 5.5	24	0 :	6	13	2.2	5	0 : 0	0	0.0	0	0 :		(Injur	ed Res	erve)	:	4	18	4.5	12	0 :	1	8	8.0	8	0
1/1 Det	12 4	8 4.0	9	0 :		(Ir	nactive	:)	: 2	5	2.5	3	0:		(Injur	ed Res	erve)	:		(1	Inactiv	e)	:	8	28	3.5	10	0
SEASON	134 55	9 4.2	47t	2 :	133	578	4.3	40	1 : 30	78	2.6	12	4 :	3	11	3.7	8	0 :	60	257	4.3	25	3 :	18	69	3.8	10	0
CAREER	924 401	6 4.3	66t	25 :	162	679	4.2	40	1 :132	405	3.1	18	10	3	11	3.7	8	0:2	249	1183	4.8	35	16.	18	69	3.8	10	0

**ADDITIONAL RUSHING:** M.Flynn 2-(-2) vs. Den (Oct. 2), 4-0, 1 TD vs. Min (Nov. 14), 3-(-2) vs. Oak (Dec. 11), 2-(-2) vs. Chi (Dec. 25), 2-0 vs. Det (Jan. 1); **R.Cobb** 1-1 at Min (Oct. 23), 1-4 at KC (Dec. 18); **T.Masthay** 1-6 vs. TB (Nov. 20); **B.Raji** 1-1, 1 TD vs. TB (Nov. 20)

PASSING		.Rodge									l.Flynn							
0/0 NO	<u>Att</u>	Com	Pct	Yds	Sk/Yd	TD	<u>Lg</u>	<u>Int</u>	Rtng	Att	Com	Pct	Yds	Sk/Yd	TD	<u>Lg</u>	<u>Int</u>	Rtng
9/8 NO	35	27	77.1	312	2/16	3	36	0	132.1					,	d Not Pl	,		
9/18 at Car	30	19	63.3	308	1/13	2	84t	0	119.9						d Not Pl			
9/25 at Chi	38	28	73.7	297	2/5	3	25	1	111.4					(Di	d Not Pl	ay)		
10/2 Den	38	29	76.3	408	2/12	4	61	1	134.5	1	0	0.0	0	0/0	0	0	1	0.0
10/9 at Atl	39	26	66.7	396	4/27	2	70t	0	117.0					(Di	d Not Pl	ay)		
10/16 StL	29	18	62.1	316	1/7	3	93t	1	119.3					(Di	d Not Pl	ay)		
10/23 at Min	30	24	80.0	335	4/28	3	79t	0	146.5					(Di	d Not Pl	av)		
11/6 at SD	26	21	80.8	247	4/15	4	64	0	145.8					(Di	d Not Pl	av)		
11/14 Min	30	23	76.7	250	3/22	4	25	0	140.3	2	2	100.0	38	0/0`	0	31	0	118.8
11/20 TB	34	23	67.6	299	2/12	3	40t	1	112.3					(Di	d Not Pl	av)		
11/24 at Det	33	22	66.7	307	2/11	2	65t	0	116.6					,	d Not Pl	3,		
12/4 at NYG	46	28	60.9	369	2/9	4	33	1	106.2						d Not Pl			
12/11 Oak	30	17	56.7	281	3/20	2	37t	1	96.7	2	0	0.0	0	1/6	0	., 0	0	39.6
12/18 at KC	35	17	48.6	235	4/22	1	41	0	80.1	-				(Di	d Not Pl	av)		
12/25 Chi	29	21	72.4	283	0/0	5	55t	Ö	142.7	0	0	0.0	0	1/1	0	0	0	0.0
1/1 Det				nactive)	0, 0	· ·	-01	ŭ		44	31	70.5	480	3/11	6	80t	1	136.4
SEASON	502	343	68.3	4643	36/219	45	93t	6	122.5	49	33	67.3	518	5/18	6	80t	2	124.8
CAREER	2113	1381	65.4	17366	160/1019	132	93t	38	104.1	132	82	62.1	1015	13/62	9	80t	5	92.8
OAILLEN	2113	1001	03.4	17300	100/1019	132	931	30	104.1	132	02	02.1	1013	10/02	9	OUL	<u> </u>	32.0

ADDITIONAL PASSING: R.Cobb 1-0-0 at NYG (Dec. 4)

RECEIVING	RECEIVING D.Driver						inley	,		:	G.,	Jenn	ings		:	J.J	ones	•		:	J.N	lelso	n		:	R.C	Cobb	,		
	No Yo	ds A	lvg L	g :	TD:	No	Yds	Avg	Lg	TD:	No	Yds	Avg	Lq	TD:	No	Yds	Avg	Lq	TD:	No	Yds	Avg	Lg T	D:	No	Yds	Avg	Lg :	TD
9/8 NO	4	41 1	0.3 1	16	0:	3	53	17.7	20	0 :	7	89	12.7	22	1:	1	1	1.0	1	0 :	6	77	12.8	36	1:	2	35	17.5	32t	1
9/18 at Car	1 1	10 1	0.0 1	10	0 :	5	68	13.6	39	0 :	2	55	27.5	49t	1:	1	15	15.0	15	0 :	1	84	84.0	84t	1 :	2	25	12.5	13	0
9/25 at Chi	0	0	0.0	0	0 :	7	85	12.1	24	3:	9	119	13.2	25	0 :	4	24	6.0	13	0:	3	40	13.3	18	0:	1	13	13.0	13	0
10/2 Den	3	20	6.7	8t	1:	3	28	9.3	16	0 :	7	103	14.7	43	1:	3	48	16.0	18	1:	5	91	18.2	50t	1 :	2	75	37.5	61	0
10/9 at Atl	1	5	5.0	5	0 :	4	67	16.8	24	0 :	4	82	20.5	39	1 :	5	140	28.0	70t	1 :	3	17	5.7	9	0 :	2	26	13.0	16	0
10/16 StL	3	25	8.3 1	12	1:	1	20	20.0	20	0 :	6	82	13.7	24	0:	1	35	35.0	35t	1:	2	104	52.0	93t	1:	1	6	6.0	6	0
10/23 at Min	1	6	6.0	6	0 :	2	13	6.5	11	1 :	7	147	21.0	79t	1 :	4	63	15.8	27	0 :	4	52	13.0	16	0 :	1	7	7.0	7	0
11/6 at SD	2	18	9.0 1	10	0:	5	44	8.8	13	1:	6	46	7.7	21	1:	1	21	21.0	21t	1:	5	105	21.0	64	1:	0	0	0.0	0	0
11/14 Min	3	36 1	2.0 2	22	0 :	3	67	22.3	31	0 :	3	32	10.7	24t	1 :	1	9	9.0	9	0 :	5	63	12.6	23	2:	3	36	12.0	19	0
11/20 TB	4	72 1	8.0 3	35	0:	1	30	30.0	30	0:	2	6	3.0	4	0:	0	0	0.0	0	0:	6	123	20.5	40t	2:	1	11	11.0	11	0
11/24 at Det	1	15 1	5.0 1	15	0 :	2	38	19.0	26	0 :	5	74	14.8	31	1:	3	94	31.3	65t	1:	4	26	6.5	15	0 :	2	21	10.5	12	0
12/4 at NYG	4	34	8.5 1	3t	2 :	6	87	14.5	24	1 :	7	94	13.4	20t	1 :	0	0	0.0	0	0 :	4	94	23.5	33	0 :	0	0	0.0	0	0
12/11 Oak	4	75 1	8.8 2	28	0 :	0	0	0.0	0	0 :	2	20	10.0	12	0 :	2	29	14.5	21	0 :	3	81	27.0	37t	1:	2	45	22.5	26	0
12/18 at KC	2	7	3.5	5	1 :	3	83	27.7	41	0 :		(	Inactiv	e)	:	2	17	8.5	9	0 :	2	29	14.5	22	0 :	4	53	13.3	16	0
12/25 Chi	2	29 1	4.5 1	18	0 :	3	20	6.7	11	1:		Ì	Inactiv	e)	:	4	50	12.5	32	2:	6	115	19.2	55t	2:	2	22	11.0	19	0
1/1 Det	2	52 2	6.0 3	5t	1 :	7	64	9.1	16	1 :		(	Inactiv	e)	:	6	89	14.8	40	0 :	9	162	18.0	58t	3 :		(1	nactive	e)	
SEASON	37 44	45 12	2.0 3	5t	6 :	55	767	13.9	41	8 :	67	949	14.2	79t	9 :	38	635	16.7	70t	7 :	68	1263	18.6 9	3t 1	15 :	25	375	15.0	61	1
CAREER	735 100	60 1	3.7 8	5t	59 :	137 1	1818	13.3	62t	15 :	389	6171	15.9	86t	49 :	187	2704	14.5	79t	20 :	168	2531	15.1 9	93t 2	21 :	25	375	15.0	61	1

### INDIVIDUAL STATISTICS, OFFENSE

RECEIVING	T.0	Crabt	ree			Α.	Quarless			R.	Taylo	r			D.	Willi	iams			R.C	Grant	t			J. \$	Starks		
	No	Yds	Avg	Lg	TD	<u>No</u>	Yds Avg	Lg	TD	: <u>No</u>	Yds	Avg	Lg	TD:	<u>No</u>	<u>Yds</u>	Avg	Lg	TD:	No	<u>Yds</u>	Avg	Lg	TD:	No	Yds Avg	Lg 1	ſD
9/8 NO	1	4	4.0	4	0	: 0	0 0.0	Ō	0	:	(1	nactive	;)	:	0	0	0.0	Ō	0 :	1	5	5.0	5	0:	0	0 0.0	Ō	0
9/18 at Car	0	0	0.0	0	0	: 0	0.0	0	0	: 0	0	0.0	0	0 :	0	0	0.0	0	0 :	3	14	4.7	8	0 :	3	30 10.0	11	0
9/25 at Chi	0	0	0.0	0	0	: 0	0.0	0	0	: 0	0	0.0	0	0 :	0	0	0.0	0	0 :	0	0	0.0	0	0:	3	9 3.0	5	0
10/2 Den	0	0	0.0	0	0	: 0	0.0	0	0	: 0	0	0.0	0	0 :	0	0	0.0	0	0 :		(	Inactiv	e)	:	5	38 7.6	16	0
10/9 at Atl	1	15	15.0	15	0	:	(Inactiv	re)		: 0	0	0.0	0	0 :	1	7	7.0	7	0 :	1	6	6.0	6	0:	2	19 9.5	11	0
10/16 StL	0	0	0.0	0	0	:	(Inactiv	re)		: 0	0	0.0	0	0 :	0	0	0.0	0	0 :	2	27	13.5	15	0:	2	17 8.5	9	0
10/23 at Min	0	0	0.0	0	0	1	21 21.0	21	0	: 0	0	0.0	0	0 :	0	0	0.0	0	0 :	0	0	0.0	0	0:	3	24 8.0	13	0
11/6 at SD	0	0	0.0	0	0	: 0	0.0	0	0	: 0	0	0.0	0	0 :	0	0	0.0	0	0 :	0	0	0.0	0	0:	1	9 9.0	9	0
11/14 Min	0	0	0.0	0	0	: 1	8 8.0	8	0	: 0	0	0.0	0	0 :	0	0	0.0	0	0 :	1	17	17.0	17	0 :	3	11 3.7	7	0
11/20 TB	2	5	2.5	5t	1	: 0	0.0	0	0	: 0	0	0.0	0	0 :		(1	nactive	)	:	0	0	0.0	0	0:	6	53 8.8	17	0
11/24 at Det	0	0	0.0	0	0	: 0	0.0	0	0	: 0	0	0.0	0	0 :		(Ì	nactive	)	:	3	20	6.7	11	0 :	0	0.0	0	0
12/4 at NYG	1	7	7.0	7	0	: 1	7 7.0	7	0	: 0	0	0.0	0	0:		(1	nactive	)	:	1	17	17.0	17	0:	0	0.0	0	0
12/11 Oak	0	0	0.0	0	0	:	(Injured Res	erve)		: 1	4	4.0	4t	1 :	0	0	0.0	0	0 :	1	13	13.0	13	0:		(Inacti	ve)	
12/18 at KC	0	0	0.0	0	0	:	(Injured Res	erve)		: 0	0	0.0	0	0:	0	0	0.0	0	0:	3	35	11.7	22	0:		(Inacti	ve)	
12/25 Chi	1	7	7.0	7	0	:	(Injured Res	erve)		: 0	0	0.0	0	0 :	0	0	0.0	0	0 :	2	34	17.0	32	0:	1	6 6.0	6	0
1/1 Det	0	0	0.0	0	0	:	(Injured Res	erve)		: 0	0	0.0	0	0 :	1	6	6.0	6	0 :	1	80	80.0	80t	1 :		(Inacti	ve)	
SEASON						21	0	: 1	4	4.0	4t	1	2	13	6.5	7	0 :	19	268	14.1	80t	1:	29	216 7.4	17	0		
CAREER	10	99	9.9	33	1	24	274 11.4	23	1	<u>: 1</u>	4	4.0	4t	1	2	13	6.5	7	0	92	726	7.9	80t	2	31	231 7.5	17	0

REC	ΈI	VING	à A.	Gre	en				J.K	uhn				В.5	Saine	į.																
			No	Υ	ds A	vg L	.g	<u>TD</u>	<u>No</u>	Yds	Avg	Lg	<u>TD</u>	: <u>No</u>	Yds	Avg	Lg	TD : N	lo Yo	ls Avg	Lg	<u>TD</u>	<u>No</u>	Yds	Avg	Lg	I	<u>D : N</u>	No Y	ds Av	g Lg	1 TD
9/8		NO	0		0	0.0	0	0	: 2	7	3.5	7	0	:	(Prac	ctice Sq	juad)	:		_	_		:		_	_		:				
9/18	at	Car			(In	active)			: 1	7	7.0	7	0	:	(Prac	ctice Sq	uad)	:					:					:				
9/25	at	Chi			(In	active)			1	7	7.0	7	0	:	(Prac	ctice Sq	uad)	:					:					:				
10/2		Den	0		0	0.0	0	0	: 1	5	5.0	5	0	:	(Prac	ctice Sq	uad)	:					:					:				
10/9	at	Atl	1		6	6.0	6	0	: 1	6	6.0	6	0	:	(Prac	ctice Sq	uad)	:					:					:				
10/16		StL			(In	active)			: 0	0	0.0	0	0	:	(Prac	ctice Sq	uad)	:					:					:				
10/23	at	Min	0		0	0.0	0	0	: 1	2	2.0	2t	1	:	(Prac	ctice Sq	uad)	:					:					÷				
11/6	at	SD		(lı	njured	Reser	ve)		1	4	4.0	4	0	: 0	0	0.0	0	0 :					:					:				
11/14		Min		(lı	njured	Reser	ve)		: 2	9	4.5	9t	1	: 0	0	0.0	0	0 :					:					:				
11/20		TB		(lı	njured	Reser	ve)		: 1	-1	-1.0	-1	0	: 0	0	0.0	0	0 :					:					:				
11/24	at	Det		(lı	njured	Reser	ve)		: 1	10	10.0	10	0	: 1	9	9.0	9	0:					:					:				
12/4	at	NYG		(lı	njured	Reser	ve)		: 0	0	0.0	0	0	: 4	29	7.3	22	0 :					:					:				
12/11		Oak		(lı	njured	Reser	ve)		: 0	0	0.0	0	0	: 2	14	7.0	7	0 :					:					:				
12/18	at	KC		(lı	njured	Reser	ve)		: 1	11	11.0	11	0	:	(	Inactive	e)	:					:					:				
12/25		Chi		(lı	njured	Reser	ve)		: 0	0	0.0	0	0	: 0	0	0.0	0	0 :					:					:				
1/1		Det		(lı	njured	Reser	ve)		: 2	10	5.0	7	0	: 3	17	5.7	7	0 :					:					:				
SEAS	ON		1		6 (	6.0	6	0	: 15	77	5.1	11	2	: 10	69	6.9	22	0 :					:					:				
CARE	ER		1		6 (	6.0	6	0	44	264	6.0	15	8	10	69	6.9	22	0 :					<u>:                                    </u>					<u>:</u>				

<u>RUSHING</u>	A.Rodgers					R.G	Gran	t							J.	Stark	S							
	First Half		Secon	d Half	:	Fir	st Ha	alf			Sec	con	d Hal	f	F	irst H	alf			Se	con	d Hal	lf	
	No Yds Avg	Lg TD	No Yds	Avg	Lg	<u>TD</u> : <u>No</u>	Yds A	Avg	Lg	TD	No Y	Yds	Avg	Lg	<u>TD</u> : No	Yds	Avg	Lg	TD	No Y	<u>Yds</u>	Avg	Lg :	TD
9/8 NO	4 1 0.3	2 0	0 0	0.0	Ō	0 : 5	26	5.2	10	0	4	14	3.5	8	0 : 5	30	6.0	17t	1	7	27	3.9	9	0
9/18 at Car	3 6 2.0	4 0	2 7	3.5	8	0: 3	14	4.7	9	0	3	11	3.7	6	0: 1	6	6.0	6	0	8	79	8.9	40	0
9/25 at Chi	0 0 0.0	0 0	1 3	3.0	3	0: 7	50	7.1	13	0	10	42	4.2	14	0 : 6	12	2.0	8	0	5	-7	-1.4	1	0
10/2 Den	5 21 4.2	11t 1	4 15	3.8	8t	1:				(li	nactive	e)			: 6	26	4.3	16	0	7	37	5.3	22	0
10/9 at Atl	0 0 0.0	0 0	1 -1	-1.0	-1	0:4	13	3.3	9	0	3	5	1.7	8	0 : 6	30	5.0	11	0	6	10	1.7	5	0
10/16 StL	2 12 6.0	9 0	5 3	0.6	5	0 : 5	17	3.4	6	0	4	8	2.0	3	0 : 3	14	4.7	15	0	10	35	3.5	10	0
10/23 at Min	0 0 0.0	0 0	2 8	4.0	9	0:4	18	4.5	8	0	5	11	2.2	4	0: 4	18	4.5	16	0	9	57	6.3	20	0
11/6 at SD	4 49 12.3	25 0	4 3	0.8	2	0 : 2	5	2.5	3	0	2	11	5.5	6	0 : 2	25	12.5	20	0	11	41	3.7	8	0
11/14 Min	5 18 3.6	9 0	1 3	3.0	3	0: 3	2	0.7	2	0	5	4	0.8	3	0: 3	7	2.3	10	0	10	56	5.6	15	0
11/20 TB	4 29 7.3	11 0	1 -1	-1.0	-1	0 : 2	8	4.0	5	0	2	8	4.0	5	0 : 4	5	1.3	2	0	7	33	4.7	20	0
11/24 at Det	0 0 0.0	0 0	1 -1	-1.0	-1	0: 1	4	4.0	4	0	5	16	3.2	6	0: 3	19	6.3	12	0	1	0	0.0	0	0
12/4 at NYG	3 26 8.7	13 0	1 6	6.0	6	0: 7	10	1.4	5	0	6	19	3.2	8	0: 3	5	1.7	6	0	0	0	0.0	0	0
12/11 Oak	0 0 0.0	0 0	0 0	0.0	0	0 : 7	75	10.7	47t	2	3	10	3.3	16	0 :				(Inac	tive)				
12/18 at KC	0 0 0.0	0 0	3 32	10.7	19	1: 6	38	6.3	18	0	6	28	4.7	13	0 :				(Inac	tive)				
12/25 Chi	1 3 3.0	3 0	3 15	5.0	12	0:3	6	2.0	3	0	5	38	7.6	24	0 : 2	5	2.5	4	0	4	8	2.0	5	0
1/1 Det		(Inactive	e)			: 10	39	3.9	9	0	2	9	4.5	6	0 :				(Inac	tive)				
SEASON	31 165 5.3	25 1	29 92	3.2	19	2 69	325	4.7	47t	2	65	234	3.6	24	0 : 48	202	4.2	20	1	85 3	376	4.4	40	0

### INDIVIDUAL STATISTICS, OFFENSE

<b>PASSING</b>	A	\.Rodg	gers																
	F	irst H	alf							s	econd	Half							
	Att	Com	Pct	Yds	Sk/Yd	TD	Lg	<u>Int</u>	Rtng	<u>Att</u>	Com	Pct	<u>Yds</u>	Sk/Yd	TD	Lg	<u>Int</u>	Rtng	
9/8 NO	24	18	75.0	227	1/8	3	36	0	143.6	11	9	81.8	85	1/8	0	22	0	98.9	
9/18 at Car	17	10	58.8	99	0/0	0	39	0	75.4	13	9	69.2	209	1/13	2	84t	0	151.4	
9/25 at Chi	21	16	76.2	185	2/5	2	24	0	134.0	17	12	70.6	112	0/0	1	25	1	83.5	
10/2 Den	21	16	76.2	227	1/9	2	50t	0	142.4	17	13	76.5	181	1/3	2	61	1	124.9	
10/9 at Atl	16	12	75.0	127	2/12	0	39	0	97.7	23	14	60.9	269	2/15	2	70t	0	130.5	
10/16 StL	15	11	73.3	234	1/7	3	93t	0	154.9	14	7	50.0	82	0/0	0	24	1	38.4	
10/23 at Min	20	17	85.0	197	2/17	1	26	0	124.4	10	7	70.0	138	2/11	2	79t	0	152.1	
11/6 at SD	14	12	85.7	97	4/15	2	16t	0	135.1	12	9	75.0	150	0/0	2	64	0	156.3	
11/14 Min	16	13	81.3	145	3/22	1	25	0	125.3	14	10	71.4	105	0/0	3	23	0	132.4	
11/20 TB	18	13	72.2	164	1/4	2	34	0	137.3	16	10	62.5	135	1/8	1	40t	1	84.1	
11/24 at Det	16	9	56.3	65	0/0	1	15	0	86.7	17	13	76.5	242	2/11	1	65t	0	137.5	
12/4 at NYG	23	13	56.5	169	1/7	2	33	1	90.7	23	15	65.2	200	1/2	2	27	0	121.6	
12/11 Oak	24	14	58.3	219	1/6	2	37t	1	99.1	6	3	50.0	62	2/14	0	28	0	86.8	
12/18 at KC	17	6	35.3	59	1/8	0	16	0	46.0	18	11	61.1	176	3/14	1	41	0	112.3	
12/25 Chi	19	14	73.7	148	0/0	2	32	0	131.1	10	7	70.0	135	0/0	3	55t	0	152.1	
1/1 Det					(Inactive)									(Inactive)					
SEASON	281	194	69.0	2362	20/120	23	93t	2	119.0	221	149	67.4	2281	16/99	22	84t	4	126.9	

<u>PASSING</u>	M.F	lynn																
	Firs	st Hal	f							Se	cond	Half						
	Att C	om	Pct	Yds Sk/Yd	TD	Lg	<u>Int</u>	Rtng	At	t	Com	Pct	Yds	Sk/Yd	TD	Lg	<u>Int</u>	Rtng
9/8 NO				(Did Not	Play)									(Did Not Play	/)			
9/18 at Car				(Did Not	Play)									(Did Not Play	/)			
9/25 at Chi				(Did Not	Play)									(Did Not Play	/)			
10/2 Den	0	0	0.0	0 0/0	0	0	0	0.0		1	0	0.0	0	0/0	0	0	1	0.0
10/9 at Atl				(Did Not	Play)									(Did Not Play	/)			
10/16 StL				(Did Not	Play)									(Did Not Play	/)			
10/23 at Min				(Did Not	Play)									(Did Not Play	/)			
11/6 at SD				(Did Not	Play)									(Did Not Play	/)			
11/14 Min	0	0	0.0	0 0/0	0	0	0	0.0		2	2	100.0	38	0/0	0	31	0	118.8
11/20 TB				(Did Not										(Did Not Play	/)			
11/24 at Det				(Did Not										(Did Not Play				
12/4 at NYG				(Did Not	Play)									(Did Not Play	/)			
12/11 Oak	0	0	0.0	0 0/0	0	0	0	0.0		2	0	0.0	0	1/6	0	0	0	39.6
12/18 at KC				(Did Not	Play)									(Did Not Play	/)			
12/25 Chi	0		0.0	0 0/0	0	0	0	0.0		)	0	0.0	0	1/1	0	0	0	27.5
1/1 Det	29		35.5	280 1/2	3	80t	1	117.0	15		12	80.0	200	2/9	3	58t	0	158.3
SEASON	29	19 6	5.5	280 1/2	3	80t	- 1	117.0	1 20	)	14	70.0	238	4/16	3	58t	- 1	128.8

RECEIVING	D.Driver <u>د</u>					J.F	Finley						G	Jennings.	;						
	First Half		Se	econd Hal	f	: Fir	st Half			Sec	cond Ha	alf	: Fi	rst Half			Se	con	d Ha	lf	
	No Yds Avg	Lg TD	No	Yds Avg	Lg	TD: No	Yds Avg	Lg	<u>TD</u>	No Y	Yds Avg	Lg	TD No	Yds Avg	Lg	TD	No 1	Yds	Avg	Lg	TD
9/8 NO	3 32 10.7	16 0	1	9 9.0	9	0: 3	53 17.7	20	0	0	0.0	0	0: 5	53 10.6	14	1	2	36	18.0	22	0
9/18 at Car	0 0 0.0	0 0	1	10 10.0	10	0: 4	51 12.8	39	0	1	17 17.0	17	0:1	6 6.0	6	0	1	49	49.0	49t	1
9/25 at Chi	0 0 0.0	0 0	0	0.0	0	0: 4	48 12.0	24	2	3	37 12.3	15	1: 7	83 11.9	19	0	2	36	18.0	25	0
10/2 Den	1 5 5.0	5 0	2	15 7.5	8t	1: 1	9 9.0	9	0	2	19 9.5	16	0: 4	85 21.3	43	1	3	18	6.0	11	0
10/9 at Atl	0 0 0.0	0 0	1	5 5.0	5	0: 1	14 14.0	14	0	3	53 17.7	24	0: 2	49 24.5	39	0	2	33	16.5	29t	1
10/16 StL	1 7 7.0	7t 1	2	18 9.0	12	0 : 1	20 20.0	20	0	0	0.0	0	0: 3	35 11.7	17	0	3	47	15.7	24	0
10/23 at Min	0 0 0.0	0 0	1	6 6.0	6	0: 1	11 11.0	11	0	1	2 2.0	2t	1 : 6	68 11.3	26	0	1	79	79.0	79t	1
11/6 at SD	2 18 9.0	10 0	0	0 0.0	0	0: 3	25 8.3	11	1	2	19 9.5	13	0: 3	20 6.7	13	0	3	26	8.7	21	1
11/14 Min	2 30 15.0	22 0	1	6 6.0	6	0: 2	36 18.0	25	0	1	31 31.0	31	0:3	32 10.7	24t	1	0	0	0.0	0	0
11/20 TB	1 5 5.0	5 0	3	67 22.3	35	0: 1	30 30.0	30	0	0	0.0	0	0 : 2	6 3.0	4	0	0	0	0.0	0	0
11/24 at Det	0 0 0.0	0 0	1	15 15.0	15	0: 1	12 12.0	12	0	1	26 26.0	26	0: 2	5 2.5	3t	1	3	69	23.0	31	0
12/4 at NYG	1 13 13.0	13t 1	3	21 7.0	7t	1: 5	63 12.6	23	1	1	24 24.0	24	0 : 3	30 10.0	18	0	4	64	16.0	20t	1
12/11 Oak	3 47 15.7	22 0	1	28 28.0	28	0 : 0	0.0	0	0	0	0.0	0	0:1	12 12.0	12	0	1	8	8.0	8	0
12/18 at KC	1 5 5.0	5 0	1	2 2.0	2t	1: 0	0.0	0	0	3	83 27.7	41	0 :			(Inac	tive)				
12/25 Chi	1 11 11.0	11 0	1	18 18.0	18	0: 3	20 6.7	11	1	0	0.0	0	0:			(Inac	tive)				
1/1 Det	1 17 17.0	17 0	1	35 35.0	35t	1: 6	60 10.0	16	0	1	4 4.0	4t	1:			(Inac	tive)				
SEASON	17 190 11.2	22 2	20	255 12.8	35t	4 : 36	452 12.6	39	5	19	315 16.6	41	3 42	484 11.5	43	4	25	465	18.6	79t	5

<b>RECEIVIN</b>	<u>G</u> J.Jones		J.Nelson		R.Cobb	
	First Half	Second	Half First Half	Second Half	First Half	Second Half
	No Yds Avg L	TD No Yds A		Lg TD No Yds Avg Lg	TD: No Yds Avg Lg TI	D No Yds Avg Lg TD
9/8 NO	0 0 0.0	0 1 1	1.0 1 0 3 45 15.0	36 1 3 32 10.7 17	0 : 2 35 17.5 32t	1 0 0 0.0 0 0
9/18 at Car	1 15 15.0	5 0 0 0	0.0 0 0:0 0.0	0 0 1 84 84.0 84t	1 : 1 12 12.0 12	0 1 13 13.0 13 0
9/25 at Chi	1 13 13.0	3 0 3 11	3.7 6 0 1 18 18.0	18 0 2 22 11.0 16	0: 1 13 13.0 13	0 0 0 0.0 0 0
10/2 Den	1 14 14.0	1 0 2 34 1	7.0 18 1; 3 66 22.0	50t 1 2 25 12.5 16	0 : 1 14 14.0 14	0 1 61 61.0 61 0
10/9 at Atl	1 8 8.0	3 0 4 132 3	3.0 70t 1 2 8 4.0	7 0 1 9 9.0 9	0:0 0 0.0 0	0 2 26 13.0 16 0
10/16 StL	1 35 35.0 3	t 1 0 0	0.0 0 0 1 93 93.0	93t 1 1 11 11.0 11	0 0 0 0.0 0	0 1 6 6.0 6 0
10/23 at Min	2 31 15.5	0 2 32 1	6.0 27 0:3 37 12.3	16 0 1 15 15.0 15	0:1 7 7.0 7	0 0 0 0.0 0 0
11/6 at SD	0 0 0.0	0 1 21 2	1.0 21t 1 2 21 10.5	16t 1 3 84 28.0 64	0:0 0 0.0 0	0 0 0 0.0 0 0
11/14 Min	0 0 0.0	0 1 9	9.0 9 0:1 7 7.0	7 0 4 56 14.0 23	2: 2 29 14.5 19	0 1 7 7.0 7 0
11/20 TB	0 0 0.0	0 0 0	0.0 0 0 5 83 16.6	34 1 1 40 40.0 40t	1 1 11 11.0 11	0 0 0 0.0 0 0
11/24 at Det	1 5 5.0	5 0 2 89 4	4.5 65t 1: 2 23 11.5	15 0 2 3 1.5 2	0: 0 0 0.0 0	0 2 21 10.5 12 0
12/4 at NYG	0 0 0.0	0 0 0	0.0 0 0: 1 33 33.0	33 0 3 61 20.3 27	0:0 0 0.0 0	0 0 0 0.0 0 0
12/11 Oak	2 29 14.5 2	1 0 0 0	0.0 0 0 3 81 27.0	37t 1 0 0 0.0 0	0: 1 19 19.0 19	0 1 26 26.0 26 0
12/18 at KC	2 17 8.5	9 0 0 0	0.0 0 0:0 0 0.0	0 0 2 29 14.5 22	0: 3 37 12.3 16	0 1 16 16.0 16 0
12/25 Chi	2 34 17.0 3	2 1 2 16	8.0 9 1 3 33 11.0	17 0 3 82 27.3 55t	2: 1 3 3.0 3	0 1 19 19.0 19 0
1/1 Det	3 29 9.7	2 0 3 60 2	0.0 40 0: 5 79 15.8	36t 2 4 83 20.8 58t	1: (lı	nactive)
SEASON	17 230 13.5 3	t 2 21 405 1	9.3 70t 5 35 627 17.9	93t 8 33 636 19.3 84t	7 14 180 12.9 32t	1 11 195 17.7 61 0

	INDIVID	UAL STATIS	STICS, DEFENS	SE		
D.Bishop	M.Burnett	J.Bush	N.Collins	R.Francois	H.Green	
9/8 NO 11 0 0-0 0-0 9/18 at Car 9 3 1-13 0-0 10/2 Den 11 2 1-8 0-0 10/16 StL 15 5 0-0 0-0 10/16 StL 15 5 0-0 0-0 10/23 at Min 11 1 0-0 0-0 11/14 Min 8 4 1-8 0-0 11/120 TB 9 0 0-0 0-0 0-0 11/24 at Det 2 2 0-0 0-0 12/11 0-1 0-1 0-1 0-1 0-1 0-1 0-1 0-1 0-1 0	PD UT A Sk Int	PD   UT   A   Sk   Int   1	PD   UT   A   Sk   Int   Int		UT A Sk I 0 0 0-0 0 0 0 0-0 0 1 1 0-0 0 0 1 0-0 0 0 1 0-0 0 0 1 0-0 0 0 1 0-0 0 0 1 0-0 0 0 1 0-0 0 1 1 0-0 0 1 1 0-0 0 1 1 0-0 0 1 1 0-0 0 1 1 0-0 0 1 1 0-0 0 1 1 0-0 0	Int PD 0-0 0 0-0 0 0-0 0 0-0 0 0-0 0 0-0 0 0-0 0 0-0 0 0-0 0 0-0 0 0-0 0 0-0 0 0-0 0 0-0 0 0-0 0 0-0 0
12/18 at KC (Inactive) 12/25 Chi 9 6 0-0 0-0 1/1 Det 6 2 0-0 0-0	4 0 0-0 0-0	1: 0 0 0-0 0-0 1: 0 0 0-0 0-0 0: 0 1 0-0 0-0 2: 1 4 0-0 1-4	0 : (Injured Reserve) 0 : (Injured Reserve) 2 : (Injured Reserve)	0 0 0-0 0-0 0 0 0 0-0 0-0 0 0 0 0-0 0-0	1 3 0-0 0	0-0 0 0-0 0 0-0 0
SEASON 109 33 5-49 0-0	2 : 83 24 1-3 3-0	14 14 71.5-13 2-39	8 9 1 0-0 0-0 1 1	15 6 0-0 2-1 3 15 6 0-0 2-1 3	,	0-0 0
D.House  UT A Sk Int	A.Hawk	M.Jennings	B.Jones	J.Lattimore	P.Lee	)-0 1
9/8 NO (Inactive) 9/18 at Car (Inactive) 9/25 at Chi (Inactive) 10/2 Den (Did Not Play) 10/16 StL (Inactive) 10/23 at Min 0 0 0 0-0 11/6 at SD (Inactive) 11/14 Min (Inactive) 11/24 at Det (Inactive)	4 1 0.5-5 0-0 1 2 0-0 0-0 3 0 0-0 0-0 5 2 0-0 0-0 5 2 0-0 0-0 7 6 1-9 0-0	PD         UT         A Sk (Intactive)           1         0         0 -0 -0 -0 -0           1         0         0 -0 -0 -0 -0           1         0         0 -0 -0 -0 -0           1         0         0 -0 -0 -0 -0           1         0         0 -0 -0 -0 -0           0         0 -0 -0 -0 -0         0 -0 -0 -0           0         0 -0 -0 -0 -0 -0         0 -0 -0 -0           0         0 -0 -0 -0 -0 -0         0 -0 -0 -0           0         0 -0 -0 -0 -0 -0         0 -0 -0 -0           1         0 -0 -0 -0 -0 -0         0 -0 -0           0         0 -0 -0 -0 -0         0 -0 -0           1         0 -0 -0 -0 -0         0 -0 -0	PD UT A Sk Int PD U 0 0 0-0 0-0 0-0 0 0 0 2 0-0 0-0 0 0 (Inactive) 0 0 0 0-0 0-0 0-0 0 0 0 0 0-0 0-0 0 0 0 0 0-0 0-	JT A Sk Int PD 0 0 0-0 0-0 0 0 0 0-0 0-0 0 0 0 0-0 0-0	0 0 0-0 0 0 0 0-0 0	PD     O   O   O   O   O   O   O   O   O

			UI	A	3K	mı	PU :	UI	Α	SK IIIL	רט :	UI	A SK	IIIL	PD	. 0	L.	А	3K	IIIL	PU :	υı	А	3K	IIIL	PU:	UI	А	3K	IIIL	PD
9/8		NO		(Inac	tive)		_ :	4	1	0.5-5 0-0	0 :		(Inac	tive)		:	Ō	0	0-0	0-0	0:	0	0	0-0	0-0	0:	0	0	0-0	0-0	0
9/18	at	Car		(Inac	tive)		:	1	2	0-0 0-0	- 1	0	0 0-0	0-0	0	: 1	)	2	0-0	0-0	0 :	0	0	0-0	0-0	0 :	0	0	0-0	0-0	0
9/25	at	Chi		(Inac	tive)		;	3	0	0-0 0-0	0 :	0	0 0-0	0-0	0	; (	)	0	0-0	0-0	0 :	0	0	0-0	0-0	0:	0	0	0-0	0-0	0
10/2		Den		(Did No	t Play	')	:	5	2	0-0 0-0	1 :	0	0 0-0	0-0	0	:		(	Inactiv	/e)	:		(li	nactive	)	:	0	0	0-0	0-0	0
10/9	at	Atl		(Inac	tive)		:	5	2	0-0 0-0	1	0	0 0-0	0-0	0	: (	)	0	0-0	0-0	0 :	0	0	0-0	0-0	0 :	0	0	0-0	0-0	0
10/16		StL		(Inac	tive)		:	7	6	1-9 0-0	0 :	0	0 0-0	0-0	0	: (	)	0	0-0	0-0	0 :	0	0	0-0	0-0	0 :	0	0	0-0	0-0	0
10/23	at	Min	0	0	0-0	0-0	0 :	5	1	0-0 0-0	0	0	0 0-0	0-0	0	: 1	0	0	0-0	0-0	0 :		(li	nactive	)	:	0	0	0-0	0-0	0
11/6	at	SD		(Inac	tive)		:	4	3	0-0 0-0	0 :	0	0 0-0	0-0	0	:	)	0	0-0	0-0	0 :		(lı	nactive	)	:	0	0	0-0	0-0	0
11/14		Min		(Inac	tive)		:	7	1	0-0 0-0	0	0	0 0-0	0-0	0	: 1	)	1	0-0	0-0	0 :		(li	nactive	)	÷	0	0	0-0	0-0	0
11/20		TB		(Inac	tive)		:	4	5	0-0 0-0	0	0	0 0-0	0-0	0	:	1	0	0-0	0-0	0 :		(lı	nactive	)	:	0	0	0-0	0-0	0
11/24	at	Det		(Inac	tive)		:	5	2	0-0 0-0	1 :	0	0 0-0	0-0	0	: 1	)	1	0-0	0-0	0 :		(lı	nactive	)	:	0	0	0-0	0-0	0
12/4	at	NYG		(Inac	tive)		:			(Inactive)	:	0	0 0-0	0-0	0	: 1	0	0	0-0	0-0	0 :		(li	nactive	)	:	0	0	0-0	0-0	0
12/11		0ak		(Inac	tive)			0	0	0-0 0-0	0 :	0	0 0-0	0-0	0	: (	)	0	0-0	0-0	0 :	0	0	0-0	0-0	0 :	0	0	0-0	0-0	0
12/18	at	KC		(Did No	t Play)	)	:	9	2	0-0 0-0	0	0	0 0-0	0-0	0	: 1	)	0	0-0	0-0	0 :	0	0	0-0	0-0	0 :	0	0	0-0	0-0	0
12/25		Chi		(Inac	tive)		:	9	3	0-0 0-0	0:	0	0 0-0	0-0	0	:	1	0	0-0	0-0	0 :	0	0	0-0	0-0	0:	0	0	0-0	0-0	0
1/1		Det	0	0	0-0	0-0	0 :	5	1	0-0 0-0	1	0	0 0-0	0-0	0	: '	4	2	1-7	0-0	0 :	0	0	0-0	0-0	0 :	0	0	0-0	0-0	0
SEAS	ON		0	0	0-0	0-0	0 :	73	31	1.5-14 0-0	5	0	0 0-0	0-0	0	: (	5	6	1-7	0-0	0 :	0	0	0-0	0-0	0 :	0	0	0-0	0-0	0
CARE	ER		0	0	0-0	0-0	0 :	217	213	10.5-79.5 8-114	34	0	0 0-0	0-0	0	: 49	9 :	31	5-32	0-0	0 :	0	0	0-0	0-0	0:	3	1	0-0	0-0	1_

C.M	atthews	M.Neal	C.Peprah	R.Pickett	B.Raji	S.Shields
9/8 NO 3	A Sk Int 2 0-0 0-0	PD UT A Sk Int (Inactive)	$\begin{array}{c ccccccccccccccccccccccccccccccccccc$	<u>D</u> <u>UT</u> <u>A</u> <u>Sk</u> <u>Int</u> <u>F</u>	PD : UT A Sk In 0-0 0-0	
9/18 at Car 4	3 1-0 0-0	1 (Inactive)	2 1 0-0 0-0	0 : 0 1 0-0 0-0	0 : 3 1 1-12 0-0	0 0 1 0 0-0 0-0 0
9/25 at Chi 4	1 0-0 0-0	0 : (Inactive)	: 4 0 0-0 0-0	1 : 1 0 0-0 0-0	0:010-0-0	0 0: 3 0 0-0 0-0 1
10/2 Den 1	2 0-0 0-0	0 (Inactive)	4 1 0-0 1-2	2 : 2 3 0-0 0-0	0 : 1 2 0-0 0-0	0 0 0 0 0-0 1-60 1
10/9 at Atl 3	1 0-0 0-0	0 : (Inactive)	: 7 1 0-0 1-8	2 : 1 4 0-0 0-0	0: 2 1 0-0 0-0	0 0: 2 0 0-0 0-0 1
10/16 StL 1	1 1-7 0-0	3 : (Inactive)	7 2 0-0 0-0	0 : 1 1 0-0 0-0	0 : 1 3 0-0 0-0	0 0: 5 1 0-0 1-0 1
10/23 at Min 6	0 1-2 0-0	1 (Inactive)	6 0 0-0 0-0	0 : 4 1 0-0 0-0	0 : 2 4 1-0 0-0	0 0 (Inactive)
11/6 at SD 1	0 0-0 0-0	0 : (Inactive)	4 2 0-0 2-116	2 : 2 4 0-0 0-0	1: 1 1 0-0 0-0	0 0 3 0 0-0 0-0 1
11/14 Min 5	1 2-20 0-0	0 (Inactive)	3 1 0-0 0-0	1 : 1 2 0-0 0-0	0 : 0 1 0-0 0-0	0 0: 0 0 0-0 0-0 0
11/20 TB 2	0 0-0 0-0	0: 0 0 0-0'0-0	0 : 5 0 0-0 0-0	1 : 3 2 0-0 0-0	0: 0 1 0-0 0-0	0 1: 2 0 0-0 0-0 0
11/24 at Det 4	1 0-0 1-7	2 : 0 0 0-0 0-0	0 : 4 0 0-0 0-0	0 : 1 3 0-0 0-0	1 : 1 1 1-3 0-0	0 0: 3 0 0-0 0-0 0
12/4 at NYG 2	1 1-0 1-38	1: 0 0 0-0 0-0	0: 6 3 0-0 0-0	1 : 2 2 0-0 0-0	0:110-000-0	0 0: 2 0 0-0 0-0 1
12/11 Oak 1	2 0-0 0-0	0 : 0 0 0-0 0-0	0: 4 2 0-0 0-0	1 : 3 1 0-0 0-0	0 : 1 1 0-0 0-0	0 0: 0 0 0-0 1-6 2
12/18 at KC 6	3 0-0 0-0	0 : 1 1 0-0 0-0	0: 6 0 0-0 0-0	1 : (Inactive)	: 1 1 0-0 0-0	0 0: 0 0 0-0 0-0 1
12/25 Chi 6	2 0-0 1-2	1 : 2 1 0-0 0-0	0: 9 1 0-0 1-21	1 (Inactive)	: 1 2 0-0 0-0	0 0: 2 1 0-0 0-0 1
1/1 Det	(Inactive)	0 0 0-0 0-0	0 : 9 2 0-0 0-0	1 : 1 2 0-0 0-0	0 : 1 2 0-0 0-0	0 0 4 1 0-0 1-2 1
SEASON 49	20 6-293-47	9 3 2 0-0 0-0	0 80 16 0-0 5-147 1	4 24 30 0-0 0-0	2 19 24 3-15 0-0	0 3 32 4 0-0 4-68 14
CAREER 146	64 29.5-185.5 4-109	18 5 5 1-9 0-0	0 140 41 0-0 6-147 2	3 392 406 9.5-45.5 0-0	33 79 66 10.5-65.5 0-0	0 6:54 9 0-0 6-68 23

D.Smith	V.So'oto	E.Walden	.Williams C.Wilson	C.Woodson
9/8 NO 0 0	$\frac{\mathbf{Sk}}{0-0}$ $\frac{\mathbf{Int}}{0-0}$ $\frac{\mathbf{PD}}{0}$ $\frac{\mathbf{UT}}{0}$ $\frac{\mathbf{A}}{0}$ $\frac{\mathbf{Sk}}{0}$ $\frac{\mathbf{Int}}{0}$	$\begin{array}{c ccccccccccccccccccccccccccccccccccc$	$\begin{array}{cccccccccccccccccccccccccccccccccccc$	$\begin{array}{cccccccccccccccccccccccccccccccccccc$
9/18 at Car 0 0	0-0 0-0 0 : (Inactive)	: 4 1 0-0 0-0 0 :		0-0 0-0 0: 6 2 0-0 2-6 2
9/25 at Chi 0 0	0-0 0-0 0 : (Inactive)	: 3 2 0-0 0-0 0 :		0-0 0-0 0: 2 1 0-0 0-0 0
10/2 Den 0 0	0-0 0-0 0 0 0 0-0 0-0	0 : 1 3 0-0 0-0 0 :	5 0 0-0 0-0 0 2 1 0	0-0 0-0 0 4 1 0-0 1-30 1
10/9 at Atl 0 0	0-0 0-0 0 : (Inactive)	: 2 3 0-0 0-0 0 :	4 0 0-0 0-0 2 2 2 2	0-0 0-0 0: 3 1 0-0 0-0 0
10/16 StL 0 0	0-0 0-0 0 : (Inactive)	: 2 2 0-0 0-0 0 :	5 2 0-0 0-0 2 : 0 1 (	0-0 0-0 0: 3 1 1-6 0-0 0
10/23 at Min 0 0	0-0 0-0 0 : 0 0 0-0 0-0	0 : 3 3 0-0 0-0 0 :		0-0 0-0 0 5 1 0-0 2-26 6
11/6 at SD 0 0	0-0 0-0 0 : (Inactive)	: 3 2 1-1 0-0 1 :	1 1 0-0 1-43 2 : 1 0 (	0-0 0-0 0: 5 1 0-0 0-0 0
11/14 Min 0 0	0-0 0-0 0 : 1 0 0-0 0-0	0 : 3 0 0-0 0-0 0 :	0 3 0-0 1-21 1 3 3 (	0-0 0-0 0 8 1 0-0 0-0 4
11/20 TB 0 0	0-0 0-0 0 : 1 0 0-0 0-0	0: 6 5 1-3 0-0 0:	9 0 0-0 2-28 2: 0 0	0-0 0-0 0: 3 2 1-5 0-0 1
11/24 at Det 4 3	0-0 0-0 0 : (Inactive)	: 7 3 0-0 0-0 0 :	1 1 0-0 0-0 3 2 1 0	0-0 0-0 0: 5 0 0-0 1-0 1
12/4 at NYG 8 1	0-0 0-0 0 ; 0 0 0-0 0-0	0 : 2 2 0-0 0-0 0 :	5 1 0-0 0-0 1 0 0	0-0 0-0 0; 5 1 0-0 0-0 0
12/11 Oak 8 4	0-0 1-11 1 : (Inactive)	: 1 4 0-0 0-0 0 :	4 1 0-0 0-0 1 1 1 1 0	0-0 0-0 0: 4 0 0-0 1-1 3
12/18 at KC 5 4	0-0 0-0 0 0 0 0-0 0-0	0 : 4 2 0-0 0-0 0 :	3 0 0-0 0-0 2 1 2 0	0-0 0-0 0 10 2 0-0 0-0 0
12/25 Chi 0 0	0-0 0-0 0 : 1 2 0-0 0-0	0: 4 2 0-0 0-0 0:	1 2 0-0 0-0 1 5 1 0	0-0 0-0 0: 3 1 0-0 0-0 1
1/1 Det 1 0	0-0 0-0 1 2 0 1-11 0-0	0 : 1 0 0-0 0-0 0 :	7 2 0-0 0-0 2 1 0 0	0-0 0-0 0 : (Inactive)
SEASON 26 12	0-0 1-11 2 5 2 1-11 0-0	0 : 50 36 3-17 0-0 2 :	51 14 0-0 4-92 24 21 14 0	-0 0-0 0 68 15 2-11 7-63 20
<u>CAREER 26 12</u>	0-0 1-11 2 5 2 1-11 0-0	0 : 69 48 6-45 0-0 3 :18	39 44 2-13 20-373 87 33 23 1	-1 O-O O: 777 165 15.5-107 54-896 196

### **INDIVIDUAL STATISTICS, DEFENSE**

		J.W	ynn					F.Z	omb	0																						
		UT	Α	Sk	Int	PD	:	UT	Α	Sk	Int	PD	UT	Α	Sk	Int	PD	UT	Α	Sk	<u>Int</u>	PD	: UT	Α	Sk	Int	PD :	UT	Α	Sk	Int	PD
9/8	NO	4	<u><b>A</b></u>	1-0	0-0	0	:		_ (lı	nactiv			: -	_				: -	_				: —	_		_	— :		_			
9/18 at	Car	3	2	0-0	0-0	0	:		(lı	nactiv	e)		:					;					:				:					
9/25 at	Chi	2	1	2-16	0-0	0	:		(lı	nactiv	e)		:					:					:				:					
10/2	Der	1 2	1	0-0	0-0	0	:		,	nactiv	,		:					:					:				:					
10/9 at	Atl	1	1	0-0	0-0	0	:			nactiv			:					:					:				:					
10/16	StL	. 0	1	0-0	0-0	0	:	4	1 `	0-0		0	:					:					:				:					
10/23 at	Mir	1 0	0	0-0	0-0	0	:		(lı	nactiv	e)							:					:				:					
11/6 at		1	1	0-0		Ō	:	1		0-0		0	:					:					:				:					
11/14	Mir	ı İ	2			Ō		-		nactiv		-	:					:									:					
11/20	TB	0	0	0-0		0	:		,	nactiv	,		:					:					:				:					
11/24 at		-	1			Õ	:		,	nactiv	,		:					:					:				:					
12/4 at		_	Ö	0-0		0	:			Not F			:					:					:				:					
12/11	Oak		3	0-0			:	3	0		0-0	0	:					:					:				:					
12/18 at		1	0			ñ	:	1	ñ	0-0		Ö	1					:					:				:					
12/25	Chi	'n	1	0-0		ñ	:	•	Ű.	nactiv		•	:					:					:				:					
1/1	Det		i	0-0		n	:	2	1 (	0-0	,	0	:					:					:				:					
SEASON		17	15	3-16		0	•	11	ά	1-7	0-0	_	•					:					:				:					
CAREER		24		4.5-26.5					26 5		0-0	-						:					:				:					
- CALLED	•			110 2010			•											•														

### **DEFENSIVE FUMBLE STATISTICS**

### **FORCED FUMBLES (12)**

N.Collins — (1) vs. New Orleans, Sept. 8 (M.Colston)
S.Shields — (1) vs. New Orleans, Sept. 8 (D.Henderson)
M.Burnett — (1) at Carolina, Sept. 18 (S.Smith)
D.Bishop — (1) vs. Denver, Oct. 2 (D.Fells)
M.Burnett — (1) vs. St. Louis, Oct. 16 (S.Jackson)
C.Woodson — (1) at San Diego, Nov. 6 (P.Rivers)
C.Matthews — (1) vs. Minnesota, Nov. 14 (C.Ponder)
C.Matthews — (1) at N.Y. Giants, Dec. 4 (E.Manning)
R.Francois — (1) vs. Oakland, Dec. 11 (M.Reece)
C.Matthews — (1) vs. Chicago, Dec. 25 (K.Bell)
C.Peprah — (1) vs. Chicago, Dec. 25 (K.Bell)
D.Bishop — (1) vs. Detroit, Jan. 1 (K.Smith)

### **FUMBLE RECOVERIES (6)**

T.Williams — (1) vs. New Orleans, Sept. 8 (M.Colston) C.Woodson — (1) at Carolina, Sept. 18 (S.Smith) M.Burnett — (1) vs. Denver, Oct. 2 (D.Fells) B.Raji — (1) at N.Y. Giants, Dec. 4 (E.Manning) E.Walden — (1) vs. Oakland, Dec. 11 (M.Reece) M.Burnett — (1) vs. Detroit, Jan. 1 (K.Smith)

### **INDIVIDUAL STATISTICS, DEFENSE**

### **QUARTERBACK SACKS (29-192)**

```
New Orleans:
                                             E.Walden 1-13. J.Wvnn 1-0. J.Bush 0.5-5. A.Hawk 0.5-5
9/8
                                 (3-23)
9/18
                                             D.Bishop 1-13, M.Burnett 1-3, C.Matthews 1-0, B.Raji 1-12
                     Carolina:
                                  (4-28)
                                 (3-24)
9/25
                     Chicago:
                                             J.Wynn 2-16, J.Bush 1-8
        at
10/2
                      Denver:
                                  (1-8)
                                             D.Bishop 1-8
10/10
        at
                      Atlanta:
                                  (1-11)
                                             D.Bishop 1-11
10/17
                    St. Louis:
                                 (3-22)
                                             A.Hawk 1-9, C.Matthews 1-7, C.Woodson 1-6
                                 (2-2)
(2-10)
                                            C.Matthews 1-2, B.Raji 1-0
10/24
        at
                   Minnesota:
                                             D.Bishop 1-9, E.Walden 1-1
11/6
                   San Diego:
11/14
                   Minnesota:
                                  (3-28)
                                             C.Matthews 2-20, D.Bishop 1-8
                                 (2-8)
11/20
                  Tampa Bay:
                                             E.Walden 1-3, C.Woodson 1-5
11/24
                       Detroit:
                                  (1-3)
                                             B.Raji 1-3
        at
                                             C.Matthews 1-0
12/4
        at
                  N.Y. Giants:
                                  (1-0)
12/11
                     Oakland:
                                  (1-7)
                                             F.Zombo 1-7
12/18
                                  (0-0)
        at
                  Kansas City:
                                             (none)
                     Chicago:
12/25
                                 (0-0)
                                             (none)
                      Detroit:
                                  (2-18)
                                             B.Jones 1-7, V.So'oto 1-11
```

SEASON TOTALS: (29-192) C.Matthews 6-29, D.Bishop 5-49, B.Raji 3-15, E.Walden 3-17, J.Wynn 3-16, C.Woodson 2-11, J.Bush 1.5-13, A.Hawk 1.5-14, M.Burnett 1-3, B.Jones 1-7, V.So'oto 1-11, F.Zombo 1-7

### **QUARTERBACK HITS (129)**

```
C.Matthews 5, E.Walden 2, D.Bishop 1, B.Raji 1, J.Wynn 1
9/8
                  New Orleans:
                                    (10)
9/18
                       Carolina:
                                                C.Matthews 3, E.Walden 2
                                     (13)
                                                C.Matthews 6, B.Raji 2, E.Walden 2, J.Wynn 2, D.Bishop 1
9/25
         at
                        Chicago:
                                                C.Matthews 4, E.Walden 2
10/2
                        Denver:
                                     (6)
                                                C.Matthews 4, E.Walden 4, J.Bush 1, A.Hawk 1, B.Raji 1
C.Matthews 4, A.Hawk 1, E.Walden 1
10/10
         at
                         Atlanta:
                                     (11)
10/17
                       St. Louis:
10/24
                                                E.Walden 4, C.Matthews 3, A.Hawk 1
        at
                     Minnesota:
                                     (8)
                                                E.Walden 6, C.Matthews 4, A.Hawk 1, B.Raji 1, F.Zombo 1
D.Bishop 3, C.Matthews 3, C.Woodson 2, A.Hawk 1
                     San Diego:
11/6
         at
                                    (13)
(9)
11/14
                     Minnesota:
                                                C.Matthews 4, A.Hawk. 2, D.Bishop 1, E.Walden 1, C.Woodson 1
11/20
                    Tampa Bay:
11/24
                                                 C.Matthews 5, E.Walden 3, M.Neal 2, B.Raji 1, D.Smith 1
         at
                         Detroit:
                                     (12)
                                                C.Matthews 5, B.Raji 3, E.Walden 3, J.Wynn 1
12/4
                    N.Y. Giants:
         at
12/11
                       Oakland:
                                    (4)
(3)
(3)
                                                B.Jones 1, C.Matthews 1, J.Wynn 1, F.Zombo 1
                                                M.Burnett 1, C.Matthews 1, B.Raji 1
12/18
         at
                    Kansas City:
                       Chicago:
12/25
                                                C.Matthews 1, V.So'oto 1, T.Williams 1
                                                V.So'oto 2, D.Bishop 1, B.Jones 1, C.Wilson 1
                         Detroit:
```

SEASON TOTALS: (129) C.Matthews 53, E.Walden 30, B.Raji 10, D.Bishop 7, A.Hawk 7, J.Wynn 5, V.So'oto 3, C.Woodson 3, B.Jones 2, M.Neal 2, F.Zombo 2, M.Burnett 1, J.Bush 1, D.Smith 1,T.Williams 1

### **PASSES DEFENSED (123)**

```
9/8
                     New Orleans:
                                                         Ś.Shields 3, B.Raji 2, J.Bush 1, E.Walden 1, T.Williams 1, C.Woodson 1
                                          (8)
(7)
                                                         M.Burnett 2, C.Woodson 2, J.Bush 1, N.Collins 1, A.Hawk 1, C.Matthews 1
M.Burnett 2, T.Williams 2, J.Bush 1, C.Peprah 1, S.Shields 1
9/18
                           Carolina:
9/25
                            Chicago:
          at
10/2
                            Denver:
                                          (6)
                                                         C.Peprah 2, M.Burnett 1, A.Hawk 1, S.Shields 1, C.Woodson 1
                                                         C.Peprah 2, T.Williams 2, J.Bush 1, A.Hawk 1, S.Shields 1
C.Matthews 3, T.Williams 2, S.Shields 1
10/10
                             Atlanta:
          at
10/17
                          St. Louis:
                                                         C.Woodson 6, J.Bush 2, T.Williams 2, C.Matthews 1
          at
                        Minnesota:
                                          (11)
10/24
                                                         C.Peprah 2, T.Williams 2, D.Bishop 1, M.Burnett 1, R.Pickett 1, S.Shields 1, E.Walden 1
11/6
                         San Diego:
11/14
                        Minnesota:
                                           (8)
                                                         C.Woodson 3, T.Williams 2, D.Bishop 1, M.Burnett 1, C.Peprah 1
                                                         T.Williams 2, C.Peprah 1, B.Raji 1, C.Woodson 1
11/20
                       Tampa Bay:
                                                         T.Williams 3, C.Matthews 2, R.Francois 1, A.Hawk 1, R.Pickett 1, C.Woodson 1 M.Burnett 3, R.Francois 1, C.Matthews 1, C.Peprah 1, S.Shields 1, T.Williams 1
                                           (9)
11/24
          at
                             Detroit:
12/4
                       N.Y. Giants:
                                          (8)
          at
                                                         C.Woodson 3, S.Shields 2, M.Burnett 1, R.Francois 1, C.Peprah 1, D.Smith 1, T.Williams 1
12/11
                           Oakland:
                                           (10)
                                          (5)
(5)
                                                        T.Williams 2, M.Burnett 1, C.Peprah 1, S.Shields 1
C.Matthews 1, C.Peprah 1, S.Shields 1, T.Williams 1, C.Woodson 1
T.Williams 2, M.Burnett 2, J.Bush 2, A.Hawk 1, C.Peprah 1, S.Shields 1, D.Smith 1
12/18
          at
                       Kansas City:
12/25
                           Chicago:
                                          (10)
                             Detroit:
```

SEASON TOTALS: (123) T.Williams 24, C.Woodson 20, M.Burnett 14, C.Peprah 14, S.Shields 14, C.Matthews 9, J.Bush 8, A.Hawk 5, R.Francois 3, B.Raji 3, D.Bishop 2, R.Pickett 2, D.Smith 2, E.Walden 2, N.Collins 1

### **INDIVIDUAL STATISTICS, SPECIAL TEAMS**

PUN	ITI	NG	٦	Γ.Mast	thay					
			No	<u>Yds</u>	Avg	<u>TB</u>	<u>In20</u>	Lg	Bk	Net
9/8		NO	4	170	42.5	1	0	52	0	14.5
9/18	at	Car	3	116	38.7	0	1	47	0	35.0
9/25	at	Chi	6	229	38.2	0	1	47	0	33.2
10/2		Den	1	49	49.0	0	0	49	0	49.0
10/9	at	Atl	2	85	42.5	0	1	43	0	41.0
10/16		StL	5	222	44.4	1	1	67	0	29.2
10/23	at	Min	3	178	59.3	0	3	65	0	55.3
11/6	at	SD	2	108	54.0	0	0	55	0	42.5
11/14		Min	2	99	49.5	0	0	52	0	43.0
11/20		TB	3	163	54.3	1	1	63	0	42.3
11/24	at	Det	5	207	41.4	1	4	55	0	37.8
12/4	at	NYG	5	221	44.2	0	4	55	0	44.2
12/11		0ak	1	40	40.0	0	0	40	0	40.0
12/18	at	KC	5	267	53.4	0	3	71	0	46.2
12/25		Chi	4	176	44.0	0	3	51	0	42.3
1/1		Det	4	176	44.0	0	1	51	0	42.0
SEAS	ON		55	2506	45.6	4	23	71	0	38.6
CARE	ER		126	5620	44.6	9	48	71	0	38.0

KIC	KII	٧G	М.	Crosby				
				•			ickof	
			FG	PAT	Pts	No. Ret	тв	TB Pct
9/8		NO	0/0	6/6	6	3	4	57.1
9/18	at	Car	3/3	3/3	12	5	2	28.6
9/25	at	Chi	2/2	3/3	9	3	3	50.0
10/2		Den	0/0	7/7	7	5	2	28.6
10/9	at	Atl	4/4	1/1	13	1	6	85.7
10/16		StL	1/1	3/3	6	2	3	66.7
10/23	at	Min	4/4	3/3	15	3	4	57.1
11/6	at	SD	1/1	6/6	9	3	5	62.5
11/14		Min	1/1	6/6	9	4	4	50.0
11/20		TB	0/1	5/5	5	6	0	0.0
11/24	at	Det	2/2	3/3	9	4	1	16.7
12/4	at	NYG	1/2	5/5	8	5	1	16.7
12/11		Oak	4/4	4/5	16	3	7	70.0
12/18	at	KC	0/1	2/2	2	1	1	50.0
12/25		Chi	0/0	5/5	5	5	1	16.7
1/1		Det	1/2	6/6	9	4	5	25.0
SEAS CARE			24/28 131/165	68/69 256/258	140 649	57 355	49 96	46.2 20.9

### ONSIDE KICK RECOVERIES OWN KICKS (1/2)

Success – J.Nelson vs. Den (Oct. 2)

Failed - M.Crosby kick out of bounds at KC (Dec. 18)

### **OPPONENT KICKS (1/8)**

Success – D.Stuckey at SD (Nov. 6) Failed – D.Driver vs. NO (Sept. 8)

Failed – D.Driver vs. NO (Sept. 8) Failed – D.Driver at Car (Sept. 18)

Failed – M.Koenen (Illegal Touch) vs. TB (Nov. 20)

Failed – J.Kuhn vs. TB (Nov. 20)

Failed - D.Driver at Detroit (Nov. 24)

Failed - R.Gould kick out of bounds vs. Chi (Dec. 25)

Failed – R.Gould kick out of bounds vs. Chi (Dec. 25)

KIC	KC	)FF	F	.Cobl	b								
RET	'UI	RNS	No	Yds	Avg	Lg	TD	No	Yds	Avg	Lg	TD	
9/8		NO	2	135	67.5	108t	1	:					
9/18	at	Car	2	48	24.0	30	0	:					
9/25	at	Chi	0	0	0.0	0	0	:					
10/2		Den	2	59	29.5	30	0	;					
10/9	at	Atl	3	67	22.3	23	0	:					
10/16		StL	1	16	16.0	16	0	:					
10/23	at	Min	3	71	23.7	31	0	:					
11/6	at	SD	5	128	25.6	30	0	:					
11/14		Min	2	76	38.0	55	0	:					
11/20		TB	3	51	17.0	21	0	:					
11/24	at	Det	2	45	22.5	26	0	:					
12/4	at	NYG	3	76	25.3	36	0	:					
12/11		Oak	2	67	33.5	50	0	:					
12/18	at	KC	3	68	22.7	27	0	:					
12/25		Chi	1	34	34.0	34	0	:					
1/1		Det			(Inactive	e)		:					
SEAS	ON		34	941	27.7	108t	1	:					
CARE	ER		34	941	27.7	108t	1	:					

ADDITIONAL KICKOFF RETURNS: D.Driver 1-5 at Car (Sept. 18), T.Crabtree 1-11 vs. StL (Oct. 16), C.Woodson 1-9 at SD (Nov. 6), B.Saine 2-40 vs. Det (Jan. 1), P.Lee 1-(-1) vs. Det (Jan. 1)

PUNT		R	.Cobl	<b>b</b>								
<b>RETUI</b>	RNS	No	Yds	Avg	FC	Lg	TD: No	Yds	Avg	FC	Lg	TD
9/8	NO	1	5	5.0	0	5	0 :		_		_	
9/18 at	Car	0	0	0.0	2	0	0 :					
9/25 at	Chi	5	39	7.8	2	17	0 :					
10/2	Den	2	7	3.5	0	7	0 :					
10/9 at	Atl	2	4	2.0	3	3	0 :					
10/16	StL	0	0	0.0	2	0	0 :					
10/23 at	Min	2	42	21.0	2	42	0:					
11/6 at	SD	1	11	11.0	0	11	0 :					
11/14	Min	4	80	20.0	0	80t	1 :					
11/20	TB	2	69	34.5	1	55	0 ;					
1/24 at	Det	1	-2	-2.0	1	-2	0 :					
2/4 at	NYG	2	6	3.0	2	5	0 :					
12/11	0ak	2	26	13.0	0	16	0 :					
12/18 at	KC	1	0	0.0	1	0	0:					
12/25	Chi	1	8	8.0	1	8	0 :					
1/1	Det		(	Inactive	)		<u>:</u>					
SEASON		26	295	11.3	18	80t	1					
CAREER		26	295	11.3	18	80t	1					

ADDITIONAL PUNT RETURNS: J.Bush 1-0 vs. Det (Jan. 1)

### **SPECIAL TEAMS FUMBLE STATISTICS**

FORCED FUMBLES (2)

T.Crabtree – vs. TB, Nov. 20 (P.Parker) E.Walden – vs. Det, Jan. 1 (S.Logan) **FUMBLE RECOVERIES (1)** 

M.Crosby - vs. Det, Jan. 1 (S.Logan)

### **BLOCKED KICKS**

**BLOCKED PUNTS** 

**BLOCKED FIELD GOALS** 

**BLOCKED PATs** 

PACKERS (0)

(1) vs. Oakland, Dec. 11 (D.Bryant)

### **DRIVE STATISTICS**

PACKERS SCORING DRIVES (game-by-game)

PAC	KERS SCOP	RING DE	KIVES	(gam	jame)	ne)					
<u>Date</u>	<u>Opponent</u>	<u>Plays</u>	<u>Yards</u>	Time	Result	Qtr	Scoring Play	<b>Quarterback</b>			
9/8	New Orleans	9	76	4:52	TD	1	Rodgers 7 pass to G.Jennings	Rodgers			
9/8 9/8	New Orleans New Orleans	6 6	36 80	3:05	TD TD	1 1	Rodgers 3 pass to Nelson	Rodgers			
9/8	New Orleans	14	80	3:20 6:38	TD	2	Rodgers 32 pass to Cobb Starks 17 run	Rodgers Rodgers			
9/8	New Orleans	12	93	6:12	TD	4	Kuhn 1 run	Rodgers			
9/18	at Carolina	11	80	4:50	TD	2	Kuhn 1 run	Rodgers			
9/18	at Carolina	5	80	2:37	TD	3	Rodgers 49 pass to G.Jennings	Rodgers			
9/18	at Carolina	4	1	1:19	FG	3	Crosby 37 field goal	Rodgers			
9/18 9/18	at Carolina at Carolina	8 7	67 33	3:31 4:23	FG FG	3 3	Crosby 19 field goal Crosby 34 field goal	Rodgers			
9/18	at Carolina	2	96	0:55	TD	4	Rodgers 84 pass to Nelson	Rodgers Rodgers			
9/25	at Chicago	8	80	3:35	TD	1	Rodgers 6 pass to Finley	Rodgers			
9/25	at Chicago	7	60	3:43	TD	2	Rodgers 7 pass to Finley	Rodgers			
9/25	at Chicago	11	61	6:21	FG	2	Crosby 37 field goal	Rodgers			
9/25	at Chicago	8	53	4:29	FG	3	Crosby 28 field goal	Rodgers			
9/25	at Chicago Denver	6 6	44 79	3:14 3:14	TD TD	4 1	Rodgers 10 pass to Finley	Rodgers			
10/2	Denver	7	53	3:32	TD	2	Rodgers 50 pass to Nelson Rodgers 11 run	Rodgers Rodgers			
10/2	Denver	10	80	2:57	TD	2	Rodgers 17 pass to G.Jennings	Rodgers			
10/2	Denver	12	80	6:34	TD	3	Rodgers 8 run	Rodgers			
10/2	Denver	5	86	3:25	TD	3	Rodgers 16 pass to J.Jones	Rodgers			
10/2	Denver	8	46	4:09	TD	4	Rodgers 8 pass to Driver	Rodgers			
10/9	at Atlanta	13	70	7:00	FG	2	Crosby 32 field goal	Rodgers			
10/9 10/9	at Atlanta at Atlanta	8 8	27 45	4:14 3:13	FG FG	2 3	Crosby 35 field goal Crosby 56 field goal	Rodgers Rodgers			
10/9	at Atlanta	1	70	0:11	TD	3	Rodgers 70 pass to J.Jones	Rodgers			
10/9	at Atlanta	7	68	2:21	TD	4	Rodgers 29 pass to G.Jennings	Rodgers			
10/9	at Atlanta	12	66	6:22	FG	4	Crosby 30 field goal	Rodgers			
10/16		9	49	4:17	FG	1	Crosby 32 field goal	Rodgers			
	St. Louis	5	59	1:25	TD	2	Rodgers 35 pass to J.Jones	Rodgers			
	St. Louis	1	93	0:13	TD TD	2	Rodgers 93 pass to Nelson	Rodgers			
10/16	St. Louis at Minnesota	11 9	67 91	4:43 5:24	TD	2 1	Rodgers 7 pass to Driver Rodgers 2 pass to Kuhn	Rodgers Rodgers			
10/23	at Minnesota	11	59	6:48	FG	2	Crosby 39 field goal	Rodgers			
10/23	at Minnesota	7	53	0:55	FG	2	Crosby 45 field goal	Rodgers			
10/23	at Minnesota	2	80	0:51	TD	3	Rodgers 79 pass to G.Jennings	Rodgers			
10/23	at Minnesota	4	32	2:19	TD	3	Rodgers 2 pass to Finley	Rodgers			
10/23	at Minnesota	8	39	4:44	FG	3	Crosby 24 field goal	Rodgers			
	at Minnesota	<u>4</u> 8	-5 63	1:59	FG	3	Crosby 58 field goal	Rodgers			
11/6 11/6	at San Diego at San Diego	o 12	74	4:52 5:30	TD TD	1 2	Rodgers 5 pass to Finley Rodgers 16 pass to Nelson	Rodgers Rodgers			
11/6	at San Diego	11	51	6:35	FG	3	Crosby 47 field goal	Rodgers			
11/6	at San Diego	7	73	3:58	TD	4	Rodgers 21 pass to J.Jones	Rodgers			
11/6	at San Diego	3	68	1:04	TD	4	Rodgers 4 pass to G.Jennings	Rodgers			
11/14	Minnesota	11	70	4:53	TD	1	Rodgers 24 pass to G.Jennings	Rodgers			
	Minnesota	9	51	4:10	FG	2	Crosby 25 field goal	Rodgers			
	Minnesota Minnesota	8 5	69 50	4:15 2:20	TD TD	3 3	Rodgers 17 pass to Nelson	Rodgers			
	Minnesota	າ 11	50 59	5:30	TD	3 4	Rodgers 9 pass to Kuhn Rodgers 4 pass to Nelson	Rodgers Rodgers			
	Minnesota	9	66	6:03	TD	4	Flynn 3 run	Flynn			
	Tampa Bay	15	88	8:27	TD	1	Raji 1 run	Rodgers			
	Tampa Bay	5	49	2:11	TD	2	Rodgers 5 pass to Crabtree	Rodgers			
	Tampa Bay	4	38	1:54	TD	2	Rodgers 5 pass to Nelson	Rodgers			
	Tampa Bay	8	85 46	5:25	TD TD	4	Kuhn 2 run	Rodgers			
11/20 11/24	Tampa Bay at Detroit	3 2	13	1:30	TD	2	Rodgers 40 pass to Nelson Rodgers 3 pass to G.Jennings	Rodgers Rodgers			
	at Detroit	11	77	5:54	TD	3	Kuhn 1 run	Rodgers			
11/24	at Detroit	1	65	:11	TD	3	Rodgers 65 pass to J.Jones	Rodgers			
11/24	at Detroit	6	16	3:41	FG	3	Crosby 35 field goal	Rodgers			
11/24	at Detroit	10	53	5:42	FG	4	Crosby 32 field goal	Rodgers			
12/4 12/4	at N.Y. Giants	6 11	64 80	2:56	TD TD	1 2	Rodgers 12 pass to Finley Rodgers 13 pass to Driver	Rodgers			
12/4	at N.Y. Giants at N.Y. Giants	10	80	5:34 5:10	TD	3	Rodgers 20 pass to G.Jennings	Rodgers Rodgers			
12/4	at N.Y. Giants	8	57	3:34	TD	4	Rodgers 7 pass to Driver	Rodgers			
12/4	at N.Y. Giants	5	68	0:58	FG	4	Crosby 31 field goal	Rodgers			
12/11	Oakland	1	52	0:14	TD	1	Grant 47 run	Rodgers			
12/11	Oakland	10	80	3:45	TD	1	Rodgers 4 pass to Taylor	Rodgers			
	Oakland	8	58	4:20	FG	2	Crosby 34 field goal	Rodgers			
	Oakland	5 4	84	2:13	TD	2	Rodgers 37 pass to Nelson Grant 6 run	Rodgers			
	Oakland Oakland	5	25 27	1:25 2:19	TD FG	2 3	Crosby 38 field goal	Rodgers Rodgers			
	Oakland	9	49	4:44	FG	3	Crosby 49 field goal	Rodgers			
	Oakland	6	26	2:28	FG	4	Crosby 33 field goal	Flynn			
12/18		6	54	2:21	TD	3	Rodgers 2 pass to Driver	Rodgers			
	at Kansas City	9	80	2:49	TD	4	Rodgers 8 run	Rodgers			
	Chicago	9	80	4:54	TD	1	Rodgers 2 pass to Finley	Rodgers			
	Chicago	7	65 80	1:40	TD	2	Rodgers 2 pass to J.Jones	Rodgers			
12/25 12/25	Chicago Chicago	4 12	80 75	1:33 6:27	TD TD	3 3	Rodgers 55 pass to Nelson Rodgers 7 pass to J.Jones	Rodgers Rodgers			
12/25	Chicago	3	33	1:02	TD	3 4	Rodgers 2 pass to Nelson	Rodgers			
1/1	Detroit	15	64	5:39	FG	1	Crosby 22 field goal	Flynn			
1/1	Detroit	7	48	4:01	TD	1	Flynn 7 pass to Nelson	Flynn			
1/1	Detroit	2	80	:18	TD	2	Flynn 80 pass to Grant	Flynn			
1/1	Detroit	4	79	2:16	TD	2	Flynn 36 pass to Nelson	Flynn			
1/1	Detroit	4	80	2:07	TD	3	Flynn 58 pass to Nelson	Flynn			
1/1 1/1	Detroit Detroit	7 8	69 80	4:40 1:29	TD TD	4 4	Flynn 35 pass to Driver Flynn 4 pass to Finley	Flynn Flynn			
1/ 1	Dottoit	U	00	1.23	טו	4	riyiiii <del>-</del> pass to riiliey	ГІУПП			

Oppo TD	
TD	
	FG
0	0
0	0
2	0
1	2
2	1
0	2
3	5
8	5
11	7
10	0
3	0
40	22
	1 2 0 3 8 11 10 3

Possessions at a glance

		Avg.	*3-Plays	Snaps/
Reg. Season	No.	<u>Snaps</u>	& Out	<u>TD</u>
Packers	181	5.5	27	14.1
Opponent	183	5.7	32	25.6
* loce if turnover	no firet	downe or coore		

**Game-Opening Drives** 

Packers Opponent											
Game			Pts	FD	Yds	Pts	FD	Yds			
9/8		NO	7	4	76	0	0	15			
9/18	at	Car	0	0	0	7	6	85			
9/25	at	Chi	7	6	80	0	1	18			
10/2		Den	0	1	56	0	0	5			
10/9	at	Atl	0	3	46	7	6	80			
10/16		StL	3	3	49	0	2	51			
10/23	at	Min	7	6	91	7	2	73			
11/6	at	SD	7	4	63	7	5	80			
11/14		Min	7	4	70	0	0	8			
11/20		TB	7	5	88	0	1	29			
11/24	at	Det	0	2	35	0	2	29			
12/4	at	NYG	0	2	28	7	2	79			
12/11		0ak	7	1	52	0	2	37			
12/18	at	KC	0	2	38	3	5	79			
12/25		Chi	7	4	80	0	3	55			
1/1		Det	0	1	15	7	2	35			
SEASO	N		59	48	867	45	39	758			

### Second-Half Opening Drives Packers Op

	Opp	onen	L					
Game	2		<u>Pts</u>	FD	<u>Yds</u>	<u>Pts</u>	FD	Yds
9/8		NO	0	0	7	3	5	60
9/18	at	Car	7	2	80	0	0	1
9/25	at	Chi	0	0	-1	0	0	-9
10/2		Den	7	6	71	0	3	67
10/9	at	Atl	0	0	4	0	2	21
10/16		StL	0	3	37	0	1	32
10/23	at	Min	7	1	80	0	0	5
11/6	at	SD	3	3	51	7	6	84
11/14		Min	7	3	69	0	1	5
11/20		TB	0	1	31	3	4	57
11/24	at	Det	7	6	77	0	2	37
12/4	at	NYG	7	5	80	7	3	71
12/11		Oak	3	1	27	7	5	80
12/18	at	KC	0	1	22	0	0	4
12/25		Chi	7	2	80	7	3	71
1/1		Det	0	0	9	0	2	62
SEAS	NC		55	34	724	34	38	648

### **DRIVE STATISTICS**

### **YARDS-GAINED ANALYSIS**

			1st Down 2nd Down			3rd Down		4th Down		Season		By Quarter				By Half						
	<u>Att</u>	<u>Yds</u>	Avg	Att	Yds	Avg	<u>Att</u>	<u>Yds</u>	Avg	Att	<u>Yds</u>	Avg	<u>Att</u>	<u>Yds</u>	Avg	<u>1st</u>	2nd	3rd	<u>4th</u>	<u>1st</u>	2nd	OT
Packers	461	2898	6.3	330	2140	6.5	189	1387	7.3	8	57	7.1	988	6482	6.6	1474	1767	1843	1398	3241	3241	-
Opponents	497	3391	6.8	341	1952	5.7	195	1200	6.2	16	42	2.6	1049	6585	6.3	1660	1608	1396	1921	3268	3317	-

### **DRIVE ENGINEERING, REGULAR SEASON**

	Drives	Drives ended by										
QB	Started	TD	FG	MFG	<u>PUNT</u>	BLK	DOWN	TO	SAF	CLK	<u>Yielded</u>	
A.Rodgers	154	56	21	3	49	0	4	8	0	13	421	
M.Flynn	27	7	3	1	6	0	0	3	2	5	58	
Packers	181	63	24	4	55	0	4	11	2	18	479	
Opponents	183	40	22	5	58	0	12	37	0	9	325	

### **RED-ZONE EFFICIENCY**

	<u>Packers</u>	Opponen
Times Penetrated Opponent 20	66	56
Total Scores	62	48
Touchdowns	43	31
Field Goals-Attempts	19-20	17-17
Touchdown Percentage	651	.554
Scoring Percentage	939	.857
Turnovers	1	3
Downs	1	4
Missed Field Goals	1	0
Time Ran Out	1	1
Ended Not Trying To Score	0	0
Scores From Outside 20	21	13
Touchdowns	20	9
Field Goals	5	5

### **AVERAGE FIELD POSITION**

AVERMOETTEED TOOTTON		
Season	<u>Packers</u>	Opponent
Drives Started	165	169
Average Field Position	.GB31	OPP25
Drives Started in Plus Territory	28	9
Scores	18	5
Touchdowns	10	4
Field Goals	8	1
Missed Field Goals	1	0
Punts	2	0
Turnovers	2	2
Turnover on Downs	0	2
Ran Out Clock	5	0
Drives Started Inside/At Own 20	34	39

### **GOAL-TO-GO SITUATIONS, REGULAR SEASON**

Summary				GTG Plays						
	Total	TD	Pct	FG	MFG	TO	CLK	Plays	TD	Pct
Packers	35	28	.800	5	0	1	1	75	28	.373
Opponents	34	26	.765	6	0	1	1	78	26	.333

### **MISCELLANEOUS**

### **WEEKLY INACTIVES**

9/8		New Orleans:	D.House, M.Jennings, M.Neal, D.Sherrod, V.So'oto, R.Taylor, F.Zombo
9/18	at	Carolina:	A.Green, D.House, M.Neal, D.Sherrod, V.So'oto, T.Williams, F.Zombo
9/25	at	Chicago:	N.Collins, A.Green, D.House, M.Neal, D.Sherrod, V.So'oto, F.Zombo
10/2		Denver:	B.Bulaga, N.Collins, R.Grant, B.Jones, J.Lattimore, M.Neal, F.Zombo
10/9	at	Atlanta:	B.Bulaga, N.Collins, D.House, M.Neal, A.Quarless, V.So'oto, F.Zombo
10/16		St. Louis:	C.Clifton, R.Francois, A.Green, D.House, M.Neal, A.Quarless, V.So'oto
10/23	at	Minnesota:	C.Clifton, R.Dominguez, R.Francois, J.Lattimore, M.Neal, S.Shields, F.Zombo
11/6	at	San Diego:	C.Clifton, R.Dominguez, R.Francois, D.House, J.Lattimore, M.Neal, V.So'oto
11/14		Minnesota:	C.Clifton, R.Dominguez, R.Francois, D.House, J.Lattimore, M.Neal, F.Zombo
11/20		Tampa Bay:	C.Clifton, R.Dominguez, R.Francois, D.House, J.Lattimore, D.Williams, F.Zombo
11/24	at	Detroit:	C.Clifton, R.Dominguez, D.House, J.Lattimore, V.So'oto, D.Williams, F.Zombo
12/4	at	N.Y. Giants:	D.Bishop, C.Clifton, A.Hawk, D.House, J.Lattimore, J.Sitton, D.Williams
12/11		Oakland:	D.Bishop, C.Clifton, G.Harrell, D.House, J.Sitton, V.So'oto, J.Starks
12/18	at	Kansas City:	D.Bishop, C.Clifton, G.Harrell, G.Jennings, R.Pickett, B.Saine, J.Starks
12/25		Chicago:	B.Bulaga, C.Clifton, G.Harrell, D.House, G.Jennings, R.Pickett, F.Zombo
1/1		Detroit:	B.Bulaga, R.Cobb, G.Jennings, C.Matthews, A.Rodgers, J.Starks, C.Woodson

SEASON TOTALS: D.House (12), C.Clifton (10), F.Zombo (10), M.Neal (9), V.So'oto (8), J.Lattimore (7), R.Dominguez (5), R.Francois (5), B.Bulaga (4), D.Bishop (3), N.Collins (3), A.Green (3), G.Harrell (3), G.Jennings (3), D.Sherrod (3), J.Starks (3), D.Williams (3), R.Pickett (2), A.Quarless (2), J.Sitton (2), R.Cobb (1), R.Grant (1), A.Hawk (1), M.Jennings (1), B.Jones (1), C.Matthews (1), A.Rodgers (1), B.Saine (1), S.Shields (1), R.Taylor (1), T.Williams (1), C.Woodson (1)

### TIME SPENT IN THE LEAD

		Packers	Packers
Oppo	<u>nent</u>	. In Lead	Trailing
9/8	NO	55:08	0:00
9/18	at Car	27:23	26:57
9/25	at Chi	56:25	0:00
10/2	Den	47:08	3:14
10/9	at Atl	18:53	34:22
10/16	StL	51:53	0:00
10/23	at Min	29:09	17:58
11/6	at SD	49:33	4:52
11/14	Min	58:42	0:00
11/20	TB	47:51	0:00
11/24	at Det	34:51	0:00
12/4	at NYG	38:18	16:02
12/11	Oak	56:57	0:00
12/18	at KC	4:19	49:37
12/25	Chi	55:26	0:00
1/1	Det	30:09	27:51
SEAS	SON	662:05	180:53
SEAS	SON AVG	41:23	11:18

### **NON-OFFENSIVE SCORES**

REGULAR SEASON

Packers (7): R.Cobb 108-yard kick return vs. NO, Sept. 8; C.Woodson 30-yard interception return vs. Den, Oct. 2; C.Peprah 40-yard interception return at SD, Nov. 6; R.Cobb 80-yard punt return vs. Min, Nov. 14; C.Matthews 38-yard interception return at NYG, Dec. 4; E.Walden 5-yard fumble return vs. Oak, Dec. 11

Opponent (1): D.Sproles 72-yard punt return vs. NO, Sept. 8

### TWO-POINT CONVERSIONS

Packers (0-1):

Opponent (4-6): M.Stafford-T.Young pass at Det (Nov. 24); D.Ware rush at NYG (Dec. 4); J.McCown rush vs. Chi (Dec. 25); M.Stafford-T.Scheffler pass vs. Det (Jan. 1)

### PENALTIES AND REPLAY CHALLENGES

### **PENALTY STATISTICS**

Regular Season	<b>Packers</b>	Opponent
Times Penalized after Offensive Gain	9	19
Gains Wiped Out, Offensive Penalties	105	266
Touchdowns Cost	0	3
Field Goals Cost	0	0
First Downs Lost	2	5
Intentional Grounding Penalties	0	1
Defensive Pass Interference, Times Flagged	4	10
Yards Given Up	62	147
Defensive 3rd/4th Down Flags (kept drive alive)	5	13
Kick/Punt Return Penalties	8	6
Return Yards Wiped Out	72	149

Touchdowns nullified — GREEN BAY (0): — OPPONENTS (3): C.Newton 18-yard pass to G.Olsen at Carolina (Sept. 18), J.Knox 89-yard punt return at Chicago (Sept. 25), J.Freeman 4-yard pass to K.Winslow vs. Tampa Bay (Nov. 20)

### **2011 REPLAY CHALLENGES**

### PACKERS (5/9)

Date, Opp.	Initial Ruling Ruling
9/25 at Chi	J.Peppers fumble recovery Upheld
10/2 vs. Den	A.Rodgers 7-yard rush Overturned, A.Rodgers 8-yard rush, Touchdown
10/2 vs. Den	A.Rodgers intercepted by J.Wilhite Upheld
10/9 at Atl	M.Ryan 21-yard pass to H.Douglas Overturned, Incomplete
11/20 vs. TB	L.Asante recovers onside kick Overturned, Illegal touch by M.Koenen
12/11 vs. Oak	A.Rodgers fumbles (A.Curry) Overturned, A.Rodgers sacked for -8 yards
12/25 vs. Chi	A.Rodgers incomplete to J.Finley Upheld
12/25 vs. Chi	J.McCown 19-yard pass to D.Sanzenbacher Overturned, Incomplete
1/1 vs. Det	M.Stafford 35-yard pass to C.Johnson Upheld

### **OPPONENTS (4/7)**

J J	
Date, Opp.	Initial Ruling Ruling
11/14 vs. Min	C.Ponder intercepted by C.Woodson Overturned, Incomplete
12/4 at NYG	E.Manning pass incoplete to J.Ballard Upheld, Incomplete
12/4 at NYG	A.Rodgers 7 pass to D.Driver
12/11 vs. Oak	A.Rodgers incomplete pass Overturned, intercepted by M.Mitchell
12/18 at KC	A.Rodgers incomplete pass Upheld, Incomplete
1/1 vs. Det	T.Scheffler fumble, recovered by V.So'oto Overturned, Down by contact
1/1 vs. Det	S.Logan fumble, recovered by E.Walden

### **REPLAY ASSISTANT (8/10)**

### Last two minutes of the half and overtime, scoring plays

Date,	Opp.	Initial Ruling	Ruling
9/18	at Car	C.Newton 3 pass to B.LaFell TD	Upheld
9/25	at Chi	A.Rodgers 7 pass to J.Finley TD	Upheld
10/23	at Min	C.Ponder 73 pass to M.Jenkins TD Overturned, Down at Gree	n Bay 1
11/6	at SD	A.Rodgers 13 pass to G.Jennings	Upheld
11/6	at SD	A.Rodgers 16 pass to J.Nelson TD	Upheld
12/4	at NYG	E.Manning fumble	Fumble
12/4	at NYG	A.Rodgers 20 pass to G.Jennings TD Upheld, Tou	chdown
12/4	at NYG	A.Rodgers 7 pass to D.Driver TD	chdown
12/11	vs. Oak	M.Reece fumble recovered by E.Walden TD Upheld, Tou	chdown
1/1	vs. Det	P.Lee tackled in end zone for safety Upheld	i, Safety

### 2011 REGULAR-SEASON PENALTIES ACCEPTED (76)

OFFENSE (48)
False Start (28) — T.Lang twice vs. NO (Sept. 8), twice at Chi (Sept. 25), at Atl (Oct. 9), at SD (Nov. 6); J.Finley at Car (Sept. 18), at Min (Oct. 23), vs. Min (Nov. 14), at Det (Nov. 24); T.Crabtree at Car (Sept. 18); J.Sitton at Chi (Sept. 25), vs. TB (Nov. 20), vs. Det (Jan. 1); M.Newhouse at Chi (Sept. 25), twice at NYG (Dec. 4), at KC (Dec. 18), vs. Det (Jan. 1); C.Clifton at Chi (Sept. 25); R.Cobb vs. StL (Oct. 16); B.Bulaga at Min (Oct. 23); S.Wells at SD (Nov. 6); J.Jones at Det (Nov. 24); D.Sherrod vs. Oak (Dec. 11), at KC (Dec. 18); E.Dietrich-Smith vs. Oak (Dec. 11); R.Taylor vs. Oak (Dec. 11)

Holding (7) — C.Clifton at Car (Sept. 18); J.Sitton at Car (Sept. 18), at Atl (Oct. 9); B.Bulaga at Car (Sept. 18), vs. TB (Nov. 20); S.Wells vs. Den (Oct. 2); J.Kuhn at Det (Nov.

**Delay of Game (3)** — A.Rodgers twice at Chi (Sept. 25), at Min (Oct. 23)

Offensive Pass Interference (3) -G.Jennings vs. Den (Oct. 2); J.Finley vs. TB (Nov. 20); J.Nelson at KC (Dec. 18)

Illegal Substitution (1) — Green Bay at

Illegal Shift (1) — G.Jennings at Min (Oct. 23)

Illegal Use of the Hands (1) -B.Bulaga at Det (Nov. 24)

Illegal Formation (1) — G.Jennings at Det (Nov. 24)

Illegal Motion (1) — J.Nelson at KC (Dec. 18)

Clipping (1) — E.Dietrich-Smith vs. Oak

Unsportsmanlike Conduct (1) — R.Grant vs. Det (Jan. 1)

DEFENSE (19)
Offsides (3) — C.Matthews vs. NO (Sept. 8), vs. StL (Oct. 16), at Det (Nov. 24)

Unnecessary Roughness (3) -C.Woodson vs. NO (Sept. 8); A.Hawk at Atl (Oct. 9); E.Walden vs. Det (Jan. 1)

Pass Interference (4) — A.Hawk vs. NO (Sept. 8); C.Woodson twice at SD (Nov.6); T.Williams vs. Det (Jan. 1)

Roughing the Passer (3) — D.Bishop at Car (Sept. 18); C.Matthews at Min (Oct. 23); C.Woodson at NYG (Dec. 4)

Illegal Use of the Hands (2) -C.Woodson at Car (Sept. 18); E.Walden at Atl (Oct. 9)

Holding (1) — C.Woodson at SD (Nov. 6)

Illegal Contact (1) — C.Woodson at NYG (Dec. 4)

12 Men On Field (1) — Green Bay vs. Oak (Dec.11)

Personal Foul (1) — D.Bishop vs. Det

### **SPECIAL TEAMS (9)**

Illegal Block (5) — J.Kuhn vs. NO (Sept. 8); A.Green vs. Den (Oct. 2); M.Jennings at Min (Oct. 23); R.Taylor vs. TB (Nov. 20); J.Jones vs. TB (Nov. 20)

Unsportsmanlike Conduct (2) -Green Bay at Atl (Oct. 9); P.Lee at Det. (Nov. 24)

Holding (2) — R.Taylor vs. StL (Oct. 16); J.Bush at KC (Dec. 18)

### **2011 SUPERLATIVES**

### **LONGEST RETURNS**

### **Packers**

Type	<u>Yards</u>	Opp, Date	<u>Player</u>
Kickoff	108	vs. NO, Sept. 8	R.Cobb
Punt	80	vs. Min, Nov. 14	R.Cobb
Interception	76	at SD, Nov. 6	C.Peprah
Interception	60	vs. Den, Oct. 2	S.Shields
Kickoff	55	vs. Min. Nov. 14	R.Cobb

No. of ret. 20-plus yards in length: 28 (16 kickoffs, 9 interceptions, 3 punt) No. of returns 40-plus yards in length: 10 (3 kickoff, 4 interception, 3 punt)

### Opponent

Type	<u>Yards</u>	Opp, Date	<u>Player</u>
Punt	72	vs. NO, Sept. 8	D.Sproles
Kickoff	57	vs. NO, Sept. 8	D.Sproles
Kickoff	42	at SD, Nov. 6	R.Goodman
Punt	39	vs. StL, Oct. 16	A.Pettis
Kickoff	37	vs. Den. Oct. 2	Q.Cosby

No. of ret. 20-plus yards in length: 23 (19 kickoff, 4 punt) No. of returns 40-plus yards in length: 3 (2 kickoff, 1 punt)

### **LONGEST PLAYS FROM SCRIMMAGE**

Yards	Opp.	Play
93t	StL	A.Rodgers to J.Nelson
84t	at Car	A.Rodgers to J.Nelson
80t	Det	M.Flynn to R.Grant
79t	at Min	A.Rodgers to G.Jennings
70t	at Atl	A.Rodgers to J.Jones

Long run:

47t	Oak	R.Grant
40	at Car	J.Starks
24	Chi	R.Grant
22	Den	J.Starks
20	at SD	J.Starks

No. plays 20-plus yards: 68 (62 pass, 6 run) No. plays 40-plus yards: 16 (15 pass, 1 run)

Oppoii	CIIL	
	Opp.	Play
72	at Min	C.Ponder to M.Jenkins
67	at NYG	E.Manning to T.Beckum
62	at Car	C.Newton to S.Smith
54	at Min	A.Peterson
51	at NYG	E.Manning to H.Nicks

Long run:
54 at Min
54 TB
29 at Min
28 Den
25 at KC A.Peterson L.Blount A.Peterson W.McGahee S.Breaston

No. plays 20-plus yards: 85 (76 pass, 9 rush) No. plays 40-plus yards: 13 (10 pass, 3 rush)

### WEEKLY INDIVIDUAL STATISTICAL LEADERS

### **PACKERS WEEKLY LEADERS**

			Rush					Receiving								
			Scoring Pa	assing	<b>Carries</b>		Yards		Reception	<u>ns</u> :	<b>Yards</b>	:	Tackles (S	olo)	Sacks	
9/8		New Orleans:	R.Cobb 12: A.F	Rodgers 312 :	J.Starks	12	: J.Starks	57	G.Jennings	7:	G.Jennings	89 :	M.Burnett	14(9)	: 2 tied with	1
9/18	at	Carolina:	M.Crosby 12: A.F	Rodgers 308 :	J.Starks	9	: J.Starks	85	J.Finley	5 :	J.Nelson	84 :	D.Bishop	12(9)	: 4 tied with	1
9/25	at	Chicago:	J.Finley 18 : A.F	Rodgers 297 :	R.Grant	17	R.Grant	92	G.Jennings	9 :	G.Jennings	119 :	D.Bishop	7(5)	: J.Wynn	2
10/2		Denver:	A.Rodgers 12 : A.F	Rodgers 408 :	J.Starks	13	J.Starks	63	G.Jennings	7 :	G.Jennings	103 :	D.Bishop	13(11)	: D.Bishop	1
10/9	at	Atlanta:	M.Crosby 13 : A.F	Rodgers 396 :	J.Starks	12	J.Starks	40	J.Jones	5 :	J.Jones	140 :	D.Bishop	9(7)	: D.Bishop	1
10/16		St. Louis:	4 tied with 6 : A.F	Rodgers 316 :	J.Starks	13	J.Starks	49	G.Jennings	6 :	J.Nelson	104 :	D.Bishop	20(15)	3 tied with	1
10/23	at	Minnesota:	M.Crosby 15 : A.F	Rodgers 335 :	J.Starks	13	J.Starks	75	G.Jennings	7 :	G.Jennings	147 :	D.Bishop	12(11)	2 tied with	1
11/6	at	San Diego:	M.Crosby 9 : A.F	Rodgers 247 :	J.Starks	13	J.Starks	66	G.Jennings	6 :	J.Nelson	105 :	D.Bishop	10(6)	3 tied with	1
11/14		Minnesota:	J.Nelson 12 : A.F	Rodgers 250 :	J.Starks	13	J.Starks	63	J.Nelson	5 :	J.Finley	67 :	D.Bishop	12(8)	: C.Matthews	2
11/20		Tampa Bay:	J.Nelson 12 : A.F	Rodgers 299	J.Starks	11	J.Starks	38	2 tied with	6 :	J.Nelson	123 :	E.Walden	11(6)	2 tied with	1
11/24	at	Detroit:	M.Crosby 9: A.F	Rodgers 307	R.Grant	6	: R.Grant	20	G.Jennings	5:	J.Jones	94:	E.Walden	10(7)	B.Raji	1
12/4	at	N.Y. Giants:	D.Driver 12 : A.F	Rodgers 369 :	R.Grant	13	: A.Rodgers	32	G.Jennings	7:	Jennings	94 :	D.Smith	9(8)	: C.Matthews	1
12/11		Oakland:	M.Crosby 16: A.F	Rodgers 281 :	2 tied with	10	R.Grant	85	D.Driver	4 :	J.Nelson	81 :	2 tied with	12(8)	: F.Zombo	1
12/18	at	Kansas City:	2 tied with 6 : A.F	Rodgers 235 :	R.Grant	12	R.Grant	66	R.Cobb	4 :	J.Finley	83 :	C.Woodson	12(10)	: (none)	
12/25		Chicago:	2 tied with 12 A.F	Rodgers 283 :	R.Grant	8	R.Grant	44	J.Nelson	6 :	J.Nelson	115 :	D.Bishop	15(9)	: (none)	
1/1		Detroit:	J.Nelson 18: M.I	Flynn 480:	R.Grant	12	: R.Grant	48	J.Nelson	9:	J.Nelson	162:	C.Peprah	11(9)	: 2 tied with	1

### **OPPONENTS WEEKLY LEADERS**

				Rush					Receiving								
			Scoring	<b>Passing</b>	:	<b>Carries</b>		<u>Yards</u>	:	Reception	ns:	Yards	:	Tackles (S	olo)	Sacks	
9/8		New Orleans:	J.Kasay 10	D.Brees	419 :	M.Ingram	13	M.Ingram	40 :	D.Sproles	7:	D.Henderson	100 :	R.Harper	9(7)	2 tied with	1
9/18	at	Carolina:	O.Mare 11	C.Newton	432	C.Newton	10	C.Newton	53 :	J.Stewart	8	S.Smith	156	J.Anderson	10(7)	C.Johnson	1
9/25	at	Chicago:	3 tied with 6	J.Cutler	302	M.Forte	9	J.Cutler	11	M.Forte	7:	J.Knox	84:	L.Briggs	14(10)	2 tied with	1
10/2		Denver:	E.Decker 12	K.Orton	273	W.McGahee	15	W.McGahee	103:	B.Lloyd	8:	B.Lloyd	136:	D.Williams	8(7)	: V.Miller	2
10/9	at	Atlanta:	2 tied with 6:	M.Ryan	167:	M.Turner	16	M.Turner	56:	2 tied with	6 :	T.Gonzalez	60 :	S.Weatherspoo	on 11(6)	: 4 tied with	1
10/16		St. Louis:	Josh.Brown 3	S.Bradford	321 :	S.Jackson	18	S.Jackson	96:	G.Salas	8 :	D.Alexander	91 :	J.Laurinaitis	8(5)	: G.Gibson	1
10/23	at	Minnesota:	R.Longwell 9	C.Ponder	219:	A.Peterson	24	A.Peterson	175 :	V.Shiancoe	4 :	M.Jenkins	111 :	A.Allen	11(9)	: J.Allen	2
11/6	at	San Diego:	V.Jackson 18	P.Rivers	385 :	M.Tolbert	19	M.Tolbert	83 :	A.Gates	8 :	V.Jackson	141 :	M.Gilchrist	8(7)	: A.Barnes	2
11/14		Minnesota:	A.Peterson 6	C.Ponder	190 :	A.Peterson	14	A.Peterson	51 :	P.Harvin	6 :	P.Harvin	52 :	C.Greenway	8(7)	2 tied with	1
11/20		Tampa Bay:	C.Barth 8	J.Freeman	342 :	L.Blount	18	L.Blount	107:	K.Winslow	9 :	K.Winslow	132 :	2 tied with	8(7)	2 tied with	1
11/24	at	Detroit:	2 tied with 6	M.Stafford	276 :	2 tied with	7	M.Morris	39 :	M.Morris	9 :	M.Morris	81 :	A.Spievey	7(6)	2 tied with	1
12/4	at	N.Y. Giants:	H.Nicks 12	E.Manning	347 :	A.Bradshaw	11	B.Jacobs	59 :	2 tied with	7 :	V.Cruz	119:	L.Joseph	9(9)	2 tied with	1
12/11		Oakland:	2 tied with 6	C.Palmer	247 :	M.Bush	23	M.Bush	78 :	2 tied with	5 :	D.Heyward-Be	y 78:	R.McClain	7(7)	R.McClain	2
12/18	at	Kansas City:	R.Succop 13	K.Orton	299:	T.Jones	15	T.Jones	48 :	3 tied with	4:	L.Pope	72 :	D.Johnson	7(7)	T.Hali	3
12/25		Chicago:	R.Gould 7	J.McCown	242	K.Bell	23	K.Bell	121	R.Williams	6	R.Williams	81	M.Wright	7(5)	C.Tillman	1
1/1		Detroit:	T.Young 12	M.Stafford	520:	K.Smith	9	K.Smith	35 :	C.Johnson	11 :	C.Johnson	244	J.Durant	9(6)	3 tied with	1

### **TURNOVER STATISTICS AND NOTES**

### **TAKEAWAY ANALYSIS**

		acker Take Aways			ackei Give Aways				NFC	NFL
		Fum			Fum		Diff	Cum	Rank	Rank
NO	0	1	1	0	0	0	+1	+1	3t	6t
Car	3	1	4	0	1	1	+3	+4	2t	3t
Chi	2	0	2	1	1	2	0	+4	3t	5t
DEN	1 3	1	4	2	0	2	+2	+6	3	5
Atl	2	0	2	0	1	1	+1	+7	3	4t
STL	1	0	1	1	0	1	0	+7	3	4
Min	2	0	2	0	1	1	+1	+8	2t	3t
BYE	-	-	-	-	-	-	-	-	3	4
SD	3	0	3	0	0	0	+3	+11	3	3
MIN	1	0	1	0	1	1	0	+11	2	2t
TB	2	0	2	1	0	1	+1	+12	2	2
Det	3	0	3	0	0	0	+3	+15	2	2
NYG	1	1	2	1	0	1	+1	+16	2	2
OAK	( 4	1	5	1	0	1	+4	+20	2	2
KC	0	0	0	0	0	0	0	+20	2	2
CHI	2	0	2	0	0	0	+2	+22	2	2
DET	2	2	4	1	1	2	+2	+24	2	2
Total	31	7	38	8	6	14	+24	+24	2	2

HOME GAMES UPPERCASED IN BOLD

### Regular-Season Takeaway Breakdown Packers Opponent

	· aonoro	Opponion
Total	38	14
Interceptions	31	8
Fumble Rec	7	6
Points off Turnovers	118	55
Touchdowns	14	7
Field Goals	7	2

REGULAR-SEASON TOUCHDOWN RETURNS
Packers (5): C.Woodson 30-yard interception return vs. Den, Oct. 2; C.Peprah 40-yard interception return at SD, Nov. 6; T.Williams 43-yard interception return at SD, Nov. 6; C.Matthews 38-yard interception return at NYG, Dec. 4; E.Walden 5-yard fumble return vs. Oak, Dec. 11

Opponent (0):

### 2011 RECORD WHEN...

<u> ZOTTINEOUND</u>	WWIILIU
When	Record
+4 turnover margin	1-0
+3 turnover margin	3-0
+2 turnover margin	3-0
+1 turnover margin	5-0
even turnover margin	3-1
-1 turnover margin	0-0
-2 turnover margin	0-0
-3 turnover margin	0-0
-4 turnover margin	0-0
recording 0 takeaways	0-1
recording 1 takeaway	3-0
recording 2 takeaways	
recording 3 takeaways	2-0
recording 4 takeaways	3-0
recording 5 takeaways	
recording 0 giveaways	
recording 1 giveaway	
recording 2 giveaways	
recording 3 giveaways	
recording 4 giveaways	
recording 5 giveaways	
recording 0 interceptions	
recording 1 interception .	
recording 2 interceptions	
recording 3 interceptions	
recording 4 interceptions	
surrendering 0 interception	
surrendering 1 interception	
surrendering 2 interception	
surrendering 3 interception	
recovering 0 fumbles	
recovering 1 fumble	
recovering 2 fumbles	
recovering 3 fumbles	
losing 0 fumbles	
losing 1 fumble	
losing 2 fumbles	
losing 3 fumbles	U-U

### TAKEAWAY SUMMARY (38)

9/0		new offearts.	1.Williams (fullible recovery)
9/18	at	Carolina:	C.Woodson 3 (two interceptions, fumble recovery), M.Burnett (interception)
9/25	at	Chicago:	M.Burnett 2 (two interceptions)
10/2		Denver:	M.Burnett (fumble recovery), C.Peprah (interception), S.Shields (interception),
			C.Woodson (interception)
10/9	at	Atlanta:	C.Peprah (interception), J.Bush (interception)
10/16		St. Louis:	S.Shields (interception)
10/23	at	Minnesota:	C.Woodson 2 (two interceptions)
11/6	at	San Diego:	C.Peprah 2 (two interceptions), T.Williams (interception)
11/14		Minnesota:	T.Williams (interception)
11/20		Tampa Bay:	T.Williams 2 (two interceptions)
11/24	at	Detroit:	R.Francois (interception), C.Matthews (interception), C.Woodson (interception)
12/4	at	N.Y. Giants:	C.Matthews (interception), B.Raji (fumble recovery)
12/11		Oakland:	R.Francois (interception), S.Shields (interception), D.Smith (interception), E.Walden (fumble
			recovery), C.Woodson (interception)
12/18	at	Kansas City:	(none)
12/25		Chicago:	C.Matthews (interception), C.Peprah (interception)
1/1		Detroit:	M.Burnett (fumble recovery), J.Bush (interception), M.Crosby (fumble recovery), S.Shields (interception)
			ception)

SEASON TOTALS: C. Woodson 8 (seven interceptions, fumble recovery), M.Burnett 5 (three interceptions, two fumble recoveries), C.Peprah 5 (five interceptions), T.Williams 5 (four interceptions, fumble recovery), S.Shields 4 (four interceptions), C.Matthews 3 (three interceptions), J.Bush 2 (two interceptions), R.Francois 2 (two interceptions), M.Crosby (fumble recovery), D.Smith (interception), B.Raji (fumble recovery), E.Walden (fumble recovery)

### **GIVFAWAY SUMMARY (14)**

OIV		WAL 30	
9/8		New Orleans:	(none)
9/18	at	Carolina:	R.Cobb (fumble)
9/25	at	Chicago:	A.Rodgers (interception), J.Starks (fumble)
10/2		Denver:	A.Rodgers (interception), M.Flynn (interception)
10/9	at	Atlanta:	R.Grant (fumble)
10/16		St. Louis:	A.Rodgers (interception)
10/23	at	Minnesota:	R.Cobb (fumble)
11/6	at	San Diego:	(none)
11/14		Minnesota:	R.Cobb (fumble)
11/20		Tampa Bay:	A.Rodgers (interception)
11/24	at	Detroit:	(none)
12/4	at	N.Y. Giants:	A.Rodgers (interception)
12/11		Oakland:	A.Rodgers (interception)
12/18	at	Kansas City:	(none)
12/25		Chicago:	(none)
1/1		Detroit:	M.Flynn 2 (interception, fumble)

SEASON TOTALS: A.Rodgers 6 (six interceptions), R.Cobb 3 (three fumbles), M.Flynn 3 (two interceptions, fumble), R.Grant (fumble), J.Starks (fumble)

### TAKEAWAY POINTS

### Packers (118) <u>Date</u> Opp. <u>Turnover</u> Fumble Result **Points** NO 9/8 TD 9/18 at Car Interception FG 9/18 Fumble 9/18 at Car Interception FG TD TD TD 10/2 Den Interception 10/2 Fumble Interception 10/2 Den 10/9 at Atl Interception FG Interception 10/23 Interception TD 11/6 Interception 11/6 11/24 TD TD at SD Interception Interception at Det 11/24 at Det Interception TD 11/24 at Det Interception FG 12/4 at NYG TD 12/11 0ak Interception TD 12/11 Oak Interception TD 12/11 0ak Fumble TD 12/25 Chi Interception TD 1/1 Fumble

### Oppopent (55)

Oppo	mem (a	ງວ)		
<u>Date</u>	Opp.	Turnover	Result	<b>Points</b>
9/18	at Car	Fumble	FG	3
9/25	at Chi	Fumble	TD	7
10/9	at Atl	Fumble	TD	7
10/23	at Min	Fumble	TD	7
11/14	vs. Min	Fumble	TD	7
11/20	vs. TB	Interception	TD	7
12/4	at NYG	Interception	TD	7
1/1	Det	Fumble	TD	7
1/1	Det	Interception	FG	3

### **PLAYER PARTICIPATION**

	2 0 2 0 2 0 2 0 2 0 3 0 0 0 0 0 0 0 0 0 0 0 0 0 0 0 0 0 0	DNP 0 - 0 0 - 0 0 - 0 0 0 0 0 0 0 0 0 0 0	IP IN () () () () () () () () () () () () ()
Bishop, Desmond   MLB   MLB	3 0	0 0 0 0 0 0 0 0	) (1) (2) (3) (4) (4) (5) (5) (6) (7) (7) (7) (7) (7) (7) (7) (7) (7) (7
Borel, Diondre	2 0 2 0 2 0 2 0 2 0 3 0 0 0 0 0 0 0 0 0 0 0 0 0 0 0 0 0 0	0 0 0 0 0 0 0 0	1 2 1 1 1 1 1 1 1 1 1 1 1 1 1 1 1 1 1 1
Bulaga, Bryan	6 0 0 2 0 0 0 0 0 0 0 0 0 0 0 0 0 0 0 0	0 0 0 0 0 0 0 0 0	( ( ( ( ( ( ( ( ( ( ( ( ( ( ( ( ( ( (
Burnett, Morgan   SS   SS   FS   FS   FS   FS   FS   F	6 0 0 2 0 0 0 0 0 0 0 0 0 0 0 0 0 0 0 0	0 0 0 0 0 0 0 0 0	( ( ( ( ( ( ( ( ( ( ( ( ( ( ( ( ( ( (
Bush, Jarrett	2 0	0 - 0 0 0 0	1 (
Campbell, Chris	6 0 0 0 0 2 0 0 0 0 0 0 0 0 0 0 0 0 0 0	0 0 0 0 0	1 1 3
Cliffon, Chad	0 0 0 2 0 0 0 0 0 0 0 0 0 0 0 0 0 0 0 0	0 0 0 0	) 3
Cobb, Randall SUB	0 0 0 2 0 0 0 0 0 0 0 0 0 0 0 0 0 0 0 0	0 0 0 0	) 3
Collins, Nick FS FS INA	2 0 9 0 0 0 3 0 6 5 5 0 3 0 1 11 2 0 0	0 0 0	) (
Crabtree, Tom SUB TE 2TE SUB	9 0 0 0 3 0 5 0  3 0 1 11 2 0  0 0	0 0 0	) (
Crosby, Mason         SUB         <	0 0 3 0 0 6 5 0  3 0 1 11 2 0  0 0	0	) (
Dietrich-Smith, Evan   SUB    3 0 5 0 5 0 3 0 1 11 2 0 0	0	(	
Dominguez, Ray         PS         PS         PS         PS         PS         DNP         INA         INA         INA         INA         INA         INA         DNP         D	0 6 5 0  3 0 1 11 2 0 		
Driver, Donald         WR	5 0  3 0 1 11 2 0 	6	
Fenaroli, Paul         -	3 0 1 11 2 0 		
Finley, Jermichael TE SUB TE TE SUB TE TE SUB TE TE TE TE TE TE TE SUB TE TE 16 15 15 15 15 15 15 15 15 15 15 15 15 15	1 11 2 0  0 0	0	) (
Flynn, Matt DNP DNP DNP SUB DNP	1 11 2 0  0 0	-	
Francois, Robert         SUB         SUB         SUB         SUB         INA         INA         INA         INA         SUB         SUB         SUB         SUB         SUB         SUB         INA         INA         INA         INA         SUB	2 0  0 0	0	) (
Genus, Sampson PS	0 0	11	1 (
Genus, Sampson PS	0 0		
Goode, Brett SUB		-	
Grant, Ryan RB RB RB INA RB RB RB RB RB SUB RB RB RB RB RB 15 15		0	) (
	4 ()	0	
Green, Howard SUB SUB SUB SUB SUB SUB SUB SUB SUB RDE RDE RDE RDE RDE SUB 16 5			
Gurley, Tori PS			
Guy, Lawrence IR		_	
Harrell, Graham PS	) 1	1	3
Hawk, A.J. BLB BLB BLB BLB BLB BLB BLB BLB BLB BL			
Hawk, A.J. BLB BLB BLB BLB BLB BLB BLB BLB BLB BL	4 1		
HOUSE, JUNI	) 2	2	! 1
Jones, Brad SUB SUB SUB INA SUB			
Jones, James SUB			) (
Jones, Johnny PS			
Kuhn, John SUB <b>FB</b> SUB			
Lang, T.J. LG			
Lattimore, Jamari SUB SUB SUB INA SUB SUB INA INA INA INA INA SUB SUB SUB SUB 9 0			
Lee, Pat SUB	0	U	) (
Levine, Anthony PS PS PS PS PS PS PS PS PS		-	
Masthay, Tim SUB			
Matthews, Clay LOLB LOLB LOLB LOLB LOLB LOLB LOLB LOL			
Neal, Mike INA INA INA INA INA INA INA INA INA SUB			
Nelson, Jordy 3WR SUB SUB 3WR SUB WR SUB SUB 3WR SUB 3WR SUB 3WR WR WR WR 16 S			
Newhouse, Marshall SUB SUB SUB RT RT LT RT 16 1:	3 0	0	) (
Newton, Cecil PS PS		-	
Peprah, Charlie SUB SUB SS			
Pickett, Ryan LDE			
Quarless, Andrew SUB SUB SUB SUB INA INA SUB 2TE SUB SUB SUB 2TE IR IR IR 10 2			
Raji, B.J. NT			
Rodgers, Aaron QB	5 0	0	
Ross, Brandian PS		-	
Saine, Brandon PS PS PS PS PS PS PS SUB SUB SUB SUB SUB INA SUB SUB SUB INA SUB SUB 8 C			
Sherrod, Derek INA INA SUB SUB DNP DNP DNP SUB DNP DNP DNP SUB SUB IR IR 5 C			
Shields, Sam 3CB RCB 3CB SUB SUB SUB INA 3CB 3CB SUB 3CB SUB SUB SUB SUB LCB 15 7			
Sitton, Josh RG RG RG RG RG RG RG RG RG INA INA RG RG RG 14 1-			
Smith, D.J. SUB	3 0	0	) (
Smithson, Shaky IR		-	
Soʻoto, Vic INA INA SUB INA INA SUB INA SUB SUB SUB INA SUB INA DNP SUB SUB 7 C			
Starks, James SUB SUB SUB <b>RB</b> SUB SUB SUB SUB SUB SUB <b>RB</b> SUB INA INA SUB INA 13 2			
Taylor, Herb DNP DNP 0 C	2	2	! (
Taylor, Ryan INA SUB	0 0	0	, -
Vermigiló, Jake PS		-	
Walden, Erik ROLB ROLB ROLB ROLB ROLB ROLB ROLB ROLB	5 0	0	) (
Wells, Scott C C C C C C C C C C C C C C C C C C			
West, Chastin PS PS		-	
Williams, D.J. SUB SUB SUB SUB SUB SUB SUB SUB SUB INA INA INA SUB SUB SUB SUB 13 0	0 0	0	) (
Williams, Tramon RCB INA RCB			
Wilson, C.J. SUB			
Woodson, Charles LCB			
Wynn, Jarius SUB RDE SUB RDE RDE RDE SUB			
Zombo, Frank INA INA INA INA INA SUB INA SUB INA SUB INA INA INA DNP SUB SUB INA ROLB 5 1			
STARTERS IN BOLD AT POSITION: DNP — Did not play; INA — Inactive; IR — Injured reserve; PS — Practice squad; SUB — Substitute; 5DB — started as fifth defensive back; 5LB —			

STARTERS IN BOLD AT POSITION; DNP — Did not play; INA — Inactive; IR — Injured reserve; PS — Practice squad; SUB — Substitute; 5DB — started as fifth defensive back; 5LB — started as fifth linebacker; 2TE — started as second tight end; 3WR — started as third wide receiver; 3CB — started as third cornerback

### SEASON-HIGHS/W-L BREAKDOWN

### **INDIVIDUAL**

Longest Scoring Run — 47, R.Grant, Dec. 11 vs. Oakland
Longest Non-Scoring Run — 40, J.Starks, Sept. 18 at Carolina
Longest Scoring Pass — 93, J.Nelson, Oct. 16 vs. St. Louis
Longest Non-Scoring Pass — 64, J.Nelson, Nov. 6 at San Diego
Longest Kickoff Return — 108, R.Cobb, Sept. 8 vs. New Orleans
Longest Punt Return — 80, R.Cobb, Nov. 14 vs. Minnesota
Longest Interception Return — 76, C.Peprah, Nov. 6 at San Diego
Longest Punt — 71, T.Masthay, Dec. 18 at Kansas City
Longest Field Goal — 58, M.Crosby, Oct. 23 at Minnesota

Most Field Goals Attempted — 4, three times, most recently M.Crosby, Dec. 11 vs. Oakland Most Field Goals Made — 4, three times, most recently M.Crosby, Dec. 11 vs. Oakland Most Touchdowns — 3, twice, most recently J.Nelson, Jan. 1 vs. Detroit

Most Rushing Attempts — 17, R.Grant, Sept. 25 at Chicago Most Rushing Yards — 92, R.Grant, Sept. 25 at Chicago Most Passing Attempts — 46, A.Rodgers, Dec. 4 at N.Y. Giants

Most Passing Yards — 480, M.Flynn, Jan. 1 vs. Detroit
Most Touchdown Passes — 6, M.Flynn, Jan. 1 vs. Detroit
Most Receptions — 9, twice, most recently J.Nelson, Jan. 1 vs. Detroit
Most Receiving Yards — 162, J.Nelson, Jan. 1 vs. Detroit
Most Total Yards from Scrimmage — 162, J.Nelson, Jan. 1 vs. Detroit

Most Defensive Interceptions — 2, five times, most recently T.Williams, Nov. 20 vs. Tampa Bay Most Tackles — 20, D.Bishop, Oct. 16 vs. St. Louis
Most Solo Tackles — 15, D.Bishop, Oct. 16 vs. St. Louis
Most Sacks — 2, twice, most recently C.Matthews, Nov. 14 vs. Minnesota
Most Passes Defensed — 6, C.Woodson, Oct. 23 at Minnesota

### TEAM

Offensive Most...

First Downs — 29, Dec. 4 at N.Y. Giants
Rushing Attempts — 32, Oct. 16 vs. St. Louis
Rushing Yards —136, twice, most recently Dec. 11 vs. Oakland
Pass Attempts — 47, Dec. 4 at N.Y. Giants
Completions — 31, Jan. 1 vs. Detroit
TDs Thrown — 6, Jan. 1 vs. Detroit
Ints. Thrown — 2, Oct. 2 vs. Denver
Net Passing Yards — 469, Jan. 1 vs. Detroit
Offensive Plays — 77, Dec. 4 at N.Y. Giants
Total Offense — 550, Jan. 1 vs. Detroit
Time of Possession — 37:29, Sept. 25 at Chicago

Turnovers — 2, three times, most recently Jan. 1 vs. Detroit Fumbles — 2, Nov. 20 vs. Tampa Bay

Fumbles Lost-1, five times, most recently Jan. 1 vs. Detroit

Longest Scoring Drives

Plays — 15, Nov. 20 vs. Tampa Bay Yards — 96, Sept. 18 at Carolina Time — 8:27, Nov. 20 vs. Tampa Bay Shortest Scoring Drives

Plays — 1, four times, most recently Dec. 11 vs. Oakland

Yards — -5, Oct. 23 at Minnesota

Time — 0:11, twice, most recently Nov. 24 at Detroit

Defensive Fewest...

First Downs Allowed — 12, Sept. 25 at Chicago Rushing Att. Allowed — 12, Sept. 25 at Chicago Rushing Yards Allowed — 13, Sept. 25 at Chicago Pass Att. Allowed — 28, Dec. 25 vs. Chicago Pass Comp. Allowed — 13, Oct. 23 at Minnesota Net Passing Yards Allowed — 156, Oct. 9 at Atlanta Total Plays Allowed — 52, Sept. 25 at Chicago Total Yards Allowed — 251, Oct. 9 at Atlanta

Defensive Most...

Takeaways — 5, Dec. 11 vs. Oakland Interceptions — 4, Dec. 11 vs. Oakland Fumbles Forced — 2, Dec. 25 vs. Chicago Fumbles Recovered — 1, five times, most recently Jan. 1 vs. Detroit Passes Defensed — 9, three times, most recently Nov. 24 at Detroit Sacks — 4, Sept. 18 at Carolina

204	2011 regular season					000						
	•			regular se			9 regular se			esent		
Home	Road	<u>Overall</u>	Home	Road	<u>Overall</u>	: Home		<u>Overall</u>	: Home	Road	Overall	
Overall8-0	7-1	15-1	7-1	3-5	10-6	6-2		11-5	122-38	83-79	203-117	
On Grass8-0	3-1	11-1	7-1	1-2	8-3	6-2		9-4	122-38	46-32	168-70	
On Artificial Surfaces	4-0	4-0	0-0	2-3	2-3	0-0		2-1	0-0	35-47	35-47	
In Open-Air Stadiums	3-1	10-1	7-1	2-3	9-4	6-2		8-4	122-38	51-49	173-87	
In Indoor Stadiums	3-0	3-0	0-0	1-2	1-2	: 0-0	-	3-1	: 0-0	29-29	29-29	
vs. Division Opponents3-0	3-0	6-0	3-0	1-2	4-2	: 2-		4-2	: 56-13	37-33	94-46	
vs. NFC	6-0	12-0	: 6-0	2-4	8-4	· 5-		9-3	95-25	62-58	157-83	
vs. AFC	1-1	3-1	1-1	1-1	2-2	: 1-1		2-2	: 27-13	19-21	46-34	
When scoring first	2-0	8-0	5-1	2-4	7-5	: 6-		9-2	83-15	51-32	134-47	
When Opponent scored first2-0	5-1	7-1	2-0	1-1	3-1	: 0-		2-3	: 38-23	30-47	68-70	
In overtime	0-0	0-0	0-1	0-1	0-2	: 0-0		0-0	5-3	1-5	6-8	
When leading after first quarter 8-0	2-0	10-0	3-1	1-2	4-3	4-	I 3-1	7-2	70-11	44-20	114-31	
When leading at halftime8-0	4-0	12-0	5-0	3-3	8-3	: 6-0	5-1	11-1	95-8	64-24	159-32	
When leading after third quarter8-0	7-0	15-0	6-0	3-4	9-4	· 5-0	) 4-1	9-1	101-5	75-20	176-25	
When trailing after first quarter	3-1	3-1	1-0	2-0	3-0	· 0-	I 1-1	1-2	24-20	14-37	38-57	
When trailing at halftime0-0	3-1	3-1	2-0	0-1	2-1	0-	0-2	0-3	18-25	14-49	32-74	
When trailing after third quarter	0-1	0-1	0-1	0-1	0-2	: 1-2	2 1-2	2-4	: 13-30	3-59	16-89	
When tied at halftime	0-0	0-0	0-1	0-1	0-2	: 0-	0-0	0-1	9-5	3-6	12-11	
On Thursday	1-0	2-0	0-0	0-0	0-0	: 0-0	1-0	1-0	2-0	4-5	6-5	
On Friday0-0	0-0	0-0	0-0	0-0	0-0	: 0-0	0-0	0-0	: 0-0	1-0	1-0	
On Saturday	0-0	0-0	0-0	0-0	0-0	: 0-0	0-0	0-0	: 1-0	2-0	3-0	
On Sunday/Early Games	1-1	4-1	3-1	2-3	5-4	3-	I 3-1	6-2	81-23	36-41	117-64	
On Sunday/Late Afternoon Games 2-0	4-0	6-0	2-0	1-0	3-0	1-1	I 1-1	2-2	19-8	18-17	37-25	
On Sunday/Night Games	1-0	2-0	2-0	0-1	2-1	1-(	0-0	1-0	10-2	8-2	18-4	
On Monday	0-0	0-0	0-0	0-1	0-1	: 1-(	0-1	1-1	10-5	11-14	21-19	
When Packers had 100-yard rusher	0-0	0-0	0-0	0-1	0-1	: 1-(	) 2-0	3-0	: 33-8	25-8	58-16	
When Packers had 100-yard receiver 5-0	4-0	9-0	5-1	1-2	6-3	: 4-(		6-3	56-14	32-28	88-42	
When Packers had 300-yard passer	5-0	9-0	1-1	1-2	2-3	: 2-0	) 1-2	3-2	27-11	25-15	52-26	
When Opponent had 100-yard rusher	1-0	4-0	1-0	1-1	2-1	: 0-		1-1	: 121-16	16-23	37-39	
When Opponent had 100-yard receiver	4-0	8-0	2-1	0-1	2-2	2-0		2-1	36-13	23-28	59-41	
When Opponent had 300-yard passer	4-0	8-0	2-0	0-1	2-1	: 0-0		0-1	16-7	13-14	29-21	
Trion opponiont had doo yard passor	→ 0	0 0		0 1	۷.	:	, 01	0 1	: '''	10 17	20 21	

### TRANSACTIONS BY DATE

12/20

3/2 Waived LB A.J. Hawk, TE Donald Lee 9/3 and S Derrick Martin 3/3 Re-signed LB A.J. Hawk 3/4 Re-signed S Charlie Pepeah Signed WR Diondre Borel, S Anthony 7/28 Bratton, T Ray Dominguez, C Sampson Genus, WR Tori Gurley, FB Jon Hoese, S M.D. Jennings, LB Elijah Joseph, LB Jamari Lattimore, CB Brandian Ross, RB Brandon Saine, T Theo Sherman, WR Shaky Smithson, LB Vic So'oto and WR Kerry Taylor 7/29 Waived LB Nick Barnett, LB Brandon Chillar, DE Justin Harrell, LB Brady Poppinga and T Mark Tauscher released; S Michael Greco and LB Curtis Young; Signed WR Randall Cobb, TE D.J. Williams, G Caleb Schlauderaff, LB D.J. Smith, LB Ricky Elmore, TE Ryan Taylor, DE 9/4 Lawrence Guy, DE Chris Donaldson, DE Elisha Joseph Signed T Derek Sherrod, RB Alex 7/30 Green and CB Davon House: Re-signed K Mason Crosby, TE Spencer Havner and WR Brett 9/20 Swain

Re-signed FB John Kuhn

Signed LB K.C. Asiodu

Waived LB Diyral Briggs

Re-signed WR James Jones

Waived TE Spencer Havner, T Theo

Sherman and WR Brett Swain

Waived WR Antonio Robinson, LB

K.C. Asiodu and G Adrian Battles

7/31

8/1

8/3

8/15

8/28

8/30

Waived WR Diondre Borel, S 10/31 Anthony Bratton, T Chris Campbell, T/G Ray Dominguez, NT Chris Donaldson, LB Ricky Elmore, C Sampson Genus, CB Josh Gordy, WR Tori Gurley, QB Graham Harrell, FB Jon Hoese, LB Cardia Jackson, DE Eli Joseph, LB Elijah Joseph and S Anthony Levine, C/G Nick McDonald, RB Dimitri Nance waived, CB Brandian Ross, NT Jay Ross, RB Brandon Saine, WR Kerry Taylor, S/CB Brandon Underwood and WR Chastin West; Traded FB Quinn Johnson to Tennessee Titans for undisclosed draft choice: Traded G Caleb Schlauderaff to New York Jets for undisclosed draft choice; Placed DE Lawrence Guy and WR Shaky Smithson on injured reserve

Signed WR Diondre Borel, T/G Ray Dominguez, C Sampson Genus, WR Tori Gurley, QB Graham Harrell, CB Brandian Ross, RB Brandon Saine and WR Chastin West to practice squad

WR Chastin West signed by Jacksonville Jaguars Signed DL Johnny Jones to practice

9/21

10/12

10/13

squad Placed S Nick Collins on injured

reserve; Signed G/T Ray Dominguez to active roster

Signed C/G Cecil Newton to practice squad

Placed RB Alex Green on injured reserve; Signed RB Brandon Saine to active roster; Released C/G Cecil Newton from practice squad; Signed S Anthony Levine and C/G Paul Fenaroli to practice squad

Released C/G Paul Fenaroli from practice squad; Signed T Chris Campbell to practice squad

Placed TE Andrew Quarless on injured reserve: Signed QB Graham Harrell to active roster from practice squad; Signed G Jake Vermiglio to practice squad

Released G Jake Vermiglio from practice squad; Signed FB Jon Hoese to practice squad

Placed T Derek Sherrod on injured reserve; Signed T Herb Taylor

### TRANSACTIONS BY PLAYER

Asiodu, K.C. – LB 8/3/11 Signed 8/28/11 Waived Barnett, Nick - LB 7/29/11 Waived Battles, Adrian - G 8/28/11 Waived Borel, Diondre - WR 7/28/11 Signed Waived 9/3/11 Signed to practice squad 9/4/11 Bratton, Anthony - S 9/3/11 Waived Briggs, Diyral - LB 8/15/11 Waived Campbell, Chris - T Waived 11/8/11 Signed to practice squad Chillar, Brandon - LB 7/29/11 Waived Cobb, Randall - WR 7/29/11 Signed Collins, Nick - S 10/12/11 Placed on injured reserve (neck) Crosby, Mason - K Re-signed 7/30/11 Dominguez, Ray - T 7/28/11 Signed 9/3/11 Waived 9/4/11 Signed to practice squad Signed to active roster 10/12/11 Donaldson, Chris - DE 7/29/11 Signed 9/3/11 Waived Elmore, Ricky - LB 7/29/11 Signed 9/3/11 Waived Fenaroli, Paul - C/G 10/31/11 Signed to practice squad 11/8/11 Released from practice squad Genus, Sampson - C 7/28/11 Signed Waived 9/3/11 9/4/11 Signed to practice squad

Gordy, Josh – CB 9/3/11 Waived Greco, Michael - S 7/29/11 Waived Green, Alex - RB 7/30/11 Signed 10/31/11 Placed on injured reserve (knee) Gurley, Tori - WR 7/28 /11 Signed 9/3/11 Waived 9/4/11 Signed to practice squad Guy, Lawrence - DE 7/29/11 Signed Placed on injured reserve 9/3/11 (concussion) Harrell, Graham - QB 9/3/11 Waived 9/4/11 Signed to practice squad 12/7/11 Signed to active roster Harrell, Justin - DE 7/29/11 Waived Havner, Spencer - TE 7/30/11 Re-signed 8/28/11 Waived Hawk, A.J. - LB Waived 3/2/11 3/3/11 Re-signed Hoese, Jon – FB 7/28/11 Signed Waived 9/3/11 Signed to practice squad 12/15/11 House, Davon - CB 7/30/11 Signed Jackson, Cardia – LB 9/3/11 Waived Jennings, M.D. - S 7/28/11 Signed Johnson, Quinn – FB 9/3/11 Traded to Tennessee Titans Jones, James - WR 8/1/11 Re-signed Jones, Johnny - DL

9/21/11 Signed to practice squad

Joseph, Elijah – LB 7/28/11 Signed 9/3/11 Waived Joseph, Eli - DE 7/29/11 Signed 9/3/11 Waived Kuhn, John - FB 7/31/11 Re-signed Lattimore, Jamari - LB 7/28/11 Signed Lee, Donald - TE 3/2/11 Waived Levine, Anthony - S Waived 10/31/11 Signed to practice squad Martin, Derrick - S 3/2/11 Waived McDonald, Nick - C/G 9/3/11 Waived Nance, Dimitri – RB 9/3/11 Waived Newton, Cecil - C/G Signed to practice squad 10/13/11 Released from practice squad 10/31/11 Peprah, Charlie - S 3/4/11 Re-signed Poppinga, Brady - LB Waived 7/29/11 Quarless, Andrew - LB Placed on injured reserve (knee) 12/7/11 Robinson, Antonio – WR 8/28/11 Waived Ross, Brandian - CB 7/28/11 Signed 9/3/11 Waived 9/4/11 Signed to practice squad Ross, Jay - NT 9/3/11 Waived Saine, Brandon - RB 7/28/11 Signed 9/3/11 Waived Signed to practice squad 9/4/11 10/31/11 Signed to active roster

8/28/11 7/30/11 12/20/11 7/29/11 7/28/11 9/3/11 7/30/11 8/28/11 7/29/11 12/20/11 7/28/11 9/3/11 Vermigilio, Jake - G Signed to practice squad 12/7/11 12/15/11 Released from practice squad West, Chastin - WR 9/3/11 Waived 9/4/11 Signed to practice squad 9/20/11 Signed by Jacksonville Jaguars Williams, D.J. - TE 7/29/11 Signed

Young, Curtis - LB

Waived

7/29/11

Schlauderaff, Caleb - G 7/29/11 Signed 9/3/11 Traded to New York Jets Sherman, Theo - T 7/28/11 Signed Waived Sherrod, Derek - T Signed Placed on injured reserve (leg) Smith, D.J. - LB Signed Smithson, Shaky - WR Signed Placed on injured reserve (shoulder) So'oto, Vic - LB 7/28/11 Signed Swain, Brett - WR Re-signed Waived Tauscher, Mark - T Waived Taylor, Herb – T Signed Taylor, Kerry - WR Signed Waived Taylor, Ryan – TE 7/29/11 Signed Underwood, Brandon - S/CB 9/3/11 Waived

### THE LAST TIME

Regular-Season Games Only

**RUSHING** 

200 Yards Rushing, Individual
BY PACKERS — Ahman Green, Dec. 28, 2003, vs. Denver (218 yards)
BY OPPONENT — Shaun Alexander, Nov. 27, 2006, at Seattle (201 yards)

100 Yards Rushing, Individual
BY PACKERS — Brandon Jackson, Oct. 10, 2010, at Washington (115 yards)
BY OPPONENT — Kahlil Bell, Dec. 25, 2011, vs. Chicago (121 yards)

100 Yards Rushing, Individual, One Half
BY PACKERS — Ryan Grant, Oct. 25, 2009, at Cleveland (100 yards in second half)
BY OPPONENT — Adrian Peterson, Oct. 23, 2011, at Minnesota (106 yards in

second half)

100 Yards Rushing and Receiving, Individual
BY PACKERS — Never
BY OPPONENT — Darrin Nelson, Nov. 13, 1983, at Minnesota (119 yards rushing, 137 receiving)

Two 100-Yard Rushers
BY PACKERS — Ryan Grant (106 yards) and DeShawn Wynn (106), Dec. 28, 2008, vs. Detroit

BY OPPONENT — Tony Dorsett (149 yards) and Robert Newhouse (101), Nov. 12, 1978, vs. Dallas at Milw.

Two 100-Yard Rushers and Two 100-Yard Receivers
BY PACKERS — Ryan Grant (106 yards) and DeShawn Wynn (106), Dec. 28, 2008, vs. Detroit, Donald Driver (111 yards) and Greg Jennings (101 yards), Dec. 28, 2008, vs. Detroit\* BY OPPONENT — Never

\*First time in NFL history

Four Touchdowns Rushing, Individual
BY PACKERS — Dorsey Levens, Jan. 2, 2000, vs. Arizona (8, 1, 5, 1 yards)
BY OPPONENT — DeAngelo Williams, Nov. 30, 2008, vs. Carolina (1, 1, 1, 1 yards)

Three Touchdowns Rushing, Individual
BY PACKERS — Ahman Green, Oct. 20, 2002, vs. Washington (24, 2, 8 yards)
BY OPPONENT — DeAngelo Williams, Nov. 30, 2008, vs. Carolina (1, 1, 1, 1 vards)

Two Touchdowns Rushing, Individual

BY PACKERS — Ryan Grant, Dec. 11, 2011, vs. Oakland (47, 6 yards) BY OPPONENT — DeAngelo Williams, Nov. 30, 2008, vs. Carolina (1, 1, 1, 1 yards)

**PASSING** 

400 Yards Passing, Individual
BY PACKERS — Matt Flynn, Jan. 1, 2012, vs. Detroit (480 yards)
BY OPPONENT — Matthew Stafford, Jan. 1, 2012, vs. Detroit (520 yards)

300 Yards Passing, Individual
BY PACKERS — Matt Flynn, Jan. 1, 2012, vs. Detroit (480 yards)
BY OPPONENT — Matthew Stafford, Jan. 1, 2012, vs. Detroit (520 yards)

Five Touchdown Passes, Individual
BY PACKERS — Matt Flynn, Jan. 1, 2012, vs. Detroit (7, 80, 36, 58, 35, 4 yards)
BY OPPONENT — Matthew Stafford, Jan. 1, 2012, vs. Detroit(8, 13, 2, 5, 12 yards)

Four Touchdown Passes, Individual
BY PACKERS — Matt Flynn, Jan. 1, 2012, vs. Detroit (7, 80, 36, 58, 35, 4 yards)
BY OPPONENT — Matthew Stafford, Jan. 1, 2012, vs. Detroit(8, 13, 2, 5, 12 yards)

Three Touchdown Passes, Individual
BY PACKERS — Matt Flynn, Jan. 1, 2012, vs. Detroit (7, 80, 36, 58, 35, 4 yards)
BY OPPONENT — Matthew Stafford, Jan. 1, 2012, vs. Detroit(8, 13, 2, 5, 12 yards)

<u>Six Interceptions Thrown, Individual</u>
BY PACKERS — Tom O'Malley, Sept. 17, 1950, vs. Detroit
BY OPPONENT — Don Horn, Sept. 26, 1971, vs. Denver at Milw.

Five Interceptions Thrown, Individual

BY PACKERS — Brett Favre, Oct. 30, 2005, at Cincinnati BY OPPONENT — Rich Gannon, Oct. 28, 1990, vs. Minnesota at Milw.

Four Interceptions Thrown, Individual
BY PACKERS — Brett Favre, Dec. 25, 2005, vs. Chicago
BY OPPONENT — Carson Palmer, Dec. 11, 2011, vs. Oakland

RECEIVING

10 or More Receptions, Individual
BY PACKERS — Donald Driver, Nov. 22, 2007, at Detroit (10 receptions)
BY OPPONENT — Tony Gonzalez, Nov. 4, 2007, at Kansas City (10 receptions)

200 Yards Receiving, Individual
 BY PACKERS — Javon Walker, Sept. 26, 2004, at Indianapolis (200 yards)
 BY OPPONENT — Calvin Johnson, Jan. 1, 2012, vs. Detroit (244 yards)

100 Yards Receiving, Individual
BY PACKERS — Jordy Nelson, Jan. 1, 2012, vs. Detroit (162 yards)
BY OPPONENT — Calvin Johnson (244 yards) and Brandon Pettigrew (116), Jan. 1, 2012, vs. Detroit

100 Yards Receiving, One Half, Individual
BY PACKERS — James Jones, Oct. 9, 2011, at Atlanta (132 yards in second half)

BY OPPONENT — Calvin Johnson, Jan. 1, 2012, vs. Detroit (171 yards in first second half)

Two 100-Yard Receivers
BY PACKERS — Greg Jennings (142 yards) and Jordy Nelson (124 yards), Dec. 26, 2010, vs. N.Y. Giants

BY OPPONENT — Calvin Johnson (244 yards) and Brandon Pettigrew (116), Jan. 1, 2012, vs. Detroit

Four Touchdown Receptions, Individual
BY PACKERS — Sterling Sharpe, Nov. 24, 1994, at Dallas (1, 36, 30, 5 yards)
BY OPPONENT — Never

Three Touchdown Receptions, Individual
BY PACKERS — Jordy Nelson, Jan. 1, 2012, vs. Detroit (7, 36, 58 yards)
BY OPPONENT — Vincent Jackson, Nov. 6, 2011, at San Diego (23, 5, 29 yards)

Two Touchdown Receptions, Individual
BY PACKERS — Jordy Nelson, Jan. 1, 2012, vs. Detroit (7, 36, 58 yards)
BY OPPONENT — Titus Young, Jan. 1, 2012, vs. Detroit (8, 2 yards)

**INTERCEPTIONS** 

Four Interceptions, Individual
BY PACKERS — Willie Buchanon, Sept. 24, 1978, at San Diego BY OPPONENT — Never

Three Interceptions, Individual

BY PACKERS — Tom Flynn, Oct. 28, 1984, vs. Detroit BY OPPONENT — Vencie Glenn, Dec. 27, 1992, at Minnesota

Two Interceptions, Individual

BY PACKERS — Tramon Williams, Nov. 20, 2011, vs. Tampa Bay BY OPPONENT — Jason David, Nov. 24, 2008, at New Orleans

Interception Returned for Touchdown
BY PACKERS — Clay Matthews, Dec. 4, 2011, at N.Y. Giants (38 yards)
BY OPPONENT — Kyle Arrington, Dec. 19, 2010, at New England (36 yards)

Five Touchdowns, Individual
BY PACKERS — Paul Hornung, Dec. 12, 1965, at Baltimore (2-, 9-, 3-yard runs; 50-, 65-yard receptions)

BY OPPONENT — Never

Four Touchdowns, Individual

BY PACKERS — Dorsey Levens, Jan. 2, 2000, vs. Arizona (8-, 1-, 5-, 1-yard runs)

BY OPPONENT — DeAngelo Williams, Nov. 30, 2008, vs. Carolina (1-, 1-, 1-, 1-vard runs)

<u>Three Touchdowns, Individual</u> BY PACKERS —Jordy Nelson, Jan. 1, 2012, vs. Detroit (7-, 36-, 58-yard receptions)

BY OPPONENT — Vincent Jackson, Nov. 6, 2011, at San Diego (23-, 5-, 29-yard receptions)

FIELD GOALS/PATs

Five Field Goals Made, Individual BY PACKERS — Ryan Longwell, Sept. 24, 2000, at Arizona (38, 47, 48, 37, 22 vards)

BY OPPONENT — Jason Hanson, Nov. 27, 2003, at Detroit (42, 28, 49, 46, 32

Four Field Goals Made, Individual

BY PACKERS — Mason Crosby, Dec. 11, 2011, vs. Oakland (34, 38, 49, 33 yards)

BY OPPONENT — Ryan Succop, Dec. 18, 2011, at Kansas City (19, 32, 46, 20

### THE LAST TIME

yards)

**50-Yard Field Goal**BY PACKERS — Mason Crosby, Oct. 23, 2011, at Minnesota (58 yards)
BY OPPONENT — Nick Novak, Nov. 6, 2011, at San Diego (52 yards)

BIOCKER Field-Goal Attempt
BY PACKERS — Johnny Jolly, Sept. 27, 2009, at St. Louis (48-yard Josh Brown attempt)

BY OPPONENT — Jay Ratliff, Nov. 7, 2010, vs. Dallas (54-yard Mason Crosby attempt)

<u>Two-Point Conversion</u>
BY PACKERS — Brandon Jackson, Dec. 20, 2009, at Pittsburgh (pass from Aaron

BY OPPONENT — Tony Scheffler, Jan. 1, 2012, vs. Detroit

Point After Touchdown Missed
BY PACKERS — Mason Crosby, Dec. 11, 2011, vs. Oakland (blocked, fifth attempt)

BY OPPONENT — John Kasay, Oct. 3, 2005, at Carolina (blocked, second attempt)

Blocked Point After Touchdown

BY PACKERS — Cullen Jenkins, Oct. 3, 2005, at Carolina (John Kasay, second attempt)

BY OPPONENT Desmond Bryant, Dec. 11, 2011, vs. Oakland (Mason Crosby, fifth attempt)

**PUNTING** 

70-Yard Punt
BY PACKERS — Tim Masthay, Dec. 18, 2011, at Kansas City (71 yards)
BY OPPONENT — Brian Moorman, Dec. 22, 2002, vs. Buffalo (84 yards)

<u>60-Yard Punt</u>
BY PACKERS — Tim Masthay, Dec. 18, 2011, at Kansas City (71 yards)
BY OPPONENT — Andy Lee, Dec. 5, 2010, vs. San Francisco (61 yards)

**Blocked Punt** 

BY PACKERS — Marcus Wilkins, Sept. 29, 2003, at Chicago (Brad Maynard,

BY OPPONENT — Geno Hayes, Nov. 8, 2009, at Tampa Bay (Jeremy Kapinos, punter)

10 Punts, Individual
BY PACKERS — Jon Ryan, Nov. 19, 2006, vs. New England (10 punts; 459 yards)
BY OPPONENT — Chris Kluwe, Dec. 21, 2006, vs. Minnesota (10 punts; 434 yards)

No Punts
BY PACKERS — Dec. 17, 1989, at Chicago
BY OPPONENT — Nov. 22, 1981, at Tampa Bay

OTHER SPECIAL TEAMS

<u>Kickoff Returned for Touchdown</u>
BY PACKERS — Randall Cobb, Sept. 8, 2011, vs. New Orleans (108 yards)
BY OPPONENT — Jerry Azumah, Dec. 7, 2003, vs. Chicago (88 yards)

Punt Returned for Touchdown
BY PACKERS — Randall Cobb, Nov. 14, 2011, vs. Minnesota (80 yards)
BY OPPONENT — Darren Sproles, Sept. 8, 2011, vs. New Orleans (72 yards)

Blocked (Opponent) Field Goal Returned for Touchdown
BY PACKERS — Willie Buchanon, Dec. 17, 1972, at New Orleans (57 yards)
BY OPPONENT — Shawn Springs, Nov. 1, 1999, vs. Seattle (61 yards)

BIOCKED Punt Returned for Touchdown
BY PACKERS — Tiger Greene, Dec. 2, 1990, at Minnesota (36 yards; Harry Newsome, punter)

BY OPPONENT — Ronde Barber, Nov. 8, 2009, at Tampa Bay (31 yards; Jeremy Kapinos, punter)

Recovered Own Onside Kick Attempt
BY PACKERS — Jordy Nelson, Oct. 2, 2011, vs. Denver (Mason Crosby, kicker)
BY OPPONENT — Darrell Stuckey, Nov. 6, 2011, at San Diego (Nick Novak, kicker)

**OTHER DEFENSE** 

Shutout Posted
BY PACKERS — Oct. 31, 2010, at N.Y. Jets (9-0)
BY OPPONENT — Nov. 19, 2006, vs. New England (35-0)

Fumble Returned for Touchdown
BY PACKERS — Erik Walden, Dec. 11, 2011, vs. Oakland (5 yards)
BY OPPONENT — Jermaine Phillips, Sept. 28, 2008, at Tampa Bay (38 yards)

Safety Scored

BY PACKERS — Team, Jan. 3, 2010, at Arizona (Reggie Wells penalized for holding in the end zone)
BY OPPONENT — Rolando McClain, Dec. 11, 2011, vs. Oakland (Matt Flynn

tackled)

<u>Five Sacks, Individual</u>
BY PACKERS — Vonnie Holliday, Dec. 22, 2002, vs. Buffalo
BY OPPONENT — Antwan Odom, Sept. 20, 2009, vs. Cincinnati

Four Sacks, Individual
BY PACKERS — Kabeer Gbaja-Biamila, Jan. 2, 2005, at Chicago
BY OPPONENT — Jared Allen, Oct. 5, 2009, at Minnesota

Three Sacks, Individual
BY PACKERS — Erik Walden, Jan. 2, 2011, vs. Chicago BY OPPONENT — Cameron Wake, Oct. 17, 2010, vs. Miami

**MISCELLANEOUS** 

No Penalties
BY PACKERS — Dec. 25, 2011, vs. Chicago
BY OPPONENT — Dec. 14, 1997, at Carolina

Game Without Touchdown
BY PACKERS — Dec. 12, 2010, at Detroit BY OPPONENT — Oct. 16, 2011, vs. St. Louis

50 Points, Game
BY PACKERS — 52, Oct. 9, 2005, vs. New Orleans
BY OPPONENT — 51, Nov. 24, 2008, at New Orleans

40 Points, Game
BY PACKERS — 45, Jan. 1, 2012, vs. Detroit
BY OPPONENT — 41, Jan. 1, 2012, vs. Detroit

**500 Yards Total Offense**BY PACKERS — 550, Jan. 1, 2012, vs. Detroit
BY OPPONENT — 575, Jan. 1, 2012, vs. Detroit

Tie Game

Green Bay 17, Denver 17, Sept. 20, 1987, at Milwaukee

# GREEN BAY 42, NEW ORLEANS 34 Lambeau Field, Thursday, Sept. 8, 2011. Attendance: 70,555. Time: 3:09. Weather: 68° F, Humidity: 67 percent, Wind: Variable 5 mph GAME

GREEN BAY, Wis. -- A Super Bowl hangover and the NFL lockout weren't about to slow down Aaron Rodgers and the Green Bay Packers. The New Orleans Saints just couldn't keep up.

Rodgers came out on top in a memorable opening-night duel with Drew Brees, and the Packers made a goal-line stand on the final play of the

game to beat the Saints 42-34 on Thursday night.
With the Saints on the 1-yard line, Clay Matthews and safety Morgan Burnett led a swarm of Packers defenders who stopped Saints rookie running back Mark Ingram short of the goal line.

Progress and Brees had big games, but Packers rookie Randall Cobb stole the show.

Cobb, a second-round draft pick out of Kentucky, caught a touchdown from Rodgers and ran a kickoff back 108 yards for a score in the third quarter--tynia an NEL record for the longest kickoff return in history.

In the wake of a rules change designed to promote touchbacks, Cobb just decided to run one back from deep in the end zone.

Rodgers threw for 312 yards and three touchdowns, including a late touchdown to Jimmy Graham that cut the lead to 8 with 2:15 left.

Brees threw for 412 yards and three touchdowns, including a late touchdown to Jimmy Graham that cut the lead to 8 with 2:15 left.

After a Green Bay punt, Brees marched the Saints to the Packers 9-yard line and spiked the ball with 3 seconds left. Green Bay's A.J. Hawk was called for pass interference and the ball was placed at the 1.

Led by Matthews and Burnet, the Packers defense swarmed Ingram short of the goal line and the game was over.

Led by Matthews and Burnet, the Packers defense swarmed Ingram short of the goal line and the game was over.

Led by Matthews and Driver, who tied James Lefton's Packers franchise mark for carer yards receiving with 9.656.

The Packers most impressive scoring play of the night came courtesy of Cobb, who fielded the ball deep in the Packers end zone in the third quarry but the contract and an another packers end zone in the third packers.

rambled to the end zone.
Cobb's 108-yard return tied an NEL record set by New England's Ellis Hobbs in September 2007. It also was the Packers' first kickoff return for a touchdown since Allen Rossum in 2000.

Cobb's big return gave the Packers a 35-20 lead, but the game wasn't over. Darren Sproles answered with a long kickoff return of his own, and Bress drove the Saints for a 29-yard buchdown to Devery Henderson.
With a massive stage engulfing a portion of the Lambeau Field parking lot for a pregame concert, Thursday night certainly felt like a big game had come to the NRL's smallest marker. Going into the game, Greg Jennings compared it to a "mini Super Bowt."
But there wasn't anything small about the Packers' performance, proving once again that they were ready for the bright lights and a tough

OFFICIALS — Referee: Clete Blakeman (34); Line Judge: Jeff Seeman (45); Head Linesman: Tony Veteri (36); Field Judge: Buddy Horton (82); Umpire: Garth DeFelice (53); Side Judge: Greg Meyer (78); Back Judge: Terrence Miles (111); Replay Official: Dick Creed

## STARTING LINEUPS

### Green Bay Packers Green Bay Packers Anse LDE 79 R. Pickett NT 90 B.Rail LOLB 52 C. Matthews BLB 56 D. Hawk MLB 55 D. Bishop ROB 93 E. Walden LCB 38 T. Williams S 42 W. Multimett S 42 W. M. Burnett S 36 W. D. W. Burnett S 42 W. M. Burnett S 42 W. M. Burnett S 42 W. M. Burnett S 42 W. Burnett S 53 L. Bush S 54 L. W. Burnett S 55 L. Bush S 64 L. W. Burnett D 55 L. Bush S 7 S. Shields Jennings Clifton J.Sitton B.Bulaga J.Finley D.Driver J.Nelson A.Rodgers Offense Lang Wells WR WR THE GRAND GR Jere: Clete. Je: Garth DeFelice (5-). New Orleans Saints See July Mastride The Second of Tankin DT 99 A-Frankin Second of Tankin Second of Tan J.Greer T.Porter R.Harper M.Jenkins SLB MLB WLB LCB RCB SS FS Offense M.Colston 74 J.Bushrod 74 J.Bushrod 75 C.Nicks 76 C.Nicks 73 J.Evans 73 J.Evans 80 J.Graham 19 D.Henderson 9 D.Brees 22 P.Thomas 45 J.Collins

GREEN BAY SUBSTITUTIONS — K 2 M.Crosby, P 8 T.Masthay, WR 18 R.Cobb, RB 20 A.Green, CB 22, P.Lee, CB/S 24 J.Bush, S 26 C.Peptach, FB 30 J.Mathn, RB 44 J.Satrks, LB 49 R.Fancols, LB 51 D.Smith, LB 57 J.Lattimore, LB 59 B.Jones, LS 61 B.Goode, C/G 62 E.Dietrich-Smith, 677 74 M.Newhouse, TE 81 A.Quarless, TE 83 T.Crabtree, TE 84 D.Williams, WR 89 J.Jones, DE 94 J.Wynn, NT 95 H.Green, DE 98 C.Wilson, DID NOT PLAY — 08 10 M.Fynn.

	P	Hon	ᆵ	9	9	9	9	9	오	
	<b>H</b> 000	10	Œ	0	0	-	0	0	-	
	0	Visitor (1) (1) (1) (1) (1) (1) (1) (1) (1) (1)	出	0	0	0	0	0	7	
	4 / /		QBH FF	-	0	0	0	0	6	
	411/1/	Visito		9	0-0	0-0	0-0	0.5-5	3-23	
				4	4	4	2	10.	75 3	
	<b>6</b> 07		Ε	-	0	_	0	0	4	
		ial)	Α	0	-	-	0	0	8	
	<b>2</b> 10 /	52)	5	4	က	က	2	-	22	
ਰ	<b>4</b> 100 €	6, 4:6 3:05) 3:25) 3:20) 3:20) 5. (c	_							
FIELD GOALS (made ( ) & missed)	<u>1</u>	Play Description (Extra Point) (Drive Info)   Usition		J.Wynn	B.Raji	T.Williams	C.Woodson	J.Bush	Totals	
S (m		(Driv (R.C (M.C (M.C (M.C (M.C (M.C (M.C (M.C (M	Ö	0	0	0	က	-	0	0
OAL		Sodgers J. Street J. Stree	I	0-0	9	0-0	0-0	0-0	9	0-0
D.G		A.Rocan I. A. A.Rocan I. A. A.Rocan I. A. A.Rocan I. A. A.Rocan I. A. A.Rocan I. A.Rocan	띮		0	0	0	0	0	0
E		(Ext ss fro from ass from goal ( mt retur retur retur from from BAN			0	_	_	0	0	0
		d. pass pass yd. p yd. p pass field d. pur run ( field field M. kick o yd. n (M. m pass	Sck QBH FF	0	_	0	0	2	0	0
		Scrip 18 7 y 3 yd. 3 yd. 2 yd. 7 2 yd. 7 7 yd. 8 yd. 5 yd. ru 5 yd. ru	성	9-0	으	0-0	오	13	오	2-2
(38)	nts	nning lson 3 sache sache say 3 say 3 say 3 say 3 say 3 say 3 say 3 say 3 say 3 say 3 arks 1 say 3 arks 1 say 3 arks 1 ander 1	S		_	_	9	6 1-		5 0.5-5
(30) (38)	New Orleans Saints Green Bay Packers	P.S. S.	F	0	0	0	0	_	0	0
	)rlear Bay		A	2	0	-	-	2	4	_
	Vew (	Tine 10:12 6:29 3:37 0:19 9:44 8:55 2:05 8:45 7:00 11:52	片	6	=	9	2	4	2	4
		<u>++++</u>	_							
J.Kasay	VISITOR: HOME:	Team Packers Packers Packers Saints Saints Saints Packers Saints Packers Saints Packers Saints		M.Burnett	D.Bishop	N.Collins	S.Shields	E.Walden	R.Pickett	A.Hawk

Green Bay Packers	ALL TUS A	12 5/ 4.8	9 40 4.4	5 2.5	Prs 4	27 103 3.8		ATT CMP YDS SK/YD TD		35 27 312 2/16 3 36	4	6 77 12.8	4 41 10.3	35 17.7	7 7 335	-1-	Judones 1 1.0 1 Total 27 312 11.6 36	INTERCEPTIONS NO YDS AVG LG		PUNTING NO YDS AVG NET TB IN20	T.Masthay 4 170 42.5 14.5 1 0	Total 4 170 42.5 14.5 1 0	RETURNS NO YDS AVG F	1 5 5.0	1) 0 0 0.0 0	01	0 0.0	RETURNS NO YDS AVG FC	2 135 6	0.0		Returns 2 135 67.5 0 108t	ddO uwO	FUMBLES FumLost Rec Yds TD FF Rec Yd	N.Collins 0 0 0 0 1 0 0	
	-				3	21 0		Z	0	36 0 112.5	LG TD			31t			36 3	LG TD		IN20 LG	0 53	0 53	LG TD	72t 1	0 0	0 0		_	57 0		0 0	22		Yds TDBd	0 0	
ns Saints	₹			7 3.5	3 3.0	81 3.9		P		က	٩		81 13.5	56 14.0	37 9.3		419 13.1	⋖	0.0	_		0 36.5 1	ŭ.		0.0	0.0		AVG FC			0.0			TD FF Re	c	
New Orleans Saints		13	2	2	-	21		CMP YDS	32 419	32 419				υ4			32 4		0	YDS /	86	98 49.0	NO YDS	2 92	1 0	0 8		NO YDS	2 76		4 0	3 83	Own	څ		- 1
ONITION	M lagam	M.Ingram	P.Thomas	D.Sproles	D.Brees	Total		NG ATT	D.Brees 49	Total 49	PASS RECEIVING	D.Henderson	M.Colston	K.Meachem .I Graham	P.Thomas		Total	INTERCEPTIONS	lotal	ž	T.Morstead 2	Total 2	ETURNS	D.Sproles	(downed)	(t'back)		TURNS	D.Sproles			Returns		s	M.Colston 1	

	Visitor	Home		Visitor	Home
	Saints	Packers		Saints	Packers
TOTAL FIRST DOWNS	27	24	FGs - PATs had blocked	0-0	0-0
By Rushing	2	10	Net Punting Average	36.5	14.5
By Passing	20	14	: TOTAL RETURN YARDS (not inc. kickoffs) 92	ffs). 92	2
By Penalty	2	0	No. and Yards Punt Returns	2-92	1-5
THIRD-DOWN EFFICIENCY	9-14-64% 8-12-67%	8-12-67%	No. and Yards Kickoff Returns	3-83	2-135
FOURTH-DOWN EFFICIENCY	0-1-0%	%0-0-0	: No. and Yards Interception Returns	0-0	0-0
TOTAL NET YARDS	477	338	: PENALTIES Number and Yards	3-15	6-48
Total Offensive Plays	73	64	FUMBLES Number and Lost	Ξ	0-0
Average gain per offensive play	6.5	6.2	TOUCHDOWNS	4	9
NET YARDS RUSHING	8	103	: Rushing	0	2
Total Rushing Plays	21	27	Passing 3	3	က
Average gain per rushing play	3.9	3.8	: Returns	-:-	-
Tackles for a loss-number and yards	1-2	2-3	: EXTRA POINTS Made-Attempts	4-4	9-9
NET YARDS PASSING	396	296	Kicking Made-Attempts	4-4	4-4
Times thrown - yards lost att. to pass	3-23	2-16	: FIELD GOALS Made-Attempts	2-2	0-0
Gross yards passing	419	312	: RED-ZONE EFFICIENCY	1-5-20% 4-4-100%	1-4-100%
PASS ATT-COMP-INT	49-32-0	35-27-0	GOAL-TO-GO EFFICIENCY.	1-2-50% 2-2-100%	2-2-100%
Avg gain per pass play	7.6	8.0	SAFETIES	0	0
KICKOFFS Number-In EZ-Touchbacks	7-6-4	7-6-4	: FINAL SCORE	34	42
PUNTS Number and Average	2-49.0	4-42.5	. TIME OF POSSESSION	27:06	32:54
Had Blocked	0	0			

0----8

0

9 0

0 2 9

2

2

က

C.Matthews

CHARLOTTE, N.C. — For the second straight week, Cam Newton threw for more than 400 yards, sidestepped pass rushers and moved the Carolina Panthers up and down the field.

Leave it to Aaron Rodgers and the Super Bowl champion Green Bay Packers to spoil Newton's home debut.

Rodgers threw for 308 yards and two scores, while the Packers withstood a 432-yard passing day from the No. 1 overall draft pick to beat the

Panthers 30-23 on Sunday

A week after throwing for 422 yards — the most in league history by a rookie in his professional debut — Newton topped himself by throwing for a frankliss single-game record. He passed for one touchdown and also ran for a 4-yard score with 37 seconds left to bring Carolina within seven, but the Packers recovered the onside kick to seal the victory seal the victory seal the victory seal the victory was the one to direct his team to a victory. He found Greg Jennings for a 49-yard touchdown pass While Newton racked up the big yards, Rodgers was the one to direct his team to a victory. He found Greg Jennings for a 49-yard touchdown pass

White were found and the comparation of the control 
mistakes. His first came late in the second quarter by throwing to Smith in double coverage, with Woodson diving in front of Smith near the sideline for

His second interception came when he tried to throw against pressure from Matthews, with Woodson jumping in front of Smith for a second pick. On the third, Newton simply overthrew an open Legedu Naanee and the ball ended up in the arms of safety Morgan Burnett near midfield late

OFFICIALS — Referee: Alberto Riveron (57); Line Judge: Ron Phares (10); Head Linesman: Jim Mello (48); Fleld Judge: Steve Zimmer (33); Umpire: Scott Dawson (70); Side Judge: Jimmy DeBell (58); Back Judge: Gregory Steed (12); Replay Official: Bob Boylston

	Carolina Panthers		S.Smith LDE	J.Shockey DT	J.Gross NT	70 T.Wharton RDE 95 C.Johnson	R.Kalil SLB	G.Hangartner MLB	B.Bell WLB	CB	RCB	SS	FS
STARTING LINEUPS			WR	11	5	57	O	RG	RT	<b>1</b>	WR	QB	RB
	ay Packers	Defense				LOLB 52 C.Matthews							
	Green B	Offense	82	9/	70	C 63 S.Wells	71	75	83	80	12	25	30
			>	_	ت	O	<u>د</u>	~	Ε.	<	Ø	<u>«</u>	Œ

GREEN BAY SUBSTITUTIONS — K 2 M.Crosby, P 8 T.Masthay, WR 18 R.Cobb, CB 22 P.Lee, CB/S 24 J.Bush, S 26 C.Peprah, S 43 Aramings, R8 44 J.Stark, L8 48 R.Francis, LB 51 D.Smith, LB 57 J.Lattimore, LB 59 B.Jones, LS 61 B.Goode, Cl/G 82 E.Dietrich-Smith, G/T 44 M.Newhouse, TE 81 A.Quarless, TE 82 R.Taylor, TE 84 D.Williams, WR 87 J.Nelson, TE 88 J.Finley, WR 89 J.Jones, NT 95 H.Green, DE 98 C.Wilson, DID NOT PLAY — 08 10 M.Fynn.

		<b>Total</b> 30 23	HOME 123 133 13 13 13 13 13 13 13 13 13 13 13 1	nt PD	0-0	0-0	0-0	0-0	0-0	2-6 8		
		<b>o</b> 000	Visitor   0   0   0   0   0   0   0   0   0		0	0	0	0	0	_		
			> : : : : : : : : : : : : : : : : : : :	SBH FF	0 0	0	0	0	0	5		
		<b>4</b> 01			0-0	9	2	2	오	58		
	(21)		-	s H	m	m	-	-	-	64 4-		
	(20) (33) (21)	<u>പ</u> ര 0		널	0	0	0	0	0	က		
	(20		cial)	<b>V</b>	0	7	0	-	0	17		
		<b>⊘</b>   ∼ ∞	<del></del>	5	က	-	-	0	-	47		
FIELD GOALS (made () & missed)	O.Mare	<b>-</b> 10 0	Play Description (Extra Point) (Drive Info) B.13Fell 3 Vd. pass from C.O.Newton (O.Mare kick) (10-85, 5:40) O.Mare 20 Vd. Fleid Goal (5-4, 2.41) O.Mare 30 Vd. Fleid Goal (9-54, 4.24) J.Kuhn 1 Vd. Crosby kick) (11-80, 4:50) J.Kuhn 1 Vd. Crosby kick) (11-80, 4:50) M.Crosby 37 Vd. Fleid Goal (4-1, 1:19) M.Crosby 37 Vd. Fleid Goal (4-1, 1:19) M.Crosby 34 Vd. Fleid Goal (1-377, 5:23) O.Mare 21 Vd. Fleid Goal (1-377, 5:23) O.Mare 21 Vd. Fleid Goal (1-377, 5:23) O.Mare 21 Vd. Fleid Goal (1-377, 5:23) C.Newton 4 Vd. trun (O.Mare Kick) (6-83, 1:37) GREEN BAY DEFENSIVE STATISTICS (official)		0 N.Collins	2 A.Hawk	2 S.Shields	1 R.Pickett	1 C.Wilson	0 Totals	0	0
OAL			2011) (10	III PD	0-0	5-6	<del>-</del> 0	0-0	0-0	0-0	0-0	0-0
LD G			C.New C.S.New (9-54 (9-54 (9-54 (9-54 (13-7 (13-7 are kii	H	0	<del>.</del>	0	0	0	0	0	0
분			from Goal Goal Goal Goal Goal Goal Goal Goal		0	0	-	0	0	0	0	0
			ption pass pass pass Field va. Field vd. Field vd. Field d. pass d. run	OBH FF	0	0	0	0	က	2	0	0
	34)		Play Description (Extra Point) ( B. Lafal) 34 L. assa from C. Nawton (0) O. Mare 20 yd. Fleid Goal (9-54, 424) O.Mare 33 yd. Fleid Goal (9-54, 424) J.Kinh 1 yd. nu (M. Crosby kick) (11 J. Calennings 49 yd. pass from A. Rodgos M. Crosby 37 yd. Fleid Goal (4-1, 115 M. Crosby 19 yd. Fleid Goal (4-7, 75-55 O. Mare 21 yd. Fleid Goal (1-7-33, 45 O. Mare 21 yd. Fleid Goal (1-7-7, 5-55 J. Melsons 49 yd. pass from A. Rodgos C. Newton 49 yd. un (O. Mare kick) (6 C. Newton 49 yd. un (O. Mare kick) (6 C. Newton 49 yd. un (O. Mare kick) (6 C. Mare 10 J. M. C. Mare Kick) (6 C. Merkon 40 J. Un (O. Mare Kick) (6 C. Merkon 40 J. Un (O. Mare Kick) (6 C. Merkon 40 J. Un (0. Mare 40 J. Un (0. Mare Kick) (6 C. Merkon 40 J. Un (0. Mare 40 J. Un (0. M	Sck	1-13	9	<del>ر</del> ن	0-0	9	9	9	1-12
	(37) (19) (34)	kers	LaFell LaFell Mare Mare Mare Mare Muhn Jennii Crost Crost Mare Nelson Newton	Ħ	12	œ	7	7	7	2	2	4
	(32)	Green Bay Packers Carolina Panthers	<b>⊡</b> woojus≥≥ojio	벋	0	0	-	0	-	0	0	-
		en Ba olina	Time 9:20 6:32 6:32 112:23 10:22 5:43 0:57 0:57 0:37	<b>V</b>	က	7	_	_	က	_	2	-
		Gre	0000000444	5	6	9	9	9	4	4	က	က
	M.Crosby	VISITOR: HOME:	Team Panthers Panthers Panthers Panthers Packers		D.Bishop	C.Woodson	M.Burnett	J.Bush	C.Matthews	E.Walden	J.Wynn	B.Raji

RUSHING	ชิ `	reen B	Green Bay Packers ATT YDS AN	ckers AVG	ي و	2	₽	RUSHING		Carolina ATT	Carolina Panthers ATT YDS A	ers AVG	د ا		욘
Starks		σ	85		Δ.	40		C. Newton		-	73	7.	i -	100	
R.Grant		ာ ဟ	3 2		10.1	ρ σ: F	0 0	D.Williams		5 10	8 5	9.5	-	ر د د	- 0
A.Rodgers		2	13		9.	0	0	J.Stewart		9	2	, eo		2.0	0
J.Kuhn		-	_		1.0	-	-								
Total		21	124		6.6	40	-	Total		51	71	3.4	_	12	-
Α		>	(C)	_		Z	F	PASSING		CMP YDS	O)	0 TD	rg		H
A.Rodgers Total	S S	95 50 50 50 50 50 50 50 50 50 50 50 50 50	308 1/13	2 2	841	00	119.9	C.Newton Total	46 46	28 60.9	60.9 4/28		62	თ ო	72.0
S RECEIVIN	5 5	<b>O</b> 100	>	,		ୁ <b>ସ</b> ଞ୍=	F	PASS RECEIVING J. Stewart S. Smith	VING		Z		_	,	e°°
R.Grant G.Jennings R.Cobb J.Nelson		-1212	255 84 84 84		4.7 27.5 12.5 84.0	49t 13 84t	0-0-	BLaFell D.Williams J.Shockey L.Naanee		4 4 % C/	23 4 4 5 8 7 8 7 8	12.3 18.7 7.0	.,	83 83 83	-000
J.Jones D.Driver J.Kuhn			507		0.00	202	000	G.Olsen		-	34	34.0	.,	4	0
Total		32	419		3.1	36	က	Total		28	432	15.4	0	62	-
INTERCEPTIONS C.Woodson M.Burnett		8 0 -	<b>YDS</b>		AVG 3.0 0.0	<b>LG</b>	<b>E</b> ° °	INTERCEPTIONS	SNO	9	YDS	AVG	٦	LG	5
Total		က	9		5.0	2	0	Total		0	0	0.0		0	0
PUNTING N.T.Masthay Total	გ <sup>ო ო</sup>	YDS , 116 , 116	<b>AVG</b> 38.7 38.7	35.0 35.0	<b>B</b> 0 0	IN20 1	<b>5</b> 47 47	<b>PUNTING</b> J.Baker Total	<b>9</b> 8 8	<b>YDS /</b> 75 75	<b>AVG</b> 37.5 37.5	NET 1 37.5 37.5	<b>E</b> 0 0	N20 	<b>2</b> 9 9
PUNT RETURNS R.Cobb	ž	YDS		<b>AVG</b>	ე ~	<b>5</b> 0	₽°	PUNT RETURNS A.Fdwards	ž	YDS	٨	O -		_ ∠	<b>P</b> °
Returns	0	0		0.0	1 62	0	0	Returns	2 1	Ξ	5.5	. T			0
KICK RETURNS	8 0	YDS	•	AVG 6	ნ <sub>c</sub>	<b>P</b>	P°	KICK RETURNS	ž	YDS	AVG	ĭ		ے د	<b>P</b> <sup>c</sup>
D.Driver	v — c	0.01		2.0	000	5 20	000	(t'back)	2 2			0 0		0 74	0 0
(r back) Returns	ကက	53	_	0.0 17.7	00	30 0	00	Returns	5	107	21.4	4 0	_	24	0
ES	FumLost	§ e	γds	Б. Щ.	Opp FF Rec	Yds T	9 B	FUMBLES	FumLost	Own	ğ	ш	op ec Yds	₽,	Out Bds
R.Cobb M.Burnett	- 0	- 0	0 0	0 0	0 0	00	00	S.Smith J.Senn	- 0	- 0	00	0 -	00		0 0
C.Woodson	0	0	0	0	0	Ψ.		S.Considine	0	0 0	0	0	<del>.</del>	0 0	0
Total	-	0		0	-	<del>-</del>		Total	-				-		0
					11:-14										

	Visitor	Home	Visitor	Home
	Packers Panthers	anthers	Packers Panthers	anthers
TOTAL FIRST DOWNS	16	56	FGs - PATs had blocked0-0	0-0
By Rushing	2	9	Net Punting Average35.0	37.5
By Passing	6	18	TOTAL RETURN YARDS (not inc. kickoffs) 6	Ξ
By Penalty	2	2	No. and Yards Punt Returns0-0	2-11
THIRD-DOWN EFFICIENCY 5	5-12-42% 6-13-46%	3-13-46%	No. and Yards Kickoff Returns3-53	5-107
FOURTH-DOWN EFFICIENCY	0-1-0%	0-1-0%	No. and Yards Interception Returns3-6	0-0
TOTAL NET YARDS	419	475	PENALTIES Number and Yards7-57	9-20
Total Offensive Plays	25	71	FUMBLES Number and Lost1-1	-
Average gain per offensive play	9.1	6.7	TOUCHDOWNS	2
NET YARDS RUSHING	124	71	Rushing1	-
Total Rushing Plays	21	21	Passing 2	-
Average gain per rushing play	5.9	3.4	Returns 0	0
Tackles for a loss-number and yards	1-2	2-4	EXTRA POINTS Made-Attempts3-3	2-2
NET YARDS PASSING	295	404	Kicking Made-Attempts3-3	2-2
Times thrown - yards lost att. to pass	1-13	4-28	FIELD GOALS Made-Attempts3-3	3-3
Gross yards passing	308	432	RED-ZONE EFFICIENCY	2-6-33%
PASS ATT-COMP-INT	30-19-0	46-28-3	<b>GOAL-TO-GO EFFICIENCY</b> 1-2-50%	2-4-50%
Avg gain per pass play	9.2	8.1	SAFETIES	0
KICKOFFS Number-In EZ-Touchbacks	7-7-2	6-4-3	FINAL SCORE30	23
PUNTS Number and Average	3-38.7	2-37.5	TIME OF POSSESSION27:26	32:34
Had Blocked	0	0		

**P** ° °

മ <sub>രെ</sub>

**AVG** 3.7 0.2

ന ത 42

RUSHING J.Cutler M.Forte

٥٥٥٥

**2** 4 ∞ c 4

**AVG** 5.4 0.5 3.0 3.4

92 20 00

R.Grant J.Starks A.Rodgers RUSHING

 Green Bay Packers

 ATT
 YDS
 AVC

 17
 92
 5.

 11
 5
 0.

Total

Chicago Bears ATT YDS

CHICAGO — Aaron Rodgers threw for 297 yards, including three touchdown passes to Jermichael Finley, and the Packers shut down Jay Cutler and the Chicago Bears on the way to a 27-17 victory Sunday.

The stakes weren't as high as the previous meeting, when the Packers left Chicago's home field celebrating the NFC title on the way to the champlonship. Even so, they gave the Bears (1-2) more headaches in the NFL's longest-running series.

Rodgers led the charge, completing 28 of 38 passes. He threw his first interception of the season, when Brian Urlacher picked him off with the Packers leading 27-17 in the fourth quarter.

The Bears Took over at their 45, but two penalties -- holding by Chris Spencer and unnecessary roughness on Devin Hester for a confrontation with Sam Shields -- ended any shot at a comeback.

Rodgers hit Finley with a 6-yard TD on the game's opening drive, a 7-yarder early in the second quarter that made it 14-0, and a 10-yarder that

gave the Packers (3-0) a commanding 27-10 lead early in the fourth.

Greg Jennings caught nine passes for 19 yards, while Finley finished with seven receptions and 85 yards. Ryan Grant ran for 92, and Morgan Burnett intercepted Cutter twice on passes intended for Roy Williams to help the Packers remain unbeaten.

For the Bears, it was simply a brutal performance.

Their quarterback struggled in a big way and the running game was nonexistent again as Chicago dropped its second straight after an impressive win over Atlanta.

The Bears managed just 13 yards rushing. And with 12 attempts, they matched their second fewest for the second straight game.

Things were so bad against Green Bay that fans cheered sarcastically when he gained 3 yards early in the third period. But it wasn't like the quarterback was lighting things up, either.

Cuttler was 21 of 37 with two touchdowns and two interceptions and threw six straight incompletions to start the second half against a defense that allowed Drew Brees and Cam Newton to throw for more than 400. Worse, the Packers were without Pro Bowl safety Nick Collins, who suffered

78.9 78.9 70.0 0 0 0 0 0 0 0

AVG AVG 11.4 11.4 11.4 21.0 20.7 32.0 17.0

**SK/YD** 3/24 3/24

ATT CMP YDS S 37 21 302 37 21 302

**PASSING** J.Cutler Total

IN RT 1 111.4 1 111.4 Z

**LG** 25 25 25

**6** ~ ~

**SK/YD** 2/5 2/5

CMP YDS S 28 297 28 297

ATT 888

PASSING A.Rodgers **Fotal**  9

28 28 10 40 37 37 17 40 40

**YDS**80
87
27
84
62
32
17

PASS RECEIVING M.Forte D.Sanzenbacher J.Knox D.Hester K.Davis S.Hurd

**2**0m00000m

AVG 13.2 13.2 12.1 13.0 13.0 7.0 7.0

**202** 119 85 40 13 13

80 0 × 4 8 8 − − 8

PASS RECEIVING
G.Jennings
J.Finley
J.Jones
J.Nelson
J.Starks
R.Cobb
J.Kluth a season-ending neck injury the previous week.

Even so, Outler couldn't take advantage. In the second half of the second half of that NFC title game on the sideline with a knee Androt the only good news for tim was he stayed healthy after spending most of the second half of the sideline with a knee and the current and former players questioned his toughness on Twitter. While Cutler struggled, it wasn't a good game either for Williams. He was targeted four times and did not catch a pass after sitting out a game While Cutler struggled, it wasn't a good game either for Williams. He was targeted four times and did not catch a pass after sitting out a game

It was a better day for Johnny Knox, who caught four passes for 84 yards, but the Packers clearly controlled this one with a groin injury.

OFFICIALS — Referee: Mike Carey (94); Line Judge: Tim Podraza (47); Head Linesman: Dana McKenzie (8); Field Judge: Mike Weir (50); Umpire: Chad Brown (31); Side Judge: Boris Cheek (41); Back Judge: Kirk Doman (6); Replay Official: Al Jury

STARTING LINEUPS

	yo Bears	Defense							WLB 55 L.Briggs				
	Chicag	Offense	13 J.Knox	73 J.Webb	74 C.Williams	63 R.Garza	67 C.Spencer	68 F.Omiyale	87 K.Davís	23 D.Hester	18 D.Sanzenbacher	6 J.Cutler	22 M.Forte
מוחש שווים בווים			WR	5	5T	0	RG	RT	11	WR	WR	QB	RB
	ay Packers	Defense							LCB 21 C.Woodson				
	Green Ba	Offense	82	9/	2	63	7	75	88 J.Finley	83	80	12	25
			WR		<u>5</u>	ပ	RG	R	出	世	WR	QB	RB

В 

		<b>Total</b> 27 17	Home 0 0 7 7 7 10 10 17
		000	Visitor 7 7 1 4 1 1 1 1 1 1 1 1 1 1 1 1 1 1 1 1
		4 /	
	(22)	<b>m</b>  m0	VISIT 433 (VISIT 433) (VISIT 434) (VISIT 44)
ed)	1	<b>u</b>   22	3:35) 3:43) -80, 3:48) ., 3:14)
FIELD GOALS (made ( ) & missed)	R.Gould	1 7 0	Description (Extra Point) (Drive Info)           6 yd, pass from A Rodgers (M.Cnsoby kick) (8-80, 3:35)           7 yd, pass from A Rodgers (M.Cnsoby kick) (7-60, 3:43)           Indiacher 4 yd, pass from A Lottler (R.Gould kick) (7-80, 3:48)           Iny, 37 yd, Field Gast (1-61, 6:21)           Ab Zb, dr. Field Gast (7-73, 1:02)           In yaz 8 yd. Field Goal (6-53, 4:29)           1 0 yd, bass from A Rodgers (M.Crosby kick) (6-44, 3:14)           32 yd, pass from A Lottler (R.Gould kick) (1-32, 0:10)
	(37) (28)	Green Bay Packers Chicago Bears	Play C J.Finley J.Finley D.Sanz M.Cros R.Goul M.Cros J.Finley K.Davisi
		Green E Chicago	Otr Time 1 11:25 2 12:00 2 8:12 2 1:51 2 0:49 3 6:32 4 12:49
	M.Crosby	VISITOR: HOME:	Team Packers Packers Bears Packers Bears Packers Packers Backers

				_	GREEN	Ш	BA	<u>5</u>	Ē	<u> </u>	E STATISTICS	(offic	<u>a</u>							
	h	۷	TFLT	Š	성	BH	#		II F	Ö		5	4	Ħ	ㅂ	Sck	QBH	Ш	Æ	Ħ
D.Bishop	2	2	5 2 1 7 0-0	7 0	9-	1 0 0	0		9	0	J.Wynn	2 1 0 3 2	-	0	8	91-	2 0 0	0	0	9
M.Burnett	9	0	0	0 9	0-0	0	0		2-0	2	C.Wilson	-	-	0	2	0-0	0	0	0	0-0
C.Matthews	4	_	4	5	9-	9	0		9	0	J.Bush	-	0	0	-	<del>-</del> 9	0	0	0	9
E.Walden	က	2	-	5	0-0	2	0		9	0	R.Pickett	-	0	0	-	0-0	0	0	0	9
C.Peprah	4	0	-	4	오	0	0		9	-	T.Williams	-	0	0	-	0-0	0	0	0	9
A.Hawk	က	0	0	3	9	0	0		9	0	B.Raji	0	-	0	-	0-0	2	0	0	9
S.Shields	က	0	0	3	9-	0	0		9	_	Totals	35	6	œ	44 3	-24	3	0	0	5-0
C.Woodson	2	-	0	3	0-0	0	0		0-0	0										

The FLUENCK NO YDS AVG NET TB IN20 LG TO BUNTING NO YDS AVG NET TB IN20 LG TO BUNTING NO YDS AVG NET TB IN20 LG TO BUNTING NO YDS AVG NET TB IN20 LG TO BUNTING NO YDS AVG NET TB IN20 LG TO BUNTING NO YDS AVG FC LG TD BUNTING NO YDS AVG FC LG FC LG TD BUNTING NO YDS AVG FC LG FC LG TD BUNTING NO YDS AVG FC LG FC LG TD BUNTING NO YDS AVG FC LG FC LG TD BUNTING NO YDS AVG FC LG FC LG TD BUNTING NO YDS AVG FC LG FC LG FC LG LG TD BUNTING NO YDS AVG FC LG FC LG LG TD BUNTING NO YDS AVG FC LG FC LG LG TD BUNTING NO YDS AVG FC LG FC LG LG TD BUNTING NO YDS AVG FC LG FC LG LG TD BUNTING NO YDS AVG FC LG FC LG LG TD BUNTING NO YDS AVG FC LG FC LG LG TD BUNTING NO YDS AVG FC LG FC LG LG TD BUNTING NO	INTERCEPTIONS M.Burnett	8 ° °	2 YDS		AVG 0.0	<b>5</b> 0 0	<b>P</b> ° °	INTERCEPTIONS B.Urlacher	o	YDS 0	<b>AVG</b>	<b>5</b> 0 °	-	ه م
New   No   VDS   AVG   NET   TB   NED   LG   HG   HG   NO   NDS   AVG   NET   TB   NED   HG   HG   HG   HG   HG   HG   HG   H	lotal		N	0	0.0	0	0	Total	-	0	0.0	0		0
Feb	ž	_		_	-		_	(5	•	<b>AVG</b> 42.6 42.6	-	_	_	<b>(5</b> 0 0
Claymen   S   2   17   Claymen   S   2   17   Claymen   S   18   17   Claymen   S   18   18   18   Claymen   S	RETURNS			<b>4VG</b> 7.8	<b>FC</b> 2	<b>LG</b>	•	PUNT RETURNS D.Hester	NO YD	•	ŭ	LG	-	000
Marster   1				7.8	2 FC	17		(downed) Returns KICK BETURNS	,			,0,5	·	000 <b>c</b>
Color   Colo				0.0	00			J.Knox J.Hester (t'back) Returns	:			22,020		0000
1 1 0 0 0 0 0 0 0 0 0 0 0 0 0 0 0 0 0	S	O Lost F	wn Sec Yds 0 0		Opp PF Rec	Yds 0	₽°	ω	Own  Lost Rec  1 0 2  1 0 0  0 0 0	Yds TE	PF Rec		<u>_</u> 0000	<b># 2</b> 0 0 0 0
Visitor   Home   Packers   Bears   Packers   Packers     24   12   12   12   14   15   14   17   14   17   14   17   17   17		_		0				Total		· -			0	0
Net Punting Average   1.5		9			Visit Packe		lome Bears				Visit		Home Bears	
17   11   11   11   11   11   11   11	Rv Rushing	MNS				4 6	- 12	FGs - PATs had	blocked			۰ ۹	37.0	
5-13-38% 3-12-25% No. and Yards Purit Returns 5-39 0-0-0% 0-1-0% No. and Yards Kickoff Returns 0-0-0 392 291 PENALTIES Number and Vards 2-0 100 13 PENALTIES Number and Lost 1-1 57 56 FUNBLES Number and Lost 1-1 57 56 TOUCHDOWNS 1-1-1 8-4 1.1 RABHING 0-1-1 8-4 1.1 RATHA POINTS Made-Attempts 3-3 10-29 278 Kicking Made-Attempts 3-3-3 10-29 278 FIELD GOALS Made-Attempts 3-5-60% 1-2 10-20 1-2-1-1-1-1-1-1-1-1-1-1-1-1-1-1-1-1-1-1	By Passing					17	Ξ.	: TOTAL RETURN	YARDS (no	ot inc. kie	ckoffs).	39	30	
O-0-0%	By Penalty	ICIEN(	>		5-13-38		0 -25%	No. and Yards P	unt Returns .		-55	39	2-30	
192   291   PENALTIES Number and Yards   7-35   10	FOURTH-DOWN E	FFICE	NCY		0-0-0		.1-0%	No. and Yards I	nterception Re	turns		9 9	5 -	
5.7         5.6         TOWOCHDOWNS           100         13         Rushing         13           29         12         Passing         3           8-13         6-10         EXTRA POINTS Made-Attempts         3-3           292         278         Kicking Made-Attempts         3-3           2-5         3-24         FIELD GOALS Made-Attempts         3-3           2-5         3-24         RED-ZONE EFFICIENCY         1-2-60%           2-7         37-21-2         GOAL-TO-GO EFFICIENCY         1-2-60%           7.3         7.0         SAFETIES         0           6-5-3         4-4-4         FINAL SCORE         27           6-5-3         7-42.6         TIME OF POSSESSION         27           6-6-6         10         10         12-100%           10         0         10         12	TOTAL NET YARI	SC			ĕ; ¯	92	291	: PENALTIES Nun	nber and Ya	irds	-7	35	10-70	
100   13   Rushing   29   29   21   29   27   29   27   29   27   29   27   29   27   29   27   29   27   29   27   29   27   29   29	Average gain per c	rys offensive	plav		- 40	6.7	5.6	TOUCHDOWNS	her and Los			- m	2 2	
29 12 Rassing 3 6-13 6-10 Returns 0 6-13 6-10 EXTRA POINTS Made-Attempts 3-3 292 278 Kicking Made-Attempts 3-3 2-5 3-24 FIELD GOALS Made-Attempts 3-5-60% 1-2-5 287 GOAL-TO-GO EFFICIENCY 3-5-60% 1-2-5 7.3 7.0 SAFETIES 7 6-5-3 4-4-4 FINAL SCORE 7 6-5-3 7-4-6 FINAL SCORE 7 6-5-3 7-4-6 TIME OF POSSESSION 27 72 7-4-6 TIME OF POSSESSION 72 72 7-4-6 TIME OF POSSESSION 73 73 74 7-4-6 TIME OF POSSESSION 74 75 7-4-6 TIME OF POSSESSION 75 75 7-6 TIME OF POSSESSION 75 75 7-7-6 TIME OF TIME O	NET YARDS RUS	■ ING			· <del>-</del>	. 8	13	Rushing				0	0	
6-13 Humins Termins 10 Humins 10 Hum	Total Rushing Play	S/	į		(	53	27	Passing				e	2	
292 278 Kicking Made-Attempts 3-3 2-5 3-24 FIELD GOALS Made-Attempts 2-5 297 RED-ZONE EFFICIENCY 3-5-60% 1-2-5 298 28-28-1 37-21-2 GOAL-TO-GO EFFICIENCY 1-1-100% 1-2-5 7.3 7.0 SAFETIES 00 6-5-3 4-4-4 FINAL SCORE 27 6-85-2 7-42.6 TIME OF POSSESSION 27 20 27 20 20 22 21 Miles OF POSSESSION 27 22 27 24 25 27 25 26 28 27 26 28 27 27 28 27 29 29 29 20 20 20 20 20 20 20 20 20 20 20 20 20 2	Average gain per r Tackles for a loss-	usning p	and vards	,,	" <u>.</u>	4. 5	1.1	EXTRA POINTS	Made-Atten	star		O 65	2-2	
2-5 3-24 FIELD GOALS Made-Attempts 2-2 RED-ZONE FFFICIENCY 3-5-60% 1-2-4 GAL-TO-GO EFFICIENCY 1-1-100%	NET YARDS PAS	SING			, 20	35	278	Kicking Made-Ai	tempts			د	2-5	
297 302 RED-ZONE EFRICIENCY 3-5-60% 3-5-60% 3-5-60% 3-5-60% 3-5-60% 4-4 FINAL SCORE 3-5-60% 37.29 0 0 0 0 0 0 0 0 0 0 0 0 0 0 0 0 0 0 0	Times thrown - ya	rds lost	att. to pas	SS	2	-5-	3-24	FIELD GOALS IV	lade-Attemp	ots	2		7	
7.3 7.0 SAFETIES 0 6-5-3 4-44 FINAL SCORE 27 6-38 7-42.6 TIME OF POSSESSION 37:29 0 0	Gross yards passi.	<b>E</b>			38-28		302	: RED-ZONE EFFI	CIENCY		3-5-60		2-50%	
6-5-3 4-44 : FINAL SCORE	Avg gain per pass	play			27 27		7.0	SAFETIES			- :	_	0	
0-30.2 7-42.0 • IIME OF POSSESSION · · · · · · · · · · · · 57.29 · · · · · · · · · · · · · · · · · · ·	KICKOFFS Number	er-In Ez	Z-Touch	backs			4-4-4	: FINAL SCORE				27	17	
	Had Blocked	na Ave	rage		00		-4z.b 0	. TIME OF POSSE	SSION		3/.	52	22:31	_

GREEN BAY, Wis. -- Aaron Rodgers still likes to remind people that he's more athletic than he sometimes gets credit for. So even on a day when he threw for a career-high 408 yards and tied a career best with four touchdown passes, Rodgers was perhaps most pleased with his two rushing touchdowns in the Green Bay Packers' 49-23 rout of the Denver Broncos on Sunday.

Rodgers had perhaps the biggest day of his career, Charles Woodson ran an interception back for a touchdown and the Packers (4-0) remain unbaaten. Green Bay and resurgent NFC North rivals Detroit are the only undeteated teams left in the NFL.

Eric Decker caught a pair of touchdowns from Kyle Orton for Denver (1-3). Orton threw for 273 yards with three touchdowns and three intercep-

**GREEN BAY 49, DENVER 23** 

tions.
Backup Tim Tebow made a brief and uneventful appearance at quarterback for the Broncos early, but coach John Fox chose not to give Tebow more work when the game got out of control in the fourth quarter.
Rodgers 408 yards passing was a regular-season career high; he threw for 423 yards in the Packers' playoff loss to Arizona in January 2010. Rodgers was replaced by backup Mart Finn tale in the fourth quarter.
Rodgers was replaced by backup Mart Finn tale in the fourth quarter.
Packers veteran wide receive Donald Driver left in the second quarter with an apparent left knee injury, but returned in the second half — then

caught a touchdown from Rodgers in the fourth quarter.

The Packers took 21-21 slead on Rodgers' 1-1/ard touchdown scramble early in the second quarter, but the Broncos briefly got back in the game as Ofron threw a pair of second-quarter touchdowns to Decker.

Rodgers then shut the door just before halftime, throwing a 17-yard touchdown to Greg Jennings with 24 seconds left in the second quarter. The

Packers took a 28-17 lead

Driver got a big cheer from the crowd when he jogged out of the tunnel to start the second half, and the Packers went back to work.

Rodgers converted at Intir-and-12 situation with an 18-yerd completion to James Jones, Lither went on to march the Packers to the Denver 8-yard line. Rodgers took off running and was tackled as he stretched the ball to the goal line, where officials ruled him just short.

Mike McCarthy called for a replay review, and the play was ruled a touchdown. Green Bay took a 35-17 lead with 8:26 left in the third quarter. Onton put together another drive as the Benonesor wired to keep but, and appearated to find tight end Daniel Fells for a long gain near the goal line. But Fells timpled the ball and Packers safety Morgan Burnett recovered, giving the ball back to the Packers.

Rodgers then hit Randall Cobb for a 61-yard completion as the rookie spun away from a pair of Broncos defenders, and the Packers finished the drive with a feyard touchdown pass to Jones to but Green Bay ahead 42-17.

Woodsson's 30-yard interception return for a touchdown in the first quarter was the 11th of his career, tying him with Darren Sharper for second on the NFL's all-time list -- and leaving him just one shy of the record held by Rod Woodson.

OFFICIALS — Referee: Scott Green (19); Line Judge: Tom Barnes (55); Head Linesman: Tom Stabile (24); Field Judge: Dyrol Prioleau (109); Umpire: Bruce Stritesky (102); Side Judge: Larry Rose (128); Back Judge: Scott Helverson (93); Replay Official: Carl Madsen

### STARTING LINEUPS

Bay Packers	Defense	LDE 79 R.Pickett			LOLB 52 C.Matthews							
Green	Offense	G.Jennings	C.Clifton	T.Lang	S.Wells	J.Sitton	M.Newhouse	J.Finley	D.Driver	J.Nelson	A.Rodgers	J.Starks
		85	9/	2	63	7	7	88	8	87	7	4
		WR	느	E E	ပ	BG	RT	世	WR	WR	OB	RB
		S	dev	ervil	_	odvard	ams	lhn	dman	kins	re	te
	esue	R.Aver	B.Bunk	E.Dum	V.Mille	W.W00	D.Willi	C.Vaug	A. G000	B.Daw	R.M00	29 J.Wilhite
	Defe	9	77	92	28	52	55	4	7	20	26	29
Broncos					SLB							
Denver	fense	B.Llovd	8 R.Clady	8 Z.Beadles	50 J.Walton	73 C.Kuper	74 O.Franklin	36 D.Fells	'5 C.Clark	8 K.Orton	23 W.McGahee	16 S.Larsen
	ō	8	7	9	ر ي	-	-	ω	-			7

GREEN BAY SUBSTITUTIONS — K 2 M.Crosby, P 8 T.Masthay, OB 10 M.Flynn, WR 18 R.Cobb, RB 20 A.Green, CB 22 P.Lee, CB/S 24 J.Bsh. FB 30 J.Klinn, CB 37 S.Shields, S 43 M.Jennings, LB 49 R.Francois, LB 51 D.Smith, LS 61 B.Goode, C/G 52 E.Dierrich-Smith, T/G 78 D.Sherrod, TE 81 A.Quarless, TE 82 R.Taylor, TE 83 T.Crabtree, TE 84 D.Williams, WR 89 J.Jones, MT 95 H.Green, LB 97 V.Sovoto, DE 98 C.Wilson. DDID NOTP PLAY — CB 31 D.House. INACTIVES — RB 25 R.Grant, S 36 N.Collins, LB 57 J.Jattimore, LB 58 F.Zombo, LB 59 B.Jones, T 75 B.Bulaga, DE 96 M.Nael.

### FIELD GOALS (made ( ) & missed)

(27)

M.Prater

<b>Total</b> 23 49	Home 0 0 1 7 7 7 7 21 221 221 238 449 459 449		0-0	0-0	0-0-0		0-0	1-60 1	3-92 7	
<b>6</b> 00	Visitor 3 3 3 3 3 3 3 3 3 3 3 3 3 3 3 3 3 3 3	田田田田田田田田田田田田田田田田田田田田田田田田田田田田田田田田田田田田田田田		0	0	0	0	0	_	
	>	OBH FF	_	0	0	0	0	0	<u>_</u>	
4 9				0	7 0	0	0	0	8	
		တ	0	<u></u>	0	0	0	0-0		
<b>ω</b> 10 <u>4</u>		듸	e.	9	9	(r)	_	0	63	
_	<b>a</b>	A	_	_	2	. 2	_	0		
	t)	<u>-</u>	2	2	_	_	_	0	43 2	
<b>u</b>  44	79, 3.14) 1:51) 4:58) (10-80, 2:57) 46, 4:09) )-								4	
<b>-</b> l∞4	ve Info) (1.Crosby kick) (f. A.Crosby kick) (f. A.Crosby kick) (f. A.S. 33 (g. A.S. 32 (g.		J.Wynn	C.Wilson	C.Matthews	B.Raji	H.Green	S.Shields	Totals	
	CC) (CC) (CC) (CC) (CC) (CC) (CC) (CC)	Q	0	-	0	-	2	-	0	0
	Point) (Dri (12-78, 6:28) fion return (M rosby kick) (7 rospy kick) (7 rospy kick) (1 rospy kick) (1 rospy kick) (1 rospy kick) (11 rospy kick	Ħ	0-0	0-0	0-0	0-0	1-2	1-30	0-0	0-0
	itra Post (13) and (14) and (14) and (14) and (15) and (1		0		0	-	0	0	0	0
	eld Geseld Gesel	出	-	0	0	0	0	0	0	0
	May Description (Extra MP Prater 27 vd. Feld Goal (M MP Prater 27 vd. Feld Goal (M Prater 28 vd. Feld Goal (M Prater 28 vd. Prat	g	1-8 0 1	0	0	0	0	0	0	2
	rescr er 27 on 50 odson dson ger 33 ings ings ings 7 yd. 7 yd.	Sck	φ-	0-0	0-0	0-0	0-0	0-0	0-0	0-0
os okers	In Praticular In Indian In Praticular In Indian Indian In Indian In Indian In Indian In Indian In Indian In Indian Indian In ian In ian In Indian In Indian In	Ħ	13	7	2	2	2	2	2	4
Denver Broncos Green Bay Packers		Έ	0	0	0	0	0	0	0	0
iver B en Ba	Time 5:22 5:22 5:08 0:50 10:50 10:27 3:21 0:24 0:24 1:12 3:02	A	2	2	0	_	_	-	က	က
Gre	1	5	Ξ	2	5	4	4	4	2	_
VISITOR: HOME:	Team Packers Packers Packers Packers Broncos Packers		D.Bishop	A.Hawk	T.Williams	M.Burnett	C.Peprah	C.Woodson	R.Pickett	E.Walden

	욘	0	2		0 0	0	2	<b>RT</b>	0.0	120.5	<b>6</b>	4	<b>6</b> 0-0-	g	49	٥	<b>P</b> • • • •	Bds 0
								<u>1</u> 3. <u>1</u> 3.		2 12(					0 0	45.0.0	<b>6</b> 0000	<b>P</b> • • •
	٦ ا	22	≓	Φ.	m T	<del>-</del>	22	_		_	<b>2</b> 43 55 55 55 55 55 55 55 55 55 55 55 55 55	61	<b>LG</b> 80 30 30 40 80 80 80 80 80 80 80 80 80 80 80 80 80	IN20		LG 7	9000g	<b>Yds</b> 0
١,	G	4.8	4.0	3.7	3.0		4.0	2 E		61	<b>@</b> ~ ′ ′ ′ ′ ′ ′ ′ ′ ′ ′ ′ ′ ′ ′ ′ ′ ′ ′	<del>-</del> -	4VG 60.0 30.0 2.0 30.7	18	0 0	ပ္မ	ပ္မ	Opp Rec
ers	AVG	4	4	က	m T	-	4	0 <sup>2</sup>		4	AVG 14.7 18.7 16.0 9.3 9.7 9.7 5.0	14.1	<b>AVG</b> 60.0 30.0 2.0 30.7	Ä	49.0	<b>48</b> 10 10	20027	F - 0
Pac	YDS	63	36	=	ကျ	7-	Ξ	<b>SK/YD</b> 2/12	0/0	2/12	703 103 38 38 48 48 20 20 75	408	<b>YDS</b> 60 30 2 92	G	49.0	<b>AVG</b> 3.5	AVG 29.5 0.0 0.0 29.5	T sbY
Ba		~	6	ო .	<del>-</del> c	NI.	~	<b>YDS</b>		408		6	0	AVG		YDS	<b>YDS</b> 59 0 0 0 0 0 0 0 0 0 0 0 0 0 0 0 0 0 0	<b>Rec Yc</b>
Gree	F	13		.,		•	28	CMP YDS 29 408	0 8	53	Z 0≻ಬಡಬಟಟ್ಲ	29	<b>δ</b> ∞	YDS	49			
								ATT 38	- 8	33	5		S	9		S NO	ž	Own FumLost
								•			SEIVI		Į į			D N N N N N N N N N N N N N N N N N N N	TURN ids)	<b>-</b>
1	RUSHING	ks	lgers	en	_ :			PASSING A.Rodaers	, E		PASS RECEIVING G.Jennings J.Nelson J.Starks J.Jones J.Finley R.Cobb		INTERCEPTIONS 3.Shields C.Woodson C.Peprah	JNG	thay	PUNT RETURNS R.Cobb Returns	KICK RETURNS 3.Cobb out of bounds) t'back) Returns	FUMBLES D.Bishop M.Burnett
	RUS	J.Starks	A.Rodgers	A.Green	J.Kuhn	M.rlyIII	Total	PASSING A.Rodgers	M.Flynn	lotal	PASS F G.Jennin J.Nelson J.Starks J.Jones J.Finley D.Driver R.Cobb	Total	S.Shields C.Woodsc C.Peprah Total	PUNTING	T.Masthay Total	PUNT I R.Cobb Returns	R.Cobb (out of b (t'back) Returns	FUMBLE D.Bishop M.Burnett
	_	0	0	0	0 0	0 0	0				200-00000		<b>P</b> °°°°	9	53	<b>e</b> °°	<b>£</b> 0000	Out 0
Ι'	_							<b>RT</b>		87.1	-		-		4, 4,	-	-	Out TD Bds
9	១	28	œ	9 .	ላ ፣		28	≧∾		m	<b>2</b> 4£22558	4	<b>2</b> 2 8 8 8 9 8 9 9 9 9 9 9 9 9 9 9 9 9 9 9	IN20	0 0	<b>LG</b>	<b>LG</b> 37 31 0	Yds
	_							<b>2</b> 4		44				띰	0 0	ပ္ပ	ပ္မ	Opp Bec
١	AVG	6.9	3.5	5.5	7.0	0. 1-	5.2	₽ ∾		n	AKG 0.71-1-1-1-1-1-1-1-1-1-1-1-1-1-1-1-1-1-1-	12.4	<b>AVG</b> 18.0 2.0 10.0	NET	45.5	_	_	<b>H</b> 0
Denver Broncos	YDS	103	7	د	4 -		119	SKYD	9	1/8	256 256 259 259 250 77 8	273	<b>YDS</b> 18 2			<b>AVG</b> 0.0 0.0	<b>AVG</b> 28.8 31.0 0.0 29.2	<b>6</b> 0
er Br	⋝	_					_	YDS S	1	2/3	<b>≻</b> ⁻	W	>	AVG	49.0	YDS 0	7DS 115 31 0 146	o Y dgs
ايٍا	¥	12	7	2	7		23	CMP Y		77	<b>S</b> ∞™∨∨	22	8 2	YDS	86	¥	¥	Own st Rec
ු පී ද	۷													-		0-0	04-25	0
ے ا	۷									35	(5			9	2 2	ž	<b>8</b> 4 + 6 6	튁
e :	⋖							ATT CI	6	35	SIVING		SNOI	9	2 2	ž		Own FumLost Rec Yds 7
		W.McGahee	K.Orton		K.Moreno	Decker F.Tebow				32	PASS RECEIVING BLIOyd E.Llocker D.Fells W.W.Gahee M.Willis K.Woreno K.Woreno L.Ball		INTERCEPTIONS R.Moore J.Wilhite Total	PUNTING NO	3.Colquitt 2 Fotal 2		KICK RETURNS NG Q.Cosby C.Vaughn (t'back)	FUMBLES FumL D.Fells 1

	Visitor	Home	Visitor	r Home
	Broncos	Packers	: Broncos	S Packers
TOTAL FIRST DOWNS	198	26	FGs - PATs had blocked0-0	
By Rushing	5	7	: Net Punting Average45.5	5 49.0
By Passing	13	9	: TOTAL RETURN YARDS (not inc. kickoffs) 20	
By Penalty	0	-	No. and Yards Punt Returns	
THIRD-DOWN EFFICIENCY	4-11-36% 9-13-69%	9-13-69%	: No. and Yards Kickoff Returns5-146	6 2-59
FOURTH-DOWN EFFICIENCY	1-1-100%	0-1-0%	: No. and Yards Interception Returns2-20	
TOTAL NET YARDS	384	202	PENALTIES Number and Yards3-24	
Total Offensive Plays	26	69	FUMBLES Number and Lost	1 0-0
Average gain per offensive play	6.9	7.3	: TOUCHDOWNS	3 7
NET YARDS RUSHING	119	#	Rushing	0 2
Total Rushing Plays	23	28	Passing	3 4
Average gain per rushing play	5.2	4.0	: Returns	0
Tackles for a loss-number and yards	2-5	Ţ	EXTRA POINTS Made-Attempts2-3	3 7-7
NET YARDS PASSING	265	396	Kicking Made-Attempts2-2	2 7-7
Times thrown - yards lost att. to pass	4-8	2-12	: Rushing Made-Attempts	1 0-0
Gross yards passing	273	408	: FIELD GOALS Made-Attempts1-1	1 0-0
PASS ATT-COMP-INT	32-22-3	39-29-2	RED-ZONE EFFICIENCY 2-3-67%	% 2-6-83%
Avg gain per pass play	8.0	9.7	: GOAL-TO-GO EFFICIENCY2-2-10	2-2-100% 1-1-100%
KICKOFFS Number-In EZ-Touchbacks	5-4-2	8-7-2	SAFETIES	0 0
PUNTS Number and Average	2-49.0	1-49.0	FINAL SCORE 23	3 49
Had Blocked	0	0	: TIME OF POSSESSION26:59	9 33:01

ATLANTA – Aaron Rodgers was down early, but hardly down and out.

In the end, the result was the same.
Another win for the Super Bowl champs in Atlanta
Another win for the Super Bowl champs in Atlanta
Another win for the Super Bowl champs in Atlanta
Another win for the Super Bowl champs in Atlanta
Another win for the Super Bowl champs in Atlanta
Another win for the Super Bowl champs in Atlanta
Another win for the Super Bowl champs in Atlanta
Another win for the Super Bowl champs in Atlanta
Another Ackers unbeaten with a 25-14 victory Sunday night
The Indip-scoring Packers (5-0) were held without at ouchdown in the first half by Atlanta (2-3), which was trying to make up for an embarrassing
4-8-1 fost to feen Bay was fathed for three factors had the factors had the factors had the factors had the factors had been every the factors had been for Super Another A

OFFICIALS — Referee: Jeff Triplette (42); Line Judge: Jeff Bergman (32); Head Linesman: Phil McKinnely (110); Field Judge: Barry Anderson (20); Umpire: Jeff Rice (44); Side Judge: David Wyant (16); Back Judge: Steve Freeman (133); Replay Official: Al Hynes

STARTING LINEUPS

### R.Edwards G.Peters J.Bablineaux K.Biermann S.Weatherspoon C.Lofton B.Grimes D.Robinson C.Owens W.Moore Defense 93 R.Edwar 94 C.Peters 95 J.Babine 71 K.Bierm 56 S.Weath 50 C.Loffor 20 B.Grime 22 C.Owen 25 W.Moor 25 W.Moor 25 W.Moor Atlanta Falcons LDE DT DT DT OLB OLB CCB CCB SS SS SS SS SS J.Jones S.Baker J.Balock J.Hawley G.Reynolds T.Clabo T.Gonzalez R.White M.Ryan Offense 11 72 72 72 73 74 75 75 75 75 33 33 33 Offense 8 Calmings 76 Collinon 70 TLang 83 SWells 71 J.Sitten 74 M.Newhouse 88 J.Finley 88 J.Finley 89 D.Driver 12 A.Rodgers 25 R.Grant

GREEN BAY SUBSTITUTIONS—K 2 M.Crosby, P 8 T.Masthay, WR 18 R.Cobb, RB 20 A.Green, CB 22 P.Lee, CB/S 24 J.Bush, FB 30 J.Kuhn, CB 37 S.Sheids, S 43 M.Jennings, RB 44 J.Starks, LB 49 R.Francois, LB 51 D.Smith, LB 57 J.Lattimore, LB 59 B.Jones, LS 61 B.Goode, C/G 62 E.Delrich-Smith, T/G 78 D.Sherrod, TE 82 R.Taylor, TE 84 D.Williams, WR 87 J.Nelson, WR 89 J.Jones, NT 95 H.Green, DE 98 C.Wilson, DID NOT PLAY — 08 10 M.Flynn, INACTIVES — CB 31 D.House, S 36 N.Collins, LB 58 F.Zombo, T 75 B.Bulaga, TE 81 A.Quarless, DE 96 M.Neal, LB 97 V.So'oto.

	<b>Total</b> 25 14	Home 7
	<b>6</b> 00	Visitor 0 0 0 0 0 0 0 0 0 0 0 0 0 0 0 0 0 0 0
	<b>4</b> 100	Uprive Info) Wisito Bryant kick/ (13-80, 6:45). Uriol, 6:05) Will Will Will Will Will Will Will Wil
	<b>ന</b> തഠ	
( <del>p</del> )	<b>N</b> 19 1~	6:45)
) & misse	7 0	) (13-80, 6:- ) (13-80, 6:- ) (1-70, 0:1 sby kick) (7
FIELD GOALS (made ( ) & missed) (32) (35) (56) (30)	Green Bay Packers Atlanta falcons	Qtr Time         Play Description (Extra Point) (Drive Info)         Visitor           1         81.5         R/White 5 du Jass from M.Ryan (M.Byant kick) (13-80, 6:45).         Visitor           2         12.26         M.Tumer 1 yd. un (M.Byant kick) (10-66, 6:05).         0.0           2         5.26         M.Corsby 35 yd. Field Goal (13-70, 7:00).         3           2         0.06         M.Corsby 35 yd. Field Goal (18-77, 7:14).         3           3         5.28         M.Corsby 56 yd. Field Goal (14-5, 51.3).         9           3         3.4         Junner 70 yd. pass from A.Rodgers (pass filled) (1-70, 0.11).         15           4         14.51         G.Jemings 29 yd. pass from A.Rodgers (M.Crosby kick) (7-68, 22.1).         25           4         1:10         M.Grosby 30 yd. Field Goal (12-66, 6:22).         25
M.Crosby	VISITOR: HOME:	Team Falcons Falcons Packers Packers Packers Packers Packers

	0	0	0	0	-	0	-	7	
	Ħ	0-0	0-0	0-0	0-0	0-0	1-35	243	
	H	0	0	0	0	0	0	0	
	H	0	0	0	0	0	0	0	
	QBH	0 0 0	0	-	0	0	-	Ξ	
	Sck	9	9	9	9	0-0	9	Ξ	
	Þ	4	4	က	2	2	0	64	
_	띹	0	-	0	0	0	0	က	
ial)	۷	-	2	-	0	-	0	20	
(offlic	5	3 1 0 4 0-0	2	2	2	-	0	44	
GREEN BAY DEFENSIVE STATISTICS		C.Woodson	C.Wilson	B.Raji	S.Shields	J.Wynn	J.Bush	Totals	
S	ŏ	0	7	0	-	0	0	7	0
EFE	Ħ	9-0	φ-	9	9	9-0	9-0	9	9
\ \	田	0	0	0	0	0	0	0	0
BA	Ш	0	0	0	0	0	0	0	0
EEN	QBH	0	0	0	-	4	0	0	4
R	Sck	<del>-</del>	0-0	0-0	0-0	0-0	0-0	0-0	9
	Ħ	6	œ	7	7	2	2	4	4
	틴	2	0	0	0	0	0	0	0
	۷	2	-	2	2	က	4	0	-
	5	7 2 2 9 1-11 0 0 0 0	7	2	2	2	-	4	က
		D.Bishop	C.Peprah	M.Burnett	A.Hawk	E.Walden	R.Pickett	T.Williams	C.Matthews

RUSHING	ATT Day	홄	s VVG	5	6	RUSHING	₹ 4	ıta l	Falcons	AVG	5	Ð
J.Starks R.Grant A.Rodgers	7 2	40 18 19	3.3 -1.0	F 6 T	000	M.Turner J.Jones J.Rodgers M.Ryan		9 1 8		3.5 17.0 11.0 3.0	9 1 1 2	-000
Total	20	22	2.9	Ξ	0	J.Snelling Total		1 22	2 95	2.0	2 47	0 +
PASSING ATT A.Rodgers 39 Total Total Judies	COMP YDS 26 28 396 28 396 29 396 29 396 29 396 29 396 29 39 4 4 4 4 4 4 4 4 4 4 4 4 4 4 4 4 4 4	<b>SK/YD</b> 4/27 4/27 4/27 <b>YDS</b> 140 82 66 67 17 7 66 66 66	2 2 704 28 28 30 704 29 20 704 705 704 705 704 705 705 705 705 705 705 705 705 705 705	ZOO	## 17.0 0.711 0.712 0.000 0.00	SING an an S RECEIVI rzalez ite lling uglass es ens	2 Z	YDS 167 167 167 167	·· >	- 4	_	F. 55.1 - 1.55.5 - 1.55.0 0 0 0 0 0 0 0 0 0 0 0 0 0 0 0 0 0
lotal	56		15.2	9	2	lotal		<del>0</del>	167	6.3	23	-
NTERCEPTIONS J.Bush C.Peprah Total PUNTING NO T.Masthay 2 Total	NO 2 4 4 4 4 4 4 4 4 4 4 4 4 4 4 4 4 4 4	YDS AVG 35 35.5 8 8.8 43 0.0 42.5 41.0 42.5 41.0	AVG 35.0 8.0 0.0 1.0 0.1	100 1 1 1 1 1 1 1 1 1 1 1 1 1 1 1 1 1 1	<b>5</b> 0 0 0 0 0 0 0 0 0 0 0 0 0 0 0 0 0 0 0	INTERCEPTIONS  Total PUNTING N M.Bosher Total	5 5 7	3 3 <b>3 3 3 3 3 3 3 3 3</b>	<u>α</u> 0	AVG 0.0 NET TB 37.0 0.0 37.0	0 0 IN20	1D 0 47 47 47
PUNT RETURNS N R.Cobb Returns	NO YDS 2 4 4 4 4 4	<b>AVG</b> 2.0 2.0	ပ္မက္က	<b>5</b> 000000000000000000000000000000000000	e°°	PUNT RETURNS E.Weems Returns	8	<b>YDS</b>	<b>AVG</b> 3.0 3.0	Ö	<b>5</b> °°°	<b>6</b> 0
KICK RETURNS N R.Cobb Returns	NO YDS 3 67 3 67	<b>AVG</b> 22.3 22.3	<u>ი</u>	<b>LG</b> 23 23 23	<b>£</b> ° °	KICK RETURNS E.Weems (t'back) Returns	<b>8</b> - 0 -	<b>YDS</b> 28 0 28	<b>AVG</b> 28.0 0.0 28.0	ñ	<b>LG</b> 28 0 28	<b>6</b> 000
FUMBLES Fum R.Grant 1 Total 1	Own FumLost Rec Yds 1 1 0 0	<b>6</b> °°	Opp FF Rec	<b>Yds TD</b> 0 0	Out TD Bds 0 0	FUMBLES Fu B.Grimes V.Walker Total	FumLost 0 0 0 0 0 0 0 0 0 0 0 0	Own Rec Yd 0 0	<b>a</b> 0 0 0 0 0 0 0 0 0 0 0 0 0 0 0 0 0 0 0	Opp 1 Rec 1	t sby	Out 10 Bds 0 0 0 0 0 0 0 0 0 0 0 0 0 0 0 0 0 0 0
By Rushing By Passing By Passing By Passing By Penalty By Penalty By Penalty TOTAL NET YARDS TOTAL NET YARDS Average gain per fushing play Average gain per fushing play Total Rushing Plays Average gain per rushing play Tackles for a loss-number and yards Times thrown - yards lost att. to pass Gross yards passing PASS ATT-COMP-INT Avg gain per pass play KICKOFFS Number and Average Had Bincked	VNS  ICIENCY FFICIENCY S friciency S frici	ards passs <b>chbacks</b>	Visitor Packers 19 19 19 19 19 19 10 9-15-60% 0-0-06 53 63 83 83 83 83 85 0 7-7-6 0 0 0 0 0 0 0 0 0 0 0 0 0 0 0 0 0 0 0	Falco 0-0-0-0-0-0-0-0-0-0-0-0-0-0-0-0-0-0-0-	ons 18 18 18 11 11 12 145% 146% 146% 146 146 146 148-2 147 148-2 148-2 148-2 148-2 148-2 148-2 148-2 148-3 148-2 148-3	Visitor	blocker age YARDS WARDS WINT Better Control of the control Con	S (not in turns	S S S S S S S S S S S S S S S S S S S	Visitor Packers: 0-0. 0-0. 3-67 2-43 3-67 2-43 3-67 2-6-55 2-6-55 2-7 3-6-7 3-6-7 3-6-7 3-6-7 3-6-7 3-6-7 3-6-7 3-6-7 3-6-7 3-7 3-7 3-7 3-7 3-7 3-7 3-7 3-7 3-7 3	Home	forme cons 3 0.0 37.0 37.0 37.0 37.0 37.0 37.0 37.0

St. Louis Rams

Green Bay Packers

# GREEN BAY 24, ST. LOUIS 3

GREEN BAY, Wis. -- The Green Bay Packers' record remains perfect. The fact that their play has been far from flawless remains a constant source of motivation for Aaron Rodgers.

Rodgers threw three touchdowns, including a career-long 93-yarder to Jordy Nelson, and the Packers rolled to a 24-3 victory over the St. Louis Rams on Sunday With Sounday to Sos by NFO North rwal Darchit, the Packers (6.0) are the last unbeaten team left in the NFL this season. Rodgers threw for 310 yards, delivering buchdowns to Nelson, James Jones and Donald Driver. Sam Ruaddord was 28 of 44 for 321 yards with an interception for the Rams (0-5), who were coming off their bye week. Rams running back Steven

District of the Startes for 89 yards.

The Packers were wearing blue-and-gold uniforms designed to replicate a 1929 design, but Rodgers' ability to scramble out of trouble and make big plays were wearing blue-and-gold uniforms designed to replicate a 1929 design, but Rodgers' ability to scramble out of trouble and make big plays was anything but a throwback to the days of leather helmets. Rodgers did offer a wholehearted endorsement of the third uniform earlier if week, saying the pants were among the most comfortable foodball pants he'd ever worn. As Rodgers kept rolling, the Packers continued to brush off a fresh batch of injuries. Green Bay got right tackle Bryan Bulaga back from a kneen injury after the 2010 first-round pick missed the previous two games. But the Packers will have to like without veteran left tackle Chard Clifton indefinitely after the 2010 first-round pick missed the previous two games. But the Packers will have to like without veteran left tackle Chard Clifton, but the Rams couldn't get much pressure on Rodgers -- and when they did, the

Simply spuri away.

The Packers size to were banged up at safety. Already missing Pro Bowl safety Nick Collins – out for the season after sustaining a neck injury in Packers size to were banged up at safety. Already missing Pro Bowl safety Nick Collins – out for the season after sustaining a neck injury in Week 2 – fellow safety Morgan Burnett nat to play Suriday's sagme withit a huge club on his broken right hand.

Green Bay's secondary took another blow in the third quarter when connerhack Sam Shields sustained a head injury after he picked off a Bradford pass in the end zone and was hith and. McCarthy said Shields was still being evaluated after the game.

Trailing 3-a and facing a fourth-and-3 play near the end of the first quarter, the Rams went for if and Bradford threw incomplete. The Packers got the beal back and gambled on forth down as well, going for it on fourth-and-1 at the 50, James Starks burst through the line for a 15-yard quintent on the next play, Taking on the facing a handoff to Starks on the right side, rolling play to Nelson. Rodgers got were an open single the packers at liter rown. A Rodgers got the best of former teammate AI Harris on his big play to Nelson. Rodgers got the velect-open Nelson for an easy score and a 17-0 lead.

Rodgers put loggers better another drive toward the end of the second quarter, capitalizing on the threat of his running ability to finish to fit. On a second-and-goal at the 7, Rodgers appeared to make a run for the end zone – then pulled up and flipped the ball to Driver for a touchdown with 1:51 left before ballitime.

OFFICIALS — Referee: Ed Hochuli (85); Line Judge: Adrian Hill (29); Head Linesman: Mark Hitmer (28); Field Judge: Craig Wrolstad (4); Umpire: Richard Hall (49); Side Judge: Ronald Torbert (62); Back Judge: Don Garey (126); Replay Official: Tom Sifferman

### Defense 79 R.Pickett 90 B.Rain 52 C.Matthews 50 A.Hawk 50 B.Sishop 50 B.Sishop 93 E.Walden 21 C.Woodson 22 C.Peprah 42 M.Burnett Green Bay Packers Offense G.Jennings M.Newhouse T.Lang S.Wells S.Wells J.Stiton B.Bulaga T.Crabtree T.Crabtree A.Rodgers A.Rodgers J.Kuhn R.Grant 885 770 771 771 775 83 83 83 83 83 83 83 83 STARTING LINEUPS C.Long F.Robbins J.Bannan J.Hall B.Poppinga J.Laurinaffis C.Chamberfain J.King A.Harris C.Dahl St. Louis Rams Offense 1 B. Gibson 16 J. Bell 63 J. Bell 62 J. Bell 62 H. Dahl 77 J. Smith 77 J. Smith 77 J. Smith 87 G. Salas 87 G. Salas 87 G. Salas 98 S. Bradford 49 B. Miller 39 S. Jackson

P.Lee, CB/S 24 J.Bush, CB 37 S.Shields, S 43 ES LS 61 B.Goode, C/G 62 E.Dletrich-Smith, WR 80 E 98 C.Wilson. <u>DID NOT PLAY</u> — 0B 10 M.Flynn, B 49 R.Fanroois, T/76 C.Uifton, IE 81 A.Quarless, DE GREEN BAY SUBSTITUTIONS — K 2 M.Crosby, P 8 T.Masthay, WR 18 R.Cobb, C8 22 P.I. M.Jennings, RB 44 J.Starks, LB 51 D.Smith, LB 57 J.Lattimore, LB 58 F.Zombo, LB 59 B.Jones, D.Driver, TF 82 R.Taylor, TE 84 D.Williams, TE 83 J.Finley, WR 89 J.Jones, NT 95 H.Green, DE 50 G.T73 R.Dominguez, T(6 78 D.Sherrod. INACTIVES — RB 20 A.Green, CB 31 D.House, LB 496 M.Naal, LB 37 V.So'dto.

		<b>Total</b> 3 24	10 17 24 24		D	0	-	-	က	0	0	0	œ	
		입	Home 3 10 17 24 24		Ħ	0-0	0-0	0-0	0-0	0-0	0-0	0-0	우	
		<b>H</b> 00	30000 F			0				0	0	0	0	
		O	Visitor		H	0	0	0	0	0	0	0	-	
		400			QBH	0	0	0	4	0	0	0	9	
		400					9	0-0	1-7	9-0	0-0	0-0	-52	
	_				H	4	4	က	2	2	-	-	95 3	
	(32)	<b>m</b>  00			Ę	0	0	0	-	0	0	0	က	
				ial)	Ø	က	က	0	-	-	-	-	32	
		21 31 <b>12</b>		offic	5	-	-	က	-	-	0	0	9	
FIELD GOALS (made ( ) & missed)	M.Crosby	<b>-</b>  0 m	ive Info) 1.Crosby kick) (5-59, M.Crosby kick) (1-93, C.Crosby kick) (11-67, 48).	GREEN BAY DEFENSIVE STATISTICS (official)								J.Wynn		
LS (			nt) (Drive 9, 4:17) gers (M.Cr dgers (M.Cr gers (M.Crc 0-62, 1:48)	SN	PD	0	0	0	0	2	_	0-0-0	0	0
GOA			Point 9-49, Rodge Rodge Rodge	Ë				0-0	0-0	0-0	1-0	0-0	0-0	0-0
			Goal (Goal on A. on A. F	<b>}</b>		0	0	0	0	0	0	0	0	0
正			Field ass from the second ass from the second as fr	N B/	QBH FF	0	0	-	0	0	0	0	0	0
			2 yd. pg. yd. pg. yd. pa. yd. pa. yd. pa. 136 y	빏	QB	0	_	0	0	0	0	0	0	_
	36)		Se				6-	2	2	9	2	9	9	9
	47WR (36)	St. Louis Rams Green Bay Packers	M.Cro J.Jone J.Nels D.Driv Josh.I		FLTT	- 20	13	유	6	7	9	- 5	4	4
	47	s Rai			H		~		0	0	_		_	٥.
		Loui een B	6:53 13:53 9:11 1:51 0:03		A		~		~			_	~	01
		ૹ૽ૼૹ૽	<b>8</b> -0000		5	=	,-	Δ,	,-	Δ,	Δ,	7	.,	.,
	Josh.Brown	VISITOR: HOME:	Team Packers Packers Packers Packers Packers			D.Bishop	A.Hawk	M.Burnett	C.Peprah	T.Williams	S.Shields	F.Zombo	C.Woodson	E.Walden

G ATT YDS AVG LG  13 YDS AVG 13 49 3.8 15 9 25 2.8 6 7 15 2.1 9 7 16 6.0 6 2 1 0.5 1 32 96 3.0 15	G ATT CMP YDS SK/YD TD LG IN RT s 28 17 310 1/7 3 93t 1 119.6 28 17 310 1/7 3 93t 1 119.6	PASS RECEIVING         NO         YDS         AVG         LG           GJennings         6         82         13.7         24           GJennings         3         25         12         24           J.Nerson         2         17         52.0         93t           R.Grant         2         17         13.5         15         15           J.Starks         2         17         85         9         9           J.Jones         1         35         35.0         35t         17           J.Linley         1         20         20         20         20           Total         17         310         18.2         93	NTERCEPTIONS NO YDS AVG LG S.Shields 1 0 0.0 0 Total	G NO VDS AVG NET TB IN20 / 5 222 44,4 29,2 1 1 5 222 44,4 29,2 1 1	PUNT RETURNS         NO         YDS         AVG         FC         LG           R.Cobb         0         0         0         2         0           (downed)         2         0         0         0         0           (out of bounds)         1         0         0         0         0           foutd         0         0         0         0         0	KICK RETURNS         NO         YDS         AVG         FC         LG           R.Cobb         1         16         16.0         0         16           I.Crabtree         1         11         11.0         0         11           Total         2         27         13.5         0         16	Own Opp FES FumLost Rec Yds TD FF Rec Yds TD 0 0 0 1 0 0 0 0 0 0 0 0 0 0 0 0 0 0 0	CGS - PATs had blocked         Visitor         Home           Rams         Packers         0-0         0-0           Net Punting Average         32.4         29.2           TOTAL RETURN YARDS (not inc. kickoffs)         53         0           No and Yards Supting Returns         2-56         0-0           No and Yards Subtriception Returns         2-40         2-27           No and Yards Konfr Returns         1-(-3)         1-0           PENALTIES Number and Lost         2-0         0-0           Rushing         0         3-16           Passing         0         0           EXTRA POINTS Made-Attempts         0-0         3-3           K(king Made-Attempts         0-1         3-3           FIELD GOALS Made-Attempts         0-3-0%         1-2-50%           SAFETIES         0-1-0%         1-1-100%           SAFETIES         0-1-0%         1-1-100%           FINAL SCORE         3-3         29-19
RUSHING J.Starks R.Grant A.Rodgers R.Cobb J.Kuhn Total	<b>PASSING</b> A.Rodgers Total	PASS R G.Jenning D.Driver J.Nelson R.Grant J.Starks J.Jones J.Finley	INTERC S.Shields Total	<b>PUNTING</b> T.Masthay Total	PUNT RETUR R.Cobb (downed) (out of bounds) Total	KICK RE R.Cobb T.Crabtree Total	FUMBLES M.Burnett Total	FGS - PATS had Net Punting Av TOTAL RETURN No. and Yards No. and Yards No. and Yards PENALTIES NU FUMBLES NUM TOUCHDOWNS Rushing
LG 13 3 3 4 4 4 4 4 4 4 4 4 4 4 4 4 4 4 4	<b>LG IN RT</b> 45 1 76.0 45 1 76.0	19 19 19 19 19 19 19 19 19 19 19 19 19 1	LG TD -3 0 -3 0	B IN20 LG 0 3 42 0 3 42	<b>LG</b> 70 39 0 0 0 0 0 0 0 0 0 0 0 0 0 0 0 0 0 0	LG TD 26 0 0 26 0 26 0	C Yds TD Bds 0 0 0 0 0 0 0 0 1 0 0 0 0 0	sitor Home 22 20 29 7 31 12 20 23% 4-13-31% -25% 1-1-100% 424 399 424 399 427 61 5.9 6.5 5.0 80 1-1 1-3 1-1 1-3 1-1 1-3 1-1 1-3 1-1 1-3 1-1 1-3 1-1 1-3 1-1 1-3 1-3 1-1 1-4 1-4 1-3 1-4 1-3 1-4 1-3 1-4 1-3 1-4 1-3 1-4 1-4 1-3 1-5 1-4 1-4 1-5 1-4 1-4 1-7 1-6 1-4 1-7 1-7 1-6 1-7 1-7 1-7 1-8 1-7 1-8 1-7 1-9 1-7 1-
YDS AVG 96 5.3 24 6.0 5 5.0 0 0.0	YDS SK/YD TD L 321 3/22 0 4 321 3/22 0 4	YDS AVG 77 9.6 9.1 15.2 71 17.8 23 10.8 29 7.3 10 5.0 321 11.5	YDS AVG -3 -3.0 -3 -3.0	<b>AVG NET TB</b> 32.4 32.4 0 32.4 32.4 0	<b>YDS AVG FC</b> 56 28.0 1 0 0.0 0 0 0.0 0 56 28.0 1 28.0 1	<b>YDS AVG FC</b> 40 20.0 0 0 0.0 0 40 20.0 0	Op Yds TD FF Re 0 0 0 -16 0 0	Nis Ra 3-13-7 1-4-1-3 ands pass (3 44-2-4 1-4-1-4 1-4-
RUSHING ATTLE S.Jackson 18 C. Williams 4 E. Gibson 1 S. Bradford 2 Total 25	PASSING ATT CMP Y S.Bradford 44 28 Total 44 28	PASS RECEIVING         NO           6. Salas         8           8. Discondings         8           1. Kendricks         4           8. Gibson         4           8. Gibson         4           2. Jackson         4           C.Williams         2           Total         28	INTERCEPTIONS NO C.Dahl 1	D.Jones 5 162 Total 5 162	A.Pettis 2 (out of bounds) 1 (f'back) 2 7 7 7 7 7 7 7 7 7 7 7 7 7	KICK RETURNS NO YI Q.Porter 2 (Tback) 3 Total 2	Chundles         FumLost Rec           S, Backson         1         0           S, Sradford         1         0           M, Hoomanawanui         0         0         1           Total         2         0         1	By Rushing By Passing By Passing By Passing By Penalty THIRD-DOWN EFFICIENCY TOTAL NET YARDS Average gain per offensive pilay NET YARDS RUSHING TOTAL NET WIND PLASSING TIMES thrown - yards lost att. to pass Gross yards passing PASS ATT-COMP-INT PASS ATT-COMP-INT PASS ATT-COMP-INT PASS ATT-COMP-INT PASS TOTAL NET YARDS WINTEN Number and Average

Green Bay Packers

Minnesota Vikings

MINNEAPOLIS — Despite the disparate records, Aaron Rodgers and the Packers found plenty of competition from Christian Ponder in the fearless rooke's first start for the Wikings.

Rodgers was up for the challenge again, and the defending Super Bowl champions still didn't flinch. Rodgers kept Green Bay unbeaten with three J. Start Rodgers was up for the challenge again, and the defending Super Bowl champions still didn't flinch. Rodgers kept Green Bay unbeaten with three Louddowns and 356 yards passing, holding off Minmesota 33-27 on Sunday.

Rodgers was up for the challenge again, and the defending Super Bowl challenge. Rodgers kept Green Bay unbeaten with three J. Rodgers to the Rodgers and the Challenge Woodson, who almost grabbed a couple more interceptions, but he kept the Vikings Rodgers help flinch mout by training 24 interacts and a touchdown for the Vikings (1-6), but James Starks put the agame away R.Cobb with two big gains for first downs before the 2-minute warming and another one practice. He had 75 yards on 13 carries for the Packers (7-0).

Mason Crossy had four field goals for the Packers, including a franchise record 56-yarder, one of many delights among some anxious moments for the thousands of Packers rais in attendance who made the trip across the border.

Inis rivally is still farce, as evidenced by a couple of early skirmishes.

Inis rivally is still farce, as evidenced by a couple of early skirmishes.

Lang a swift kick to the groin area, a caught-on-camera personal four little (raw a penalty and is likely to bring Robison a fine.)

Ponder want 13 of 75, but he never looked raited and mistered with 29 yards and two touchdowns. Ponder also raid the ball back with 20 yards and the found Michael Jenkins for a score with 7-49 left, after a rare three-and-out by the Packers to tut the lead to six points. He had the ball back with Circle and promise.

He found Michael Jenkins for a score with 7-49 left, after a rare three-and-out by the Packers to tut the lead to six players from the found with t

OFFICIALS — Referee: Peter Morelli (135), Line Judge: John Hussey (35); Head Linesman: Mark Baltz (26); Fleld Judge: Jon Lucivansky (89); Umpire: Butch Hannah (40); Side Judge: Don Carlsen (39); Back Judge: Rob Vernatchi (75); Replay Official: Tommy Moore

	ota Vikings	Defense									RCB 23 C.Griffin		
	Minneso	Offense	84 M.Jenkins	74 C.Johnson	76 S.Hutchinson	61 J.Berger	64 A.Herrera	71 P.Loadholt	81 V.Shiancoe	12 P.Harvin	19 D.Aromashodu	7 C.Ponder	28 A.Peterson
STARTING LINEUPS			WR	5	PI	ပ	RG	RT	世	WR	3WR	OB	里
	Packers	Defense									3CB 24 J.Bush		
	Green Bay	Offense	85 G.Jennings	74 M.Newhouse	70 T.Lang	63 S.Wells	71 J.Sitton	75 B.Bulaga	88 J.Finley	80 D.Driver	12 A.Rodgers	30 J.Kuhn	25 R.Grant
			WR	느	E E	ပ	BG	F	世	WR	OB OB	巴	2

GREEN BAY SUBSTITUTIONS—K 2 M.Crosby, P 8 T.Masthay, WR 18 R.Cobb, RB 20 A.Green, CB 22 P.Lee, CB 31 D.House, S 43 M.Jennings, RB 44 J.Starks, LB 51 D.Smith, LB 59 B.Jones, LS 61 B.Goode, C/G 62 E.Dietrich-Smith, TE 81 A.Quarless, TE 82 R.Taylor, TE 83 T.Crathere, TF 84 O.Williams, WR 87 J.Meison, WR 89 J.Jones, DE 94 J.Wym, NT 99 H.Green, LB 97 V.So'rot, DE 98 C.Wilson, DD NOT PLAY — 08 10 M.Flynn, T/G 78 D.Sherrod. INACTIVES — CB 37 S.Shields, LB 99 R.Fancois, LB 57 J.Lattimore, LB 58 F.Zombo, GT 73 R.Dominguez, T 76 C.Clifton, DE 96 M.Neal.

FIELD GOALS (made ( ) & missed)
B.Longwell (52) (46) M.Crosby (39) (45) (24) (58)

M.Crosby (39)	n.crosby (39) (43) (24) (38)	_							Z.	1.Longwell (32) (46)	_						ļ		
VISITOR: HOME:	Green Bay Packers Minnesota Vikings	ay Pac ta Vik	kers								<b>0</b> 100 €		0 2010		4100		000	<b>Total</b> 33 27	=18 K
Team	Otr Time	<u>-</u>	ay D	escri	ption	(Extr	a Poi	E (I	Play Description (Extra Point) (Drive Info)	nfo)						Š	Visitor	Home	(D)
Vikings	1 13:58	>	Shian	coe 2	yd. pas	s fror	n C.P	onder	(R.Long	. Shiancoe 2 yd. pass from C.Ponder (R.Longwell kick) (3-73, 1:02)	1:02)	-	-	-	-	i	10		_ 1
Packers	1 8:34	=;	Kuhn	2 yd. I	ass fr	om A.	Rodge	IS (N	.Crosby	J.Kuhn 2 yd. pass from A.Rodgers (M.Crosby kick) (9-91, 5:2	4)	1	:	1	-		\ :	-,	
Vikings	2 11:43	ď	Peters	son 1	d. run	(R.L	ngwel	Ž	A.Peterson 1 yd. run (R.Longwell kick) (7-50,	3:39)	-	1	:	1	-	:	`:	-,	d .
Packers	2 4:55	≥	Cros	by 39	vd. Fiel	d Goa	Ë	9,6	. (2)		-	1	:	1	-	:	2	-;	<del> </del>
Vikings	2 0:55	œ	Long	well 52	yd. Fi	eld Gc	al (1	46,	: (00:1		-	-		-	-	-	9		_
Packers	2 0:00	Σ	.Crost	by 45	/d. Fiel	d Goa	1 (7-5)	3, 0:5	2)		1	-		-	-	-	. 1		_
Packers	3 14:09	G	Jenni	ngs 79	yd. pg	ass fro	m A.F	Rodge	rs (M.C	G.Jennings 79 yd. pass from A.Rodgers (M.Crosby kick) (2-80, 0:51)	0.51	:	:		-	:	. 50	_	_
Packers	3 10:29	=	Finley	2 yd.	pass fi	om A	Rodge	ars (N	1.Crosby	/ kick) (4-32, 2:1	6)	-		-	-	-	. 27		_
Packers	3 3:18	≥	.Crost	by 24	/d. Fiel	d Goa	l (8-3	9, 4.4	( <del>†</del>			-	:		-	:	30	_	_
Packers	3 0:18	≥	.Crost	by 58	/d. Fiel	d Goa	<del>-</del> 5	, 1:59	÷		-	-	-		-	:	83	17	_
Vikings	4 13:48	œ	Long	well 46	R.Longwell 46 yd. Field Goal (5-52, 1:30)	eld Go	) al	52, 1:	30)			1	-	:	:	:	88	⊼;	O 1
Vikings	4 7:49	≥	Jenki	ns 24	yd. pa	ss fro	n C.P	onder	(R.Lon	M.Jenkins 24 yd. pass from C.Ponder (R.Longwell kick) (10-93, 4:41)	3, 4:41		-	:	:	i		Ñ	_
				GR	EEN	BAY	DE	Ë	SIVE	GREEN BAY DEFENSIVE STATISTICS (official)	(offi	cial)							
	T A	Ĕ	Ę	Sck	QBH FF			nt PE	~		5	۷	딢	ĭ ⊢		QBH FF		Int PI	
D.Bishop	=	-	12	9	0		0	- 0	_	M.Burnett	က	-	0	4		0		0-0	0
C.Matthews	0 9	2	9	1-2	က			o	ĺ	J.Bush	2	0	0	2		0	0	0-0	2
C.Peprah	0 9	0	9	9	0	0	0	- 0		r.Williams	2	0	-	2	0-0	0	0	0-0	2
A.Hawk	5	0	9	9	-	0	0	- 0		:Wilson	-	-	0	2 0	0 9	0	0	0-0	0
C.Woodson	5	0	9	9	0	0	0 2-	56		l.Green	0	-	0	-	0 9	0	0	0-0	0
E.Walden	3	0	9	9	4	0	Ó	0-0		Totals	20	4	4	64 2	8	0	0	2-26 1	_
B.Raji	2 4	0	9	9	0	0	Ó	- 0											
R.Pickett	4	0	2	0-0	0	0	0	- Р	0										

ATT YDS AVG LG 24 175 7.3 54 2 8 4.0 6 1 4 4.0 4 31 218 7.0 54	CMP YDS SKYYD TD LG IN RT 13 219 2/2 2 72 2 592 13 219 2/2 2 72 2 592 NO VDS AVG LG II 13 37.0 72 1 1 1 1 1 1 1 1 1 1 1 1 1 1 1 1 1 1	NO         YDS         AVG         LG           0         0         0         0	YDS AVG NET TB IN20 LG 161 40.3 29.8 0 1 49 161 40.3 29.8 0 1 49	YDS AVG FC LG TD 12 6.0 0 10 0 0 0.0 0 0 0 12 6.0 0 10 0	VDS         AVG         FC         LG         TD           55         27.5         0         28         0           21         21.0         0         21         0           0         0.0         0         0         0           76         25.3         0         28         0	Own Opp Out st Rec Yds TD FF Rec Yds TDBds 0 0 0 0 0 0 0 0 0 0 0 0 0 0 0 0 0 0 0	Visitor         Home           Packers         Vikings           ed.         0-0         0-0           0-0         0-0         0-0           0-0         0-0         0-0           ums         2-42         2-12           learns         3-71         3-75           learns         2-26         0-0           nd Yards         6-44         9-91           d Lost         1-1         0-0           3         3         3           Attempts         3-3         3-3           3-3-3         3-3         3-3
RUSHING A.Peterson C.Ponder P.Harvin T.Gerhart Total	PASSING ATT CM C. Ponder 32 C. Ponder 32 PASS RECEIVING V. Silance W. Jankins G. Gamarillo P. Harvin D. Aromashodu A. Peterson	INTERCEPTIONS  Total	PUNTING NO YE C.Kluwe 4 1 Total 4 1	PUNT RETURNS NO M.Sherels 2 (downed) 1 Returns 2	KICK RETURNS NO P.Harvin 2 L.Booker 1 (t'back) 4 Returns 3	FUMBLES FumLost T.Gerhart 0 0 Total 0 0	Pack FGs - PATs had blocked.  Net Punting Average TOTAL RETURN VARDS (not inc. kickoffs).  No. and Yards Hetums.  No. and Yards Hintreption Returns No. and Yards Interception Returns PENALTIES Number and Lost TOUCHDOWNS Rushing.  Rushing.  EXTRA POINTS Made-Attempts Kicking Made-Attempts FIELD GOALS Made-Attempts
<b>AD TD</b> 00 00 00 00 00 00 00 00 00 00 00 00 00	146.5 0 146.5 0 146.5 170 170 171 171 171 171 171 171 171 171	<b>Q</b> 0 0	3 65 3 65 3 65	<b>LG TD</b> 42 0 42 0	<b>LG TD</b> 0 0 15 0 0 0 0 0 0 0 0 0 0 0 0 0 0 0 0	Out s TD Bds	Home 22 22 22 22 22 12 12 12 12 12 12 12 12
AVG LG 5.8 20 5.8 20 4.0 9 1.0 1 4.4 20	TD LG R	<b>AVG LG</b> 13.0 25 13.0 25	NET TB IN 55.3 0 55.3 0	2 2 2	J	Opp FF Rec Yds 0 0 0	Visitor Packers V 25 25 6 6 16 16 70 0-0-9% 0-0-9% 1114 114 26 4.4 5-9
YDS YDS 75 29 8 8 1 1	DS SK/VD 335 4/28 335 4/28 VDS VDS 147 63 52 24 13 7 7 7 6 8 13 13 335 335 335 335 335 335 335 335 3	<b>YDS</b> 26 26	AVG NE 59.3 55	<b>YDS AVG</b> 42 21.0 42 21.0	<b>YDS AVG</b> 71 23.7 0 0.0	Own Rec Yds TD 0 0 0 0 0 0	Y ICY Jay Any Ards
74 13 13 14 15 15 16 17 17 18 18 18 18 18 18 18 18 18 18 18 18 18	T CMP 24 24 NO	NS NO	3 178 3 178	<b>9</b> 8	<b>9</b> m m	Ow FumLost Re	TAL FIRST DOWNS By Rushing By Passing By Passing By Passing IRD-DOWN EFFICIENCY UNTH-DOWN EFFICIENCY TAL NET YARDS Total Offensive Plays Average gain per offensive play Total Rushing Plays Total Rushing Plays Total Rushing Plays Total Rushing Plays Total Purshing play arrange for a loss-number and yards Tackles for a loss-number and yards Tackles for a loss-number and yards Times througo varde lost at the page
RUSHING J.Starks R.Grant A.Rodgers R.Cobb J.Kuhn	PASSING AT A Rodgers 33 Total 39 Total 39 Total 39 Total 39 Total 39 Total 39 Total 30 Total	INTERCEPTIONS C.Woodson Total	<b>PUNTING</b> T.Masthay Total	PUNT RETURNS R.Cobb Returns	KICK RETURNS R.Cobb (t'back) Returns	<b>FUMBLES</b> R.Cobb Total	DOTAL FIRST DOWNS By Rushing By Passing By Penalty THIRD-DOWN EFFICIENCY TOTAL NET YARDS TOTAL OWN EFFICIENCY TOTAL NET YARDS TOTAL OWN FFICIENCY TOTAL NET YARDS TOTAL OWN FFICIENCY TOTAL NET YARDS TOTAL OWN FFICIENCY TOTAL NET YARDS AVERAGE gain per offensive play NET YARDS RUSHING TOTAL Rushing plays Average gain per rushing play Tackles for a loss-rumber and yards NET YARDS PASSING TIMPS THOMPS PASSING TIMPS THOMPS PASSING

GREEN BAY 45, SAN DIEGO 38 Qualcomm Stadium, Sunday, Nov. 6, 2011. Attendance: 68,908. Time: 3:18. Weather: Rain. SAN DIEGO -- Aaron Rodgers was at his best, throwing lasers where only his receivers could catch them and finding four different teammates

in the end zone. Yes, Rodgers had a lot to do with the Green Bay Packers remaining undefeated with a crazy 45-38 win over the staggering San Diego Chargers

On Sunday.

Peprah and Trannon Williams returned pickoffs for touchdowns in a span of six plays in the first quarter, and Peprah's second pick in the closing seconds sealed the win for the Peakers (6-0.).

Rodgers completed 21 of 26 passes for 247 yards and ran his NEL-leading total to 24 TD throws. He had scoring passes of 5 yards to Jermichael Total Rodgers completed 21 of 26 passes for 247 yards and ran his NEL-leading total to 24 TD throws. He had scoring passes of 5 yards to Jermichael Total The Chargers (4-4) have lost three straight games, including road collapses at the New York Jets and on Monday night at Kansas City, when Rivers in Packers (4-4) have lost three straight games, including road collapses at the New York Jets and on Monday night at Kansas City, when Rivers in Packers (4-4) have lost three straight games, including road collapses at the New York Jets and on Monday night at Kansas City, when Rivers in Packers (4-4) have lost three straight games, including road collapses at the New York Jets and on Monday injut at Kansas City, when Rivers in Packers also threw four fourchdown passes Sunday to the his career that he threw three interceptions in a game.

Rivers was 26 or 46 for 385 yards. It was the first time in his career that he threw three interceptions in a game.

Rivers was 26 or 46 for 385 yards. It was the first time in his career that he threw three interceptions in a game.

San Diego had a final chance to tie it, starting a drive at its 32 with 1:05 remaining and no timeouts left. Aided by a pass interference call against Charles Woodson, Rivers moved the Chargers to the Packers a 21-7 lead.

Diego had be a pass intended for tight end Antonio Gates and Peprah intercepted. He broke four tackers during his 40-yard return and got a big block by Call Waltharters.

On the next Chargers possession, Williams jumped a route for an interception and 40-yard rounding and 28-17 halffilm grober test of the game. Tolert scored on an interception because the career to be an order of a 28-17 halffi

early in the fourth quarter to seemingly put away the game.

OFFICIALS — Referee: Clete Blakeman (34); Line Judge: Jeff Seeman (45); Head Linesman: Tony Veteri (36); Field Judge: Buddy Horton (82); Umpire: Garth DeFelice (53); Side Judge: Greg Meyer (78); Back Judge: Terrence Miles (111); Replay Official: Dick Creed

	San Diego Chargers			DI	0LB	ILB	ILB	0LB	CCB	RCB	3CB	SS	S
	•	Offens	V.Jackson	M.McNe	T.Green	N.Hardw	L.Vasqu	J.Clary	A.Gates	V.Brown	R.McMic	P.Rivers	M.Tolbe
			83	73	69	61	65	99	82	98	8	17	35
STARTING LINEUPS			WR	Li Li	9T	O	RG	RT	世	WR	世	QB	RB
		Defense	79 R.Pickett	90 B.Raji	52 C.Matthews	50 A.Hawk	55 D.Bishop	93 E.Walden	21 C.Woodson	38 T.Williams	37 S.Shields	26 C.Peprah	42 M.Burnett
	/ Packers	_									3CB		
	Green Bay	Offense	85 G.Jennings	74 M.Newhouse	70 T.Lang	63 S.Wells	71 J.Sitton	75 B.Bulaga	88 J.Finley	80 D.Driver	81 A.Quarless	12 A.Rodgers	25 R.Grant
			WR	느	Pe	ပ	RG	RT	世	WR	世	OB	RB

GREEN BAY SUBSTITUTIONS—K 2 M.Crosby, P 8 T.Masthay, WR 18 R.Cobb, CB 22 P.Lee, CB/S 24 J.Bush, FB 30 J.Kuhn, RB 33 B.Saine, S 43 M.Jennings RB 44 J.Starks, LB 51 D.Smith, LB 58 F.Zombo, LB 59 B.Jones, LS 61 B.Goode, C/G 62 E.Dietrich-Smith, TE 82 R.Taylor, TE 83 T.Crisbuthee, F 84 D.Williams, WR 87 J.Melson, WR 89 J.Jones, DE 94 J.Wymn, NT 95 H.Green, DE 98 C.Wilson.

DID NOT PLAY — OB 10 M.Flynn, T/G 78 D.Sherrod, INACTIVES — CB 31 D.House, LB 49 R.Francois, LB 57 J.Lattimore, G/T 73 R.Dominguez, T 76 C.Clifton, DE 96 M.Neal, LB 97 V.So'do.

	<b>Total</b> 45	Home 7 7 7 7 7 17 17 17 17 17 17 17 17 17 17	nt PD	0-0	0 0-	-43 2	0 0-	0 0-	0 0-	0 0-	159 9
	<b>b</b> 000			0							о Э
	O	Visitor (1) (1) (1) (1) (1) (1) (1) (1) (1) (1)			0	0	0	0	0	0	-
			QBH FF	0	_	0	0	4	0	0	13
	<b>4</b> 144		Sck		9	9-0	0-0	9	9	0-0	2-10
			<u></u>	2	2	2	2	_	-	-	57 2
	<b>⊘</b>  ∞ ~		Ħ	0	0	0	0	0	0	0	က
		iii iii iii ii ii ii ii ii ii ii ii ii	Α	-	-	-	-	0	0	-	ន
	<b>0</b> √ <b>  0</b>	30)	5	-	-	-	-	-	-	0	34
(pas	-=	0, 4:28) 5, 4:52) 7, 4:52) 2-74, 5:3 6:27) 3-68, 1:07) 5, 1:07)	_								
FIELD GOALS (made ( ) & missed) N.Novak (52)	217	Play Description (Extra Point) (Drive Info) VJackson 23 vf. Jass Trom P. Rivers (M. Wlovak kick) VJackson 23 vf. Jass Trom P. Rivers (M. Worsk kick) C. Peprah 40 vf. interception return (M. Crosby kick) C. Peprah 40 vf. interception return (M. Crosby kick) M. Tolbert 8 vf. run (N. Movak kick) (E-6. 2-44) M. Tolbert 8 vf. run (N. Movak kick) (E-6. 2-44) M. Tolbert 8 vf. run (N. Movak kick) (E-6. 2-44) M. Chosby 4 vf. dr led Goal (1-3f. 6-35) M. Crosby 4 vf. dr led Goal (1-3f. 6-35) M. Crosby 4 vf. dr led Goal (1-3f. 6-35) J. Jones 1 vf. pass from A. Radgers (M. Crosby kick) (7-28, 3-38) J. Jones 1 vf. pass from A. Radgers (M. Crosby kick) (7-36, 3-36) V. Jackson 6 vf. pass from P. Rhers (M. Movak kick) (7-36, 3-36) V. Jackson 29 vf. pass from P. Rhers (M. Movak kick) (3-68, 1-04) V. Jackson 29 vf. pass from P. Rhers (M. Movak kick) (3-68, 1-14) V. Jackson 29 vf. pass from P. Rhers (M. Movak kick) (3-65, 1-07) V. Jackson 29 vf. pass from P. Rhers (M. Movak kick) (3-65, 1-07) W. GREEN BAY DEFENSIVE STATISTICS (official)		M.Burnett	B.Raji	T.Williams	J.Wynn	C.Matthews	C.Wilson	H.Green	Totals
S (m		(Driv M.Cr. M.Cr. (M.C.	٥	-	0	0	2	_	_	-	0
30 AL		Play Description (Extra Point) LC VJackson 23 vd. pass from PRivers V. Jackson 23 vd. pass from Progers M. C.Pepticon 24 vd. interception return (M. Toblers 40 vd. interception return 40 vd. inte	T F	0-0	0-0	0-0	2-116	0-0	0-0	0-0	0-0
9		Tra P Sovak Sovak Sovak Sovak Sovak Sovak M A.R M A.R M P.R M P.R M P.R M P.R	Æ	0	0	0	0	0	0	0	0
쁜		from ercep nterce (N.N d Gos s from s from s from s from ass from ass from ass from	出	0	0	-	0	0	0	0	0
		ption yd. pass. d. int. yd. ir. nun. 1. Field yd. Field yd. pass. d. pass. yd. pass.	QBH	0	-	0	0	0	9	0	-
		Scrii 1 40 y 1 40 y 1 40 y 1 5 5 5 y 1 6 y 1 7 y 2 1 y 2 1 y 3 0 0 0 5 0 0 6 0 0 6 0 0 6 0 0 6 0 0 6 0 0 7 0 0 7 0 0 8 0 8	sck	1-9 0 0	0-0	9	9	9	7	0-0	9-0
	ers gers	Jackson 2 Jackson 2 Jackson 2 Finley 5 yd Williams 4 A. Tolbert 8 I. Novak 52 I. Novak 52 J. Ones 21 y J. Jones 21 y J. Jackson 2 J. Jackson 2		10	7	9			2		က
	Green Bay Packers San Diego Chargers	MUTANUMANONA MUTAN	H	-	0	0	0	0	2	0	0
	n Bay Diego	7.327 6.257 7.327 7.337 7.337 6.257 6.257	V	4	က	-	2	4	2	0	5
	Gree San	<u>p</u> 000000044444	5	9	4	2	4	2	က	က	-
M.Crosby (47)	VISITOR: HOME:	Chargers Packers Packers Packers Packers Packers Chargers Chargers Packers Packers Packers Packers Packers Packers Packers Chargers Chargers		D.Bishop	A.Hawk	C.Woodson	C.Peprah	R.Pickett	E.Walden	S.Shields	F.Zombo

0 0 0 0

립

BIISHING	Gree A T	en Ba ⊤	Green Bay Packers	ers AVG		٣	F	CNIHAIIA	ιχ	San Diego Chargers	Charg	Jers AVG	-	ď	F
5		- 22	99	5.1		28	0	M.Tolbert		19	88	4 4	•	<b>,</b> 0	– و
A.Rodgers		∞ -	25	6.5		25	0 0	J.Hester			က႑	3.0		m t	0
		<del>4</del> —	2 0	2.0		٥ م	00	r.Rivers		-	-	0.1-		-	>
		56	136	5.2		25	0	Total		21	82	4.0		6	_
A.Rodgers 26 Total 26	<b>CMP</b> 21 21 21 21 21 21 21 21 21 21 21 21 21	<b>YDS</b> 247 247	<b>SKYD</b> 4/15 4/15	Δ 4 4	<b>2</b> 2 2	<b>Z</b> 0 0	<b>RT</b> 145.8 145.8	<b>PASSING</b> P.Rivers Total	ATT C 46 46	CMP YDS 26 385 26 385	<b>S SKYD</b> 5 2/10 5 2/10	<b>5</b> 4 4	<b>5</b> 88 88	Z ∾ ∾	85.9 85.9
PASS RECEIVING G.Jennings J.Melson J.Finley J.Jones J.Starks J.Starks	z	0 0 0 0 0 0 0 0	<b>YDS</b> 46 105 105 105 21 21 8 9 9 4 4 4 4 4 4 4 4 4 4 4 4 4 4 4 4 4	<b>AVG</b> 21.0 21.0 8.8 9.0 21.0 9.0 4.0 11.8		213 4 4 9 1 1 3 4 4 9 4 9 4 9 4 9 9 9 9 9 9 9 9 9 9 9	<b>6</b> 0-004	PASS RECEIVING A Gates V_Jackson V_Brown M_Tolbert P_Crayton R_McMichael J_Hester Total	O NINO	0 8 8 7 8 7	<b>YDS</b> 96 96 141 79 59 59 33 385	<b>AVQ</b> 120.0 19.8 19.8 14.8 14.8		38 23 33 33 33 33 33 33 33 33 33 33 33 33	<b>6</b> -6000004
NTERCEPTIONS C.Peprah C.Williams fotal	z	9~-8	<b>YDS</b> 116 43 159	<b>AVG</b> 58.0 43.0 53.0		<b>LG</b> 76 76 76	<b>6</b>	INTERCEPTIONS Total	SNC	<b>Q</b> 0	<b>YDS</b>	<b>AVG</b>		0	<b>6</b> 0
PUNTING NO T.Masthay 2 Total 2	<b>YDS</b>		<b>AVG</b> 54.0 54.0	<b>NET</b> 42.5 42.5	<b>9</b> 0 0	<b>N20</b> 0 0	<b>LG</b> 55	<b>PUNTING</b> M.Scifres Total	NO 2 2	YDS A 98 ,	<b>AVG</b> 49.0 49.0	<b>NET</b> 43.5 43.5	<b>9</b> 00	N20 1	<b>5</b> 000000000000000000000000000000000000
PUNT RETURNS N R.Cobb (downed) Returns	8	<b>YDS</b> 10 11 0 11	<b>AVG</b> 11.0 0.0 11.0	Œ.	υ o o o	<b>2</b> = 0 =	₽°°°	PUNT RETURNS P.Crayton Returns	NS NO	YDS 23 23	<b>AVG</b> 11.5	ŭ	<b>0</b>	<b>2</b> 4 4	<b>6</b> 0
KICK RETURNS N R.Cobb C.Woodson Returns	<b>8</b> 5 6 9	<b>YDS</b> 128 9 137	<b>AVG</b> 25.6 9.0 22.8	Ľ	<b>U</b> 0 0 0	<b>5</b> 000000000000000000000000000000000000	<b>P</b> ° ° °	KICK RETURNS R.Goodman (t'back) Returns	N N S S S S S S S S S S S S S S S S S S	<b>YDS</b> 89 0 89	<b>AVG</b> 29.7 0.0 29.7	й	0000	<b>LG</b> 42 0	<b>£</b> °°°
FUMBLES Fum C.Woodson 0 Total 0	Lost	Own Rec Yds	F	F	Opp Rec )	<b>Yds T</b>	Out 0 0	FUMBLES P.Rivers J.Hester Total	Own FumLost Rec 1 0 1 1 0 0 2 0 1	Own st Rec ) 1 0 0 0 0 0 0 1	<b>748 75</b> 00 0	F 0 0 0		<b>Yds TD</b> 0 0 0 0 0 0	Out 10 Bds 0 0 0 0 0 0 0 0 1 0 0 1 0 0 1
PASSING By Pensity By Pensity Pensity THIRD-DOWN EFFICIENCY FOURTH-DOWN EFFICIENCY TOTAL NET YARDS TOTAI MET YARDS Average gain per offensive play Total Mensive Plays Average gain per offensive play Total Rushing Plays Average gain per rushing play Total Rushing Plays Average gain per offensive play Average gain per offensive play Average and passing PASS ATT-COMP-INT Average and Average Had Blocked	VNS VNS S S S S S S S S S S S S S S S S	CCY ENCY ENCY play rand y attem	ards pting to		Visitor 21 21 21 21 21 21 21 22 22 2-54.0 0 0 0	Visitor         Home           Packers         Chargers           21         28           21         28           21         28           3         110.60%           6-11-40%         0-0-0%           56         66           66         67           136         85           26         21           26         1-1           26         7           20         0-0           37         37           26         2-10           4-15         2-10           2-2-10         46-26-3           77         78           8-6-5         7-4-0           2-54.0         2-80           2-54.0         2-80	Home 28 28 28 28 29 11-45% 0-0-0% 460 69 67 67 85 21 4.0 1-1 375 2-10 385 16-26-3 7-4-0 2-49.0	Visitor   Packers	ad block werage RN YARI Is Kitkoff II Is Kitkoff II Is Intercept Umber an Imber an Imber an Intercept S Made-P-Attempts S Made-P-Attempts S Made-P-Attempts S Made-P-Attempts	ed	10. 15. 15. 16. 17. 17. 17. 17. 17. 17. 17. 17. 17. 17	Vis Pack (		Home Chargers 0.0 0.0 0.0 0.0 0.0 0.0 0.0 0.0 0.0 0.	meers 0-0 0-0 2.23 2.23 2.23 2.00 0-0-0 1-1 1 1 1 1 1 1 1 1 1 1 1 1 1 1 1 1 1 1

# Lambeau Field, Monday, Nov. 14, 2011. Attendance: 70,519. Time: 2:56. Weather: 47 F, Humidity: 68 percent, Wind: SW 13 mph GREEN BAY 45, MINNESOTA 7

GREEN BAY, Wis. -- Aaron Rodgers was just fine sharing the spotlight with the Green Bay Packers' defense. Thrilled, actually.

If the Packers now can field a dependable defense along with their trademark high-octane offense, they just might be unstoppable.

Packers finally played to their potential against the division rival Vikings (2-7), holding rookie quarterback Christian Ponder to 190 yards passing with an interception and limiting running back Adrian Peterson to 51 yards and a touchdown.

The Vikings' defense did its best to rough up Rodgers, sacking him three times and hitting him hard virtually every time he took off running.

Defensive end Jared Allen harassed Rodgers at every furn.

The pressure didn't force any uncharacteristic mistakes from Rodgers, who was 23 of 30 for 250 yards without an interception. Rodgers threw a pair of touchdown passes to Jordy Nelson, and also found fared Jannings and John Kuhn for scores.

McCarthy put backup quarterback Matr Fynn in the game with 10:30 left in the fourth quarter — and the Vikings couldn't keep him out of the end zone, either, as he scrambled 3 yards for a touchdown with 4:27 left, is possession, Cobb fielded a punt from Chris Kluwe and squeezed through a seam in the middle of the field.

Cobb accelerated down the left sideline and danced the final few steps into the end zone, tossing the ball in the air as if he was shooting a basketball

Code doing a "Lambeau leap" into the stands.

Rodgers finally got the ball and directed an 11-play, 70-yard drive that included conversions on third-and-8, to Donald Driver, and third-and-7, to running back James Starks. Rodgers then finished the drive with a perfect pass to Jennings in the middle of the field for a touchdown, and the Packers led 14-0.

Rodgers then put together another drive, and Rodgers hit tight end Jermichael Finley for 25 yards on a fourth-and-5 conversion attempt at the Vikings 43-yard line. Allow asked Rodgers on first-and-goal, and the Packers ended up settling for a 25-yard field goal by Mason Crosby to take a 70-older then threw an interception to Packers cornerback Tramon Williams, mistring on a deep ball after a flea-flicker toss back from Peterson. Rodgers was sharp on the first possession of the second half, leading an eight-play, 69-yard drive that included a fourth-down conversion to

Nelson.

Rodgers found Nelson on the right sideline two plays later. Nelson threw a stiff arm at Vikings cornerback Cedric Griffin and broke free for a Rodgers found Nelson on the right sideline two plays later. Nelson three the third rodgers found the Packers a commanding 24-0 lead with 10-45 left in the third requirer.

The Packers forced another punt but Cobb fumbled, and the Vikings recovered deep in Packers territory. Cobb then made up for his mistake with a long kickoff return to give the ball to the Packers at midfield. Rodgers led yet another precision drive, finishing it off with a 9-yard touchdown pass to Kuhn for a 31-7 lead.

— Referee: Mike Carey (94); Line Judge: Tim Podraza (47); Head Linesman: Dana McKenzie (8); Field Judge: Mike Weir (50); Umpire: Chad Brown (31); Side Judge: Boris Cheek (41); Back Judge: Kirk Dornan (6); Replay Official: Al Jury OFFICIALS

### Defense 79 R.Pickett 90 B.Raii 52 C.Matthews 50 A.Hawk 55 D.Bishop 93 E.Walden 21 C.Woodson 38 T.Williams 37 S.Shields 26 C.Peprah 42 M.Burnett Green Bay Packers LOLB BLB MLB ROLB LCB RCB 3CB SS SS Offense (Abenings M.Newhouse T.Lang S.Wells J.Sitton B.Bulaga J.Finley D.Driver J.Nelson A.Rodgers WR LC C C C C C C C C C MWR 3WWR QB RB STARTING LINEUPS Minnesota Vikings Minnesota Vikings See Defense Togo C Ballard Togo C Ballard Togo C Ballard WLB 50 C Ballard NLB 50 C Greenway WLB 50 C Henderson CCB 26 AMmission Offense 84 M.Jankins 74 C.Johnson 76 S.Hutchinson 65 J.Sulivan 61 J.Berger 77 P. Loadholt 40 J.Kleinsasser 19 D.Aromashodu 12 P.Harvin 7 C.Ponder 28 A.Peterson

FB 30 J.Kuhn, J.Sherrod, TE 81 98 C.Wilson. 

FIELD GOALS (made ( ) & missed) 52SH M.Crosby (25)	Minnesota Vikings $\frac{1}{0}  \frac{2}{0}  \frac{3}{7}  \frac{4}{0}  \frac{\mathbf{OT}}{0}  \frac{\mathbf{Total}}{7}$ Green Bay Packers 14 14 0 45	Time   Play Description (Extra Point) (Drive Info)   Visitor   Home   Alexa   Play Description (Extra Point) (Drive Info)   Visitor   Visitor	GREEN BAY DEFENSIVE STATISTICS (official)	QBH FF FR INT PD UT A TFLTT SCK QBH FF FR	3 0 0 0-0 1 R.Pickett 1 2 0 3 0-0 0 0	2 0 0 0-0 4 T.Williams 0 3 0 3 0-0 0 0	7 1 0 8 0-0 1 0 0 0-0 0 V.Soʻoto 1 0 0 1 0-0 0 0 0 0-0 0	1 2 6 2-20 3 1 0 0-0 0 H.Green 0 1 0 1 0-0 0 0 0	0 0 0 0-0 0 B.Jones 0 1 0 1 0-0 0 0	2 0 5 0-0 0 0 0 0-0 1 B.Raji 0 1 0 1 0-0 0 0 0	0 0 0 0-0 1 <b>Totals 43 23 5 66 3-28 9 1 0</b>	
52SH	a Vikings y Packers	Play D R.Cobb G.Jenni M.Crost J.Nelson J.Kuhn J.Nelson M.Flynn		표표	1 12	1	0	2 6	1	0	0 4	0
	Minnesot Green Bay			М Б	8	8	7 1	5	3	3	3	c
R.Longwell	VISITOR: N HOME: G	Team         Otr           Packers         1           Packers         1           Packers         2           Packers         3           Vikings         3           Packers         3           Packers         3           Packers         4           Packers         4		_	D.Bishop	C.Woodson	A.Hawk	C.Matthews	C.Wilson	M.Burnett	C.Peprah	F 14/-1-1-1

	Minnesota Vikings	S		r		قَ	een Ba	Green Bay Packers	irs		
RUSHING	ATT YDS		5 5	P	RUSHING	_	ATT	YDS	AVG	LG	₽
A.Peterson		3.6	5 3	<del>-</del> -	J.Starks		13	63	8.4	12	0
P.Harvin C.Ponder		6.0 8.5	E £	00	A.Kodgers R.Grant		တ လ	LZ 9	3.5 0.8	ກຕ	00
L.Booker J.Webb		6.0 6.0	2	00	M.Flynn		4	0	0.0	က	-
	22 104	4.7	13	-	Total		31	06	5.9	15	-
PASSING ATT C.Ponder 34	CMP YDS SK/YD 16 190 3/28	<b>TD LG</b>	<b>N</b> 1	<b>RT</b> 52.3	PASSING A A.Rodgers M.Flynn	ATT CMP 30 23	AP YDS 23 250 38	<b>SKYD</b> 3/22	<b>6</b> 4 0	25 0 31 0 0 0 0 0 0 0 0 0 0 0 0 0 0 0 0 0	140.3
Total 34	16 190 3/28	0 33	1 52	52.3	Total		2		φ. 60	0	
PASS RECEIVING P. Havin M.Jenkins K. Rudolph V. Shancoe L. Booker J. Webb R. D'Imperio	VDS 8 6 6 7 7 7 7 7 7 7 7 7 7 7 7 7 7 7 7 7	<b>AVG</b> 8.7.7 16.3 33.0 9.0 1.0	<b>a</b> 5222800-	<b>P</b> °°°°°°°°°°°°°°°°°°°°°°°°°°°°°°°°°°°°	PASS RECEIVING J.Nelson J.Finley J.Finley B.Cobb G.Jennings J.Starks J.Kuhn R.Grant		Z Owwwwwwn	<b>70</b> 633 643 122 122 122 123	A 22222 22222 20222 20222 2022 2022 2022	23 23 24 7 7 7 7 9 10 9 10 10 10 10 10 10 10 10 10 10 10 10 10	<b>6</b> ~000-0-00
Total INTERCEPTIONS	16 190 NO YDS	11.9 <b>AVG</b>	23	° £	A.Quarless Total INTERCEPTIONS	'n	<b>N</b> 25	708 888 8	AVG	.∞£ <b>2</b>	04 <b>E</b>
Total	0 0	0.0	0	0	T.Williams Total			2 2	21.0	2 2	00
PUNTING         NO           C.Kluwe         6           Total         6	YDS         AVG         NI           263         43.8         31           263         43.8         31	<b>NET TB</b> 30.5 0 30.5 0		<b>2</b> 53 53	PUNTING N T.Masthay Total	NO YI	YDS AV 99 49 99 49	<b>AVG</b> N 49.5 4 49.5 4	<b>NET TB</b> 43.0 0 43.0 0	8 IN20	<b>LG</b> 52 52
PUNT RETURNS NO M.Sherels	<b>O YDS AVG</b> 2 13 6.5	ნ 0	© ∞	٤°	PUNT RETURNS R.Cobb	ž	<b>YDS</b>	<b>AVG</b>	Ĕ	<b>LG</b> 80t	<b>₽</b> − .
Total	2 13 6.5	0	œ	0	(downed) Total	- 4	0 08	20.0	0 -	80t	0 -
KICK RETURNS NO L.Booker 3 R.D'Imperio 1 (t'back) 4	<b>YDS</b> 6	ñ		<b>P</b> 000	KICK RETURNS R.Cobb	2 2	<b>YDS</b> 76	<b>AVG</b> 38.0	ნ ი	<b>LG</b>	<b>E</b> 0
	2	0	27	0	Total	2	9/	38.0	0	22	0
FUMBLES FumL C.Ponder 1 A.Peterson 0 C.Griffin 0 R.D'Imperio 0	Own  Lost Rec Vds TD  0 0 0 0  0 1 0 0  0 0 0 0  0 0 0 0  1 0 0 0  0 1 0 0	Opp FF Rec 0 0 0 1 0 1 1	Yds TD Bds 0 0 0 0 0 0 0 0 0 0 0 0 0 0 0 0 0 0 0	Bds 0 0 0	FUMBLES FL A.Rodgers R.Cobb J.Jones C.Matthews	FumLost 1 0 1 1 1 0 0 0 3 1	Own 1 0 0	7ds 4ds 0 0 0 0 0 0 0 0 0 0 0 0 0 0 0 0 0 0 0	Opp FF Rec 0 0 0 0 1 0	<b>Yds</b>	Out TD Bds 0 0 0 0 0 0 0 0 0 0 0 0 0 0 0 0 0 0 0
By Rushing By Rushing By Passing By Penativ THIRD DOWN EFFICIENCY FOURTH DOWN EFFICIENCY TOTAL NET YARDS TOTAL NET YARDS Average gain per offensive play NET YARDS RUSHING Total Rushing Plays Average gain per offensive play Tackles for a loss-number and yards NET YARDS PASSING Times thrown - yards lost at it to pass Gross yards passing PASS ATT-COMP-INT Avg gain per pass play KICKOFFS Number-in EZ-Touchbacks Livel Towns with the pass play KICKOFFS Number-in EZ-Touchbacks Livel Towns and Average	NS CIENCY FICIENCY Sive play Imber and yards NG Is lost att. to pass In EZ-Touchbacks A Average	Visitor Vikings 14 6 6 6 8 8 8 6 7 14-38 0-2-0% 0-2-0% 104 22 4.7 2-7 1-2-7 190 34-16-1 190 34-16-1 190 6-4.3 6-4.3	Packers 23 23 24 15 15 4 4 4 7-13-54% 5.2-100% 35 6 6 6 5.4 4 90 31 31 31 31 31 32 32 32 32 33 36 86 86 86 87 88 83 87 87 87 88 88 88 88 88 88 88 88 88 88		Vision Parts had blocked Net Punting Average TOTAL RETURN VARDS (not inc. kickoffs) No. and Yards Punt Returns No. and Yards linteroption Returns No. and Yards linteroption Returns PENALITES Number and Lost TOUCHDOWNS Rushing Passing Passing Passing Pashing Pash	blocke I YARD I YARD Uunt Rett (ickoff R (ickoff R Inber ar Inber	is (not   Signature)  Signature   inc. kick	Visitor Visito		Home Packers 0-0 43.0 101 4-80 2-76 1-21 1-5 3-1 6-6 6-6 1-1-1 1-1 4-5-80% 2-3-67% 0 4-5-80%	
Hau DIUCNEU		>	2	<u>.</u>							

GREEN BAY, Wis. -- Aaron Rodgers missed a few more throws than he usually does, and even threw an interception with the game still in doubt. With the Packers clinging to a two-point lead and trying to fend off a late rally, Rodgers threw a 40-yard touchdown to Jordy Nelson with 2:55 left just wasn't at his best against the Tampa Bay Buccaneers on Sunday -- until he absolutely had to be. 운

Freeman threw for 342 yards with two touchdowns and two interceptions for the Buccaneers (4-6), who have lost four straight but didn't back and the Packers survived a scare from the Buccaneers for a 35-26 victory.

Blount had 107 yards rushing for Tampa Bay, including a rambling 54-yard touchdown run in the second quarter where he broke at least six down against the reigning Super Bowl champions.

Tight end Tom Crabtree caught a touchdown from Rodgers and John Kuhn added a touchdown rushing from Green Bay. The Packers got their

first score of the afternoon on a run by 337-pound defensive lineman B.J. Raji.

The Buccaneers trailed by only four points and seemed to have some momentum when they tried a surprise onside kick before halftime. After a replay review gave the ball to Green Bay at the Tampa Bay 38-yard line, Rodgers drove for a 5-yard touchdown to Nelson that gave the Packers a 21-10 lead.

Tampa Bay then had a touchdown taken off the board in the third quarter when Kellen Winslow was called for offensive pass interference. The Buccaneers settled for a 32-yard field goal by Connor Barth.
The Buccaneers' defense got a stop, and Freeman directed an eight-play, 91-yard scoring drive that ended with a 9-yard touchdown pass to Mike

Tampa Bay tried to tie it with a 2-point conversion, but Winslow -- who had a pair of big gains on the drive -- dropped a catchable ball in the Williams. end zone.

Packers running back James Starks did the majority of the work in an eight-play, 85-yard scoring drive that ended with a 2-yard touchdown run

But the Buccaneers got another chance when Rodgers threw an interception to Elbert Mack — only Rodgers' fourth pick this season — and Freeman threw a 37-yard pass to Arrelious Benn to set up first-and-goal at the 2. by Kuhn.

Freeman then threw a touchdown to Dezmon Briscoe and the Buccaneers kicked the extra point to cut the Packers' lead to 28-26 with 4.25 left. Tampa Bay tried another onside kick, but the Packers recovered and Rodgers found Nelson to put the game away.

OFFICIALS — Referee: Alberto Riveron (57); Line Judge: Ron Phares (10); Head Linesman: Jim Mello (48); Field Judge: Steve Zimmer (33); Umpire: Scott Dawson (70); Side Judge: Jimmy DeBell (58); Back Judge: Gregory Steed (12); Replay Official: Bob Boylston

R.Pickett
B.Raji
H.Green
C.Matthews
A.Hawk
D.Bishop
E.Walden
C.Woodson
T.Williams
C.Peprah Offense G.Jennings M.Newhouse T.Lang S.Wells J.Sitton B.Bulaga J.Finley T.Crabtree D.Driver A.Rodgers 88 88 88 87 25 25 25 STARTING LINEUPS ... scott Dawson (70); Side Juos.

Tampa Bay Buccaneers

fense

"Williams LE Defense
"Yill Memett
"Yilliams DT 92 B-Price
"Yill Benefit
BE 94 A-Clayborn
RE 94 A-Clayborn
RE 95 M-Foster
LCB 25 A-Tailb
RCB 25 A-Tailb
RCB 25 R-Barber
RCB 25 A-Tailb
RCB 25 R-Barber
RCB 25 R-Barb Offense: To Milliams 70 D. Walliams 70 D. Marian 75 J. Latin 75 D. Joseph 65 J. Trueblood 82 K. Winsow 17 A. Benn 27 L. Bount 44 E. Loftgunt 14 E. Loftgunt 14 E. Loftgunt 15 J. Marian 16 J. Marian 16 J. Marian 16 J. Marian 16 J. Marian 17 A. Benn 18 J. Marian 18 J. 

, RB 33 B.Saine, I A.Quarless, <u>Y</u> — QB 10 GREEN BAY SUBSTITUTIONS—K 2 M.Crosby, P 8 T.Masthay, WR 18 R.Cobb, CB 22 P.Lee, CB/S 24 J.Bush, FB 30 J.Kuhn, F CB 37 S.Shields, S. 43 M.Jennings, RB 44 J.Starks, LB 51 D.Smith, LB 59 B.Jones, LS 61 B.Goode, C/G 62 E.Dierrich-Smith, TE 81 A T. Raylor, WR 87 J.Meson, WR 89 J.Jones, DE 94 J.Wymn, DE 96 M.Meal, LB 97 V.So'cto, DE 98 C.Wilson, <u>DID NOT PLAY</u> M.R.Pynn, T/G 78 D.Sherrod, INACTIVES—CB 31 D.House, LB 49 R.Francois, LB 57 J.Lattimore, LB 58 F.Zombo, G/T 73 R.Dominguez, T 76 C.Cilfron, TE 84 D.Williams.

28221444 Visitor **4**|€4 **29RU** Blaji 1yd. run (M.Crosby kick) (15-88 8.27)
Blaji 1yd. run (M.Crosby kick) (15-88 8.27)
L. Bolunt 54 yd. run (C. Barth kick) (2-82, 0:58)
C. Barth 23 yd. Field Goal (12-75, 7:03)
L. Nolson 5 yd. Field Goal (12-75, 7:03)
L. Nolson 5 yd. Field Goal (12-75, 7:03)
M. Milliams 9 yd. Field Goal (12-57, 7:16)
M. Milliams 9 yd. run (M.Crosby kick) (8-85, 5:25)
L. Milliams 9 yd. run (M.Crosby kick) (8-85, 5:25)
D. Briscoe 2 yd. ross from J. Freeman (C. Barth 2) **⋈**0 4 FIELD GOALS (made ( ) & missed)
M.Crosby <del>-</del>10 ^-Tampa Bay Buccaneers Green Bay Packers (23) (32) 7.42 1.3.07 1.3.07 1.3.07 7.42 4.25 Team
Packers
Packers
Packers
Buccaneers
Packers
Packers
Buccaneers
Buccaneers
Buccaneers VISITOR: HOME: C.Barth

(official)	
STATISTICS	
DEFENSIVE	
<b>GREEN BAY</b>	

Had Blocked

					5		1	1	1	5		2	3								
	5	A	Έ	片	쑹	QBH	出	띮	Ħ	PD		5	A	ᇤ	Ħ	Sck	QBH	出		I	
E.Walden	9	2	-	Ξ	က္	-	0	0	0-0	0	C.Matthews	2	0	0	2	0-0	4	0		9	0
D.Bishop	6	0	_	6	9	-	0	0	0-0	0	S.Shields	2	0	0	2	0-0	0	0		9	0
T.Williams	6	0	0	6	9	0	0	0	2-28	2	H.Green	0	2	0	2	0-0	0	0		9	0
A.Hawk	4 5	2	0	6 0	9	2 0 0	0	0	0-0	0	B.Jones	1 0	0	0	-	0-0	0-0-0	0	0 0	0-0	0
M.Burnett	9	_	0	7	9	-	0	0	0-0	0	V.So'oto	-	0	0	-	0-0	0	0		0-0	0
C.Peprah	2	0	0	2	9	0	0	0	0-0	-	B.Raji	0	-	0	0	0-0	0	0		9	_
R.Pickett	က	2	_	2	9	0	0	0	0-0	0	Totals	51	8	က	69	5-8 2-8	6	0		2-28	2
C.Woodson	က	2	0	2	5	0	0	0	0-0	-											

	Tamp	a Bav E	Tampa Bav Buccaneers	sers					Green Bav Packers	v Packe	irs	l	
RUSHING	<	ATT	YDS	AVG	ГG	Ω	RUSHING		ATT	YDS	AVG	٦ ا	Ð
L.Blount		200	107	5.9	54t		J.Starks		Ξ	38	3.5	20	0
A.Benn I Freeman			о ч	9.0	оч	00	A.Rodgers		ω <	78	5.6	Ξ 4	00
d.i i celliali		-	0	0.0	0		T. Masthav		+	2 9	0.49	റഴ	0 0
							J.Kuhn		-	2 -	2.0	21	-
Total		0	ç	· ·	44	•	B.Raji		- 6	- 5	0.6	≓ 8	<del>-</del> c
PASSING ATT		CMP VDS	SKIVD		5 -	- F	PASSING	TT.	CMP VDS	U	-		-
		342	2/8		37	0, 0	A.Rodgers Total		23 299				= =
S RECEIVIN		,	מ ב	ď	_	ı	DAGG BECEIVING	CNIV	_	5	, c		F
K.Winslow			132	14.7	375		J.Nelson		ο 2	123	20.5	1 0 1 1	20
M.Williams A Benn		~ 15	22	5.5	27.		J.Starks D.Driver		04	223	× × ×	75	00
D.Briscoe		2	2	3.5			G.Jennings		- 2	9	3.0	841	0
P.Parker F.Loria			250	20.0	25		I.Crabtree		24	20	5.5	20	<del></del> c
K.Lumpkin		. <del></del> .	000	0.0	200	00	R.Cobb		,	3=	1.0	3=	00
L.Blount Stocker			۰-	9.0	۰ ح		J.Kunn		_	_	0.1	-	0
Total		28	342	12.2	37	2	Total		23	299	13.0	40t	က
INTERCEPTIONS	_	, ON	YDS	AVG	۳	5	INTERCEPTIONS	SNO	9	YDS	AVG	Ľ	2
E.Mack				7.0	7	00	T.Williams		0.0	28	14.0	58	0 0
			_	>.		-	lolal	:	\ I	0	⊃ຸ່	07	۰
M.Koenen	3 YDS		<b>AVG N</b> 46.7 2	NEI 1B 23.7 0	9 IN20	20 <b>LG</b>	T.Masthay	9 ∾	YDS A 163 5	AVG N 54.3 4	<b>NET TB</b> 42.3 1	N20 -	<b>ු</b> ස
Total		140 46		23.7	0	1 53	Total	က			12.3 1	-	63
PUNT RETURNS	9	YDS	AVG	5	LG	υ Ε	PUNT RETURNS	ž	YDS	AVG	5	D D	₽ P
P.Parker	-	16	16.0	0	_		R.Cobb	2		34.5		22	0
(downed) (f'hack)		<b>o</b> c	0.0	00									
Returns		16	16.0	0	-		Returns	2	69	34.5		55	С
KICK RETURNS	9	YDS	AVG	5	. 5	-	KICK RETURNS	ž	×	AVG	5	2	<u></u>
S.Stroughter	9	152	25.3	0	က		R.Cobb			17.0		21	0
							(downed)		00	0.0	0 0	0 0	00
Returns	9	152	25.3	0	31	1 0	Returns	- m	51	17.0		2 5	00
		Own		Opp	_	Out			Own		ddO		Out
S	mLost	Fum Lost Rec Yds	ds TD	FF Rec	yds:	P	FUMBLES	Fum	Fum Lost Rec Y	Yds TD	FF Rec	Yds T	TDBds
P.Parker Total		0 0	00	00	0 0	00	T.Masthay Total	2 2	0 0	00	00	0 0	
				Visitor		Home	_				Visitor		HOME
			Bn	Buccaneers	ď	Packers				Ā	Buccaneers	ď	ers
TOTAL FIRST DOWNS	WNS			. 4		24	: FGs - PATs had blocked	had bloc	ked		0-0		0-0
By Rushing				•	ა է	ω <del>Γ</del>	: Net Punting Average	Average	, 000	- 613	23.7		42.3
By Penalty						<u>.</u> w	No. and Yards Punt Returns	ds Plint F	Join Services		1-16		69-6
THIRD DOWN EFFICIENCY	FICE	ζζ		5-11-45%	-	7-12-58%	No. and Yards Kickoff Returns	rds Kickof	f Returns .		6-152		3-51
FOURTH DOWN EFFICIENCY	EFFICI	ENCY		0-1-0%	_	-1-100%	: No. and Yards Interception Returns	rds Interce	ption Retu	ırns	1-7		2-28
TOTAL NET YARDS	ရှိ			4,	455	378	PENALTIES Number and Yards     FILMPLES Number 6.2	Number	and Yarc	SE	9-55		5-37
Average gain ner offensive play	ldys ensive r	/av			2 9	90 A	TOMBLES NUMS	umber a	nd Lost .		P		ار م
NET YARDS RUSHING	HING	ĺ.			121	91	Rushing					_	2 0
Total Rushing Plays	ıys				20	23	Passing				2		က
Average gain per rushing play	rushing	play	-	9 (	6.1	0.4	: EXTRA POINTS Made-Attempts	ITS Mad	e-Attemp	ts	2-3		5-5
NET YARDS PASSING	SING	er and ya	ILUS	ა ჯ	334 334	287	Passing Made-Attempts	de-Attemp	rs		2-7-0		۰ - - - -
Times thrown - yards lost att. to pass	ards los	t att. to	pass	2	2-8	2-12	FIELD GOALS Made-Attempts	S Made	Attempts		2-2		0-1
Gross yards passing	FN			342		299	RED-ZONE EFFICIENCY	FFICIEN	ICY		2-4-50%	4-5-80%	30%
Ava gain per pass play	s play			8		8.0	SAFETIES				0		e C
KICKÖFFS Number-In EZ-Touchbacks	er-In E	Z-Tou	chbacks		Ψ.	6-3-0	FINAL SCORE	ш			26		35
PUNTS Number and Average	and Av	erage		3-46.7	۰ ج	3-54.3	TIME OF POSSESSION	SSESSIC	 NO		31:21		28:39

DETROIT -- Aaron Rodgers took every hit the Detroit Lions could dish out.

He just kept throwing -- and winning.
He just kept throwing -- and winning.
He just we two touchdown passes and the Green Bay Packers built a big lead in the third quarter thanks in part to Ndamukong Suh's ejection during a 27-15 victory in Detroit on Thursday.

Detroit's bast chance to beat the Packers was to knock Rodgers out of the game, just as it did last year in a victory that started a nine-game

Underlot se up to the control of the base of the control of the co

OFFICIALS — Referee: Terry McAulay (77); Line Judge: Mark Steinkerchner (84); Head Linesman: Greg Bradley (98); Field Judge: Terry Brown (43); Umpire: Paul King (121); Side Judge: Michael Banks (72); Back Judge: Lee Dyer (27); Replay Official: Earnie Frantz

### STABTING LINELIDS

	etroit Lions	Defense	LE 92 C.Avril						LCB 23 C.Houston				
	ă	Offense	13 N.Burleson				66 S.Peterman			81 C.Johnson	16 T.Young	9 M.Stafford	30 K.Smith
ARTING LINEUPS			WR	占	PT	O	RG	RT	世	WR	WR	QB	RB
n	Packers	Defense		8	25	20	22	63	LCB 21 C.Woodson	38	37	56	45
	Green Bay F	Offense	85 G.Jennings	74 M.Newhouse					88 J.Finley				44 J.Starks
			WR	느	5	ပ	RG	RT	世	WR	WR	0B	RB

GREEN BAY SUBSTITUTIONS — K 2 M.Crosby, P 8 T.Masthay, WR 18 R.Cobb, CB 22 P.Lee, CB/S 24 J.Bush, RB 25 R.Grant, FB 30 J.Kuhn, RB 33 B.Saine, S 43 M.Jennings, LB 49 R.Francois, LB 51 D.Smith, LB/S9 B.Jones, LS 61 B.Goode, C/G 62 E.Dietrich-Smith, TF 81 A.Quarless, TE 82 R.Tajdy, FF 82 S.T.Crabfree, WR 89 J.Jones, DE 94 J.Wym, NT 95 H.Green, DE 96 M.Naal, DE 98 C.Wilson, <u>DID NOT PLAY</u> — 08 10 M.R.Jym, T/G 78 D.Sherrod, INACTIVES — CB 31 D.House, LB 57 J.Lattimore, LB 58 F.Zombo, G/T 73 R.Dominguez, T 76 C.Cliffon, TE 84 D.Williams, LB 97 V.So'oto.

17   3   0   0   0   0   0   0   0   0   0
Visitor Hom (Orive Info) (2-13, 0.42) Visitor Hom (1-77, 5:54) Visitor From (1-77, 5:54) Visitor
M.Crosby 35 vor Held Goal (6-16, 3-41) M.Crosby 35 vor Held Goal (6-16, 3-41) M.Crosby 35 vor Held Goal (6-16, 3-41) M.Crosby 32 vor Held Goal (1-16, 3-41) M.Crosby 32 vor He
AY DEFENSIVE STATISTICS (official)
INT PD UT A TELT Sck QBH FF FR
0 0-0 0 R.Pickett 1 3 0 4 0-0 0 0
0-0 1 S.Shields 3 0 0 3 0-0 0 0
0 0-0 0 C.Wilson 2 1 0 3 0-0 0 0 0-0
0 0-0 0 J.Wynn 2 1 0 3 0-0 0 0 0-0
1-0 1 B.Raji 1 1 0 2 1-3 1 0 0 0-0
0 1-7 2 T.Williams 1 1 0 2 0-0 0 0 0-0
0-0 0 J.Bush 0 1 0 1 0-0 0 0 0 0-0
0 1 0 1 0-0 0 0 0 0-0
0-0 0 M.Neal 0 0 0 0 0-0 2 0
50 21 0 71 1-3 12 0 0 3-8

		ຮັ	een B	lay Pg	ş	,,			Г			Det	Detroit Lions	٠.		ı		
tion	RUSHING B Grant	•	۲	YDS		AVG	° و		₽ °	RUSHING M Morris		ATT	¥	\ Se	AVG 5.6	<u>გ</u> 5	₽ `	0
	I.Starks		0 4	4 <del>-</del>	0 5	5 4 5 0			0 0	K Smith		- 1		38	. r.	<u> </u>	ے ر	ے د
ame	B.Saine		- 2	. ≓	2 0	5.0	6		0	M.Stafford		- 4		3.8	7.8	22	, 0	
hits	J.Kuhn		2		5	1.0	.,		-	K.Williams		2		19	9.5	16	_	_
fs.	A.Rodgers Total		- 6	53		-1.0 2.9	- 4		0	N.Burleson Total		7 1	+	11 136	11.0 6.5	11	0 -	0 -
nnd	PASSING A	ATT CM	CMP YDS 22 307		SK/YD T	<b>TD LG</b>	<b>5</b> i≍	<b>Z</b> 0	<b>RT</b> 116.6	PASSING M.Stafford	<b>ATT</b>			SK/YD	타-	23 3 N		
	Total				2/11	2 66	65t		9.9	Total	45	32	276		-		66.5	
-dec	PASS RECEIVIN		9	YDS	4	AVG	P		٩	PASS RECEIVING	Ŋ	8	×	YDS	AVG	LG	₽	0
the	G.Jennings J.Nelson		24	`⊼`		6.5 6.5	15		-0	M.Morris N.Burleson		വര		39	9.0 7.8	रुर	50	00
4	J.Jones R.Grant		നന	ರು ನ		31.3	65			C.Johnson K.Williams		44			12.3	133		<del>-</del> -
#.E	J.Finley P.Cobb		000	386		19.0	- 25		000	B.Pettigrew		40			9.00	2		00
- - - - - - - - - - - - - - - - - - -	D.Driver		ν <del>-</del> -	υ <del>+</del> -		12.0	-42		00	T.Scheffler		20			6.5	_ ∞		00
o to	J.Kuhn B.Saine			<u>0</u> 6		0.0	00		00	T.Young		Ψ-			13.0	13	_	0
hied	Total		22	30		14.0	651	_	2	Total		32	2	276	9.8	23		_
and	INTERCEPTIONS	s	8	YDS		AVG	LG.		요.	INTERCEPTIONS	NS	9	×	YDS	AVG	٦ ا	Ħ	0
	C.Matthews P. François				<u> </u>	0.0			0 0									
	C.Woodson				- 0	0.0	- 0	_	0									
nwo	Total		က			2.7	7		0	Total		0		0	0.0	0		0
	PUNTING			AVG	뮏	1	Z ~	N20	2	PUNTING	9	YDS	AVG	_	TB TB	=	P	
	T.Masthay	נט נו	207	41.4	37.8	00 0		4 -	55	B.Graham	4 4	148	37.0		32.5		46	· · ·
	lotal	Ω		4.	3/	×o.	_	4	SS	i otal		4	37.U		Ω.		40	_
	PUNT RETURNS	۰ ا	XDS		AVG.	ნ -	_	<u>ი</u>	٩ ٩	PUNT RETURNS	S NO	, YDS		AVG.	ပ္ ရ	១។	ይ °	_
	n.copp (out of hounds)		, c		0.5	- c		, c	00	S.Logan			γc	0.2	N C	7 0	<b>&gt;</b> C	
sch	(t'back)		0		0.0	0		0	0	(t'back)	- ,-		0	0.0	0	0	0	_
	Returns	-	-5	. 01	-2.0	-		0	0	Returns	,-		-5	-2.0	5	0	0	
	KICK RETURNS	9	YDS	•	AVG	5	_	ا ا	2	KICK RETURNS	S NO	>	S	AVG	Ω.	LG	₽	_
	R.Cobb	~ 5	45		22.5	0 0	- •	5e	0 0	S.Logan	7 1	_	<u> </u>	28.3	0 0	ee 4	0 0	0 -
	5.0.0	-	,		5	>		>	>	(t'back)			2 0	0.0	o	2 0	0 0	_
	Returns	က	45		15.0	0		56	0	Returns	4,		129	25.8	0	33	. 0	0
Ë,			Own			Opp			Ont			Own			ddo		Out	-
	s	FumLost Rec Yds	t Rec	Yds		æ	Σ		B	S	Fum	ost Rec	ğ	<u>و</u> ٔ	FF Rec	Ž	TD Bds	·n ·
	A.Kodgers B.Bulaga	- 0	00	o c	o c	00			00	M.Statford N.Burleson	- 0	00	o r	00	00		00	
				•	) (					C.Avril	0	0	0			0	0	0
	Total	-		$\circ$	$\circ$	0	-		0	Total	-	0	-	-1	-	1	0	٥r
tal					Ī	Visitor	ъ !	Home	ο (						Visitor		Home	
15	TOTAL FIRST DOWNS	SNWO				18	<b>n</b>   <u>∞</u>	23	<b>0</b>   თ	FGs - PATs had blocked	old bloc	ked			0-0			
ne	By Rushing						က		7	Net Punting Average.	verage	:			37.8	. œ	32.5	
00	By Passing						Ξ,	_	٠٠٠	TOTAL RETURN YARDS (not inc. kickoffs).	N YA	SDS (n	ot inc	. kicko			7 5	
00	THIRD-DOWN FEFICIENCY	FFICIE	NC			2-10-20%		5-10-50%	- >	No. and Yards Pulli Returns No. and Yards Kickoff Beturns	Kickof	Return	: ,		3-45		1-(-2) 5-129	
> «	FOURTH-DOWN EFFICIENCY	Z EFFIC	NC.	>	4	%0-0-0		%0-0-0		No. and Yards Interception Returns	Interce	ption B	eturns		2.5		0-0	
, oo h	TOTAL NET YARDS	RDS				8	349	409	6	PENALTIES Number and Yards	umber	and Y	ards		7-54		11-82	
o.	Total Offensive Plays	Plays	1			-, (	53	5 6	···	FUMBLES Number and Lost	nber a	nd Los	:		÷	0 0	우	
	Average gain per ottensive play	er orrens	ive piay	_		۵ ۳	0.0	- P	- 4	TOUCHDOWNS	:					თ <del>-</del>	7 -	
6	Total Rushing Plays	Plays					2 8	2 0	21	Passing						- 2		
-	Average gain per rushing play	er rushin	g play			2	2.9	6.5	2	EXTRA POINTS Made-Attempts	S Mad	e-Atter	npts .		3-3	က်	2-5	_
0	Tackles for a loss-number and yards	ss-numb	er and	yards		ci S	ကုန	2 5	0 9	Kicking Made-Attempts	-Attemp	: ·			3-3	က္ဖ	Ξ:	_
0	NET YARDS PASSING	SSING	ot ottor	nnting	4		296	2/3		Passing Made-Attempts	-Attemp	ts	:		0-0	o  د		_
0 0	Gross vards passing	yarus id Ssina	ısı allel	n lbrill g	to pas		307	276	2 9	RED-ZONE EFFICIENCY	FICIEN	Attem ICY	bis		2-4-50%		2-2-100%	_
ე ო	PASS ATT-COMP-INT	AP-INT				33-22-0		45-32-3	· · ·	GOAL-TO-GO EFFICIENCY	EFFIC	ENCY			2-2-100%		%00	_
0	Avg gain per pass play	iss play	ŀ	•		ω ι	rö 1	5.9	o 0	SAFETIES	-				:	0 !	0 !	_
0	KICKOFFS Number-in EZ-Tot	nber-In	EZ-TC	ouche	acks	6-5-1		3-2-0	 	TIME OF POSSESSION	:00	2	-		27		15	
⊃ σ	Had Blocked	5	2			5	· 0	5			250						0.40	_
,											l	l	١					7

38, N.Y.

BAY

GREEN

EAST RUTHERFORD, N.J. — Tred with less than a minute to play and 80 yards from the end zone, Aaron Rodgers wasn't going to wait until Rush Roders completed passes of 4.27 and 18 yards in a lightning-quick five-play drive to set up a 31-yard field goal by Mason Crosby on the final play, and the Green Bay Packers remained underfeated and clinched a playoff borth with a 38-35 victory over the New York Giants on Sunday, the dedgers half all four of his passes in the 58-second drive that sent the Giants (6-6) to their fourth straight loss, starting with a 24-yard laser to tight J.Kimrend Landmindael Final four of his passes in the 58-second drive that sent the Giants (6-6) to their fourth straight loss, starting with a 24-yard laser to tight J.Kimrend J.Shari for each base all drive on twith 3 secondar to go, and fellore and moved the ball to the New York 29. An 18-yard pass to Greg Jeannings Total and Department of the ball to the 12. The third toss was a 1-yard loss.

Rodgers hardsed by the Giants' front four and sacked three times, finished 28 of 46 to 369 yards. He threw touchdown passes of 7 and 13 yards to Donald Driver and 12 to Finely in addition to the one to Jennings.

The Giants tied if on a 2-yard touchdown pass from Fill Manning to Hakeem Micks, and a 2-point conversion run by D.J. Ware on a Manning to Donald Driver and 7-yard touchdowns covered 67-yards to Total and 2 yards to Total and 2 yards to Total and 2 yards to 18-27.

However, Manning truther and Lawrence Tynes kicked two field goals with a 80-yardset in the fourth quarter getting New York within 28-27.

However, Manning truther and the games to 18-yard passes and connected with Victor Cruz for 22 yards to set up the tying score that 11 However, Manning three and 14-10 lead.

Rodgers had cheri ideas, though, and the Packers continued their run at trying to match manning made a mission on the 18-yard touchdown so on the instead by 18-yards for a touchdown and a 14-10 lead.

Rodgers had only been intercepted for the mext series, driving the Packe

OFFICIALS — Referee: Jeff Triplette (42); Line Judge: Tim Podraza (47); Head Linesman: Phil McKinnely (110); Field Judge: Barry Anderson (20); Umpire: Jeff Rice (44); Side Judge: David Wyant (16); Back Judge: Steve Freeman (133); Replay Official: All Hynes

### STARTING LINEUPS

New York Giants		쁘	LDT	RDT	RE	SLB	MLB	85 J.Ballard WLB 59 M.Boley	CB	RCB	SS	_
		WR	5	PT	O	RG	RT	里	WR	QB	£	RB
Packers	Defense	LDE 79 R.Pickett						ROLB 93 E.Walden				
Green Bay I	Offense	85 G.Jennings	74 M.Newhouse	70 T.Lang	63 S.Wells	62 E.Dietrich-Smith	75 B.Bulaga	88 J.Finley	81 A.Quarless	80 D.Driver	12 A.Rodgers	25 R.Grant
		WR	片	Pe	ပ	RG	RT	出	出	WR	QB	RB

GREEN BAY SUBSTITUTIONS — K 2 M.Crosby, P 8 T.Masthay, WR 18 R.Cobb, CB 22 P.Lee, CB/S 24 J.Bush, FB 30 J.Kuhn, RB 33 B.Saine, CB 97 S.Shields, S. S.Shields, S. 43 M.Jennings, RB 44 J.Starks, LB 59 B.Jones, LS 61 B.Goode, TE 22 R.Taylor, TE 83 T.Crabtree, WR 87 J.Melson, BR 98 J.Jones, DE 94 J.Wynn, DE 96 M.Meal, LB 97 V.So'oto, DE 98 C.Wilson. <u>DID NOT PLAY</u> — QB 10 M.Flynn, LB 58 F.Zombo, GT 73 R.Dorninguez, TIG 78 D.Sherrod.

		<b>Total</b> 27 15	Home 7 7 7 10 17 17 17 17 17 17 17 17 17 17 17 17 17		nt PD	0	-38	0-0	0 0-	0 0-	0 0-	38 8
					띮	0	÷	0	0	_	0	_
		<b>6</b> 00	Visito			0	_	0	0		0	_
			7		QBH FF	- ص	2	0	0		_	2
		<b>4</b> 07				0-0	오	o O	o O	o O	Q	9
	_		36) 56) 334) 4)		I Sck	4	5	2 0	2	2 0	0 0	
	(38) (20)	ო ~ _			님	_	_	0	0	0	0	3
	89			<u>a</u>	٩	2	_	0	_	_	0	4
			(0)	Š	 ⊢l	2	2	2	_	_	0	44
_	+	<b>u</b> 14∠	1:36) 1:56) 1:56) 1:34) 1:34)	0								4
FIELD GOALS (made ( ) & missed)	L.Tynes	10	Play Description (Extra Point) (Drive Info) Theckum RV-40, Jass Trom. EManing ILT Jynas Rick) (3-79, 1:36). Limely 12 yd. pass Trom. EManing ILT Jynas Rick) (6-64, 2:56). Limels W. Field Goal (6-51, 3:60). Matthews 38 yd. interception return (M.Crosby kick). Limels W. J. vun (L. Jynas kick) (2-1, 0:36). B. Jacobs 14 yd. vun (L. Jynas kick) (2-1, 0:36). D. Driver 13 yd. pass Trom. A. Rodgers (M.Crosby kick) (1-80, 5:34). H. Wick 4d. pass Trom. E. Manning (L. Jynas Kick) (6-71, 3:20). H. Wicks 50 yd. Pass Trom E. Manning (L. Jynas Kick) (6-71, 3:20). D. Driver 7 yd. pass Trom. E. Manning (L. Jynas Kick) (6-71, 3:20). D. Mrev 7 yd. pass Trom R. Rodgers (M. Grosby kick) (6-57, 3:34). H. Nicks 2 yd. pass Trom E. Manning (D. Water un) (9-69, 2:86). M. Grosby 31 yd. Field Goal (5-68, 0:58).	GREEN BAY DEFENSIVE STATISTICS (official		E.Walden	C.Matthews	S.Shields	H.Green	B.Raji	J.Wynn	Totals
S			S (M. S (M. S (M. S (M. S (M. S (M. S (M. S (M. S (M. S (M.	2	입	0	-	က	-	0	-	0
GOA			Play Description (Extra Point) (Dr. Flerkent Transport Strategy and Page Strategy and Strategy a	H	Int PD	0-0	0-0	0-0	0-0	0-0	0-0	0-0
9			A.R. C.	_ 	띮	0	0	0	0	0	0	0
Ë			A Good from from from from from from from from	B	出	0	0	0	0	0	0	0
			ption yd. pass pass yd. Fiell pass pass yd. Fiell		<b>BH</b>	0	0	0	0	0	0	0
	_		2 yd. 3 1	5	Sck QBH FF	9	9	9	9	9	9	9
	43WR (31)	ers ts	Play Descr T. Beckum 67 T. Finley 12 y 12 y 13 y 13 y 14 y 12 y 13 y 14 y 14 y 14 y 15 y 16		티	6	6	9	9	9	2	4
	43W	Green Bay Packers New York Giants	AHDILLE CHILD		티	0	0	0	0	0	-	0
		n Bay York	73.24 13.24 14.50 14.50 11.10 10.53 10.53 10.53 10.53		۷	-	က	0	-	-	-	2
		Gree New	11		5	∞	9	9	2	2	4	2
•	M.Crosby	VISITOR: HOME:	Team Glants Packers Glants Packers Packers Packers Glants Glants Glants Packers Glants Packers Packers			D.Smith	C.Peprah	M.Burnett	T.Williams	C.Woodson	R.Francois	R.Pickett

		Green I	Green Bay Packers	kers						New Yo	<b>New York Giants</b>	ts			
RUSHING		μV	YDS	AVG	<u>ن</u>	<u>5</u>	₽ '	RUSHING		ATT	YDS			o ·	2
A.Rodgers		4 (	32		0.8	33	0 (	B.Jacobs		∞ ;	29	7.4	_	4 (	- 1
R.Grant P.Gring		E 9	53		2.2	∞ L	0 0	A.Bradshaw		= '	80 0			∞ c	0
b.saine J.Kuhn		2 0	۷ /	ию	3.5	വവ	00	D.ware		-	n	3.0		n	0
J.Starks Total		28 3	5		1.7	9 5	00	Total		20	100	5.0		4	-
PASSING	ATT C	CMP YDS	S SK/YD	TD TD	FG	Z	FT	PASSING	ATT	CMP YDS		_	rg P	Z	FT
A.Rodgers R.Cobb	46	28 3	369 2/9 0 0/0	4 0	0 33	- 0	106.2 39.6	E.Manning	40	23 34	347 1/0	က	67t	-	100.7
Total	47	28 3	369 2/9	9	33	-	103.9	Total	40	23 34	347 1/0	က	67t	-	100.7
PASS RECEIVING G.Jennings J.Finley J.Nelson D.Driver B.Saine R.Gantt	5NI	<b>X</b> <b>0</b> ⊬0444++	<b>YDX</b> 94 84 84 17 17 17 17 17 17 17 17 17 17 17 17 17	AVG 13.45 14.5 23.5 23.5 8.5 7.3 7.0 7.0	<b>Q</b> 4ოოო	25 20 20 20 20 20 20 20 20 20 20 20 20 20	<b>E</b> 04000	PASS RECEIVING V.Cruz H.Nicks J.Ballard A.Bradshaw D.Ware T.Beekum B. Barden	JING	0~~~~~~~~	<b>47</b> 47 88 88 867 88	<b>A</b> 4 17:00 17:00 17:00 17:00 10:00	7 42	LG 77 7 7 7 7 7 7 7 7 7 7 7 9 9 9 9 9 9 9	<b>6</b> 00000-0
A.Quarless Total		-1-8	369		202	33	04	Total		- 53	347	15.1	9	ž 67t	o ю
INTERCEPTIONS C.Matthews Total	SN	8	YDS 38 38	<b>AVG</b> 38.0 38.0	<b>5</b> 00	<b>LG</b> 38t 38t	5	INTERCEPTIONS C.Blackburn Total	SNO	8	<b>XDX</b>	<b>AVG</b> 9.0 9.0	_	<b>5</b> 00	<b>6</b> 00
<b>PUNTING</b> T.Masthay Total	5 5	<b>YDS</b> 221 221	<b>AVG</b> 44.2 44.2	<b>NET</b> 44.2	<b>E</b> 0 0	N20 4 4 4	<b>5</b> 5 55	<b>PUNTING</b> S.Weatherford Total	<b>N</b> 4 4	YDS /	AVG 144.3 1	NET T 42.8 42.8	<b>E</b> 00	<b>N20</b> 2 2	<b>LG</b> 49
PUNT RETURNS R.Cobb	NS NO	YDS		<b>AVG</b> 3.0	5 c	<b>LG</b>	₽°	PUNT RETURNS A.Ross	NS NO	Ϋ́	⋖	<b>5</b> 2	_	<b>5</b> 0	₽°
Return	2		9	3.0	2	2	0	J.Jernigan (downed) Return	0 0 0	000	0.0	-00		000	000
KICK RETURNS R.Cobb	S NO	×	_	AVG 25.3	<u>ი</u> ი	<b>5</b> 8	₽°	KICK RETURNS D.Thomas	NS NO	YDS 78	<b>AVG</b> 26.0	<u>ი</u> ი		<b>2</b> ≅	<u>و</u>
(ťback)	4			0.0	0	0	0	W.Blackmon H.Hynoski		32				32	0 0
Return	က			25.3	0	36	0	(t'back) Return	- 43	125	0.0 25.0			32	0 0
FUMBLES C.Matthews	FumLost	Own	Vds 0	<b>5</b> °	Opp 1 Rec	Yds T	Out TD Bds	FUMBLES E.Manning	FumLost	Own Rec	OT SbY	Opp FF Rec		OT sbY	Out Out
B.Raji Total	00	00		0 0				Total	-	- 0			0		0
				3	Visitor	[음 원	Home Giants					Visitor	tor	Home	0 W
TOTAL FIRST DOWNS	DOWN	S			29		24	FGs - PATs had blocked	ad bloc	ked		-	0-0.	0-0	0 0
By Passing					21		- 5	TOTAL RETURN YARDS (not inc. kickoffs).	RN YAF	NDS (not	inc. kic	koffs)	4.4	42.	ი
By Penalty		2		1	3 42 500/	2	2 5	No. and Yards Punt Returns	s Punt B	eturns			2-6	0-0	0 1
FOURTH-DOWN EFFICIENCY	N EE	CENC	<b>≻</b>	_	%0-0-0	%0-0-0 %0-0-0	° %	No. and Yards Interception Returns	s interce	ption Ret	urns		98-19	0-1 0-1	. o
TOTAL NET YARDS	ARDS				449		447	PENALTIES Number and Yards	lumber	and Yar	sb	4	.4-30	6-55	- 22
Average gain per offensive play	re riays per offer	nsive pla	>		5.8		7.3	TOUCHDOWNS	n Der a	na Lost			5 5	<u>-</u>	- 4
NET YARDS RUSHING	NIHSON				88		001	Rushing					0.		- 0
Average gain per rushing play	y riays per rush	ing play			3.2		5.0	: rassing					<del>-</del> -		n 0
Tackles for a loss-number and yards	loss-nun	nber and	yards		5-13		1-1	EXTRA POINTS Made-Attempts	S Made	9-Attemp	ots		.5-5	4-4	4 0
Times thrown - yards lost attempting to pass	ا - yards	lost atte	mpting t	o pass	2-9		123	Rushing Made-Attempts	e-Attem	ots			0.0	5 - 6	· - ·
PASS ATT-COMP-INT	Dassing NMP-IN	-		7	369 47-28-1	347 40-23-1	347	FIELD GOALS Made-Attempts RED-ZONE EFFICIENCY	Made- FICIEN	Attempt ICY		4-5-80%		2-2 3-4-75%	N .0
Avg gain per pass play KICKOFFS Number-In EZ-Touchbacks	pass pla imber-l	y n EZ-T	ouchba	cks	7.3	7-	8.5 7-5-4	GOAL-TO-GO EFFICIENCY SAFETIES	EFFIC	ENCY		. 1-1-100%		3-3-100%	。 o
PUNTS Number and Average	er and	Averaç	<u>o</u>		5-44.2	4-4	4-44.3	FINAL SCORE	SESSIC	z		33	33:03	35	2
						l							<u>.</u>	i	]

# GREEN BAY 46, OAKLAND 16 Lambeau Field, Sunday, Dec. 11, 2011. Attendance: 70,524. Time: 3.22. Weather: 43 F, Humidity: 55%, Wind: South 15 mph Wind Chill: 36

GREEN BAY, Wis. — Aaron Rodgers and the Green Bay Packers should have been feeling satisfied.
With Sundarly's 46-15 rout of the Oakland Radiesrs, the Packers brushed saide a playoff contender by halftime to win their 19th straight, moved a game away from cliniching home-field advantage throughout the playoffs.— and at 13-0, they kept the possibility of a perfect season squarely in sight. Instead, Rodgers seemed concerned about the health of star wide receiver Greg Jennings, who left the game with an apparent left knee injury in

Jennings' injury put a damper on what was otherwise one of the Packers' most complete performances of the season. Rodgers threw for 281 yards with two touchdowns and an interception in less than three quarters' worth of work, Ryan Grant had two touchdowns rushing and Charles Woodson picked off a pass against his former team. the third quarter.

Carson Palmer firew for 245 yards with a touchdown and four interceptions for the Raiders (7-6), who looked like anything but legitimate contenders in the AFC West. Oakland was without injured running back Darren McFadden, along with wide receivers Jacoby Ford and Denarius Moore. And the Raiders made

And while the Packers' play has been far from perfect for most of the season, especially on defense, this one was total domination. Things got out of hand so quickly that the Raiders tried a fake punt in the second quarter. As was the case for most things the Raiders attempted Sunday, it plenty of mistakes to help an opponent that doesn't really need it.
Palmer threw an interception on the Raiders' first possession, and Oakland committed eight penalties in the first half alone.

Grant rediscovered his big-play ability for the Packers, breaking a 47-yard run two plays after Palmer threw an interception to rookle linebacker DJ.Smith on the Bladers' first possession.
The Packers were without injured running back James Starks, who had surpassed Grant in the Packers' rotation. Until that play, Grant hadn't looked like his explosive old self for most of the season.

After a defensive stop, Rodgers directed a 10-play, 80-yard drive that ended with a 4-yard scoring pass to Ryan Taylor -- the rookie's first career

touchdown.
Trailing 31-0 with about six minutes left in the half, the Raiders tried the fake punt. But Shane Lechler threw high to Rock Cartwright for an incompletion, and the Packers took over at the Oakland 28-yard line.

**OFFICIALS** — Referee: Peter Morelli (135); Line Judge: John Hussey (35); Head Linesman: Mark Baltz (26); Field Judge: Jon Lucivansky (89); The Raiders finally got on the scoreboard in the third quarter when Michael Bush ran for a 2-yard touchdown to cut the lead to 34-7. Packers outside linebacker Erik Walden scored on a fumble return late in the third quarter.

Umpire: Ruben Fowler (71); Side Judge: Don Carlsen (39); Back Judge: Rob Vernatchi (75); Replay Official: Tommy Moore

		efense	R.Pickett	B.Raji	H.Green	C.Matthews	R.Francois	D.Smith	E.Walden	C.Woodson	T.Williams	C.Peprah	42 M.Burnett
	ers	Δ	79	8	95	52	49	5	93	7	38	26	42
	Bay Packe		PE				BLB						
	Green Bay	Offense	G.Jennings	M.Newhouse	T.Lang	S.Wells	E.Dietrich-Smith	B.Bulaga	J.Finley	J.Nelson	D.Driver	A.Rodgers	R.Grant
			82	74	2	63	7	72	88	87	87	12	25
<b>JEUPS</b>			WR	L	P <sub>Q</sub>	ပ	RG	RT	世	WR	WR	OB	RB
STARTING LINEUPS													
		nse	L.Houston	R.Seymour	T.Kelly	D.Bryant	A.Curry	R.McClain	K.Wimbley	S.Routt	L.Sheppard	T.Branch	M.Huff
		)efe	66	92	93	8	51	22	96	26	2	33	24
	Raiders	_	DE	DT	DT		0LB						
	Oakland	ffense	D.Heyward-Bey	J.Veldheer							C.Schilens	C.Palmer	M.Bush
		Ö	82	98	61	64	99	69	83	87	∞	က	29
			WR	느	<u> </u>	ပ	BG	H	出	世	WR	8 B	82

GREEN BAY SUBSTITUTIONS—K 2 M.Crosby, P 8 T.Masthay, QB 110 M.Flynn, WR 18 R.Cobb, CB 22 P.Lee, CB/S 24 J.Bush, FB 30 J.Kuhn, RB 35 Salmed B 37 Schleids, S 23 M.J.Bushings, LB 57 J.Lattimore, LB 58 B 2.2 F.S. Store G 27 S. Sheridor TE 82 T. R. Taylor, TE 81 T.Crabtree, TE 84 D.Williams, WR 89 J.Jones, D E 94 J.Wymn, DE 98 M.Naal, D E 98 C.Wilson, D D NOT PLAY —L B 97 C. Clifton, LB 97 Hawk, So of QT 37 R.Dominguez, INACTIVES — QB 6 G.Harrell, CB 31 D.House, RB 44 J.Starks, LB 55 D.Bishop, G 71 J.Sitton, T 76 C.Clifton, LB 97 W.So ofto.

FIELD GOALS (made ( ) & missed)

<u>ا</u> اِ	Ĕ	<u>'</u>	<u> </u>	<u> </u>	Ą	z			ž		ā	<u>6</u>		<u> </u>	<u></u>		╧
	<b>Total</b> 16 46	Home 7 14	3325	334	44 40 8	46 46		Int PD	0-0-0	0-0	0-0-0	0-0-0	0-0-0	0-0-0	0-0-0	1-6 2	4-18 10
	<b>b</b>  00	<u>ā</u>	000			9.0		딾	0	0	0	0	0	0	0	0	-
	O	Visitor						出	0	0	0	0	0	0	0	0	-
33)	••••••••							QBH	1	0	-	-	0	0	-	0	4
49) (3	3 7 12 3				: :						0-0	0-0	0-0	0-0	0-0	9	1-7
(38)								Ħ	က	က	က	က	2	2	0	0	74
(34)	<b>6</b> ≥ 2							표	-	0	0	0	0	0	0	0	-
							cial)	Ø	0	-	2	က	-	-	0	0	52
	<b>4</b> 01 <b>2</b>	15)	13)			18)	offi	5	က	2	-	0	-	-	0	0	49
M.Crosby	, =10 4	<b>ive Info)</b> 2, 0:14) :Crosby kick) (10-80, 3:45)	A.Crosby kick) (5-84, 2:13) (, 1:25)	3-80, 4:26)	lloćked)	Fynn sacked in end zone by R.McCláin for a Safety	GREEN BAY DEFENSIVE STATISTICS (official)		F.Zombo	H.Green	C.Matthews	J.Wynn	B.Raji	C.Wilson	B.Jones	S.Shields	Totals
3		S (1-5)	ers (4-25)	××××	2:28)	Accla S.Jan	INSI	Int PD	-	-	-	-	-	0	က	0	
5		V Kick	, <u>F. 8.</u>	ski ki 949.	-( <u>kic</u>	y R.N	Ë			<del>-</del>	0-0	0-0	0-0	0-0	÷	0-0	
1		A.Crosby kick) Tom A.Rodger	from A. Crosby	nikow 30al (3	returi 30al (	C.Pa	Ϋ́	띮	0	0	0	0	0	_	0	0	
1		M.(M.C	M.Cr	S.Ja	Waldeń 5 yd. fumble retu Crosbv 33 vd. Field Goal	from	N B/	Sck QBH FF	-	0	0	0	0	0	0	0	
		d. run (d. pass 1	yd. pass run (M.	ĕ Ę ĕ		kéd in pass	Œ	g	0	0	0	0	0	0	0	0	
		147 y	Velson 37 Grant 6 yd	525 525 545 545 545 545 545 545 545 545	en 53	5 yd.	ច	Sck	9	9	9	9	9	9	9	9	
	ars ckers	Play Description (N. Grant 47 yd. run (N. Taylor 4 yd. pass fr M. Grosby, 34 yd. pass fr M. Grosby, 34 yd. Field	Nelson 37 Grant 6 y	Sustaina Cross	.Waldeń 5 I.Crosby 3	Plyn Boss		빍	12	12	10	9	2	2	4	4	
	Oakland Raiders Green Bay Packers		2-06-2	222	ш2	24		띰	0	0	0	0	0	0	0	0	
	kland sen B	Time 11:57 4:10	9:14	382	2:48	1:01		∢	4	4	_	2	_	4	0	_	
	Oal Gre	<u>a</u>	1000	ოოო	ω <u>4</u>	44		5	00	80	6	4	4	-	4	က	
	VISITOR: HOME:	Team Packers Packers	Packers	Packers Raiders Packers	Packers	Raiders Raiders			R.Francois	D.Smith	M.Burnett	C.Peprah	T.Williams	E.Walden	C.Woodson	R.Pickett	

OMINGIA	o	klan i	Oakland Raiders	ers	Q.		١,	f	CHILOTIC	ū	Green Bay Packers	lay Pac	ckers	٩	-	ľ	1
M.Bush	<b>4</b>	3 -	2 %	₹	5 % S	ב כ	<b>K</b> C	2 -	R.Grant		= =	<u>~</u> ~		<b>5 6</b>	<b>5</b>		~ و
M.Reece	ų.	2 0	12		0.9	. 0.		- 0	J.Kuhn		2 9	2 4	46	4.6	12		<sub>2</sub> 0
C.Palmer		1 8	12		0.9	10		0	B.Saine		-	•	7	7.0	7		0
L.Murphy R Cartwright			5 5	-	10.0	10	010	0 0	M.Flynn		က		-5	-0.7	0		0
	į			Ċ	0			- <u>-</u>	Total					5.7	47t		۲,
C.Palmer 42	24	245	5 47	_	5 <del>-</del>	5 ¥	<b>Z</b> →	42.4		5 - ≈ •	7 T	281	3/20	3.7 2.7 2.7 3.7		<u> </u>	- L 96
					0 -	0 45	0 4	39.6	M.Flynn Total	3 2 8	105	_	1/6		0 +	0 33	39.6
S RECEIVIN	4	C	5		ַ - ע	_	r	2 6	PASS RECEIVING	7 C	_	5	5	ď		- '	? <b>F</b>
J.Heyward-Bey	•	<b>)</b> ທ ເ	825	( -	90.0	8 t	<b>5</b> et 1	0	D.Driver	2	40	100		9.00	385		0
Boss Murphy		ი 4	\$6	-	7.5	2,5	n <del>c+</del>	-0	J.Neison R.Cobb		20	Σ4		22.5	3/1 26		-0
M.Reece M.Bush		4 m	ಬ ರ		<del>د</del> ه	70.	<b>را د</b>	00	J.Jones G.Jennings		~~	~~		14.5	12		00
3.Cartwright		00-	92	+	0.0	00-	. o	000	B.Saine		101+	4.5		0.05	1/5		00
ciliello Ciliello		-	<u>†</u>	-		<u>-</u>	+	>	R.Taylor			_		0.0	54		>
Fotal NTED CEDITIONS	~ 2	5 Z	242	- 3	10.2	¥ <u>c</u>	₹ ,	- F	Total	٩	<u>-</u> 2	281		16.5	37t	·	٥ ۲
M.Mitchell	Z	<b>-</b>	2 °	(	0.0	3	, o	٥ و	D.Smith	2	9 −	5 –		5 <del>-</del> 0.	<u> </u>		ە <u>د</u>
									S.Shields		-		9	0.9	9		0
									C.Woodson R.Francois				- 0	0.0	- 0		0 0
Fotal		-	0		0.0	J	0	0	Total		4	_	. œ	4.5	, <del>L</del>		0
ž	>		AVG	NET	E T		IN20	re	PUNTING	No.	YDS	AVG	NET	E T	IN20	_	<u>ح</u>
S.Lecnier Total	5 247 5 247		49.4 49.4	44.2 44.2	21 01	0 0	2 2	- F	I.Masthay Total		40	40.0	40.0	00			4 6
ETURNS	9	YDS	×	AVG	5	_	LG.	5	PUNT RETURNS	S NO	YDS	4	AVG	ည	LG		6
(downed)	-	0		0.0	0		0	0	R.Cobb (downded)	2 6	26		13.0	0 0	9 0		0 0
									(out of bounds)	1 —	, 0		0.0	0	0		0
	0	0		0.0	0		0	0	Returns		56		13.0	0	16		0
KICK RETURNS 1	۰ ی	YDS		AVG	ည င		ع <u>د</u>	<u>و</u> د	KICK RETURNS	os s	YDS		AVG	ပ္ င	<b>5</b>		<u>و</u> م
R.Cartwright	o —	- 0	-	0.0	0		0	00	(ťback)	7 —	5		0.0	00	80		0
t'back)	_ ^	0 1	_	0.0	0 0	•	0 5	0 0	F	c	Ċ			c	Ĺ		c
otal	4	₹ 5		ر. د	>		7	> <b>:</b>	lotal	N	۵ و		33.5	- <b>!</b>	20		> 1
FUMBLES Fun	FumLost	Be S	Yds	5 F	E Sec	c Yds		TD Bds	FUMBLES	FumLos	ost Rec	Yds	5	F Rec	Yds	TDBds	Bds
	-	0	0		0			0	)   S	0				- 0	0	0 1	0
Fotal	-	0	0	0	0	0	0	0 0	E.Walden Total	00	00	00	0 0	- r	2 2		00
					Visitor	į	Home	_e						Visitor	١.	Home	Г
SWOOD TELEBORY	OWN.			_	Raiders		Packers	S S	Polocial bod of the Color	70014	3			Raiders		Packers	
By Rushing	2					ე ნ	-	y 9	Net Punting Average	rerage.				44.2	2 01	40.0	
By Passing						4		5	TOTAL RETURN YARDS (not inc. kickoffs)	N YARI	ou) Sc	t inc.	kicko	ffs)(	0	44	
By Penalty THIRD DOWN FEFICIENCY	NE C	5		ιĊ	0 5-13-38%		3-11-97%	ა %	No. and Yards Punt Returns .  No. and Yards Kickoff Beturns	Kickoff 1	TULLUS			0-0 4-41	- C	2-20	
FOURTH DOWN EFFICIENCY	FFICE	S C	>		1-2-50%	)	%0-0-0		No. and Yards Interception Returns	Intercep	tion Re	turns		유	. 0	4-18	
TOTAL NET YARDS  Total Offensive Plays	တ္က န				ന	355	ന്	391	PENALTIES Number and Yards	umber a	Ind Ya	rds.		11-89	o -	5-35	
Average gain per offensive play	nsive pl	ay			4	0.4	9	6.5	TOUCHDOWNS	. a					- 0	5	
NET YARDS RUSHING	ING.				_	17	÷.	136	Rushing				:			2	
Total Kushing Plays Average gain ner rushing play	'S IIshina	78			7	25 4 0 4	- 10	24	Fassing				:			27 -	
Tackles for a loss-number and yards	number	and	yards		, ب	0-1	2 7	5-6	EXTRA POINTS Made-Attempts	S Made	-Attem	bts		2-		4-5	
NET YAKUS PASSING Times thrown - vards lost att. to pass	sing rds lost	aff.	o pass		.7 -	1-7	255	255	Kicking Made-Attempts	Attempts <b>Made-A</b>	ttemp	: st		7-Z 0-0	N C	4 5 4	
Gross yards passing					2		5	281	RED-ZONE EFFICIENCY	FICIENC	<u>`</u>			2-3-67%		2-6-33%	
PASS ATT-COMP-INT	¥ è				43-24-4		32-17-1	T.	: GOAL-TO-GO EFFICIENCY	EFFICE	NC.		:	2-2-100%		%29-8	
Avg galli pel pass play KICKOFFS Number-in EZ-Touchbacks	ray F-n E	Z-To	uchba	cks	3-1-1	<u> </u>	11-7-7		FINAL SCORE					. =	- ເດ	46	
PUNTS Number and Average	nd Ave	erage	m		5-49.4	9.4	1-40.0	0.0	TIME OF POSSESSION	ESSIO			:	31:20	0	28:40	
Had Blocked						0		0									_

# KANSAS CITY 19, GREEN BAY 14 Arrowhead Stadium, Sunday, Dec. 18, 2011. Attendance: 74,093. Time: 3:03. Weather: 50 F, Humidity: 58%, Wind: S 10 mph

KANSAS CITY, Mo. – Mike McCaritty never put a whole lot of stock in a perfect season, except as a means of gaining home-field advantage and setting the Greate Bay Packers up for another Super Bown run.

Well they still have a chance to earn home-field advantage. The perfect season? That's history.

Well they still have a chance to earn home-field advantage. The perfect season? That's history.

Well they still have a chance to earn home-field advantage. The perfect season? That's history.

Well they still have a chance to scan home-field advantage. The perfect season? That's history.

Rodgers was 17 of 35 for 235 yards and a touchdown, and he also scampered 8 yards for another touchdown with 2.12 left in the game. But the Rodgers was 17 of 35 for 235 yards and a touchdown, and he also scampered 8 yards for another touchdown with 2.12 left in the game. But the Rodgers was 17 of 35 for 235 yards and a touchdown, and he also scampered 8 yards for another touchdown with 2.12 left in the game. But the Rodgers was 17 of 35 for 235 yards and a touchdown, and he also perfect tour field goals for Kansas City (#8), which had lost five of its sat sty agames and fried coach Touch taley, when Rassas City see with offensive pass interference. Rodgers was harassed by the Chiefs weak pass rush, and Green Bay wound up making five first downs in the first had.

Rackers wide receiver, Jordy Nelson was hit twice with offensive pass interference. Rodgers was harassed by the Chiefs weak pass rush, and Green Green Bay another gift later on the drive when Mason Crossy missed 8.9 yards, with a handful of drops between wide receiver Donald Driver and tight end demiched fined fined for the wide receiver points a bad yield fined with 8.04 left in the third durine. The game is a fined with 8.04 left in the third durine. The packers moved into field-goal and proper fine a creer-forg 38-yard cach. Jord Badwin deded a 17-yard gain. The p

OFFICIALS — Referee: Gene Steratore (114); Line Judge: Ron Marinucci (107); Head Linesman: Wayne Mackie (106); Field Judge: Bob Waggoner (25); Umpire: Bill Schuster (129); Side Judge: Mike Weatherford (116); Back Judge: Dino Paganelli (105); Replay Official: Paul Weidner STARTING LINEUPS

### Kansas City Chiefs aston LDE 94 TJackson ert NT 77 KGregg n 77 KGregg 78 CGregg gmann LDLB 50 JHouston modh LILB 50 JHouston n RILB 56 DJohnson ht LCB 24 BFlowers n RCB 29 B.Carr lann SS 48 R.Langford lann SS 23 K.Lawis s 23 K.Lawis Offense S.Breaston B.Albert R.Lilja C.Wiegmann J.Asamoah B.Richardson A.Becht T.Copper T.Copper T.Copper T.Copper T.Copper Green Bay Packers Green Bay Packers Anse 'elson 'whouse IN 99. Side 'elson 'whouse IDE 98 C.Wilson 'whouse IN 99 B.Raji RDE 99 H.Green LDB 92 C.Matthews BLB 50 A.Hawk RDB 51 D.Smith ROLB 93 E.Walden LCB 21 C.Wadden RRB 31 D.Smith ROLB 93 E.Walden RRB 31 C.Wadden RRB 32 C.Wadden RRB 34 C.Wadden RRB 35 C.Rodsen S 96 C.Peprah 42 M.Burnett K. R.M.Cosen Offense 74 M. Mewhouse 74 M. Mewhouse 63 S. Wells 71 J. Sitten 71 J. Sitten 83 D. Driver 80 D. Driver 80 D. Driver 30 J. K. Mehn 25 R. Grant

GREEN BAY SUBSTITUTIONS — K 2 M.Crosby, P 8 T.Masthay, WR 18 R.Cobb, CB 22 P.Lee, CB/S 24 J.Bush, CB 37 S.Shields, S 43 M.Jennings, LB 44 Franctois, LB 7 J.Lattinote, LB 58 Franchois, LB 59 Jonnes, LS 61 B.Goode, CG 62 F. Diefrich-Franch, TG 78 D.Sherrod, TE 84 D.Millams, TE 88 J.Finley, WR 1891 J.Jones, DE 94 J.Wym, DE 56 M.Mar. DID NOT PLAY — OB 10 M.Fym, CB 31 D. House, G7 73 R.Dominguez, LB 97 V.So'oto. INACTIVE — OB 6 G.Harrell, RB 33 B.Saine, RB 44 J.Starks, LB 55 D.Bishop, T 76 C.Clifton, DE 79 R.Pickett, WR 85 G.Jennings.

	_												
		<b>Total</b> 14 19	H 0 10000000000000000000000000000000000		Int PD	0-0	0 0-(	0 0-(	0 0-(	0 0-0	0 0-0	-0 -1	0-0
,		L-IC-C			H		0	0	0	0	0	0	0
		<b>5</b>	Visitor   0   0   0   0   0   0   0   0   0				0	0	0	0	0	0	
					QBH FF		0	_	0	0	0	0	e
		<b>4</b> ⊳0			_		, O	o	o	0	0	Ō	0
	19) (32) (46) (20)				S	응	0	5	2	2	0-0	0-0	2
	(46	<b>ഗ</b> ∨			Ë	က   _	- 2	- 2	-	_	_	0	73
	9) (32			æ	1 TFL	0	_	_	2	_	0	0	.5
	Ξ			ficia	1	ယ   က	_	_	-	_	_	0	53 20
	_	<b>M</b> 00	24)	) (of	5								ò
	FIELD GOALS (made ( ) & missed) R.Succop	<del>-</del>  09	Play Description (Extra Point) (Drive Info) R Succop 19 47 Feld Goal (14-79 E04) Succop 32 yd. Feld Goal (14-42 3:86) Dinver 2 yd, pass from A Rodgers (M. Grosby kick) (6-54, 2:21) R Succop 64 yd. Feld Goal (7-64, 19) Succop 26 yd. Feld Goal (7-63, 3:21) Lifattle yd, run (R Succop Red) (9-68, 3:27) A Rhodgers 8 yd. run (M. Grosby kick) (9-68, 3:27)	GREEN BAY DEFENSIVE STATISTICS (official)		T.Williams	M.Neal	B.Raji	C.Wilson	J.Wynn	F.Zombo	S.Shields	Totals
	S		(D) (S) (S) (S) (S) (S) (S) (S) (S) (S) (S	NSI	PD	0	0	0	0	-	0	-	0
	S S S		a Point) (Drive (14-79, 6:04). (9-42, 3:58) Rodgers (M.Cros (7-51, 4:19) (7-59, 3:21) pp kick) (8-66, 3:5 osby kick) (9-80,	핊	ᆵ	0-0	0-0	0-0	0-0	0-0	0-0	0-0	0-0
	9		A.Ro cop k	ΥD	田	0	0	0	0	0	0	0	0
			ion (Extra Field Goal ( ass from A.F. Field Goal ( Field Goal ( C. Field Goal (	BA	出	0	0	0	0	0	0	0	0
			scription (Ext 19 yd. Field Go 2 yd. peld Go 2 yd. pess from 14 8 yd. Field Go 120 yd. Field Go yd. run (R.Suc. s 8 yd. run (M.C	EEN	QBH FF	0	0	-	0	0	0	-	0
			2 vd. 2 vd. 2 vd. 2 vd. 2 vd. 1 vd. 1 vd.	GR		0-0	0-0	0-0	0-0	9	0-0	0-0	9
	54WR	ers	Play Desc R.Succop 1 R.Succop 3 D.Driver 2 y R.Succop 4 R.Succop 2 J.Battle 1 y A.Rodgers 8		ㅂ	12	=	6	6	9	9	4	4
	54	Green Bay Packers Kansas City Chiefs	A-RRORR-A		틷	-	0	-	2	0	0	0	0
1		n Bay as Ci	2.04 2.53 2.04 2.04 2.04 2.04		۷	2	2	က	4	0	2	0	က
		Gree Kans	<u>=</u> = 0∞ω±42		5	10	6	9	2	9	4	4	-
			<b>Q</b> ww444										
	M.Crosby	VISITOR: HOME:	Team Chiefs Chiefs Chiefs Chiefs Chiefs Chiefs Chiefs			C.Woodson	A.Hawk	C.Matthews	D.Smith	C.Peprah	E.Walden	M.Burnett	H.Green

	<u>۹</u>	> <del>1</del>	- c	0	00	- c	N RT	0 104.1	2	00	00	>0	00	00	00	00	<b>P</b> °	0 LG	0 54		0	0 0 2	ξ.	0 0	00	0	Out TD Bds		0	0 0	Home	0-0	49.5	36	1-22	0-0	7-55	- -	-	0 +	<u> </u>	4-4	1-5-20%	0	,	19	19	19	19
	re Fe		15 25			25		36 36							17			TB IN20	00	, DI	_	_	_	0 22			Opp Rec Yds		0	0 0	Visitor I		.46.2	) : <del>-</del>	3-68	0-0	5-35	2 2	-	- 0	2-2					14	. 14	4 5	14
hiefs	4		25.0			3.6	2	0 0/0							17.0			NET	49.5			0.0		22.0	0.0	2.0	5 F	0	0	0 2	Vis	0-0		(ICKOTTS)									2-2-100% 1-1-100%						
Kansas City Chiefs	,	2 4	37	1 20	5 14	-	YDS SK	299 0	YDS			22.2		27	17	3 299			49.5	DS -		36 0	4	22 2		22 2	Own Rec Yds	0 0	0	0 0				not Inc.	ns	Returns	/ards				sıdını	npts							
Kans	ATT,	5	2 -	4	€ 62	39	ATT CMP	31 23	ON			111	-v	.41		23	<b>9</b> °	NO YDS	2 99	. 0		ი თ				-	Ov FumLost R	0 0	0	0 0		locked	age	IOIAL REIURN YARDS (not inc. kickoffs)	No. and Yards Kickoff Returns	No. and Yards Interception Returns	PENALTIES Number and Yards FUMBLES Number and Lost	2 :		Passing	ade-Alle 9mpts	FIELD GOALS Made-Attempts	RED-ZONE EFFICIENCY GOAL-TO-GO EFFICIENCY						NOI
	C5		_		er				ECEIVING	_				ier			INTERCEPTIONS Fotal			TURNS			TURNS	er inde)	(spiin				_			FGs - PATs had blocked.	Net Punting Average	KETUKN	d Yards Kid	d Yards Int	IES Num	OWNS	g	gg	Kicking Made-Attempts	OALS Ma	RED-ZONE EFFICIENCY GOAL-TO-GO EFFICIEN	S		CORE	CORE	CORE	FINAL SCORE
	RUSHING	I.Jones	J.Battle S.Breaston	L.McClain	D.McCluster	Total	PASSING	K.Orton Total	PASS R	S.Breaston	L.McClain	L.Pope T.Copper	A.Becht	D.McCiusi T.Jones	J.Baldwin	J.Battle Total	INTERC! Total	PUNTING	D.Colquitt	PUNT RETURNS	J.Arenas	(downed) Returns	KICK RETURNS	D.McCluster	(t'back)	Returns	FUMBLES	T.Hali	D.Johnson	Total		FGs - PA	Net Punt	IOIAL F	No. and	No. and	PENALT FIIMBI F	TOUCHDOWNS	Rushing	Passing	Kicking	FIELD G	GOAL-TO	SAFETIES		FINAL S	FINAL SCORE	FINAL SO	FINAL SO
	<u>و</u> ٩	O 1	- 0	0		-	H	80.1	P	0	0 0	0 0	o c	> -	. 0	-	₽°	P	7 7	<u></u> P	0	0	2	00	o (	0	Out TD Bds			0 0	Home :	33		···	:: %:	%0	438 70	6.3	139	39	4-7	299		3-0		9.6	9.6	0.0	9.6
	១	<u> </u>	9 4	0		19	Z	00	2	16	4	22 62	77 6	o ro	, <del>=</del>	41	<b>5</b> 0	IN20	നന	် ဗ	0	0	LG	27	>	27	Yds T	0	0 0	0					4	0-1								31-2					
S.	AVG	1 0	10.7 4.0	0.0		5.7	TD LG	 - 4	AVG	13.3	27.7	11.7	5.5 5.5	3.5	11.0	13.8	AVG 0	TB	46.2 0	5	-	-	5	00	0 (	0	Opp FF Rec	0 0	00		Visitor	16	, n	2 ∓	6-14-43%	0-1-0%	315	5.5	102	18	0-0		ss 4-22 235	35-17-0	L	5.5	0.0	0.0	3-2-1
y Packer				0		102	_	4/22	VDS A			S 00				235	YDS A			AVG	0.0	0.0	AVG	22.7	0.0	22.7	Yds TD		00	0 0					_						ırds		ing to pa					4-1-1	rhhacke
Green Bay Packers		7 0	.o. ←	2		9	CMP YDS	17 235 17 235	0		ကျ	ဘင	ч с	7 2	· <del></del>	17	9°		267 5	DS.	0	0	YDS	89	> ;	89	Own ost Rec Y	0 0	0 -	0 2		s			ENCY	CIENCY		sive play		Xela ba	ng piay iber and ya		lost attemp			_		7 4 4	, FZ-Toll
۳								32	JNG								SNO		2 2	ON SN	-	-	Ž	നസ	o (	က	FumLo	-	- 0	2		T DOWN			I EFFICI	WN EFFI	YARDS ve Plays	n per offen	RUSHIN	g Plays	loss-num	PASSING	n - yards I passing	OMP-INT	100	pass play	pass piay	pass piay	pass play
	RUSHING	R.Graffi	A.Kodgers R.Cobb	J.Kuhn		Total	PASSING	A.Rodgers Total	PASS RECEIVING	R.Cobb	J.Finley	K.Grant I Nelson	J.Jones	D.Driver	J.Kuhn	Total	INTERCEPTIONS Total	PUNTING	T.Masthay	PUNT RETURNS	R.Cobb	Returns	KICK RETURNS	R.Cobb	(I Dack)	Returns	FUMBLES	M.Newhouse	A.Rodgers T.Lang	Total		TOTAL FIRST DOWNS	By Rushing	By Passing	THIRD-DOWN EFFICIENCY	FOURTH-DOWN EFFICIENCY	TOTAL NET YARDS  Total Offensive Plays	Average gain per offensive play	NET YARDS RUSHING	Total Rushing Plays	Tackles for a loss-number and yards	NET YARDS PASSING	limes thrown - yards lost attempting to pass Gross vards passing	PASS ATT-COMP-INT	V	Avg gain per	Avg gain per pass piay	Avg gain per	Avg gam per pass play KICKOFFS Number-In FZ-Touchbacks

# GREEN BAY 35, CHICAGO 21 Lambeau Field, Sunday, Dec. 25, 2011. Attendance: 70,574. Time: 2:53. Weather: 37 F, Humidity: 64%, Wind: West 13 mph, Wind Chill: 29

GREEN BAY, Wis. -- With the first five-touchdown passing game of his NFL career, Aaron Rodgers ensured that the Green Bay Packers' playoff road will go through Lambeau Field.

He also made sure the rival Chicago Bears will be spending the playoffs at home. Rodgers broke a close game wide open by leading three quick scoring drives in the second half, and the Packers beat the Bears 35-21 on Sunday

night.
Rodgers threw a pair of touchdown passes to Jordy Nelson, another two to James, and found tight end Jermichael Finley for a score.
Rodgers threw a pair of touchdown passes to Jordy Nelson, another two forms and mark now near for Rodgers with 7:54 left in the Rodgers was 21 of 29 for 283 yards and five touchdowns with no interceptions when backup Matt Flynn took over for Rodgers with 7:54 left in the

Rodgers surpassed Lynn Dickey's single-season franchise record of 4,458 yards passing with one game left, although it's unclear how much

Rodgers will play in the Packers' finale against Detroit.
Third-string running back Kahlil Bell rushed for 121 yards for the Bears, who trailed by only four early in the third quarter. But Rodgers drove the

Packers for touchdowns on their next three possessions to put the game out of reach.
Chicago came into Sunday on a duro-game losing streak and beset by injuries. But the Bears were able to stay in the game with solid defense and cough running by Bell, who started because of injuries to Matt Forte and Marion Babre.
The victory was the Packers fourth over the Bears in 2011. Green Bay Also beat Chicago in the 2010 regular-season finale, the NFC Championship

game, and at Soldier Field on Sept. 25. With the Bears trailing 14-3 at halfitime, quarterback Josh McCown found Earl Bennett wide open for a 49-yard gain to set up first-and-goal on the Bell fumbled just short of the goal line on the next play but offensive lineman Edwin Williams recovered the ball for a touchdown.
 With the Packers nursing a four-point lead, and the Lambeau Field crowd nervously quiet early in the third quarter, Rodgers answered by dropping

deep and throwing a rainbow pass to Nelson, who blew through the Chicago secondary and haufed in the ball for a 55-yard touchdown. Rodgers then showed his running ability on the Packers' next possession, juking his way between Bears linebackers Brian Urlacher and Lance Briggs on a scramble. Rodgers finished the drive with a 7-yard touchdown toss to Jones, giving the Packers a commanding 28-10 lead. Packers safety Charlie Peprah came up with an interception, and Rodgers found Nelson for another score to give Green Bay a 35-10 lead.

McCown finally answered with a 1-yard touchdown pass to tight end Kellen Davis -- then drew the ire of the Lambeau crowd by scrambling for a two-point conversion and spiking the ball over the goalpost with his team trailing 35-18.

**OFFICIALS** — Referee: John Parry (132); Line Judge: Rusty Baynes (59); Head Linesman: Derick Bowers (74); Field Judge: Scott Edwards (3); Jmpire: Dan Ferrell (64); Side Judge: Keith Washington (7); Back Judge: Carl Paganelli (124); Replay Official: Bob McGrath

		efense	98 C.Wilson	) B.Raji	H.Green	C.Matthews	) A.Hawk	5 D.Bishop	B.Walden	I C.Woodson	3 T.Williams
	ers		8	8	99	22	2	55	6	7	æ
	3ay Pack		当	Þ	BDE	LOLB	BLB	MLB	ROLB	CB	RCB
	Green E	Offense	J.Nelson	M.Newhouse	E.Dietrich-Smith	S.Wells	J.Sitton	T.Lang	J.Finley	T.Crabtree	D.Driver
			87	74	62	63	7	2	88	83	80
STARTING LINEUPS			WR	5	Fe	0	RG	RT	里	里	WR
		nse	71 L.Idonije	H.Melton	T.Toeaina	J.Peppers	L.Briggs	B.Urlächer	N.Roach	Z.Bowman	C.Tillman
		efe	7	69	75	8	22	54	53	35	33
	ago Bears				N						
	Chic	Offense	1 R.Williams	3 J.Webb	0 E.Williams	3 R.Garza			87 K.Davis		5 J.McCown
		_	_	-	-	w	w	w	w	w	_
			WR	느	9	ပ	BG	R	世	WB	OB OB

2 C.Matthews		5 D.Bishop		1 C.Woodson	8 T.Williams		42 M.Burnett	ish, FB 30 J.Kuhn, Jones, LS 61 T 72 H.Taylor, ickett, WR 85
2	ā	2	Ó	2	က်	ሯ	4	9.8 P. P.
LOLB	BLB	MLB	ROLB	CB	RCB	SS	S	se, CB/S 24 timore, LB 5 <b>NOT PLAY</b> ifton, DE 79
			88 J.Finley	83 T.Crabtree	80 D.Driver		25 R.Grant	18 R.Cobb, CB 22 P.Le 1 D.Smith, LB 57 J.Lat LB 97 V.So'oto. <b>DID I</b> 75 B.Bulaga, T 76 C.CI
ပ	BG	RT	出	出	WR	QB	RB	B 10 M.Flynn, WR 9 R.Francois, LB 51 nn, DE 96 M.Neal, LB 58 F.Zombo, T
.Peppers	.Briggs	.Urlächer	Roach	.Bowman	.Tillman	.Steltz	M.Wright	Crosby, P 8 T.Masthay, Ql ggs, RB 44 J.Starks, LB 44 R9 J.Jones, DE 94 J.Wy I.Harrell, CB 31 D.House,
_	2					20 C		S.WI
တ	S	Ś	2	က	က	2	2	A E E
RE	WLB	MLB	SLB	CCB	RCB	SS	S	UTIONS - ields, S 43 E 84 D.Will
R.Garza	C.Spencer	L.Louis	K.Davis	E.Bennett	J.McCown	T.Clutts	K.Bell	AY SUBSTITION CB 37 S.Sh 82 R.Taylor, T minguez. INAC
						44		Sall Sall Sall Sall Sall Sall Sall Sall
ပ	RG	RT	出	WR	OB	2	88	<b>GREEN</b> RB 33 B B.Goode G/T 73 F G.Jennir

		otal	21	32	Home		-4	45	28	32	322		В	0-0	0	0	-	0	0	0	0	D
		ř	1		운											9	9	9	9	9	9	2-23
		Ь	0	0	Visitor	ە :	იო : :	29	20	<u> </u>				0	0	0	0	0	0	0	0	0
					Ν	:		:		: :			QBH FF	0	0	0	0	0	0	0	0	7
		4	<u>ı</u>	7		:		:	:				g	0	0	-	-	0	0	0	0	က
			_			-							Sck	9	9	0-0	0-0	0-0	0-0	0-0	0-0	9
						:			:				Ė	က	က	က	က	-	0	-	-	88
		က	7	7		:			-			_	Έ	0	0	0	0	0	0	0	0	4
						:			:			cial	۷	-	2	2	2	0	-	-	-	30
		7	<u>က</u>	7		į		. (52)	2 2	: :	: : 6 :	offi	5	7	-	-	-	-	0	0	0	28
ह्य						4:34)	1:40	, ,	5.	1.02	, 6:5	SS										
FIELD GOALS (made ( ) & missed)		-	0	7	ve Info)	Crosby kičk) (9-80, 4:34)	roshv kick) (7-65	R.Gould kick) (6-7	roshy kick) (4-00	Crosby kick) (3-33	cCown run) (12-67	GREEN BAY DEFENSIVE STATISTICS (official)		S.Shields	B.Raji	V.So'oto	T.Williams	B.Jones	J.Bush	H.Green	J.Wynn	Totals
S					ē	Ξ,	::  S	zone (	2 2 2 2 3	Z	Ž. 22.™ 22.™	NSI	ő	0	0	-	-	0	0	0	-	0
OAL					oint)	) dgers (	ners		ougers (M	dgers	1cCown ( 3-78, 3:	Щ	Ħ	0-0	0-0	1-21	1-2	0-0	0-0	0-0	0-0	0-0
LD G					Extra Poin	ĕ	A Bo	E,	A A.R	A.Ro	≥⊏	Y D		0	0	0	0	0	0	0	0	0
쁘					<u>E</u>	rom A	rom A	ecove		from	rom J. I Goal	BA			0	-	-	0	0	0	0	0
					tion	ass f	/d. Field Goal	ple r	55 yd. pass Irom A.Rougers 7 yd. pass from A.Rodoers (	pass	ass f Field	Ë	BH	0 0	0	0	-	0	0	0	0	0
	30)				Play Description (	yd.	25. 25. 26.	lliams fumble recovery in er	Nelson 55 yd. pass from A.Rode	Nelson 2 yd. pass from A	30 vd. p	GRE		9	9	0-0	0-0	0-0	0-0	0-0	9	0-0
	32) (;			ers	v De	iley 2	onld	llian	Nelson 5	lson	avis 1			15		유	œ	∞	9	9	4	က
	49WR (35) (30		sars	Green Bay Packers	Pla		5 <u>-</u>	Ε Ε Ε	5-	ž	X.D 0.0		Ę	_	_	0	-	0	-	0	0	0
	49		go Be	Bay	e	200	200	വ	222	231	114		4	9	က	-	2	က	-	2	-	-
			Chicago Bears	areen	Time		-c	=	⊇÷	4	<u>::</u> ::		5	6	6	6	9	2	2	4	က	2
			_	_	ģ	-	20	1000	nc	04	44		_									
	R.Gould		VISITOR:	HOME:	Team	Packers	Bears	Bears	Packers	Packers	Bears Bears			D.Bishop	A.Hawk	C.Peprah	C.Matthews	M.Burnett	C.Wilson	E.Walden	C.Woodson	M.Neal

National		SPIC	Chicago Bears	ears						U	ireen	<b>Green Bay Packers</b>	acker	S			
ATT CMP VDS SKYD TO   LOS	RUSHING	ΑT	7		٩٧G	_	G	2	RUSHING		ΔŢ	¥		AVG	2	۲5	₽
ATT CMP VDS SKYND TD   LG   NEW METHONS   LG   LG   LG   LG   LG   LG   LG   L	K.Bell	23	<del></del>	21	5.3	- 4	20	0	R.Grant		00		44	5.5	5	4	0
Company   Comp	A.Allen	÷		40	3.6		3	0	A.Rodaers		4		18	4.5	÷	2	0
ATT CMP V	J.McCown	00		38	8.4		6	0	J.Starks		9		3	2.2		ık	0
ATT CMP YDS SKYND TD LG IN RT PASSING ATT CMP YDS SKYND TD LG IN RT PASSING ATT CMP YDS SKYND TD LG IN RT PASSING ATT CMP YDS SKYND TD LG IN RT PASSING ATT CMP YDS SKYND TD LG IN RT PASSING ATT CMP YDS SKYND TD LG IN RT PASSING ATT CMP YDS SKYND TD LG IN RT PASSING ATT CMP YDS SKYND TD LG IN RT PASSING ATT CMP YDS SKYND TD LG IN RT PASSING ATT CMP YDS SKYND TD LG IN RT PASSING ATT CMP YDS ANG LG IN A TT CMP		•		)	)		,	,	B.Saine		· -		. 00	8			0
The color   The									M.Flvnn		. 2		-2	-1.0	1	, —	0
ATT CMP NOS SKYND TD		42		00	7 7		00	_	Total		5		1 2	0	Ċ	_	_
CEIVING   NO   YOS   AVG   LG   TD   Total   Total   LG   TO   Total   LG   Total	ATT	CMP Y	DS SI	K	_		Z	H.			MP.		KAD	<u></u>		Z	诺
CELVING	28	19		0/0	-	49	7	8.9/			7		0/0	2	551	0	42.7
CENTING   NO   VDS   AVG   LG   TD   PASS RECEIVING   NO   VDS   AVG   LG   TD   PASS RECEIVING   NO   VDS   AVG   LG   TD   TD   TD   TD   TD   TD   TD   T									M.Flvnn	0		0	-	0	0	0	0.0
CEPIVING   NO   VDS   AVG   LG   TD   LG   LG   LG   LG   LG   LG   LG   L		19		0/0	-	49	2	8.9/	Total	29	21	283	Ξ	2	55t	0	42.7
Comparison	PASS RECEIVING	9	⋝		4VG	_	G	5	S RECE	Ŋ	9		SC	AVG			2
According to the property of	R.Williams	9			13.5	. 4	20	0	J.Nelson		9	_	15	19.2	55	. <del>.</del>	2
Fig. 19   19   19   19   19   19   19   19	D.Sanzenbacher	4.			12.8	- • '	<u> </u>	0	J.Jones		4		20	12.5	m i	α,	α,
19   242   2.0   2   0   0   0   0   0   0   0   0	K.Bell K.Dayis	4 0			0.0 0.0		<u> </u>	>-	J.Finley D.Grant		n c		250	10.7	- ċ	<b>-</b> c	- <
1	R.Davis F. Rennett	· - c			49.0	7	- 01		D Driver		10		100	2.4	o +-	√ α	0
10	T.Clutts				2.0		20	0	R.Cobb		12		22	1.0	<del></del>	ာတ	0
Company   Comp									T.Crabtree		-		7	7.0		7	0
Comparison   Com	Total	10	Ġ	42	10.7		9		J.Starks		- 5	c	9 6	0.0	. 7.	9.+	0 12
C. Peprinh   C.	NTERCEPTIONS	2	, >		200	-	2 (2	Ę	INTERCEDION	<u>u</u>	2	¹ >	3 4	200	3 -		, E
NG         NO         OF         OF<	i	2			5	1	5	1	C.Peprah	2	? -	:	2 2	21.0	í ~	s	· °
NG   NO   VDS   AVG   NET   TB   N20   LG   PUNTING   NO   VDS   AVG   ASO   NO   NO   NO   NO   NO   NO   NO									C.Matthews		_		2	2.0		. 2	0
NG   NO   VDS   AVG   NET   TB   NLO   LG   FUNTING   NO   VDS   AVG   NET   TB   NLO   LG   FUNTING   NO   VDS   AVG   ALS   NET   TB   NLO   LG   TD   TD   TD   TD   TD   TD   TD   T	otal	0		0	0		0	0	Total		2		23	11.5	2	. —	0
Sharp   Shar			AVG		1	9	N20	P	PUNTING		/DS	AVG		Ċ	_	20	g
RETURNS NO   VDS   AVG   FC   LG   TD   PUNT RETURNS NO   VDS   AVG   FC   LG   TD   R.Cobb   T   R.Cobb			49.0		5.0	0	0	26	T.Masthav		176	44.0		2.3	0	က	21
National Note   National N			49.0		2.0	0	0	26	Total		176	44.0		2.3	0	က	21
State   Stat			SC	AVG	5		LG LG	Ð.	PUNT RETURN		٨		AVG	5		ر ت	5
A		2	7	3.5	0		7	0	R.Cobb				8.0	-		· ∞	0
National Section   Part   Pa	downed)	2	0	0.0	0		0	0									
HETURNS NO YDS AVG FC LG TD   H.CObb	Returns	2	7	3.5	0		7	0	Returns	-		00	8.0	_		00	0
1	RNS		SC	AVG	E.		5	2	KICK RETURNS		Α.		AVG	Ę		c	E
1   0   0.0   0   0   0   0   0   0   0			17	23.4			32	0	R.Cobb		! "		34.0			34	
LES FumLost Revoks TD FF Rec Vds TD Bds	(ťhack)			0 0	0		0	0	(out of hounds)				0	,		; c	0
S	(		•	5	•		•	,	(t'hack)	10		o C	0.0	,		· c	0
LES FumLost Rec Yds TD FF Rec Yds TDBds FUMBLES FumLost Rec Yds TD FF Rec Yds TDBd	Returns		17	23.4	0		35	0	Returns	1 —	.,	34 0	34.0	,		34 0	0
LES FumLost Rec Yds TD FF Rec Yds TD Bds FUMBLES FumLost Rec Yds TD FF Rec Yds TD Bd		ð	5		Ö	Q		ont			ŏ	_		ŏ	ac		Ort
2 0 0 0 0 0 0 0 0 0 0 C.Matthews 0 0 0 0 0 1 0 0 0 0 0 0 0 0 0 0 0 0 0	LES	Lost Re	ec Yds	욘	H B		•	Spg C	_	-um Lo	st Re	c Yds	욘	FF.			Bds
0 0 1 0 1 0 0 0 0 0 C.Peprah 0 0 0 0 1 0 0 0 0 0 0 0 0 0 0 0 0 0 0	K.Bell 2	0	0	0	0	0	0	0 0	C.Matthews	0	0		0	-	0		0
2 0 2 0 1 0 0 0 0 0 0 Total 0 0 0 0 0 2 0 0 0		0		- (	0	0	0	0	C.Peprah	0	0		0	-	0		0
		00	- 2		00	00		00	Total	0	0			2			
						١.	:							:	١,	:	Г

	Visitor	Home	: Visitor	Home
	Bears	Packers	Bears	<b>Packers</b>
TOTAL FIRST DOWNS	24	19	FGs - PATs had blocked0-0	0-0
By Rushing	Ξ	က	: Net Punting Average45.0	42.3
By Passing	13	15	TOTAL RETURN YARDS (not inc. kickoffs) 7	31
By Penalty	0	-	: No. and Yards Punt Returns2-7	1-8
THIRD DOWN EFFICIENCY	6-12-50%	2-9-26%	: No. and Yards Kickoff Returns 5-117	1-34
FOURTH DOWN EFFICIENCY	%0-0-0	%0-0-0	No. and Yards Interception Returns0-0	
TOTAL NET YARDS	441	363	PENALTIES Number and Yards6-28	
Total Offensive Plays	70	51	: FUMBLES Number and Lost2-0	0-0
Average gain per offensive play	6.3	7.1	TOUCHDOWNS	5
NET YARDS RUSHING	199	81	Rushing0	0
Total Rushing Plays	42	21	: Passing1	5
Average gain per rushing play	4.7	3.9	. Fumbles1	0
Tackles for a loss-number and yards	3-7	7	EXTRA POINTS Made-Attempts2-2	2-2
NET YARDS PASSING	242	282	: Kicking Made-Attempts1-1	2-2
Times thrown - yards lost att. to pass	0-0	Ţ	: Rushing Made-Attempts	9-0
Gross yards passing	242	283	FIELD GOALS Made-Attempts2-3	9-0
PASS ATT-COMP-INT	28-19-2	29-21-0	: RED-ZONE EFFICIENCY	4-4-100%
Avg gain per pass play	8.6	9.4	<b>GOAL-TO-GO EFFICIENCY2-2-100%</b> 4-4-100%	4-4-100%
KICKOFFS Number-In EZ-Touchbacks	5-2-2	6-4-1	SAFETIES	0
PUNTS Number and Average	2-49.0	4-44.0	: FINAL SCORE	35
Had Blocked	0	0	: TIME OF POSSESSION35:48	24:12

Detroit Lions

**Green Bay Packers** 

**GREEN BAY 45, DETROIT 41** 

GREEN BAY, Wis. -- With Aaron Rodgers resting up for the playoffs, Matt Flynn had to be ready to run the Green Bay Packers offense. With Rodgers bundled up on the sideline in cold and windy conditions at Lambeau Field. Flynn set franchise records with 480 yards passing and six bouchdowns -- the final one to Jermichael Finley with 1:10 left, giving the Packers a 45-41 victory over the Detroit Lions in a wild regular-season finale Sunday. ideal afternoon for the Packers (15-1), who got to rest Rodgers and several other big-name players without losing momentum going

It was an ide into the playoffs.

The pagons of the Packers past Matthew Stafford, who threw for 520 yards with five touchdowns and two interceptions for the Lions (10-6). Detrift has backers, including the postseason.

Detrift has backers, including the postseason.

The Lions head to the payorifs for the first fround.

The Lions head to the payorifs for the first fround.

The Lions head to the payorifs for the first fround.

The Lions head of the payorifs for the first fround.

The Lions head of the payorifs for the first fround.

The thin in INE1 was the first thine in INE1 history opposition and the control of 100 set earth threw for 400-plus yards and five-plus touchdowns in a MStri Anderdor of 100 set and the control of 100 set and 1

OFFICIALS — Referee: Walt Coleman (65); Line Judge: Michael Spanier (90); Head Linesman: Greg Gautreaux (80); Field Judge: Ed Camp (134); Umpire: Roy Ellison (81); Side Judge: Rick Patterson (15); Back Judge: Greg Yette (38); Replay Official: Bill Spyksma

### STARTING LINEUPS

Green Bay Packers		J.Nelson LDE 79 R.Pickett	Þ	LOLB	BLB	MLB	e ROLB	CB	RCB	3CB	SS	S
	_				33 S						2	25 F
					S						08	RB
	anse	92 C.Avril	N.Suh	Sa.Hill	K.Vanden Bosch	J.Durant	S.Tulloch	D.Levv	A.Smith	E.Wright	A.Spievev	C.Harris
	Defe	92	8	9	93	25	22	54	27	7	42	43
etroit Lions		Щ	DT	DT	Æ	0LB	MLB	0LB	LCB	RCB	SS	S
Detroi	Offense	13 N.Burleson	76 J.Backus	67 R.Sims	51 D.Raiola	66 S.Peterman	77 G.Cherilus	87 B.Pettigrew	85 T.Scheffler	81 C.Johnson	9 M.Stafford	30 K.Smith
		WR	느	9	ပ	BG	FT	世	世	WR	OB OB	88

GREEN BAY SUBSTITUTIONS— K 2 M Crosby, P 8 T.Masthay, CB 22 P.Lee, FB 30 J.Kuhn, CB 31 D.House, RB 33 B.Saine, S 43 M.Jennings, LB 49 K.Harnots, LB 51 D.Smith, LB 7 J.Lattimote, LB 7 S.Harlots, LB 31 S.Harlots, LB 31 S.Harlots, LB 31 S.Harlots, LB 32 S.Harlots, LB 32 S.Harlots, LB 33 S.Harlots, LB 34 J.Maynn, N1 95 H.Green, DE 96 M.Harlot, LB 37 V.Scio, DE 98 C.Maylon, DID NOT PLAY — OB 6 G.Harrell, T 72 H.Taylor, CM 77 S. R.Dominguez, INACTIVES — OB 12A.Rodgers, WH 18 R.Cobb, CB 21 C.Woodson, RB 44 J.Starks, LB 32 C.Matthews, T 75 B. Bagga, WR 86 G.Jennings.

J.Hanson			(30)	(30) 39WR	~		븬	רם	30AL	S.	FIELD GOALS (made ( ) & missed) M.Crosby	ପ୍ରି	(22)	(22) 47WL	7					
VISITOR: HOME:	Detroit Lions Green Bay Packers	it Lic Bay	ons Packe	ars							<b>-</b> l∞0	<b>u</b>  04		<b>ω</b>  ₹		<b>4</b> 1∼ 4	<b>e</b> +1/2 +	<b>5</b>		<b>Total</b> 41 45
Lean Lions Packers Packers Lions Packers Lions Packers Lions Packers Lions Packers Lions Packers Lions Packers	### 1	00000000000000000000000000000000000000	THUNDUNG THUNDHUNG THUNDHU	Play Descri 1-Young 8 yd P. Lee tackled P. Lee tackled M. Crossy 22 J. Nelson 7 yd J. Harson 70 J. Harson 30 J. Harson 36 J. Harson 36 J. Nelson 36 J. Nelson 36 J. Nelson 36 J. Nelson 39 J. Linley 19 J. T. Scheffler J. Finley 19 J. Finley	Play Description (Extra Point) Tround 9 vid, pass from MC Station Tround 9 vid, pass from MC Station MC Construction of a Station MC Construction of a Station Construction of a Station Construction of a Station MC Statio	n pass n pas n pass n pass n pass n pass n pass n pass n pass n pass n p	cription (Extra Form MS) and most seed in end zone form. WE seed zone with the seed in the seed zone form. WE seed zone we will also seed zone with the seed zone with the seed zone with the seed zone with the seed zone will also seed zone with the seed zone zone zone zone zone zone zone zone	M. Si M. Si	(Extra Point)  Com M. Station  Good I. Station  Stone M. Station  Trom M. Hymn   MANOCACO COSTONAL COS	Play Description (Extra Point) (Drive Info)  Funding Viv. Dass from M. Stafrord (J. Hanson kek) (4-35, 1.09)  Funding Viv. Dass from M. Stafrord (J. Hanson kek) (10-60)  Microby 22 Viv. Held Goal (10-64, 5:39)  Microby 22 Viv. Dass from M. Stafrord (J. Hanson kek) (10-60, 4:11)  Ridant 80 Viv. Dass from M. Stafrord (J. Hanson kek) (10-60, 4:11)  Ridant 80 Viv. Dass from M. Stafrord (J. Hanson kek) (4-79, 2:16)  Microby Viv. Dass from M. Stafrord (J. Hanson kek) (4-60, 3:32)  Microby Stafford (M. Stafrord J. Stafford (J. Hanson kek) (6-60, 3:32)  Microby Stafford (M. Stafford (J. Hanson kek) (6-60, 3:32)  Diviver 33 Vir. Dass from M. Stafford (J. Hanson kek) (6-69, 3:22)  Entitler 12 Vir. Dass from M. Stafford (J. Hanson kek) (6-69, 3:22)  Lishing 4 Vid. Dass from M. Stafford (J. Hanson kek) (6-69, 4:40)  Genefiler 12 Vid. Dass from M. Stafford (J. Hanson kek) (6-69, 3:22)  Lishing 4 Vid. Dass from M. Stafford (J. Hanson kek) (6-89, 1:29)	35, 1:09) (4:01) (10-60, 4:11) (10-60, 3:27) (10, 20) (10	80,2					Visitor 7 2 2 2 2 2 2 2 2 2 2 2 2 2 2 2 2 2 2	<b>7</b> /2000000000000000000000000000000000000	Home 	
					7	I.	ВА	Y D	T T	N N	VE STATISTIC	) ОПО	clai	_						
	5	<b>A</b>	Ⅱ			QBH FF			Ħ			5	۷	틴	Ħ		QBH FF			nt PD
C.Peprah	6	2	0	=		0		0	0-0	-	R.Pickett	-	2	0	က	0-0	0		0	0-0
T.Williams	7	2	0	6	으	0	0		0-0	2	B.Raji	-	2	0	က	0-0	0	0		0 0-
D.Bishop	9	2	0	00	9	-	-		0-0	0	V.So'oto	2	0	-	2	<del>-</del>	2	0		0
M.Burnett	2	-	0		9	0	0	-	0-0	2	D.Smith	-	0	0	-	9	0			٦ 2
A.Hawk	2	_	0	9	9	0	0	0	0-0	-	E.Walden	-	0	0	-	0-0	0	0		0 0-0
B.Jones	4	2	-		1-7	-	0	0	0-0	0	C.Wilson	-	0	0	-	9	-	0	0	0
S.Shields	4	-	0		9-0	0	0	0	1-2	-	J.Wynn	0	-	0	-	9	0	0	0	0 0-(
J.Bush	-	4	0		0-0	0	0	0	1-4 2	2	Totals	20	7	2	7	5-18	2	-	-	9-6 10
F.Zombo	2	-	က	က	9	0	0	0	0-0	0										

RUSHING	ATT	YDS	AVG	٦	5	RUSHING	ATT	YDS	AVG	۲e	Ð
K.Smith	6	35	3.9	00	0	R.Grant	12	48	4.0	6	0
S.Logan		9 0	16.0	16	0 0	B.Saine	∞ ດ	28		9 9	0 0
N.Molfils N.Burleson	<del>1</del> -	<u>s</u> o	ς. σ Ο	۰ ٥	0 0	J.Kullii M Flynn	7 6	n C	0.0	ი <del>-</del>	o c
Total	- 12	73	6.4	9	0	Total	24	8.	3.4	- 유	0
M.Stafford 59 Total 59	CMP YDS 36 520 36 520	<b>SK/YD</b> 2/18 2/18	<b>TD</b> 5 4 4 4 4 4 4 4 4 4 4 4 4 4 4 4 4 4 4	<b>Z</b> <sup>0</sup> <sup>0</sup>	<b>RT</b> 103.8 103.8	PASSING ATT M.Flynn 44 Total 44	CMP YDS 31 480 31 480	<b>TDS SK/YI</b> 480 3/11 480 3/11	<b>5</b> 80 80 80 80 80 80 80 80 80 80 80 80 80	<u>z</u>	<b>RT</b> 136.4 136.4
PASS RECEIVING C.Johnson B.Pettgrew N.Burleson T.Scheffler K.Smith	0 - - - - - - - - - - - - - - - - - - -	708 244 116 45 65 65 26 26	<b>AVG</b> 22.22 16.6 7.5 16.3 6.5 6.0	<b>5</b> 45845000000000000000000000000000000000	<b>6</b> -002	PASS RECEIVING J.Nelson J.Finley J.Jones B.Saine D.Driver J.Kuhn R.Grant	<b>Z</b> <b>O</b> ⊕ ► ⊕ ⊕ ⊖ ⊖ ⊖ − − − − − − − − − − − − − − −	<b>7DS</b> 162 89 17 10 80	<b>AVG</b> 18.0 14.8 14.8 5.7 26.0 5.0	584 584 16 40 7 7 354 804	<b>6</b> ~-00-0-
Total INTERCEPTIONS A.Smith	98 <b>9</b> -	520 <b>YDS</b> 30	14.4 <b>AVG</b> 30.0	30 8	5 0	D.Williams Total INTERCEPTIONS J.Bush	-£ <b>8</b>	480 <b>YDS</b>	4.0 4.0	90t <b>Pc</b> 80t 9	°° P°°
PUNTING NO B.Graham	_ `	30 <b>AVG</b> N 47.0	30.0 NET TB 47.0 0	30 IN20	<b>LG</b> 0	Total  T.Masthay  T.Masthay	2 <b>YDS</b> 176	<b>AVG</b> 6 44.0 <b>N</b>	3.0 3.0 <b>NET TB</b> 42.0	4 4 N	<b>.</b> 51 52 0 0
PUNT RETURNS NO S.Logan 2 (out of bounds) 1	<b>YDS</b>	<b>8</b> 4.0	<b>5</b> - 0	<b>LG</b> <sup>V</sup>	<b>c</b> 0 0	PUNT RETURNS NO J.Bush 1 J.Nelson 0 (downed) 1	2	<b>AVG</b> 0.0 0.0	ပ္ ၀ – ၀	_ <b>പ</b>	<u>-</u> 2
Returns	2 8	4.0	-	2	0	Returns	-		-	0	0
KICK RETURNS NO S.Logan 4 (t'back) Batures	<b>YDS</b> 103 5 0 0	<b>AVG</b> 25.8 0.0	<u>n</u> 00 0	35 0	<b>e</b> · · ·	KICK RETURNS NO B.Saine 2 P.Lee (t'back)	<b>Y</b> 4 , ,	<b>AVG</b> 20.0 1.0 1.0 0.0 0.0 0.0	ñ	<b>5</b> 0 - 0 8	٥
netullis	30 (	73.0	۰ (	S	> (	Returns	უ რ			70	o '
FUMBLES Fuml S.Logan 1 K.Smith 1 Sa.Hill 0	Own -ost Rec Y 1 0 0 0 0 0	Yds TD 0 0 0 0 0 0 0 0 0 0 0 0 0 0 0 0 0 0	Opp FF Rec 0 0 0 0 1 0	<b>Vds T</b>	D Bds 0 0 0 0 0 0 0 0 0 0 0 0 0 0 0 0 0 0 0	FUMBLES FumI M.Flynn 1 D.Bishop 0 E.Walden 0 M.Burnett 0 M.Crosby	Own -ost Rec - 0 - 0 - 0 - 0 - 0 - 0 - 0 - 0 - 0 - 0	Sp S	O D D D D D D D D D D D D D D D D D D D		PO O O O O O O O O O O O O O O O O O O
Total 2	2 0	0 0	1	0	0 0	Total 1	1 0	0 0	2 2	17 (	0 0
By Rushing By Passing By Passing By Passing By Penative THIRD DOWN EFFICIENCY FOURTH DOWN EFFICIENCY TOTAL NET YARDS TOTAL NET	NS SIENCY FICIENCY INE Play INE Play NG NG NG Slost att. to AT The EZ-Tou	ırds pass <b>chback</b>	Visitor Visito	<b>d</b>	Home 27 27 28 29 29 20 40 12-50% 60-0% 650 77 77 77 77 77 77 771 771 480 44-31-1 10.0 9-6-5 4-440	FGS - PATS had blocked  Net Punting Average TOTAL RETURN YARDS (not inc. kickoffs) No. and Yards Punt Returns No. and Yards Interception Returns No. and Yards Interception Returns PENALTIES Number and Yards FUNDED WINDER AND	cked  REURS (nc Returns Ret	t inc. kiclums rds rds tpts	Visitor Lions Coffs) . 38 Coffs . 38	8 3 3 3 3 3 3 3 3 3 3 3 3 3 3 3 3 3 3 3	666 66 66 66 67% 67% 67% 67% 67% 67% 67%

### **National Football League Game Summary**

NFL Copyright © 2011 by The National Football League. All rights reserved. This summary and play-by-play is for the express purpose of assisting media in their coverage of the game; any other use of this material is prohibited without the written permission of the National Football League.

Updated: 1/1/2012

Date: Sunday, 1/1/2012 Detroit Lions at Green Bay Packers Start Time: 12:02 PM CST

### elloit Lions at Green Bay Pack

at Lambeau Field, Green Bay, WI

- Game Day Weather -

Game Weather: Cloudy Temp: 31° F (-0.6° C) Humidity: 78%, Wind: North West 20 mph

Played Outdoor on Turf: DD GrassMaster Wind Chill: 19

### Officials -

Referee: Coleman, Walt (65) Umpire: Ellison, Roy (81) Head Linesman: Camp, Ed (134)
Line Judge: Spanier, Michael (90) Side Judge: Patterson, Rick (15) Field Judge: Gautreaux, Greg (80)

Back Judge: Yette, Greg (38) Replay Official: Bill Spyksma

### Lineups

			<b>Detroit Lions</b>				Green Bay Packers								
		Offense			Defense			Offense		ı	Defense				
WR	13	N.Burleson	LE	92	C.Avril	WR	87	J.Nelson	LDE	79	R.Pickett				
LT	76	J.Backus	DT	90	N.Suh	TE	83	T.Crabtree	NT	90	B.Raji				
LG	67	R.Sims	DT	91	Sa.Hill	LT	76	C.Clifton	LOLB	59	B.Jones				
С	51	D.Raiola	RE	93	K.Vanden Bosch	LG	70	T.Lang	BLB	50	A.Hawk				
RG	66	S.Peterman	OLB	52	J.Durant	С	63	S.Wells	MLB	55	D.Bishop				
RT	77	G.Cherilus	MLB	55	S.Tulloch	RG	71	J.Sitton	ROLB	58	F.Zombo				
TE	87	B.Pettigrew	OLB	54	D.Levy	RT	74	M.Newhouse	LCB	37	S.Shields				
TE	85	T.Scheffler	LCB	27	A.Smith	TE	88	J.Finley	RCB	38	T.Williams				
WR	81	C.Johnson	RCB	21	E.Wright	WR	80	D.Driver	CB	24	J.Bush				
QB	9	M.Stafford	SS	42	A.Spievey	QB	10	M.Flynn	SS	26	C.Peprah				
RB	30	K.Smith	FS	43	C.Harris	RB	25	R.Grant	FS	42	M.Burnett				

### Substitutions

### Substitutions

P 2 B.Graham, K 4 J.Hanson, WR 11 S.Logan, WR 16 T.Young, CB 23 C.Houston, RB 28 M.Morris, S 29 J.Wendling, CB 31 D.Carey, CB 33 B.McDonald, RB 34 K.Williams, LS 48 D.Muhlbach, LB 57 D.Hogue, LB 58 A.Palmer, LB 59 B.Carpenter, G 65 D.Gandy, T 78 C.Hilliard, DE 79 W.Young, WR 80 M.Stovall, WR 82 R.Davis, TE 89 W.Heller, DE 94 L.Jackson, DT 96 A.Fluellen, DT 98 N.Fairley

K 2 M.Crosby, P 8 T.Masthay, CB 22 P.Lee, FB 30 J.Kuhn, CB 31 D.House, RB 33 B.Saine, S 43 M.Jennings, LB 49 R.Francois, LB 51 D.Smith, LB 57 J.Lattimore, LS 61 B.Goode, C/G 62 E.Dietrich-Smith, G/T 73 R.Dominguez, TE 82 R.Taylor, TE 84 D.Williams, WR 89 J.Jones, LB 93 E.Walden, DE 94 J.Wynn, NT 95 H.Green, DE 96 M.Neal, LB 97 V.So'oto, DE 98 C.Wilson

— Did Not Play — Did Not Play

QB 14 Sh.Hill

Paid Attendance: 70,294

QB 6 G.Harrell, T 72 H.Taylor

Not Active

Not Active

QB 5 D.Stanton, S 26 L.Delmas, CB 32 A.Berry, RB 35 J.Bell, S 39 R.Silva, G 75 L.Davis, DT 99 C.Williams

QB 12 A.Rodgers, WR 18 R.Cobb, CB 21 C.Woodson, RB 44 J.Starks, LB 52 C.Matthews, T 75 B.Bulaga, WR 85 G.Jennings

Time: 3:44

	Field (	Goals (made ( ) & mis	sed)				
J.Hanson	(30) 39WR	M.Crosby			(22) 47WL		
		1	2	3	4	ОТ	Total
VISITOR:	Detroit Lions	9	10	15	7	0	41
HOME:	Green Bay Packers	10	14	7	14	0	45

HOME:	Gre	een Bay	Packers	10	14	7	14	0	45		
			Scoring	Plays —							
Team	Qtr	Time	Play Description (Extra Point) (Drive I	nfo)				Visitor	Home		
Lions	1	13:00	T.Young 8 yd. pass from M.Stafford (J.Han:	son kick) (4	-35, 1:09)			7	0		
Lions	1	12:59	P.Lee tackled in end zone for a Safety					9	0		
Packers	1	5:55	M.Crosby 22 yd. Field Goal (15-64, 5:39)					9	3		
Packers	1	0:16	J.Nelson 7 yd. pass from M.Flynn (M.Crosby	y kick) (7-4	8, 4:01)			9	10		
Lions	2	8:18	C.Johnson 13 yd. pass from M.Stafford (J.H	anson kick	) (10-60, 4:1	1)		16	10		
Packers	2	8:00	R.Grant 80 yd. pass from M.Flynn (M.Crosb	y kick) (2-8	30, 0:18)			16	17		
Lions	2	5:53	J.Hanson 30 yd. Field Goal (5-27, 1:25)	anson 30 yd. Field Goal (5-27, 1:25)							
Packers	2	3:37	J.Nelson 36 yd. pass from M.Flynn (M.Crosl	by kick) (4-	79, 2:16)			19	24		
Lions	3	6:39	T.Young 2 yd. pass from M.Stafford (J.Hans	son kick) (7	'-60, 3:32)			26	24		
Packers	3	4:32	J.Nelson 58 yd. pass from M.Flynn (M.Crosl	by kick) (4-	80, 2:07)			26	31		
Lions	3	2:07	K.Smith 5 yd. pass from M.Stafford (M.Staf	ford-T.Sche	effler pass) (	6-80, 2:25)		34	31		
Packers	4	8:10	D.Driver 35 yd. pass from M.Flynn (M.Crosl	y kick) (7-	69, 4:40)			34	38		
Lions	4	2:39	T.Scheffler 12 yd. pass from M.Stafford (J.H	lanson kick	() (6-93, 2:2	2)		41	38		
Packers	4	1:10	J.Finley 4 yd. pass from M.Flynn (M.Crosby	kick) (8-80	), 1:29)			41	45		

### Detroit Lions vs Green Bay Packers 1/1/2012 at Lambeau Field

### **Final Individual Statistics**

	De	etroi	t Lio	ns								(	Gree	n Ba	у Ра	ckers			
RUSHING			ATT	YDS	AVG	L	.G	TD	RUS	Н	NG				ATT	YDS	AVG	LG	TD
K.Smith			9	35	3.9		8	0	R.Gra	ant					12	48	4.0	9	0
S.Logan			1	16	16.0	1	16	0	B.Sai	ine					8	28	3.5	10	0
M.Morris			4	13	3.3		7	0	J.Kuł	hn					2	5	2.5	3	0
N.Burleson			1	9	9.0		9	0	M.Fly	ynn					2	0	0.0	1	0
Total			15	73	4.9	1	16	0	Total	I					24	81	3.4	10	0
	ATT	CMP		SK/YD				RT	PASS				ATT	CMP			TD LG		RT
M.Stafford	59	36	520	2/18			2 10		M.Fly	•			44	31	480	3/11	6 80		136.4
Total	59	36	520	2/18	5	41 2	2 10	3.8	Total	l			44	31	480	3/11	6 80	1 1	136.4
PASS RECEIVING		TAR	REC	YDS	AVG	L	.G	TD	PAS	S R	ECEI	VING		TAR	REC	YDS	AVG	LG	TD
C.Johnson		17	11	244	22.2	4	11	1	J.Nel	Isor	1			15	9	162	18.0	58	3
B.Pettigrew		11	7	116	16.6	2	26	0	J.Fin	ley				8	7	64	9.1	16	1
N.Burleson		11	6	45	7.5	1	16	0	J.Jon	nes				8	6	89	14.8	40	0
T.Scheffler		6	4	65	16.3	2	26	1	B.Sai	ine				3	3	17	5.7	7	0
K.Smith		6	4	26	6.5	1	10	1	D.Dri	ive	-			4	2	52	26.0	35	1
T.Young		8	4	24	6.0	1	10	2	J.Kul	hn				2	2	10	5.0	7	0
									R.Gra	ant				3	1	80	80.0	80	1
									D.Wi	illia	ms			1	1	6	6.0	6	0
Total		59	36	520	14.4	4	11	5	Total	l				44	31	480	15.5	80	6
INTERCEPTIONS			NO	YDS	AVG	L	G	TD	INTE	ER	CEPTI	ONS			NO	YDS	AVG	LG	TD
A.Smith			1	30	30.0	3	30	0	J.Bus	sh					1	4	4.0	4	0
									S.Shi	ield	S				1	2	2.0	2	0
Total			1	30	30.0	3	30	0	Total	l					2	6	3.0	4	0
PUNTING	NO	YDS	AVG	NET	ТВ	IN2	0	LG	PUN	ITI	NG		NO	YDS	AVG	NET	TB I	N20	LG
B.Graham	3	141	47.0	47.0	0		2	54	T.Ma	sth	ay		4	176	44.0	42.0	0	1	51
Total	3	141	47.0	47.0	0		2	54	Total	l			4	176	44.0	42.0	0	1	51
PUNT RETURNS		NO	YDS	AVG	FC		G	TD	DIIN	IT 6	RETUR	2MC		NO	YDS	AVG	FC	LG	TD
S.Logan		2	8	4.0	1		5	0	J.Bus		(LIOI	(IV)		1	0	0.0	0	0	0
[OUT OF BOUNDS]		1	0	0.0	0		0	0	J.Nel		1			0	0	0.0	1	0	0
			Ü	0.0	O		U	Ü	[DOV					1	0	0.0	0	0	0
Total		2	8	4.0	1		5	0	Total		LDj			1	0	0.0	1	0	0
KICKOFF RETURNS	s	NO	YDS	AVG	FC		G	TD	KIC	KΩ	FF RF	TURN	s	NO	YDS	AVG	FC	LG	TD
S.Logan		4	103	25.8	0		35	0	B.Sai					2	40	20.0	0	20	0
[TOUCHBACK]		5	0	0.0	0		0	0	P.Lee					1	-1	-1.0	0	-1	0
[TOUCHBACK]		5	U	0.0	U		U	U				,							
Total		4	102	25.0	0	2	) E	0	-		IBACK]	J		4	0	0.0	0	0	0
Total		4	103	25.8	0	3	35	U	Total	I				3	39	13.0	0	20	0
Detroit Lion	ns			F		т ^.		DEC	VPC				000	DEA	\/ <b>r</b>	T0 :	OUT 5:		
FUMBLES							VVIN-					CED	OPP-		YD		OUT-BI		
S.Logan						1		0			0	0		0	0	0		0	
K.Smith						1		0	-		0	0		0	0	0		0	
Sa.Hill						0		0			0	1		0	0	0		0	
S.Tulloch						0		0			0	0		1	0	0		0	
Total				2	2	2		0	0		0	1		1	0	0		0	
Green Bay	Pack	ers																	
FUMBLES							WN-					CED	OPP-		ΥD		OUT-BI		
M.Flynn						1		0			0	0		0	0	0		0	
D.Bishop				(		0		0			0	1		0	0	0		0	
E.Walden				(		0		0	_		0	1		0	0	0		0	
M.Burnett				(		0		0			0	0		1	15	0		0	
M.Crosby				(		0		0			0	0		1	2			0	
Total						1		0	0		0	2		2	17	0		0	

### Detroit Lions vs Green Bay Packers 1/1/2012 at Lambeau Field

### **Final Team Statistics**

TOTAL FIRST DOWNS         3.22         2.7           By Rushing         2.2         3.3           By Passing         2.7         2.0           By Penalty         3.3         4.4           THIRD DOWN EFFICIENCY         1.2-50%         0-0-0%           FOURTH DOWN EFFICIENCY         1.2-50%         0-0-0%           TOTAL NET YARDS         576         550           TOTAL NET YARDS (inc. times thrown passing)         76         7.7           A verage gain per offensive play         7.6         7.7           NET YARDS RUSHING         73         81           Total Rushing Plays         4.5         2.4           A verage gain per rushing play         4.9         3.4           Tackles for a loss-number and yards         0.0         2.2           BET YARDS PASSING         502         469           Times thrown - yards lost attempting to pass         2.18         3.41           Gross yards passing         500         4.0           PASS ATTEMPTS-COMPLETIONS-HAD INTERCEPTED         59.36-2         4.431-1           Avg gain per pass play (inc.# thrown passing)         8.2         10.0           KICKOFFS Number-in End Zone-Touchbacks         7.5-4         9-6-5           PUNTS Numb		Visitor	Home
By Rushing         2         3           By Passing         27         20           By Penalty         3         44           THIRD DOWN EFFICIENCY         4-11-36%         6-12-50%           FOURTH DOWN EFFICIENCY         1-2-50%         0-0-0%           TOTAL NET YARDS         575         550           TOTAL NET YARDS         76         7.7           Average gain per offensive play         7.6         7.7           NET YARDS RUSHING         7.5         8.1           Total Rushing Plays         15         24           Average gain per rushing play         4.9         3.4           Tackles for a loss-number and yards         0.0         2.2           NET YARDS PASSING         502         469           Times thrown - yards lost attempting to pass         2.18         3.11           Gross yards passing         502         489           PASS ATTEMPTS-COMPLETIONS-HAD INTERCEPTED         59-36-2         44-31.1           Avg gain per pass play (inc.# thrown passing)         8.2         40.0           KICKOFFS Number-In End Zone-Touchbacks         7.5-4         9-6-5           PUNTS Number         16 Cape 1.0         0.0           Met Punting Average         4.0 <th></th> <th>Lions</th> <th>Packers</th>		Lions	Packers
By Passing         27         20           By Penalty         3         4           THIRD DOWN EFFICIENCY         4-11-36%         6-12-50%           FOURTH DOWN EFFICIENCY         1-2-50%         0-00%           TOTAL NET YARDS         575         550           Total Offensive Plays (inc. times thrown passing)         76         7.7           NET YARDS RUSHING         73         81           Total Rushing Plays         15         24           Average gain per ushing play         49         3.4           Tackles for a loss-number and yards         00         2-2           NET YARDS PASSING         502         469           Times thrown - yards lost attempting to pass         2-18         3-11           Gross yards passing         520         469           Times thrown - yards lost attempting to pass         2-18         3-11           Gross yards passing         520         469           PASS ATTEMPTS-COMPLETIONS-HAD INTERCEPTED         59-36-2         44-31-1           Average pass play (inc.# thrown passing)         8-2         44-31-1           KICKOFFS Number-In End Zone-Touchbacks         7-5-4         9-6-5           PUNTS Number and Average         3-47.0         0         0 <td>TOTAL FIRST DOWNS</td> <td>32</td> <td>27</td>	TOTAL FIRST DOWNS	32	27
By Penalty         3         4           THIRD DOWN EFFICIENCY         4-11-36%         6-12-50%           FOURTH DOWN EFFICIENCY         12-50%         0-0-0%           TOTAL NET YARDS         575         550           Total Offensive Plays (inc. times thrown passing)         76         71           Average gain per offensive play         73         81           TOTAL RUSHING         73         81           Total Rushing Plays         15         24           Average gain per trushing play         4.9         3.4           Tackles for a loss-number and yards         0.0         2.2           NET YARDS PASSING         502         469           Times thrown - yards lost attempting to pass         2.18         3.11           Gross yards passing         500         480           PASS ATTEMPTS-COMPLETIONS-HAD INTERCEPTED         59-36-2         44-31-1           Avg gain per pass play (inc.# thrown passing)         8.2         10.0           KICKOFFS Number-In End Zone-Touchbacks         7.5-4         9-6-5           PUNTS Number and Average         3-47.0         4-44.0           Had Blocked         0         0           FGs - PATS Had Blocked         0         0 <th< td=""><td>By Rushing</td><td>2</td><td>3</td></th<>	By Rushing	2	3
THIRD DOWN EFFICIENCY         4-11-36%         6-12-50%           FOURTH DOWN EFFICIENCY         1-2-50%         00-00%           TOTAL NET YARDS         575         5550           TOTAL Offensive Plays (inc. times thrown passing)         76         71           Average gain per offensive play         7.6         7.7           NET YARDS RUSHING         73         81           Total Rushing Plays         4.9         3.4           Average gain per rushing play         4.9         3.4           Tackles for a loss-number and yards         0-0         0-2           NET YARDS PASSING         502         469           Times thrown - yards lost attempting to pass         2-18         3-11           Gross yards passing         502         480           PASS ATTEMPTS-COMPLETIONS-HAD INTERCEPTED         59-36-2         44-31-1           Avg gain per pass play (inc.# thrown passing)         8.2         10-0           KICKOFFS Number-In End Zone-Touchbacks         7-5-4         9-6-5           PUNTS Number and Average         3-47.0         4-44-0           Had Blocked         0-0         0-0           FGs - PATS Had Blocked         0-0         0-0           No. and Yards Returns         2-8         1-1 <td>By Passing</td> <td>27</td> <td>20</td>	By Passing	27	20
FOURTH DOWN EFFICIENCY         1-2-50%         0-00%           TOTAL NET YARDS         575         550           Total Offensive Plays (inc. times thrown passing)         76         77           Average gain per offensive play         7.6         7.77           NET YARDS RUSHING         73         81           Total Rushing Plays         15         24           Average gain per rushing play         4.9         3.4           Tackles for a loss-number and yards         0-0         2-2           NET YARDS PASSING         502         469           Times thrown - yards lost attempting to pass         502         480           Times thrown - yards lost attempting to pass         520         480           Times thrown - yards lost attempting to pass         520         480           Times thrown - yards lost attempting to pass         520         480           Times thrown - yards lost attempting to pass         520         480           Times thrown - yards lost attempting to pass         520         443           Times thrown - yards lost attempting to pass         520         443           Avagain per pass play (inc.# thrown passing)         8.2         10.0           KICKOFFS Number and Average         47.0         42.0      <	By Penalty	3	4
TOTAL NET YARDS         5575         6580           Total Offensive Plays (inc. times thrown passing)         76         71           Average gain per offensive play         7.6         7.7           NET YARDS RUSHING         73         81           Total Rushing Plays         15         24           Average gain per rushing play         4.9         3.4           Tackles for a loss-number and yards         0-0         2-2           NET YARDS PASSING         502         469           Times thrown - yards lost attempting to pass         2-18         3-11           Gross yards passing         500         480           PASS ATTEMPTS-COMPLETIONS-HAD INTERCEPTED         59-36-2         44-31-1           Avg gain per pass play (inc.# thrown passing)         8.2         10.0           KICKOFFS Number-In End Zone-Touchbacks         7-5-4         9-6-5           PUNTS Number and Average         3-7.0         4-44.0           Had Blocked         0-0         0-0           FOS - PATS Had Blocked         0-0         0-0           FOR - PATS Had Blocked         0-0         0-0           No. and Yards Kickoff Returns         2-8         1-0           No. and Yards Kickoff Returns         1-0         0-0	THIRD DOWN EFFICIENCY	4-11-36%	6-12-50%
Total Offensive Plays (inc. times thrown passing)         76         71           Average gain per offensive play         7.6         7.7           NET YARDS RUSHING         73         81           Total Rushing Plays         15         244           Average gain per rushing play         4.9         3.4           Tackles for a loss-number and yards         0.0         2-2           NET YARDS PASSING         502         469           Times thrown - yards lost attempting to pass         2-18         3-11           Gross yards passing         502         480           PASS ATTEMPTS-COMPLETIONS-HAD INTERCEPTED         59-36-2         44-31-1           Avg gain per pass play (inc.# thrown passing)         8.2         40-0           KICKOFFS Number-In End Zone-Touchbacks         7-5         96-5           PUNTS Number and Average         3-47.0         4-44.0           Had Blocked         0         0           FGs - PATS Had Blocked         0-0         0           No. and Yards End Feturns         2-8         1-0           No. and Yards Punt Returns         2-8         1-0           No. and Yards Interception Returns         1-3         2-6           PENALTIES Number and Yards         11-1         6-	FOURTH DOWN EFFICIENCY	1-2-50%	0-0-0%
Average gain per offensive play         7.6         7.7           NET YARDS RUSHING         73         81           Total Rushing Plays         15         24           Average gain per rushing play         4.9         3.4           Tackles for a loss-number and yards         0-0         2-2           NET YARDS PASSING         502         469           Times thrown - yards lost attempting to pass         2-18         3-11           Gross yards passing         502         480           PASS ATTEMPTS-COMPLETIONS-HAD INTERCEPTED         59-36-2         44-31-1           Avg gain per pass play (inc.# thrown passing)         8.2         10.0           KICKOFFS Number-in End Zone-Touchbacks         7-5-4         9-6-5           PUNTS Number and Average         3-47.0         4-44.0           Had Blocked         0-0         0           FGs - PATs Had Blocked         0-0         0           No. and Yards Punt Returns         2-8         1-0           No. and Yards Punt Returns         2-8         1-0           No. and Yards Kickoff Returns         4-103         3-3           No. and Yards Interception Returns         1-30         2-6           PENALTIES Number and Lost         2-2         1-1     <	TOTAL NET YARDS	575	550
NET YARDS RUSHING         73         81           Total Rushing Plays         15         24           Average gain per rushing play         4.9         3.4           Tackles for a loss-number and yards         0-0         2-2           NET YARDS PASSING         502         469           Times thrown - yards lost attempting to pass         2-18         3-11           Gross yards passing         520         480           PASS ATTEMPTS-COMPLETIONS-HAD INTERCEPTED         59-36-2         44-31-11           Avg gain per pass play (inc.# thrown passing)         8.2         10.0           KICKOFFS Number-In End Zone-Touchbacks         7-5-4         9-6-5           PUNTS Number and Average         3-47.0         4-44.0           Had Blocked         0         0           FGs - PATs Had Blocked         0         0           No. and Yards Puth Returns         2         1-0           No. and Yards Puth Returns         2-8         1-0           No. and Yards Kickoff Returns         4-103         3-3           No. and Yards Interception Returns         1-3         2-6           PENALTIES Number and Yards         11-1         6-78           FUMBLES Number and Lost         5         6	Total Offensive Plays (inc. times thrown passing)	76	71
Total Rushing Plays         15         24           Average gain per rushing play         4.9         3.4           Tackles for a loss-number and yards         0-0         2-2           NET YARDS PASSING         50-2         469           Times thrown - yards lost attempting to pass         2-18         3-11           Gross yards passing         50         480           PASS ATTEMPTS-COMPLETIONS-HAD INTERCEPTED         59-36-2         44-31-1           Avg gain per pass play (inc.# thrown passing)         8.2         10.0           KICKOFFS Number-In End Zone-Touchbacks         7-5-4         9-6-5           PUNTS Number and Average         3-47.0         4-44.0           Had Blocked         0-0         0-0           FGS - PAT's Had Blocked         0-0         0-0           No. and Yards Punt Returns         2-8         1-0           No. and Yards Punt Returns         2-8         1-0           No. and Yards Rickoff Returns         4-103         3-39           No. and Yards Kickoff Returns         1-30         2-6           PENALTIES Number and Lost         2-2         1-1           TOUCHDOWNS         5         6           REXTRA POINTS Made-Attempts         4-4         6-6 <tr< td=""><td>Average gain per offensive play</td><td>7.6</td><td>7.7</td></tr<>	Average gain per offensive play	7.6	7.7
Average gain per rushing play	NET YARDS RUSHING	73	81
Tackles for a loss-number and yards         0-0         2-2           NET YARDS PASSING         502         469           Times thrown - yards lost attempting to pass         2-18         3-11           Gross yards passing         520         480           PASS ATTEMPTS-COMPLETIONS-HAD INTERCEPTED         59-36-2         44-31-1           Avg gain per pass play (inc.# thrown passing)         8.2         10.0           KICKOFFS Number-In End Zone-Touchbacks         7-5-4         9-6-5           PUNTS Number and Average         3-47.0         4-44.0           Had Blocked         0         0           FGs - PATs Had Blocked         0-0         0           FGs - PATs Had Blocked         0-0         0           FGs - PATs Had Blocked         0-0         0           No. and Yards Number and Kickoff Returns         3-8         6           No. and Yards Returns         2-8         1-0           No. and Yards Interception Returns         4-10         6-78           FUNALTIES Number and Lost         1-1         6-78           FUNDIFICENCY         5         6-6           EXTRA POINTS Made-Attempts         5         6-6           Kicking Made-Attempts         1-1         0-0	Total Rushing Plays	15	24
NET YARDS PASSING         502         468           Times thrown - yards lost attempting to pass Gross yards passing         5218         3-11           Gross yards passing         520         480           PASS ATTEMPTS-COMPLETIONS-HAD INTERCEPTED         59-36-2         44-31-1           Avg gain per pass play (inc.# thrown passing)         8.2         10.0           KICKOFFS Number-In End Zone-Touchbacks         7-5-4         9-6-5           PUNTS Number and Average         3-47.0         4-44.0           Had Blocked         0-0         0           FGS - PATS Had Blocked         0-0         0           Net punting Average         47.0         42.0           No. and Yards Punt Returns         2-8         1-0           No. and Yards Kickoff Returns         4-103         3-39           No. and Yards Kickoff Returns         4-103         3-39           No. and Yards Interception Returns         1-30         2-6           PENALTIES Number and Lost         2-2         1-1           TOUCHDOWNS         5         6           Rushing         0         0           Passing         5         6           EXTRA POINTS Made-Attempts         1-1         0-0           Kicking Made-At	Average gain per rushing play	4.9	3.4
Times thrown - yards lost attempting to pass         2-18         3-11           Gross yards passing         520         480           PASS ATTEMPTS-COMPLETIONS-HAD INTERCEPTED         59-36-2         44-31-1           Avg gain per pass play (inc.# thrown passing)         8.2         10.0           KICKOFFS Number-In End Zone-Touchbacks         7-5-4         9-6-5           PUNTS Number and Average         3-47-0         4-44.0           Had Blocked         0-0         0           FGS - PATS Had Blocked         0-0         0           Net Punting Average         47.0         42.0           No. and Yards Punt Returns         2-8         1-0           No. and Yards Punt Returns         2-8         1-0           No. and Yards Kickoff Returns         4-103         3-39           No. and Yards Interception Returns         1-30         2-6           PENALTIES Number and Lost         2-2         1-1           TOUCHDOWNS         5         6           Rushing         0         0           passing         5         6           EXTRA POINTS Made-Attempts         5-5         6-6           Kicking Made-Attempts         1-1         0-0           FIELD GOALS Made-Attempts	Tackles for a loss-number and yards	0-0	2-2
Gross yards passing         520         480           PASS ATTEMPTS-COMPLETIONS-HAD INTERCEPTED         59-36-2         44-31-1           Avg gain per pass play (inc.# thrown passing)         8.2         10.0           KICKOFFS Number-In End Zone-Touchbacks         7-5-4         9-6-5           PUNTS Number and Average         3-47.0         4-44.0           Had Blocked         0-0         0-0           FGs - PATS Had Blocked         0-0         0-0           Net Punting Average         47.0         42.0           TOTAL RETURN YARDAGE (Not Including Kickoffs)         38         6           No. and Yards Punt Returns         2-8         1-0           No. and Yards Kickoff Returns         4-103         3-39           No. and Yards Interception Returns         1-30         2-6           PENALTIES Number and Yards         11-101         6-78           FUMBLES Number and Lost         2-2         1-1           TOUCHDOWNS         5         6-6           Rushing         0         0           Passing         5         6-6           EXTRA POINTS Made-Attempts         5-5         6-6           EXTRA POINTS Made-Attempts         1-1         0-0           FIELD GOALS Made-Attempts<	NET YARDS PASSING	502	469
PASS ATTEMPTS-COMPLETIONS-HAD INTERCEPTED         59-36-2         44-31-1           Avg gain per pass play (inc.# thrown passing)         8.2         10.0           KICKOFFS Number-In End Zone-Touchbacks         7-5-4         9-6-5           PUNTS Number and Average         3-47.0         4-44.0           Had Blocked         0-0         0           FGs - PATS Had Blocked         0-0         0-0           Net Punting Average         47.0         42.0           TOTAL RETURN YARDAGE (Not Including Kickoffs)         38         6           No. and Yards Punt Returns         2-8         1-0           No. and Yards Kickoff Returns         4-103         3-39           No. and Yards Interception Returns         1-30         2-6           PENALTIES Number and Yards         11-101         6-78           FUMBLES Number and Lost         2-2         1-1           TOUCHDOWNS         5         6           Rushing         0         0           Passing         5         6-6           EXTRA POINTS Made-Attempts         5-5         6-6           Kicking Made-Attempts         1-1         0-0           FIELD GOALS Made-Attempts         5-7-7-714         2-3-67%           GOAL TO GO EFFICIEN	Times thrown - yards lost attempting to pass	2-18	3-11
Avg gain per pass play (inc.# thrown passing)         8.2         10.0           KICKOFFS Number-In End Zone-Touchbacks         7-5-4         9-6-5           PUNTS Number and Average         3-47.0         4-44.0           Had Blocked         0         0           FGs - PATs Had Blocked         0-0         0-0           Net Punting Average         47.0         42.0           TOTAL RETURN YARDAGE (Not Including Kickoffs)         38         6           No. and Yards Punt Returns         2-8         1-0           No. and Yards Kickoff Returns         4-103         3-39           No. and Yards Interception Returns         1-30         2-6           PENALTIES Number and Yards         11-101         6-78           FUMBLES Number and Lost         2-2         1-1           TOUCHDOWNS         5         6           Rushing         0         0           Passing         5         6-6           EXTRA POINTS Made-Attempts         4-4         6-6           EXTRA POINTS Made-Attempts         1-1         0-0           Passing Made-Attempts         1-1         0-0           FIELD GOALS Made-Attempts         1-2         1-7           RED ZONE EFFICIENCY         5-7-71%	Gross yards passing	520	480
KICKOFFS Number-In End Zone-Touchbacks         7-5-4         9-6-5           PUNTS Number and Average         3-47.0         4-44.0           Had Blocked         0         0           FGS - PATs Had Blocked         0-0         0-0           Net Punting Average         47.0         42.0           TOTAL RETURN YARDAGE (Not Including Kickoffs)         38         6           No. and Yards Punt Returns         2-8         1-0           No. and Yards Kickoff Returns         4-103         3-39           No. and Yards Kickoff Returns         1-30         2-6           PENALTIES Number and Yards         11-101         6-78           FUMBLES Number and Lost         2-2         1-1           TOUCHDOWNS         5         6           Rushing         0         0         0           Passing         5         6           EXTRA POINTS Made-Attempts         5-5         6-6           Kicking Made-Attempts         4-4         6-6           Passing Made-Attempts         1-1         0-0           FIELD GOALS Made-Attempts         5-7-71%         2-3-67%           GOAL TO GO EFFICIENCY         5-7-71%         2-3-67%           SAFETIES         1         0	PASS ATTEMPTS-COMPLETIONS-HAD INTERCEPTED	59-36-2	44-31-1
PUNTS Number and Average         3-47.0         4-44.0           Had Blocked         0         0           FGs - PATs Had Blocked         0-0         0-0           Net Punting Average         47.0         42.0           TOTAL RETURN YARDAGE (Not Including Kickoffs)         38         6           No. and Yards Punt Returns         2-8         1-0           No. and Yards Kickoff Returns         4-103         3-39           No. and Yards Interception Returns         1-30         2-6           PENALTIES Number and Yards         11-101         6-78           FUMBLES Number and Lost         2-2         1-1           TOUCHDOWNS         5         6           Rushing         0         0           Passing         5         6-6           EXTRA POINTS Made-Attempts         5-5         6-6           Kicking Made-Attempts         4-4         6-6           Passing Made-Attempts         1-1         0-0           FIELD GOALS Made-Attempts         1-2         1-2           RED ZONE EFFICIENCY         5-7-71%         2-3-67%           GOAL TO GO EFFICIENCY         3-3-100%         2-3-67%           SAFETIES         1         0           FINAL S	Avg gain per pass play (inc.# thrown passing)	8.2	10.0
Had Blocked         0         0           FGs - PATs Had Blocked         0-0         0-0           Net Punting Average         47.0         42.0           TOTAL RETURN YARDAGE (Not Including Kickoffs)         38         6           No. and Yards Punt Returns         2-8         1-0           No. and Yards Kickoff Returns         4-103         3-39           No. and Yards Interception Returns         1-30         2-6           PENALTIES Number and Yards         11-101         6-78           FUMBLES Number and Lost         2-2         1-1           TOUCHDOWNS         5         6           Rushing         0         0           Passing         5         6           EXTRA POINTS Made-Attempts         5-5         6-6           Kicking Made-Attempts         4-4         6-6           Passing Made-Attempts         1-1         0-0           FIELD GOALS Made-Attempts         1-1         0-0           FIELD GOALS Made-Attempts         5-7-71%         2-3-67%           GOAL TO GO EFFICIENCY         3-3-100%         2-3-67%           SAFETIES         1         0           FINAL SCORE         41         45	KICKOFFS Number-In End Zone-Touchbacks	7-5-4	9-6-5
FGS - PATS Had Blocked         0-0         0-0           Net Punting Average         47.0         42.0           TOTAL RETURN YARDAGE (Not Including Kickoffs)         38         6           No. and Yards Punt Returns         2-8         1-0           No. and Yards Kickoff Returns         4-103         3-39           No. and Yards Interception Returns         1-30         2-6           PENALTIES Number and Yards         11-101         6-78           FUMBLES Number and Lost         2-2         1-1           TOUCHDOWNS         5         6           Rushing         0         0           Passing         5         6           EXTRA POINTS Made-Attempts         5-5         6-6           Kicking Made-Attempts         4-4         6-6           Passing Made-Attempts         1-1         0-0           FIELD GOALS Made-Attempts         1-2         1-2           RED ZONE EFFICIENCY         5-7-71%         2-3-67%           GOAL TO GO EFFICIENCY         3-3-100%         2-3-67%           SAFETIES         1         0           FINAL SCORE         41         45	PUNTS Number and Average	3-47.0	4-44.0
Net Punting Average         47.0         42.0           TOTAL RETURN YARDAGE (Not Including Kickoffs)         38         6           No. and Yards Punt Returns         2-8         1-0           No. and Yards Kickoff Returns         4-103         3-39           No. and Yards Interception Returns         1-30         2-6           PENALTIES Number and Yards         11-101         6-78           FUMBLES Number and Lost         2-2         1-1           TOUCHDOWNS         5         6           Rushing         0         0           Passing         5         6           EXTRA POINTS Made-Attempts         5-5         6-6           Kicking Made-Attempts         4-4         6-6           Passing Made-Attempts         1-1         0-0           FIELD GOALS Made-Attempts         1-2         1-2           RED ZONE EFFICIENCY         5-7-71%         2-3-67%           GOAL TO GO EFFICIENCY         3-3-100%         2-3-67%           SAFETIES         1         0           FINAL SCORE         41         45	Had Blocked	0	0
TOTAL RETURN YARDAGE (Not Including Kickoffs)         38         6           No. and Yards Punt Returns         2-8         1-0           No. and Yards Kickoff Returns         4-103         3-39           No. and Yards Interception Returns         1-30         2-6           PENALTIES Number and Yards         11-101         6-78           FUMBLES Number and Lost         2-2         1-1           TOUCHDOWNS         5         6           Rushing         0         0         0           Passing         5         6-6           EXTRA POINTS Made-Attempts         5-5         6-6           Kicking Made-Attempts         4-4         6-6           Passing Made-Attempts         1-1         0-0           FIELD GOALS Made-Attempts         1-2         1-2           RED ZONE EFFICIENCY         5-7-71%         2-3-67%           GOAL TO GO EFFICIENCY         3-3-100%         2-3-67%           SAFETIES         1         0           FINAL SCORE         41         45	FGs - PATs Had Blocked	0-0	0-0
No. and Yards Punt Returns       2-8       1-0         No. and Yards Kickoff Returns       4-103       3-39         No. and Yards Interception Returns       1-30       2-6         PENALTIES Number and Yards       11-101       6-78         FUMBLES Number and Lost       2-2       1-1         TOUCHDOWNS       5       6         Rushing       0       0         Passing       5       6         EXTRA POINTS Made-Attempts       5-5       6-6         Kicking Made-Attempts       4-4       6-6         Passing Made-Attempts       1-1       0-0         FIELD GOALS Made-Attempts       1-2       1-2         RED ZONE EFFICIENCY       5-7-71%       2-3-67%         GOAL TO GO EFFICIENCY       3-3-100%       2-3-67%         SAFETIES       1       0         FINAL SCORE       41       45	Net Punting Average	47.0	42.0
No. and Yards Kickoff Returns       4-103       3-39         No. and Yards Interception Returns       1-30       2-6         PENALTIES Number and Yards       11-101       6-78         FUMBLES Number and Lost       2-2       1-1         TOUCHDOWNS       5       6         Rushing       0       0         Passing       5       6-6         Kicking Made-Attempts       5-5       6-6         Kicking Made-Attempts       4-4       6-6         Passing Made-Attempts       1-1       0-0         FIELD GOALS Made-Attempts       1-2       1-2         RED ZONE EFFICIENCY       5-7-71%       2-3-67%         GOAL TO GO EFFICIENCY       3-3-100%       2-3-67%         SAFETIES       1       0         FINAL SCORE       41       45	TOTAL RETURN YARDAGE (Not Including Kickoffs)	38	6
No. and Yards Interception Returns       1-30       2-6         PENALTIES Number and Yards       11-101       6-78         FUMBLES Number and Lost       2-2       1-1         TOUCHDOWNS       5       6         Rushing       0       0         Passing       5       6         EXTRA POINTS Made-Attempts       5-5       6-6         Kicking Made-Attempts       4-4       6-6         Passing Made-Attempts       1-1       0-0         FIELD GOALS Made-Attempts       1-2       1-2         RED ZONE EFFICIENCY       5-7-71%       2-3-67%         GOAL TO GO EFFICIENCY       3-3-100%       2-3-67%         SAFETIES       1       0         FINAL SCORE       41       45	No. and Yards Punt Returns	2-8	1-0
PENALTIES Number and Yards         11-101         6-78           FUMBLES Number and Lost         2-2         1-1           TOUCHDOWNS         5         6           Rushing         0         0           Passing         5         6           EXTRA POINTS Made-Attempts         5-5         6-6           Kicking Made-Attempts         4-4         6-6           Passing Made-Attempts         1-1         0-0           FIELD GOALS Made-Attempts         1-2         1-2           RED ZONE EFFICIENCY         5-7-71%         2-3-67%           GOAL TO GO EFFICIENCY         3-3-100%         2-3-67%           SAFETIES         1         0           FINAL SCORE         41         45	No. and Yards Kickoff Returns	4-103	3-39
FUMBLES Number and Lost         2-2         1-1           TOUCHDOWNS         5         6           Rushing         0         0           Passing         5         6           EXTRA POINTS Made-Attempts         5-5         6-6           Kicking Made-Attempts         4-4         6-6           Passing Made-Attempts         1-1         0-0           FIELD GOALS Made-Attempts         1-2         1-2           RED ZONE EFFICIENCY         5-7-71%         2-3-67%           GOAL TO GO EFFICIENCY         3-3-100%         2-3-67%           SAFETIES         1         0           FINAL SCORE         41         45	No. and Yards Interception Returns	1-30	2-6
TOUCHDOWNS         5         6           Rushing         0         0           Passing         5         6           EXTRA POINTS Made-Attempts         5-5         6-6           Kicking Made-Attempts         4-4         6-6           Passing Made-Attempts         1-1         0-0           FIELD GOALS Made-Attempts         1-2         1-2           RED ZONE EFFICIENCY         5-7-71%         2-3-67%           GOAL TO GO EFFICIENCY         3-3-100%         2-3-67%           SAFETIES         1         0           FINAL SCORE         41         45	PENALTIES Number and Yards	11-101	6-78
Rushing       0       0         Passing       5       6         EXTRA POINTS Made-Attempts       5-5       6-6         Kicking Made-Attempts       4-4       6-6         Passing Made-Attempts       1-1       0-0         FIELD GOALS Made-Attempts       1-2       1-2         RED ZONE EFFICIENCY       5-7-71%       2-3-67%         GOAL TO GO EFFICIENCY       3-3-100%       2-3-67%         SAFETIES       1       0         FINAL SCORE       41       45	FUMBLES Number and Lost	2-2	1-1
Passing         5         6           EXTRA POINTS Made-Attempts         5-5         6-6           Kicking Made-Attempts         4-4         6-6           Passing Made-Attempts         1-1         0-0           FIELD GOALS Made-Attempts         1-2         1-2           RED ZONE EFFICIENCY         5-7-71%         2-3-67%           GOAL TO GO EFFICIENCY         3-3-100%         2-3-67%           SAFETIES         1         0           FINAL SCORE         41         45	TOUCHDOWNS	5	6
EXTRA POINTS Made-Attempts       5-5       6-6         Kicking Made-Attempts       4-4       6-6         Passing Made-Attempts       1-1       0-0         FIELD GOALS Made-Attempts       1-2       1-2         RED ZONE EFFICIENCY       5-7-71%       2-3-67%         GOAL TO GO EFFICIENCY       3-3-100%       2-3-67%         SAFETIES       1       0         FINAL SCORE       41       45	Rushing	0	0
Kicking Made-Attempts       4-4       6-6         Passing Made-Attempts       1-1       0-0         FIELD GOALS Made-Attempts       1-2       1-2         RED ZONE EFFICIENCY       5-7-71%       2-3-67%         GOAL TO GO EFFICIENCY       3-3-100%       2-3-67%         SAFETIES       1       0         FINAL SCORE       41       45	Passing	5	6
Passing Made-Attempts         1-1         0-0           FIELD GOALS Made-Attempts         1-2         1-2           RED ZONE EFFICIENCY         5-7-71%         2-3-67%           GOAL TO GO EFFICIENCY         3-3-100%         2-3-67%           SAFETIES         1         0           FINAL SCORE         41         45	EXTRA POINTS Made-Attempts	5-5	6-6
FIELD GOALS Made-Attempts         1-2         1-2           RED ZONE EFFICIENCY         5-7-71%         2-3-67%           GOAL TO GO EFFICIENCY         3-3-100%         2-3-67%           SAFETIES         1         0           FINAL SCORE         41         45	Kicking Made-Attempts	4-4	6-6
RED ZONE EFFICIENCY         5-7-71%         2-3-67%           GOAL TO GO EFFICIENCY         3-3-100%         2-3-67%           SAFETIES         1         0           FINAL SCORE         41         45	Passing Made-Attempts	1-1	0-0
GOAL TO GO EFFICIENCY         3-3-100%         2-3-67%           SAFETIES         1         0           FINAL SCORE         41         45	FIELD GOALS Made-Attempts	1-2	1-2
SAFETIES         1         0           FINAL SCORE         41         45	RED ZONE EFFICIENCY	5-7-71%	2-3-67%
FINAL SCORE 41 45	GOAL TO GO EFFICIENCY	3-3-100%	2-3-67%
	SAFETIES	1	0
<b>TIME OF POSSESSION</b> 28:20 31:40	FINAL SCORE	41	45
	TIME OF POSSESSION	28:20	31:40

### Detroit Lions vs Green Bay Packers 1/1/2012 at Lambeau Field

### **Ball Possession And Drive Chart**

D	etroit L	ions										
#	Time Recd	Time Lost		How Ball Obtained	Drive Began	# Play	Yds Gain	Yds Pen	Net Yds	1st Down	Last Scrm	How Given Up
1	14:09	13:00	1:09	Fumble	GB 35	4	35	0	35	2	* GB 8	Touchdown
2	12:59	11:34	1:25	Kickoff	DET 38	3	3	0	3	0	DET 41	Punt
3	5:55	4:17	1:38	Kickoff	DET 20	4	43	0	43	2	GB 39	Fumble
4	0:16	14:02	1:14	Kickoff	DET 34	5	12	-5	7	1	DET 41	Punt
5	12:29	8:18	4:11	Punt	DET 40	10	60	0	60	4	* GB 13	Touchdown
6	8:00	7:51	0:09	Kickoff		0	0	0	0	0		Fumble
7	7:18	5:53	1:25	Interception	GB 38	5	27	0	27	1	* GB 11	Field Goal
8	3:37	1:46	1:51	Kickoff	DET 23	9	56	0	56	3	GB 21	Missed FG
9	15:00	11:38	3:22	Kickoff	DET 20	6	62	0	62	2	* GB 18	Interception
10	10:11	6:39	3:32	Punt	DET 40	7	58	2	60	6	* GB 2	Touchdown
11	4:32	2:07	2:25	Kickoff	DET 20	6	85	-5	80	3	* GB 5	Touchdown
12	14:49	12:50	1:59	Punt	DET 38	6	31	0	31	1	GB 31	Downs
13	8:10	7:17	0:53	Kickoff	DET 20	3	-7	-5	-12	0	DET 8	Punt
14	5:01	2:39	2:22	Punt	DET 7	6	67	26	93	4	* GB 12	Touchdown
15	1:10	0:25	0:45	Kickoff	DET 20	4	43	0	43	3	GB 37	Interception

(447) Average DET 32

G	reen Ba	ay Pack	ers									
#	Time Recd	Time Lost		How Ball Obtained	Drive Began	# Play	Yds Gain	Yds Pen	Net Yds	1st Down	Last Scrm	How Given Up
1	15:00	14:09	0:51	Kickoff	GB 20	4	15	0	15	1	GB 37	Fumble
2	13:00	12:59	0:01	Kickoff		0	0	0	0	0		Safety
3	11:34	5:55	5:39	Punt	GB 32	15	64	0	64	4	* DET 4	Field Goal
4	4:17	0:16	4:01	Fumble	DET 48	7	48	0	48	4	* DET 7	Touchdown
5	14:02	12:29	1:33	Punt	GB 5	3	5	0	5	0	GB 10	Punt
6	8:18	8:00	0:18	Kickoff	GB 20	2	80	0	80	1	GB 20	Touchdown
7	7:51	7:18	0:33	Fumble	DET 48	2	12	0	12	1	DET 36	Interception
8	5:53	3:37	2:16	Kickoff	GB 21	4	58	21	79	3	DET 36	Touchdown
9	1:46	0:00	1:46	Missed FG	GB 29	7	42	0	42	3	DET 29	Missed FG
10	11:38	10:11	1:27	Interception	GB 17	3	9	0	9	0	GB 26	Punt
11	6:39	4:32	2:07	Kickoff	GB 20	4	80	0	80	2	GB 42	Touchdown
12	2:07	14:49	2:18	Kickoff	GB 20	3	1	-5	-4	0	GB 16	Punt
13	12:50	8:10	4:40	Downs	GB 31	7	59	10	69	4	DET 35	Touchdown
14	7:17	5:01	2:16	Punt	GB 47	3	3	-5	-2	0	GB 45	Punt
15	2:39	1:10	1:29	Kickoff	GB 20	8	75	5	80	4	* DET 4	Touchdown
16	0:25	0:00	0:25	Interception	GB 22	1	-1	0	-1	0	GB 22	End of Game

(408) Average GB 27

Kickoff Drive No.-Start Average

nside opponent's 20						
Time of Possession by Quarter	1st	2nd	3rd	4th	ОТ	Total
Visitor Detroit Lions	4:28	8:34	9:19	5:59		28:20
Home Green Bay Packers	10:32	6:26	5:41	9:01		31:40

Lions: 8 - DET 24 Packers: 6 - GB 20

# Detroit Lions vs Green Bay Packers 1/1/2012 at Lambeau Field

# **Final Defensive Statistics**

Detroit Lions			Reg	gular	Defer	sive	Pla	ys				S	pecia	I Te	ams	3		Misc		
	TKL	AST	сомв	SK	/YDS	TFL	QH	IN	PD	FF	FR	TKL	AST	FF	FR	BL	TKL	AST	FF	FR
J.Durant	6	3	9	0	0	0	0	0	0	0	0	0	0	0	0	0	0	0	0	0
A.Smith	7	1	8	0	0	0	0	1	1	0	0	0	0	0	0	0	0	0	0	0
S.Tulloch	6	1	7	0	0	0	0	0	0	0	1	0	0	0	0	0	0	0	0	0
D.Levy	4	3	7	0	0	1	1	0	0	0	0	0	0	0	0	0	0	0	0	0
A.Spievey	6	0	6	0	0	0	0	0	0	0	0	0	0	0	0	0	0	0	0	0
Sa.Hill	2	2	4	1	2	0	0	0	0	1	0	0	0	0	0	0	0	0	0	0
N.Fairley	1	3	4	0	0	0	1	0	0	0	0	0	0	0	0	0	0	0	0	0
K.Vanden Bosch	3	0	3	0	0	1	2	0	0	0	0	0	0	0	0	0	0	0	0	0
L.Jackson	2	1	3	0	0	0	0	0	0	0	0	0	0	0	0	0	0	0	0	0
E.Wright	2	0	2	0	0	0	0	0	1	0	0	0	0	0	0	0	0	0	0	0
B.McDonald	2	0	2	0	0	0	0	0	1	0	0	0	0	0	0	0	0	0	0	0
A.Fluellen	2	0	2	0	0	0	0	0	0	0	0	0	0	0	0	0	0	0	0	0
C.Harris	1	1	2	0	0	0	0	0	0	0	0	0	0	0	0	0	0	0	0	0
C.Houston	1	1	2	0	0	0	0	0	0	0	0	0	0	0	0	0	0	0	0	0
N.Suh	1	0	1	1	8	1	1	0	0	0	0	0	0	0	0	0	0	0	0	0
W.Young	1	0	1	1	1	1	1	0	0	0	0	0	0	0	0	0	0	0	0	0
C.Avril	0	0	0	0	0	0	1	0	0	0	0	0	0	0	0	0	0	0	0	0
R.Davis	0	0	0	0	0	0	0	0	0	0	0	1	1	0	0	0	0	0	0	0
J.Wendling	0	0	0	0	0	0	0	0	0	0	0	1	0	0	0	0	0	0	0	0
D.Hogue	0	0	0	0	0	0	0	0	0	0	0	0	1	0	0	0	0	0	0	0
B.Pettigrew	0	0	0	0	0	0	0	0	0	0	0	0	0	0	0	0	2	0	0	0
N.Burleson	0	0	0	0	0	0	0	0	0	0	0	0	0	0	0	0	1	0	0	0
Total	47	16	63	3	11	4	7	1	3	1	1	2	2	0	0	0	3	0	0	0

# TKL /TK=Tackle AST /AS=Assist COMB=Combined TFL=Tackles for a Loss QH=Quarterback Hit IN=Interception PD=Pass Defense FF =Forced Fumble FR=Fumble Recovery

<b>Green Bay Packers</b>			Re	gular [	Defer	sive	Pla	ys				S	Specia	al Te	ams	s		Misc	;	
	TKL	AST	сомв	SK /	YDS	TFL	QH	IN	PD	FF	FR	TKL	AST	FF	FR	BL	TKL	AST	FF	FR
C.Peprah	8	3	11	0	0	0	0	0	0	0	0	0	0	0	0	0	0	0	0	0
T.Williams	7	2	9	0	0	0	0	0	2	0	0	0	0	0	0	0	0	0	0	0
M.Burnett	5	2	7	0	0	0	0	0	1	0	1	0	0	0	0	0	0	0	0	0
D.Bishop	6	0	6	0	0	0	1	0	0	1	0	0	0	0	0	0	0	0	0	0
S.Shields	4	0	4	0	0	0	0	1	1	0	0	0	0	0	0	0	0	0	0	0
J.Bush	3	1	4	0	0	0	0	1	2	0	0	0	0	0	0	0	0	0	0	0
A.Hawk	3	1	4	0	0	0	0	0	0	0	0	0	0	0	0	0	0	0	0	0
B.Jones	2	2	4	1	7	1	1	0	0	0	0	1	0	0	0	0	0	0	0	0
V.So'oto	2	0	2	1	11	0	1	0	0	0	0	0	0	0	0	0	0	0	0	0
E.Walden	1	1	2	0	0	0	0	0	0	0	0	1	0	1	0	0	0	0	0	0
D.Smith	1	0	1	0	0	0	0	0	0	0	0	1	0	0	0	0	0	0	0	0
R.Pickett	1	0	1	0	0	0	0	0	0	0	0	0	0	0	0	0	0	0	0	0
B.Raji	1	0	1	0	0	0	0	0	0	0	0	0	0	0	0	0	0	0	0	0
P.Lee	1	0	1	0	0	0	0	0	0	0	0	0	0	0	0	0	0	0	0	0
F.Zombo	0	1	1	0	0	0	0	0	0	0	0	0	0	0	0	0	0	0	0	0
M.Jennings	0	0	0	0	0	0	0	0	0	0	0	2	0	0	0	0	0	0	0	0
D.House	0	0	0	0	0	0	0	0	0	0	0	1	0	0	0	0	0	0	0	0
M.Crosby	0	0	0	0	0	0	0	0	0	0	0	0	1	0	1	0	0	0	0	0
T.Lang	0	0	0	0	0	0	0	0	0	0	0	0	0	0	0	0	1	0	0	0
J.Finley	0	0	0	0	0	0	0	0	0	0	0	0	0	0	0	0	1	0	0	0
Total	45	13	58	2	18	1	3	2	6	1	1	6	1	1	1	0	2	0	0	0

# Detroit Lions vs Green Bay Packers 1/1/2012 at Lambeau Field

# **First Half Summary**

PERIOD SCORES TIME OF POSSESSION

Lions 9 10 = 19 Lions 13:02 Packers 10 14 = 24 Packers 16:58

			Scoring Plays		
Team	Qtr	Time	Play Description (Extra Point) (Drive Info)	Visitor	Home
Lions	1	13:00	T.Young 8 yd. pass from M.Stafford (J.Hanson kick) (4-35, 1:09)	7	0
Lions	1	12:59	P.Lee tackled in end zone for a Safety	9	0
Packers	1	5:55	M.Crosby 22 yd. Field Goal (15-64, 5:39)	9	3
Packers	1	0:16	J.Nelson 7 yd. pass from M.Flynn (M.Crosby kick) (7-48, 4:01)	9	10
Lions	2	8:18	C.Johnson 13 yd. pass from M.Stafford (J.Hanson kick) (10-60, 4:11)	16	10
Packers	2	8:00	R.Grant 80 yd. pass from M.Flynn (M.Crosby kick) (2-80, 0:18)	16	17
Lions	2	5:53	J.Hanson 30 yd. Field Goal (5-27, 1:25)	19	17
Packers	2	3:37	J.Nelson 36 yd. pass from M.Flynn (M.Crosby kick) (4-79, 2:16)	19	24

	Detroit Lions	<b>Green Bay Packers</b>
TOTAL FIRST DOWNS	13	17
First Downs Rushing-Passing-by Penalty	1 - 12 - 0	2 - 14 - 1
THIRD DOWN EFFICIENCY	2-7-29%	4-7-57%
TOTAL NET YARDS	236	324
Total Offensive Plays	38	42
NET YARDS RUSHING	37	46
NET YARDS PASSING	199	278
Gross Yards Passing	199	280
Times thrown-yards lost attempting to pass	0-0	1-2
Pass Attempts-Completions-Had Intercepted	29 - 16 - 0	29 - 19 - 1
Punts-Number and Average	2 - 48	1 - 43
Penalties-Number and Yards	4 - 51	1 - 15
Fumbles-Number and Lost	2 - 2	1 - 1
Red Zone Efficiency	2-3-67%	1-2-50%
Average Drive Start	DET 40	GB 29

	Detroit Lions									Gre	en Ba	y Pac	kers				
RUSHING			ATT	YDS	AV	G	LG	TD	RUSHING			ATT	YDS	AV	3	LG	TD
K.Smith			6	22	3.	7	7	0	R.Grant			10	39	3.	9	9	0
N.Burleson			1	9	9.	0	9	0	B.Saine			1	6	6.	0	6	0
M.Morris			2	6	3.	0	4	0	M.Flynn			1	1	1.	0	1	0
Total			9	37	4.	.1	9	0	Total			12	46	3.	8	9	0
PASSING	ATT	СМР	YDS	SK/YD	TD	LG	IN	RT	PASSING	ATT	СМР	YDS	SK/YD	TD	LG	IN	RT
M.Stafford	29	16	199	0/0	2	24	0	99.6	M.Flynn	29	19	280	1/2	3	80	1	117.0
Total	29	16	199	0/0	2	24	0	99.6	Total	29	19	280	1/2	3	80	1	117.0
PASS RECEIVING		TAR	REC	YDS	AV	G	LG	TD	PASS RECEIVING		TAR	REC	YDS	AV	3	LG	TD
C.Johnson		8	4	73	18.	.3	23	1	J.Finley		7	6	60	10.	0	16	0
B.Pettigrew		6	4	60	15.	0	24	0	J.Nelson		9	5	79	15.	8	36	2
N.Burleson		6	3	19	6.	3	8	0	J.Jones		4	3	29	9.	7	12	0
T.Scheffler		2	2	27	13.	5	16	0	J.Kuhn		2	2	10	5.	0	7	0
T.Young		5	2	18	9.	0	10	1	R.Grant		3	1	80	80.	0	80	1
K.Smith		2	1	2	2.	0	2	0	D.Driver		3	1	17	17.	0	17	0
									B.Saine		1	1	5	5.	0	5	0
Total		29	16	199	12.	4	24	2	Total		29	19	280	14.	7	80	3

<b>Detroit Lions</b>			Reg	ular I	Defen	sive	Pla	ys				Spe	cial Te	am	s			Misc		
	TKL	AST	сомв	SK	/ YDS	TFL	Q	IN	PD	FF	FR	TKL	AST	FF	FR	BL	TKL	AST	FF	FR
J.Durant	5	1	6	0	0	0	0	0	0	0	0	0	0	0	0	0	0	0	0	0
A.Smith	5	1	6	0	0	0	0	1	1	0	0	0	0	0	0	0	0	0	0	0
A.Spievey	5	0	5	0	0	0	0	0	0	0	0	0	0	0	0	0	0	0	0	0
S.Tulloch	3	0	3	0	0	0	0	0	0	0	1	0	0	0	0	0	0	0	0	0
Totals:	18	2	20	0	0	0	0	1	1	0	1	0	0	0	0	0	0	0	0	0

Green Bay Packers			R	egular	Defens	ive Pl	ays					S	pecial	Team	ıs			Misc		
	TKL	AST	COMB	SK	/ YDS	TFL	QH	IN	PD	FF	FR	TKL	AST	FF	FR	BL	TKL	AST	FF	FR
M.Burnett	5	1	6	0	0	0	0	0	1	0	1	0	0	0	0	0	0	0	0	C
C.Peprah	4	1	5	0	0	0	0	0	0	0	0	0	0	0	0	0	0	0	0	C
T.Williams	3	1	4	0	0	0	0	0	0	0	0	0	0	0	0	0	0	0	0	C
D.Bishop	3	0	3	0	0	0	0	0	0	1	0	0	0	0	0	0	0	0	0	C
Totals:	15	3	18	0	0	0	0	0	1	1	1	0	0	0	0	0	0	0	0	0

Detroit Lions vs Green Bay Packers at Lambeau Field First Ouarter Play By Play 1/1/2012 GB wins toss, elects to Receive, and DET elects to defend the South goal. J.Hanson kicks 65 yards from DET 35 to end zone, Touchback. Green Bay Packers at 15:00 1-10-GB 20 (15:00) M.Flynn pass short right to D.Driver pushed ob at GB 37 for 17 yards (A.Smith). P1 1-10-GB 37 (14:28) (Shotgun) M.Flynn pass incomplete short left to J.Nelson. 2-10-GB 37 (14:22) (Shotgun) M.Flynn pass incomplete deep left to J.Nelson. 3-10-GB 37 (14:17) (Shotgun) M.Flynn sacked at GB 31 for -6 yards (Sa.Hill). FUMBLES (Sa.Hill), RECOVERED by DET-S.Tulloch at GB 35. S.Tulloch to GB 35 for no gain (T.Lang). **Detroit Lions at 14:09** 1-10-GB 35 (14:09) K.Smith right end to GB 28 for 7 yards (T.Williams). 2-3-GB 28 (13:38) (No Huddle, Shotgun) M.Stafford pass short middle to C.Johnson to GB 8 for 20 yards (C.Peprah). P1 1-8-GB 8 (13:08) (No Huddle) M.Stafford pass incomplete short middle to N.Burleson. 2-8-GB 8 (13:05) (Shotgun) M.Stafford pass short left to T.Young for 8 yards, TOUCHDOWN. P2 J.Hanson extra point is GOOD, Center-D.Muhlbach, Holder-B.Graham. DET 7 GB 0, 4 plays, 35 yards, 1:09 drive, 2:00 elapsed J.Hanson kicks 64 yards from DET 35 to GB 1. P.Lee tackled in End Zone for -1 yards, SAFETY. The Replay Assistant challenged the safety ruling, and the play was Upheld. DET 9 GB 0, Safety, 2:01 elapsed T.Masthay kicks 56 yards from GB 20 to DET 24. S.Logan pushed ob at DET 38 for 14 yards (D.House). Detroit Lions at 12:59, (1st play from scrimmage 12:54) 1-10-DET 38 (12:54) K.Smith right tackle to DET 41 for 3 yards (F.Zombo; C.Peprah). 2-7-DET 41 (12:29) (No Huddle, Shotgun) K.Smith right tackle to DET 41 for no gain (R.Pickett). 3-7-DET 41 (11:49) (Shotgun) M.Stafford pass incomplete short right to K.Smith. 4-7-DET 41 (11:44) B.Graham punts 42 yards to GB 17, Center-D.Muhlbach, downed by DET-R.Davis. PENALTY on DET-A.Palmer, Personal Foul, 15 yards, enforced at GB 17. Green Bay Packers at 11:34 1-10-GB 32 (11:34) R.Grant left tackle to GB 33 for 1 yard (L.Jackson). 2-9-GB 33 (11:07) (No Huddle, Shotgun) M.Flynn pass incomplete short middle to J.Finley. P2 3-9-GB 33 (11:04) (Shotgun) M.Flynn pass short middle to J.Finley to GB 42 for 9 yards (E.Wright). 1-10-GB 42 (10:26) (No Huddle, Shotgun) R.Grant right tackle to GB 46 for 4 yards (J.Durant). 2-6-GB 46 (9:53) (Shotgun) M.Flynn pass incomplete short right to R.Grant. 3-6-GB 46 (9:50) (Shotgun) M.Flynn pass deep left to J.Nelson pushed ob at DET 36 for 18 yards (A.Smith) [C.Avril]. P3 1-10-DET 36 (9:23) (Shotgun) R.Grant left tackle to DET 29 for 7 yards (A.Fluellen, N.Fairley). (8:50) R.Grant left end to DET 26 for 3 yards (A.Fluellen). R4 2-3-DET 29 1-10-DET 26 (8:12) (No Huddle, Shotgun) M.Flynn pass short left to J.Nelson pushed ob at DET 20 for 6 yards (A.Smith). 2-4-DET 20 (7:36) (Shotgun) M.Flynn pass incomplete short middle to J.Jones [K.Vanden Bosch]. P5 3-4-DET 20 (7:31) (Shotgun) M.Flynn pass short middle to J.Finley to DET 7 for 13 yards (A.Spievey). (6:46) (Shotgun) M.Flynn pass incomplete short middle to R.Grant. 1-7-DET 7 2-7-DET 7 (6:41) M.Flynn pass incomplete short middle to D.Driver. 3-7-DET 7 (6:36) (Shotgun) M.Flynn pass short middle to J.Kuhn to DET 4 for 3 yards (A.Spievey, J.Durant). 4-4-DET 4 (5:58) M.Crosby 22 yard field goal is GOOD, Center-B.Goode, Holder-T.Masthay. DET 9 GB 3, 15 plays, 64 yards, 5:39 drive, 9:05 elapsed M.Crosby kicks 65 yards from GB 35 to end zone, Touchback. **Detroit Lions at 5:55** Р3 1-10-DET 20 (5:55) M.Stafford pass deep right to B.Pettigrew to DET 41 for 21 yards (M.Burnett). P4 1-10-DET 41 (5:23) (No Huddle, Shotgun) M.Stafford pass deep left to C.Johnson to GB 42 for 17 yards (T.Williams). 1-10-GB 42 (4:55) (No Huddle) K.Smith right end to GB 39 for 3 yards (A.Hawk; B.Jones). 2-7-GB 39 (4:27) (No Huddle, Shotgun) M.Stafford pass short middle to K.Smith to GB 36 for 3 yards (D.Bishop). FUMBLES (D.Bishop), RECOVERED by GB-M.Burnett at GB 37. M.Burnett to DET 48 for 15 yards (B.Pettigrew). Green Bay Packers at 4:17 1-10-DET 48 (4:17) R.Grant right tackle to DET 39 for 9 yards (L.Jackson; C.Harris). (3:35) M.Flynn pass short right to J.Jones to DET 32 for 7 yards (A.Smith). 2-1-DET 39 P6 1-10-DET 32 (2:56) (Shotgun) M.Flynn pass short right to J.Finley to DET 24 for 8 yards (J.Durant, A.Smith). 2-2-DET 24 (2:21) R.Grant right tackle to DET 20 for 4 yards (N.Fairley). R7 1-10-DET 20 (1:40) M.Flynn left end ran ob at DET 19 for 1 yard (A.Spievey). 2-9-DET 19 (1:04) (Shotgun) M.Flynn pass short middle to J.Nelson to DET 7 for 12 yards (A.Smith). P8 (:21) M.Flynn pass short right to J.Nelson for 7 yards, TOUCHDOWN. P9 1-7-DET 7 M.Crosby extra point is GOOD, Center-B.Goode, Holder-T.Masthay. DET 9 GB 10, 7 plays, 48 yards, 4:01 drive, 14:44 elapsed M.Crosby kicks 65 yards from GB 35 to DET 0. S.Logan to DET 34 for 34 yards (M.Jennings, M.Crosby). Detroit Lions at 0:16, (1st play from scrimmage 0:08) 1-10-DET 34 (:08) K.Smith left end to DET 37 for 3 yards (M.Burnett).

END OF QUARTER		Time	F	irst Dov	vns		Effici	encies
	Score	Poss	R	P	$\mathbf{X}$	T	3 Down	4 Down
<b>Detroit Lions</b>	9	4:28	0	4	0	4	0/1	0/0
Green Bay Packers	10	10:32	2	7	0	9	3/5	0/0

**Second Quarter** Play By Play 1/1/2012 Detroit Lions continued. R5 2-7-DET 37 (15:00) N.Burleson left end pushed ob at DET 46 for 9 yards (M.Burnett). 1-10-DET 46 (14:33) (Shotgun) M.Stafford pass incomplete short left to T.Young. 2-10-DET 46 (14:33) (No Huddle, Shotgun) PENALTY on DET-D.Raiola, False Start, 5 yards, enforced at DET 46 - No Play. 2-15-DET 41 (14:28) (Shotgun) M.Stafford pass incomplete short left to C.Johnson. 3-15-DET 41 (14:22) (Shotgun) M.Stafford pass incomplete deep middle to C.Johnson. 4-15-DET 41 (14:16) B.Graham punts 54 yards to GB 5, Center-D.Muhlbach. J.Bush to GB 5 for no gain (D.Hogue; R.Davis). Green Bay Packers at 14:02 1-10-GB 5 (14:02) R.Grant right guard to GB 8 for 3 yards (Sa.Hill). 2-7-GB 8 (13:26) (Shotgun) R.Grant left tackle to GB 10 for 2 yards (S.Tulloch). (12:44) (Shotgun) M.Flynn pass incomplete short middle to J.Nelson [K.Vanden Bosch]. 3-5-GB 10 4-5-GB 10 (12:40) T.Masthay punts 43 yards to DET 47, Center-B.Goode. S.Logan pushed ob at GB 47 for 6 yards (B.Jones). PENALTY on DET-D. Carey, Illegal Block Above the Waist, 10 yards, enforced at 50. Detroit Lions at 12:29 1-10-DET 40 (12:29) (Shotgun) M.Stafford pass short left to B.Pettigrew to DET 45 for 5 yards (A.Hawk). (12:00) (No Huddle, Shotgun) M.Stafford pass short middle to T.Scheffler to GB 45 for 10 yards (V.So'oto). 2-5-DET 45 P6 FUMBLES (V.So'oto), RECOVERED by GB-V.So'oto at GB 45. V.So'oto to DET 36 for 19 yards (G.Cherilus). Detroit challenged the fumble ruling, and the play was REVERSED. (No Huddle, Shotgun) M.Stafford pass short middle to T.Scheffler to GB 44 for 11 yards (V.So'oto). 1-10-GB 44 (11:37) M.Stafford pass short left to N.Burleson to GB 39 for 5 yards (S.Shields). 2-5-GB 39 (11:01) M.Morris up the middle to GB 37 for 2 yards (M.Burnett, E.Walden). 3-3-GB 37 (10:22) (Shotgun) M.Stafford pass incomplete short middle to B.Pettigrew (M.Burnett). 4-3-GB 37 (10:17) (Shotgun) M.Stafford pass short middle to N.Burleson to GB 29 for 8 yards (D.Smith). P7 1-10-GB 29 (9:46) (No Huddle, Shotgun) M.Stafford pass short right to B.Pettigrew to GB 19 for 10 yards (T.Williams). P8 1-10-GB 19 (9:12) (No Huddle, Shotgun) M.Stafford pass incomplete deep middle to B.Pettigrew. 2-10-GB 19 (9:06) (Shotgun) M.Stafford pass short middle to N.Burleson to GB 13 for 6 yards (D.Bishop). 3-4-GB 13 (8:24) (Shotgun) M.Stafford pass short middle to C.Johnson for 13 yards, TOUCHDOWN. P9 J.Hanson extra point is GOOD, Center-D.Muhlbach, Holder-B.Graham. DET 16 GB 10, 10 plays, 60 yards, 4:11 drive, 6:42 elapsed J.Hanson kicks 72 yards from DET 35 to GB -7. B.Saine, Touchback. Green Bay Packers at 8:18 1-10-GB 20 (8:18) M.Flynn pass incomplete short right to D.Driver (E.Wright). 2-10-GB 20 P10 (8:13) (Shotgun) M.Flynn pass short middle to R.Grant for 80 yards, TOUCHDOWN [D.Levy]. PENALTY on GB-R.Grant, Unsportsmanlike Conduct, 15 yards, enforced between downs. M.Crosby extra point is GOOD, Center-B.Goode, Holder-T.Masthay. DET 16 GB 17, 2 plays, 80 yards, 0:18 drive, 7:00 elapsed M.Crosby kicks 65 yards from GB 20 to DET 15. S.Logan to GB 49 for 36 yards (E.Walden), FUMBLES (E.Walden), RECOVERED by GB-M.Crosby at 50. M.Crosby ran ob at DET 48 for 2 yards. Detroit challenged the fumble ruling, and the play was Upheld. (Timeout #1 at 07:51.) Green Bay Packers at 7:51 1-10-DET 48 (7:51) (Shotgun) M.Flynn pass short right to J.Jones pushed ob at DET 36 for 12 yards (A.Spievey). P11 1-10-DET 36 (7:28) (Shotgun) M.Flynn pass short left intended for J.Nelson INTERCEPTED by A.Smith at DET 32. A.Smith to GB 38 for 30 vards (J.Finley). **Detroit Lions at 7:18** 1-10-GB 38 (7:18) M.Stafford pass deep left to C.Johnson to GB 15 for 23 yards (C.Peprah, T.Williams). P10 1-10-GB 15 (6:43) (No Huddle, Shotgun) M.Morris right tackle to GB 11 for 4 yards (D.Bishop, B.Jones). 2-6-GB 11 (6:07) (Shotgun) M.Stafford pass incomplete short right to T.Young. Timeout #2 by DET at 06:02. 3-6-GB 11 (6:02) (Shotgun) M.Stafford pass incomplete short left to N.Burleson. 4-6-GB 11 (5:57) J.Hanson 30 yard field goal is GOOD, Center-D.Muhlbach, Holder-B.Graham. DET 19 GB 17, 5 plays, 27 yards, 1:25 drive, 9:07 elapsed J.Hanson kicks 64 yards from DET 35 to GB 1. B.Saine to GB 21 for 20 yards (R.Davis). Green Bay Packers at 5:53, (1st play from scrimmage 5:06) 1-10-GB 21 (5:06) R.Grant right tackle to GB 22 for 1 yard (C.Harris, Sa.Hill). 2-9-GB 22 (5:06) R.Grant right end to GB 27 for 5 yards (K.Vanden Bosch). 3-4-GB 27 (4:26) (Shotgun) M.Flynn pass short middle to J.Finley to GB 43 for 16 yards (A.Spievey). P12 1-10-GB 43 (3:48) (No Huddle, Shotgun) M.Flynn pass incomplete deep left to D.Driver. X13 PENALTY on DET-E. Wright, Defensive Pass Interference, 21 yards, enforced at GB 43 - No Play. 1-10-DET 36 (3:43) (Shotgun) M.Flynn pass deep left to J.Nelson for 36 yards, TOUCHDOWN. P14 Penalty on DET-A.Fluellen, Defensive Offside, declined. M.Crosby extra point is GOOD, Center-B.Goode, Holder-T.Masthay. DET 19 GB 24, 4 plays, 79 yards, 1 penalty, 2:16 drive, 11:23 elapsed M.Crosby kicks 62 yards from GB 35 to DET 3. S.Logan to DET 23 for 20 yards (D.Smith). Detroit Lions at 3:37, (1st play from scrimmage 3:31) 1-10-DET 23 (3:31) (Shotgun) M.Stafford pass short middle to B.Pettigrew to DET 47 for 24 yards (C.Peprah, M.Burnett). P11

1-10-DET 47 (2:59) (No Huddle, Shotgun) M.Stafford pass short left to T.Young pushed ob at GB 43 for 10 yards (J.Bush).

(2:54) (No Huddle, Shotgun) M.Stafford pass incomplete short right to N.Burleson.

1-10-GB 43

P12

#### Detroit Lions vs Green Bay Packers at Lambeau Field

		Detroit Lions vs Green Bay I ackers at Lambeau Field	
	2-10-GB 43	(2:49) (Shotgun) M.Stafford pass incomplete deep middle to T.Young.	
	3-10-GB 43	(2:42) (Shotgun) M.Stafford pass deep right to T.Scheffler ran ob at GB 27 for 16 yards (C.Peprah).	P13
	<u>1-10-GB 27</u>	(2:26) (No Huddle, Shotgun) K.Smith left guard to GB 21 for 6 yards (M.Burnett).	
T	wo-Minute War	ning	
	2-4-GB 21	(2:00) (Shotgun) M.Stafford pass incomplete deep left to C.Johnson.	
	3-4-GB 21	(1:55) (Shotgun) M.Stafford pass incomplete deep middle to C.Johnson.	
	4-4-GB 21	(1:51) J.Hanson 39 yard field goal is No Good, Wide Right, Center-D.Muhlbach, Holder-B.Graham.	
G	reen Bay Pack	ers at 1:46	
	1-10-GB 29	(1:46) (Shotgun) B.Saine up the middle to GB 35 for 6 yards (S.Tulloch, N.Fairley).	
	2-4-GB 35	(1:19) (No Huddle, Shotgun) M.Flynn pass short middle to J.Finley to GB 42 for 7 yards (B.McDonald).	P15
		Timeout #1 by GB at 01:11.	
	<u>1-10-GB 42</u>	(1:11) (Shotgun) M.Flynn pass short middle to B.Saine to GB 47 for 5 yards (S.Tulloch).	
	2-5-GB 47	(:47) (No Huddle, Shotgun) M.Flynn pass short right to J.Finley to DET 46 for 7 yards (J.Durant).	P16
		Timeout #2 by GB at 00:41.	
	1-10-DET 46	(:41) (Shotgun) M.Flynn pass short right to J.Kuhn to DET 39 for 7 yards (J.Durant).	
	2-3-DET 39	(:21) (No Huddle, Shotgun) M.Flynn pass short right to J.Jones to DET 29 for 10 yards (J.Durant).	P17
		Timeout #3 by GB at 00:03.	
	<u>1-10-DET 29</u>	(:02) M.Crosby 47 yard field goal is No Good, Wide Left, Center-B.Goode, Holder-T.Masthay.	

END OF QUARTER		Time	F	irst Do	wns		Effici	encies
	Score	Poss	R	P	$\mathbf{X}$	T	3 Down	4 Down
<b>Detroit Lions</b>	19	8:34	1	8	0	9	2/6	1/1
<b>Green Bay Packers</b>	24	6:26	0	7	1	8	1/2	0/0

Third Ouarter Play By Play 1/1/2012 DET elects to Receive, and GB elects to defend the South goal M.Crosby kicks 71 yards from GB 35 to DET -6. S.Logan, Touchback. Detroit Lions at 15:00 1-10-DET 20 (15:00) (Shotgun) K.Smith left guard to DET 28 for 8 yards (J.Bush, C.Peprah). 2-2-DET 28 (14:27) K.Smith left tackle to DET 29 for 1 yard (A.Hawk). (13:46) S.Logan left end to DET 45 for 16 yards (S.Shields). R14 3-1-DET 29 1-10-DET 45 (12:59) (Shotgun) M.Stafford pass short middle to C.Johnson to GB 25 for 30 yards (T.Williams). P15 (12:19) (No Huddle, Shotgun) M.Stafford pass short left to N.Burleson to GB 18 for 7 yards (T.Williams). 1-10-GB 25 2-3-GB 18 (11:44) (No Huddle, Shotgun) M.Stafford pass short middle intended for N.Burleson INTERCEPTED by J.Bush [D.Bishop] at GB 13. J.Bush to GB 17 for 4 yards (B.Pettigrew). Green Bay Packers at 11:38 1-10-GB 17 (11:38) M.Flynn pass short right to J.Jones to GB 21 for 4 yards (D.Levy, C.Houston). 2-6-GB 21 (11:05) B.Saine left tackle to GB 26 for 5 yards (J.Durant; D.Levy). 3-1-GB 26 (10:25) M.Flynn pass incomplete deep middle to J.Jones. 4-1-GB 26 (10:18) T.Masthay punts 34 yards to DET 40, Center-B.Goode, out of bounds. **Detroit Lions at 10:11** 1-10-DET 40 (10:11) (Shotgun) N.Burleson left end to DET 49 for 9 yards (C.Wilson, S.Shields). PENALTY on DET-D.Raiola, Clipping, 15 yards, enforced at DET 40 - No Play. (9:49) M.Stafford pass deep right to B.Pettigrew to GB 49 for 26 yards (B.Jones). P16 1-25-DET 25 1-10-GB 49 (9:06) (Shotgun) M.Stafford pass short left to N.Burleson to GB 33 for 16 yards (C.Peprah, J.Bush). P17 1-10-GB 33 (8:36) (No Huddle, Shotgun) M.Stafford pass deep middle to C.Johnson to GB 17 for 16 yards (T.Williams). P18 1-10-GB 17 (7:54) (Shotgun) M.Stafford sacked at GB 28 for -11 yards (V.So'oto). PENALTY on GB-E. Walden, Unnecessary Roughness, 14 yards, enforced at GB 28. X19 1-10-GB 14 (7:33) M.Stafford pass short middle to K.Smith to GB 5 for 9 yards (B.Raji). 2-1-GB 5 (6:48) (No Huddle, Shotgun) M.Stafford pass incomplete short left to T.Scheffler (J.Bush). 3-1-GB 5 (6:44) (No Huddle, Shotgun) PENALTY on GB-D.Bishop, Personal Foul, 3 yards, enforced at GB 5 - No Play. X20 Penalty on DET-S.Peterman, False Start, declined. 1-2-GB 2 (6:44) M.Stafford pass short middle to T.Young for 2 yards, TOUCHDOWN. P21 J.Hanson extra point is GOOD, Center-D.Muhlbach, Holder-B.Graham. DET 26 GB 24, 7 plays, 60 yards, 2 penalties, 3:32 drive, 8:21 elapsed J.Hanson kicks 65 yards from DET 35 to GB 0. B.Saine to GB 20 for 20 yards (J.Wendling). Green Bay Packers at 6:39, (1st play from scrimmage 6:35) 1-10-GB 20 (6:35) M.Flynn pass short left to J.Nelson to GB 25 for 5 yards (A.Smith). 2-5-GB 25 (6:01) M.Flynn pass short left to J.Nelson to GB 39 for 14 yards (A.Smith). P18 1-10-GB 39 (5:19) R.Grant right tackle to GB 42 for 3 yards (S.Tulloch, D.Levy). 2-7-GB 42 (4:41) M.Flynn pass deep middle to J.Nelson for 58 yards, TOUCHDOWN [N.Fairley]. P19 M.Crosby extra point is GOOD, Center-B.Goode, Holder-T.Masthay. DET 26 GB 31, 4 plays, 80 yards, 2:07 drive, 10:28 elapsed M.Crosby kicks 72 yards from GB 35 to DET -7. S.Logan, Touchback. Detroit Lions at 4:32 1-10-DET 20 (4:32) K.Smith left guard to DET 24 for 4 yards (A.Hawk). (3:52) (Shotgun) M.Stafford pass deep right to C.Johnson pushed ob at GB 35 for 41 yards (J.Bush). P22 2-6-DET 24 Green Bay challenged the pass completion ruling, and the play was Upheld. (Timeout #1.) 1-10-GB 35 (3:32) (Shotgun) PENALTY on DET-B.Pettigrew, False Start, 5 yards, enforced at GB 35 - No Play. 1-15-GB 40 P23 (3:29) (Shotgun) M.Stafford pass deep right to C.Johnson pushed ob at GB 13 for 27 yards (T.Williams). 1-10-GB 13 (3:00) M.Stafford pass incomplete short middle to B.Pettigrew. 2-10-GB 13 (2:54) (Shotgun) M.Stafford pass short right to B.Pettigrew to GB 5 for 8 yards (T.Williams; M.Burnett). 3-2-GB 5 (2:13) (Shotgun) M.Stafford pass short middle to K.Smith for 5 yards, TOUCHDOWN. P24 TWO-POINT CONVERSION ATTEMPT. M.Stafford pass to T.Scheffler is complete. ATTEMPT SUCCEEDS. DET 34 GB 31, 6 plays, 80 yards, 2:25 drive, 12:53 elapsed J.Hanson kicks 73 yards from DET 35 to GB -8. B.Saine, Touchback. Green Bay Packers at 2:07 1-10-GB 20 (2:07) M.Flynn pass short middle to D.Williams to GB 26 for 6 yards (J.Durant). 2-4-GB 26 (1:30) PENALTY on GB-J.Sitton, False Start, 5 yards, enforced at GB 26 - No Play. 2-9-GB 21 (1:10) B.Saine right tackle to GB 24 for 3 yards (Sa.Hill; D.Levy). (:28) (Shotgun) M.Flynn sacked at GB 16 for -8 yards (N.Suh). 3-6-GB 24 Penalty on GB-E.Dietrich-Smith, Offensive Holding, declined.

2		,	55		0,			
END OF QUARTER		Time	F	irst D	owns		Effici	encies
	Score	Poss	R	P	$\mathbf{X}$	T	3 Down	4 Down
<b>Detroit Lions</b>	34	9:19	1	8	2	11	2/2	0/0
Green Ray Packers	31	5:41	0	2.	0	2.	0/2	0/0

**Fourth Ouarter** Play By Play 1/1/2012 Green Bay Packers continued. 4-14-GB 16 (15:00) T.Masthay punts 51 yards to DET 33, Center-B.Goode. S.Logan to DET 38 for 5 yards (M.Jennings). Detroit Lions at 14:49 1-10-DET 38 (14:49) M.Morris left guard to DET 38 for no gain (D.Bishop). 2-10-DET 38 (14:13) (Shotgun) M.Stafford pass short middle to C.Johnson pushed ob at GB 38 for 24 yards (C.Peprah). P25 1-10-GB 38 (13:45) M.Morris right guard to GB 31 for 7 yards (E.Walden). 2-3-GB 31 (13:03) (Shotgun) M.Stafford pass incomplete short middle to C.Johnson (T.Williams). 3-3-GB 31 (12:59) (Shotgun) M.Stafford pass incomplete short right to T.Young. 4-3-GB 31 (12:54) (Shotgun) M.Stafford pass incomplete short right to B.Pettigrew. Green Bay Packers at 12:50 1-10-GB 31 (12:50) R.Grant right end to GB 37 for 6 yards (S.Tulloch). 2-4-GB 37 (12:14) B.Saine left end to GB 38 for 1 yard (D.Levy). 3-3-GB 38 (11:35) (Shotgun) PENALTY on DET-K. Vanden Bosch, Encroachment, 5 yards, enforced at GB 38 - No Play. X20 1-10-GB 43 (11:15) B.Saine left tackle to GB 48 for 5 yards (N.Fairley; S.Tulloch). (10:33) M.Flynn sacked at GB 39 for -9 yards (K.Vanden Bosch). 2-5-GB 48 PENALTY on DET-D.Levy, Defensive Holding, 5 yards, enforced at GB 48 - No Play. X2.1 1-10-DET 47 (10:14) B.Saine to DET 37 for 10 yards (A.Spievey). R22 Timeout #2 by GB at 09:27. (9:27) J.Kuhn left tackle to DET 34 for 3 yards (L.Jackson). 1-10-DET 37 2-7-DET 34 (8:46) B.Saine left guard to DET 35 for -1 yards (D.Levy). Penalty on GB-M.Newhouse, Illegal Formation, declined. 3-8-DET 35 (8:18) (Shotgun) M.Flynn pass short middle to D.Driver for 35 yards, TOUCHDOWN. P23 M.Crosby extra point is GOOD, Center-B.Goode, Holder-T.Masthay. DET 34 GB 38, 7 plays, 69 yards, 2 penalties, 4:40 drive, 6:50 elapsed M.Crosby kicks 73 yards from GB 35 to DET -8. S.Logan, Touchback. **Detroit Lions at 8:10** 1-10-DET 20 (8:10) PENALTY on DET-B.Pettigrew, False Start, 5 yards, enforced at DET 20 - No Play. 1-15-DET 15 (8:10) (Shotgun) M.Stafford sacked at DET 8 for -7 yards (B.Jones). 2-22-DET 8 (7:38) (Shotgun) M.Stafford pass incomplete deep right to C.Johnson (T.Williams). 3-22-DET 8 (7:30) (Shotgun) M.Stafford pass incomplete short middle to K.Smith. 4-22-DET 8 (7:25) B.Graham punts 45 yards to GB 47, Center-D.Muhlbach, fair catch by J.Nelson. Green Bay Packers at 7:17 1-10-GB 47 (7:17) B.Saine left end to GB 46 for -1 yards (K.Vanden Bosch). 2-11-GB 46 (6:39) M.Flynn pass short middle to B.Saine to DET 49 for 5 yards (S.Tulloch, J.Durant). 3-6-DET 49 (6:39) (Shotgun) PENALTY on GB-M.Newhouse, False Start, 5 yards, enforced at DET 49 - No Play. 3-11-GB 46 (5:37) (Shotgun) M.Flynn sacked at GB 45 for -1 yards (W.Young). 4-12-GB 45 (5:09) T.Masthay punts 48 yards to DET 7, Center-B.Goode, fair catch by S.Logan. Detroit Lions at 5:01 1-10-DET 7 (5:01) (Shotgun) M.Stafford pass short middle to T.Young to DET 11 for 4 yards (S.Shields). 2-6-DET 11 (4:36) (No Huddle, Shotgun) M.Stafford pass deep middle to B.Pettigrew to DET 33 for 22 yards (D.Bishop). P26 1-10-DET 33 (4:06) (No Huddle, Shotgun) M.Stafford pass short middle to N.Burleson to DET 36 for 3 yards (D.Bishop, C.Peprah). 2-7-DET 36 (3:37) (No Huddle, Shotgun) M.Stafford pass incomplete deep right to C.Johnson. PENALTY on GB-T. Williams, Defensive Pass Interference, 36 yards, enforced at DET 36 - No Play. X27 Penalty on GB-V.So'oto, Defensive Offside, declined. (3:31) (Shotgun) M.Stafford pass deep middle to T.Scheffler to GB 2 for 26 yards (S.Shields). P28 1-10-GB 28 <u>1-2-GB 2</u> (2:53) (No Huddle) M.Stafford pass incomplete short left to C.Johnson. PENALTY on DET-C. Johnson, Offensive Pass Interference, 10 yards, enforced at GB 2 - No Play. 1-12-GB 12 (2:49) (Shotgun) M.Stafford pass incomplete short left to T.Scheffler. 2-12-GB 12 P29 (2:44) (Shotgun) M.Stafford pass short middle to T.Scheffler for 12 yards, TOUCHDOWN. J.Hanson extra point is GOOD, Center-D.Muhlbach, Holder-B.Graham. DET 41 GB 38, 6 plays, 93 yards, 1 penalty, 2:22 drive, 12:21 elapsed J.Hanson kicks 65 yards from DET 35 to end zone, Touchback. Green Bay Packers at 2:39 P24 1-10-GB 20 (2:39) (Shotgun) M.Flynn pass deep middle to J.Jones to GB 36 for 16 yards (E.Wright). (2:17) (No Huddle, Shotgun) M.Flynn pass short middle to B.Saine to GB 43 for 7 yards (D.Levy). 1-10-GB 36 Two-Minute Warning 2-3-GB 43 (2:00) (Shotgun) M.Flynn pass incomplete short right to J.Nelson. 3-3-GB 43 (1:56) (Shotgun) PENALTY on DET-N.Suh, Encroachment, 5 yards, enforced at GB 43 - No Play. X25 1-10-GB 48 (1:56) (Shotgun) M.Flynn pass incomplete short middle to J.Nelson (B.McDonald). (1:52) (Shotgun) M.Flynn pass short middle to J.Nelson to DET 46 for 6 yards (B.McDonald). 2-10-GB 48 3-4-DET 46 (1:25) (Shotgun) M.Flynn pass deep right to J.Jones pushed ob at DET 6 for 40 yards (C.Houston). P26 (1:19) J.Kuhn right guard to DET 4 for 2 yards (K.Vanden Bosch). 1-6-DET 6 Timeout #1 by DET at 01:13.

(1:13) M.Flynn pass short right to J.Finley for 4 yards, TOUCHDOWN.

M.Crosby extra point is GOOD, Center-B.Goode, Holder-T.Masthay.

P27

2-4-DET 4

# Detroit Lions vs Green Bay Packers at Lambeau Field

#### DET 41 GB 45, 8 plays, 80 yards, 1 penalty, 1:29 drive, 13:50 elapsed

 $M.Crosby\ kicks\ 65\ yards\ from\ GB\ 35\ to\ end\ zone,\ Touchback.$ 

#### **Detroit Lions at 1:10**

Jetroit Lions at	1:10	
1-10-DET 20	(1:10) (Shotgun) M.Stafford pass short middle to C.Johnson to DET 32 for 12 yards (C.Peprah).	P30
1-10-DET 32	(:47) (No Huddle, Shotgun) M.Stafford pass short middle to K.Smith pushed ob at DET 42 for 10 yards (P.Lee).	P31
1-10-DET 42	(:40) (Shotgun) M.Stafford pass deep middle to C.Johnson to GB 37 for 21 yards (C.Peprah).	P32
	Timeout #2 by DET at 00:33.	
1-10-GB 37	(:33) (Shotgun) M.Stafford pass deep left intended for N.Burleson INTERCEPTED by S.Shields at GB 20. S.Shields	S
	to GB 22 for 2 yards (N.Burleson).	

# Green Bay Packers at 0:25

1-10-GB 22 (:25) M.Flynn kneels to GB 21 for -1 yards.

END OF QUARTER		Time	First Downs				Efficiencies			
	Score	Poss	R	P	$\mathbf{X}$	T	3 Down	4 Down		
<b>Detroit Lions</b>	41	5:59	0	7	1	8	0/2	0/1		
Green Bay Packers	45	9:01	1	4	3	8	2/3	0/0		

# **Miscellaneous Statistics Report**

#### Detroit Lions vs Green Bay Packers 1/1/2012 at Lambeau Field

Tan I	onaest	Dlave	for	Detroi	t Lions
i en l	Jonaesi	PIAVS	101	Deuo	L LIUIIS

Yards (	Qtr	Play Start	Play Description
41	3	2-6-DET 24	(3:52) (Shotgun) M.Stafford pass deep right to C.Johnson pushed ob at GB 35 for 41 yards (J.Bush). Green Bay challenged the pass completion ruling, and the play was Upheld. (Timeout #1.)
30	3	1-10-DET 45	(12:59) (Shotgun) M.Stafford pass short middle to C.Johnson to GB 25 for 30 yards (T.Williams).
27	3	1-15-GB 40	(3:29) (Shotgun) M.Stafford pass deep right to C.Johnson pushed ob at GB 13 for 27 yards (T.Williams).
26	3	1-25-DET 25	(9:49) M.Stafford pass deep right to B.Pettigrew to GB 49 for 26 yards (B.Jones).
26	4	1-10-GB 28	(3:31) (Shotgun) M.Stafford pass deep middle to T.Scheffler to GB 2 for 26 yards (S.Shields).
24	2	1-10-DET 23	(3:31) (Shotgun) M.Stafford pass short middle to B.Pettigrew to DET 47 for 24 yards (C.Peprah, M.Burnett).
24	4	2-10-DET 38	(14:13) (Shotgun) M.Stafford pass short middle to C.Johnson pushed ob at GB 38 for 24 yards (C.Peprah).
23	2	1-10-GB 38	(7:18) M.Stafford pass deep left to C.Johnson to GB 15 for 23 yards (C.Peprah, T.Williams).
22	4	2-6-DET 11	(4:36) (No Huddle, Shotgun) M.Stafford pass deep middle to B.Pettigrew to DET 33 for 22 yards (D.Bishop).
21	1	1-10-DET 20	(5:55) M.Stafford pass deep right to B.Pettigrew to DET 41 for 21 yards (M.Burnett).

# Ten Longest Plays for Green Bay Packers

**Touchdown Scoring Information** 

GB R.Grant

Yards Qtr Play Start		Play Start	Play Description
80	2	2-10-GB 20	(8:13) (Shotgun) M.Flynn pass short middle to R.Grant for 80 yards, TOUCHDOWN [D.Levy]. PENALTY on GB-R.Grant, Unsportsmanlike Conduct, 15 yards, enforced between downs.
58	3	2-7-GB 42	(4:41) M.Flynn pass deep middle to J.Nelson for 58 yards, TOUCHDOWN [N.Fairley].
40	4	3-4-DET 46	(1:25) (Shotgun) M.Flynn pass deep right to J.Jones pushed ob at DET 6 for 40 yards (C.Houston).
36	2	1-10-DET 36	(3:43) (Shotgun) M.Flynn pass deep left to J.Nelson for 36 yards, TOUCHDOWN. Penalty on DET-A.Fluellen, Defensive Offside, declined.
35	4	3-8-DET 35	(8:18) (Shotgun) M.Flynn pass short middle to D.Driver for 35 yards, TOUCHDOWN.
18	1	3-6-GB 46	(9:50) (Shotgun) M.Flynn pass deep left to J.Nelson pushed ob at DET 36 for 18 yards (A.Smith) [C.Avril].
17	1	1-10-GB 20	(15:00) M.Flynn pass short right to D.Driver pushed ob at GB 37 for 17 yards (A.Smith).
16	2	3-4-GB 27	(4:26) (Shotgun) M.Flynn pass short middle to J.Finley to GB 43 for 16 yards (A.Spievey).
16	4	1-10-GB 20	(2:39) (Shotgun) M.Flynn pass deep middle to J.Jones to GB 36 for 16 yards (E.Wright).
14	3	2-5-GB 25	(6:01) M.Flynn pass short left to J.Nelson to GB 39 for 14 yards (A.Smith).

VISITOR:	Detroit Lions					5		0		0					
HOME:	Green Bay Packers					6		0		0					
Player Scor	ing Information														
Club Playe	er	TD R	Rush TD	Rec TD	KO I TD	Punt TD	Int TD	Fum TD	Misc TD	FG	XP I	2Pt Rush		Sfty P	oints
DET T.You	ing	0	0	2	0	0	0	0	0	0	0	0	0	0	12
DET T.Sche	effler	0	0	1	0	0	0	0	0	0	0	0	1	0	8
DET J.Hans	son	0	0	0	0	0	0	0	0	1	4	0	0	0	7
DET C.Johr	nson	0	0	1	0	0	0	0	0	0	0	0	0	0	6
DET K.Smi	th	0	0	1	0	0	0	0	0	0	0	0	0	0	6
GB J.Nels	son	0	0	3	0	0	0	0	0	0	0	0	0	0	18
GB M.Cro	sby	0	0	0	0	0	0	0	0	1	6	0	0	0	9
GB J.Finle	еу	0	0	1	0	0	0	0	0	0	0	0	0	0	6
GB D.Driv	ver .	0	0	1	0	0	0	0	0	0	0	0	0	0	6

Possession Detail	First Half Second Half		Game			
	Visitor	Home	Visitor	Home	Visitor	Home
Largest Lead	9	5	3	5	9	5
Drives Leading	2	3	1	3	3	6
Time of Possession Leading	3:03	3:52	1:59	4:08	5:02	8:00
Largest Deficit	-5	-9	-5	-3	-5	-9
Drives Trailing	5	5	6	4	11	9
Time of Possession Trailing	8:50	12:15	13:19	10:34	22:09	22:49
Times Score Tied Up		0		0		0
Lead Changes		6		6		12



#### 55 Desmond Bishop, LB, 5th Year, California

**2011 Season:** Entrenched starter at the 'Mack' ILB position, opened the first 11 games before suffering a calf injury at Detroit in Week 12, then sitting out Weeks 13-15...Was named an alternate to the Pro Bowl in this his first full season as a starter, after leading the team in tackles with 142 stops (109 solo), setting a new career high with five sacks, and also adding two forced fumbles and two passes defensed...Led or tied for the team lead in tackles in nine of the 13 games that he appeared in.

- ▶vs. New Orleans Saints (9/8): Placed second on the defense with 11 tackles (all solo) and was also credited with a QB hit...Stopped RB Mark Ingram for no gain on a third-and-1 late in the third quarter...Came in unblocked behind DE Jarius Wynn, meeting Ingram at the line of scrimmage...New Orleans turned the ball over on downs on the ensuing play.
- ▶at Carolina Panthers (9/18): Led the defense with 12 tackles (nine solo) and was credited with his fifth career sack when he touched QB Cam Newton down for a 13-yard loss in the second quarter...Ran a cross blitz with fellow LB A.J. Hawk and came free outside the right tackle...LB Clay Matthews had the initial pressure on Newton, who spun away but went down before being hit by Bishop...Also contributed to a red-zone defense that allowed just two TDs in six trips during the game...Stopped RB Jonathan Stewart after a 3-yard catch to the Green Bay 2-yard line on third down early in the first quarter to force a FG...Game marked the eighth double-digit tackle outing of his career.
- ▶at Chicago Bears (9/25): Led the team in tackles with seven (five solo, one for loss), and helped key a run defense that allowed just 13 net yards on the afternoon...Shot between C and RG to help Matthews drop RB Matt Forté for a loss of a yard early in the first quarter...Solo tackle for loss was credited when he hit Forté in the backfield in a goal-line situation later in the second quarter...On the play, again filled a large hole between C and RG, wrapping up Forté at the Green Bay 4-yard line.
- ▶vs. Denver Broncos (10/2): Led the way with a season-high 13 tackles (11 solo), a sack and a key forced fumble in the Packers' 49-23 defeat of Denver...Forced fumble came in the third quarter deep inside Green Bay territory when he missed a jam at the line on Daniel Fells and was trailing the TE down the seam...Gave up a completion but caught up in time to make the tackle and strip the ball from behind; fumble was recovered by S Morgan Burnett...The offense drove 86 yards in five plays for a TD, extending the lead to 42-17...Second sack of the season came on Denver's next possession when he ran a cross blitz with Hawk and dropped QB Kyle Orton for an 8-yard loss after he'd stepped up in the pocket to avoid Matthews...Also made a successful denial of Denver's two-point conversion attempt late in the fourth quarter...Shot through the line of scrimmage and dropped RB Knowshon Moreno in the backfield to thwart the attempt and keep the score at 49-23.
- ▶at Atlanta Falcons (10/9): Paced the defense in tackles for the fourth consecutive week with nine stops (seven solo, two for loss) and his career-high tying third sack of the season...First tackle for loss came on the Falcons' opening drive when he shot through RG and RT and dropped RB Michael Turner in the backfield for a 2-yard loss...Also stopped Turner twice for no gains at the line of scrimmage...Sack came on a first-and-10 in the fourth quarter with Atlanta driving at the Green Bay 29-yard line... On the play, delayed his rush and then surged past LT Sam Baker, who had collapsed in to help block NT B.J. Raji, and dropped QB Matt Ryan for an 11-yard loss...Forced the Falcons into a second-and-21 and Ryan was intercepted on the next play by S Charlie Peprah.
- ▶vs. St. Louis Rams (10/16): Recorded a career-high 20 tackles (15 solo) for a defense that did not allow a TD for the first time in 2011...Was awarded a defensive game ball after posting the highest tackle total by a Green Bay player since Hawk tallied 20 at Seattle on Nov. 27, 2006...One of his stops came on a third-down play on the first drive of the second half when he corraled physical RB Steven Jackson after a short completion to force a punt...Helped key a red-zone defense that kept the Rams from scoring on three trips inside the 20 en route to a 24-3 Packers win.
- ▶at Minnesota Vikings (10/23): Led the defense with 12 tackles (11 solo, one for loss)...Tackle for loss came on the game's opening drive when he shot

through the line to drop RB Adrian Peterson for a 1-yard loss on first-and-goal from the 1-yard line.

- ▶at San Diego Chargers (11/6): Finished with a team-high 10 tackles (six solo, one for loss), his career-high fourth sack, and a pass defensed...Credited with a pass defensed after running in coverage with TE Antonio Gates down the seam and deflecting a pass that was intercepted by S Charlie Peprah and utimately returned 40 yards for a TD to give Green Bay it's first lead, 14-7...Set a new single-season career high for himself with his 9-yard sack of QB Philip Rivers early in the fourth quarter...On the play, lined up outside of Matthews on the left edge of the defensive front and used an outside rush, ripping through and turning past RT Jeromey Clary to drop Rivers in the backfield for the Packers' second sack of the game.
- ▶vs. Minnesota Vikings (11/14): Led the defense with 12 tackles (eight solo, one for loss), also recording a sack and a pass defensed...Fifth sack of the season came late in the third quarter when he blitzed off the left edge outside of Matthews...Sped past RT Phil Loadholt and then barrled through Peterson to nail QB Christian Ponder for an 8-yard loss, forcing a third-and-long on a drive that resulted in a turnover on downs two plays later.
- ▶vs. Tampa Bay Buccaneers (11/20): Tied for the team lead with nine tackles (all solo, two for loss)...First tackle for loss came in the second quarter when he shot through C and RG and combined with DT Howard Green to drop RB LeGarrette Blount for a 3-yard loss...Second TFL came when he fought off a block by FB Erik Lorig and corraled Blount for a 1-yard loss in the third quarter.
- ►at Detroit Lions (11/24): Started the game and recorded four tackles (two solo) in the earlygoing, but suffered a calf injury late in the first quarter and did not return.
- ►at New York Giants (12/4): Was held out of practice throughout the week with the calf injury and landed on the gameday inactive list for the first time since Week 2 of 2010.
- ▶vs. Oakland Raiders (12/11): Inactive (calf).
- ▶at Kansas City Chiefs (12/18): Inactive (calf).
- ▶vs. Chicago Bears (12/25): Returned to the starting lineup and finished as the team's leading tackler, making 15 stops (nine solo, one for loss)... Made a no-gain stop of RB Kahlil Bell on a second-down play in the first quarter when he shot past C Roberto Garza and met the RB at the line of scrimmage...Tackle for loss came on the opening drive of the second half when he chased Bell to the sideline and knocked him out of bounds for a 2-yard loss.
- ▶vs. Detroit Lions (1/1): Finished with eight tackles (six solo) and his second forced fumble of the season...On the turnover play, reversed course from what was an upfield rush on a blitz and hustled back to put a jarring hit on RB Kevin Smith at the Green Bay 36-yard line...Knocked the ball loose and it was recovered by Burnett, who returned it 15 yards and set up a drive that would result in a TD seven plays later...Also helped create another turnover early in the third quarter when he ran a cross blitz with Hawk and rushed QB Matthew Stafford into a throw that was intercepted by CB Jarrett Bush...On Detroit's next offensive snap, drew a 15-yard clipping penalty on C Dominic Raiola when he came up to stop WR Nate Burleson on an end-around in the backfield and the offensive lineman dove into his left leg.

#### 75 Bryan Bulaga, T, 2nd Year, Iowa

- **2011 Season:** Second-year man who exited training camp as the unquestioned starter at RT after opening the final 12 games of his rookie season and all of the postseason contests there in 2010...Started each of the first three games of 2011 before suffering a knee injury at Chicago in Week 3 and landing on the inactive list for the first time in his career vs. Denver and at Atlanta in Weeks 4 and 5...Returned to the starting lineup at his familiar RT position in Week 6, having rehabilitated the injury... Sustained a sprain around his kneecap at Kansas City in Week 15 and was also inactive for the team's final two games against Chicago and Detroit in Weeks 16-17.
- ▶vs. New Orleans Saints (9/8): Started at RT for an offense that generated 399 yards of offense and five scoring drives in the season opener... Offensive

line yielded just two sacks in 37 dropbacks and neither was charged to him...On James Starks' 17-yard TD run late in the second quarter, sealed the backside with a sound block on his former college teammate, DT Mitch King.

- ▶at Carolina Panthers (9/18): Sound in protection once again as the unit helped the offense to a 400-yard, 30-point outing, while only yielding one sack and not surrendering any turnovers in 52 plays...Made a great drive block on Starks' game-long 40-yard rush in the third quarter, pushing DE Greg Hardy wide to the right away from the line of scrimmage.
- ►at Chicago Bears (9/25): Started the game, but suffered a knee injury on the offense's second drive in the first quarter and did not return.
- ▶vs. Denver Broncos (10/2): Inactive after missing the practice week due to a knee sprain suffered at Chicago the week prior, the first game he's missed in his young career.
- ▶at Atlanta Falcons (10/9): Inactive (knee).
- ▶vs. St. Louis Rams (10/16): Returned to the starting lineup at RT after missing the first two games of his young career with a knee injury and helped Rodgers to another 300-yard/three TD passing day...Showed few signs of rust and had a strong outing, matched against St. Louis DE Chris Long for most of the game...Blocked out of Long on Rodgers' 35-yard play-action bootleg TD pass to WR James Jones early in the second quarter on what was a run-fake to his side...Withstood a strong bull-rush from Long, allowing Rodgers to escape to his left to find WR Donald Driver for a 7-yard TD just before halftime that put the Packers ahead 24-0.
- ▶at Minnesota Vikings (10/23): Helped block for another prolific passing performance by Rodgers, one that saw him net 335 yards and three TDs through the air, en route to posting the second-highest QB rating of his career (146.5)...Found himself matched regularly against emerging pass rusher DE Brian Robison, holding him to just two tackles and no sacks during the game...Was an integral part of a the "four-minute" situational drive at the end of the fourth guarter that allowed Starks to pound out 55 rushing yards on six carries to burn the final 2:30 off the clock...On the series, Starks gashed the Vikings' front for runs of 15, 20 and 13 yards...On the first play of the drive, Bulaga and Sitton worked cohesively to step out on a cross blitz by LBs E.J. Henderson and Chad Greenway, allowing Starks to power forward for 15 yards...Two plays later, drove Robison well to the outside, allowing Starks to motor around right end for a pickup of 20...On the 13-yard run that converted a third-and-7 and allowed the Packers to kneel on the ball, he blocked down on DT Kevin Williams, putting him on the turf as Starks surged through a hole in the right side of the line.
- ▶at San Diego Chargers (11/6): Part of an offense that had an efficient day, putting together five scoring drives that netted 31 points, despite only having eight true possessions...Consistent protection allowed Rodgers to set a single-season NFL record by recording his eighth consecutive passer rating higher than 110 (145.8) and also become the first QB in league history to throw for 2,600 yards and 24 TDs in the first eight games of a season.
- ▶vs. Minnesota Vikings (11/14): Helped protect for yet another productive outing that saw Rodgers complete 23-of-30 for 250 yards and four TDs with no INTs...Was again matched regularly against Robison, who he shut out of the sack column and limited to just two tackles (one solo)...Offense reeled off six scoring drives, including four consecutive that resulted in TDs to open the second half, putting the game out of reach.
- ▶vs. Tampa Bay Buccaneers (11/20): Started as part of an offense that yielded five TD drives and surrendered just two sacks, the lowest total allowed since Week 6 vs. St. Louis...Got out to the second level and made an excellent drive block on LB Quincy Black, helping to create the lane used by Starks on his game-long 20-yard run in the fourth quarter.
- ▶at Detroit Lions (11/24): Helped silence one of the most talented defensive lines in the league, as the Packers limited the Lions front four to just one sack en route to another 300-yard passing day for Rodgers...Matched regularly against DE Cliff Avril, who he helped hold to just two tackles... Maintained good protection against DT Andre Fluellen on Rodgers' 24-yard completion to WR James Jones in the fourth quarter.
- ▶at New York Giants (12/4): Held up proficiently in protection once again, facing a host of different Giants defensive linemen throughout the game... Helped Rodgers complete 28-of-46 passes for 369 yards and four TDs, setting new single-season franchise records for 300-yard games (eight)

and three-plus TD passes (nine)...Maintained outstanding protection as the lone one-on-one blocker against a three-man rush on a prolonged play that ended with Rodgers' 7-yard TD pass to WR Donald Driver in the fourth quarter.

- ▶vs. Oakland Raiders (12/11): Matched regularly against powerful DE Lamarr Houston, and helped pave the way for another 390-yard offensive output that featured eight scoring drives (four TD, four FG)...Offense also equaled its season-high through the first 13 games with 136 rushing yards on 24 carries (5.7 avg.)...Game saw Rodgers become just the second QB in NFL history to throw for at least two TDs in each of the first 13 games of a season and his 37-yard second-quarter TD strike to Nelson gave him 39 for the season, tying the single-season franchise record.
- ►at Kansas City Chiefs (12/18): Started the game, but suffered a knee sprain early in the second half and did not return.
- ▶vs. Chicago Bears (12/25): Inactive (knee).
- ▶vs. Detroit Lions (1/1): Inactive (knee).

# 42 Morgan Burnett, S, 2nd Year, Georgia Tech

**2011 Season:** Second-year safety who reclaimed his starting SS position during 2011 training camp after missing the final 12 games and playoffs of 2010 with a season-ending knee injury suffered Oct. 3 vs. Detroit... Shifted to FS this season following a season-ending neck injury to Nick Collins and joined NT B.J. Raji as the only two defensive players to start all 16 games during the regular season...Finished the season ranked No. 2 on the team with 107 tackles (83 solo)...Had 14 passes defensed in addition to a career-high three INTs...Also posted two forced fumbles, two recovered fumbles and his first career sack.

▶vs. New Orleans Saints (9/8): Started his first regular-season game since Week 4 of 2010 and picked up where he left off, posting a career-high and team-leading 14 tackles (nine solo) from the SS position...Most critical tackle came on the game's final play at the goal line when he came over the top of the first wave of defenders and teamed with LB Clay Matthews to stop RB Mark Ingram from advancing as time expired, preserving the win. ▶at Carolina Panthers (9/18): Showed his dynamic array of skills throughout the game, finishing with three tackles (all solo), a sack, a forced fumble and his second career INT...Punched the ball out from WR Steve Smith following a 25-yard gain off of a deep-in in the third quarter...Pursued Smith to the sideline and when the WR tried to switch the ball to his outside hand, Burnett dislodged it forward where it was recovered by Woodson...On the following possession, made his second career INT on an overthrown ball by former Atlanta high school foe QB Cam Newton... Was in a deep zone behind WR Legedu Naanee who was running to the post when the ball sailed beyond his hands and Burnett dove at the Carolina 49 to pick it off...First career sack game on a third down near the goal line when his coverage responsibility, TE Greg Olsen, stayed in to block and he chased a rolling Newton to the right sideline, dropping him for a 3-yard loss... The Panthers would turn the ball over on downs following the ensuing fourth-down play...Became the first Packers defender since Woodson on 11/26/09 at Detroit to record a sack, INT and caused fumble in the same

▶at Chicago Bears (9/25): Led the secondary and placed second on the defense with six tackles (all solo) and two passes defensed, also posting the first two-INT game of his young career and tied for the NFL lead when he collected his second and third picks of the season...Flashed his impressive range on the first INT with 4:21 remaining in the first quarter when he came from the hashes to haul in a deep QB Jay Cutler pass intended for WR Roy Williams along the Chicago sideline...Williams had gotten behind CB Tramon Williams following a double-move and would have had a long gain had Burnett misplayed the throw or been late to arrive...The second INT came early in the fourth quarter when he was in a zone coverage, with depth behind Williams, who was running to the post...Cutler sailed the throw and though he was running to his right, he reached back high and to his left to secure the ball before being tackled...With the two INTs, became the first Packer since S Chuck Cecil in 1988 to record four INTs in his first seven NFL games...Also teamed with Woodson to become the first Packers teammates to register two-INT games in back-to-back weeks since Cecil and CB Ron Pitts did so in Weeks 5 and 6 in 1988.

- ▶vs. Denver Broncos (10/2): Tallied five tackles (four solo), his first career fumble recovery and a pass defensed against the Broncos...Picked up a fumble forced by LB Desmond Bishop inside the Packers' 5-yard line in the third quarter...Returned it 10 yards and the offense went 86 yards in five plays for a TD to push the lead to 42-17...Made an excellent pre-snap read on a third down inside the red zone in the first quarter when he noticed WR Eric Decker motioning into a stack formation on the right side of the formation...Burst forward to drop the WR after a 1-yard gain to force a FG...Also nearly made another INT when he jumped a route intended for WR Brandon Lloyd, dove to get his hands on the ball, breaking up the play, but could not hang on.
- ►at Atlanta Falcons (10/9): Placed second in the secondary with seven tackles (five solo) and helped limit Atlanta's dynamic pass offense to just 167 yards on 31 attempts...Helped provide coverage over the top on the explosive WR tandem of Julio Jones and Roddy White who combined for just seven catches and 66 yards (9.4 avg.) during the game.
- ▶vs. St. Louis Rams (10/16): Suffered a fracture in his right hand at practice during the week and played the game with a club cast...Still managed to place third on the defense with 10 tackles (five solo) and his second forced fumble of the season...Lowered his shoulder into the back of RB Steven Jackson on a fourth-quarter carry, jarring the ball loose on impact, though it was recovered by St. Louis...Was given the weekly "Big Hit" award for a shot he put on RB Cadillac Williams after a 1-yard completion two plays later in the fourth quarter, when he put a punishing hit on the back in the left flat.
- ▶at Minnesota Vikings (10/23): Finished with four tackles (three solo).
- ►at San Diego Chargers (11/6): Played his third consecutive game with the club cast and was limited to two tackles (one solo) and a pass defensed... Broke up a first-quarter pass intended for Pro Bowl TE Antonio Gates when he drilled him the back, jarring the ball loose, where it was nearly intercepted by Woodson on the Chargers' second drive of the game.
- ▶vs. Minnesota Vikings (11/14): Posted five tackles (three solo) and a pass defensed as part of a secondary that limited QB Christian Ponder to just 190 passing yards and a 52.3 QB rating, the lowest by a Packers opponent through nine games.
- ►vs. Tampa Bay Buccaneers (11/20): Ranked third on the defense with seven tackles (six solo).
- ▶at Detroit Lions (11/24): Played with a less restrictive cast on his hand for the first time and led the secondary with six tackles (all solo), helping to limit the Lions' explosive passing game to just 178 yards in the first three quarters, while the Packers mounted a 24-0 lead.
- ►at New York Giants (12/4): Finished with six tackles (all solo) and a careerhigh three passes defensed...One pass defensed came when he closed hard to break up a second-quarter throw from QB Eli Manning on a crossing route to WR Victor Cruz.
- ►vs. Oakland Raiders (12/11): Led the secondary with 10 tackles (nine solo) and tallied a pass defensed...Also made a third-down stop on a shallow crossing route by WR Darrius Heyward-Bey, coming up to corral the speedy receiver after just a 2-yard gain, forcing a punt.
- ►at Kansas City Chiefs (12/18): Finished with four tackles (all solo), a pass defensed and a QB hit.
- ▶vs. Chicago Bears (12/25): Tallied eight tackles (five solo).
- ▶vs. Detroit Lions (1/1): Made six tackles (five solo), added two passes defensed, and made his second fumble recovery of the season...Was involved in his fifth turnover play of the season when he picked up a fumble caused by Bishop in the first quarter and returned it 15 yards...The Green Bay offense would score a TD seven plays later.

# 24 Jarrett Bush, CB/S, 6th Year, Utah State

**2011 Season:** Versatile, aggressive defender and core special teams player who contributed in both areas in the 2011 regular season... Appeared in every game with two starts, playing most extensively at Carolina (Sept. 18), at Minnesota (Oct. 23) and vs. Detroit (Jan. 1) when the team was without one of its top three CBs...For the season, totaled 21 tackles (14 solo), and set new career highs with two INTs, 1½ sacks, and a career-high tying eight passes defensed...Also tied for the team lead with 12 tackles on the coverage units.

- ▶vs. New Orleans Saints (9/8): Played as the team's fourth CB and also on special teams...Saw extended action in the final four minutes of the fourth quarter when starter Tramon Williams suffered a shoulder injury and did not return...Posted one solo tackle and a pass defensed and was credited with his first career sack when he split one with LB A.J. Hawk on New Orleans' first drive of the fourth quarter...Sack came out of the 6-DB 'Bat' formation, when he blitzed from the slot and came through unblocked between LT Jermon Bushrod and LG Carl Nicks...Hawk came in behind him and the two dropped QB Drew Brees for a 10-yard loss, forcing a punt... Came in as an injury replacement for Williams later in the fourth and was tested on his first play...Covered WR Devery Henderson one-on-one on a corner route and made a good play on the ball when he turned and broke up the Brees pass in the end zone...Had one of the key blocks on WR Randall Cobb's NFL record-tying 108-yard KR-TD when he teamed with TE Andrew Quarless to combination block DE Junior Galette and maintained the play long enough to get Cobb into the open field...Also nearly downed a P Tim Masthay punt at the 1-yard line late in the fourth quarter, but officials determined his foot was touching the goal line when he caught the ball and ruled it a touchback.
- ▶at Carolina Panthers (9/18): Saw extended action as the nickel CB in the absence of regular starter Tramon Williams (shoulder) and recorded a career-high seven tackles (six solo) and a pass defensed during the game...Pass break-up came when he closed swiftly and batted away QB Cam Newton's pass intended for TE Greg Olsen on a quick-out in the second quarter...Also played with a continued physicality near the line of scrimmage, including a run play where he fought off a block by Olsen and dropped RB DeAngelo Williams after just a 1-yard gain in the third quarter. ▶at Chicago Bears (9/25): Appeared on seven snaps on defense, but made them count, recording the first full sack of his career and a pass defensed in his limited scrimmage action...Pass defensed came when he was in coverage of WR Dane Sanzenbacher near the goal line...Ran with the WR toward the sideline and was in position to deflect the ball when it was thrown behind the WR by QB Jay Cutler, nearly intercepting it...Sack came on a second down with 3:10 remaining in the fourth guarter when he blitzed from the right slot...Knifed his way to the inside, fighting off blocks by both RB Matt Forté and RT Frank Omiyale, closing as Cutler stepped up in the pocket to take him down for an 8-yard loss...The Bears turned it over on downs two plays later, ending any threat of a comeback in what was a 27-17 victory.
- ▶vs. Denver Broncos (10/2): Played sparingly on defense and did not record any statistics...Also was limited on special teams as the game featured a combined three punts between the two teams...Was part of the surprise onside kick that the Packers recovered late in the first quarter, helping TE Tom Crabtree wall off LB Nate Irving to allow WR Jordy Nelson time to secure the ball and seize the possession that ultimately resulted in a Green Bay TD.
- ▶at Atlanta Falcons (10/9): Appeared on defense briefly as part of the dime package, but recorded his first INT of the season on Atlanta's final drive of the fourth quarter when he picked off QB Matt Ryan...Collected the ball after it was slightly overthrown and had hit off of the hands of WR Roddy White...Made a career-long 30-yard return before going to the ground to close out the 25-14 comeback win for Green Bay.
- ►vs. St. Louis Rams (10/16): Came on in relief of injured CB Sam Shields, who left the game late in the third quarter with a concussion...Appeared on 18 defensive plays in the fourth quarter, registering three solo tackles and helping to keep St. Louis from scoring a TD in the 24-3 victory.
- ▶at Minnesota Vikings (10/23): Saw extensive playing time, making his first start of the season and first since Oct. 3, 2010 vs. Detroit, serving as the team's nickel corner in the absence of Shields (concussion), and finished with two tackles (both solo) and two passes defensed...First pass defensed came on the Vikings' third drive of the game when he broke on an out pattern by Michael Jenkins and dove in front of the WR to knock the ball away...Second one came on a third-down stop early in the fourth quarter, when he broke up a pass intended for WR Michael Jenkins in the end zone to force Minnesota into a FG attempt...Made an outstanding play as a gunner on the punt-coverage team late in the fourth quarter to help down a Masthay kick deep inside Minnesota territory...Beat a double team

at the line of scrimmage and raced down the field to catch up to the ball that was rolling quickly toward the end zone...Got in front of it to slap the ball back and away from the goal line, allowing CB Pat Lee to down it at the Minnesota 2-yard line, where they were faced with going the length of the field and were ultimately forced to punt.

- ▶at San Diego Chargers (11/6): Appeared briefly on defense and on special teams but did not record any statistics.
- ▶vs. Minnesota Vikings (11/14): Saw increased playing time with the defense employing its dime package on several passing downs...Defense limited Minnesota to just 16-of-34 passing for 190 yards and an INT, the lowest opponent QB rating (52.3) in the season's first nine games...Also saw his normal action on special teams where he drew the difficult assignment of blocking Minnesota DE Everson Griffen, who serves as a gunner on the Vikings' punt coverage team...Steered Griffen just enough to help create the lane used by WR Randall Cobb at the beginning of his 80-yard punt return TD early in the first quarter.
- ▶vs. Tampa Bay Buccaneers (11/20): Saw time both on defense and special teams but did not record any statistics...Had the initial block on CB E.J. Biggers that sprung Cobb's 55-yard punt return in the fourth quarter... Also downed a Masthay punt at the Buccaneers 9-yard line late in the third quarter.
- ▶at Detroit Lions (11/24): Had a season-high three tackles on special teams and also appeared briefly on defense, where he recorded an assisted tackle...Picked up two tackles in kickoff coverage and one on the punt team, helping Masthay down a season-high four punts inside the Detroit 20-yard line, forcing the Lions into an average starting position at their own 16-yard line following each of his five punts...Was a critical cog in limiting elusive WR Stefan Logan to just one punt return, a play that saw him drop the returner for a 2-yard loss.
- ▶at New York Giants (12/4): Appeared on 12 defensive plays where he did not record any statistics, but was a force on special teams where as a gunner he helped keep the Giants from returning any of Masthay's five punts and also downed a kick at the 1-yard line late in the third quarter...Helped Masthay become the first player in franchise history to land four or more punts inside the 20-yard line in back-to-back games since the statistic began being kept in 1976.
- ►vs. Oakland Raiders (12/11): Saw limited action on defense, but led the way with two tackles on the kickoff coverage team.
- ►at Kansas City Chiefs (12/18): Appeared on special teams, downing Masthay's career-long 71-yard punt at the Kansas City 17-yard line in the second quarter.
- ▶vs. Chicago Bears (12/25): Helped key a special teams coverage performance that was an integral part of the Packers winning the field position battle by 150 yards during the game...Credited with a season-high four tackles on the coverage units, helping to contain the explosive WR Devin Hester to just a 23.4-yard average on five kickoff returns and a 3.5-yard average on two returnable punts...Made three tackles on kickoffs and one on the punt team, also downing a second-quarter Masthay punt at the Chicago 19-yard line.
- ▶vs. Detroit Lions (1/1): Saw his most extensive action of the season, starting for the second time during the regular season as the team's third CB with Charles Woodson on the gameday inactive list (coaches' decision rest)... Appeared on 80 plays and tallied five tackles, two passes defensed and his career-high second INT of the season...On the pick, broke hard on a slant intended for WR Nate Burleson early in the third quarter...Took advantage of the WR momentarily losing his footing, beating him to the arrival of the throw from QB Matthew Stafford and returning it 4 yards before being tackled...Had his second pass defensed later in the third quarter when he diagnosed a quick-out by TE Tony Scheffler in the goal line...Jumped the route but was unable to collect the ball, instead knocking it away.

#### 76 Chad Clifton, T, 12th Year, Tennessee

**2011 Season:** Veteran protector who has climbed the franchise's all-time list for games played and service time over the course of his 12-year career...Opened each of the first five games at his familiar LT post providing his usually superb pass protection as a critical piece to an offense that led the NFL in scoring through five games (34.6 ppg avg) and ranked No.

- 4 in total offense...Suffered a significant hamstring injury on the offense's second possession of the Week 6 game at Atlanta (Oct. 9) sat out the ensuing 10 games...Was close to a full rehabilitation of the hamstring when he suffered a back injury that set him back for an additional period of time... Returned to the field for the regular-season finale vs. Detroit (1/1/12), starting the game at his familiar LT post.
- ▶vs. New Orleans Saints (9/8): Became just the fourth offensive lineman in franchise history to have appeared in 160 games, starting his 155th at LT in the season opener...Consistent protection against an aggressive, blitz-happy Saints defense allowed Rodgers time to complete 27-of-35 attempts for 312 yards and three TDs...Had a good set against DE Junior Galette on Rodgers' 32-yard TD pass to WR Randall Cobb late in the first quarter, and was part of a line that allowed just two sacks in 37 dropbacks with both coming on blitzes.
- ▶at Carolina Panthers (9/18): Had another solid performance as part of a protection unit that yielded just one sack in 30 dropbacks and helped clear the way for a 400-yard output...Was matched primarily against DE Charles Johnson for most of the game...Sealed the backside with his block of Johnson on RB James Starks' game-long 40-yard run in the third quarter...Also had sound protection against the noted pass rusher on Rodgers' 84-yard TD pass to WR Jordy Nelson late in the fourth quarter...Also had a good set against DE Greg Hardy on Rodgers' 39-yard hookup with TE Jermichael Finley near the start of the second quarter...Hardy tried to beat him with an inside move, but the veteran held him off, allowing Rodgers time to scan the secondary and throw deep downfield.
- ▶at Chicago Bears (9/25): Helped create a consistent pocket against an attacking Chicago front seven led by perennial Pro Bowl DE Julius Peppers...Helped limit Peppers to just one sack on 40 passing plays as the OL surrendered only two total during the game...Sustained a bull rush from Peppers that allowed Rodgers time to find TE Jermichael Finley for a 24-yard gain early in the second quarter...Also made a good block on DE Israel Idonije on RB Ryan Grant's game-long 14-yard run early in the fourth quarter...Teamed with LG T.J. Lang against Peppers to seal the left side of the pocket, allowing Rodgers to roll right and find Finley for a 7-yard TD early in the second quarter.
- ▶vs. Denver Broncos (10/2): Saw most of his snaps opposite DE Elvis Dumervil and pitched a shutout against the noted pass rusher, limiting him to just one tackle and no sacks on the afternoon...Part of a protection unit that helped the offense to a 500-yard performance and six scoring drives en route to a 49-23 victory, the highest single-game scoring output by a Green Bay team since 2005...Pinned Dumervil to the inside on a 16-yard run off by Starks off the left edge late in the first quarter...Also teamed with Lang to stay in front of Dumervil on Rodgers' 50-yard TD pass to Nelson on the following play, the offense's first TD of the game...Also worked with Lang to execute a combination block on DT Kevin Vickerson on the backside of Starks' game-long 22-yard run early in the fourth quarter.
- ▶at Atlanta Falcons (10/9): Started the game, but sustained a hamstring injury on the offense's second possession and did not return.
- ▶vs. St. Louis Rams (10/16): Inactive due to the hamstring injury, missing his first contest since Week 8 of 2009.
- ►at Minnesota Vikings (10/23) vs. Chicago Bears (12/25): Inactive (hamstring, back).
- ▶vs. Detroit Lions (1/1): Returned to action following what was a 10-week rehabilitation of both hamstring and back injuries, starting at LT...Appeared on each of the offense's first three possessions, two of which were scoring drives (FG, TD), hitting the designated 25-play rep count as outlined by the coaching staff...Was removed from the game at the start of the second quarter and did not return.

#### 18 Randall Cobb, WR, Rookie, Kentucky

**2011 Season:** A dynamic talent who has made significant contributions both in the return game and as a WR in his rookie season... Was named a Pro Bowl alternate as a return man after serving as the team's primary kickoff and punt returner this season...Finished No. 2 in the NFL in kickoff return average at 27.7 yards per attempt, having taken back 34 kicks for 941 yards and a TD...His 941 return yards were the most by a rookie in franchise history and his average ranked No. 3 in team annals among play-

ers with 25 or more returns, trailing only Dave Hampton's 28.6-yard average in 1971 and Al Carmichael's 28.1-yard average in 1956...Also returned 26 punts for 295 yards (11.3 avg.) and a TD, ranking No. 7 in the NFL in punt return average...Continued to create a role for himself amongst a deep, experienced receiving corps throughout the regular season, making 25 catches for 375 yards (15.0 avg.) and a TD on offense...Became the first rookie in franchise history to record both a kickoff and punt return for a TD in a single season when he returned a punt 80 yards for a score in Week 10 vs. Minnesota...With the punt return, also became the first rookie since the AFL-NFL merger in 1970 to record both a 100-plus yard kickoff return and an 80-plus yard punt return in the same season.

▶vs. New Orleans Saints (9/8): Exploded onto the NFL landscape with a memorable performance in his first professional game...Made two catches for 35 yards and returned two kickoffs for 135 yards...Offensive performance was highlighted by a 32-yard catch-and-run TD from QB Aaron Rodgers late in the first quarter that staked Green Bay to a 21-7 lead...On the TD, admitted to having run the wrong route, a slant against S Roman Harper that saw him catch the ball over the middle at the 26-yard line before knifing up the seam...Put a move on S Malcolm Jenkins at the 15 and went aerial from the 4-yard line into the end zone, becoming the first Packers WR to catch a TD pass in his first career game since Javon Walker did so on Sept. 8, 2002...On his KR-TD, caught the ball near the back of the end zone and advanced it beyond the 20-yard line where he spun out of a hit by CB Leigh Torrance...Nearly lost his footing but was held up by teammate FB John Kuhn...Fully returned to his feet and took off, going the rest of the way untouched for the score...Play tied former New England Patriot Ellis Hobbs' (Sept. 9, 2007) NFL record for the longest kickoff return in league history...Became the first player since Bill Bowman of the Detroit Lions on Sept. 26, 1954, (100-yard KO, 9-yard recept.) to score two TDs. one of them a kickoff return TD, in his NFL debut...Also marked Green Bay's first KR-TD since CB Allen Rossum had one on Nov. 19, 2000, vs. Indianapolis (92 yards) and set the franchise record for distance previously held by Carmichael (106, vs. Chicago Bears, Oct. 7, 1956)...Became the first Green Bay player to have both a KR-TD and touchdown reception in the same game since Wuert Engelmann on Oct. 25, 1931...At 21 years, 17 days, also became the youngest NFL player to return a kickoff for a TD since the Chicago Bears' Andy Livingston did so on Dec. 13, 1964 (20 years, 53 days).

- ▶at Carolina Panthers (9/18): Had two catches for 25 yards (12.5 avg.) in a reserve role on offense and was limited to just two kickoff returns for 48 yards (24.0 avg.) on special teams...Fumbled his first kickoff return of the game after slamming into the back of teammate TE Ryan Taylor after an 18-yard return in the first quarter...Had a 30-yard return in the fourth quarter on his only other opportunity.
- ▶at Chicago Bears (9/25): Made one catch for 13 yards, a quick-hit throw from Rodgers at the snap that he advanced for a first down in the second quarter...Also returned five punts for 39 yards (7.8 avg.), including a career-long 17-yarder late in the first quarter...Downed all four kickoffs he received for touchbacks.
- ▶vs. Denver Broncos (10/2): Finished with two catches for 75 yards, including a career-long 61-yarder late in the third quarter...On the play, lined up in the right slot and ran vertically into a zone that featured LB Wesley Woodyard underneath and S Rahim Moore over the top...Hauled in a perfectly placed throw by Rodgers that cleared just over Woodyard's head, broke a tackle by converging LB Joe Mays and was clear into the secondary...Briefly stumbled after breaking the tackle, allowing veteran S Brian Dawkins time to close and catch him down the field...Play marked the longest reception by a Packers rookie since WR James Jones' 79-yard TD at Denver on Oct. 29, 2007...Joined Greg Jennings and Jordy Nelson as the first trio of Packers to each record 75 or more receiving yards in a game since Nov. 4, 2007, at Kansas City.
- ►at Atlanta Falcons (10/9): Tallied two catches for 26 yards (13.0 avg.), the first of which converted a key third down to keep the chains moving on the final play of the third quarter...Rodgers connected with Jennings on the ensuing first down for a 29-yard TD that extended the Packers' lead to 22-14 in an eventual 25-14 victory.
- ▶vs. St. Louis Rams (10/16): Caught a swing pass behind the line of scrim-

mage and advanced it for a 6-yard gain in the third quarter, his lone offensive touch of the game...Also had one kickoff return for 16 yards.

- ▶at Minnesota Vikings (10/23): Had one catch for 7 yards and his first professional carry for 1 yard, but his biggest contribution came on special teams, where he overcame what was a muffed punt that Minnesota recovered in the second quarter to record his season-long 42-yard return early in the third...Started the return on the right side of the field, side-stepping CB Brandon Burton and then cutting all the way across to his left, just beyond the reach of LB Kenny Onatolu and up the sideline...Broke a tackle attempt by P Chris Kluwe before advancing and eventually being tackled out of bounds by DE Everson Griffen at the Minnesota 32-yard line... Rodgers would find TE Jermichael Finley four plays later for a 2-yard TD that extended the Packers lead to 27-17 with 10:35 remaining in the third quarter...With the return, became the first rookie and just the third player in franchise history to record both a 100-yard kickoff and 40-yard punt return in the same season (Al Carmihcael, 1955; Roell Preston, 1998).
- ▶at San Diego Chargers (11/6): Returned a career-high five kickoffs for 128 yards (25.6 avg.) and saw his lone punt return go for 11 yards...Did not record any statistics on offense for the first time in his young career.
- ▶vs. Minnesota Vikings (11/14): Made another tremendous splash in front of a national television audience...Following a three-and-out forced by the Green Bay defense on Minnesota's opening possession, took the first punt of the game back 80 yards for a TD to give Green Bay a 7-0 lead with 13:42 remaining in the first quarter...On the play, fielded the ball in the air outside of the left hashmark before darting to his right and then slashing diagonally upfield through a crease created by a handful of good blocks... Shed a late tackle attempt by a diving Onatolu, turning on the jets to outrun the remainder of the coverage unit to the end zone...Play made him the first rookie in team history to have both a kickoff and punt return TD in a season and was the first punt return for a TD by a Packer since CB Will Blackmon's 65-yarder at Minnesota on Nov. 9, 2008...The punt return was not his only special teams highlight, as he also returned a third-quarter kickoff 55 yards to set up a TD drive...Became the first NFL player to record both an 80-plus vard punt return and 55-plus vard kickoff return in the same game since WR Dante Hall did so on Dec. 8, 2002, and the first Packer to do so since RB Travis Williams on Nov. 2, 1969...Also saw his most extensive playing time of the season from scrimmage and recorded a season-high three catches for 36 yards (12.0 avg.).
- ▶vs. Tampa Bay Buccaneers (11/20): Became the first Packer since Billy Grimes in 1950 to record a punt return of 55 yards or more in back-to-back games with his 55-yarder in the fourth quarter...On the play, caught the ball outside the numbers on the left side of the field at the 10-yard line, running first to his right before darting upfield...Cut diagonally across the hashmarks at the 25 yard-line, stepping through a diving tackle attempt by P Michael Koenen and exploding into the open field toward the right sideline before being tripped up by RB Kregg Lumpkin at the Tampa Bay 30...Totaled with two punt returns for 69 yards (34.5 avg.) and three kickoff returns for 51 yards (17.0 avg.)...Also had one catch for 11 yards on offense.
- ▶at Detroit Lions (11/24): Recorded two catches on offense for 21 yards (10.5 avg.) and also returned two kickoffs for 45 yards (22.5 avg.)...Made a 12-yard catch to convert a third-and-7 in the fourth quarter on a drive that resulted in a 32-yard FG by K Mason Crosby.
- ▶at New York Giants (12/4): Did not record any receiving statistics but did attempt his first professional pass when he took a first-quarter reverse from RB Ryan Grant and fired deep downfield incomplete for Jennings... Also returned three kickoffs for 76 yards (25.3 avg.) and two punts for 6 yards (3.0 avg.).
- ▶vs. Oakland Raiders (12/11): Made two catches for 45 yards (22.5 avg.) and had a productive day on special teams, returning two kickoffs for 67 yards (33.5 avg.) and two punts for 26 yards (13.0 avg.)...Game-long 26-yard catch converted a third-and-19 in the third quarter...Also opened the second half with a 50-yard kickoff return to the Oakland 47-yard line to set up a drive that ended with a 38-yard FG by K Mason Crosby.
- ▶at Kansas City Chiefs (12/18): Saw increased playing time on offense in the absence of an injured Jennings (knee), and led the team with four catches for 53 yards (13.3 avg.)...Reception total was a season high...Also returned

three kickoffs for 68 yards (22.7 avg.).

- ▶vs. Chicago Bears (12/25): Made two catches for 22 yards (11.0 avg.) and was limited in the return game to just one punt (8 yards) and one kickoff return (34 yards) during the game.
- ▶vs. Detroit Lions (1/1): Listed as a gameday inactive for the first time in his young career after suffering a groin injury vs. Chicago and being held out of practice throughout the week.

#### 36 Nick Collins, S, 7th Year, Bethune-Cookman

- **2011 Season:** Three-time Pro Bowl defender who had embarked on yet another successful campaign in the secondary before suffering a season-ending neck injury in the second half of the team's Week 2 game at Carolina (Sept. 18)...Placed on injured reserve Oct. 12...At the time of his injury, had posted 10 tackles (nine solo), a forced fumble and a pass defensed for the season.
- ▶vs. New Orleans Saints (9/8): Started his seventh consecutive season opener and finished with seven tackles (six solo) and a forced fumble...On the Saints second offensive play with 9:37 remaining in the first quarter, came up and hit WR Marques Colston after a 12-yard gain, jarring the ball loose...Fumble was recovered by CB Tramon Williams at the New Orleans 36-yard line and the Packers offense would need just six plays to score its second TD of the quarter, extending the lead to 14-0...Forced fumble was Collins' first since Oct. 12, 2008, at Seattle...Also added a special teams tackle when he brought down FB Jed Collins after a 7-yard kickoff return.
- ▶at Carolina Panthers (9/18): Secondary stalwart started and recorded three tackles (all solo) and a pass defensed, but was taken off the field on a stretcher after suffering a season-ending neck injury early in the fourth quarter...On the play, came up to stop RB Jonathan Stewart following a completion in the left flat...Stewart leaped over a fallen LB A.J. Hawk, and when Collins dove headfirst, the crown of his helmet awkwardly made contact with the runner's backside and he fell motionless to the ground... Before the injury, had turned in one of his typically well-rounded performances, including on special teams where he contributed two tackles in kickoff coverage...Pass defensed came on the first play of the second quarter when he closed hard on a in-breaking route by WR Steve Smith and stepped in front of a QB Cam Newton pass, nearly making the INT in the front of the end zone...Forced a FG two plays later as part of a red-zone defense that forced three FGs and a turnover on downs during the game.
- ▶at Chicago Bears (9/25): Inactive (neck) for the first time since Nov. 22, 2007 at Detroit.
- ▶vs. Denver Broncos (10/2): Inactive (neck).
- ▶at Atlanta Falcons (10/9): Inactive (neck).

#### Streaks & Milestones

- Had started 95 of a possible 98 regular-season games in career before suffering the injury at Carolina.
- With four, is tied with Johnny (Blood) McNally for fifth on the Packers' all-time list for INT returns for TDs. Needs one to tie Darren Sharper and Bobby Dillon for third.

#### 83 Tom Crabtree, TE, 2nd Year, Miami (Ohio)

- **2011 Season:** A core special teams player and rugged blocker who has continued to carve out his niche on a roster loaded with talent at the skill positions...Appeared in all 16 games with a career-high nine starts and set new career highs in each of the receiving categories with five catches for 31 yards (6.2 avg.) and a TD, having also added six tackles and a forced fumble on special teams.
- ▶vs. New Orleans Saints (9/8): Saw action as part of various two-and-three TE sets and finished with one reception for 4 yards...Catch came on a third-and-3 late in the second quarter and the first down extended what was ultimately a 14-play, 80-yard drive that culminated with a 17-yard James Starks TD run two plays later...Also made a good block on LB Will Herring on a 10-yard run by RB Ryan Grant on the second drive of the first quarter, driving Herring completely out of the play to his side.
- ▶at Carolina Panthers (9/18): Started the game and also saw extensive action as part of the inverted wishbone, three-man backfield, effectively serving as a second FB and lead blocker...On Starks' game-long 40-yard rush in the third quarter, came out of the backfield to the left side of the line of

- scrimmage and helped seal the backside with a sturdy block of LB James Anderson, allowing Starks to come clean through the linebacker level and into the secondary.
- ▶at Chicago Bears (9/25): Started his second consecutive game and set the tone on the opening snap when he motioned into the backfield to serve as a lead blocker...Came through the line between RG and RT and slammed LB Nick Roach, helping to free Grant for a 13-yard gain...Also lined up at FB on Grant's game-long 14-yard run early in the fourth quarter, again coming through the right side of the offensive line, this time shielding LB Brian Urlacher, allowing Grant to get into the secondary.
- ▶vs. Denver Broncos (10/2): Did not have any receptions, but was productive as a blocker yet again, helping the offense rack up 507 net yards, maintaining a consistent balance between run and pass...Late in the first quarter, lined up in the backfield and made a backside cut on DE Robert Ayers, freeing Starks for a 16-yard gain off the left edge...On the following play, stayed in to block as part of an eight-man protection on QB Aaron Rodgers' 50-yard pass to WR Jordy Nelson on the offense's first TD of the afternoon...On the play, teamed with FB John Kuhn to hold off Ayers long enough for Rodgers to scan the secondary and hit Nelson in stride for the score...Also made one of the two critical blocks on the successful surprise onside kick executed by Green Bay late in the first quarter...Charged forward to block LB Nate Irving as one of only two Denver players on his side of the formation...Allowed Nelson to secure the ball behind him, yielding the Packers offense yet another possession that would result in a TD drive.
- ▶at Atlanta Falcons (10/9): Started for the third time in five games and contributed one catch for 15 yards...Released into the right flat on a first down play late in the second quarter and hauled in the pass from Rodgers near the sideline, advancing forward for 15 yards...Also recorded a special teams tackle, cutting down explosive return man WR Eric Weems on the Falcons' lone kickoff return of the game.
- ▶vs. St. Louis Rams (10/16): Started yet again, but did not record any receiving statistics...Helped get the initial push on DE Chris Long as part of a play-action run fake that resulted in a 35-yard TD pass from Rodgers to WR James Jones.
- ►at Minnesota Vikings (10/23): Appeared in the game on both offense and special teams but did not record any statistics.
- ►at San Diego Chargers (11/6): Appeared in the game but did not record any statistics...Stayed in to block on a play-action bootleg by Rodgers early in the fourth quarter and teamed with Kuhn to keep LB Darryl Gamble at bay...Allowed Rodgers time to roll out and find Nelson deep down the field for a 64-yard gain.
- ▶vs. Minnesota Vikings (11/14): Played on both offense and special teams but did not record any statistics.
- ▶vs. Tampa Bay Buccaneers (11/20): Started as part of a two-TE formation and finished with two catches for 5 yards (2.5 avg.), the first of which was a 5-yard TD early in the second quarter, the first regular-season TD of his career...On the play, released to the right side of the end zone on what was a play-action fake and looked the ball into his hands to give Green Bay a 14-0 lead...Game also marked the first multi-catch outing of his career... Also recorded a forced fumble on special teams when he tackled WR Preston Parker on a second-half punt return, but the ball bounced out of bounds and did possession did not change.
- ▶at Detroit Lions (11/24): Appeared in the game, and was effective as a blocker, despite not recording any receiving statistics...Lined up in the backfield and had a powerful lead block on LB Stephen Tulloch on Starks' game-long 12-yard carry in the second quarter...Also made his fourth coverage tackle of the season when he brought down WR Stefan Logan on a kickoff return in the third quarter.
- ▶at New York Giants (12/4): Made one catch for 7 yards and also contributed a special teams tackle in kickoff coverage...Reception converted a secondand-6 and the offense scored a TD four plays later to extend the Packers' lead to 35-27 late in the fourth guarter.
- ▶vs. Oakland Raiders (12/11): Did not record any receiving statistics, but was a helpful part of the blocking unit that helped the offense tie its season-high rushing total through 13 games with 136 yards on 24 carries (5.7 avg.)... Also recorded a special teams tackle in kickoff coverage.
- ▶at Kansas City Chiefs (12/18): Started for the seventh time in 2011, appear-

ing both on offense and special teams, but did not record any statistics.

▶vs. Chicago Bears (12/25): Started and made his sixth reception of the season on the game's opening play, a 7-yard grab that started what was an eventual TD drive...Also stayed in to block as part of a seven-man protection on Rodgers' 55-yard TD pass to Nelson in the third quarter... On the play, stayed in front of DE Israel Idonije and maintained his block, allowing the play to develop deep in the secondary, a TD that extended the Packers' lead to 21-10.

▶vs. Detroit Lions (1/1): Started as the second TE and played extensively both on offense and special teams...Did not record any receiving statistics, but did help in his usual role as a blocked...Stayed in to protect and single-blocked DE Cliff Avril on QB Matt Flynn's 58-yard TD throw to Nelson in the third quarter.

#### 2 Mason Crosby, K, 5th Year, Colorado

2011 Season: Reliable veteran specialist who was named a first alternate to the Pro Bowl, having gone 24-for-28 on FG attempts during the regular season, in addition to having converted a franchise-record 68 of his 69 PAT tries (had one blocked vs. Oakland in Week 14)...Dating back to Week 13 of 2010, had converted 23 consecutive FGs in the regular season, breaking Chris Jacke's record (17) for the longest streak in franchise history, before hitting the right upright on a 29-yard attempt in Week 11 vs. Tampa Bay...Tied his own team record (set in Week 1 of 2010) with a 56-yard FG at Atlanta (Oct. 9), and then exceeded it two weeks later with a franchise-best 58-yarder at Minnesota (Oct. 23)...Is now the only kicker in the NFL to have three 56-yard FGs since the start of 2010...Was named the PK on Pro Football Weekly's Midseason All-Pro team...Has also been the benficiary of the new kickoff rules, using his powerful leg to boom a career-high 49 touchbacks, which ranked third in the NFL...Also ranked fourth in the league among kickers with 140 points on the season, and in Week 14, set a new NFL record for points by a player within his first five seasons in the league, now having 649 for his career...Joined Paul Hornung as just the second player in franchise history and sixth in the history of the NFL to eclipse the 140-point mark in two different seasons... Contributed three special teams tackles and his first career fumble recovery in coverage and also executed a surprise onside kick in Week 4 vs. Denver, what was then his third consecutive success in that respect, dating back to the 2009 playoffs.

- ▶vs. New Orleans Saints (9/8): Converted all six of his PAT tries but did not attempt a FG...Also banged four touchbacks.
- ▶at Carolina Panthers (9/18): Led the team in scoring with 12 points after converting all three of his FG attempts (37, 19, 34 yards) and all three PATs...Also boomed two touchbacks and limited the Panthers kickoff returners to a 21.4-yard average on five returns...All three of his FGs came in the third quarter and came courtesy of turnovers created by the Packers' defense...Marked the third time in his career he has hit three FGs in a quarter (also at St. Louis, 9/27/09, and vs. Detroit, 10/18/09).
- ▶at Chicago Bears (9/25): Converted each of his FG opportunities, connecting from both 37 and 28 yards, and was good on all three PAT tries...Also drilled three touchbacks on kickoffs and helped limit the Bears' dangerous returners to a 21.3-yard average on three returns...Has been successful on his first five FG attempts to open the season for the second consecutive year...Kicked three touchbacks...Was also credited with an assisted tackle in kickoff coverage when came up and put a hit on WR Johnny Knox, helping LB D.J. Smith finish the tackle on the opening kickoff of the second half.
- ▶vs. Denver Broncos (10/2): Connected on each of his career-high seven PAT tries, but did not attempt a FG...His play of the game came on a successful surprise onside kick late in the first quarter...Put perfect height and distance on the ball, spiking it high and to his right, allowing WR Jordy Nelson to camp underneath it, giving the ball back to the offense for what was a TD drive that extended the Packers' lead to 21-3...Has now converted three consecutive onside tries dating back to the 2009 Wild Card playoff at Arizona (1/10/10) and four of his last six since the start of the 2009 season. ▶at Atlanta Falcons (10/9): Continued his impressive start to the season and received NFC Special Teams Player of the Week honors for tying his career high with four successful FGs made on the road against the Falcons...Was

the third time in his career he'd been named for the award (Week 1, 2007 and Week 1, 2010)...Marked the fourth time in his career he has made four FGs in a game...Hit from 32, 25, 56 and 30 yards and made his lone PAT, accounting for 13 of the club's 25 points in the game...The 56-yard make in the third quarter tied his the team record for distance he set in Week 1 of 2010 at Philadelphia (Sept. 12) and marked the 11th conversion of 50 yards or more in his career...Also doubled his previous single-game career high for touchbacks, powering six into or beyond the Atlanta end zone, limiting Pro Bowl returner Eric Weems to just one return for 28 yards.

- ▶vs. St. Louis Rams (10/16): Tied Jacke's team record with his 17th consecutive FG conversion, a 32-yard make in the first quarter that kicked off 24 straight point by the Packers en route to a 24-0 halftime lead...Was a perfect 3-for-3 on PAT tries and boomed three touchbacks while limiting St. Louis' returners to 40 yards on just two returnable kicks (20.0 avg.).
- ▶at Minnesota Vikings (10/23): Earned NFC Special Teams Player of the Week acclaim for the second time in three weeks and equaled his career high with 15 points, making all four of his FG attempts (also tying a career high) and three PATs, setting two new franchise records in the process... Passed Jacke for the longest FG streak in team history by converting his 18th consecutive kick, a 39-yarder in the second quarter...Also eclipsed his own team record when he hit a 58-yard try in the waning moments of the third quarter, the second-longest successful FG in the NFL this season (Janikowski, 63)...Now has a pair of four-FG games in a season for just the second time in his career (2007)...Also added four more touchbacks and was an integral part of helping to hold Minnesota to an average starting position at their own 20-yard line on 11 possessions.
- ▶at San Diego Chargers (11/6): Drilled his lone FG from 47 yards and was good on all six PAT tries in a 45-38 Green Bay win...Also banged five touchbacks and was credited with his second coverage tackle of the season when he tripped up WR Richard Goodman after a 42-yard kickoff return late in the first quarter.
- ▶vs. Minnesota Vikings (11/14): Succeeded on a 25-yard FG attempt early in the second quarter and converted each of his six PATs...Hit four touchbacks
- ▶vs. Tampa Bay Buccaneers (11/20: Saw his franchise-record streak of consecutive FGs come to an end at 23 when his 29-yard fourth-quarter attempt banged off the right upright and was no good...Did succeed on each of his five PAT tries.
- ►at Detroit Lions (11/24): Got back on track after seeing his record streak end the previous week, converting FGs from both 32 and 35 yards and succeeding on each of his three PATs.
- ▶at New York Giants (12/4): Made the second game-winning kick of his professional career when he split the uprights from 31 yards out as time expired in the fourth quarter to give Green Bay a 38-35 victory over the Giants...Marked the first game-winner he'd made since a 42-yarder vs. Philadelphia in his first career game on Sept. 9, 2007...Recovered from missing a 43-yard kick just before halftime and came on after QB Aaron Rodgers led the offense 68 yards down the field in four plays with the game tied and less than a minute remaining...Also succeeded on all five of his PATs and hit a touchback.
- ▶vs. Oakland Raiders (12/11): Tied his season and career high with four successful FG attempts, connecting from 34, 38, 49 and 33 yards, adding four extra points to post a season-high 16 points against Oakland...During the game, set a new NFL record for points by a player within his first five seasons in the league, passing Chip Lohmiller's previous mark of 625...Also notched a new career high with seven touchbacks and limited the Raiders to a 13.7-yard average on three kickoffs that were in fact returned...Was unsuccessful on a PAT for the first time since Week 3 of 2009 when his third-quarter try was blocked by DT Desmond Bryant.
- ▶at Kansas City Chiefs (12/18): Missed his lone FG attempt, a 54-yarder that fell just right of the goal post following the offense's opening possession of the game...Made each of his two PATs...Had one touchback, and his onside kick attempt late in the fourth quarter landed slightly ahead of Nelson, who tried to deflect it back in bounds to keep it alive, but was unsuccessful.
- ▶vs. Chicago Bears (12/25): Did not attempt a FG, but was good on all five of his PAT attempts during the game...Also had a touchback and displayed a variation of kickoffs designed to help contain explosive returner WR Devin

Hester...Limited Hester to just a 23.4-yard average on five returns and Chicago's best starting position following a kickoff was its own 33-yard line...Efforts were instrumental in helping the Packers win the field position battle by 150 yards.

▶vs. Detroit Lions (1/1): Converted on one of two FG attempts, a 22-yard make in the first quarter that was the first of the team's 45 points on the afternoon...Was good on each of his six PAT tries...Hit five touchbacks on kickoffs and also recovered his first career fumble while covering a kickoff return in the second quarter...LB Erik Walden knocked the ball loose from WR Stefan Logan following a 36-yard return and Crosby recovered it, falling out of bounds at the Detroit 48-yard line.

#### Streaks & Milestones

- His 649 points from 2007-11 rank No. 1 in NFL record books for a player in his first five seasons, passing K Chip Lohmiller's previous mark of 625.
- Has 12 FGs of 50 yards or more in his career, and 17 games with three or more FGs.
- Reached 505 points after 63 career games (after the 15th game of 2010), the second-fastest player to hit the 500-mark in club history behind only RB Paul Hornung (60 contests).
- In his career, is 131-of-165 (79.4) on FGs, and 250-of-252 on PATs (99.2).

#### 62 Evan Dietrich-Smith, C/G, 2nd Year, Idaho State

**2011 Season:** Young veteran who returned to action this regular season after making his initial NFL debut when he made the team as a non-drafted free agent in 2009...Appeared in all 16 games with three starts, seeing his first career start come at the N.Y. Giants in Week 13 (Dec. 4)...Saw most of his time on special teams before an injury to RG Josh Sitton (knee) at Detroit in Week 12 thrust him into the offensive lineup.

- ▶vs. New Orleans Saints (9/8) vs. St. Louis Rams (10/16): Saw action on special teams as part of the protection unit for placements.
- ▶at Minnesota Vikings (10/23): Appeared in the game on special teams and helped protect for each of K Mason Crosby's four successful FG attempts, including his franchise-record 58-yard make late in the third quarter.
- ▶at San Diego Chargers (11/6) vs. Tampa Bay Buccaneers (11/20): Played on special teams.
- ▶at Detroit Lions (11/24): Saw the most meaningful playing time from scrimamge of his young career when he came on in relief of an injured RG Josh Sitton late in the first half...Afforded himself well against a deep and talented Detroit front, and was involved in the game's most memorable play in the third quarter when he found himself on the receiving end of a personal foul, unsportsmanlike conduct penalty called against standout Lions DT Ndamukong Suh...The penalty resulted in Suh's ejection from the game and a first-and-goal for Green Bay that resulted in a 1-yard TD by FB John Kuhn two plays later...Also did a good job of selling a run fake and made a block on DT Nick Fairley on QB Aaron Rodgers' 65-yard play-action TD to WR James Jones later in the third quarter.
- ▶at New York Giants (12/4): Made his first career start in a hostile road environment against a deep and talented Giants defensive line...Helped provide sufficient time for Rodgers to complete 28-of-46 passes for 369 yards and four TDs, while the line yielded just two sacks during the game.
- ▶vs. Oakland Raiders (12/11): Started at RG for the second consecutive week and fared well, helping the offense to eight scoring drives (four TDs, four FGs)...Offense was balanced and productive with both the run and pass, matching their season high for net rushing yardage through 13 games with 136 yards on 24 carries (5.7 avg.)...Made a good block on DT John Henderson on RB Ryan Grant's 16-yard carry in the third quarter, one of a handful of 10-plus yard gains by the veteran RB on the afternoon...Also moved over to C lin relief of Scott Wells (coach's decision) in the fourth quarter with Marshall Newhouse substituting at RG.
- ►at Kansas City Chiefs (12/18): Appeared in the game on special teams and on offense in the second half...Entered the game as a substitute at LG after regular starter T.J. Lang kicked out to RT to replace the injured Derek Sherrod (broken leg)...Sherrod was already in the game as an injury replacement for Bryan Bulaga (knee), who exited early in the third quarter.

  ►vs. Chicago Bears (12/25): Made his first career start at LG and had a commendable performance against the Chicago front...Part of an OL that

protected for five TD drives and did not allow Rodgers to be sacked during the game...Made noteworthy blocks on some of the unit's most impactful plays...The first came on the offense's opening drive of the first quarter when he released on a designed screen pass and made a late of shove of DE Julius Peppers to help spring Grant's career-long 32-yard reception... Also blocked out on LB Nick Roach to help spring Grant's game-long 24-yard run in the third quarter...Two plays later, helped sell a play-action run fake to his side and then walled off Peppers to allow Rodgers to find WR Jordy Nelson for a 55-yard TD that pushed the Green Bay lead to 21-10.

▶vs. Detroit Lions (1/1): Entered the game in the second quarter when veteran T Chad Clifton was removed by the coaching staff (rest)...Substituted at LG with Lang moving out to RT and Marshall Newhouse switched to LT...Blocked proficiently over the final three quarters in front of QB Matt Flynn, who started the game in place of Rodgers (rest), allowing Flynn to lead five TD drives over the final three quarters and break the franchise's single-game passing yardage (480) and TD records (six) by game's end... Teamed with C Scott Wells to block DT Andre Fluellen on Flynn's 36-yard TD throw to Nelson late in the second quarter.

#### 73 Ray Dominguez, G/T, Rookie, Arkansas

**2011 Season:** Non-drafted free agent who was signed to the team's practice squad after being released at the conclusion of training camp... Spent the first five weeks of the regular season on the practice squad and was signed to the active roster on Oct. 12 to provide depth at both the guard and tackle positions.

- ▶vs. St. Louis Rams (10/16): Was active on gameday, but was one of three players who did not appear in the game.
- ▶at Minnesota Vikings (10/23) at Detroit Lions (11/24): Inactive.
- ►at New York Giants (12/4) vs. Detroit Lions (1/1): Dressed for the game, but did not see any action.

#### 80 Donald Driver, WR, 13th Year, Alcorn State

**2011 Season:** With a stranglehold on the receiving pages of the franchise's record book, he continued to further his footprint in team history with every passing reception in 2011...Started 15 of 16 games and recorded 37 catches for 445 yards (12.0 avg.) and six TDs.

- ▶vs. New Orleans Saints (9/8): Started at WR and made four catches for 41 yards (10.3 avg.), tying WR James Lofton for the franchise's all-time receiving yardage record with 9,656 career yards...With his second reception of the game, an 8-yard grab in the first quarter, he became the first player in franchise history to record 700 career catches and just the 33rd player in NFL history to reach the mark...A member of the 'hands' team, used his still exceptional leaping skills to snare an onside kick attempt by K John Kasay with 2:15 remaining in the game to preserve the possession for Green Bay.
- ▶at Carolina Panthers (9/18): Became the franchise's all-time receiving yardage leader with a 10-yard reception in the third quarter...Thought he had taken ownership of the record two plays previously, but had a 14-yard catch called back due to a holding at the line of scrimmage...Helped preserve the victory for the second consecutive week when as a member of the onside kick return team, he leapt to snag a high onside kick by K Olindo Mare and actually returned it five yards...The Packers kneeled on the ball on the ensuing play to win the game 30-23.
- ►at Chicago Bears (9/25): Appeared in the game but did not record a reception for just the third time in his last 145 regular-season games.
- ▶vs. Denver Broncos (10/2): Started and finished with three catches for 20 yards (6.7 avg.), including an 8-yard TD to cap the Packers' scoring with 7:46 to play in the fourth quarter...Left the game with 12:18 remaining in the second quarter after he was inadvertently kicked by S Brian Dawkins at the end of QB Aaron Rodgers' 11-yard rushing TD that put Green Bay ahead 21-3...Was accidentally kicked in the knee and was taken in for X-rays...Returned to the game at the start of the second half, and scored his 54th career receiving TD to extend the Packers lead to 49-17 late in the final period...On the play, wiggled between LB Wesley Woodyard and S Rahim Moore, making himself small between their zones and going to the ground to catch a bullet from Rodgers for his first TD of the season...

Joined Greg Jennings, James Jones and Jordy Nelson as the first WR quartet in franchise history to each record a TD in a game, the first group to do so in the NFL since the 1991 season.

at Atlanta Falcons (10/9): Battled back from the injury suffered the previous week and started at WR, recording one catch for 5 yards.

▶vs. St. Louis Rams (10/16): Overcame an early drop to finish second on the team with three catches for 25 yards (8.3 avg.) and the 55th TD reception of his career just before halftime...On the TD, lined up in the left slot from the 7-yard line...Was double-covered in the end zone by S Craig Dahl and CB Justin King, but both players bit up on a scrambling Rodgers, leaving Driver to separate behind them, where the QB hit him for the score to extend Green Bay's lead to 24-0.

►at Minnesota Vikings (10/23): Started and finished with one catch for 6 vards.

►at San Diego Chargers (11/6): Started the game and made two catches for 18 yards (9.0 avg.).

▶vs. Minnesota Vikings (11/14): Tied for second with three catches for 36 yards (12.0 avg.)...Game-long 22-yard catch came on a third down on the Packers' first possession, a leaping grab of a high back-shoulder throw that he wrestled away from CB Asher Allen...Catch moved the chains on what was an eventual TD drive that gave Green Bay an early 14-0 lead.

▶vs. Tampa Bay Buccaneers (11/20): Had his most productive output to this point in the season, catching four passes for 72 yards (18.0 avg.), including his season-long 35-yard catch-and-run that converted a third-and-long in the third quarter...The play made him just the second player in franchise history to eclipse the 10,000 total yards from scrimmage plateau, joining RB Ahman Green (11,048)...Also had a 19-yard catch in the third quarter to convert a third-and-10, as three of his four catches went for first downs... Drew a pass interference against CB E.J. Biggers to give the offense a first-and-goal at the 2-yard line on a TD drive in the fourth quarter...The offense would cash in on the following play on a 2-yard carry by FB John Kuhn.

►at Detroit Lions (11/24): Moved into a fifth-place tie with T Forrest Gregg for the most games played in franchise history, suiting up for the 187th time at Detroit...Made one catch for 15 yards, moving the chains on a TD drive in the third quarter.

▶at New York Giants (12/4): Started and finished with four catches for 34 yards (8.5 avg.) and matched his total through 11 games (and his single-game career high) with a season-high two TDs...Marked his first multi-TD game since Nov. 21, 2005 at Minnesota and tied him with Antonio Freeman for the third-most receiving TDs in franchise history (57)...First TD capped an 11-play, 80-yard drive late in the second quarter...Scored on a 13-yard floater from Rodgers in the right side of the end zone when a blown coverage left him all alone on a corner route, giving the Packers a 21-17 lead just before halftime...Second TD came when he fought free from CB Corey Webster in the corner of the end zone and worked his way back toward Rodgers, catching the ball against the sideline and barely getting his feet down...Play was reviewed and upheld and gave Green Bay a 35-27 lead... Also moved past Gregg and into sole possession of fifth place all-time by appearing in his 188th career game.

▶vs. Oakland Raiders (12/11): Led the team with four catches for a seasonhigh 75 yards (18.8 avg.)...Three of his four catches moved the chains for first downs, including his game-long 28-yarder on the first play of the second half.

▶at Kansas City Chiefs (12/18): Made two catches for 7 yards (3.5 avg.) and scored his fifth TD of the season...Scored the team's first points of the game on a 2-yard strike from Rodgers off of a corner route in the third quarter...TD was the 58th of his career, and moved him past Freeman for sole possession of third place in team history...Also made him the sixth player on the team to score five TDs this season, just the second time that feat has been accomplished in franchise history (1984).

▶vs. Chicago Bears (12/25): Finished with two catches for 29 yards (14.5 avg.)...Converted a key third-and-7 in the third quarter when he caught an 18-yard pass from Rodgers, becoming the 36th player in NFL history to eclipse the 10,000-yard receiving plateau...The offense would score a TD five plays later to extend the Green Bay lead to 28-10...Also made a good block downfield on CB Charles Tillman on RB Ryan Grant's game-long 32-yard catch-and-run on a screen pass on the game's opening drive,

helping create the lane used by Grant to burst forward.

▶vs. Detroit Lions (1/1): Started and was one of just three active WRs on game day with both Jennings (knee) and Randall Cobb (groin) sidelined with injuries...Finished with two catches for 52 yards (26.0 avg.) and a TD...Threw an excellent downfield block on S Chris Harris on Grant's career-long 80-yard TD reception in the second quarter...Also drew a defensive pass interference against CB Eric Wright in the second quarter, a 21-yard penalty that set up QB Matt Flynn's 36-yard TD to Nelson on the following play...On his own TD, ran a short crossing route through the middle of the field on the offense's first drive of the fourth quarter...Used an inadvertent screen by TE Jermichael Finley after he'd secured the catch to burst forward up the field, outrunning the secondary the remaining 29 yards for the score.

#### **Streaks & Milestones**

- The club's all-time leading receiver, now has a team-record 733 catches during his career for 10,060 yards and 59 TDs...The yardage total now ranks No. 1 ahead of James Lofton for the most in team annals...Also ranks tied for third all-time in team history in TD receptions.
- Is tied for fourth in club history with 22 career 100-yard receiving games.
- Reached 50 catches for nine consecutive seasons (2002-10) a team record – and had over 1,000 yards receiving in six straight seasons (2004-09).
- Ranks first in receptions (358) and yards (4,951) at Lambeau Field.
- Has now also surpassed Lofton for No. 2 all-time in team history for total yards from scrimmage (10,277; 217 rush, 10,060 rec.) and trails only RB Ahman Green (11,048; 8,322 rush, 2,726 rec.).
- A four-time Pro Bowl selection who was credited with an appearance in 2010 despite missing the game to participate in Super Bowl XLV.

#### 88 Jermichael Finley, TE, 4th Year, Texas

**2011 Season:** An athletic, explosive playmaker who was named a Pro Bowl alternate in 2011 after returning to the field following a season-ending knee injury in 2010...Presents matchup problems for opposing coordinators and players alike given his exceptional size and speed, and has at times become the focus of opposing defensive schemes during the 2011 season...Started a career-high 13 of 16 games and ranked third on the team with a career-high tying 55 catches, also setting new single-season career highs with 767 yards (13.9 avg.) and eight TDs...Became the first TE in team history to record two 55-catch season (also did so in 2009) and his yardage total ranked second all time in franchise annals for players at the position.

▶vs. New Orleans Saints (9/8): Returned to action for the first time since Week 5 of 2010, starting at TE and making three catches for 53 yards (17.7 avg.)...All three of his catches went for first downs...Game-long 20-yard catch came on a back-shoulder throw from QB Aaron Rodgers against S Roman Harper, who had run with him down the numbers.

▶at Carolina Panthers (9/18): Led the team in receiving with five catches for 68 yards (13.6 avg.) on the afternoon...Made four of his catches for 51 yards on the team's 11-play, 80-yard TD drive early in the second quarter, their first scoring series of the game...Two of them kept the chains moving on critical third downs, including his long catch of 39 yards deep down the field...On the play, a third-and-7 from the Green Bay 23, released vertically up the seam into an eight-man zone coverage, but broke off his route to work back to the right side of the field toward Rodgers...Caught the ball in front of S Jordan Pugh for a 39-yard gain, his longest reception in the regular season since a 62-yard TD at Minnesota, 10/5/09...Nearly had another of his acrobatic TDs on a fade pattern in the end zone in the third quarter, leapt to secure the ball over CB Captain Munnerlyn, but did not control the ball all the way through after hitting the ground, and it was ruled incomplete.

▶at Chicago Bears (9/25): Started and finished with seven catches for 85 yards (12.1 avg.) and a career-high three TDs against the rival Bears... Became just the second TE in franchise history to catch three TD passes in a single game, joining Keith Jackson, who did so on 9/1/96 at Tampa Bay...Game marked the second multi-TD game of his career (vs. Baltimore, 12/7/09)...First TD came on the team's opening drive of the game when he was split out wide to the left of the formation...Chicago was flagged for

offsides, but he stuck with his route, freezing S Brandon Meriweather with a juke move near the goal line, and cutting to the inside to haul in a 6-yard throw from Rodgers to give Green Bay the early lead...Had his game-long 24-yard catch come on a back-shoulder throw early in the second quarter when he was motioned out wide to the right and ran vertically against S Craig Steltz...Two plays later, cashed in for his second TD to put the Packers up 14-0...On that play, lined up in the right slot and thought it was a called run...Came off the ball attempting to block LB Lance Briggs, but looked back to see Rodgers scrambling to his side and disengaged from Briggs just in time to make a diving catch at the goal line, falling into the end zone...Final TD came early in the fourth guarter when he was again split out wide to the right, releasing inside of CB Tim Jennings on a fade to the end zone...Caught the ball behind Steltz, who was late getting over, to extend the Packers lead to 27-10... Five of his seven receptions in the game went for 10 yards or more, and the only two that did not were his 6 and 7-yard TDs...Now has 21 catches for 270 yards (12.9 avg.) and three TDs in his last three games against Chicago.

▶vs. Denver Broncos (10/2): Started the game and despite not having a gaudy statistical performance - three catches for 28 yards (9.3 avg.) - his presence was felt as the focus of Denver's defensive game plan from a coverage standpoint...Drew a double team that allowed WR Greg Jennings to go uncovered and untouched for a 17-yard TD just before halftime...On the play, lined up wide to the right opposite CB Cassius Vaughn, but attracted help in the form of S Brian Dawkins who charged too far over to the sideline, allowing Jennings a free path to the end zone down the seam...Also showed his continued refinement of chip-blocking techniques, leveling DE Elvis Dumervil before going out on his route on a third-and-13 during the opening drive of the second half...On the play, Rodgers found WR James Jones for a gain of 18 yards on what was an eventual TD drive...Finley was awarded the 'Big Hit' honor for the week from the coaching staff for his effort on the play.

▶at Atlanta Falcons (10/9): Had an up-and-down day from a receiving stand point, but hung tough and finished tied for second on the team with four catches for 67 yards (16.8 avg.)...Three of his four catches went for first downs on third-down plays, two of them third-and-longs.

▶vs. St. Louis Rams (10/16): Started and finished with one catch for 20 yards, a reception he made on the offense's opening drive of the game...Also helped create the hole used by RB James Starks on his game-long 15-yard run on a fourth-and-1 early in the second quarter...Pushed S Quintin Mikell to the outside, creating a large hole through left tackle for Starks to convert the first down...Rodgers hit WR James Jones on the following play for a 35-yard TD.

▶at Minnesota Vikings (10/23): Held to just two catches for 13 yards, but scored his fourth TD in the third quarter, ultimately the difference in a 33-27 Green Bay win...On the TD, lined up tight to the formation along the line of scrimmage on the right side and ran an out route against LB E.J. Henderson, mirroring a scrambling Rodgers, who had rolled right to escape pressure...Used his speed and athletic ability to separate from Henderson just enough to make a diving catch of Rodgers' throw just in front of the end line in the back of the end zone for the TD...Is now one shy of tying his single-season career high for TDs.

▶at San Diego Chargers (11/6): Started and tied for second on the offense with five catches for 44 yards (8.8 avg.), and his career-high tying fifth TD catch of the season (also had five in 2009)...TD capped the Packers' first possession of the game, coming on the first play after a pass interference call gave Green Bay the ball first-and-goal from the San Diego 5-yard line... Motioned to be split out to the right and was matched 1-on-1 with S Steve Gregory...Turned to gain position for the ball that was thrown to his back shoulder, and beat the safety on a jump-ball fade to tie the score at 7-7.

▶vs. Minnesota Vikings (11/14): Posted a team-high 67 receiving yards on three catches (22.3 avg.)...First catch was a 25-yarder that converted a fourth-and-5 with the offense just beyond FG range...Also hauled in a 31-yard pass from QB Matt Flynn in the fourth quarter that set up a TD three plays later to extend the lead to 45-7, the game's final score.

▶vs. Tampa Bay Buccaneers (11/20): Finished with one catch for 30 yards...On the play, turned to adjust to the ball in the air, hauling it in behind S Corey Lynch and securing it tightly to his body with one arm on the way to the

ground...The offense would score three plays later to extend the lead to 21-10 late in the second quarter.

▶at Detroit Lions (11/24): Made two catches for 38 yards (19.0 avg.)...Saw his game-long 26-yard reception come on the second play of the third quarter when he was split out to the left and matched in single coverage against S Amari Spievey...Ran a fade along the sideline and outjumped the defender, wrestling the ball away near midfield, sparking what was eventually an 11-play, 77-yard TD drive.

▶at New York Giants (12/4): Placed second on the team with six catches for 87 yards (14.5 avg.) and his career-high sixth TD...Reached the 600-yard mark in the season's 12th game, joining Paul Coffman as just the second TE in team history to record two 600-yard seasons (also had 676 yards in 2009)...Saw his TD come on a 12-yard play that capped the offense's second drive of the first quarter...On the play, turned a quick-out vertically on what was a second-reaction play that saw Rodgers rolling to his right... Went low to catch a bullet from Rodgers before diving forward into the end zone to tie the score at 7-7...Also threw a decleating "thump" block on DE Dave Tollefson on a fourth-quarter play that allowed Rodgers to roll out and hit WR Jordy Nelson for a 13-yard gain and first down...Saw five of his six catches result in first downs or TDs and his critical 24-yard gain on the first play of the offense's final possession of the fourth quarter enabled and ignited the drive that resulted in a 31-yard game-winning FG by K Mason Crosby as time expired.

▶vs. Oakland Raiders (12/11): Started the game and was the focus of heavy coverage throughout, not registering a reception...Was productive as a blocker, staying in on a pass in the second quarter to help LT Marshall Newhouse hold off LB Kamerion Wimbley, allowing Rodgers time to find Nelson for a 37-yard TD...Also executed a well-sustained block against Wimbley on RB Ryan Grant's 6-yard TD in the second quarter to extend the Packers' lead to 31-0.

▶at Kansas City Chiefs (12/18): Overcame early drops in the first half to finish as the team's leading yardage receiver, netting 83 yards on three catches (27.7 avg.)...Made each of his grabs in the second half and surpassed his previous career high for single-season yardage (676)...Made an excellent adjustment with the ball in the air to pull down his season-long 41-yard reception to the Kansas City 7-yard line in the third quarter...The offense would score three plays later on a 2-yard pass from Rodgers to WR Donald Driver...Also made a 31-yard catch and run in the fourth quarter to help key a TD drive that ended with an 8-yard rushing TD by Rodgers.

▶vs. Chicago Bears (12/25): Finished with three catches for 20 yards (6.7 avg.) and his seventh TD of the season...Scored the game's first TD, capping the offense's 9-play, 80-yard opening drive of the first quarter on a 2-yard quick slant...On the play, was lined up wide to the left in man-coverage against LB Nick Roach...At the snap, released quickly to the inside to gain position and caught a rocket from Rodgers in front of LB Brian Urlacher and Steltz...Catch marked his fourth TD of the season against Chicago, the most by a Green Bay TE against an opponent in a season in franchise history and he became the first TE to accomplish the feat since San Diego's Antonio Gates did the same against Kansas City during the 2005 season.

▶vs. Detroit Lions (1/1): Played extensively with the team only having three WRs active on gameday and answered the bell with seven catches for 64 yards (9.1 avg.) and his eighth TD of the season...Caught the gamewinning 4-yard TD from QB Matt Flynn to cap an eight-play, 80-yard two-minute drive in the game's final minutes that put the Packers ahead 45-41, the game's final score...On the play, ran a fade against Spievey, catching the ball on his back-shoulder inside of the safety, who looked to be preparing for a jump ball...Six of his seven catches during the game resulted in first downs or TDs.

#### 10 Matt Flynn, QB, 4th Year, Louisiana State

**2011 Season:** A developing passer enjoying his fourth season as Aaron Rodgers' primary understudy, but appears primed to be a starter at the pro level...Was given his second career start in the Week 17 regular-season finale vs. Detroit (1/1/12) with Rodgers on the gameday inactive list (coaches' decision - rest)...Played exceptionally well in the game, shattering the franchise's single-game passing yardage and TD pass records

when he completed 31-of-44 for 480 yards and six TDs with just one INT in a 45-41 victory over the Lions...Appeared in five games in 2011, completing 33-of-49 attempts for 518 yards and six TDs against two INTs, a QB rating of 124.8.

- ►vs. New Orleans Saints (9/8) at Chicago Bears (9/25): Active, but did not appear in the game.
- ▶vs. Denver Broncos (10/2): Saw his first game action of the season when he came on in relief of Rodgers late in the fourth quarter of a 49-23 victory... Was the victim of bad luck when his only pass attempt carromed off the fingertips of WR Randall Cobb and was intercepted by S Rahim Moore.
- ▶at Atlanta Falcons (10/9) at San Diego Chargers (11/6): Active, but did not appear in the game.
- ▶vs. Minnesota Vikings (11/14): Came on in place of Rodgers in the fourth quarter of a 45-7 Green Bay win...Took the offense 66 yards in nine plays on his only true possession, ending it with a 3-yard TD run, the first rushing TD of his career.
- ▶vs. Tampa Bay Buccaneers (11/20) at New York Giants (12/4): Active, but did not appear in the game.
- ►vs. Oakland Raiders (12/11): Entered the game in relief of Rodgers late in the third quarter with Green Bay leading 43-7...Piloted three drives, the first of which culminated with a 33-yard FG by K Mason Crosby, the Packers' final points of the game.
- ▶at Kansas City Chiefs (12/18): Active, but did not appear in the game.
- ▶vs. Chicago Bears (12/25): Came on in place of Rodgers with 7:54 to play in the fourth quarter and the Packers ahead 35-18...Only saw action on one true possession (the second was a pair of kneel downs), and did not attempt a pass.
- ▶vs. Detroit Lions (1/1): Made his second career start as the coaching staff elected to rest Rodgers on the eve of the postseason with the team having clinched the NFC's No. 1 seed...Had one of the most statistically outstanding performances by a QB in the organization's extensive history, completing 31-of-44 attempts and setting new franchise records with 480 vards and six TDs...Joined Y.A. Tittle, Joe Namath and Joe Montana as the only four QBs in NFL history to have posted 475-plus passing yards and six-plus TDs in the same game...Combined with his performance at New England in Week 15 of 2010, he joined Dan Marino and Kurt Warner (among players whose careers have started since 1970) as the only three NFL QBs to throw three-plus TD passes in each of their first two career starts...Also teamed with Rodgers to become the first two different QBs on the same team to throw five or more TD passes in consecutive weeks in NFL history...Led the offense to 550 total yards, the third-highest singlegame output in franchise history...Led seven scoring drives (six TDs, one FG) and helped the team post its fifth 45-point output of the season... Threw three of his TD passes to WR Jordy Nelson and one each to RB Ryan Grant, WR Donald Driver and TE Jermichael Finley...Threw a dumpoff to Grant that exploited a coverage weakness in a Detroit blitz and the RB took it 80 yards for a TD, the longest completion of his career and the longest by a Green Bay RB since 1966...Second TD pass to Nelson came in the second quarter on a free play after DT Andre Fluellen jumped into the neutral zone and was flagged for offsides...Flynn heaved a jump ball up to Nelson, who was singled up against CB Alphonso Smith on the outside. going up over the defender near the goal line to pull it in for the score... Led a quick-strike four-play, 80-yard drive midway through the third quarter that he finished with a 58-yard TD to Nelson on a post deep down the middle of the field...Play eclipsed his previous career high of three TD passes and marked the third longest completion of his career...Threw his fifth TD to Driver on the offense's first possession of the fourth quarter, a 35-yard play that converted what was a third-and-8 and put Green Bay back ahead 31-26...For the game, was particularly efficient on third downs, completing 7-of-9 attempts for 134 yards and TD...Capped his day with an 8-play, 80-yard TD drive in a two-minute situation that pulled the team from a 41-38 deficit to a 45-41 lead that was the game's final score... On the drive, completed 5-of-7 attempts for 73 yards and finished with his franchise record sixth TD pass to Finley on a back-shoulder fade, the game's final points...Finished the second half with a perfect 158.3 passer rating after completing 12-of-15 attempts for 200 yards and three TDs in the final two quarters.

#### 49 Robert François, LB, 2nd Year, Boston College

- **2011 Season:** Versatile reserve LB who has spent time at both inside and outside LB positions during his career in Green Bay...Figured in on the various special teams units where he has made a career-high four coverage tackles, but has also seen the most extensive scrimmage playing time of his career in this his second season...During the regular season, appeared in 11 games with two starts...Saw his first significant defensive playing time of the 2011 season in Week 12 when injuries decimated the ILB position, playing the entire second half and recording a key INT in the game...Made his second career start the following week at the N.Y. Giants (Dec. 4) in absence of regular starters Desmond Bishop and A.J. Hawk who were both sidelined with calf injuries...Started again vs. Oakland in Week 14 in place of Hawk...Defensively for the season, had 21 tackles (15 solo), three passes defensed, two INTs and a forced fumble.
- ▶vs. New Orleans Saints (9/8): Opened the season on the active roster for the first time in his career and dressed...Saw action on special teams, but did not record any statistics.
- ▶at Carolina Panthers (9/18): Played on special teams, recording his first tackle of the season in the third phase when he teamed with fellow LB Brad Jones to take down RB Mike Goodson at the Carolina 17-yard line in the fourth quarter.
- ▶at Chicago Bears (9/25): Active, but appeared only on special teams...Made the tackle on the team's first kickoff of the game in the first quarter... Fought off a block from TE Kyle Adams and dropped WR Devin Hester at Chicago's 22-yard line...Also had a decleat block on LS Patrick Mannelly on WR Randall Cobb's 17-yard punt return late in the first quarter, winning the team's "Big Hit" Award for the week.
- ▶vs. Denver Broncos (10/2): Posted one tackle in kickoff coverage when he brought down WR Quan Cosby at the Denver 22-yard line in the fourth quarter.
- ►at Atlanta Falcons (10/9): Appeared in the game on special teams but did not record any statistics.
- ▶vs. St. Louis Rams (10/16) vs. Tampa Bay Buccaneers (11/20): Inactive.
- ▶at Detroit Lions (11/24): Saw his most extended playing time of the season on defense, coming on in relief of an injured A.J. Hawk (calf), finishing the second quarter and playing the entire second half at the 'Buck' LB position...Was the last man standing after fellow reserve LB D.J. Smith had already replaced an injured Bishop, who suffered a calf injury of his own... Finished the game with four tackles (three solo) and made an outstanding play to record his first career INT in the third quarter...Had given up short completions on back-to-plays on the Lions' first drive of the second half... On the next play, dropped into zone coverage in the middle of the field as LB Clay Matthews carried TE Brandon Pettigrew down the seam behind him and to his left...QB Matthew Stafford tried to lead Pettirgrew with a throw over Francois' head, but the LB adjusted and made a leaping INT at the Green Bay 34-yard line...The Packers offense would score a TD on the first play of the ensuing possession on a 65-yard TD pass from QB Aaron Rodgers to WR James Jones that extended the lead to 21-0 against the division-rival Lions.
- ▶at New York Giants (12/4): Started his second career game (first of 2011) as both Bishop and Hawk were inactive with calf injuries...Finished with five tackles (four solo, one for loss) and a pass defensed...Broke up a QB Eli Manning pass intended for TE Jake Ballard on a crossing route late in the second quarter...Undercut the throw and nearly intercepted it, instead knocking it away...Tackle for loss came on the Giants' second drive of the first quarter when he crashed through the line of scrimmage past C Kevin Boothe and dropped RB Ahmad Bradshaw in the backfield for a 1-yard loss.
- ▶vs. Oakland Raiders (12/11): Made his second consecutive start in the absence of the injured Hawk and tied for the team lead with 12 tackles (eight solo), also causing two turnover plays with his second INT in three games and his first career forced fumble that was returned for a TD...Made the INT just before halftime when he carried TE Kevin Boss on a post pattern, maintaining underneath coverage with S Morgan Burnett over the top...Leaped to intercept the high throw from QB Carson Palmer in the end zone, downing it for a touchback...Forced fumble came on Oakland's second possession of the third quarter, after Palmer had completed a short

throw over the middle to FB Marcel Reece...Francois came up to tackle the ball-carrier, punching the ball out with his left hand...The ball traveled several yards backwards before being batted around by different players, and was picked up by LB Erik Walden, who returned it 5 yards for a TD to extend the Packers' lead to 43-7.

- ►at Kansas City Chiefs (12/18): Was relegated to his previous role on special teams with Hawk returning to the lineup...Was credited with a tackle in punt coverage, his career-high fourth special teams stop of the season.
- ▶vs. Chicago Bears (12/25): Appeared in the game on special teams, but did not record any statistics.
- ►vs. Detroit Lions (1/1): Appeared in the game on special teams, but did not record any statistics.

#### 61 Brett Goode, LS, 4th Year, Arkansas

- **2011 Season:** Dependable specialist who has performed flawlessly in each of the team's 68 regular-season and playoff games since being signed on the eve of the 2008 season...Served as the point man for each of K Mason Crosby's 16 successful FG attempts to start the 2011 season, in addition to the seven he made to close the 2010 regular season, which passed Chris Jacke for the most consecutive FGs made in the regular season in team history (17, 1993).
- ►vs. New Orleans Saints (9/8): Opened his fourth consecutive regular season as the team's snapper...Snapped for all six PATs and four punts during the game.
- ▶at Carolina Panthers (9/18): Snapped for all of the placements and punts, including Crosby's three successful FGs (37, 19, 34 yards) during the game.
- ▶at Chicago Bears (9/25): Snapped for both of Crosby's successful FGs (from both 37 and 28 yards) and was also a helpful coverage player on punts where the unit downed three and forced a fair catch, limiting the Bears to just two returns.
- ▶vs. Denver Broncos (10/2): Was successful on the operation of all of Crosby's career-high seven PAT tries and on the lone punt attempt by P Tim Masthay.
- ►at Atlanta Falcons (10/9): Delivered on each of Crosby's career-high tying four FGs, including his franchise-record-tying 56-yarder in the third quarter
- ▶vs. St. Louis Rams (10/16): Overcame what was a particularly windy day with gusts over 30 mph, snapping for all five punts, three extra points, and Crosby's franchise-record-tying 17th consecutive FG conversion, a 32-yard make that opened the game's scoring with 6:53 remaining in the first quarter.
- ▶at Minnesota Vikings (10/23): Centered both a FG and punt operation that had excellent performances inside the Metrodome...Delivered on Crosby's franchise-record 18th consecutive FG, a 39-yarder in the second quarter, and later on his 58-yard make late in the third quarter that now stands as the longest FG in team history...Also executed three snaps on each of P Tim Masthay's three punts, all of which landed inside the 20-yard line giving Masthay career-highs in both gross (59.3) and net (55.3) average (min. three attempts).
- ►at San Diego Chargers (11/6): Snapped for Crosby's successful 47-yard FG that capped the opening drive of the second half and each of his six PAT conversions.
- ▶vs. Minnesota Vikings (11/14): Snapped for Crosby's 25-yard FG in the second quarter, all six of his PATs and both of Masthay's punts in what was a sound all-around performance by the Green Bay special teams units.
- ▶vs. Tampa Bay Buccaneers (11/20: Centered each of Crosby's five successful PATs and delivered four snaps out of the punt formation...One of the snaps came on a punt protection that saw LB Jacob Cutrera come free on a rush and forced Masthay to tuck the ball and carry it 6 yards for a first down to continue the drive.
- ▶at Detroit Lions (11/24): Snapped for each of Crosby's successful FGs (32 and 35 yards) and all three of his PATs...Also centered Masthay's five punts, seeing a season-high four of them be downed inside the Detroit 20-yard line.
- ▶at New York Giants (12/4): Delivered on each of Crosby's five PATs and also his game-winning 31-yard FG as time expired, his first participation

- in a game-winning kick in his four-year career...Also snapped for each of Masthay's five punts, seeing four of them land inside the 20-yard line, as he became the first punter in franchise history to drop four or more inside the 20 in back-to-back games...As part of the punt-coverage unit, helped limit the Giants to zero return yards as three were fair caught and two were downed.
- ►vs. Oakland Raiders (12/11): Snapped for all of Crosby's season and career-high tying four successful FG attempts and also all of the PATs... Also downed Masthay's lone punt at Oakland's 34-yard line in the fourth quarter.
- ▶at Kansas City Chiefs (12/18): Snapped for each of Masthay's five punts, including his career-long 71-yarder in the second quarter...Was also credited with his first coverage stop of the season for running CB Javier Arenas out of bounds at the Kansas City 23-yard line in the third quarter.
- ▶vs. Chicago Bears (12/25): Part of a punt operation that limited explosive return man Devin Hester to just two returns for 7 yards (3.5 avg.), and also downed a pair of punts inside the 20-yard line...Also snapped for all five of Crosby's successful PATs.
- ▶vs. Detroit Lions (1/1): Snapped for each of Crosby's six successful PAT attempts and both of his FG opportunities, the first of which was a 22-yard make in the first quarterthat started what was a 45-point day for the Packers...Crosby's season total of 68 PATs set a new franchise record... Also centered Masthay's four punts during the game, helping the punter finish the regular season having set new single-season franchise records for both gross (45.6) and net average (38.6).

# 25 Ryan Grant, RB, 5th Year, Notre Dame

- **2011 Season:** Returned to the team after missing the final 15 games and postseason due to an injury (ankle) in 2010 and has resumed his hard-charging form...Started 14 of the 15 games in which he appeared, carrying 134 times for 559 yards (4.2 avg.) and catching 19 passes for 268 yards (14.1 avg.) as one-half of an imposing running back tandem that also featured second-year man James Starks.
- ▶vs. New Orleans Saints (9/8): Returned to the field for the first time in almost a year after suffering a season-ending ankle injury in the 2010 season opener at Philadelphia (Sept. 12)...Started the game and carried nine times for 40 yards (4.4 avg.) with a long run of 10 yards...Successfully picked up a blitz ing S Roman Harper on QB Aaron Rodgers' game-long 36-yard completion to WR Jordy Nelson on the offense's opening drive of the first quarter...The drive culminated with a 7-yard TD pass to WR Greg Jennings three plays later.
- ▶at Carolina Panthers (9/18): Carried six times for 25 yards (4.2 avg.) and also added three catches for 14 yards (4.7 avg.), helping to provide balance for what was ultimately a 419-yard offensive output on the afternoon...Combined with Starks, the duo produced 15 carries for 110 yards (7.3 avg.) against the Carolina defense, the offense's first 100-plus yard net rushing output of the young season.
- ▶at Chicago Bears (9/25): Led a productive rushing effort, carrying 17 times for a season-high 92 yards (5.4 avg.), his highest single-game yardage total since the end of the 2009 season when he posted 97 yards in a win over Seattle (12/27/09)...Established the run right away against a formidable Chicago front seven when he charged through the line for a 13-yard gain on the game's opening play...Had five carries of more than 10 yards, three of them coming over a four-play stretch on the offense's second drive of the third quarter, including his game-long 14-yarder...The drive culminated with a 28-yard K Mason Crosby field goal that put Green Bay ahead 20-10.
- ▶vs. Denver Broncos (10/2): Inactive with a kidney injury suffered late in the game against Chicago a week prior.
- ▶at Atlanta Falcons (10/9): Started at RB, but carried just seven times for 18 yards (2.6 avg.) and had one reception for six yards...Lost a fumble on a carry on the offense's first possession when CB Brent Grimes hit him right on the ball...Play broke a career-long streak of 333 rushing attempts without losing a fumble, one that dated back to the 2008 season finale (vs. Detroit, 12/28/08)...Was helpful in protection throughout the game, including when he picked up a blitzing CB Kelvin Hayden on Rodgers' 70-yard TD to WR James Jones late in the third quarter that gave Green Bay its

first lead at 15-14.

- ▶vs. St. Louis Rams (10/16): Carried nine times for 25 yards (2.8 avg.) and made two catches for 27 yards (13.5 avg.), including a season-long 15-yarder on a second-quarter scoring drive.
- ▶at Minnesota Vikings (10/23): Totaled nine carries for 29 yards (3.2 avg.) as part of a rushing offense that eclipsed the 100-yard mark for the fifth time in the season's first seven games.
- ►at San Diego Chargers (11/6): Started and carried four times for 16 yards (4.0 avg.).
- ▶vs. Minnesota Vikings (11/14): Struggled to get going in the run game, carrying eight times for just 6 yards (0.8 avg.)...Did however contribute as a receiver, making his season-long 17-yard catch midway through the third quarter...Rodgers would find FB John Kuhn on the next play for a 9-yard TD that extended the Packers' lead to 31-7.
- ►vs. Tampa Bay Buccaneers (11/20: Carried four times for 16 yards (4.0 avg.).. ►at Detroit Lions (11/24): Carried six times for 20 yards (3.3. avg.) and added three catches for 20 yards (6.7 avg.)...Helped sell the run fake on Rodgers' 65-yard play-action TD pass to Jones that extended the Packers' lead to 21-0 in the third quarter.
- ►at New York Giants (12/4): Carried a team-high 13 times, but netted only 29 yards (2.2 avg.) against a stingy Giants run defense...Posted his season-long 17-yard reception in the third quarter.
- ▶vs. Oakland Raiders (12/11): Led the rushing effort with an excellent performance, highlighted by a season-long 47-yard TD run on the offense's first play in the game...In total, carried 10 times for 85 yards (8.5 avg.) and two TDs...The pair of TDs tied his regular season career high that he has posted on three other occasions...On the long TD, took a handoff from Rodgers between C and LG, making a hesitation fake before hitting the hole that drew LB Rolando McClain into the wrong gap and freed him through the line and into the second level...Broke a tackle attempt by S Michael Huff and outran S Mike Mitchell the rest of the way for his first TD of the season...Rush was his longest since a 56-yard TD run vs. Seattle on Dec. 27, 2009 (he missed the final 15 games of 2010), and was the longest by a Packer this season...Second TD came from 6 yards out in the second quarter when he shot through the left side of the line and scored to extend Green Bay's lead to 31-0 with 7:06 to play in the opening half...Also made a 13-yard reception on a swing pass on the offense's second possession that set up a TD from Rodgers to TE Ryan Taylor on the following play... Paired with Kuhn, shouldered the entirety of the rushing load with Starks inactive due to an ankle injury and rookie RB Brandon Saine leaving the game with a concussion in the first half.
- ▶at Kansas City Chiefs (12/18): Started as the lone active RB on gameday... Led the team with 12 carries for 66 yards (5.5 avg.) and a long run of 18...Also posted a season-high 35 yards on three receptions (11.7 avg.), including a season-long 22-yard catch in the fourth quarter.
- ▶vs. Chicago Bears (12/25): Carried eight times for 44 yards (5.5 avg.), helping to create a balance for an efficient offense that manufactured five TD drives despite only possessing the ball for just over 24 minutes... Also made two catches for 34 yards (17.0 avg.), including his game-long 32-yard catch-and-run off of a screen pass on the game's opening drive... On the play, followed an initial block by RG Josh Sitton and then exploded through a lane created in part by a good downfield block by WR Donald Driver...Helped set up a TD pass from Rodgers to TE Jermichael Finley that gave Green Bay an early 7-0 lead it would never relinquish...Also stormed off of left end for his game-long run in the third quarter, bouncing off of a pair of hits, first from S Major Wright and then LB Lance Briggs, before finally being brought down.
- ▶vs. Detroit Lions (1/1): Rushed 12 times for 48 yards (4.0 avg.), and had one reception, a career-long 80-yard catch-and-run for a TD in the second quarter...On the play, engaged briefly with blitzing LB DeAndre Levy who came forward as part of a five-man pressure that featured both LBs on the field as rushers...Quickly released behind him, catching a dump-off pass from Matt Flynn and looking ahead at a side of the field that had just two defenders in front of him...Used the lanes created by excellent downfield blocks from both Driver and Nelson, and cut toward the sideline where he outran the rest of the trailing defenders to the end zone...Play marked his first receiving score since Dec. 22, 2008, at Chicago and was the longest

reception by a Packers RB since Elijah Pitts' 80-yard TD reception from Bart Starr vs. the Los Angeles Rams on Sept. 25, 1966.

#### 20 Alex Green, RB, Rookie, Hawaii

- **2011 Season:** A promising young weapon who had begun to see his role in the offense increase each week following an early-season Achilles injury...Had appeared in four games, seeing time on special teams and as the No. 3 RB on offense before suffering a season-ending knee injury at Minnesota in Week 7...Placed on injured reserve, Oct. 31.
- ▶vs. New Orleans Saints (9/8): Saw action in his professional contest, mostly on special teams...Made a good block on WR Randall Cobb's NFL record-tying 108-yard KR-TD, walling off S Isa Abdul-Quddus just long enough to allow Cobb a lane to run through at the beginning of the return...Also caught the action at the tail end of the return and finished off DE Junior Galette, who was still trailing the play.
- ►at Carolina Panthers (9/18): Listed as a gameday inactive after suffering an Achilles injury in practice on Sept. 16.
- ▶at Chicago Bears (9/25): Inactive.
- ▶vs. Denver Broncos (10/2): Returned to the gameday lineup in the absence of the injured Ryan Grant (kidney), serving as the top backup at RB and seeing time on special teams during the game...Saw his first action from scrimmage as a pro late in the fourth quarter when the team began resting its starters...Carried three times for 11 yards (3.7 avg.), ripping off an 8-yard run through the left side on his first carry.
- ▶at Atlanta Falcons (10/9): Appeared in the game, mostly on special teams but also briefly on offense where he recorded his first reception as a pro, a 6-yard gain to convert a key third-and-2 late in the first half...Drive resulted in the then-trailing Packers' second FG of the game, tightening the score to 14-6 just before halftime of what was eventually a 25-14 victory.
- ▶vs. St. Louis Rams (10/16): Inactive.
- ▶at Minnesota Vikings (10/23): Appeared in the game, but suffered a severe knee injury while blocking on the Packers' first kickoff return in the first quarter and did not return...The following day, it was announced that he would miss the remainder of the season due to the injury.

#### 95 Howard Green, NT/DE, 7th Year, Louisiana State

- **2011 Season:** Massive, well-traveled veteran continues to provide bulk and depth up front...Appeared in all 16 games for the first time in his career, starting five...Recorded 21 tackles (six solo) as a reserve DL while also serving as an interior protector and rusher on the placement units.
- ▶vs. New Orleans Saints (9/8): Active, but played only sparingly as the Packers employed their nickel defense featuring only two down linemen for most of the game.
- ►at Carolina Panthers (9/18): Saw limited snaps for the second consecutive week with the defense in nickel for most of the game.
- ►at Chicago Bears (9/25): Dressed but appeared only on placement rushes and protections as he did not see any time on defense.
- ▶vs. Denver Broncos (10/2): Appeared on 17 plays, making two tackles (one solo).
- ►at Atlanta Falcons (10/9): Saw action on seven defensive snaps, but did not record any statistics...Served as part of the protection unit on each of K Mason Crosby's career-high tying four FGs, including his then franchise record-tying 56-yarder in the third quarter.
- ▶vs. St. Louis Rams (10/16): Was particularly productive in limited action, being credited with a season-high four tackles (one solo) in 10 plays as part of a defense that did not give up a TD during the game...Occupied two blockers on LB A.J. Hawk's second-quarter sack when Hawk twisted around Green to drop QB Sam Bradford for a 9-yard loss.
- ▶at Minnesota Vikings (10/23): Appeared on a season-high 23 plays and recorded an assisted tackle...Was credited with a QB pressure when he came free from from a block by G Steve Hutchinson to pressure QB Christian Ponder into a throwaway on the Vikings' final drive of the fourth quarter that would ultimately end with a punt...Again served as part of the interior-protection unit for all four of Crosby's successful FG attempts, including his franchise-record 58-yarder in the third quarter.
- ►at San Diego Chargers (11/6): Saw 21 plays on defense and recorded an assisted tackle.

- ▶vs. Minnesota Vikings (11/14): Significant part of a defense that limited All-Pro RB Adrian Peterson to just 51 yards on 14 carries (3.6) during the game...Was credited with one assisted tackle and saw increased action in the defense's effort to limit Minnesota's dangerous running game.
- ▶vs. Tampa Bay Buccaneers (11/20): Started for the first time in 2011 with the defense opening in its base 3-4 alignment against the Buccaneers' powerful rushing attack...Posted two assisted tackles, the first coming when he combined with LB Desmond Bishop to drop RB LeGarrette Blount for a 3-yard loss in the backfield in the second quarter...Tackle behind the line extended the down-and-distance on a red-zone drive that ultimately ended with a FG.
- ►at Detroit Lions (11/24): Appeared briefly on defense and on special teams but did not record any statistics.
- ►at New York Giants (12/4): Made his second start of the season, appearing on 25 plays and tallying two tackles (one solo).
- ▶vs. Oakland Raiders (12/11): Started for the second consecutive week at RDE, posting three tackles (two solo).
- ►at Kansas City Chiefs (12/18): Started once again at RDE and saw action on a season-high 49 snaps in the absence of fellow DL Ryan Pickett who was inactive following a concussion suffered against Oakland the week before... Tied his season high with four tackles (one solo) and was an integral part of the short-yardage red-zone and goal-line defenses that limited to the Chiefs to just one TD in five red-zone trips and three goal-to-go situations. ►vs. Chicago Bears (12/25): Started at RDE and appeared on 20 plays,
- recording an assisted tackle.
- ▶vs. Detroit Lions (1/1): Appeared in the game on placements, but saw action on just one defensive play as the defense employed its nickel alignment for the bulk of the contest.

#### 6 Graham Harrell, QB, 1st Year, Texas Tech

- **2011 Season:** Developing young player who spent the first 13 weeks of the regular season on the team's practice squad before being signed to the active roster on Dec. 7...Was a gameday inactive for three weeks before dressing for the regular-season finale vs. Detroit (1/1/12), but did not appear in the game...Originally signed with the Packers as a non-drafted free agent in May 2010, spending time on both the practice squad and active roster in his first NFL season a year ago.
- ▶vs. Oakland Raiders (12/11): Inactive.
- ▶at Kansas City Chiefs (12/18): Inactive.
- ▶vs. Chicago Bears (12/25): Inactive.
- ▶vs. Detroit Lions (1/1): Part of the active gameday roster for the first time in 2011, dressing as the No. 2 QB behind Matt Flynn with Aaron Rodgers inactive (coaches' decision rest), but did not appear in the game.

#### 50 A.J. Hawk, LB, 6th Year, Ohio State

- **2011 Season:** Defensive signal caller and consistent defender who opened the first 11 games of the season at the 'Buck' LB position...Placed third on the defense with 104 tackles (73 solo), five passes defensed and 1½ sacks...Marked the fifth time in his six professional seasons that he has surpassed the 100-tackle plateau...Suffered a calf injury at Detroit in Week 12 and landed on the inactive list for the first time in his career at the N.Y. Giants in Week 13...Dressed for the game vs. Oakland in Week 14 but did not see any action as he was held out by the coaching staff.
- ▶vs. New Orleans Saints (9/8): Started at BLB and recorded five tackles (four solo) in the season opener...Also was featured on a variety of blitzes and was credited with a half-sack and three pressures...Half-sack came on a third-and-4 on New Orleans' first drive of the fourth quarter...Initially attempted to penetrate the line through its right side but with too much traffic, twisted around past LG Carl Nicks and teamed with CB/S Jarrett Bush to drop QB Drew Brees for a 10-yard loss, forcing a punt.
- ▶at Carolina Panthers (9/18): Started at BLB and was credited with three tackles (one solo) and a pass defensed...Broke up a QB Cam Newton pass intended for WR Legedu Naanee over the middle inside the Green Bay 5-yard line late in the fourth quarter.
- ►at Chicago Bears (9/25): Posted three tackles (all solo), contributing to a stingy run defense that yielded just 13 yards on 12 attempts (1.1 avg.), tied for the fourth-lowest total in team history...Made a third-down stop on

- RB Matt Forté after a 9-yard completion late in the third quarter...Initially dropped into a deep zone coverage, but changed directions to come up and tackle the elusive RB short of a first down to force a punt...The offense would score on the ensuing drive to extend the lead to 27-10.
- ▶vs. Denver Broncos (10/2): Made seven tackles (five solo) and deflected a pass that resulted in an INT for S Charlie Peprah in the fourth quarter...On the play, was in coverage of WR Eric Decker and delivered a hit just as the WR tried to haul in the pass, jarring it loose...The ball carromed up into the air and was secured by Peprah, allowing Green Bay to run out the remaining 1:54 on the clock...Also crossed with fellow ILB Desmond Bishop on a cross blitz in the third quarter, occupying blockers to free Bishop for an 8-vard sack.
- ▶at Atlanta Falcons (10/9): Matched his previous week total with seven tackles (five solo), also recording a QB hit and a pass defensed as part of a defense that did not allow a single point beyond the 12:29 mark of the second quarter...Also helped limit RB Michael Turner to just 56 rushing yards on 16 carries (3.5 avg.), including just 20 on six tries in the second half.
- ▶vs. St. Louis Rams (10/16): Had one of his most active, productive games of recent memory, recording a season-high 13 tackles (seven solo, one for loss) and his first full sack of the season, keying a defense that did not give up a TD for the first time in 2011...Made impactful plays on back-to-back snaps early in the second quarter...On the first, a first-down play at the Green Bay 42-yard line, dropped in coverage and tackled WR Brandon Gibson for no gain at the line of scrimmage after he'd slipped free of CB Tramon Williams' grasp...On the following play, used a delayed rush to the inside, twisting around DT Howard Green, who was engaged with two blockers...Found a huge gap in the middle of the protection and buried QB Sam Bradford for a 9-yard loss to force a third-and-long and an eventual punt...Also had another pressure just before halftime when he twisted with DE Jarius Wynn, shooting past LG Jacob Bell and into the pocket where Bradford was forced to throw the ball away.
- ▶at Minnesota Vikings (10/23): Finished with six tackles (five solo) and a QB hit...Forced QB Christian Ponder into a wide throw on a third-and-12 late in the second quarter when he brought pressure by blitzing up the middle and slamming into RB Adrian Peterson in the backfield, nearly hitting Ponder and forcing the him to get rid of the ball.
- ►at San Diego Chargers (11/6): Finished second on defense with seven tackles (four solo) and a QB hit.
- ►vs. Minnesota Vikings (11/14): Ranked third on the defense with eight tackles (seven solo).
- ▶vs. Tampa Bay Buccaneers (11/20): Tallied nine tackles (four solo) and a pass defensed...Made a powerful hit on TE Luke Stocker on the game's fourth play from scrimmage, coming up to drill the TE after a 1-yard completion in the right flat...Two plays later, blitzed between C and RG, beating C Jeff Faine to QB Josh Freeman and batting the QB's arm to cause a wobbly pass to fall incomplete, forcing a punt.
- ▶at Detroit Lions (11/24): Started the game and recorded seven tackles (five solo) and a pass defensed, but sustained a calf injury late in the first half and did not return...Broke up a pass from QB Matthew Stafford intended for TE Brandon Pettigrew on the Lions' first possession, diving in to knock the ball from the TE's grasp...Also was quick to diagnose a screen pass to RB Kevin Smith on the Lions' second possession and knifed through blockers to drop the RB after a gain of just 1 yard.
- ▶at New York Giants (12/4): Missed the first game of his six-year professional career, a streak of 98 consecutive games that came to an end with his being listed as an inactive due to the calf injury suffered the previous week at Detroit.
- ►vs. Oakland Raiders (12/11): Returned to practice on a limited basis late in the week, coming off of the inactive list to dress for the game, but did not play.
- ▶at Kansas City Chiefs (12/18): Returned to the lineup after missing each of the previous two games, starting at his familiar 'Buck' LB position and finishing second on the defense with 11 tackles (nine solo)...Teamed with fellow ILB D.J. Smith to take down RB Thomas Jones for a 2-yard loss on a first-down play from the Green Bay 3-yard line in the fourth quarer.
- ▶vs. Chicago Bears (12/25): Finished second on defense with 12 tackles (nine solo, one for loss)...Tackle for loss came on a third-down stop in the

second quarter when he shot through the line of scrimmage and met RB Armando Allen for a 4-yard loss to force a FG.

▶vs. Detroit Lions (1/1): Posted six tackles (five solo) and a pass defensed... Broke up a Stafford pass intended for Pettigrew in the end zone late in the third quarter, colliding with the TE as the ball arrived to knock the ball away.

#### 31 Davon House, CB, Rookie, New Mexico State

**2011 Season:** Rookie fourth-round draft pick who missed parts of training camp and the regular season with injuries...Dressed for the first time in Week 4 vs. Denver (Oct. 2), and made his professional debut at Minnesota (Oct. 23)...For the season, appeared in two games and was credited with one tackle on special teams.

▶vs. New Orleans Saints (9/8): Inactive...Was held out during the practice week due to an ankle injury suffered in the preseason finale vs. Kansas City (Sept. 1).

▶at Carolina Panthers (9/18): Inactive.

▶at Chicago Bears (9/25): Inactive.

▶vs. Denver Broncos (10/2): Active for the first time in his young career, but did not appear in the game.

▶at Atlanta Falcons (10/9): Inactive.

▶vs. St. Louis Rams (10/16): Inactive.

▶at Minnesota Vikings (10/23): Saw the first regular-season playing time of his young career, appearing on special teams, but did not record any statistics...Was active due to the absence of Sam Shields (concussion), who missed the entire week of practice and was inactive for the game.

▶at San Diego Chargers (11/6) - vs. Oakland Raiders (12/11): Inactive.

▶at Kansas City Chiefs (12/18): Returned to the gameday lineup for the first time since Oct. 23 and dressed for the game, but did not see any action.

▶vs. Chicago Bears (12/25): Inactive.

▶vs. Detroit Lions (1/1): Appeared for the second time during the regular season, playing on special teams...Was credited with his first career special teams tackle when he ran WR Stefan Logan out of bounds following a 14-yard return of a safety punt in the first quarter.

# 85 Greg Jennings, WR, 6th Year, Western Michigan

**2011 Season:** Standout WR who earned his second straight Pro Bowl berth in this his sixth season...Started each of the first 13 games and registered what was a team-leading 67 catches (at the time of his injury), netting 949 yards (14.2 avg.) and nine TDs before suffering a knee sprain in the second half against Oakland (Dec. 11)...Was inactive in Week 15 for the first time since Week 17 of the 2007 season, a streak of 55 consecutive games played including playoffs...At the time of the injury, his yardage total ranked ninth in the NFC and 13th in the NFL, and he ranked tied for eighth in the conference and tied for 10th in the league in receptions...Had eight catches of 25 or more yards through 13 games.

▶vs. New Orleans Saints (9/8): Opened the 2011 season with a bang, posting a team-leading seven catches and 89 yards, also adding a TD...Made his 41st career TD catch, a seven-yard score, to cap the offense's opening drive of the game in the first quarter...TD came when he was split out left in single coverage against CB Patrick Robinson, releasing to the outside at the snap and catching a perfect back-shoulder throw from QB Aaron Rodgers...Executed a similiar, albeit longer play later in the third quarter against CB Jabari Greer...Ran vertically after being split to the right side of the formation and looked back to haul in the 22-yard pass as he fell to the ground away from the defender...Made the catch despite being interfered with on the play, a penalty that was declined.

▶at Carolina Panthers (9/18): Finished the game with two catches for 55 yards, the second of which was a 49-yard TD reception on the fifth play of the second half...On the play, gained an inside release on CB Chris Gamble and was passed off to the responsibility of S Jordan Pugh...Ran vertically with Pugh outside the hashes, losing the safety when he faked to outside and cut inward toward the post...Hauled in the pass inside the 5-yard line and trotted into the end zone for the 42nd time in his career...Has now been on the receiving end of 27 TDs from Rodgers, and their next connection will move the duo into 10th place all time among the most productive TD combinations in team history...Helped produced the game's longest rush

later in the third quarter when his collision with S Sherrod Martin pushed the safety just beyond RB James Starks' running lane, allowing him to break into the secondary for a 40-yard gain...Also made a jarring block to help fellow WR Jordy Nelson finish his 84-yard TD that sealed the game for the Packers in the closing minutes of the fourth quarter...Came from the opposite side of the field to get a perfect angle on CB Captain Munnerlyn, who was pursuing Nelson...Leveled Munnerlyn from the side, allowing Nelson to go the final 25 yards and put the Packers ahead 30-16 with 2:26 remaining.

▶at Chicago Bears (9/25): Set a new career high with nine catches for 119 yards (13.2 avg.), consistently finding holes in the Bears' noted Cover-2 zone coverages...Stormed out of the gate with catches of 12, 19, 11 and 19 yards on the opening series of the game, accounting for 61 yards on an 80-yard scoring drive that culminated with a 6-yard TD from Rodgers to TE Jermichael Finley...Had six of his catches in the first quarter alone, the most by a Packer since WR Sterling Sharpe recorded the same number vs. Denver on 10/10/93...His game-long 25-yard catch came on a crossing route he ran from the left slot against CB D.J. Moore early in the fourth quarter...The game marked the 20th 100-yard performance of his career, tying WR Antonio Freeman for No. 5 all-time in franchise history, and the 119-yard output moved him past WR Carroll Dale (5,422) and into ninth place all-time on the team's career receiving yardage list.

▶vs. Denver Broncos (10/2): Started and recorded his 21st career 100-yard receiving game, collecting seven catches for 103 yards (14.7 avg.) and a TD...Kicked off the festivities on the offense's first drive of the game in the first quarter when he ran vertically from the left slot past CB Jonathan Wilhite and S Rahim Moore, hauling in a 43-yard pass from Rodgers to the Denver 21-yard line...Catch marked his league-leading 29th of more than 40 yards since 2007, and he joined Nelson and WR Randall Cobb as the first trio of Packers to eclipse the 75-yard mark in the same game since Nov. 4, 2007...Scored a 17-yard TD with 24 seconds remaining before halftime, when he took advantage of a blown coverage and trotted into the end zone untouched, putting Green Bay ahead 28-17 at the intermission... Joined Donald Driver, James Jones and Nelson as the first WR quartet in team history to all score TDs in the same game, also becoming the first group to accomplish the feat in the NFL since the 1991 season.

▶at Atlanta Falcons (10/9): Finished with four catches for 82 yards (20.5 avg.) and a TD, scoring on a 29-yard catch-and-run at the start of the fourth quarter to put Green Bay ahead 22-14, a lead it would never relinquish...On the TD, beat a jam near the line of scrimmage by CB Brent Grimes, breaking toward the middle of the field underneath what was a two-deep safety zone by the Falcons...Caught the ball from Rodgers at the 17-yard line, cutting across the field to evade S Thomas DeCoud and then racing up the opposite sideline past CB Dunta Robinson and S James Sanders before diving into the end zone from the 3-yard line...Marked the 29th time he and Rodgers have connected for a TD, tying them with Brett Favre/Bubba Franks and Arnie Herber/Don Hutson for the eighth-highest total in team history...With his final catch, the 351st of his career, surpassed RB Ahman Green for sole possession of seventh place all-time in team history for career receptions.

▶vs. St. Louis Rams (10/16): Led the offense with six catches for 82 yards (13.7 avg.), with a long of 24...Was held out of the end zone for just the second time in the season's first six games, but made his presence felt with three catches resulting in first downs during the game.

▶at Minnesota Vikings (10/23): Led the way once again with a team-high seven catches for 147 yards (21.0 avg.) and a TD...Yardage total was the third-highest single game output of his career...Scored a 79-yard TD on the second play of the second half, when he got behind CB Asher Allen on a go-route down the right sideline...S Husain Abdullah bit hard on a Rodgers pump-fake, leaving Jennings deep down the field by himself, 15 yards beyond the nearest defender...Trotted the remaining 40 yards for the TD, the fifth longest of his career...Play also made him and Rodgers the seventh most productive TD tandem in team history, despite it being just their fourth season together as starters...Suffered a bruised hand during the game but did not miss any action.

▶at San Diego Chargers (11/6): Led the team with six catches for 46 yards (7.7 avg.) and a TD...Made a diving 13-yard catch on a key third down

late in the second quarter to extend a drive that culminated in a 16-yard TD from Rodgers to Nelson to give Green Bay a 28-17 halfitme lead... Game-long 21-yard catch came on a second-and-9 late in the third quarter when he ran an out-and-up double-move against CB Quentin Jammer, fully extending his arms to pluck the ball and advance it for a first down on an eventual TD drive...Also drew a defensive holding penalty on Jammer that resulted in a first down on a second-quarter drive...Sixth TD catch of the season came early in the fourth quarter, extending the lead to 45-24, and would be Green Bay's final points of the game...On the play, a 4-yard strike from Rodgers, caught a back-shoulder throw in the right side of the end zone, working against Jammer who had his back turned to the QB.

▶vs. Minnesota Vikings (11/14): Finished with three catches for 32 yards (10.7 avg.) and his seventh TD of the season... Opened the offense's scoring with a 24-yard TD to cap the unit's first possession of the game in the first quarter... Play extended a 7-0 lead that came courtesy of an 80-yard punt return TD by WR Randall Cobb before the offense had possessed the ball in the first quarter.

▶vs. Tampa Bay Buccaneers (11/20): Held to a season-low two catches for 6 vards.

▶at Detroit Lions (11/24): Bounced back from a challenging game against Tampa Bay and led the way with five catches for 74 yards (14.8 avg.) and his eighth TD of the season...Eclipsed the 6,000-yard receiving mark in his 86th career game, joining WR James Lofton as the second faster to reach 6,000 in franchise history, trailing only WR Sterling Sharpe (84 games)... Scored the game's first points on a 3-yard TD pass from Rodgers in the second quarter...Two plays before the TD, drew a pass interference call against CB Brandon McDonald that set up a first-and-goal from the 1-yard line...Also had 19-yard catches on back-to-back plays on the opening possession of the second half, a drive that culminated with a TD...Game-long 31-yard catch came on a stutter-and-go that he ran along the left sideline against CB Aaron Berry in the fourth quarter.

▶at New York Giants (12/4): Led the way with seven catches for 94 yards (13.4 avg.) and his ninth TD of the season...With their 34th scoring hook-up, he and Rodgers moved into fourth place all-time in team history among proudctive TD duos...Also drew a pass interference call against CB Prince Amukamara early in the third quarter, a 20-yard penalty on a drive that he ended with a TD...On the TD play, was split out to the left against Amukamara once again, running straight at the DB before faking to the outside and cutting inward, catching a rainbow from Rodgers in the end zone to cap an 11-play, 80-yard drive that opened the second half and put Green Bay ahead 28-17...Made another of his signature clutch catches on the offense's final possession of the game, a hurry-up drive that culminated with a game-winning 31-yard FG by K Mason Crosby...On the play, caught a quick-out from Rodgers and advanced it quickly up the field, gaining 18 yards to the New York 12-yard line, setting up a more makeable kick that won the game.

▶vs. Oakland Raiders (12/11): Started and made two catches for 20 yards (10.0 avg.)...Drew a 25-yard defensive pass interference penalty against S Mike Mitchell that moved the chains on what was a third-and-16 in the second quarter...The offense would score on a 6-yard TD run by RB Ryan Grant two plays later...Suffered the injury after an 8-yard reception on the first series of the second half and did not return.

▶at Kansas City Chiefs (12/18): Was held out of practice during the week with the knee sprain suffered against Oakland...Landed on the gameday inactive list for the first time since the 2007 regular-season finale vs. Detroit (Dec. 30), ending a streak of 55 consecutive games played including playoffs.

▶vs. Chicago Bears (12/25): Inactive.

▶vs. Detroit Lions (1/1): Inactive.

# Streaks & Milestones

- In 2010, became the fifth player in team history to post three straight 1,000-yard receiving seasons, joining WRs James Lofton, Sterling Sharpe, Antonio Freeman, and Donald Driver...His total of 1,265 in 2010 was the 12th highest in club history...Is now also tied for fourth in franchise annals with 22 100-yard receiving games.
- Has 6,171 yards on 389 receptions (15.9 avg.) in his career...Ranks 8th in the team record book in yardage and is seventh in catches.
- Of his 49 career TD catches, 18 have been at least 40 yards in length.

#### 43 M.D. Jennings, S, Rookie, Arkansas State

**2011 Season:** Non-drafted free agent player who made the club out of training camp as the team's No. 4 safety...Was a regular on the gameday roster following the season-ending neck injury to veteran S Nick Collins, having participated exclusively on special teams in Weeks 2-17...Recorded nine tackles on the various special teams coverage units.

▶vs. New Orleans Saints (9/8): Inactive.

►at Carolina Panthers (9/18): Made his NFL debut, appearing only on special teams, but did not record any statistics.

►at Chicago Bears (9/25): Saw action on special teams, nearly blocking a third-quarter punt when he came through clean between C and LG and dove in front of P Adam Podlesh, narrowly missing contact with the ball.

▶vs. Denver Broncos (10/2): Appeared in the game on special teams, but did not record any statistics.

►at Atlanta Falcons (10/9): Appeared in the game on special teams, but did not record any statistics.

▶vs. St. Louis Rams (10/16): Appeared in the game on special teams, and was credited with his first career special teams tackle when he helped LB D.J. Smith bring down RB Quinn Porter inside the Rams' 20-yard line on a second-quarter kickoff return.

►at Minnesota Vikings (10/23): Saw action on special teams, but was not credited with any tackles.

►at San Diego Chargers (11/6): Saw action on special teams, but did not record any statistics.

▶vs. Minnesota Vikings (11/14): Saw action on special teams, making a great effort by sustaining his block on S Eric Frampton all the way down the field, helping to spring WR Randall Cobb's 80-yard punt return for a TD early in the first quarter..

▶vs. Tampa Bay Buccaneers (11/20): Appeared on special teams where he was credited with two tackles on the kickoff coverage unit...Also made a good block on S Corey Lynch at the start of Cobb's 55-yard punt return in the fourth quarter.

►at Detroit Lions (11/24): Bested his career high of two special teams tackles from the previous week by tying for a team high with three at Detroit... Recorded all three of his stops on the kickoff team, helping to hold explosive return-man WR Stefan Logan to a long of 33 yards in four attempts.

▶at New York Giants (12/4): Appeared in the game on special teams but did not record any statistics.

▶vs. Oakland Raiders (12/11): Appeared in the game on special teams and was credited with a tackle on the kickoff coverage unit.

►at Kansas City Chiefs (12/18): Played on special teams but not record any statistics.

▶vs. Chicago Bears (12/25): Appeared on special teams, but did not record any statistics.

▶vs. Detroit Lions (1/1): Played on special teams and tallied a special teams tackle on both the kickoff and punt coverage teams during the game.

#### 59 Brad Jones, LB, 3rd Year, Colorado

**2011 Season:** Reserve OLB and productive special teams player, he appeared in 14 games and was tied for third on the team with a careerhigh 11 special teams tackles...Also appeared on defense, playing most extensively vs. Detroit in Week 17 (Jan. 1), having posted 12 tackles (six solo) and a sack on the season.

▶vs. New Orleans Saints (9/8): Appeared in the game, but was limited to special teams duty and did not record any statistics.

▶at Carolina Panthers (9/18): Saw 11 plays on defense, recording two assisted tackles...One of his tackles came early in the second quarter when he stacked TE Jeremy Shockey on a run to his side and joined LB Desmond Bishop in stopping RB DeAngelo Williams after a 1-yard gain...Also posted a team-high three special teams tackles for the third time in his career (also at St. Louis 9/27/09, and vs. Detroit 10/18/09)...Made two tackles on the kickoff team and one in punt coverage, including when he teamed with TE Ryan Taylor to drop WR Armanti Edwards after a 7-yard punt return in the first quarter...Also combined with fellow LB Robert Francois to stop RB Mike Goodson at the Carolina 17-yard line on a fourth quarter kickoff.

▶at Chicago Bears (9/25): Saw action on special teams and was credited for

- a tackle in punt coverage when he stopped WR Devin Hester following a 21-yard return in the first quarter...In coverage on both punts and kickoffs, helped limit Bears' explosive returners to just two punt returns netting 30 yards (15.0 avg.) and three kickoff returns for 64 yards (21.3 avg.).
- ▶vs. Denver Broncos (10/2): Inactive after missing the week of practice with a hamstring injury suffered at Chicago a week prior.
- ►at Atlanta Falcons (10/9): Appeared in the game on special teams, but did not record any statistics.
- ▶vs. St. Louis Rams (10/16): Played on special teams, and maintained his tie for the team lead, by adding his fifth coverage tackle of the season on a second-quarter kickoff.
- ▶at Minnesota Vikings (10/23): Saw eight plays on defense but figured more prominently on special teams, where he contributed to coverage units that helped Green Bay win the field position battle by 122 yards and limited the Vikings to an average starting position at their own 20-yard line on 11 possessions.
- ▶at San Diego Chargers (11/6): Appeared on special teams and briefly on defense...Earned a special teams game ball and was credited with a tackle in punt coverage when he took down WR Patrick Crayton at the San Diego 31-yard line before the Chargers started their final drive of the game with 1:05 remaining.
- ▶vs. Minnesota Vikings (11/14): Appeared on special teams and also on defense late in the game...Recorded a special teams tackle and was part of coverage units that limited the Vikings to a total of 69 return yards on a combined six returns (four kickoff, two punt)...Also made a well-sustained block upfield on LB Larry Dean on WR Randall Cobb's 80-yard punt return TD that gave Green Bay a 7-0 lead early in the first quarter.
- ▶vs. Tampa Bay Buccaneers (11/20): Saw action both in his regular special teams duty and on defense in a limited rotation at OLB...Tallied his seventh special teams tackle of the season when he brought down WR Sammie Stroughter at the Tampa Bay 18-yard line early in the second quarter...Also recorded a solo tackle on defense.
- ▶at Detroit Lions (11/24): Appeared both on special teams and briefly on defense, recording a tackle in each phase...Eclipsed his previous career high (8, 2009) with his ninth coverage tackle of the season, this one coming as a member of the kickoff team.
- ▶at New York Giants (12/4): Played exclusively on special teams and did not record any statistics, but was part of the punt coverage team that held the Giants without any returns in five attempts.
- ▶vs. Oakland Raiders (12/11): Appeared both on special teams and for five defensive snaps late in the game...Did not record any tackles but was credited with both a QB hit and a pressure...Registered the QB hit when he lined up at LOLB and used an excellent spin move to beat RT Khalif Barnes, hitting QB Carson Palmer as he set to throw, forcing a pass that fell well short of its intended target and was intercepted by CB Sam Shields.
- ►at Kansas City Chiefs (12/18): Appeared in the game on special teams, but did not record any statistics.
- ▶vs. Chicago Bears (12/25): Helped key what was an impressive special teams performance and also appeared on 19 defensive plays...Credited with two tackles in kickoff coverage, helping to contain the explosive Devin Hester to a 23.4-yard average on five returns...First tackle came when he brought down Hester at the Chicago 16-yard line in the first quarter...Also ran Hester out of bounds at the Chicago 20 in the third quarter.
- ▶vs. Detroit Lions (1/1): Started at LOLB with LB Clay Matthews on the inactive list (coaches' decision rest), his first start since Week 7 of 2010, appearing on a season-high 36 plays and recording six tackles (four solo) and his first sack of the season...Sack came in the fourth quarter when he beat RT Gosder Cherilus on a speed rush to the outside and then dipped beneath the tackle, dropping QB Matthew Stafford for a 7-yard loss...Play marked his first sack since Week 16 of the 2009 season.

#### 89 James Jones, WR, 5th Year, San Jose State

**2011 Season:** Another of the talented, maturing weapons in Green Bay's offensive stable, he added depth and big-play ability to a dynamic receiving corps...For the season, appeared in all 16 games and ranked fourth on the team with 38 catches for 635 yards (a career high 16.7 avg.) and a career-high seven TDs, having seen his breakout 2011 performance come

- in Week 5 at Atlanta, where he led the team with five catches for 140 yards (28.0 avg.) and a TD.
- ►vs. New Orleans Saints (9/8): Played in the game, but recorded just one catch for 1 yard.
- ►at Carolina Panthers (9/18): Saw action on offense, making a 15-yard catchand-run on the offense's opening drive of the game, his lone reception.
- ►at Chicago Bears (9/25): Had four catches for 24 yards (6.0 avg.), with a long catch of 13...Made a good block on CB Tim Jennings after lining up wide to the right and seeing QB Aaron Rodgers connect with WR Randall Cobb at the snap of the ball near the line of scrimmage...Block gave Cobb a lane as he picked up 13 yards on the play.
- ▶vs. Denver Broncos (10/2): Made his most significant receiving contributions of the season to that point, making three catches for 48 yards (16.0 avg.) and his first TD of 2011, a 16-yard strike from Rodgers late in the third quarter...On the play, released to the outside against CB André Goodman but curved the route back in toward the post, catching the ball from Rodgers just shy of the end line in the back of the end zone...Joined Donald Driver, Greg Jennings and Jordy Nelson as the first WR quartet in team history to each score a TD in the same game, and became the first group to do it for any team in the NFL since the 1991 season (Houston Oilers).
- ▶at Atlanta Falcons (10/9): Led the team in receiving with a career-high 140 yards on five catches (28.0 avg.), including a 70-yard TD, his fourth TD of more than 65 yards in his career...On the play, released from the right slot and found himself matched in one-on-one coverage against S Thomas DeCoud deep in the secondary...Turned DeCoud around with a move to the inside, catching the ball from Rodgers inside the Atlanta 45-yard line and going the rest of the way for the TD to give Green Bay its first lead, 15-14...Yardage output bested his previous career high of 132 yards at Jacksonville, Dec. 14, 2008.
- ▶vs. St. Louis Rams (10/16): Finished with just one catch, but made it count as the reception went for a 35-yard TD in the second quarter...On the play, lined up to the right against CB Justin King and dragged a backside post across the hashes in-step with a bootlegging Rodgers, who had rolled to his left...Separated from King near the end zone and hauled in a perfect ball from Rodgers beyond the goal line, the offense's first TD of the game and first of three consecutive TD drives of the quarter...Play marked the third consecutive game in which he has caught a TD pass, the first and longest such streak of his career.
- ▶at Minnesota Vikings (10/23): Placed second on the team with four catches for 63 yards (15.8 avg.)...His longest catch came on a TD drive in the third quarter when he was split out to the right and ran a deep in, in front of S Husain Abdullah...Caught the ball and spun away from Abdullah a tthe 19, getting all the way to the Vikings 6-yard line on what was a 27-yard pickup...The offense would score a TD two plays later to extend the lead to 27-17...Also drew a pass-interference call against CB Asher Allen on a drive in the second quarter that resulted in a 39-yard FG by K Mason Crosby.
- ▶at San Diego Chargers (11/6): Saw his lone catch go for a 21-yard TD to extend the Packers' lead to 38-24 early in the fourth quarter...On the play, was split out to the left side of the formation and ran a stutter-and-go against CB Marcus Gilchrist, hauling in a rainbow from Rodgers as he crossed the goal line for his fourth TD of the season.
- ▶vs. Minnesota Vikings (11/14): Made one catch for 9 yards, converting a third-and-2 on a drive that ended four plays later with a 4-yard TD from Rodgers to Nelson that extended Green Bay's lead to 38-7.
- ▶vs. Tampa Bay Buccaneers (11/20): Appeared in the game both on offense and special teams but was held without a reception for the first time since Week 1...Drew an illegal contact penalty against CB E.J. Biggers on a third-quarter incompletion that resulted in an automatic first down for the offense...Helped block for Cobb's 55-yard punt return in the fourth quarter, initially sealing RB Kregg Lumpkin at the start of the return..
- ▶at Detroit Lions (11/24): Led the team in yardage with 94 yards on three catches (31.3 avg.), and his career-high tying fifth TD of the season, a 65-yard exclamation point that extended the Packers' lead to 21-0 in the third quarter...On the play, ran a post against CB Brandon McDonald, as Rodgers ran a play-action fake to RB Ryan Grant, drawing up S Chris

Harris and all three Detroit LBs...Gained a stride on McDonald and caught the ball inside the Detroit 40, cutting across the field diagonally, outrunning the trailing defenders to the end zone...Became the fourth player on the team to eclipse the five-receiving TD plateau in 2011, just the second time in franchise history that a Green Bay team accomplished that feat, and is the only player on the current roster to have scored at least five TDs in each of the last three seasons...Earlier in the game, drew a defensive pass interference on CB Eric Wright on a third down during the first drive of the second quarter to move the chains.

►at New York Giants (12/4): Appeared on both offense and special teams, but did not record any statistics.

▶vs. Oakland Raiders (12/11): Made two catches for 29 yards (14.5 avg.)... Game-long 21-yard catch came late in the first quarter when he caught a short pass near the right sideline, broke a tackle by CB Stanford Routt and sped up the field before being pushed out of bounds.

►at Kansas City Chiefs (12/18): Finished with two catches for 17 yards (8.5 avg.).

▶vs. Chicago Bears (12/25): Posted the first multi-TD game of his career, finishing second on the team with four catches for 50 yards (12.5 avg.)...The first TD came on a 2-yard throw from Rodgers that capped a two-minute drive just before halftime and sent Green Bay to the locker room with a 14-3 lead...On the scoring play, beat CB Zackary Bowman on a quick slant at the line of scrimmage for his career-high sixth TD of the season...Helped set up the TD by catching a deep-in earlier in the drive, running across the middle after separating from CB Charles Tillman in man-coverage, then cut diagonally up the field for a 32-yard gain that gave Rodgers claim to the franchise's single-season passing yardage record...Also beat Bowman for a 7-yard TD on a back-shoulder throw late in the third quarter, capping a 12-play, 75-yard drive and extending the lead to 28-10.

▶vs. Detroit Lions (1/1): Saw significant reps as one of just three active WRs on gameday with both Jennings (knee) and Cobb (groin) sidelined with injuries...Posted a season-high six catches for 89 yards (14.8 avg.) during the game...Made two catches for 56 yards (28.0 avg.) on the team's two-minute drive in the fourth quarter that set up the game-winning TD...Highlight play came when he beat CB Chris Houston down the right sideline hand hauled in a perfect throw from Flynn over his shoulder to convert a critical third-and-4 from the Detroit 46-yard line with just 1:25 remaining...The offense would score two plays later to take a 45-41 lead that stood as the game's final score.

#### 30 John Kuhn, FB, 6th Year, Shippensburg

**2011 Season:** Steady, veteran utility player who was named as the NFC's starter for the Pro Bowl this season, the first selection of his career... Became the first Green Bay FB to earn the honor since William Henderson in 2004...Throughout the season, has continued to produce both as a blocker, ball carrier and receiver on offense, and also as a core player on special teams...Appeared in all 16 games, with three starts at FB, having carried 30 times for 78 yards (2.6 avg.) and four rushing TDs, also adding 15 catches for 77 yards (5.1 avg.) and two receiving scores...Joined by RB Ryan Grant as the only two players on the team to have recorded both a rushing and receiving TD in 2011, and is the first Packer to have both in four straight seasons since RB Ahman Green did so from 2001-04.

▶vs. New Orleans Saints (9/8): Carried twice for five yards in the season opener, scoring the team's final points on a 1-yard TD with 11:50 remaining in the fourth quarter...Took the handoff from QB Aaron Rodgers and charged forward between C and RG, going untouched into the end zone for his seventh career rushing TD...Also added two receptions for seven yards...On special teams, made one of the plays of the game when he helped keep WR Randall Cobb from hitting the ground after spinning out of a hit on a third quarter kick return...Held Cobb up and redirected his balance, allowing him to advance the ball another 70-plus yards for a TD, tying the NFL record with a 108-yard KR-TD.

►at Carolina Panthers (9/18): Started at FB and made his typically impactful, if not always publicized contributions on both offense and special teams... Continued to be a productive weapon near the goal line, again scoring on a 1-yard run up the middle for the team's first points in the second quarter...Also had a pair of good blocks on explosive plays...The first came on

RB James Starks' 40-yard jaunt in the third quarter...Out of a three-man backfield with TE Tom Crabtree also serving as a FB, led the way through the right side of the line, covering up LB Thomas Davis and allowing Starks to make his way into the secondary untouched...On Rodgers' 84-yard TD pass to WR Jordy Nelson late in the fourth quarter, stayed in to block on a play-action fake to Starks and teamed with the RB to pick up a blitzing S Charles Godfrey...The score put Green Bay ahead 30-16 with 2:26 remaining...Also added one reception for seven yards.

▶at Chicago Bears (9/25): Had one catch for 7 yards and was an integral part of the blocking unit that cleared the way for Grant's 92-yard day... Consistently made it to the linebacker level to joust with standout LBs Lance Briggs and Brian Urlacher...Made a good block on Urlacher on an 11-yard run by Grant early in the third quarter...Was also credited with a tackle in punt coverage when he helped bring down the explosive WR Devin Hester, who the unit limited to just one return during the game.

▶vs. Denver Broncos (10/2): Had one carry for 3 yards and one reception for 5 yards, also contributing as a blocker on key plays through the game... Stayed in as part of an eight-man protection on Rodgers' 50-yard TD strike to Nelson, and teamed with TE Tom Crabtree to wall off DE Robert Ayers to give Rodgers time to throw downfield...Lone carry came on a third-and-1 that he successfully converted in the third quarter, leading to a Rodgers 8-yard TD run two plays later...Also had an excellent lead block on standout LB D.J. Williams on Starks' game-long 22-yard run in the fourth quarter.

▶at Atlanta Falcons (10/9): Made one catch for 6 yards, but did not carry the ball...Stayed in to protect against a 5-man pressure on a first-and-10 late in the third quarter, picking up a blitzing LB Curtis Lofton, allowing Rodgers to find WR James Jones for a 70-yard TD that put the Packers ahead 15-14, their first lead of the game...Also picked up LB Stephen Nicholas following a play-action fake on Rodgers' 29-yard TD hookup with WR Greg Jennings.

▶vs. St. Louis Rams (10/16): Carried the ball twice in short-yardage situations, gaining just a yard on the two combined rushes...As usual, was dependable as a blocker and early in the in the second quarter, spun and flattened LB James Laurinaitis in the hole between LG and LT, freeing Starks for his game-long 15-yard carry...Rodgers found Jones for a 35-yard TD on the following play, the Packers' first TD of the game.

▶at Minnesota Vikings (10/23): Finished with one carry for 1 yard and had his lone catch go for a 2-yard TD to kick off Green Bay's scoring in what was a 33-27 win...On the play, lined up at FB and released through the middle of the line of scrimmage on a quick out to the left...Found a hole in a zone between LB Erin Henderson and S Husain Abdullah and caught a bullet from Rodgers just inside the goal line, his first receiving TD of the season and the seventh of his career...Also had a key block on RB Ryan D'Imperio to free WR Randall Cobb further up the sideline on his season-long 42-yard punt return that set up a TD early in the third quarter.

▶at San Diego Chargers (11/6): Had one catch for 4 yards and converted his lone short-yardage rushing opportunity when he plowed forward for 2 yards on a third-and-1 just before the two-minute warning of the first half...The offense scored a TD six plays later to extend the lead to 28-17 at halftime...Also was helpful as a blocker, staying in on Rodgers' game-long 64-yard completion to Nelson early in the fourth quarter, teaming with Crabtree to block LB Darryl Gamble while Rodgers bootlegged out to the right side...Also picked up his second special teams tackle of the season on the punt-coverage unit.

▶vs. Minnesota Vikings (11/14): Made two catches for 9 yards (4.5 avg.), including his career-high tying second receiving TD of the season in the third quarter...TD came from nine yards out, extending the Packers' lead to 31-9, the eighth receiving TD of his career.

▶vs. Tampa Bay Buccaneers (11/20): Had a handful of meaningful, if not statistically glamorous contributions in a hard-fought victory...Lone rush came on a goal-line carry in the fourth quarter that he took behind center and bulled over LB Adam Hayward on his way into the end zone for a 2-yard TD, his third rushing TD of the season and ninth of his career...Made a clutch recovery of an onside kick attempt late in the fourth quarter, emerging from a pile with the ball to maintain possession with the Packers clinging to a 28-26 lead with under five minutes remaining in the game...On the

ensuing drive, made an excellent pickup of a blitzing CB Ronde Barber, allowing Rodgers time to find Nelson for a 40-yard TD that extended the lead to 35-26, sealing the game for Green Bay...Also made one reception during the game.

- ▶at Detroit Lions (11/24): Finished with a season-high five carries for 5 yards and his career-high-tying fourth rushing TD of the season...TD came on a 1-yard plunge off of RT when he followed a lead block by NT B.J. Raji who lined up in the backfield...Extended the lead to 14-0 and capped an 11-play, 77-yard drive to open the second half...Also added a season-long 10-yard reception.
- ▶at New York Giants (12/4): Carried twice for 7 yards (3.5 avg.) and contributed in protection against an aggressive Giants' front...Picked up and made an excellent block on blitzing LB Michael Boley on Rodgers' 20-yard TD pass to Jennings to cap the opening drive of the second half.
- ▶vs. Oakland Raiders (12/11): Carried a season-high 10 times for 46 yards (4.6 avg.) as the offense matched its season-high net rushing total of 136 yards on 24 carries (5.7 avg.)...Volume of rushing attempts was his highest since Week 9 of 2010 when he ran the ball 13 times against Dallas...Saw his carries increase due to injuries at the RB position as Starks was inactive due to an ankle injury and rookie RB Brandon Saine left with a concussion in the second quarter.
- ►at Kansas City Chiefs (12/18): Started for the third time, carrying twice without gaining a yard...Also had one catch, an 11-yard reception off of a screen on the offense's no-huddle TD drive to pull within five points late in the fourth quarter.
- ▶vs. Chicago Bears (12/25): Did not touch the ball for the first time in a game in 2011, but made contributions as both a blocker and on special teams...Met Urlacher in the hole, allowing Grant to get to the outside on his game-long 24-yard carry in the third quarter...Two plays later, stayed in to block as part of a seven-man protection on Rodgers' 55-yard TD pass to Nelson that extended the Green Bay lead to 21-10...Also downed a punt at the Chicago 10-yard line in the fourth quarter, one of the three that were landed inside the 20-yard line by P Tim Masthay during the game.
- ▶vs. Detroit Lions (1/1): Posted two carries for five yards (2.5 avg.) and also made two catches for 10 yards (5.0 avg.).

## 70 T.J. Lang, G. 3rd Year, Eastern Michigan

- **2011 Season:** First-year starter at LG regarded as a physical player with good athleticism and the nastiness required to play on the interior at the pro level...Held his own throughout the season, blocking for the league's No. 1-ranked scoring offense (35.0 ppg.), No. 3 yardage offense (405.1 ypg.) and No. 1-rated passer (122.5)...Joined C Scott Wells as the only two offensive players to start all 16 games in 2011.
- ▶vs. New Orleans Saints (9/8): Made his first career start at LG, also his first start at any position since late in the 2009 season when he filled in at LT... Had a solid performance up front, helping the unit generate 399 yards of total offense and score 35 of the team's 42 points, the second most in a season opener in franchise history...Made one of his better plays in protection when he picked up a blitzing LB Jonathan Casillas to allow QB Aaron Rodgers time to hit WR Randall Cobb for a 32-yard catch-and-run TD later in the first quarter...Also executed a good block on RB James Starks' 17-yard TD run in the second quarter, quickly making his way out to the second level to account for LB Jonathan Vilma, allowing Starks additional time to break tackles and score.
- ▶at Carolina Panthers (9/18): Fared well on the interior for the second consecutive week, helping protect for another 300-yard passing day by Rodgers and a 5.9-yard average per carry in the running game...Made a sound block on NT Sione Fua on Starks' game-long 40-yard carry in the third quarter...Wells passed Fua off and he successfully spun him away from the play, allowing Starks to come through the line untouched.
- ▶at Chicago Bears (9/25): Helped clear the way for a 392-yard output, producing a balance between both run and pass against the formidable Chicago defense...Line allowed just two sacks of Rodgers in 40 dropbacks and also created consistent running lanes for RB Ryan Grant to rush for 92 yards on 17 carries (5.4 avg.)...Made an excellent block at the second level on LB Lance Briggs on Grant's game-long 14-yard run early in the third quarter...Also had an impressive blitz pick-up on Rodgers' 24-yard

- completion to TE Jermichael Finley early in the second quarter...At the snap, helped C Scott Wells with DT Anthony Adams, but turned to pick up a blitzing LB Brian Urlacher, allowing Rodgers just enough time to release the ball.
- ▶vs. Denver Broncos (10/2): Part of a protection unit that allowed for 507 yards of total offense and six TD drives en route to a 49-23 victory over Denver...Line yielded just two sacks (none of which were charged to him) and also blocked for a healthy 4.0-yard average per carry in the run game... Had a pair of blocks on Starks' game-long 22-yard run early in the fourth quarter, starting in combination with Clifton against DT Kevin Vickerson and extending to the LB level to block LB Von Miller, freeing Starks into the secondary.
- ▶at Atlanta Falcons (10/9): Helped maintain continuity for an OL that played most of the game with young backups at each of the tackle positions due to injuries to starters Bryan Bulaga and Chad Clifton...Admirable performance allowed Rodgers to complete 26-of-39 for 396 yards and two TDs in a come-from-behind 25-14 road win over the Falcons...Had a nice play in protection when he teamed with Wells to block DT Peria Jerry on Rodgers' 70-yard TD pass to WR James Jones...Also contributed to another scoring play when he walled off DT Jonathan Babineaux on Rodgers' 29-yard TD pass to WR Greg Jennings on the first play of the fourth quarter.
- ▶vs. St. Louis Rams (10/16): Had yet another sound day in protection, allowing Rodgers to throw for 300 yards and three TDs while only being sacked once on the afternoon...Blocked out on DE James Hall, allowing LT Marshall Newhouse to pick up a blitzing LB Chris Chamberlain on Rodgers' career-long 93-yard TD to WR Jordy Nelson in the second quarter...Play marked the fourth longest completion in team history.
- ▶at Minnesota Vikings (10/23): Had one of his better games against a talented Vikings front, allowing Rodgers time to eclipse the 300-yard passing plateau for the sixth time in seven games while also recording the second-highest passer rating of his career (146.5)...Part of an offensive line that helped burn the final 2:30 off the game clock in the fourth quarter with a "four-minute" situational drive that saw Starks gain 55 yards on six carries...Sealed the backside with a block on LB Erin Henderson on Starks' 15-yard burst on the first play of the drive, one that also featured runs of 20 and 13 yards before the Packers kneeled on the ball...Also served on the protection unit for all four of K Mason Crosby's FG attempts, including his franchise record 58-yarder in the third quarter.
- ▶at San Diego Chargers (11/6): Helped key an efficient offensive effort that netted 31 points on five scoring drives...Allowed Rodgers time to complete 21-of-26 for 247 yards and four TDs, his NFL record eighth consecutive game with a 110-plus QB rating...Got great movement on DT Tommie Harris, pushing him well to the right on Starks' game-long 20-yard carry off LG in the second quarter...On Rodgers' 25-yard scramble late in the second quarter, started by blocking DT Tommie Harris to the inside and then helped RG Josh Sitton on DT Cam Thomas, freeing the QB for the third-longest rush of his career.
- ▶vs. Minnesota Vikings (11/14): Part of another impressive effort by an offense that netted 38 points and put together a streak of four consecutive TD drives in the second half...Allowed Rodgers to complete 23-of-30 attempts for 250 yards and four TDs, becoming just the second QB in league history to post three consecutive games (min. 15 attempts) with a 140-plus passer rating (140.1).
- ▶vs. Tampa Bay Buccaneers (11/20): Helped control the Tampa front, as the line allowed just two sacks during the game...Allowed Rodgers to break the NFL record with his 10th consecutive 110-plus rating game, as he guided five TD drives to help the offense meet its league-leading scoring average and outscore Tampa en route to a 35-26 victory.
- ▶at Detroit Lions (11/24): Helped silence an aggressive, powerful Detroit front, allowing Rodgers to complete 22-of-33 for 307 yards and become the first QB in NFL history to post a 100-plus QB rating in 11 straight games...Offensive line allowed just one negative yardage sack (the other was a zero-yard scramble) and helped Green Bay mount a 24-0 lead through three quarters...Help sell the run-fake and the maintain his set against DT Corey Williams on Rodgers' 65-yard play-action TD pass to WR James Jones that extended the lead to 21-0 in the third quarter.
- ▶at New York Giants (12/4): Had a solid day in protection against a deep

and talented Giants defensive line, allowing Rodgers to complete 28-of-46 attempts for 369 yards and four TDs in a hostile road environment... Rodgers set single-season franchise records for 300-yard games (eight) and three or more TD passes (nine) and was sacked just twice during the game...Identified and made a good pick-up of a blitzing LB Jacquian Williams on Rodgers' 20-yard TD throw to Jennings that capped an 11-play, 80-yard TD drive to open the second half.

▶vs. Oakland Raiders (12/11): Part of a protection unit that helped pave the way for eight scoring drives (4 TD, 4 FG) and 391 yards of offense, highlighted by a 136-yard rushing total that tied the offense's season high through 13 games...Made a block on S Mike Mitchell on the offense's first play of the game, helping to spring Grant for a 47-yard TD run, the longest gain on a carry by a Green Bay player in 2011...Also teamed with Wells to block DT Desmond Bryant on Rodgers' 37-yard TD pass to Nelson in the second quarter, a scoring strike that was the QB's 39th of the season, tying the franchise's single-season record.

►at Kansas City Chiefs (12/18): Started the game at LG, but shifted to RT in the second half following injuries to both Bulaga (knee) and Derek Sherrod (leg)...Was his first action at RT since early in the 2009 season.

▶vs. Chicago Bears (12/25): Started at RT for the first time since Week 10 of 2009 with Bulaga sidelined with the knee injury...The line did not allow Rodgers to be sacked and helped clear the way for five TD drives, all culminating with TD passes, a single-game career high for the QB that tied a franchise record...Also made a good set against DE Israel Idonije on Rodgers' 32-yard completion to Jones late in the second quarter...On the play, Rodgers set the single-season franchise record for passing yardage and the offense would score five plays later to extend the lead to 14-3 before halftime.

▶vs. Detroit Lions (1/1): Started the game at his familiar LG post with the veteran Clifton having returned to the lineup for the first time since Week 5...Kicked out to RT after Clifton was removed from the game (rest) and played the rest of the contest there...Was matched regularly for three quarters against noted pass rusher DE Cliff Avril, who he shutdown as Avril was not credited with a tackle in the official game statistics...His consistent protection helped provide the time that allowed backup QB Matt Flynn to break the franchise's passing yardage (480) and TD (six) records en route to seven scoring drives (six TDs, one FG) and the team's fifth 45-point outing of the season.

#### 57 Jamari Lattimore, LB, Rookie, Middle Tennessee State

**2011 Season:** An upside prospect and one of three non-drafted free agents to make the club out of training camp...Put together an impressive preseason after making the conversion from collegiate DE to OLB... Has appeared in eight games, almost exclusively on special teams, having recorded four tackles on the various coverage units.

▶vs. New Orleans Saints (9/8): The first non-drafted rookie to see game action for the Packers in 2011, made his NFL debut on special teams in the season opener...Made an excellent block on WR Randall Cobb's NFL record-tying 108-yard KR-TD, when he flattened LB Will Herring at the beginning of the return...Also appeared on the coverage units but did not record any statistics.

▶at Carolina Panthers (9/18): Appeared on special teams, notching his first career tackle on the game's opening kickoff, when he weaved his way through traffic and off of a block to drop RB Mike Goodson at the Carolina 15-vard line.

▶at Chicago Bears (9/25): Made two tackles in kickoff coverage and was awarded a special teams game ball as he helped limit the Bears returners to a 21.3-yard average on three returns...Fought his way through a double team on the team's first kickoff of the first quarter, forcing his way into the return path of WR Devin Hester who tried to hurdle him and was tackled by LB Robert Francois...Following the Packers final TD early in the fourth quarter, covered the ensuing kickoff and came through clean to drop WR Johnny Knox at the Chicago 17-yard line after only a 13-yard return...Also saw his first scrimmage action of the season on the final three plays of the game when LB Clay Matthews was removed (coach's decision).

▶vs. Denver Broncos (10/2): Inactive (shoulder).

▶at Atlanta Falcons (10/9): Returned to action, appearing exclusively on spe-

cial teams, but did not record any statistics as the Falcons were limited to just two returns (one punt, one KO) during the game.

▶vs. St. Louis Rams (10/16): Appeared in the game on special teams but did not record any statistics.

▶at Minnesota Vikings (10/23): Aggravated the shoulder injury against St. Louis and missed the game, listed as a gameday inactive.

▶at San Diego Chargers (11/6) - at New York Giants (12/4): Inactive.

►vs. Oakland Raiders (12/11): Returned to the lineup, appearing both on special teams and on a season-high 18 defensive plays in the second half, but did not record any statistics.

▶at Kansas City Chiefs (12/18): Appeared in his second consecutive game, playing exclusively on special teams, recording a tackle in punt coverage... Tackle came when he corraled CB Javier Arenas after a 17-yard return that saw him wiggle away from a pair of other tackles...Also downed a second-quarter punt by P Tim Masthay at the Chiefs' 15-yard line.

▶vs. Chicago Bears (12/25): Appeared on special teams and also saw action on eight defensive plays in the second half, but did not record any statistics

▶vs. Detroit Lions (1/1): Played on special teams, but did not record any statistics.

#### 22 Pat Lee, CB, 4th Year, Auburn

**2011 Season:** Maturing defender who provided depth in the secondary and was a regular on special teams...Played in all 16 games during the regular season, primarily on special teams, where he tied for the team lead with a career-high 12 tackles on the coverage units.

▶vs. New Orleans Saints (9/8): Saw most of his playing time on special teams, but was also used on 12 defensive snaps late in the game following an injury to CB Tramon Williams (shoulder)

►at Carolina Panthers (9/18): Played exclusively on special teams and did not record any statistics.

▶at Chicago Bears (9/25): As a gunner in punt coverage, played a critical role in allowing just two returns during the game as the unit downed three kicks and forced a fair catch...Downed a 45-yard, third-quarter punt by P Tim Masthay at the Chicago 2-yard line late in the third quarter.

▶vs. Denver Broncos (10/2): Appeared in the game on special teams, making two tackles in kickoff coverage, and also playing an integral role on a successful surprise onside kick attempt late in the first quarter...On the play, charged forward from the right side of the kickoff formation, effectively blocking S Quinton Carter and knocking him far enough backwards that WR Jordy Nelson was able to secure the ball and retain possession for Green Bay...The offense went 53 yards in seven plays for a TD to extend the lead to 21-3.

▶at Atlanta Falcons (10/9): Appeared in the game, strictly on special teams and shared a tackle on Atlanta's lone punt return.

▶vs. St. Louis Rams (10/16): Appeared in the game on special teams but did not record any statistics.

▶at Minnesota Vikings (10/23): Made his fourth coverage tackle of the season as a gunner on the punt team late in the first quarter...Beat CB Asher Allen down the field, allowed CB Marcus Sherels to field the ball cleanly, but closed instantly to wrap the returner up at the Minnesota 10-yard line... The Vikings were also flagged for an illegal block on the play, backing their drive origin up to their own 5-yard line...Also down Masthay's 64-yard punt at the Minnesota 2-yard line later in the fourth quarter after CB/S Jarrett Bush swatted the ball backwards to keep it from going into the end zone... The negative field position had a direct effect on Minnesota's drive, one that ultimately ended with a punt that allowed Green Bay to run out the remaining clock.

►at San Diego Chargers (11/6): Appeared in the game on special teams but did not record any statistics.

▶vs. Minnesota Vikings (11/14): Help key a dominant special teams performance, posting a season-high three tackles on coverage units that limited Minnesota to 69 total return yards on six total returns (four kickoff, two punt) and also helped spring WR Randall Cobb for an 80-yard punt return TD early in the first guarter.

▶vs. Tampa Bay Buccaneers (11/20): Recorded two tackles on special teams for the second consecutive week, making both on kickoff coverage where

he twice brought down WR Sammie Stroughter.

- ▶at Detroit Lions (11/24): Appeared in the game on special teams but was penalized for a personal foul just before halftime and was disqualified from the game.
- ►at New York Giants (12/4): Played on special teams and although he did not add to his tackle total, he played a critical role as a punt-team gunner, consistently beating blockers down the field and helping to keep the Giants from returning any of Masthay's five punts...Masthay became the first player in franchise history to land four or more punts inside the 20-yard line in back-to-back games since the stastic began being recorded in 1976.

  ►vs. Oakland Raiders (12/11): Appeared on special teams but did not record any statistics.
- ►at Kansas City Chiefs (12/18): Became the second player on the coverage teams to reach double digits in tackles (joined TE Ryan Taylor) when he notched his 10th of the season on the punt-coverage unit in the second quarter...On the play, tackled CB Javier Arenas at the Kansas City 20-yard line following a 9-yard return.
- ▶vs. Chicago Bears (12/25): Delivered an excellent performance on special teams, making two tackles in punt coverage and repeatedly beating double teams from his gunner post...Helped contain WR Devin Hester to just 7 punt return yards on two attempts (3.5 avg.) and saw three of Masthay's four punts land inside the 20-yard line.
- ▶vs. Detroit Lions (1/1): Appeared in the game on special teams, initially as the team's kickoff returner with regular return man WR Randall Cobb inactive due to a groin injury...Lone return was an unusual play that saw him attempt to kneel for a touchback in the first quarter, but the ball was beyond the plane of the end zone and the play was ruled a safety... Also appeared briefly as the fourth CB on defense, seeing action on four defensive plays.

#### 8 Tim Masthay, P, 2nd Year, Kentucky

- **2011 Season:** Second-year specialist who found his groove in the second half of 2011, similar to his strong finish down the stretch in 2010...Had more limited opportunities this season given the success of the NFL's top scoring offense, but punted 55 times for 2,506 yards...Set a new franchise record with his 45.6-yard gross average, breaking the mark set by Craig Hentrich in 1997 (45.0)...Also eclipsed the previous franchise best for net punting average with a 38.6-yard average on the season, a statistic that has been kept since 1976...Dropped 23 of his kicks inside the 20-yard line, including 16 over the final seven games.
- ▶vs. New Orleans Saints (9/8): Punted four times for 170 yards and a 42.5-yard average, but saw his net numbers decimated by a 72-yard TD return by RB Darren Sproles...With 1:16 remaining in the fourth quarter, had a near-perfect end-over-end kick caught by CB/S Jarrett Bush at the NO 1-yard line, but Bush's foot was touching the goal line and the play was ruled a touchback.
- ▶at Carolina Panthers (9/18): Punted three times for 116 yards (38.7 avg., 35.0 net), with a long of 47...Pinned the Panthers at their own 13-yard line on a second quarter punt that was fair caught by WR Armanti Edwards... Kick was his first to be downed inside the 20-yard line on the young season and the ensuing drive resulted in an INT by CB Charles Woodson.
- ▶at Chicago Bears (9/25): Had a productive day, limiting Chicago to just two returns, while having three punts downed and forcing a fair catch...Used mostly Aussie-style kicks, emphasizing hang time to allow the coverage unit time to get down the field to contain the explosive Devin Hester... In total, punted six times for 229 yards (38.2 avg.) and a net average of 33.2...His lone inside-the-20 kick came in the third quarter when CB Pat Lee downed a 45-yarder at the Chicago 2-yard line.
- ▶vs. Denver Broncos (10/2): Due to the offensive profiency that resulted in six TD drives, was limited to a regular-season career-low one punt for 49 vards.
- ▶at Atlanta Falcons (10/9): Punted twice, only one of which was returned by explosive Pro Bowl return man Eric Weems, who gained just 3 yards on his lone attempt...Other kick was fair caught by Weems at the Atlanta 16-yard line, beginning a drive that ultimately resulted in an INT for Green Bay...Also served flawlessly as the holder for K Mason Crosby's careerhigh tying four FGs, including his franchise record-tying 56-yarder in the

third quarter.

- ▶vs. St. Louis Rams (10/16): Punted five times for 222 yards (44.4 avg.), including a then career-long 67-yarder in the fourth quarter that was the longest by a Green Bay player since Jon Ryan's 72-yarder vs. Detroit on Dec. 30, 2007...First punt was downed inside the St. Louis 20-yard line for a fair catch in the first quarter...Also recorded his first special teams tackle of the season when he took down WR Austin Pettis after a 39-yard return early in the fourth quarter.
- ▶at Minnesota Vikings (10/23): Set career highs in both gross (59.3) and net (55.3) averages (min. three attempts), landing a season-high three punts inside the 20-yard line, helping to limit Minnesota to an average starting position at their own 20 on 11 possessions...Net average was the highest by a Packer with three or more attempts since the NFL began tracking net punting average in 1976...Was also the highest gross average by a Green Bay punter with three or more attempts since Don Chandler's 59.7 mark on Oct. 10, 1965...Longest kick of the game was his 65-yarder early in the fourth quarter...Most critical of his kicks was a 64-yarder that came late in the fourth quarter when the Packers punted from their own 34-yard line holding a narrow 33-27 advantage...Masthay had to rush to get the ball off as it was nearly blocked by DE Everson Griffen...Boomed the ball deep in Vikings territory and benefited from a roll that took it all the way to the Minnesota 2-yard line where they were forced to start a drive that ultimately ended in a punt and was the last time they possessed the ball.
- ▶at San Diego Chargers (11/6): Was not asked to punt until the fourth quarter, but again came through when called upon, with two attempts for 108 yards, a 54.0 avg. (42.5 net)...Got both kicks off in the face of intense pressure as San Diego attempted to fight their way back late in the contest... Also held for Crosby's successful 47-yard FG.
- ▶vs. Minnesota Vikings (11/14): Punted twice for 99 yards (49.5 avg., 43.0 net), limiting Minnesota to just 13 return yards.
- ▶vs. Tampa Bay Buccaneers (11/20): Had three punts for 163 yards (54.3 avg., 42.3 net), landing one inside the 20 and seeing one roll through the end zone for a touchback...Also recorded his first career carry, tucking the ball to keep it from being blocked on the Packers' first possession of the game...On the play, LB Jacob Cutrera came free on a rush, forcing Masthay to pull it down and run...Cutrera punched the ball out, but Masthay recovered it in stride and advanced 6 yards for a first down... The offense assumed the possession and scored a TD 10 plays later to take an early 7-0 lead...Had his final punt downed by CB/S Jarrett Bush at the Tampa Bay 9-yard line late in the third quarter, his eighth kick to land inside the 20 in 2011.
- ▶at Detroit Lions (11/24): Punted five times for 207 yards (41.4 avg., 37.8 net), dropping a season-high four punts inside the Detroit 20-yard line, a key factor in the Packers winning the game's field position battle by more than 150 yards...Average starting position for the Lions following his five punts was their own 16-yard line and he was instrumental in limiting explosive return man WR Stefan Logan to just one return that resulted in a 2-yard loss.
- ▶at New York Giants (12/4): Earned NFC Special Teams Player of the Week honors for the second time in his career after punting five times for 221 yards (44.2 avg., 44.2 net), landing four of his kicks inside the 20-yard line for the second consecutive week, and not allowing the Giants a single return...Became the first punter in franchise history to drop four or more punts inside the 20 in back-to-back games since the statistic began being recorded in 1976...Game marked the second time in his career that he did not allow a return (at Atlanta, Nov. 28, 2010, two att.)...The Giants' average starting position following his five punts was at their own 13-yard line and their possessions that followed his punts ended with an INT, three punts of their own and a FG...Best kick came late in the third quarter when his 49-yard boot was downed by Bush at the Giants' 1-yard line.
- ▶vs. Oakland Raiders (12/11): Was limited to just one attempt as the offense engineered eight scoring drives (four TD, four FG) during the game...First true attempt was a safety punt after QB Matt Flynn was sacked in the end zone in the fourth quarter...Ball traveled 57 yards and was returned by RB Rock Cartwright for no gain...Lone punting attempt went 40 yards and was downed...Also held for each of Crosby's season-high tying four FGs and five PAT attempts.

▶at Kansas City Chiefs (12/18): Punted five times for 267 yards (53.4 avg., 46.2 net), dropping three inside the 20 and seeing his career-long 71 yard kick come in the second quarter...The gross and net averages were both career highs (min. four attempts) and ranked No. 4 and No. 3 respectively in franchise history (since 1976)...Also drew a roughing the kicker penalty on WR Jeremy Horne, extending the Packers' opening drive of the game with a fresh set of downs.

▶vs. Chicago Bears (12/25): Had four punts for 176 yards (44.0 avg., 42.3 net), landing three of them inside the 20 and helping to limit the always dangerous Hester to just two returns for 7 yards (3.5 avg.)...Also had punts downed at the 10 and 19-yard lines, holding the Bears' to an average starting position following his four kicks at their own 16 and playing a key role in helping the Packers win the overall field position battle by 150 yards.

▶vs. Detroit Lions (1/1): Punted four times for 176 yards (44.0 avg., 42.0 net), landing one inside the 20...Also had a safety kick after Lee was tackled in the end zone on a kickoff return after the ball had crossed the goal line.

## 52 Clay Matthews, LB, 3rd Year, Southern California

**2011 Season:** Dynamic All-Pro defender, voted a Pro Bowl starter for the the NFC for the second consecutive season, becoming the first Packer since RB John Brockington to be named to the all-star team in each of his first three professional seasons...Continued to punish opposing offenses in 2011, both as a pass rusher, against the run at the line of scrimmage and in coverage where he set new career highs with three INTs and nine passes defensed...Started the first 15 games at LOLB and posted 69 tackles (49 solo), while also leading the team with six sacks and a career-high three forced fumbles.

▶vs. New Orleans Saints (9/8): Started at his familiar LOLB post, recording five tackles (three solo, one for loss), and was a integral part of a short-yardage defensive stand to help preserve a victory in the season opener for the second consecutive year...Was also credited with five QB hits and a pressure by the coaching staff...Tackle for loss came on an impressive play when he beat what was a designed double team...Got a strong initial punch on RT Zach Strief, freeing himself up to bounce TE David Thomas backwards and then met RB Mark Ingram in the backfield for a 2-yard loss...Forced a turnover on downs late in the third quarter when he made a move to beat Strief, penetrating the backfield and teaming with DE Jarius Wynn to pressure QB Drew Brees into throwing the ball away on fourth down...On the game's final play, got clear of T Charles Brown and fought off a block from Thomas to lay the initial hit on Ingram at the goal line...Got help from S Morgan Burnett, stopping Ingram's progress as time expired and preserving the win.

▶at Carolina Panthers (9/18): Finished the game with seven tackles (four solo, one for loss), a sack and a pass defensed, again making one of the game's more impactful plays when he forced a turnover on downs with a critical tackle in the fourth quarter...Fourth-down stop came with Carolina threatening for the game-tying score inside the Green Bay 10-yard line... On fourth-and-4, spun his way toward the back of the pocket, forcing QB Cam Newton to step forward...Disengaged from a block by RT Byron Bell as Newton stepped up to run, chasing the QB down and tackling him after a 3-yard gain, short of the first down...The Packers assumed possession and on the second play of the ensuing drive, QB Aaron Rodgers hit WR Jordy Nelson for an 84-vard TD to extend the lead to 30-16...Was credited with a zero-vard sack when in the fourth quarter, he played a containment technique designed to keep the elusive Newton in the pocket...Chased the QB to the sideline where he was run out of bounds for no gain...Saw his pass defensed come in the third quarter when he jumped up at the line of scrimmage to knock down a Newton pass intended for TE Jeremy Shockey... The next play, a third-and-long, Newton was intercepted by S Morgan Burnett...Part of a stingy red-zone defense that yielded just two TDs in six trips, stuffed a stretch run to his side early in the first quarter...On the play, fought off a block from Shockey and dropped RB DeAngelo Williams for a loss of two yards at the Green Bay 15, forcing a FG two plays later... Was not awarded the sack but was the first to pressure Newton when he came free on a third-down rush in the second quarter...The QB spun away from him, but slipped and was touched down by LB Desmond Bishop for a loss

of 13 yards that forced a punt.

▶at Chicago Bears (9/25): Despite not recording a sack, was a menace against the run from the opening whistle and was one of the most active members of a front seven that limited Chicago to 13 yards on 12 rushing attempts (1.1 avg.), tied for the fourth-lowest single-game net yardage total in franchise history....Was credited with five tackles (all solo, four for loss) and six QB hits...Set the tone for what was a dominating performance up front when on the Bears' first play from scrimmage, he shot off the ball unblocked into the backfield, slipping past and beating pulling LG Chris Williams inside to engulf RB Matt Forté for a 1-yard loss...Also beat RT Frank Omiyale to the inside to help trip up Forté four plays later, teaming with Bishop for another 1-yard loss...Later in the first quarter, similar to the first play of the game, immediately identified a run and exploded across the line unblocked, again beating a pulling Williams and TE Kellen Davis to wrap up Forté and slam the RB for a 4-yard loss...Early in the fourth quarter, stunted between C and RG, drawing a holding penalty against RG Chris Spencer...Two plays later, chased QB Jay Cutler out of bounds after a 2-yard gain to force a third-and-long and a subsequent punt on fourth

▶vs. Denver Broncos (10/2): Credited with three tackles (one solo) and four QB hits despite once again being the focus of Denver's various protection schemes...Late in the third quarter, finally came free on a rush when he invaded the pocket before RB Knowshon Moreno could get over to pick him up...Just missed QB Kyle Orton, who stepped up at the last moment, but was ultimately sacked by Bishop for a loss of 8 yards.

▶at Atlanta Falcons (10/9): Did not trigger the sack column, but once again made significant contributions that helped dictate the positive outcome of the game...Tallied four tackles (three solo) and four QB hits, helping to shut out the Falcons throughout the second half, limiting them to just 251 total yards for the game...With Green Bay trailing 14-3 in the second quarter, drew a holding call against RT Tyson Clabo that negated a 47-yard completion from QB Matt Ryan to WR Harry Douglas...The penalty forced a third-and-20 and the Falcons punted two plays later, the start of Green Bay's comeback...Clabo was also flagged later in the third quarter for an illegal use of the hands that extended a third-and-2 to a third-and-12 and led to a punt...Registered one of his QB hits on Charlie Peprah's fourth-quarter INT, when he stunted inside of RG Garrett Reynolds and pressured Ryan into putting too much on the ball, allowing Peprah to tip it to himself and secure it for a critical turnover late in the game.

▶vs. St. Louis Rams (10/16): Credited with two tackles (one solo), a careerhigh three passes defensed and his second sack of the season in the team's 24-3 defeat of St. Louis...Also drew a holding call on TE Michael Hoomanawanui on a rush by RB Steven Jackson in the first quarter, that extended the down and distance on a drive that resulted in a punt... Recorded his first pass defensed when he dropped in coverage against TE Lance Kendricks in the first quarter...Broke hard on QB Sam Bradford's throw and nearly intercepted the ball in the right flat, but was shoved by Kendricks at the last moment, jarring the ball out of his grasp...Second pass break-up came late in the second quarter on a blitz when he penetrated the middle of the line and deflected a Bradford pass intended for WR Brandon Gibson...Made his career-high third deflection late in the third quarter when he jumped at the line after bull-rushing RT Jason Smith and batted down another Bradford pass...Registered his first sack since Week 2 on the Rams' final drive of the game after he lined up on the inside and darted past LG Jacob Bell to drop Bradford for a 7-yard loss that resulted in a turnover on downs and allowed Green Bay to run out the remaining clock.

▶at Minnesota Vikings (10/23): Tallied six tackles (all solo, two for loss) and picked up his second sack in as many weeks on a second-down rush late in the second quarter...On the sack, used his speed to get past RT Phil Loadholt and then dipped his shoulder to turn the corner, chasing down QB Christian Ponder for a 2-yard loss to force a third-and-12 and ultimately a FG attempt...Saw his pass defensed come when he rushed unblocked off the line of scrimmage, closing on a scrambling Ponder, who was rolling to his right...Leapt and deflected the thrown ball, nearly intercepting it... Made another impressive tackle for loss against the run when he shot in well-before pulling G Steve Hutchinson could get to him and dropped RB

Adrian Peterson for a 5-yard loss on the first play of the fourth quarter.

▶at San Diego Chargers (11/6): Finished with one tackle and four QB hits, despite being double-teamed on a significant number of his rushes...One of his hits came after he used an excellent spin move to beat RG Louis Vasquez on an inside rush that forced QB Philip Rivers into an intentional grounding in the fourth quarter...On the very next play, used a delayed rush and pressured Rivers again, forcing him to throw the ball away on third down, resulting in a punt.

▶vs. Minnesota Vikings (11/14): Posted six tackles (five solo) and registered a season-high two sacks, the sixth multi-sack game of his career...Sacked QB Christian Ponder on the Vikings' opening drive of the game, also jarring the ball loose, but it was recovered by Minnesota...Second sack came in the third quarter when he ripped his way past Loadholt and chased Ponder before slamming him down for an 11-yard loss on a drive the ended with a turnover on downs...Moved into a second-place tie with LB Tim Harris for the most sacks by a Green Bay player in his first three seasons in the NFL (28.5) and needs only one more to tie LB Tony Bennett (29.5) for the most in team history.

▶vs. Tampa Bay Buccaneers (11/20): Had a relatively quiet day by his standards, starting at LOLB and finishing with two solo tackles...Made a nogain stop of RB LeGarrette Blount on a fourth-quarter carry, fighting clear of TE Luke Stocker to touch the RB down at the line of scrimmage.

▶at Detroit Lions (11/24): Finished with five tackles (four solo), two passes defensed and his second career INT...First pass defensed came on an impressive awareness play in the second quarter when he rushed off the right edge, but saw the LG, LT and RB releasing behind him into the flat... Quickly retreated backwards and jumped to knock down a high throw by QB Matthew Stafford that was intended for RB Maurice Morris, forcing a punt...On the Lions' next possession, dropped in coverage against TE Brandon Pettigrew and charged forward after DE/NT Ryan Pickett deflected Stafford's pass high into the air...Matthews stormed beneath it, catching it in the air and falling forward for a 7-yard return...Play marked his second career INT, gave him a new career high for passes defensed in a season (seven), and set up the Green Bay offense to score the game's first points two plays later, making the score 7-0...Drew a holding call on Pettigrew on the second series of the first quarter when he overpowered the TE on his way to the QB, a penalty the pushed Lions out of FG range and forced a punt two plays later...Also made a no-gain stop on a run by Morris late in the third quarter, shooting between RT and TE to take down the back as he approached the line of scrimmage.

▶at New York Giants (12/4): Had arguably his best all-around performance of the season, making the kind of game-changing plays that have defined his young career with the Packers...Finished with three tackles (two solo), and forced two turnovers with a sack-fumble and his career-high second INT...Became the first Packers LB since Nick Barnett in 2003 to record an INT in back-to-back games when he intercepted QB Eli Manning on the first play of the second quarter, returning it 38 yards for a TD, his second career INT-TD...On the play, drifted back from the LOLB position at the line and the showed great instinct and acceleration by darting forward toward the sideline, stepping in front of Manning's pass intended for RB Ahmad Bradshaw...Caught the ball in stride and went untouched down the sideline to give Green Bay its first lead, 14-10...With the return, became the first player in franchise history to score a defensive TD (fumble or INT return) in each of his first three seasons in the league and he is already tied with Mike Douglass for first place in franchise history for TD returns among LBs...Later in the quarter, recorded his sixth sack of the season when he fought past RT Kareem McKenzie and hit Manning, forcing the ball out as the QB cocked his arm back to release it...Appeared to be an incomplete pass, but NT B.J. Raji picked up the ball and upon review it was ruled a fumble, robbing the Giants of yet another possession.

▶vs. Oakland Raiders (12/11): Finished with three tackles (one solo) and a QB hit...On the game's opening possession, shot inside of TE Kevin Boss and flushed QB Carson Palmer out of the pocket to his right, pressuring him into a throw that was intercepted by LB D.J. Smith...The offense scored on the first play of the subsequent possession to give Green Bay an early 7-0 lead...Also fought off a block by FB Manase Tonga, teaming with Smith to drop RB Michael Bush at the line of scrimmage for no gain on Oakland's

second possession.

▶at Kansas City Chiefs (12/18): Posted a season-high nine tackles (six solo) and a QB hit...Stayed home on an end around to RB Dexter McCluster in the second quarter, forcing the elusive RB to the inside where Smith and DE C.J. Wilson tackled him for a 1-yard loss...Also maintained close coverage on McCluster on a third-down red-zone play in the fourth quarter, tackling him at the Packers' 2-yard line to force a FG.

▶vs. Chicago Bears (12/25): Once again made a series of impactful plays during the game, finishing with eight tackles (six solo, one for loss), a QB hit, a forced fumble and added to his career high with his third INT of the season...Tackle for loss and forced fumble came when he blew up a second-quarter screen pass from QB Josh McCown to RB Kahlil Bell...On the play, had dropped in coverage but diagnosed the screen, racing forward and slipping past G Chris Spencer to hit Bell for a 3-yard loss and jar the ball loose, but it was recovered by McCown...Six plays later in the drive, he made another turnover play when he noticed FB Tyler Clutts releasing behind him into the right flat...Stepped back from his rush and jumped to intercept McCown who tried to complete it to the FB, adding to his career total with his third INT of the season.

▶vs. Detroit Lions (1/1): Was listed as a gameday inactive as the coaching staff chose to rest him in advance of the upcoming postseason with the team having already clinched the NFC's No. 1 seed...Snapped a streak of 29 consecutive starts including playoffs that dated back to Week 6 of the 2010 regular season.

#### 96 Mike Neal, DE, 2nd Year, Purdue

**2011 Season:** Powerful, physical player who flashed potential in brief action as a rookie in 2010, but suffered a knee injury during training camp and made his 2011 regular-season debut in Week 11 vs. Tampa Bay (11/20)...For the season, appeared in seven games and made five tackles (three solo).

►vs. New Orleans Saints (9/8): Inactive...Practiced on a limited basis during the week, recovering from of a knee injury suffered during a non-contact drill during training camp.

▶at Carolina Panthers (9/18): Inactive...Underwent surgery on his injured knee during the week and was ruled out for the game.

▶at Chicago Bears (9/25) - vs. Minnesota Vikings (11/14): Inactive.

▶vs. Tampa Bay Buccaneers (11/20): Made his awaited 2011 season debut, appearing on defense, most often as a situational rusher on passing downs, but did not record any statistics.

►at Detroit Lions (11/24): Saw action in a reserve role on defense for the second consecutive game, doubling his snap count from the previous week, but did not record any statistics.

►at New York Giants (12/4): Once again appeared prominently in the rotation up front, but did not register any statistics.

►vs. Oakland Raiders (12/11): Appeared on 26 defensive plays but did not record any statistics.

►at Kansas City Chiefs (12/18): Tallied his first two tackles of the season (one solo), seeing time on 12 defensive plays.

▶vs. Chicago Bears (12/25): Appeared on 22 plays and had his most productive game to date, recording three tackles (two solo).

▶vs. Detroit Lions (1/1): Saw action on 15 defensive plays, but did not record any statistics.

#### 87 Jordy Nelson, WR, 4th Year, Kansas State

**2011 Season:** Ascending fourth-year receiver who in 2011, emerged as one of the most consistent, dangerous weapons in the offense's vertical passing attack and was voted an alternate for the Pro Bowl after having what was by far his most productive season as a pro...Has developed a knack for the big play and his 18.6-yard average per reception ranked No. 1 in the NFL among players with more than 40 catches and was No. 2 all-time in franchise annals among players with more than 60, trailing only James Lofton's 22.0-yard average on 62 catches in 1984...Tied the single-season franchise record by posting two TDs of more than 80 yards...Appeared in all 16 games with nine starts and set career highs in every major statistical category...Led the team with 68 catches, 1,263 yards and 15 TDs...Marked the most receiving TDs by a Packer since WR Sterling Sharpe's 18 in 1994

and he joined Sharpe and Don Hutson (1942) as the only three players in franchise history to have 15-plus TD receptions in a single season.

▶vs. New Orleans Saints (9/8): Picked up close to where he left off in Super Bowl XLV, making six catches for 77 yards and a TD...Set the tone early with a game-long 36-yard catch on the offense's opening drive to set up a TD three plays later...With S Roman Harper blitzing, got an outside release in one-on-one coverage against CB Patrick Robinson and ran a 'go' route vertically up the left sideline...Gained just enough separation to haul in a perfect pass from QB Aaron Rodgers for what was the Packers' longest completion of the game...On the following possession, found a soft spot in an 8-man coverage and caught a 3-yard TD in front of Harper in the right side of the end zone to put Green Bay ahead 14-0, his seventh career TD catch in the regular season...Also was on the field for WR Randall Cobb's NFL record-tying 108-yard KR-TD and executed a continuous side-by-side block on Harper for almost the entire final third of the return.

▶at Carolina Panthers (9/18): Made his lone reception a memorable one, with a career-long 84-yard catch-and-run TD in the waning minutes of the fourth quarter as the Packers tried to preserve a narrow 23-16 lead...With 2:26 remaining, responded to an audible by Rodgers out of a running play, instead running a skinny post inside of CB Captain Munnerlyn, catching the ball near the hashes at the Green Bay 29-yard line, before cutting to the outside past S Sherrod Martin who had lost his footing early in the play...Raced ahead of the two trailing defenders, but was nearly caught by Munnerlyn at the Carolina 25, before getting an assist in the form of a tremendous block by Jennings and ran the rest of the way to extend the lead to 30-16, the ultimate difference in the game...Play marked his second 80-plus yard TD in his last four regular season games (80-yd TD vs. New York Giants, 12/26/10), and was third of Rodgers' career to span that distance.

▶at Chicago Bears (9/25): Registered three catches for 40 yards (13.3 avg.), two of which went for first downs...Long catch of 18 yards converted a third-and-7 in the second quarter on a drive that ended with a 37-yard FG by K Mason Crosby.

▶vs. Denver Broncos (10/2): Finished second on the team with five catches for 91 yards and his career-high third TD of the season against the Broncos... Kicked off what an impressive scoring performance by the offense with the team's first TD late in the first quarter...On the play, a first-and-10 from midfield, came in motion from left to right and on a play-action bootleg, got past both CB Cassius Vaughn and S Brian Dawkins running to the post, catching a perfectly placed ball from Rodgers at the 2-yard line and going into the end zone for the 50-yard score...Joined Jennings and Cobb as the first Packers trio to each post 75 or more receiving yards in the same game since Nov. 4, 2007, at Kansas City...Joined Driver, Jennings and Jones as the first Green Bay WR foursome to each score a TD in a single game, marking the first time it had been done by any team since the 1991 season...Also impacted the game on special teams when as a part of the kickoff coverage team, he recovered a surprise onside kick following CB Charles Woodson's 30-yard INT-TD late in the first guarter...Lined up wide to the right of the kickoff formation, coming off the ball to camp under a high kick by K Mason Crosby...Made sure he was the requisite 10 yards from the 35-yard line point of origin and secured the ball at the 46-yard line...Green Bay would take full advantage of the additional possession, marching 53 yards in seven plays for a TD to extend the lead to 21-3.

 $\blacktriangleright$  at Atlanta Falcons (10/9): Finished with three catches for 17 yards (5.7 avg.).

▶vs. St. Louis Rams (10/16): Became the first player in the NFL to post two 80-plus yard TD catches in 2011 with a career-long 93-yard catch-and-run in the second quarter...Added another catch later in the game to finish with two for 104 yards (52.0 avg.) and the TD...On the play, lined up wide to the left of the formation, releasing to the inside of veteran CB AI Harris... Executed a double-move when he faked to the inside to bluff a slant in concert with a Rodgers pump-fake that drew Harris, and then took off vertically to the outside...Slowed to catch the underthrown ball at the Green Bay 34, cutting inside of converging S Darian Stewart who then collided with a pursuing Harris, taking both players off of their feet and sending Nelson off to the races for the fourth-longest completion in franchise history...Play made him the first player since the AFL-NFL merger in 1970

to score three 80-plus yard TDs over an eight-game stretch dating back to his 80-yard TD in Week 16 of 2010 vs. New York...The game marked the second 100-yard outing of his career and his two 80-plus yard TDs in 2011 tied the franchise record for most in a single season...Now trails only Jennings (four) in the team record book for 80-plus yard TD catches in a career.

▶at Minnesota Vikings (10/23): Tied for second on the team with four catches for 52 yards (13.0 avg.), with each reception going for a first down...Also drew a pass interference call against CB Cedric Griffin on a third-and-2 in the third quarter, resulting in a first down on a drive that culminated with a 24-yard Crosby FG...Registered the first special teams tackle of his career on the game's opening kickoff when he wrapped up explosive WR Percy Harvin at the Minnesota 27-yard line.

▶at San Diego Chargers (11/6): Registered his second 100-yard effort in three games (third career), with five catches for a team-high 105 yards (21.0 avg.) and a TD...Scored his fifth TD of the season to cap a two-minute drive at the end of the first half, making an excellent 16-yard catch of a low backshoulder throw to extend the Packers' lead to 28-17 just before halftime... Matched against CB Marcus Gilchrist along the right sideline, turned back to a whistling throw from Rodgers and went to the ground to secure the ball before rolling into the end zone...Posted his third 60-plus yard reception of the season on the offense's second possession of the fourth quarter when he ran a double-move against Gilchrist and hauled in a 64-yard throw off of a play-action bootleg by Rodgers...Caught the ball near the 20-yard line and spun back to the outside, eluding defenders before being brought down at the 4-yard line...Two plays later, Rodgers found Jennings for a 4-yard TD, pushing the lead to 45-24... Also drew a defensive pass interference on Gilchrist that setup the Packers' first TD on the offense's opening possession of the first quarter.

▶vs. Minnesota Vikings (11/14): Made his fourth start of the season as part of a three WR set and led the team with five catches for 63 yards (12.6 avg.) and two TDs, the first multi-TD game of his career...Yardage total helped him eclipse his previous career high for a season (582 in 2010) and the two TDs moved him into a tie with Jennings for the team lead with seven...First score from 17 yards out to cap the opening drive of the second half to extend Green Bay's lead to 24-0...On the play, caught a pass from Rodgers at the line of scrimmage and then stiff-armed his way past CB Cedric Griffin, driving the defender to the ground before making his way into the end zone...Second TD came as part of a broken play when he slipped away from defenders in the back left corner of the end zone and a scrambling Rodgers found him for a 4-yard score that made it 38-7 early in the fourth quarter.

▶vs. Tampa Bay Buccaneers (11/20): Continued his torrid stretch by recording his third 100-yard receiving game in his last five contests, leading the team with six catches for a season-high 123 yards and two TDs...Scored his eighth and ninth TDs, giving him the most by a Packers WR other than Jennings since Javon Walker scored 12 in 2004...Scored his first TD on a slant from 5 yards out, catching a guick pass in front of standout CB Agib Talib before powering forward into the end zone to extend the Green Bay lead to 21-10 just before halftime...Sealed the game with his 40-yard TD late in the fourth guarter, beating CB Myron Lewis down the left sideline to make it a two-possession game at 35-26, the game's final score...On the play, looked back for a back-shoulder throw, but Rodgers had led him deeper down the field...Resumed the route quickly enough to get behind the DB and under the ball, going the rest of the way untouched, giving him his second multi-TD game in as many weeks...Became the first Packer to record multiple TD catches in back-to-back games since TE Tyrone Davis did so in 1998, and first WR to do it since Anotnio Freeman in 1996.

▶at Detroit Lions (11/24): Placed second on the team with four catches for 26 yards (6.5 avg.).

▶at New York Giants (12/4): Eclipsed his previous single-season total for catches by adding four, tying for the team high with 94 yards (23.5 avg) and a long gain of 33...Reception total gave him 48 for the season, surpassing his previous best of 45 in 2010...Game long 33-yard catch came on the Packers' second possession of the first quarter when he ran a wheel route out of a bunch formation on the right side and made a terrific adjustment in the air to turn his body and catch a back-shoulder

throw against CB Corey Webster...Also made a similarly acrobatic catch on a back-shoulder throw against CB Will Blackmon, somehow getting both feet down along the sideline to pick up 21 yards on a fourth-quarter drive that resulted in a TD two plays later...Most meaningful play came on the offense's final drive of the game, one that started with 58 second remaining at the Green Bay 20-yard line...On the series' second snap, ran a stop-and-go double-move against Blackmon along the left sideline, hauling in the pass from Rodgers and getting out bounds after a gain of 27 that moved the offense into FG range at the New York 29-yard line...Also filled in on special teams where he served as the safety on the kickoff coverage unit and recorded a career-high two tackles.

▶vs. Oakland Raiders (12/11): Started the game and made three catches for a team-high 81 yards (27.0 avg.) and a TD, his team-leading 10th of the season...With the TD, became just the 11th player in franchise history to catch 10-plus TD passes in a season...First reception of the game came on the offense's second possession when he ran a deep-in through the middle of an open zone, catching the ball from Rodgers between the hashes and slicing diagonally up the field for a 31-yard gain to convert a third down on an eventual TD drive...Scored on a 37-yard TD that extended the Green Bay lead to 24-0 early in the second quarter...On the play, ran vertically up the right sideline against man-coverage by CB Stanford Routt, passing the defender and then withstanding a late bump from him, lunging forward to catch the ball as he crossed the goal line and fell into the end zone... Became the third player in the NFL to reach the double-digit touchdown plateau in 2011, joining Detroit WR Calvin Johnson and New England TE Rob Gronkowski...Was also productive as a blocker in the run game, making an excellent block on the outside against CB Lito Sheppard to help spring RB Ryan Grant's 47-yard TD scamper on the offense's first play of the game.

▶at Kansas City Chiefs (12/18): Started in place of an injured Jennings, who was sidelined with a knee injury suffered the week before against Oakland...Finished with two catches for 29 yards (14.5 avg.).

▶vs. Chicago Bears (12/25): Started for the third consecutive week and caught a team-high six passes for 115 yards (19.2 avg.) and two TDs en route to surpassing the 1,000-yard receiving plateau for the first time in his career...Game marked his fourth 100-yard receiving game of the season...Second catch came on a 17-yard stop route along the sideline that converted a third-and-7 during a two-minute drive late in the second quarter...Helped set up a 2-yard TD from Rodgers to Jones two plays later...Highlight play of the game came on the offense's first possession of the second half, when on the fourth play of the drive, he caught a 55-yard TD from Rodgers to extend the lead to 21-10...Ran an excellent route on the play, lining up wide to the right and releasing inside of CB Charles Tillman...Ran vertically into the back end against what was a deep zone coverage being played by S Major Wright...Faked to the outside near the 35-yard line before cutting hard back toward the post, separating from Wright and running underneath a rainbow from Rodgers that he caught at the 2-yard line and finished for the score...Marked the seventh time the Packers scored a TD on their first possession of the second half in 2011... Second TD came early in the fourth quarter when he capped a three play drive that came courtesy of an INT by S Charlie Peprah...Caught a 25-yard back-shoulder throw from Rodgers on the drive's first play and then scored two plays later when he ran a quick slant from 2 yards out in front of CB Zackary Bowman, extending the lead to 35-10...With TDs 11 and 12, became just the eighth player in franchise history to have 12-plus TD catches in a season...Also contributed as a blocker, making a good drive block downfield against Bowman on Grant's game-long 24-yard burst off of left end in the third quarter.

▶vs. Detroit Lions (1/1): Capped off his outstanding breakout season in style by recording single-game, regular-season career highs in each category, finishing with nine catches for 162 yards (18.0 avg.) and three TDs...With the performance, became just the second player in franchise history to have a game with at least eight receptions, 150 receiving yards and three TDs in a single game (joining WR Javon Walker, who posted 11-200-3 at Indianapolis, Sept. 26, 2004)...First TD came from 7 yards out late in the first quarter when he caught a hitch at the line of scrimmage, stiff-armed CB Alphonso Smith to the ground and darted up the sideline into the end

zone to give Green Bay its first lead, 10-9...TD capitalized on a turnover created by the defense when LB Desmond Bishop forced a fumble that was recovered by S Morgan Burnett...Also threw a pair of excellent downfield blocks to help spring Grant's career-long 80-yard TD catch-and-run in the second quarter, first burying Smith and then getting a shot on S Amari Spievey who was trailing the play...Scored his second TD of the game in the second quarter on an offsides free play when he ran vertically down the left sideline matched 1-on-1 against Smith...Leaped near the goal line to snatch the ball over Smith and fell forward into the end zone...Scored his career-best third TD in the third quarter when he beat CB Chris Houston on a post and reached down to his back hip to secure the ball from Flynn, absorbing a strip attempt from the CB and going the rest of the way untouched to put the Packers back ahead 31-26.

#### 74 Marshall Newhouse, T, 2nd Year, Texas Christian

**2011 Season:** Developing, naturally gifted young lineman who has performed well in more extended duty at both tackle positions when injuries have hit the offensive line...Appeared in all 16 games, starting Weeks 4 and 5 at RT in the absence of Bryan Bulaga (knee) and then Weeks 6-16 at LT while veteran Chad Clifton nursed hamstring and back injuries...Started Week 17 at RT upon Clifton's return to the lineup, lining up in place of Bulaga who suffered a different knee injury in Week 15...Initially switched to LT on the second series of Week 5 at Atlanta when veteran Clifton went down with the hamstring injury and remained in the starting lineup throughout Clifton's rehabilitation, having started his first pro game at LT vs. St. Louis in Week 6.

▶vs. New Orleans Saints (9/8): Made his regular-season NFL debut after being listed as an inactive for the first 15 games of his rookie season before being placed on injured reserve...Dressed as the top backup at both T positions but saw action only on special teams as part of the placement protection units.

▶at Carolina Panthers (9/18): Participated for the second consecutive week,but played only on special teams.

▶at Chicago Bears (9/25): Came on in relief of an injured Bryan Bulaga eight minutes into the game and played the duration of the contest at RT, the first regular-season scrimmage action of his career...Acquitted himself well against an attacking Chicago front seven, helping the line allow just two sacks on what was a 392-yard day for the offense...On QB Aaron Rodgers' 24-yard completion to TE Jermichael Finley early in the second quarter, he withstood a spin move by DE Nick Reed, holding his ground to maintain a clean pocket...Also played well in the run game, where RB Ryan Grant rushed for 92 yards on 17 carries (5.4 avg.)...Made a good block on DE Israel Idonije on a 13-yard Grant run in the second quarter.

▶vs. Denver Broncos (10/2): Made his first career start in the absence of the injured Bulaga (knee), and drew the task of often facing rookie phenom Von Miller...Was able to neutralize Miller on several plays en route to the offense posting 507 net yards and six scoring drives en route to a 49-23 defeat of the Broncos...Drove Miller wide and deep past the pocket creating part of what was a massive rushing lane between RG and RT for Rodgers to run through for his 11-yard TD early in the second quarter...Also had a good block on Miller on Rodgers' 61-yard completion to WR Randall Cobb late in the third quarter...Also made a good block on DE Derrick Harvey on RB James Starks' game-long 22-yard run in the fourth quarter, moving the defender wide to the right away fromt he hole.

▶at Atlanta Falcons (10/9): Started at RT but made the difficult in-game switch to LT on the offense's second possession when veteran LT Chad Clifton went down with a hamstring injury...Rookie Derek Sherrod came on at RT and Newhouse switched to LT, where he started 38 games as a collegian...The two young players played well given the hostile environment and difficult game circumstances (trailing 14-0, second quarter) in which they were forced to adjust...Consistent protection allowed Rodgers to complete 26-of-39 for 396 yards, the fourth-highest single-game passing output in a road game in franchise history...Had a good set against DT Vance Walker on Rodgers' 70-yard TD to WR James Jones in the third quarter that gave the Packers a 15-14 lead, their first of the contest.

▶vs. St. Louis Rams (10/16): Made his first career start at LT in place of the injured Clifton, affording himself well yet again while often matched against

veteran DE James Hall in what was another 300-yard/three-TD passing effort by Rodgers...On Rodgers' 93-yard TD pass to WR Jordy Nelson in the second quarter, he pushed Hall to the inside at the snap and then fanned back to pick up a blitzing LB Chris Chamberlain, giving Rodgers time to complete the ball deep down the field.

▶at Minnesota Vikings (10/23): Started at LT and spent most of the game matched against NFL sack leader and noted pass rusher DE Jared Allen... Had an up-and-down day against the veteran Allen on the fast track of the Metrodome, but was not charged with any penalties and helped block for an offense that still netted 421 yards on 60 plays (7.0 avg.)...Line allowed Rodgers to complete 24-of-30 for 335 yards and three TDs good for a 146.5 QB rating, the second-highest of his career...Also contributed to the clock-killing, "four-minute" situational drive that helped seal the victory for Green Bay at the end of the fourth quarter...Helped clear the way for Starks to carry six times for 55 yards on the drive, burning all of Minnesota's timeouts and the two-minute warning...Made a good backside block on Allen on Starks' back-breaking 13-yard run that converted a third-and-7 with 1:17 to play, the clinched the win.

▶at San Diego Chargers (11/6): Part of an OL that cleared the way for five scoring drives and 31 points despite a season-low eight possessions during the game...Allowed Rodgers time to complete 21-of-26 attempts for 247 yards and four TDs, his eighth consecutive game with a passer rating of more than 110 (145.8)...Also helped key a productive running game that netted 136 yards on 26 attempts (5.2 avg.)...Helped spring Starks on his game-long 20-yard carry in the second quarter by pinning LB Antwan Barnes to the inside, driving him past the hole, allowing the RB a clear path to the second level.

▶vs. Minnesota Vikings (11/14): Started once again at LT, matched often against the dangerous Allen...Was able to control the talented DE enough to allow for six scoring drives and give Rodgers time to complete to 23-of-30 for 250 yards and four TD passes...Rodgers' rating of 140.1 made him just the second QB in NFL history to post three consecutive 140-plus rating games (min. 15 attempts).

▶vs. Tampa Bay Buccaneers (11/20): Started at LT and helped clear the way for five TD drives and a near 300-yard passing effort by Rodgers (299), while the line yielded just two sacks...Rodgers set an NFL record with his 10th consecutive 100-plus QB rating (112.3) and threw three TD passes, extending his single-season franchise record to 10 consecutive games with at least two TDs.

▶at Detroit Lions (11/24): Had arguably his finest performance of the season against the Lions' talented defensive line, pitching a virtual shutout against veteran DE Kyle Vanden Bosch, whom he limited to four tackles and no sacks on the afternoon...Maintained good protection on Vanden Bosch on the backside on Rodgers' 65-yard play-action TD to Jones in the third quarter that pushed the Green Bay lead to 21-0...Overall helped keep Rodgers upright to throw for 307 yards on 23-of-33 attempts and two TDs, becoming just the third QB in league history to throw two-plus TD passes in each of the first 11 games of a season.

▶at New York Giants (12/4): Experienced what was an up-and-down day against an athletic, deep Giants defensive front that rotated a handful of talented pass rushers throughout the game...Line managed to only yield two sacks, allowing Rodgers to complete 28-of-46 attempts for 369 yards and four TDs...Marked the third-highest passing total for the QB through 12 games and fourth four-TD output of the season's first three quarters.

▶vs. Oakland Raiders (12/11): Started and played as part of a rotation with rookie T Derek Sherrod at LT throughout the game...Sealed LB Kamerion Wimbley to the outside on the first play of the game, helping to secure the lane used by RB Ryan Grant on his season-long 47-yard TD that gave Green Bay and early 7-0 lead...Also teamed with TE Jermichael Finley to wall off Wimbley on Rodgers' 37-yard TD pass to Nelson in the second quarter...With the throw, Rodgers tied the single-season franchise record for TD passes as it was his 39th of the season...Also substituted at RG in the fourth quarter, his first career appearance at one of the interior OL positions.

▶at Kansas City Chiefs (12/18): Started at LT, matched regularly against noted pass rush LB Tamba Hali...Helped protect for Rodgers' franchise record 40th TD pass, a 2-yard completion to WR Donald Driver in the third

quarter.

▶vs. Chicago Bears (12/25): Had a solid bounceback performance from what was a challenging day at Kansas City...Held up well in protection despite being matched regularly against standout DE Julius Peppers, who he helped contain as Peppers was not credited with a tackle in the official game statistics...The OL kept Rodgers from being sacked for the first time all season and he set a new NFL record with his 13th game with a 100-plus rating...Had a good set against Peppers on Rodgers' 32-yard completion to Jones as part of a two-minute drive before halftime...The completion gave Rodgers sole possession of the franchise's single-season passing yardage record and helped set up the second of his franchise-record tying five TD passes in the game.

▶vs. Detroit Lions (1/1): Started the game at RT upon Clifton's return to the lineup and in place of the injured Bulaga, who continued to rehabilitate a knee injury...Played 25 snaps at RT against noted pass rusher Cliff Avril, and then switched back to LT in the second quarter when Clifton was removed from the game after playing the pre-designated number of reps outlined by the coaching staff...Played the final three quarters at LT, matched regularly against Vanden Bosch and helped protect in front of QB Matt Flynn for what was the offense's highest yardage output of the season (550 yards) and the third-highest in franchise history...Helped Flynn break the franchise's single-game records for passing yards (480) and TDs (six) and lead the offense to seven scoring drives (six TDs, one FG).

#### 26 Charlie Peprah, S, 6th Year, Alabama

**2011 Season:** Cerebral, reliable veteran defender who has again found himself in the starting lineup due to injuries in the back end...Came on in relief of an injured Nick Collins (neck) at Carolina in Week 2 and has started the ensuing four games at SS with Morgan Burnett moving over to FS... Appeared in all 16 games, starting 14 and set career highs in every major category...Posted personal bests for tackles (96, 80 solo), passes defensed (14) and INTs (five).

►vs. New Orleans Saints (9/8): Saw action only on special teams and did not record any statistics.

▶at Carolina Panthers (9/18): Posted an assisted tackle in kickoff coverage on special teams and was pressed into action for the final 21 defensive plays after an injury to Collins (neck)...Finished with three tackles (two solo) in the aftermath of the injury helping the Packers secure the win...Injury thrusted him back into a starting role, similar to the 2010 season when he took over as the starter at SS after a season-ending injury to Burnett in Week 4 and spent the remainder of the regular season and playoffs as a regular in the secondary.

▶at Chicago Bears (9/25): Started at SS and saw his first extended action from scrimmage of the young season, appearing on 48 plays and registering four tackles (all solo, one for loss) and a pass defensed on the afternoon

▶vs. Denver Broncos (10/2): Started and recorded five tackles (four solo), two passes defensed and his first INT of the season, late in the fourth quarter... INT came on a deflection when LB A.J. Hawk broke up a pass intended for WR Eric Decker and the ball carromed up into the air...Peprah secured it and returned it 2 yards, giving him three INTs in his last six regular-season starts.

▶at Atlanta Falcons (10/9): Finished with a secondary-leading eight tackles and two passes defensed, adding his career-high tying second INT of the season in the fourth quarter...On the play, had help over the top on a vertical seam route by TE Tony Gonzalez...Tipped a slightly overthrown ball by QB Matt Ryan in the air to himself and adjusted to secure it for the INT, protecting what was at the time a one-possession 22-14 Packers lead...The offense ended the ensuing possession with a FG by K Mason Crosby that extended the lead to 25-14, putting the game out of reach.

▶vs. St. Louis Rams (10/16): Placed second in the secondary with nine tackles (seven solo, one for loss), as the defense kept St. Louis out of the end zone for the entire game...Made a strong play in run support when he came up to drop powerful RB Steven Jackson for a 1-yard loss on a third down on the game's opening drive...Play forced a 47-yard FG attempt by K Josh Brown that was no good, kicking off what was a first-half shutout by the defense.

- ▶at Minnesota Vikings (10/23): Tied for the lead among the secondary with six tackles (all solo)...One of his tackles was a no-gain stop of RB Adrian Peterson when he attacked the line of scrimmage after a short completion on a screen in the second quarter...Four plays later, came in untouched on a blitz, forcing QB Christian Ponder to throw the ball into the ground to avoid a sack.
- ▶at San Diego Chargers (11/6): Registered six tackles (four solo) and set a new career-high by collecting both his third and fourth INTs of the season, the first multi-INT game of his career...Both INTs were particularly meaningful, the first resulting in a 40-yard TD return (the first TD of his career) and the second sealing the game in the final seconds with San Diego driving for the tying score...Set a new single-game franchise record (since 1940) with his 116 INT return yards, besting the previous mark of 99 yards, held by three players...First INT came on the Chargers' second drive of the first quarter when he closed on a QB Philip Rivers pass intended for TE Antonio Gates that was deflected by nearby LB Desmond Bishop and landed in his hands...Eluded a handful of would-be tacklers, picking up blocks as he crossed the field and swerved his way into the end zone to give Green Bay its first lead of the game, 14-7...Second INT came with :33 remaining in the fourth quarter with San Diego driving for the game-tying score...Dropped into a deep zone along the left half of the field and came up to intercept Rivers' underthrown ball inteded for WR Vincent Jackson... Weaved his way back across the field once again, extending the play into a career-long 76-yard return before being brought down at San Diego's 6-yard line.
- ▶vs. Minnesota Vikings (11/14): Finished with four tackles (three solo) and a pass defensed, as the defense allowed its second-fewest points (7) and first downs (14) through the season's first nine games.
- ▶vs. Tampa Bay Buccaneers (11/20): Posted five tackles (all solo, one for loss) and a pass defensed...Tackle for loss came on a third-and-11 on Tampa Bay's second possession, when he read a shallowing crossing route by WR Arrelious Benn...Broke hard on the play, nailing the WR for a 1-yard loss to force a punt...Pass defensed came on the Bucs' second-to-last play from scrimmage late in the fourth quarter...Dove to knock away a QB Josh Freeman pass intended for TE Kellen Winslow on a third-and-15 play with 46 seconds remaining in the game...Forced a turnover on downs after the ensuing fourth-down play, allowing the Packers to kneel on the ball to finalize the 35-26 win.
- ▶at Detroit Lions (11/24): Totaled four tackles (all solo) in helping to hold Detroit scoreless during the first three quarters of the game.
- ►at New York Giants (12/4): Tied for the team lead with nine tackles (six solo) and pass defensed.
- ▶vs. Oakland Raiders (12/11): Finished with six tackles (four solo) and a pass defensed...Made a third-down stop early in the fourth quarter when he nailed WR Louis Murphy in the back, jarring the ball loose as it arrived.
- ►at Kansas City Chiefs (12/18): Registered six tackles (all solo) and a pass defensed.
- ▶vs. Chicago Bears (12/25): Led the secondary with 10 tackles (nine solo), a forced fumble and his fifth INT of the season...Forced fumble came when he dislodged the ball from RB Kahlil Bell's grasp on a goal line stop in the third quarter, but the ball was recovered in the end zone by G Edwin Williams for a TD...INT came late in third quarter when a QB Josh McCown pass went high and tipped off of the hand of WR Earl Bennett...Peprah caught the deflection and returned it 21 yards, giving the offense another possession that it would turn into its final TD three plays later, extending the Green Bay lead to 35-10.
- ▶vs. Detroit Lions (1/1): Finished with a team-leading 11 tackles (nine solo) and a pass defensed.

#### 79 Ryan Pickett, DE/NT, 11th Year, Ohio State

- **2011 Season:** Sturdy, veteran anchor of the defensive front who rotates between DE and NT as a critical cog in the team's run defense...Started each of the first 13 games, but was listed as a gameday inactive at Kansas City and vs. Chicago in Weeks 15-16 after suffering a concussion Oakland (Dec. 11)...For the season, ranked first among defensive linemen with 54 tackles (24 solo), and also added two passes defensed.
- ▶vs. New Orleans Saints (9/8): Had a productive day, often splitting time

- with DE Jarius Wynn as the down lineman opposite NT B.J. Raji...Led the defensive line with six tackles (two solo) and was part of the swarm at the goal line that stopped RB Mark Ingram's progress and sealed the win as time expired...On the play, shot underneath RT Zach Strief to clear a lane for LB Clay Matthews and S Morgan Burnett to apply the hit to Ingram.
- ▶at Carolina Panthers (9/18): Started at LDE and recorded an assisted tackle, helping to hold the Panthers to just 71 yards on 21 carries (3.4-yard avg.)...53 of those yards came on scrambles or designed runs by QB Cam Newton, but Carolina's RB tandem of Jonathan Stewart and DeAngelo Williams were limited to a mere 18 yards on 11 carries (1.6-yard avg.)... Appeared on 34 plays before he suffered a foot injury in the second half and did not return.
- ▶at Chicago Bears (9/25): Started and finished with one tackle, but made significant, if not statistically glamorous contributions occupying blockers up front as the run defense yielded just 13 yards on 12 carries (1.1 avg.)... Lone tackle went for a loss when he lined up over the nose and shed C Roberto Garza as he moved laterally down the line of scrimmage before corraling RB Matt Forté for a 2-yard loss early in the third guarter.
- ▶vs. Denver Broncos (10/2): Started at LDE and made a season-high five tackles (two solo) up front.
- ▶at Atlanta Falcons (10/9): Led the defensive line with five tackles (one solo) and was an integral part in helping to limit the effectiveness of standout RB Michael Turner, who finished with 56 yards on his 16 carries (3.5 avg.), including just 20 rushing yards in the second half.
- ▶vs. St. Louis Rams (10/16): Saw action on 31 plays in what was an excellent collective defensive performance against the team with which he spent the first five years of his career...Credited with two tackles (one solo) as part of a defense that forced five punts, three turnovers on downs, a missed FG and an INT en route to a 24-3 Packers' win.
- ▶at Minnesota Vikings (10/23): Credited with five tackles (four solo) despite being repeatedly double teamed up front...Made a no-gain stop when he shed G Brandon Fusco and dropped RB Adrian Peterson at the line of scrimmage on the Vikings' final drive of the game, one that culminated with a punt and allowed the Packers to run out the clock for the win.
- ▶at San Diego Chargers (11/6): Led the DL with six tackles (two solo) and his first pass defensed of the season...Reached up to deflect a second-quarter pass by QB Philip Rivers intended for RB Mike Tolbert on a drive that saw the defense ultimately hold San Diego to a FG.
- ▶vs. Minnesota Vikings (11/14): Helped key a stingy defensive front that limited the explosive Peterson to just 51 yards on 14 carries (3.6 avg.), his second-lowest total through the season's first nine games...Credited with three tackles (one solo) during the game.
- ▶vs. Tampa Bay Buccaneers (11/20): Led the defensive line with five tackles (three solo, one for loss) and helped calm a run defense that allowed just 33 rushing yards in the second half...Tackle for loss came on Tampa's second drive of the game when he shot between C Jeff Faine and LG Jeremy Zuttah, dropping RB LeGarrette Blount for a 3-yard loss in the backfield.
- ▶at Detroit Lions (11/24): Posted four tackles (one solo) and also recorded a pass defensed when he was on the front end of one of the game's most impactful turnover plays in the second quarter...On the play, lined up at LDE, first engaging a block, but then sliding laterally into a shallow zone coverage where he read QB Matthew Stafford's throw and got his hand on the ball, deflecting it high into the air where LB Clay Matthews was able to come up and intercept it...As a result of the turnover, the Green Bay offense would score the game's first points two plays later on a short TD pass from QB Aaron Rodgers to WR Greg Jennings.
- ▶at New York Giants (12/4): Led the defensive line with four tackles (two solo)
- ►vs. Oakland Raiders (12/11): Again finished with four tackles (three solo), helping to keep Oakland's powerful running game in check throughout the afternoon.
- ▶at Kansas City Chiefs (12/18): Inactive (concussion).
- ▶vs. Chicago Bears (12/25): Inactive (concussion).
- ▶vs. Detroit Lions (1/1): Returned to the field after missing the two previous games and tallied three tackles (one solo)...Helped contain Detroit RBs to just 48 yards on 13 carries (3.7 avg.)...Solo tackle was a no-gain stop he made on RB Kevin Smith in the first quarter.

#### 81 Andrew Quarless, TE, 2nd Year, Penn State

**2011 Season:** Promising young TE who had made noticeable strides with his blocking and played regularly as part of various two-TE sets or out of the backfield in more of a FB role...Played in each of the first four games, but suffered a knee injury in Week 4 and was inactive at Atlanta in Week 5...Returned to the lineup in Week 7 and had appeared in 10 games overall, making two starts and recording three catches for 36 yards (12.0 avg.)...Suffered a severe knee injury on special teams in the fourth quarter at the N.Y. Giants in Week 13 and was placed on season-ending injured reserve on Dec. 7.

▶vs. New Orleans Saints (9/8): Saw action both as a reserve on offense, where he was featured in the various multiple TE sets, and also on special teams...Most significant special teams contribution came on WR Randall Cobb's NFL record-tying 108-yard KR-TD in the third quarter...Teamed with CB/S Jarrett Bush to combo block DE Junior Galette at the beginning of the runback...The duo maintained the block cleanly for a significant amount of time, allowing Cobb to regain his footing and speed past the defender untouched to go an additional 70 yards for the score.

▶at Carolina Panthers (9/18): Did not have any receiving statistics, but was effective once again as a blocker...Stayed in to protect on QB Aaron Rodgers' 49-yard TD to WR Greg Jennings on the first drive of the second half...Held his block against DE Greg Hardy following a play-action fake, allowing Rodgers time to find Jennings deep down the field to give Green Bay its first lead of the game...Also lined up as part of a three-man backfield on the Packers final drive of the fourth quarter, serving as a lead blocker for RB James Starks...Smashed LB James Anderson on the left side of the line of scrimmage, effectively sealing the backside to allow Starks a 12-yard gain...Rodgers hit WR Jordy Nelson for an 84-yard TD on the subsequent play to put Green Bay ahead 30-16.

▶at Chicago Bears (9/25): Appeared in spot duty on offense and again contributed as a blocker...Stayed in to help protect against a Chicago pressure on the opening drive of the game...Teamed with T Chad Clifton to block DE Julius Peppers, giving Rodgers time to find Jennings for a 19-yard gain on what was an eventual TD drive.

▶vs. Denver Broncos (10/2): Played on both offense and special teams, but saw more limited action as the offense instead used multiple-WR sets.

▶at Atlanta Falcons (10/9): Inactive (knee).

▶vs. St. Louis Rams (10/16): Inactive.

▶at Minnesota Vikings (10/23): Recorded his first reception of the season on the offense's first drive of the second quarter, a 21-yard play on a drive that culminated with K Mason Crosby's 39-yard FG...Play was particularly impressive as he started lined up in the left slot before "thumping" Minnesota DE Jared Allen with a violent chip block that leveled the NFL's sack leader, allowing Rodgers time to find him down the field...Also lined up in the backfield and made a good lead block on LB Chad Greenway on a 16-yard run by Starks in the first quarter...Also sealed DE Brian Robison to the outside on Starks' 15-yard run on the first play of a clock-killing drive late in the fourth quarter that secured the win for Green Bay.

►at San Diego Chargers (11/6): Started his first game since 12/12/10 at Detroit, but did not record any receiving statistics.

▶vs. Minnesota Vikings (11/14): Recorded one catch for 8 yards, a grab thatgave the offense first-and-goal from the Vikings' 4-yard line early in the fourth quarter...Rodgers hit Nelson for a TD two plays later to extend the lead to 38-7.

▶vs. Tampa Bay Buccaneers (11/20: Saw action on both offense and special teams, and made his first coverage tackle of the season when he brought down WR Sammie Stroughter at the Tampa Bay 24-yard line on a kickoff return late in the second quarter...Also made an excellent seal block on the outside against DE Michael Bennett on Starks' game-long 20-yard run on a TD drive in the fourth quarter.

▶at Detroit Lions (11/24): Did not record any receiving statistics, but was instrumental in helping to first sell a run-fake and then block DE Cliff Avril on Rodgers' play-action 65-yard TD to WR James Jones in the third quarter that extended Green Bay's lead to 21-0...Was also credited with a special teams tackle in kickoff coverage.

▶at New York Giants (12/4): Started as part of a two-TE set and made one

catch, a 7-yarder that picked up a first down on a third quarter scoring drive...Suffered a severe knee injury while covering a kickoff late in the fourth quarter and did not return.

# 90 B.J. Raji, NT, 3rd Year, Boston College

**2011 Season:** Third-year big man who helps key the team's run defense and is also a developing force as a pass rusher...Was named to the Pro Bowl roster for the NFC for the first time in his career this season after starting each game and posting 43 tackles (19 solo), three sacks, three passes defensed and a fumble recovery...Became the first Green Bay DT to receive Pro Bowl acclaim since Bob Brown in 1972...Also received his first-ever carry vs. Tampa Bay in Week 11, scoring from 1 yard out, the first offensive TD of his career.

▶vs. New Orleans Saints (9/8): Started and displayed his impressive physical conditioning by appearing on 67 of the unit's 76 defensive plays against the fast-tempo New Orleans offense...Credited with four tackles (three solo) and a pass defensed...Pass defensed came late in the fourth quarter with the Saints at the GB 5-yard line...Jumped up to deflect a QB Drew Brees pass intended for WR Devery Henderson in the end zone...Was also part of the goal line stand at the end of the game, pushing forward inside of G Jahri Evans to force RB Mark Ingram outside and into the grasp of LB Clay Matthews and S Morgan Burnett, short of the goal line as time expired.

▶at Carolina Panthers (9/18): Started at NT and made four tackles (three solo, one for loss) and his first sack of the young season...Set the tone for what would be a strong defensive day inside the red zone when he shot through C and LG, shedding C Ryan Kalil, to drop RB Jonathan Stewart for a 2-yard loss at the Green Bay 3-yard line on Carolina's opening drive...On his sack, clubbed his way past LG Travelle Wharton, beating him up the field and tripping up QB Cam Newton for a 12-yard loss...Helped hold the Panthers formidable RB duo of Jonathan Stewart and DeAngelo Williams to a combined 18 yards on 11 carries (1.6 avg.) during the game.

▶at Chicago Bears (9/25): Appeared on 46 plays and recorded an assisted tackle as part of a defensive front that tied the fourth-lowest net rushing yardage total allowed in franchise history (13 yards) against the rival Bears...Teamed with fellow linemen Ryan Pickett and Jarius Wynn to consistently tie up blockers to free up linebackers to make plays...Was also credited with two QB hits during the game.

▶vs. Denver Broncos (10/2): Tallied three tackles (one solo, one for loss) in the Packers' 49-23 win...Tackle for loss came early in the first quarter when he shed LG Zane Beadles and dropped QB Tim Tebow for a 1-yard loss in the backfield on a shotgun QB-keeper.

▶at Atlanta Falcons (10/9): Registered three tackles and a QB hit, and his work up front allowed inside LBs Desmond Bishop and A.J. Hawk to combine for 16 tackles for a defense that pitched a shutout after the 12:29 mark of the second quarter...Run defense was again stout, limiting Pro Bowl RB Michael Turner to just 56 yards on 16 carries (3.5 avg.), his second lowest output of the season to that point.

▶vs. St. Louis Rams (10/16): Totaled four tackles (one solo) as part of a defense that did not allow a TD for the first time in 2011...Helped consume enough blocks to allow Bishop and Hawk to combine for 33 tackles, including Bishop's career-high 20, the most by a Green Bay player in almost five years...Defense forced five punts, three turnovers on downs, an INT and a missed FG in the 24-3 win.

▶at Minnesota Vikings (10/23): Led the defensive line with six tackles (two solo) and a sack in a 33-27 Green Bay win...Saw his second sack of the season come when he chased Minnesota QB Christian Ponder toward the sideline on a third-and-5 rollout on the Vikings' first possession of the second half...Grasped the QB near the sideline, running him out of bounds for zero-yard sack that forced a punt...Ensuing punt was returned 42 yards by WR Randall Cobb and set up another Green Bay TD...Also drew a holding call against C Joe Berger on a fourth-quarter play that negated a 7-yard scramble by Ponder.

►at San Diego Chargers (11/6): Totaled two tackles (one solo) and a QB hit... Fought off a double-team on a fourth-quarter rush to pressure QB Philip Rivers into an incomplete pass on a third down to force a punt...The Packers scored three plays later to extend the lead to 45-24...Bull-rushed

G Tyronne Green on San Diego's final drive, walking the lineman back into Rivers and getting the QB in the grasp before he threw the ball away.

▶vs. Minnesota Vikings (11/14): Statistically, was credited with one assisted tackle, but was a significant part of a run defense that limited Pro Bowl RB Adrian Peterson to just 51 yards on 14 carries (3.6 avg.)...Defense forced six punts, two turnovers on downs and a turnover in 11 Minnesota possessions.

▶vs. Tampa Bay Buccaneers (11/20: Credited with an assisted tackle and a batted pass...Personal highlight of the game came on the offensive side of the ball, when he lined up in the backfield on a second-and-goal from the 1-yard line on the 15th play of the Packers' opening possession...Took a handoff from QB Aaron Rodgers and surged forward for a 1-yard TD to put the Packers ahead 7-0, the first offensive TD of his career...With the TD, became just the fourth NFL DL since the AFL-NFL merger in 1970 to score a rushing TD in a regular-season game.

▶at Detroit Lions (11/24): Posted two tackles (one solo) and his third sack of the season in what was a dominating defensive performance for most of the game...On the sack, lined up on the nose and fought his past RG Stephen Peterman, chasing QB Matthew Stafford forward into the pocket and dropping him for a 3-yard loss in the fourth quarter...Also appeared on offense for the second consecutive week, seeing time in the backfield on consecutive goal-line plays in the third quarter...Threw an excellent lead block on LB Stephen Tulloch to pave the way for FB John Kuhn to score a 1-yard TD, capping an 11-play, 77-yard drive to open the second half.

▶at New York Giants (12/4): Started in his home state of New Jersey and finished with two tackles (one solo) and his first career fumble recovery... Alertly picked up a ball that had been jarred loose following a Matthews sack, but was believed to have been an incomplete pass...Replay reviews showed QB Eli Manning's arm had not come forward with the ball and the possession was awarded to the Packers, who had enough time to get in position for a FG attempt just before halftime.

▶vs. Oakland Raiders (12/11): Finished with two tackles (one solo) and a pressure.

▶at Kansas City Chiefs (12/18): Finished with two tackles (one solo) and helped key a red-zone defense that allowed just one TD in five trips by Kansas City...Got excellent penetration, shooting past LT Branden Albert on a fourth-down play from the Packers 3-yard line...Slipped past the LT, who had collapsed down to block him and forced RB Jackie Battle into a stacked pile short of the goal line, resulting in a turnover on downs.

▶vs. Chicago Bears (12/25): Posted three tackles (one solo).

▶vs. Detroit Lions (1/1): Led the defensive line by appearing on 51 plays and finished with three tackles (one solo)...Helped limit the Detroit gounrd game as Lions' RBs combined for just 48 yards on 13 attempts (3.7 avg.).

### 12 Aaron Rodgers, QB, 7th Year, California

**2011 Season:** One of the league's leading MVP candidates, recently announced as the NFC's starter for the Pro Bowl for the first time in his career after storming through the regular season in a statistically dominating fashion, while leading the franchise to a 13-0 start and also 14 regular-season wins for the first time in its illustrious history...Was also voted first-team All-Pro by the Associated Press for the first time in his career...Named the NFC's Offensive Player of the Month for September 2011 after opening the season by leading the Packers to a 3-0 record and completing 74-of-103 (71.8 pct.) passes for 917 yards, eight TDs and one INT...Followed that up by garnering the honor again for his performance in October, his third consecutive claim to the award (December 2010, September 2011, October 2011), joining Hall of Fame RB Barry Sanders as the only players who have ever won the Offensive Player of the Month award three consecutive times...Led the team to a 4-0 record in the season's second month, completing 97-of-136 (71.3 pct.) for 1,455 yards with 12 TDs and two INTs for an NFL-best passer rating of 129.4...Became the first player since the introduction of the Player of the Month Award in 1986 to win it in four consecutive months when he received the honor in November...Completed 89-of-123 (72.4 pct.) for 1,103 yards and 13 TDs with just one interception, leading the team to another 4-0 record, including three wins over a grueling 11 day stretch between Weeks 10-12... Passer rating of 131.6 was his highest for any month and helped Green

Bay become just the second defending champion to start a season 11-0... Was named the midseason MVP by Sports Illustrated and also a first-team midseason All-Pro by Pro Football Weekly...Also was named 'Male Athlete of the Year' by *The Associated Press* for his performance in the 2010 playoffs and 2011 regular season...With each passing game, continues his assault on the franchise's single-game and single-season record books, while gradually climbing in various career categories during what is just his fourth season as the starter... Now owns the single-season record for 300-yard passing games (eight) and three-plus TD outings (10)...For the regular season, completed 343-of-502 attempts, setting new single-season franchise records with 4,643 yards and 45 TDs against just six INTs, a cumulative passer rating that set the new NFL record at 122.5...Became the first 4,000-yard passer in league history to throw six or fewer INTs in that same season and is also the first QB to ever post two seasons with 500plus passing attempts and seven or fewer INTs (threw 7 in 541 attempts in 2009)...For the season, led the NFL in rating and yards per attempt (9.25)... Also ranked second in TD passes (45), completion percentage (68.3) and INT percentage (1.2), and was fourth in yards per game, at the controls of the league's No. 1 scoring offense.

▶vs. New Orleans Saints (9/8): Named the NFC's Offensive Player of the Week after kicking off the season with yet another outstanding passing performance against an aggressive, pressure-oriented New Orleans defense...Finished the game 27-of-35 for 312 yards and three TDs with no interceptions...The game marked his 15th with more than 300 passing yards and his 132.1 QB rating was the 26th time he has been over 100 in that respect...The 312 passing yards were the most by a Green Bay QB in a season opener since Favre's 333 vs. Oakland on Sept. 12, 1999... Appeared to be locked-in from the opening gun as he completed 14-of-15 attempts for 188 yards and three TDs in the first guarter, becoming just the second QB in NFL history to throw three TDs in the first guarter of a season opener (joining Buffalo's Jack Kemp - Sept. 13, 1964)...The yardage mark for the quarter was also his personal best in any quarter of any game in his career...Had his game-long completion to WR Jordy Nelson on the game's opening drive, stepping up in the face of a seven-man pressure to deliver a near-perfect ball to Nelson down the left sideline for a 36-yard gain...Also showed his continued mastery of the back-shoulder throw, particularly with WR Greg Jennings, hitting the receiver for a 7-yard TD to cap the opening drive and also for a 22-yard gain later in the contest...Led a 14-play, 80-yard drive that spanned 6:36 later in the second guarter and was punctuated by a 17-yard TD run by RB James Starks...Also directed a 12-play, 93-yard drive between the third and fourth guarters that ended with a 1-yard TD plunge by FB John Kuhn to put Green Bay ahead 42-27, the ultimate difference in the game...Rodgers was 6-of-6 for 77 yards on

▶at Carolina Panthers (9/18): Became the first QB in franchise history to throw for 300 or more yards in the first two games of a season when he finished the game 19-of-30 for 308 yards and two TDs, leading the team to a gritty victory in its first road contest of the year...Completed 9-of-13 attempts for 209 yards and two TDs in the second half, the first coming on a near-perfect 49-yard connection with Jennings on the fifth play of the third guarter...Ran a play-action fake to the left side of the formation to RB Ryan Grant, turning to roll back to the right and patienty scanning the field before firing deep, hitting Jennings in stride inside the 5-yard line for the score, putting Green Bay ahead 14-13... Sealed the game with an 84-yard TD to Jordy Nelson in the waning minutes of the fourth quarter that put the Packers up 30-16 with just 2:26 remaining...On the play, audibled out of a designed run, instead play-faking to RB James Starks and delivering the ball to Nelson who was running to the post...Nelson hauled it in at the 29-yard line and went the rest of the way for the game-deciding score... Posted a 119.9 passer rating, the 27th time he has started and eclipsed the 100-plus plateau.

►at Chicago Bears (9/25): Led five scoring drives in a 27-17 road win against the division rival Bears...Completed 28-of-38 for 297 yards, three TDs and his first INT of the season...Connected with TE Jermichael Finley on all three TD passes, making him the second TE in team history to score three times in a single game (Keith Jackson, 9/1/96)...Came out firing on the opening drive of the game, completing 6-of-8 for 67 yards and a 6-yard TD

to Finley in the back of the end zone on an defensive offsides free play... Second TD came early in the second quarter, when he scrambled out of the right side of the pocket to avoid pressure, pump-faked LB Brian Urlacher and then threw across his body to hit Finley at the goal line to put Green Bay ahead 14-0...Ended the Packers' scoring when he found Finley for a 10-yard TD early in the fourth quarter...Identified a blown coverage as S Craig Steltz was late reacting to Finley being passed off on a fade route in the right side of the end zone...Threw an excellent ball that the big TE went up and got to extend the lead to 27-10 in the final period...With his 111.4 rating (the 28th of his career over the 100.0 mark), he broke Tony Romo's record for the most 100-plus passer rating performances in a QB's first 50 starts (since 1970).

▶vs. Denver Broncos (10/2): Had arguably the most statistically dominant performance in his three-plus years as a starter, accounting for six TDs (four passing, two rushing) and netting a career-high 408 yards passing on 29-of-38 attempts...Became the first QB in NFL history to ever throw for 400 yards, four TDs and also have two rushing TDs in a single game... Also became the first QB in franchise history to eclipse the 400-yard mark on more than one occasion (404 vs. New York Giants, 12/26/10) and now owns two of the five 400-plus passing performances in team annals...Led the offense to TDs on six of its nine possessions, including five out of six TD drives between the late first and third quarters...Opened the season with QB ratings exceeding 110.0 in each of the first four games, becoming the first QB in NFL history to have streaks of four straight 110.0-plus games in three consecutive seasons...First points of the game came late in the first quarter from midfield, when he ran a play-action bootleg from to his right and found Nelson streaking toward the post ahead of two defenders...Hit the WR in stride near the goal line for the 50-yard TD...Took advantage of a surprise onside kick recovery following a 30-yard INT-TD by CB Charles Woodson, and led the offense on a seven-play, 53-yard drive that culminated with his 11-vard rushing TD to put Green Bay ahead 21-3... On the play, a five-wide shotgun spread formation, identified a gaping hole in the middle of Denver's defense, pump faked to the right corner and took off for the goal line, absorbing a hit from S Brian Dawkins as he crossed into the end zone...Connected with Jennings on a 17-yard scoring strike just before halftime...Made it his first-career multi-rushing TD game when he again scrambled in for an 8-yard TD on the opening drive of the second half, extending the ball across the goal line as he was tackled to extend the lead to 35-17...Completed 5-of-7 passes for 62 yards on the 12-play, 80-yard series that burned 6:34 off the clock...Score marked the 15th rushing TD of his career, moving him past Favre and into a tie with Bart Starr for second place all time in team history among QBs...Made another excellent throw when he hit WR James Jones for a 16-yard TD with 1:16 remaining in the third quarter to put Green Bay ahead 42-17...Saw Jones release to the outside and ran over the top of CB André Goodman to the back of the end zone...With Goodman turned, Rodgers placed the ball where only Jones could catch it just shy of the end-line in the back of the end zone for the score...Point total was the highest by the franchise in a regular-season game since Oct. 9, 2005

▶at Atlanta Falcons (10/9): Put on yet another impressive passing display, this time on the road in the hostile, emotionally charged Georgia Dome where he dissected the Falcons in the Divisional playoff round less than nine months prior...Completed 26-of-39 attempt for 396 yards and two TDs, tying a team record by distributing the ball to 12 different recievers... Guided the offense to 25 unanswered points after falling behind 14-0 early in the second quarter...Overcame an early fumble by RB Ryan Grant on the offense's opening drive and also the departure of veteran LT Chad Clifton (hamstring) to lead the unit to scores on five of the next six possessions (3 FG. 2 TD)...Passing vardage total was the fourth highest in a road contest in team history and his 1,721 yards through five games are the most ever by a Green Bay QB to start a season... Threw for 269 yards in the second half, the most by a Packers QB in a second half since 1991...Also posted a rating of 117.0, making him the first QB since the AFL-NFL merger in 1970 to start a season with five 110-plus rating games...Gave the team its first lead when he found Jones deep down the middle and placed a perfect throw beyond S Thomas DeCoud that Jones finished for a 70-yard TD...Play marked Rodgers' eighth 70-plus yard completion since 2008,

tying him with New Orleans' Drew Brees for the most in the NFL over that span...Threw his 100th TD as a starter to Jennings on the first play of the fourth quarter in just his 52nd career start, setting a new franchise record and tying him with Dallas' Tony Romo as fastest to reach the milestone among active QBs...On the play, hit Jennings over the middle underneath a two-deep safety zone and watched the WR take it the rest of the way for a 29-yard TD, the 29th time the two have connected for a TD in their careers. ▶vs. St. Louis Rams (10/16): Matched his single-season career high by notching his fifth 300-yard passing performance in the first six games, completing 18-of-29 attempts for 316 yards and three TDs with one INT...Numbers were particularly impressive when factoring the adverse wind conditions that had a noticeable effect on the game with gusts as high as 30 mph... Finished with a QB rating of 119.6, becoming the first QB since the AFL-NFL merger to have six-straight 110-plus passer rating games to start a season and also tied his career-high for 110-plus rating games in an entire season (2009, 2010)...Engineered scoring drives on three consecutive second quarter possesssions, rifling all three of his TD passes in the frame to stake the Packers to a 24-0 halftime lead...Game marked the second time in his career that he has thrown three TDs in a single quarter, having also done so in the first quarter of the season opener vs. New Orleans... First TD pass came early in the quarter when he ran a play-action fake to Starks and bootlegged out to the left, before planting and throwing to the end zone where Jones had come free on a backside post...Delivered a perfect strike that Jones caught in stride just beyond the goal line for the game's first TD...Saw his career-long completion come on a 93-yard hook-up with Nelson with 9:11 remaining in the second quarter...On the play, pump-faked a slant to Nelson to bait veteran CB Al Harris on what was a double-move to a go-route deep to the outside... Nelson caught it at the Green Bay 34-yard line and took it the distance to extend the lead to 17-0... Final TD came just before halftime when he bought time by scrambling out of the pocket to his left on a play that originated from the Rams' 7-yard line...Drew both S Craig Dahl and CB Justin King away from their coverage assignment with his threat to run, and stepped away from the closing defenders to hit Driver - whom they'd strayed from - in the end zone to put the Packers ahead 24-0.

▶at Minnesota Vikings (10/23): Posted the third-highest single-game completion percentage (80.0 pct.) and second-highest QB rating (146.5) of his career, throwing for 335 yards and three TDs on 24-of-30 attempts, while leading the offense on seven scoring drives in a hostile road environment against the division-rival Vikings...Completed his first 13 passes of the game, matching his career-best streak and the stretch marked the most since Favre's 13 at Minnesota five years prior on Oct. 23, 1995...His six overall incompletions were accounted for by two drops, two throwaways, a clock-killing spike and one errant throw in what was his most efficient passing performance of the season...Notched new career highs with his sixth 300-yard game and seventh 110-plus passer rating outing (146.5) before hitting the season's midpoint...Matched Steve Young's record streak of seven straight games with a 110-plus passer rating (1994), the longest such streak by an NFL QB in a single season since the merger in 1970...Also became the first QB in league history for have both 2.300 passing vards and 20 or more TDs through seven games in a season... Game marked the third 80-percent completion percentage effort of his career, matching the franchise record held by Lynn Dickey...Completed TDs of 2, 79, and 2 yards, the 79-yarder coming on the second play of the second half when he rolled to his right and found Jennings deep behind the defense in what was an obvious coverage gaff by the Minnesota secondary...Play gave him a 70-yard TD pass in his third consecutive game, making him just the third QB since the AFL-NFL merger in 1970 to accomplish the feat (Craig Morton - 1970, Drew Brees - 2004)...Also moved him and Jennings past Arnie Herber and Don Hutson for seventh place in team history among TD combinations...Capitalized on good field position that came a result of a 42-yard punt return by Cobb on the very next possession, cashing in another TD with a 2-yard pass to Finley...On the play, rolled to his right and led the athletic TE with a dart in the back of the end zone that only he could catch.

▶at San Diego Chargers (11/6): Earned NFC Offensive Player of the Week honors for the third time in 2011 and set a new NFL record by becoming

the first QB in league history to register a 110-plus passer rating in eight consecutive games in a single season...Completed 21-of-26 for 247 yards and four TDs (145.8 rating) in a 45-38 road win in his home state and also became the first QB in NFL history to have both 2,600 passing yards and 24 TDs in the first eight games of a season... Was efficient with limited opportunities, as the offense only possessed the ball eight times, but managed five scoring drives and 31 points...Equaled his regular-season career highs with four TD passes and also 52 rushing yards on eight attemps (6.5 avg.), becoming the first QB in franchise history to have four TDs and 50 rushing yards in a single game...Led TD drives on two of what was only three first half possessions, overcoming a significant lag time between drives due to back-to-back INT-TDs by the Green Bay defense... Recorded the third-longest carry of his career with a 25-yard scramble in the second guarter...On the play, broke containment and sprinted toward the left sideline, converting a third-and-9 on a drive that culminated with his 16-yard TD pass to Nelson...On the back-shoulder TD to Nelson, fired what was almost an indefensible bullet low and away that the WR dove to catch before rolling into the end zone to give Green Bay a 28-17 halftime lead...Also hit Jones on a 21-yard TD off a stutter-and-go early in the fourth quarter that extended the lead to 38-24...Found Nelson for his game-long 64-yard completion on the first play of the offense's second possession of the fourth quarter, running a play-action fake to his left before bootlegging out to the right and firing deep downfield, setting up a 4-yard TD to Jennings two plays later... Was charged with only five incompletions and joined Lynn Dickey and David Whitehurst as the only QBs in franchise history to throw for four TD passes with five or fewer incompletions in a

▶vs. Minnesota Vikings (11/14): Joined Kurt Warner as the only two QBs in NFL history to post three consecutive 140-plus rating games in a single season by completing 23-of-30 for 250 yards and four TDs, good for a 140.1 mark in a 45-7 dismantling of the Vikings on *Monday Night Football*...Also broke Favre's franchise records for 110-plus rating games in a season (eight, 2007) and for consecutive games with at least two TD passes (eight, 1994), doing each so for the ninth time in 2011, while leading five scoring drives, including three consecutive TD marches to open the second half...Showed impressive calm and poise in the face of heavy pressure early in the game, settling into a groove that saw him deliver yet another excellent performance...Threw TDs of 24, 17, 9 and 4 yards, and did not throw an INT for the third consecutive game.

▶vs. Tampa Bay Buccaneers (11/20): Had what he described as an "off" day by his standards, but still managed to complete 23-of-34 attempts for 299 yards and three TDs, setting the NFL record with 10 consecutive games with a 100-plus passer rating (112.3)...Inched himself closer to Young's single-season record of 11 overall 110-plus rating games and his 31 TD passes were the third-most in league history by a QB through 10 games... Also extended his own franchise record by posting his 10th consecutive game with at least two TD passes, and set new franchise records for the most yards (3.169) and TD passes (31) through the first 10 games of a season...Led five TD drives and sealed the game with his game-long 40-yard TD pass to Nelson that came with 2:55 remaining in the fourth guarter to put Green Bay ahead 35-26, the game's final score...On the play, Nelson stuttered along the sideline looking for a back-shoulder throw, but Rodgers placed the ball perfectly out in front of him where the WR caught it in stride, outrunning the defense to the end zone...Also led a 15-play, 88-yard TD drive that chewed 8:27 off the clock on the offense's first possession of the game, capping it by handing off to NT B.J. Raji who bulled forward for a 1-yard TD to give Green Bay an early 7-0 lead...Threw a rare INT in the fourth quarter, just his fourth of the season through 10 games and what was his first in 117 pass attempts.

▶at Detroit Lions (11/24): Piloted the team to the first 11-0 start in franchise history and helped set a new franchise record with 382 points through 11 games, the fourth most by an NFL team through 11 contests since the AFL-NFL merger in 1970...Completed 22-of-33 attempts for 307 yards and two TDs in a clean performance against an aggressive, attacking defense... His passer rating of 116.6 made him the first QB in NFL history to post a 100-plus rating in 11 consecutive games and he joined Johnny Unitas (1959) and Peyton Manning (2004) as the only players to ever throw two-

plus TD passes in each of the first 11 games of a season...Tied Young's single-season record by posting his 11th game with a 110-plus QB rating... Showed patience and efficiency operating the offense, putting together TD drives on three of four possessions between the second and third quarters, while again posting a clean sheet in the turnover department...Again led the offense on a scoring drive on the opening possession of the second half, directing a march that spanned 77 yards over 11 plays and culminated with a 1-yard TD run by Kuhn...On the following possession, made an excellent play-action fake to RB Ryan Grant on a run to the right, attracting all three LBs and S Chris Harris toward the line scrimmage, but dropping back to find Jones deep on a post pattern that the WR took the distance for a 65-yard TD, extending Green Bay's lead to 21-0.

▶at New York Giants (12/4): Finished with his third-highest passing yardage total through the season's first three guarters, having completed 29-of-46 attempts for 369 yards and four TDs in a hostile road environment against an energized opponent in need of a win...Remained consistent throughout the game despite falling victim to a handful of drops and what was at times heavy pressure...TD total matched his single-game career high and he extended his NFL record of consecutive games with a 100-plus passer rating to 12 (106.2)...Set new single-season franchise records by posting his eighth 300-vard passing and ninth three-plus TD game of 2011...Led his first significant two-minute drive of the season, driving the offense 68 yards in just four plays with the game tied at 35-35 with less than one minute remaining in the fourth quarter...Drive started at the Green Bay 20-yard line with 58 seconds left on the clock and the Packers holding one timeout...Surgically completed four consecutive throws to Finley (24 yards), Nelson (27), RB Brandon Saine (-1) and Jennings (18), advancing the ball to the New York 12-yard line and setting up Crosby to convert a 31-yard game-winning FG to give Green Bay a 38-35 win as time expired... Also led two 80-yard TD drives to close the first half and open the second. capping each with scoring passes to Driver and Jennings respectively... Was also the offense's leading rusher with 32 yards on four carries (8.0 avg.), converting first downs on three of his scrambles.

▶vs. Oakland Raiders (12/11): Became the fastest player to eclipse the 4,000yard passing plateau in a season in franchise history when he did so in the team's 13th game...Completed 17-of-30 attempts for 281 yards and two TDs before exiting the game in the third quarter with Green Bay leading 43-7...Reaching the mark in 13 games tied him as the second fastest to do so in NFL history behind New Orleans' Drew Brees, who hit it in 12 games earlier this season...Also joined Manning as the only two QBs in NFL history to throw for two or more TDs in each of the first 13 games of the season, extending his own franchise record...Has now thrown for 4,000 or more yards in three of his four starting seasons, joining Favre as the only two QBs in franchise annals to do it three or more times...Threw his second TD of the game and tied Favre's single-season record in the second quarter with his 39th of the season when he found Nelson deep down the right sideline for a 37-yard strike...Throw was placed perfectly for the WR to make a lunging grab before S Matt Giordano could get over to break up the play...First TD pass came on the offense's second possession of the first quarter when he found TE Ryan Taylor from 4 yards out, the rookie's first career reception.

▶at Kansas City Chiefs (12/18): Completed 17-of-35 attempts for 235 yards and a TD pass on what was a challenging day for the offense...Overcame injuries and shuffling across the offensive line after both Bryan Bulaga and Derek Sherrod were lost to injuries...Set the single-season franchise record for TD passes with his 2-yard toss to Driver in the third quarter, becoming just the fifth QB in NFL history to eclipse the 40-TD mark in a season...Also scored his third rushing TD of the season in the fourth quarter, running it in from 8 yards out to pull the Packers to within five points with just over two minutes to play...The rushing TD was the 16th of his career, which pushed him past Bart Starr for No. 2 all-time in franchise history among QBs.

▶vs. Chicago Bears (12/25): Had yet another sparkling performance in primetime, tying the franchise record with a career-high five TD passes, en route to leading the franchise to its record 14th regular-season win against the divsion-rival Bears on Sunday Night Football...Completed 21-of-29 attempts for 283 yards, leading five efficient TD drives despite the offense only possessing the ball for 24:12 during the game...Was not sacked or

intercepted, and with his 32-yard completion to Jones on a two-minute TD drive before halftime, he passed Lynn Dickey (4,458) for sole possession of the team's single-season passing yardage record...Set a new NFL record with his 13th game with a 100-plus passer rating and became just the third QB in league history to have 10 games in a season with three or more TD passes...Posted a QB rating of 142.7, his fourth of the season north of the 140 mark, tying him with Brady (2007, 2010) and Roger Staubach (1973) for the NFL's single-season record...Passing highlight of the night came on his 55-yard TD bomb to Nelson on the offense's opening drive of the second half...On the play, carried out a run-fake to Starks to the left side and then bootlegged back to the right, allowing Nelson time to separate from S Major Wright and deliver a near-perfect strike deep downfield that the WR caught in stride as he advanced into the end zone...Marked the seventh time in 2011 that the unit scored a TD on its first possession of the second half...Also directed what was a perfect evening (4-for-4) in both red zone and goal line situations, throwing short TD passes to Jones (twice), Finley and Nelson...Exited the game in the fourth quarter, passing the reins to Flynn, who finished the game.

▶vs. Detroit Lions (1/1): Was listed among the team's gameday inactives as the coaching staff elected to rest him with home-field advantage throughout the playoffs having already been secured...Broke a streak of 21 consecutive starts (including playoffs) that dated back to Week 16 of the 2010 season.

### 33 Brandon Saine, RB, Rookie, Ohio State

**2011 Season:** Rookie free agent who was signed to the team's practice squad following the conclusion of training camp...Spent the first seven weeks of the regular season on the practice squad and was signed to the active roster following the season-ending injury to RB Alex Green (knee) on Oct. 31...Suffered a concussion in the first half of the team's Week 14 contest vs. Oakland and did not return...Made his regular-season debut at San Diego (Nov. 6), and appeared in eight games this season, both on special teams and in what is becoming an expanded role on offense...Carried 18 times for 69 yards (3.8 avg.) and recorded 10 catches for 69 yards (6.9 avg.)...Also posted three tackles on special teams.

- ▶at San Diego Chargers (11/6): Dressed for the game and made his professional debut on special teams, registering his first career tackle, on the kickoff coverage unit when he dropped WR Richard Goodman at the San Diego 16-yard line in the third quarter.
- ▶vs. Minnesota Vikings (11/14): Appeared for the second time in as many weeks, and again notched a tackle in kickoff coverage when he nailed RB Lorenzo Booker after just a 5-yard return in the fourth quarter.
- ▶vs. Tampa Bay Buccaneers (11/20): Proved productive on special teams once again, making the tackle on the game's opening kickoff, bringing down WR Sammie Stroughter at the Tampa Bay 23-yard line...Made a good block of S Sean Jones that helped spring WR Randall Cobb's 55-yard punt return in the fourth quarter.
- ▶at Detroit Lions (11/24): Saw his first snaps from scrimmage as a pro and afforded himself well, carrying twice for 10 yards (5.0 avg.) and making a 9-yard reception...Entered the game with the Packers driving for a TD in the third quarter...Caught a swing pass from QB Aaron Rodgers and followed blockers down to the Detroit 3-yard line...The offense would cash in two plays later on a 1-yard TD run by FB John Kuhn.
- ▶at New York Giants (12/4): Appeared in his fifth consecutive game, this time seeing his role increased even more, particularly after RB James Starks left the game with an ankle injury in the first half and did not return... Carried a then season-high six times for 16 yards (2.7 avg.) and caught a season-best four passes for 29 yards (7.3 avg.) during the game...Made a pair of catches on a drive that followed a turnover just before halftime, netting 25 yards, including a season-long 22-yarder on a screen to help set up a FG attempt.
- ▶vs. Oakland Raiders (12/11): Made two catches for 14 yards (7.0 avg.) and carried once for 7 yards...Suffered a concussion in the second quarter and did not return to the game.
- ►at Kansas City Chiefs (12/18): Was held out of practice during the week due to the concussion and was listed as a gameday inactive.
- ▶vs. Chicago Bears (12/25): Returned to the gameday lineup and appeared

both on offense and special teams...Carried one time for 8 yards.

▶vs. Detroit Lions (1/1): Saw extended playing time as one of just two active RBs on gameday...Had a season-high eight carries for 28 yards (3.5 avg.) and made three catches for 17 yards (5.7 avg.).

# 78 Derek Sherrod, T, Rookie, Mississippi State

**2011 Season:** Club's top selection in the 2011 NFL Draft, a long, rangy prospect with good physical tools and an impressive academic resume who has appeared at times in inaugural season due to injuries at the tackle positions...Was inactive for the first three contests but saw the field for the first time in Weeks 4 and 5, playing extensively at Atlanta (Oct. 9) when veteran T Chad Clifton was lost for the game to a hamstring injury on the offense's second possession and T Bryan Bulaga was inactive with a knee injury...Saw extended action in Week 14 vs. Oakland in a rotation with Marshall Newhouse at LT...Entered in relief of Bulaga (knee) in Week 15 at Kansas City, but suffered a broken leg in the second half when another player collapsed on the back of his and was lost for the season...Was placed on injured reserve, Dec. 20

- ▶vs. New Orleans Saints (9/8): Inactive.
- ▶at Carolina Panthers (9/18): Inactive.
- ▶at Chicago Bears (9/25): Inactive.
- ▶vs. Denver Broncos (10/2): Dressed for the first time in his young career due to the absence of the injured Bryan Bulaga (knee), and entered the game late in the fourth quarter in place of Clifton (coaches' decision, rest).
- ▶at Atlanta Falcons (10/9): Saw his most extensive action of the season after Clifton exited on the offense's second series with a significant hamstring injury...Was slotted in at RT with second-year man Marshall Newhouse shifting over to LT...Played the rest of the game at RT in a hostile road environment, helping the offense to scores on five of the ensuing six possessions (3 FGs, 2 TDs), posting 25 unanswered points en route to a 25-14 victory...On QB Aaron Rodgers' 70-yard TD to WR James Jones, blocked DE Lawrence Sidbury to the inside, allowing Rodgers time to hit Jones deep in the secondary to put Green Bay ahead 15-14.
- ▶vs. St. Louis Rams (10/16) Dressed for the game as the top backup at both tackle positions, but did not see any game action.
- ▶vs. Minnesota Vikings (11/14): Appeared for the first time since Week 5, coming on in relief of Bulaga, but seeing the field only for three kneeldowns in the fourth quarter as the Packers ran out the remaining 1:34 on the clock in what was a 45-7 victory.
- ▶vs. Tampa Bay Buccaneers (11/20) at New York Giants (12/4): Active, but did not play.
- ▶vs. Oakland Raiders (12/11): Received increased repetitions during the practice week and saw action as part of a rotation with Marshall Newhouse at LT...Helped block for an offense that in total put together eight scoring drives (four TD, four FG) and racked up over 390 yards in a 46-16 victory. ▶at Kansas City Chiefs (12/18): Came on in relief of the injured Bulaga (knee) on the opening drive of the second half, taking over at RT...Played throughout the third quarter, but was injured at the end of a pass play early in the fourth when he was engaged in blocking DE Tyson Jackson and LB Tamba Hali landed on the back of his right leg...Suffered a broken leg and was carted off the field.

## 37 Sam Shields, CB, 2nd Year, Miami

2011 Season: A young talent with exceptional speed and developing coverage skills who placed a stranglehold on the defense's nickel CB position as a rookie in 2010...Appeared in 15 games with seven starts, posting career highs with 36 tackles (32 solo), 14 passes defensed and four INTs. ▶vs. New Orleans Saints (9/8): Saw extensive action as the Packers spent most of the game in their nickel defense against the Saints' wide-open passing attack...Started the game and appeared on 72 plays, finishing with new career highs in both tackles (six, five solo) and passes defensed (three), also forcing his first career fumble...One of his pass break-ups came on the first play of the Saints' two-minute drive at the end of the first half when he ran step for step in man coverage with New Orleans' speed-ster WR Devery Henderson on a go-route down the sideline...Turned to the ball and deflected it away, nearly making the interception...Another came in coverage of a WR Robert Meachem slant early in the fourth quarter as he

closed quickly and got an arm in to bat the ball away...Recorded his first career forced fumble when he stripped Henderson's following a 9-yard gain in the third quarter and ball rolled out of bounds...Made one of the more unsung plays of the game on special teams, serving as the 'safety' on the kickoff coverage team...Again showed his impressive speed by coming from the opposite side of the field to track down RB Darren Sproles and run him out of bounds following a 57-yard return in the third quarter, likely saving a TD as the last line of defense.

►at Carolina Panthers (9/18): Started at RCB in the absence of the injured Tramon Williams (shoulder), recording a solo tackle.

▶at Chicago Bears (9/25): Resumed his nickel CB role upon Williams' return to the starting lineup, but opened the game as the defense came out in its familiar 5-DB personnel grouping...Registered three solo tackles and a pass defensed...Broke up a fourth-down pass intended for WR Johnny Knox in the fourth quarter to force a turnover on downs, keeping the score 27-17 and essentially sealing the win for Green Bay...On the play, quickly closed on Knox's in-breaking route and wrapped the WR up as the ball arrived, jarring it loose and keeping him from making the reception...Also drew a 15-yard personal foul against WR Devin Hester late in the fourth quarter after the two sparred following the end of a play...Maintained his composure and came up big on the following play when he made a nice open-field tackle of RB Matt Forté on a third-and-long to force a punt.

▶vs. Denver Broncos (10/2): Had an up-and-down day in coverage against premier WR Brandon Lloyd, but scored a victory for himself with an INT early in the fourth quarter...On the play, was in single coverage on Lloyd, briefly biting on a fake to the outside, but recovering in time to close on the ball and jump to haul it in inside the Green Bay 5-yard line...Circled through the end zone and used his speed to bring it out and advance it for a career-long 60-yard return to the Denver 46-yard line...Possession led to an eight-play, 46-yard TD drive that culminated with a 8-yard TD pass from QB Aaron Rodgers to WR Donald Driver to extend the Packers' lead to 49-23

▶at Atlanta Falcons (10/9): Finished with two tackles (both solo) in what was arguably his most consistent performance of the young season...Was matched often with rookie phenom Julio Jones and helped limit the WR to just one catch for 16 yards...Atlanta receivers as a whole combined for just 10 catches for 86 yards (8.6 avg.) and the Falcons' gross passing total of 167 yards was a season-low for the defense...Pass defensed came when he was matched in man-coverage against Jones on a vertical route down the left sideline...Jumped to break up the pass, knocking the ball away despite a distinct height advantage for the WR.

▶vs. St. Louis Rams (10/16): Tied his career-high set in the season opener with six tackles (five solo) and also matched his career-best from his rookie season by recording his second INT...INT came when he thwarted a Rams' red-zone drive late in the third quarter by capitalizing on good position and an underthrown ball to pick off a QB Sam Bradford fade in the end zone late in the third quarter...Play was particularly impressive given that he was matched against WR Danario Aleander who holds a distinct height advantage at six-foot-five...The play was bittersweet because while attempting to return the ball out of the end zone, he ran horizontally and was side-swiped by WR Brandon Gibson, who delivered a punishing hit that caused Shields to suffer a concussion and he did not return to the game.

▶at Minnesota Vikings (10/23): Missed the practice week while dealing with lingering effects of the concussion, and was inactive on gameday for the first time since Week 5 of the 2010 regular season.

▶at San Diego Chargers (11/6): Started the game with the defense in its nickel alignment and finished with three tackles (all solo) and a pass defensed... Broke up a pass by QB Philip Rivers intended for WR Vincent Brown on the Chargers' unsuccessful final drive of the fourth quarter...Rivers was intercepted by S Charlie Peprah on the following play to seal the game for the Packers.

▶vs. Minnesota Vikings (11/14): Started as the third CB and helped limit the Minnesota pass offense to just 190 yards, the defense's second-lowest yield in the season's first nine games...The Vikings' WRs accounted for just 101 of those yards.

▶vs. Tampa Bay Buccaneers (11/20): Credited with two tackles (both solo)...
Also drew an offensive pass interference penalty against TE Kellen

Winslow on a play in the end zone that was initially ruled a TD...Ensuing third-and-long fell incomplete and the Bucs were forced to settle for a FG. ▶at Detroit Lions (11/24): Finished with three solo tackles and was part of a secondary that helped limit Detroit WRs to just 101 total yards on 10 catches (10.1 avg.).

▶at New York Giants (12/4): Totaled two tackles (both solo) and his career-high tying ninth pass defensed of the season...Saw extended action in the fourth quarter after CB Charles Woodson suffered a concussion and did not return...Pass defensed came on the second play after Woodson departed when he was matched in single coverage on a vertical route along the right sideline against WR Hakeem Nicks...Leapt to deflect a QB Eli Manning first-down pass intended for Nicks on a drive that ended with a punt two plays later.

▶vs. Oakland Raiders (12/11): Did not record any tackles but posted two passes defensed and picked off his career-high third pass of the season in the fourth quarter...First pass defensed came in the first quarter when he broke up a deep throw over the middle to WR Darrius Heyward-Bey...His INT came on the Raiders' final drive of the fourth quarter when he caught a wobbly pass by QB Carson Palmer that fell well short of its intended target after Palmer was hit during his throwing motion by LB Brad Jones...He returned it 6 yards before voluntarily going to the ground.

▶at Kansas City Chiefs (12/18): Appeared on just 17 plays as the defense spent much of the game in its base 3-4 defensive front...Did not record any tackles, but did have a pass defensed when he played a back-shoulder throw from QB Kyle Orton to WR Jonathan Baldwin perfectly in the end zone in the fourth quarter, swatting the ball away as it arrived.

▶vs. Chicago Bears (12/25): Saw action on 52 plays and tallied three tackles (two solo) and a pass defensed during the game.

▶vs. Detroit Lions (1/1): Started as the No. 2 CB with Woodson (coaches' decision - rest) relegated to the inactive list for the regular-season finale... Finished with five tackles (four solo), a pass defensed and a game-clinching INT in the waning moments of the fourth quarter to seal the 45-41 win for Green Bay...On the play, passed WR Titus Young off into a deeper zone and pinched forward into his own, stepping in front of a QB Matthew Stafford throw intended for WR Nate Burleson at the Packers' 20-yard line, returning it 2 yards before being tripped up...INT was the defense's 31st of the season, tying the franchise's single-season record set in 1962... Effectively ended the game, helping the Packers secure a perfect division record for the first time since the modern format was adopted in 1967 and finish the season with an unblemished 8-0 record at home for the first time since 2002.

# 71 Josh Sitton, G, 4th Year, Central Florida

**2011 Season:** Powerful, consistent blocker has evolved into one of the top players at his position across the league and has begun to receive the appropriate recognition for his steady play, having been named a Pro Bowl alternate in 2011...Had started all 11 games at RG before suffering a knee sprain at Detroit in Week 12 and landing on the inactive list at the N.Y. Giants (Dec. 4) for the first time since Week 3 of his rookie season in 2008...Had started 48 straight games (including playoffs) dating back to the 2008 season finale...Missed Weeks 13-14, but returned to the lineup in Week 15 at Kansas City, taking each snap at his familiar RG spot...For the season, started all 14 games in which he appeared.

▶vs. New Orleans Saints (9/8): Helped pave the way for an excellent offensive performance that saw the unit rack up 399 total yards while allowing just two sacks to the Saints' aggressive defense...Helped control the line of scrimmage against a formidable interior defensive line as the Packers' two primary ball-carriers, RB Ryan Grant and RB James Starks, combined for 97 yards on 21 carries (4.6 avg.)...Made an outstanding pair of blocks on Starks' 17-yard TD toward the end of the second quarter...Started with a combination block with T Bryan Bulaga on DT Mitch King, but quickly moved to the second level where he cut down LB Jonathan Casillas on the backside, allowing Starks to ultimately go in for the score.

▶at Carolina Panthers (9/18): Part of a protection unit that allowed QB Aaron Rodgers to be sacked just once, as the offense posted 419 net yards in its first road outing of the season...Made a pair of excellent blocks on Starks' game-long 40-yard run in the third quarter...With Starks knifing

between he and C Scott Wells, he started out with in concert with Wells to combination-block DT Terrell McClain briefly before getting out on LB Dan Connor, sealing him to help spring Starks for the explosive gain...Also fanned back to help Bulaga on DE Charles Johnson on an outside rush on the offense's first scoring drive during the second quarter...Protection allowed Rodgers time to find TE Jermichael Finley downfield for a 39-yard gain on third down.

▶at Chicago Bears (9/25): Part of an offensive line that cleared the way for a 392-yard offensive output and controlled the Bears' aggressive defensive front for most of the game...Had a pair of good blocks on RB Ryan Grant's 13-yard run on the game's first play...Started in combination with Wells on DT Matt Toeaina, but disengaged to move out to the second level on LB Brian Urlacher...Also made a sealing block on LB Lance Briggs on another 13-yard cutback run by Grant in the second quarter...Blocked down on DT Anthony Adams on Grant's game-long 14-yard carry in the third quarter and the RB finished with 92 yards on 17 carries (5.4 avg.) for the game.

▶vs. Denver Broncos (10/2): Played a critical role in helping pave the way for an offense that totaled more than 500 yards and six TD drives against the Broncos...Helped create time for Rodgers to pass for more than 400 yards for the second time in his career and only be sacked twice in 40 dropbacks (neither of which were charged to Sitton)...Helped create the enormous rushing lane on Rodgers' 11-yard TD run early in the second quarter when he pushed DT Brodrick Bunkley to the inside, creating a gaping hole between RG and RT...Also blocked LB Joe Mays on Starks' game-long 22-yard run early in the fourth quarter.

▶at Atlanta Falcons (10/9): Helped clear the way for another 400-plus net yardage day, despite the OL being without each of its starting tackles for most of the game...Created consistent time for Rodgers to complete 26-of-39 attempts for 396 yards, the fourth-highest passing output on the road in franchise history.

▶vs. St. Louis Rams (10/16): Played the entire game despite suffering an ankle injury at Atlanta the week before and being limited in practice throughout the week...Helped keep Rodgers upright for the balance of the game, as the line yielded just one sack in 28 pass attempts, their second one-sack outing of the season (also at Carolina)...Made a sturdy block on DT Justin Bannan on Rodgers' 93-yard TD pass to WR Jordy Nelson in the second quarter...Allowed Rodgers to throw for 300 yards for the fifth time in the season's first six games.

▶at Minnesota Vikings (10/23): Part of a protection unit that overcame a difficult road environment to allow Rodgers to throw for more than 300 yards for the sixth time in seven games en route to the second-highest single-game passer rating of his career (146.5)...Found himself matched yet again with perennial Pro Bowl DT Kevin Williams for most of the game, affording himself well as the defender was credited with just two tackles in the official statistics...Helped pilot a clock-killing, "four-minute" drive late in the fourth quarter that saw Starks carry six times for 55 yards into the teeth of the Vikings' defense...The RB ripped off runs of 15, 20 and 13 on the drive, all three of which came to the right side of the line...Teamed with Bulaga to make an excellent pick up of an LB run blitz, blocking up LB Chad Greenway on Starks' 15-yarder on the first play of the series... On Starks' back-breaking 13-yard run to convert a third-and-7 with 1:17 to play, kicked out to the second level to again seal Greenway, getting Starks into the secondary for the game's clinching play.

▶at San Diego Chargers (11/6): Part of an offense that produced five scoring drives and 31 points despite only having eight true possessions during the game...Made a good drive block on DE Vaughn Martin on Starks' gamelong 20-yard carry in the second quarter...Also teamed with G T.J. Lang to block DT Cam Thomas on Rodgers' 25-yard scramble on a TD drive late in the second quarter...Sustained protection against powerful DT Antonio Garay on a Rodgers' play-action bootleg that resulted in a 64-yard completion to Nelson early in the fourth quarter.

▶vs. Minnesota Vikings (11/14): Blocked for yet another productive output by the offense, one that featured six total scoring series, including four consecutive TD drives to open the second half...Created sufficient time for Rodgers to complete 23-of-30 for 250 yards and four TDs for a QB rating of 140.1, his third consecutive 140-plus outing...Again helped contain Williams on the interior, who finished the game with just two total tackles

and no sacks.

▶vs. Tampa Bay Buccaneers (11/20): Part of an OL that cleared the way for five TD drives and 378 yards of offense on the afternoon...Protection unit yielded just two sacks, their lowest total since Week 6 vs. St. Louis and allowed Rodgers to post his NFL record 10th consecutive game with a 100-plus passer rating (112.3)...Exited to the second level and made a good block on LB Mason Foster on Starks' game-long 20-yard run in the fourth quarter.

▶at Detroit Lions (11/24): Started the game and was matched regularly with standout DT Ndamukong Suh, whom he kept contained for the balance of the first half before suffering a knee injury...Left the game just before halftime after another player fell on the back of his leg and did not return.

►at New York Giants (12/4): Was ruled out of the game early in the week and was inactive for the first time since Week 3 of his rookie season, ending a starting streak that had spanned 48 games (including playoffs).

▶vs. Oakland Raiders (12/11): Inactive (knee).

►at Kansas City Chiefs (12/18): Returned to practice during the week and assumed his starting role at RG, taking all 57 offensive snaps at his familiar position.

▶vs. Chicago Bears (12/25): Part of a protection unit that did not allow Rodgers to be sacked for the first time in 2011 and helped clear the way for five TD drives...On the opening drive of the game, made a key block on DE Israel Idonije that helped spring Grant's career-long 32-yard catchand-run off of a screen pass...Had a good set against DT Henry Melton on Rodgers' 32-yard completion to Jones on a two-minute TD drive just before halftime...The play pushed Rodgers past Lynn Dickey for the franchise's single-season passing yardage record...Also helped the QB set a new NFL record with his 13th 100-plus rating game of the season (142.7). ▶vs. Detroit Lions (1/1): Had one of his better performances of the season, matched regularly against Suh over the course of four guarters...Helped silence the talented DT throughout the game as he was only credited with one tackle - a sack that was not charged to Sitton - on the afternoon...Part of a protection unit that allowed QB Matt Flynn to break the franchise's single-game record for passing yardage (480) and TDs (six) en route to what was the offense's highest yardage output of the season (550), the third-highest total for a single game in franchise history...Had a good set against Suh on Flynn's 58-yard TD pass to Nelson late in the third quarter.

## 51 D.J. Smith, LB, Rookie, Appalachian State

2011 Season: Instinctive, productive collegiate defender who was an immediate contributor on special teams in his first professional season... Appeared in all 16 contests, making his first career start at the N.Y. Giants in Week 13 (Dec. 4), while also starting vs. Oakland (Dec. 11) and at Kansas City (Dec. 18) in place of the injured Desmond Bishop (calf)...Was a regular on special teams throughout the season and tied for third on the team with 11 tackles on the coverage units...Saw his first extended playing time from scrimmage at Detroit in Week 12 after injuries hit the ILB position...For the season, had 37 tackles (25 solo) and an INT on defense. ▶vs. New Orleans Saints (9/8): As expected, made a statistical impact on special teams in his first pro contest, posting a team-high two special teams tackles against the Saints...First tackle came in kickoff coverage when he slipped beneath a block and dropped RB Darren Sproles at the New Orleans 17-yard line...Also caught Sproles following a 20-yard punt return, preventing an even more explosive gain.

▶at Carolina Panthers (9/18): Returned to his native Charlotte in just his second NFL game, appearing on special teams, recording a tackle in kickoff coverage when he corraled RB Mike Goodson on a third-quarter return at the Carolina 23-yard line.

►at Chicago Bears (9/25): Recorded his fourth special teams tackle of the season on the opening kickoff of the second half when he spun off a block by LB Brian Iwuh and tackled WR Johnny Knox at the Chicago 26-yard line...Helped contain the Bears explosive return game to a 21.3-yard average on kickoffs and only two returnable punts on the afternoon.

►vs. Denver Broncos (10/2): Appeared in the game, but did not record any statistics.

►at Atlanta Falcons (10/9): Appeared in the game, but with the Falcons posting a combined two returns between both punts and kickoffs, he did not

record any tackle statistics.

- ▶vs. St. Louis Rams (10/16): Played on special teams and notched his fifth coverage tackle when he dropped RB Quinn Porter at the Rams' 19-yard line on a second-quarter kickoff return.
- ▶at Minnesota Vikings (10/23): Picked up his sixth special teams tackle when he beat a block by LB Kenny Onatolu to drop RB Lorenzo Booker at the Minnesota 20-yard line on a kickoff return late in the third quarter...Also made a good block on LB Erin Henderson on WR Randall Cobb's seasonlong 42-yard punt return that set up a TD early in the third quarter.
- ►at San Diego Chargers (11/6): Appeared in the game on special teams but not record any statistics.
- ▶vs. Minnesota Vikings (11/14): Recorded his seventh coverage tackle of the season when he brought down CB Marcus Sherels after a 5-yard punt return in the second quarter...A critical part of the coverage teams that allowed the Vikings just 69 total combined return yards on both kickoffs and punts (four kickoffs, two punts).
- ▶vs. Tampa Bay Buccaneers (11/20): Credited with a tackle on the kickoff coverage team.
- ▶at Detroit Lions (11/24): Appeared in his usual role on the various special teams units, but entered the game near the end of the first quarter after starter Bishop left the game with a calf injury...Played the remaining three quarters in what was an impressive defensive performance against one of the league's top scoring and yardage offenses entering the game...Finished with seven tackles (four solo) and a QB hit...Made his presence felt on his very first play from scrimmage, attacking the line on a run play, shedding TE Brandon Pettigrew and dropping RB Kevin Smith for no gain...Also credited with a tackle on kickoff coverage when he blasted WR Stefan Logan at the Detroit 21-yard line in the second quarter.
- ▶at New York Giants (12/4): Started his first career game at the 'Mack' LB position after both Bishop and A.J. Hawk were rendered inactive due to calf injuries...Tied for the team lead with nine tackles (eight solo) and was also credited with a pressure.
- ▶vs. Oakland Raiders (12/11): Started his second consecutive game in place of the injured Bishop and tied for the team lead with 12 tackles (eight solo), also posting his first career INT on the Raiders' opening drive of the game...On the play, drifted to his left mirroring QB Carson Palmer who was rolling out to the right side after being pressured by LB Clay Matthews... Palmer tried to fire a throw over Smith to WR Darrius Heyward-Bey but the LB jumped to pick off the ball, returning it 11 yards...The Green Bay offense would score on the first play of the next possession to take an early 7-0 lead.
- ▶at Kansas City Chiefs (12/18): Started once again and tallied nine tackles (including two for loss)...First tackle behind the line came when he stayed home on an end around play to RB Dexter McCluster in the second quarter, teaming with DE C.J. Wilson to drop him for a 1-yard loss...Second tackle for loss came when he diagnosed a screen pass designed for FB Le'Ron McClain...Fought off a block by G Jon Asamoah and wrapped up McClain in the backfield for a 4-yard loss to force a third-and-14 on a drive that saw the defense hold Kansas City to a FG.
- ►vs. Chicago Bears (12/25): Was relegated to special teams duty upon Bishop's return to the lineup, appearing on the coverage units, but did not record any tackles.
- ▶vs. Detroit Lions (1/1): Had two tackles on special teams, one each on both kickoff and punt coverage...Also appeared on three defensive plays and registered one tackle and a pass defensed.

#### 97 Vic So'oto, LB, Rookie, Brigham Young

- **2011 Season:** Non-drafted, converted DE who made the club out of training camp after coming on strong with excellent performances in the final two preseason games...For the season, appeared in six games, seeing time on defense and special teams...Finished with seven tackles (five solo) and a sack on defense and also made three tackles on special teams.
- ▶vs. New Orleans Saints (9/8): Inactive...Suffered a back injury during the week of preparation and was held out of action.
- ▶at Carolina Panthers (9/18): Inactive.
- ▶at Chicago Bears (9/25): Inactive.
- ▶vs. Denver Broncos (10/2): Made his professional debut, appearing on spe-

- cial teams and for one play late in the game on defense, but did not record any statistics.
- ▶at Atlanta Falcons (10/9): Inactive.
- ▶vs. St. Louis Rams (10/16): Inactive.
- ▶at Minnesota Vikings (10/23): Appeared in the game on special teams and recorded the first coverage tackle of his career when he fought off a block to drop explosive return man WR Percy Harvin at the Minnesota 25-yard line in the first quarter.
- ▶at San Diego Chargers (11/6): Inactive.
- ▶vs. Minnesota Vikings (11/14): Returned to the lineup, playing primarily on special teams, where he notched his second special teams tackle of the season in kickoff coverage...Also saw time late in the game on defense, where he recorded his first career tackle.
- ▶vs. Tampa Bay Buccaneers (11/20: Appeared both on defense and special teams, seeing time in the rotation at ROLB and recording a solo tackle.
- ▶at Detroit Lions (11/24): Inactive.
- ►at New York Giants (12/4): Appeared exclusively on special teams, but did not record any statistics.
- ▶vs. Oakland Raiders (12/11): Inactive.
- ►at Kansas City Chiefs (12/18): Dressed for the game as part of the gameday lineup, but did not play.
- ▶vs. Chicago Bears (12/25): Played on 26 defensive snaps and finished with a season-high three tackles (one solo), a QB hit and two pressures.
- ▶vs. Detroit Lions (1/1): Appeared on a season-high 46 defensive plays, finishing with two tackles (both solo), two QB hits and his first career sack... Sack came midway through the third quarter when he started upfield against RT Gosder Cherilus, but worked his way back to the inside, dropping QB Matthew Stafford for an 11-yard loss.

#### 44 James Starks, RB, 2nd Year, Buffalo

- **2011 Season:** Physical young runner who has combined with veteran Ryan Grant to spearhead the rushing attack for the NFL's No. 3-ranked yardage offense (405.1 ypg)...Played in 13 games, starting two...For the season, lead the team with 578 yards on 133 carries (4.3 avg.) and a TD, while also collecting 29 catches for 216 yards (7.4 avg.) in the passing game.
- ▶vs. New Orleans Saints (9/8): Led the team with 57 yards on 12 carries (4.8) and his first career regular-season TD, showing both the power and elusiveness that made him a helpful contributor during the team's playoff run in 2010...Highlight play came on his 17-yard TD to cap a 14-play, 80-yard drive later in the second quarter...Knifed into the left side of the line of scrimmage, working his way to the second level where he stepped over a diving S Malcolm Jenkins and then took on S Roman Harper, dragging him the rest of the way into the end zone...Teamed with fellow RB Ryan Grant to provide balance (combined 21 carries, 97 yards, 4.6 avg.) for the Packers' proficient passing attack.
- ▶at Carolina Panthers (9/18): Carried nine times for a regular-season careerhigh 85 yards (9.4 avg.), also adding three catches for 30 yards in the passing game (10.0 avg.)...Saw his career-long rush come on the offense's third drive of the second half, racing 40 yards on a first-down run...Lined up behind TE Tom Crabtree and FB John Kuhn as part of a three-man backfield...Took the handoff and exploded between C and RG, wiggling through the second level past LB Dan Connor and S Sherrod Martin and into the open field before being run out of bounds at the Carolina 28-vard line after the gain of 40...The carry marked the longest by a Green Bay player since Brandon Jackson's 71-yard run at Washington in Week 5 of 2010...Also had an important run with the offense buried deep inside its own territory late in the fourth guarter...Green Bay took over at its own 4-yard line following a turnover of downs...His 12-yard carry on first down allowed the offense sufficient breathing room for Rodgers to check to a pass and hit WR Jordy Nelson for an 84-yard TD on the following play...On the throw to Nelson, teamed with FB John Kuhn to pick up a blitzing S Charles Godfrey from the right side of the formation.
- ▶at Chicago Bears (9/25): Made three catches for 9 yards (3.0 avg.) and carried 11 times for just five yards against Chicago...Did make a good play in protection when he helped pick up a blitzing S Brandon Meriweather as part of a six-man pressure on the offense's opening drive of the game...

Block allowed Rodgers time to find WR Greg Jennings for a gain of 19 yards on what was an eventual TD drive that gave Green Bay the early lead. 

•vs. Denver Broncos (10/2): Made his first career regular-season start in the absence of an injured Grant (kidney) and carried 13 times for 63 yards (4.8 avg.), also notching then career highs in both catches and yards, collecting five for 38 (7.6 avg.) in the passing game...Made his career-long 16-yard catch-and-run on a 16-yarder during a two-minute drive to close out the first half...On the play, made a chip block on LB Von Miller, but released to catch the ball from Rodgers and take it up field for the long gain...Rodgers found WR Greg Jennings on the following play for a 17-yard TD to put Green Bay ahead 28-17 going into halftime...Game-long 22-yard run came early in the fourth quarter when he stormed through the right side of line and into the secondary on the well-blocked play.

- ▶at Atlanta Falcons (10/9): Led the team in rushing with 12 carries for 40 yards (3.3 avg.), also contributing in the passing game where he posted two catches for 19 yards (9.5 avg.)...Helped the offense score on five of six possessions in the second and fourth quarters as part of a 25-unanswered point output en route to a 25-14 victory.
- ▶vs. St. Louis Rams (10/16): Carried a team-high 13 times for 49 yards (3.8 yards) and had two catches for 17 yards (8.5 avg.)...Game-long 15-yard run came through LG and LT early in the second quarter, and the subsequent first down resulted in a 35-yard TD from Rodgers to WR James Jones
- ▶at Minnesota Vikings (10/23): Led the team in rushing with 13 carries for 75 yards (5.8 avg.), also adding three catches for 24 yards (8.0 avg.)... Average per carry was his career high (min. 10 attempts)...Most impressive was his performance on the game's final drive, a "four-minute" situation where the offense attempted to run the final 2:30 off the clock...On the drive, carried six times for 55 yards despite eight and nine-man Minnesota fronts desperate to stop the run and get the ball back to its offense... Ripped off runs of 15, 20 and 13 yards on the drive to help burn each of Minnesota's three timeouts and the two-minute warning...On the 20-yard run around right end, broke tackle attempts by both S Husain Abdullah and LB Erin Henderson and stayed in-bounds, forcing the Vikings to use their final timeout...Back-breaking run came three plays later on a third-and-7, when he exploded through a hole between C and RG, breaking tackles by LB Chad Greenway and CB Asher Allen for a 13-yard gain the yielded Green Bay a first down and allowed Rodgers to kneel to close out the game.
- ▶at San Diego Chargers (11/6): Finished with a team-high 66 yards on 13 carries (5.1 avg.) and also made one catch for 9 yards...His game-long 20-yard carry came on his first attempt of the game when he slashed through the left side of the line, avoiding a tackle by blitzing CB Dante Hughes and then breaking an arm tackle by S Steve Gregory before being brought down deeper in the secondary...Was also useful in protection where he helped G T.J. Lang with a block against DE Jacques Cesaire on Rodgers' 21-yard TD pass to Jones early in the fourth quarter.
- ▶vs. Minnesota Vikings (11/14): Helped create a sound balance offensively with 13 carries for 63 yards (4.8 avg.) in what was another impressive scoring outing for the unit...Also added three catches for 11 yards (3.7 avg.)...Had back-to-back carries that netted 24 yards on a third-quarter TD drive, highlighted by his game-long 15-yarder through the right side of the line...Offense would cash in with a TD three plays later to extend the lead to 31-7.
- ▶vs. Tampa Bay Buccaneers (11/20): Illustrated once again that he must be accounted for in the passing game, tying for the team lead with six catches for 53 yards, new career highs in both categories...Also carried 11 times for 38 yards (3.5 avg.) with a long of 20...Had six touches on a key fourth-quarter TD drive that netted 55 (2-26 rush, 4-29 rec.) of the offense's 85 yards on a series that culminated with a 2-yard TD run by Kuhn...Suffered a knee injury at the tail end of a carry with just over three minutes remaining in the game and did not return.
- ▶at Detroit Lions (11/24): Rehabilitated the knee injury during a short preparation week and made his second start of the season at Detroit...Carried four times for 19 yards (4.8 avg.), but was rested for most of the second half once the game was in hand.
- ►at New York Giants (12/4): Appeared briefly in the game, carrying three times for 5 yards (1.7 avg.) but suffered an ankle injury in the first half and did

not return.

- ►vs. Oakland Raiders (12/11): Was held out of practice during the week due to the ankle injury and landed on the gameday inactive list.
- ▶at Kansas City Chiefs (12/18): Inactive (ankle).
- ▶vs. Chicago Bears (12/25): Returned to the field after being a full participant in practice throughout the week...Carried six times for 13 yards (2.2 avg.) and also made one catch for 6 yards...Aggravated the ankle injury on a carry late in the third quarter and did not return.
- ▶vs. Chicago Bears (12/25): Inactive (ankle).

## 72 Herb Taylor, T, 3rd Year, Texas Christian

**2011 Season:** Young veteran free agent who was was signed Dec. 20, in a corresponding transaction that followed the placement of T Derek Sherrod on the injured reserve list (broken leg)...Originally a sixth-round draft choice of Kansas City in 2007, he appeared in 18 games for the Chiefs between 2007-08.

- ▶vs. Chicago Bears (12/25): Went through the practice week with the team and was active on gameday, but did not see any action.
- ▶vs. Detroit Lions (1/1): Was again active, but did not appear in the game.

## 82 Ryan Taylor, TE, Rookie, North Carolina

**2011 Season:** Seventh-round draft pick who made the team after an impressive training camp and preseason...Saw his first action on offense in Week 14 after fellow TE Andrew Quarless suffered a season-ending knee injury the week before and scored a TD on his first offensive snap of the season...Made an immediate impact as a core player on each of the special teams units, and posted 10 coverage tackles during the regular season.

- ▶vs. New Orleans Saints (9/8): Inactive.
- ▶at Carolina Panthers (9/18): As expected, made his presence felt immediately on special teams upon returning to his home state for his professional debut...Set the tone on the opening kickoff when he slammed into LB Omar Gaither and ran him back a number of yards, destroying the return lane for RB Mike Goodson, allowing LB Jamari Lattimore to make an easy tackle at Carolina's 15-yard line...Also made two tackles of his own, one each on the kickoff and punt coverage units...Shared a tackle with LB Brad Jones on a 7-yard punt return by WR Armanti Edwards in the first quarter and added an additional assist in kickoff coverage.
- ▶at Chicago Bears (9/25): Played exclusively on special teams and did not record any statistics...Made a good block on TE Kyle Adams at the start of WR Randall Cobb's 17-yard punt return late in the first quarter, pushing him past the point where Cobb caught the ball.
- ▶vs. Denver Broncos (10/2): Appeared on special teams, sharing a tackle on the opening kickoff with fellow rookie TE D.J. Williams, when the pair corraled WR Quan Cosby at the Denver 16-yard line.
- ▶at Atlanta Falcons (10/9): Played on special teams, helping limit the Falcons to a total of just two returns of both punts and kickoffs combined...Was credited with a tackle on WR Eric Weems lone kickoff return of the contest.
- ightharpoonup vs. St. Louis Rams (10/16): Appeared in the game, only on special teams but did not record any statistics.
- ▶at Minnesota Vikings (10/23): Played on special teams and his block on LB Kenny Onatolu helped spring WR Randall Cobb's then season-long 42-vard punt return in the third quarter.
- ▶at San Diego Chargers (11/6): Made a career-high two tackles on special teams, one each on kickoff and punt coverage...Fought off a block by FB Jacob Hester and nailed WR Richard Goodman at the San Diego 17-yard line on a kickoff return in the first quarter...Also brought down WR Patrick Crayton on a punt return in the fourth quarter.
- ▶vs. Minnesota Vikings (11/14): A key part of what was a banner day for the kickoff and punt coverage units that allowed just 69 total return yards in six attempts (four kickoffs, two punts)...Tallied his seventh coverage tackle of the season when he brought down RB Lorenzo Booker at the Minnesota 21-yard line after an 18-yard kickoff return early in the fourth quarter... Also made a key block on FB Ryan D'Imperio to help create the wide lane used by Cobb at the beginning of his 80-yard punt return for a TD early in the first quarter.
- ▶vs. Tampa Bay Buccaneers (11/20): Appeared in the game on special teams but did not record any statistics...Again made a good block to help spring

- a long punt return...This time, it was his block on LB Adam Hayward that helped create the initial lane used by Cobb on what was a 55-yard punt return in the fourth quarter.
- ►at Detroit Lions (11/24): Credited with two special teams tackles in kickoff coverage and was part of the units that helped the Packers win the field position battle by more than 150 yards during the game.
- ►at New York Giants (12/4): Appeared in the game on special teams but did not record any statistics.
- ▶vs. Oakland Raiders (12/11): Saw his first playing time on offense in the absence of Quarless, who was lost for the season the week before...Made an immediate splash by scoring a TD on first career offensive snap, a 4-yard pass from QB Aaron Rodgers that capped the Packers' second possession and extended their lead to 14-0...Lined up as part of a bunch on the right side of the formation in what was a personnel group that featured four TEs...Ran a quick hook route just beyond the goal line and reached to his left for the ball, making his first career reception on the scoring play.
- ▶at Kansas City Chiefs (12/18): Appeared in the game both on offense and special teams but did not record any statistics.
- ▶vs. Chicago Bears (12/25): Played on special teams and extensively on offense in the second half...Did not record any tackles on the coverage teams, but was consistently one of the first men down the field and helped hold noted return man WR Devin Hester to just 7 yards on two punt returns (3.5 avg.) and a 23.4-yard average on five kickoff returns...Helped P Tim Masthay land three of his four punts inside the 20-yard line in a game that saw the Packers win the field position battle by 150 yards.
- ▶vs. Detroit Lions (1/1): Appeared in the game on special teams, but suffered an ankle injury late in the first half and did not return.

#### 93 Erik Walden, LB, 4th Year, Middle Tennessee State

- **2011 Season:** A mid-season pick-up in 2010 who started the first 15 games of 2011 at ROLB opposite Clay Matthews...For the season, ranked fifth on the defense with a career-high 86 tackles (50 solo), three sacks, two passes defensed and a fumble recovery that he returned for a TD...Also made one tackle and a forced fumble on special teams.
- ▶vs. New Orleans Saints (9/8): Opened the regular season as a starter for the first time in his pro career and answered the bell with six tackles (four solo), a sack and a pass defensed against the Saints...Sack came on a critical third-and-2 from the Green Bay 7-yard line...Came through unblocked on a rush from the ROLB position in an apparent miscommunication by the New Orleans OL...Dropped QB Drew Brees for a 13-yard loss, limiting the Saints to a 38-yard FG on fourth down...Pass deflection came in coverage of athletic TE Jimmy Graham...Carried Graham down the seam and dove to deflect the pass from Brees on a drive that ultimately ended with a punt. ▶at Carolina Panthers (9/18): Again started at ROLB, seeing time on 66 plays and recording five tackles (four solo) and two QB hits...Part of a front that was particularly stingy against the run throughout the game, allowing the Panthers RB tandem of Jonathan Stewart and DeAngelo Williams a mere
- 18 yards on 11 carries (1.6 avg.).

  ▶at Chicago Bears (9/25): Made five tackles (four solo, one for loss) from his ROLB post, helping to set the edge for a run defense that allowed just 13 yards on 12 carries (1.1 avg.) during the game...Tackle for loss came on a run to his side that saw him stack TE Kellen Davis at the line of scrimmage, free up an arm, and bring down RB Matt Forté a 1-yard loss, despite still being somewhat engaged in the block...Was also credited with two QB hits.
- ▶vs. Denver Broncos (10/2): Started and finished with four tackles (three solo) and two QB hits.
- ►at Atlanta Falcons (10/9): Returned to his native state and posted five tackles (two solo) and a season-high four QB hits for a defense that did not yield a single point after the 12:29 mark of the second quarter.
- ▶vs. St. Louis Rams (10/16): Started at ROLB, but rotated regularly with LB Frank Zombo, who returned to the lineup for the first time in 2011... Finished with four tackles (two solo) and a QB hit...Also drew a hold on LT Rodger Saffold on the second play from scrimmage that negated a 14-yard completion from QB Sam Bradford to WR Greg Salas.
- ▶at Minnesota Vikings (10/23): Tallied six tackles (three solo) and matched his season high with four QB hits...One of his four QB hits came when he exploded past WR Michael Jenkins on a third-quarter rush, closing

- ferociously on QB Christian Ponder, who threw the ball errantly to avoid taking a sack.
- ▶at San Diego Chargers (11/6): Finished with five tackles (three solo, two for loss), a team-leading six QB hits and a pass defensed in what was one of his better performances in the season's first half...Picked up his second sack of the season when he beat LT Marcus McNeill around the corner and pursued QB Philip Rivers all the way to the opposite sideline, dropping him for a 1-yard loss in the third quarter...Had a pair of impressive efforts on back-to-back plays on San Diego's second to last series of the fourth quarter...On the first, slipped inside of McNeill and dropped RB Mike Tolbert for a 1-yard loss...On the next play, stunted inside on a blitz and was engaged with C Nick Hardwick, but still managed to deflect a Rivers pass intended for WR Vincent Jackson behind him...Also drew a holding penalty on TE Randy McMichael when he set the edge on San Diego's first play of the third quarter, a run by RB Mike Tolbert to his side.
- ▶vs. Minnesota Vikings (11/14): Credited with three tackles (all solo) and rarely exited the field with Zombo listed as a gameday inactive due to a hamstring injury...Part of a defense that yielded a total of 14 first downs and forced six punts, two turnovers on downs and an INT in 11 Minnesota possessions.
- ▶vs. Tampa Bay Buccaneers (11/20): Led the defense with a season-high 11 tackles (six solo, one for loss) and his third sack of the season...On the sack, shot past TE Luke Stocker who had come from across the formation to block him, wrestling QB Josh Freeman to the ground for a 3-yard loss... Third sack of the season matched his career high set in 2010...Also lined up at LOLB and flushed Freeman out of the pocket, helping to force the first of his two INTs, the first coming late in the second quarter.
- ▶at Detroit Lions (11/24): Finished as the team's leading tackler for the second consecutive week with 10 stops (seven solo), also adding three QB hits during the game...Did not record a sack but drew an illegal use of the hands penalty against LT Jeff Backus that put Detroit at first-and-20 on a drive that ended with a punt three plays later...Had what would have been his second sack in as many weeks negated by a Detroit penalty...Had chased down QB Matthew Stafford, dropping him for a 1-yard loss, but a chop block executed against LB D.J. Smith drew the accepted flag.
- ►at New York Giants (12/4): Tallied four tackles (two solo, one for loss) and three QB hits during the game.
- ▶vs. Oakland Raiders (12/11): Finished with five tackles (three solo) and his first career fumble recovery that he returned 5 yards for his first career TD...Also had a no gain stop of RB Michael Bush on the game's second play when he shot between TE and LT and met the runner at the line of scrimmage...On the fumble recovery, picked up a ball that had been punched out by LB Robert Francois after a completed pass to FB Marcel Reece, returning it 5 yards for his first career TD to extend the Packers' lead to 43-7...Became the 19th player on the Green Bay roster to score a TD in 2011, the fifth on defense.
- ►at Kansas City Chiefs (12/18): Started at ROLB and posted six tackles (four solo).
- ▶vs. Chicago Bears (12/25): Started and appeared on 37 plays, finishing with six tackles (four solo), but did not play much of the second half as the coaching staff elected to rotate players at the ROLB position.
- ▶vs. Detroit Lions (1/1): Part of the rotation again at ROLB, appearing on 42 plays and being credited with one solo tackle...Also recorded his first special teams tackle of the season, a play that saw him jar the ball loose from WR Stefan Logan following a kickoff return and the fumble was recovered by K Mason Crosby at the Detroit 48 yard-line.

#### 63 Scott Wells, C, 8th Year, Tennessee

**2011 Season:** Gritty veteran leader who has started the last 47 games (including playoffs) at C and is beginning to receive recognition nationally for his consistency and performance...Became the first Green Bay C to be named to the Pro Bowl since Mike Flanagan in 2003 when he earned the honor this season, and was also named to *Sports Illustrated's* Midseason All-Pro team earlier in the year...Was one of only two players (joining G T.J. Lang) to start every game in 2011, and was the only one to do so at the same position, helping the offense finish the season ranked No. 3 in the NFL at 405.1 yards and No. 1 in scoring at 35.0 points per game.

- ▶vs. New Orleans Saints (9/8): Had one of his finest games in the season opener, directing all of the line calls and protections against the exotic blitz schemes presented by the Saints' aggressive defense...Helped pave the way for 399 yards of total offense and five scoring drives, helping the team to 42 points, the second most in a season opener in franchise history...Made an excellent block on RB James Starks'17-yard TD run in the second quarter, sealing DT Sedrick Ellis and allowing Starks to work his way through the line and ultimately into the end zone.
- ▶at Carolina Panthers (9/18): Had another strong performance inside and was an instrumental cog in some of the game's biggest plays...On the first drive of the third quarter, he flattened NT Sione Fua on a play-action runfake to the left side...QB Aaron Rodgers rolled back the right and found WR Greg Jennings for a 49-yard TD on the play to put the Packers up 14-13... Made blocks on both DT Terrell McClain and Fua on Starks' game-long 40-yard carry in the third quarter...Started on Fua, but finished McClain on a well-blocked play by the entire line that saw Starks power through the large crease created by he and RG Josh Sitton...Also was perfect with the snap operation in the team's first road game of the young season.
- ▶at Chicago Bears (9/25): Had a strong performance in a difficult road environment against a talented Chicago DL/LB group...Did not have an errant snap and helped the offense maintain a balance en route to 392 net yards on the day...Teamed with Sitton on the game's first play to block DT Matt Toeaina when RB Ryan Grant steamed forward for 13 yards on an eventual TD drive...Also flattened DT Anthony Adams on a 10-yard run by Grant in the third quarter.
- ▶vs. Denver Broncos (10/2): Cleared the way for the most prolific offensive performance to date this season, a 500-yard net output and six TD drives against Denver...Allowed Rodgers to become the first QB in NFL history to throw for 400-plus yards, four TDs and have two rushing TDs in the same game...Made a good block on DT Ryan McBean on Starks' game-long 22-yard run early in the fourth quarter, helping to create a lane through C and RG...Line allowed just two sacks in 40 dropbacks and allowed for a 4.0-yard per carry average in the run game (111 yards on 28 attempts).
- ▶at Atlanta Falcons (10/9): Helped maintain communication and cohesiveness up front in a hostile environment, even though the line played the bulk of the game without either of its starting tackles...Created time for Rodgers to throw for 396 yards and two TDs, the fourth-highest yardage output by a Green Bay QB on the road in team history...Offense scored 25 unanswered points between the second and fourth quarters, embarking on five scoring drives in six possessions after the team fell behind 14-0...Teamed with Lang to block DT Peria Jerry on Rodgers' 70-yard TD pass to WR James Jones in the third quarter.
- ▶vs. St. Louis Rams (10/16): Part of an OL that helped Rodgers eclipse the 300-yard plateau for the fifth time in the season's first six games, while being sacked just once...Offense scored TDs on three consecutive scoring drives in the second quarter to mount a 24-0 halftime lead...Made a good block when he flattened DT Justin Bannan on Starks' game-long 15-yard run to convert a fourth-and-1 early in the second quarter...Rodgers threw a 35-yard TD to Jones on the ensuing first down.
- ▶at Minnesota Vikings (10/23): Had another excellent performance, highlighted by a particularly strong finish in a difficult road environment against a talented Minnesota front...Helped protect Rodgers en route to another 300-yard passing day, one that also featured his second-highest single-game QB rating (146.5) and three TD passes...Keyed an outstanding finish by the OL in a clock-killing "four-minute" situation late in the fourth quarter...The offense assumed possession at its own 20-yard with 2:30 remaining and Minnesota holding all of its timeouts...Proceeded to dominate the Vikings front on the ensuing five plays, allowing Starks to carry six times for 55 yards on the drive to secure the 33-27 Green Bay victory...Executed a pair of near-perfect reach blocks on DT Fred Evans on the final drive, first on 20-yard Starks' run around right end and then on a back-breaking 13-yard carry between C and RG three plays later that converted a third-and-7 with just over a minute remaining.
- ►at San Diego Chargers (11/6): Keyed an efficient offense that cranked out five scoring drives and 31 points in eight possessions and allowed Rodgers to post a passer rating of 145.8 during the game...Also helped Rodgers become the first QB in NFL history to have 2,600 yards and 24 TDs through

- eight games of the season...Made a good block when he moved out to the second level to seal LB Takeo Spikes, who just missed Starks on his gamelong 20-yard carry in the second quarter...Picked up a blitzing Spikes and single blocked the LB as part of a five-man pressure, allowing Rodgers to find Nelson for a 16-yard TD just before halfitme.
- ▶vs. Minnesota Vikings (11/14): Part of an OL that protected for another proficient Rodgers passing outing, one that saw him complete 23-of-30 for 250 yards and four TDs...The offense produced six scoring drives, including four consecutive TDs to open the second half that put the game out of reach.
- ▶vs. Tampa Bay Buccaneers (11/20): Helped neutralize former college teammate and powerful DT Albert Haynesworth, limiting the veteran to just one tackle and helping clear the way for five TD drives and Rodgers' NFL record 10th consecutive 100-plus passer rating game (112.3).
- ▶at Detroit Lions (11/24): Again comandeered the operation in a hostile environment against an aggressive and deep defensive line, allowing Rodgers to stay mostly clean while completing 22-of-33 for 307 yards and two TDs...Game marked the NFL-record 11th straight that Rodgers eclipsed the 100-plus passer rating plateau and the QB became just the third player in NFL history to throw two or more TD passes in each of the first 11 games of a season.
- ▶at New York Giants (12/4): Part of a front that helped protect Rodgers en route to his single-season franchise record eighth 300-yard passing game and ninth with three or more TD passes...Overall, the QB completed 28-of-46 for 369 yards and four TDs...Yardage total was his third highest of the season through the first 12 games, and his TD output matched his regular-season career high that he had also posted three previous times in 2010...Made a good kick block in the open field on LB Jacquian Williams late in the second quarter to spring RB Brandon Saine for a 22-yard gain on a screen
- ▶vs. Oakland Raiders (12/11): Had another excellent performance up front, this time matched regularly against veteran DT Richard Seymour...Started the game strong, executing a sound reach block on Seymour that helped spring Grant for a 47-yard TD run off of LG on the offense's first play of the game...Offense equaled its season-high rushing total through the first 13 games with 136 yards on 24 carries (5.7 avg.)...Also teamed with Lang to block DT Desmond Bryant on Rodgers' 37-yard TD pass to Nelson in the second quarter that was the QB's 39th scoring throw of the season, tying the franchise record...On the Packers' next possession, also joined Lang in blocking Seymour, helping to free Grant for a 6-yard scoring run that extended the lead to 31-0 mid-way through the second quarter.
- ▶at Kansas City Chiefs (12/18): Tried to maintain stability amidst and OL that continues to face injuries in 2011...Held communication despite personnel changes at both LG and RT during the game... Helped block for Grant's healthy 5.5-yard average on 12 carries and two second-half TD drives on what was a challenging day for the offense. ▶vs. Chicago Bears (12/25): Helped clear the way for what was a productive, efficient outing for the offense, one that produced five TD drives despite a time of possession just over the 24-minute mark...Despite replacement starters at both LG and RT, the OL kept Rodgers upright as he was not sacked for the first time in 2011 and tied the franchise record with five TD passes in the game...Also set the franchise's single-season passing yardage record and became the first player in NFL history to have 13 100-plus passer rating games in a season...Threw a block on S Major Wright near the end of Grant's career-long 32-yard catch-and-run on a screen pass on the game's opening drive...Also executed a good block on Toeaina on Grant's game-long 24-yard carry in the third quarter, as both drives culminated with TDs.
- ▶vs. Detroit Lions (1/1): Protected for what was a prolific offensive performance that saw the team produce a season-high 550 yards (third-highest single-game total in team history), 27 first downs and seven scoring drives (six TD, one FG) during the game...Teamed with G Evan Dietrich-Smith to block DT Andre Fluellen on QB Matt Flynn's 36-yard TD to Nelson late in the second quarter...Also was often teamed with both guards to help control standout DT Ndamukong Suh throughout the game, and the combined effort limited the defender to just one tackle...Steady protection throughout the game allowed Flynn break the franchise's single-game passing yardage

(480) and TD passes (six) records in what was the Packers' fifth 45-point output of the season.

#### 84 D.J. Williams, TE, Rookie, Arkansas

- **2011 Season:** An accomplished collegiate pass-catcher and fifth-round draft choice who was one of five tight ends to make the club's opening day roster in 2011...Appeared in 13 games during the season as a regular on special teams and saw his most extensive playing time on offense in Week 5 at Atlanta when fellow reserve TE Andrew Quarless missed the game due to injury...Re-assumed a more active role with the unit following Quarless' season-ending knee injury in Week 13...For the season, made two catches for 13 yards (6.5 avg.) and posted two special teams tackles.
- ▶vs. New Orleans Saints (9/8): Made his NFL debut both on special teams and on offense as part of various multiple-TE sets, but did not record any statistics.
- ►at Carolina Panthers (9/18): Saw action strictly on special teams and did not record any statistics.
- ▶at Chicago Bears (9/25): Again played only on special teams.
- ▶vs. Denver Broncos (10/2): Recorded his first career special teams tackle when on the game's opening kickoff, he teamed with fellow rookie TE Ryan Taylor to bring down WR Quan Cosby at the Denver 16-yard line.
- ▶at Atlanta Falcons (10/9): Saw his most extensive playing time of the season in the absence of an inactive Quarless (knee) and made his first reception as a pro, a 7-yard completion in the second quarter...On the play, made an impressive chip block, leveling DE Lawrence Sidbury before releasing to the right side to haul in the pass from QB Aaron Rodgers.
- ▶vs. St. Louis Rams (10/16): Played on special teams and also saw action once again on offense with Quarless listed a gameday inactive... Did not record any receiving statistics or tackles on the coverage units.
- ▶at Minnesota Vikings (10/23): Made his second special teams tackle of the season when he covered P Tim Masthay's 65-yard kick and ran CB Marcus Sherels out of bounds at the Minnesota 14-yard line early in the fourth quarter...Part of a punt-coverage unit that allowed just two returns for 12 yards and contributed to Masthay's career-high gross-and-net yardage averages (min. three attempts).
- ►at San Diego Chargers (11/6): Appeared in the game on special teams but did not record any statistics.
- ▶vs. Minnesota Vikings (11/14): Appeared in the game and did not record any statistics, but made a key decleating block of LS Cullen Loeffler on WR Randall Cobb's 80.-yard punt return TD early in the first quarter.
- ►vs. Tampa Bay Buccaneers (11/20): Listed as a gameday inactive for the first time this season.
- ▶at Detroit Lions (11/24): Inactive.
- ▶at New York Giants (12/4): Inactive.
- ▶vs. Oakland Raiders (12/11): Returned to the gameday lineup with Quarless lost for the season to a knee injury, seeing action both on offense and special teams, but did not record any statistics.
- ▶at Kansas City Chiefs (12/18): Played on offense and special teams.
- ▶vs. Chicago Bears (12/25): Appeared on offense and special teams, but did not record any statistics.
- ▶vs. Detroit Lions (1/1): Played on both offense and special teams, making his second reception of the season, a 6-yard gain in the second half.

### 38 Tramon Williams, CB, 5th Year, Louisiana Tech

- **2011 Season:** Standout cover man who battled a shoulder injury early in the season, but appears to have returned to full health...Was named a Pro Bowl alternate, having started all 15 games in which he played, setting new career highs with 65 tackles (51 solo) and 24 passes defensed, to go with four INTs and a fumble recovery
- ▶vs. New Orleans Saints (9/8): Finished with four tackles (three solo, one for loss) a fumble recovery and a pass defensed in the season opener... Displayed his now well-known nose for the football when he recovered a WR Marques Colston fumble that was forced by S Nick Collins on the Saints' second play from scrimmage...Recovery was the fourth of his career...Tackle for loss came on the Saints' first possession of the second quarter when he attacked the line of scrimmage to drop Colston for a loss of a yard after a quick completion...Broke hard on a deep-in route intended

- for Colston in the first quarter, deflecting the ball and nearly making the INT...Left the game early later in the fourth quarter after suffering a shoulder injury and did not return.
- ►at Carolina Panthers (9/18): Saw his streak of 65 consecutive games played come to an end when the shoulder injury he suffered late in the season opener forced him to the inactive list for the first time in his career.
- ▶at Chicago Bears (9/25): Returned to the lineup after missing the first game of his career and made his presence felt in the secondary, appearing on all 54 defensive plays and finishing with one solo tackle and two passes defensed...Prevented a TD on his first pass break-up when he identified a quick slant to WR Roy Williams near the goal line in the second quarter... Arrived at the same time as the ball and collided with the WR to jar it loose.
- ▶vs. Denver Broncos (10/2): Appeared on all 59 defensive plays and finished with five tackles (all solo).
- ▶at Atlanta Falcons (10/9): Posted four tackles (all solo) and two passes defensed in what was the secondary's best performance of the young season...Helped contain Atlanta WRs to a combined 86 yards on 10 catches (8.6 avg.)...Impactful pass defensed came on what was a critical challenge by head coach Mike McCarthy in the fourth quarter...Forced WR Harry Douglas out of bounds after what was initially ruled a 21-yard completion on a third-and-7...Play was overturned when replays showed the WR did not maintain possession all the way through before landing out of bounds...Decision led to a punt.
- ▶vs. St. Louis Rams (10/16): Had seven tackles (five solo) and two passes defensed...Made two plays on a first-quarter drive to help force a turnover on downs...Saw his first pass defensed come when he jumped a short route to WR Danario Alexander and dove in to nearly intercept the ball, knocking it away...Two plays later on a fourth-and-3, had blanket coverage on Alexander on a go-route down the right sideline and the pass went incomplete turning the possession over to the Packers offense.
- ▶at Minnesota Vikings (10/23): Finished with two tackles (both solo, one for loss) and two passes defensed...First pass defensed came when he was matched in single coverage against WR Devin Aromashodu on a go-route down the left sideline in the third quarter...Ran step for step with the WR, took inside position, and leapt to deflect the ball away upon its arrival... Second one came on the Vikings' final drive of the game on a similar play when he ran with WR Michael Jenkins down the sideline, leaping to intercept the ball, but landing out of bounds...Minnesota was forced to punt two plays later...Also made an impressive tackle for loss when he attacked the line of scrimmage and wrapped up explosive RB Adrian Peterson in the backfield for a 1-yard loss on Minnesota's second possession of the second half.
- ▶at San Diego Chargers (11/6): Made two tackles and recorded his first INT of the season in the first quarter, one that he returned 43 yards for the first regular-season TD of his career...On the play, broke hard on a quick out to the sideline thrown by QB Philip Rivers intended for WR Patrick Crayton...Stepped in front of the throw before the WR turned for the ball and was off to the races, going untouched down the sideline for the score to extend Green Bay's lead to 21-7 late in the first quarter...Also recorded a pass defensed when he broke up a deep throw by Rivers intended for WR Vincent Jackson near the sideline on a third down in the second quarter, forcing the Chargers to kick a FG.
- ▶vs. Minnesota Vikings (11/14): Posted two passes defensed and his second INT in as many weeks in a 45-7 rout of the division-rival Vikings...INT came on a second quarter play that saw him stay true to his coverage assignment, running vertically down the seam with WR Devin Aromashodu despite a handoff to Peterson...Peterson pitched back to QB Christian Ponder on a flea-flicker, and the QB tried to fit a deep throw to Aromashodu between Williams and trailing S Morgan Burnett...Williams undercut the WR and intercepted the ball, returning it 21 yards...Marked the fourth time in the CB's career that he has posted an INT in back-to-back games... Was credited with three tackles (all solo) and also drew an offensive pass interference call against WR Percy Harvin in the first quarter when the WR pushed off of his coverage near the goal line on what was initially ruled a 31-yard catch pre-penalty.
- ▶vs. Tampa Bay Buccaneers (11/20): Racked up a season-high nine tackles (all solo), and recorded the first regular-season multi-INT game of his career

with two picks of QB Josh Freeman...Marked his third consecutive game with an INT, the second such stretch of his career (Weeks 4-6, 2008)...The first came on Tampa Bay's two-minute drive at the end of the first half... On the play, lined up wide to the right in man-coverage against WR Mike Williams...Trailed Benn on a deep in route that he ultimately continued by dragging all the way across the field...Undercut the route after Freeman released the ball, darting in front of Williams to make the diving INT... Second INT came late in the fourth quarter when Freeman tried to hit TE Kellen Winslow on a shallow crossing route...Winslow reached up for the ball and it deflected off of his fingertips and into the hands of Williams who was in coverage behind the play...Returned the ball 28 yards on what was his fourth INT of the season and 20th of his career.

▶at Detroit Lions (11/24): Totaled two tackles (one solo) and three passes defensed, serving as a central piece of the gameplan designed to stop explosive Detroit WR Calvin Johnson...Matched against the Pro Bowl WR for much of the game, Johnson finished with just four catches for 49 yards (12.3 avg.), with just one of them, a 5-yard completion coming against Williams...The CB saw two near INTs slip through his hands, the first on an overthrow in the first quarter and then later when he broke hard on a quick-in route by Johnson, breaking up the play but being unable to maintain possession for what would have been a 24-yard TD return...Also matched Johnson on his signature jump ball play, breaking up a pass in the end zone on a third down just before halftime that forced what was an unsuccessful FG attempt.

►at New York Giants (12/4): Finished with six tackles (five solo) and a pass defensed

▶vs. Oakland Raiders (12/11): Posted five tackles (three solo) and a pass defensed...In the first quarter, broke up a deep ball along the left sideline intended for WR Darrius Heyward-Bey...Nearly intercepted the pass thrown by QB Carson Palmer, but lost control of the ball as he went to the ground. ▶at Kansas City Chiefs (12/18): Tallied three tackles (all solo) and two passes defensed...Made a nice play on a back-shoulder fade to WR Jonathan

Baldwin late in the first quarter, gaining inside position and turning to knock the ball away upon arrival.

▶vs. Chicago Bears (12/25): Finished with three tackles (one solo) and a pass defensed.

▶vs. Detroit Lions (1/1): Had an up-and-down day in his rematch with Johnson, finishing with nine tackles (seven solo) and two passes defensed...Broke up a pair of deep throws intended for Johnson in the second half, and also drew an offensive pass interference penalty against the towering WR late in the game.

# 98 C.J. Wilson, DE, 2nd Year, East Carolina

**2011 Season:** Reserve defensive lineman who provides depth in the rotation up front and also on special teams where he serves in both placement protection and rush...For the season, played in all 16 games, making two starts and registering 35 tackles (21 solo).

▶vs. New Orleans Saints (9/8): Saw action but was limited to just a handful of snaps on defense and did not register any statistics...The Packers spent most of the game with only two defensive linemen on the field in an attempt to defend the Saints' spread passing attack.

▶at Carolina Panthers (9/18): Saw action on 13 plays on defense and also contributed on special teams...Recorded one tackle.

►at Chicago Bears (9/25): Appeared in a reserve role on defense and tallied two tackles (one solo).

▶vs. Denver Broncos (10/2): Saw his most extensive playing time of the season, appearing on 20 plays and making three tackles (two solo) in reserve duty.

▶at Atlanta Falcons (10/9): Finished with a season-high four tackles (two solo, one for loss) as part of a defensive front that helped limit powerful Falcons RB Michael Turner to just 56 yards on 16 carries (3.5 avg.) during the game...Impressive tackle for loss came on the first play of Atlanta's second possession late in the first quarter, when he fought off of a block by veteran TE Reggie Kelly and corraled Turner for a 3-yard loss in the backfield.

▶vs. St. Louis Rams (10/16): Appeared on 28 plays, rotating regularly with DE Jarius Wynn and finished with an assisted tackle.

▶at Minnesota Vikings (10/23): Saw continued playing time with the Packers using both three and four-man fronts to combat the Vikings' powerful running game and registered two tackles (one solo).

►at San Diego Chargers (11/6): Appeared on 22 plays, making one solo tackle. ►vs. Minnesota Vikings (11/14): Credited with six tackles (three solo, one for loss), the second highest total of his career...Aided the defense's effort in containing Pro Bowl RB Adrian Peterson, who rushed for just 51 yards on 14 carries (3.6 avg.) during the game.

▶vs. Tampa Bay Buccaneers (11/20: Saw action on both defense and special teams but did not record any statistics.

▶at Detroit Lions (11/24): Saw playing time as a part of the rotation up front and finished with three tackles (two solo) in what was an impressive overall performance by the defense.

►at New York Giants (12/4): Appeared on 11 plays, but did not record any statistics.

▶vs. Oakland Raiders (12/11): Led the defensive line by appearing on 38 plays and finished with two tackles (one solo)...Also drew a holding call against LT Jake Veldheer that wiped out an 11-yard completion in the first quarter.

▶at Kansas City Chiefs (12/18): Saw increased playing time in the absence of the injured Ryan Pickett (concussion), starting the game at LDE and appearing on a season-high 52 plays...Finished with three tackles (one solo)...Teamed with LB D.J. Smith to take down RB Dexter McCluster for 1-yard loss on an end-around play in the first quarter...Also slid past T Barry Richardson to help create the pile that stacked RB Jackie Battle for no gain at the Packers' 3-yard line on a fourth-down goal-line stand in the second quarter, resulting in a turnover on downs.

▶vs. Chicago Bears (12/25): Started at LDE in the continued absence of Pickett and finished with six tackles (five solo, one for loss)...Tackle for loss came in the second quarter when he shed RT Lance Louis and dropped RB Armando Allen for a 1-yard loss in the backfield on a run to his side.

▶vs. Detroit Lions (1/1): Saw action on 33 defensive plays and recorded a solo tackle.

# 21 Charles Woodson, CB, 14th Year, Michigan

**2011 Season:** Veteran stalwart CB and jack-of-all-trades in the secondary who earned his fourth consecutive and eighth overall trip to the Pro Bowl in this his 14th season... Became the first Green Bay CB since Herb Adderley (1963-67) to be named to the all-star team in four consecutive seasons...Was also named a first-team All-Pro by the *Associated Press* for the third time in his career, his sixth inclusion on the team overall...Has continued to make game-changing, momentum-turning plays in what is his sixth season in Green Bay...Started the first 15 games and posted 83 tackles (68 solo), while tying for the NFL lead with seven INTs and ranking second on the team with 20 passes defensed...Also made two sacks and recorded a fumble recovery.

▶vs. New Orleans Saints (9/8): Joined FS Nick Collins as the only two players on the field for every defensive play...Posted two tackles and a pass defensed, playing primarily as the slot CB in the team's nickel defense... Broke up a QB Drew Brees pass intended for WR Margues Colston on a third down during the Saints' first drive of the second quarter, forcing a FG. ▶at Carolina Panthers (9/18): Started and spent most of the game on the outside away from his familiar slot position in the absence of CB Tramon Williams...Rose the occasion with a trio of takeaway plays that ultimately turned the tide in Green Bay's favor...The three turnover plays came in a span of four Carolina possessions between the second and third quarters that helped the Packers turn a 13-7 deficit into a 20-13 lead...Recorded eight tackles (six solo), two INTs and a fumble recovery, the sixth two-INT and third three-takeaway game of his brilliant career...At 34 years, 346 days old, became the oldest Green Bay player to record a two INT game since Tom Brown did so at Tampa Bay on 12/3/89 at 36 years, 321 days old...The first INT came with 3:11 remaining in the second quarter... Passed WR Steve Smith off, but quickly identified the receiver running a corner route and ran full speed vertically before darting toward the sideline underneath Smith, undercutting the route and diving to intercept rookie QB Cam Newton at the Green Bay 36-yard line...Stung the Panthers again two possessions later early in the third quarter...This time, trailed Smith on a shallow crossing route, waiting for the perfect time to burst in front of the WR to pick off the high throw by Newton at the Carolina 25, returning it 5 yards before being wrestled out of bounds by Smith...Play marked the 49th INT of his career...On the next possession gave a completion to Smith on a deep-in, but pursued the play to the opposite sideline where SS Morgan Burnett dislodged the football and Woodson recovered it, the 10th fumble recovery of his career.

▶at Chicago Bears (9/25): Returned to his position in the slot with WIlliams back in the lineup on the outside and played all 54 defensive snaps...Also saw time at safety in some of the team's various sub-packages in the absence of the injured Nick Collins (neck)...Finished with three tackles (two solo), and his support in the run game from the slot helped the defense post what tied for the fourth-lowest single-game net rushing total in franchise history (13 yards on 12 attempts, 1.1 avg.).

▶vs. Denver Broncos (10/2): Finished with five tackles (four solo) and an INT that he returned 30 yards for a TD in the first quarter...The INT was the landmark 50th of his career as he became just the 37th player in league history to eclipse the half-century mark...Play served as the 11th INT-TD of his career, moving him into a tie for second place all-time behind only Rod Woodson (12)...Now has six straight seasons with an INT-TD, further extending the NFL record he set last year, as no player has ever had more than four...On the play, changed the coverage just before the snap, taking the trailing WR Eric Decker into the flat out of a stack formation...Identified the route and broke hard on QB Kyle Orton's throw, undercutting the route and securing the ball at the 30-yard line before charging ahead to the end zone to push Green Bay's lead to 14-3 late in the first quarter.

▶at Atlanta Falcons (10/9): Posted four tackles (three solo) and helped contain Atlanta's explosive pass offense to just 167 yards on 31 attempts... The Falcons' talented receiving trio of TE Tony Gonzalez, WR Julio Jones and WR Roddy White combined for just 13 catches for 126 yards (9.7 avg.) against the Green Bay secondary and were held off the scoreboard completely in the second half.

▶vs. St. Louis Rams (10/16): Recorded four tackles (three solo) and his first sack of the season, as part of a defense that kept St. Louis out of the end zone for the balance of the game...One of his tackles was a third-down stop of WR Greg Salas after a 3-yard gain in the second quarter that forced a punt...The Green Bay offense scored for the third consecutive time on the ensuing possession to extend the lead to 24-0...Registed the 14½ sack of his career on the Rams' next drive, a two-minute, no-huddle series just before halftime...On the play, knifed between RT and RG and fought off a block by RB Steven Jackson to drop QB Sam Bradford for a 6-yard loss.

▶at Minnesota Vikings (10/23): Tied for the lead in the secondary with six tackles (five solo), posted a career-high six passes defensed and added his NFL-leading fourth and fifth INTs on back-to-back third quarter possessions to help the franchise to a 7-0 start for the first time since 1962... First of his passes defensed came on a third-and-4 on Minnesota's third possession when he was matched against Percy Harvin in the right flat, colliding with the WR as the ball arrived to break up the play...Recorded his first INT when he was matched in coverage against TE Visanthe Shiancoe on another out-route on a third-and-4 on the Vikings second drive of the third quarter...Undercut the route as the TE broke for the sideline and stepped in front of the throw, intercepting it with his momentum carrying him out of bounds, prohibiting a return...Second INT came three plays later on Minnesota's next possession...On the play, trailed WR Michael Jenkins on a deep crossing route out of the right slot, again undercutting the throw and picking it off in front of the WR and returning it 25 yards to set up what was ultimately K Mason Crosby's franchise record 58-yard FG that extended the lead to 33-17...Game marked the sixth multi-INT game of his Green Bay career, tying him for fourth all-time in team history with S LeRoy Butler...Now has 35 career INTs as a Packer, one shy of tying S Darren Sharper for the fifth most in team history...Broke up two other passes on the Vikings' final drive of the fourth quarter, first on a slant intended for WR Devin Aromashodu and then later on a deep-in by WR Greg Camarillo, coming in each time as the ball arrived to break up the plays...Drive ended with a punt and the Packers ran out the remaining 2:30 of the game clock for the win.

▶at San Diego Chargers (11/6): Credited with six tackles (five solo) and a

forced fumble...Knocked the ball loose on a second-quarter rush when he was shoved past QB Philip Rivers, but managed to stick his arm out to dislodge the ball...Rivers recovered it and shoveled it to RB Mike Tolbert, who advanced for a 9-yard gain.

▶vs. Minnesota Vikings (11/14): Finished second on defense with nine tackles (eight solo, one for loss) and had a team-high four passes defensed in what was one of his finest all-around performances of the season... Nearly intercepted Ponder for the third time this season when he wrestled the ball away from Shiancoe on a first-quarter pass...Play was initially ruled an INT, but was challenged and replays showed he did not control the ball completely before it touched the ground... Tackle for loss came early in the third quarter when he came through unblocked on a blitz and wrapped up RB Adrian Peterson in the backfield for a 6-yard loss...Also broke up passes on back-to-back plays in the fourth quarter on a drive that ended with one of the Vikings' six punts...On the first, came free on a rush out of the slot off the right edge, closing quickly on Ponder before leaping up to deflect his attempted pass...On the following play, again blitzed, this time between C and LG, jumping to bat a Ponder pass, but instead making contact with the ball with his helmet, sending a deflection high into the secondary that fell incomplete.

▶vs. Tampa Bay Buccaneers (11/20): Finished with five tackles (three solo, one for loss), a sack and a pass defensed...Broke up a third-down pass intended for WR Preston Parker on the Bucs' opening drive, nearly intercepting a ball whose flight had already been altered by LB A.J. Hawk who hit QB Josh Freeman's arm in the pocket...Became the first Packers DB since sacks became an official statistic in 1982 to register two or more sacks in four straight seasons when he dropped Freeman for a 5-yard loss on the Bucs' final possession of the game...On the play, slashed between RT and RG, using a swim move to get past RB Kregg Lumpkin, before wrapping himself around Freeman's right leg, forcing him down to end the play... Marked his second sack of the season and he now has 15½ for his career. ▶at Detroit Lions (11/24): Made another Thanksgiving Day splash with five tackles (all solo), two passes defensed and his sixth INT of the season against the division rival Lions...INT came when he lined up in his familiar slot position on the left side of the defense...Identified and closed hard on a quick-out to TE Brandon Pettigrew, acrobatically diving over the TEs left shoulder to pluck the pass from QB Matthew Stafford...With his sixth INT, joined CB Bobby Dillon as the only two players in franchise history to register four seasons with six-plus INTs...Play stood as his 36th INT since joining the Packers in 2006, a total that is now tied with S Darren Sharper as the fifth highest in team history...Also was the 53rd INT of his career and tied him with Ty Law and Deion Sanders for the 23rd highest total in league history...Earlier in the game, also drew a holding call against WR Nate Burleson that wiped out a 16-yard gain by RB Kevin Smith on Lions opening possession.

►at New York Giants (12/4): Finished with six tackles (five solo), but suffered a concussion early in the fourth quarter and did not return.

▶vs. Oakland Raiders (12/11): Posted four tackles (all solo), a team-high three passes defensed and his seventh INT of the season against the team that drafted him...Now has four seven-plus INT seasons with the Packers, joining Dillon as the only two players in franchise history to accomplish the feat...On the play, got a jam on WR Darrius Heyward-Bey at the line of scrimmage and stepped in front of a slant thrown by QB Carson Palmer... Also broke up a play on the Raiders' next drive, when he stepped in front of a Palmer throw near the sideline intended for WR Chaz Schilens, nearly intercepting it.

▶at Kansas City Chiefs (12/18): Finished as the team's leading tackler, collecting 12 (10 solo) on what was an active day for him, particulary against the Chiefs' formidable rushing attack...Made two consecutive plays as part of an excellent goal line stand that forced a turnover on downs in the second quarter...On the first, a second-and-1 from the Green Bay 3-yard line, shot inside of lead-blocking FB Le'Ron McClain, diving to trip up RB Jackie Battle for a 1-yard loss in the Kansas City backfield...On the following play, took down RB Thomas Jones after a 1-yard gain, forcing a fourth-and-1 that the defense also valiantly thwarted, giving the ball to the Packers' offense...Also made a no-gain stop of Jones on a carry on the Chiefs' first drive of the second half, slipping beneath G Jon Asamoah to drop the RB

at the line of scrimmage, forcing a third-and-long.

- ▶vs. Chicago Bears (12/25): Finished with four tackles and a pass defensed... Had good coverage on the inside as he carried WR Earl Bennett down the seam on a play in the third quarter...Forced QB Josh McCown to make a high throw and the ball deflected off of Bennett's hands and into the arms of S Charlie Peprah for an INT.
- ▶vs. Detroit Lions (1/1): Was listed as a gameday inactive after the coaching staff elected to rest him with the team having already clinched home-field advantage for the upcoming postseason...Marked the first game he'd missed since the 2007 season finale when he was rested under similar circumstances, breaking a streak of 70 consecutive games (69 starts) including playoffs.

## 94 Jarius Wynn, DE, 3rd Year, Georgia

- **2011 Season:** Developing young veteran who was been pressed into starting duty in place of the injured Mike Neal (knee) in the season's earlygoing...Appeared in all 16 regular season games, making four starts and recording career highs with 32 tackles (18 solo) and three sacks...Sack total was tied for No. 3 on the team.
- ▶vs. New Orleans Saints (9/8): Had arguably his finest performance as a pro, seeing extended playing time in the absence of Neal (knee) and tallying a then career-high four tackles (all solo, including one for loss) and a sack... On his sack, came from a standing position outside of LT Jermon Bushrod, delaying his rush to the outside and then working back in to drop QB Drew Brees at the line of scrimmage...Tackle for loss came on an equally impressive play where he fought off an initial block by LG Carl Nicks, identified a screen pass to RB Darren Sproles, quickly attacking it and hitting the ball-carrier for a loss of four yards...Also made back-to-back plays to force a turnover on downs late in the third quarter...On third-and-1, got significant push on TE David Thomas at the line, allowing Bishop to fly in untouched to make the hit on RB Mark Ingram, stopping him for no gain...On the ensuing fourth-down attempt, shed a cut block by Thomas and pressured Brees along with LB Clay Matthews, forcing a throw-away that led to New Orleans' surrendering of the possession.
- ▶at Carolina Panthers (9/18): Started his first career game, at RDE, with the defense opening in its base 3-4 alignment...Saw action on a career-high 59 plays and topped his previous week's career-high output with a personal-best five tackles (three solo) on the afternoon...Committed to improving against the run, he shed G Geoff Hangartner and dropped RB Jonathan Stewart after a gain of 1 yard on a second-down play in the first quarter, forcing a third-and-long...Part of a stingy front that allowed the Panthers' notable RB tandem of Stewart and DeAngelo Williams to rush for just 18 yards on 11 carries (1.6 avg.) during the game.
- ▶at Chicago Bears (9/25): Was the team's leading sack-man through three games after posting the first two-sack game of his career against the rival Bears...First sack came on a first down at the beginning of the third quarter, when he lined up as the RDE in the base 3-4 front...Came through unblocked as part of a 5-man pressure and took down QB Jay Cutler for an 8-yard loss...The play created both a second- and third-and-long and an eventual punt...Made his second sack just two drives later, when he lined up outside the shoulder of LT J'Marcus Webb and used an upfield rush... Used his momentum and leverage to shove Webb aside and create separation, then changing direction to move forward into the pocket to drop Cutler for another 8-yard loss...Was credited with three tackles (two solo) during the game and doubled his previous career sack total (1½ between 2009-10) three games into the young season.
- ▶vs. Denver Broncos (10/2): Finished with three tackles (two solo, one for loss) on the afternoon...Tackle for loss came on Denver's the final drive of the game when he fought off a block from G Chris Kuper and dropped RB Lance Ball for a 1-yard loss.
- ►at Atlanta Falcons (10/9): Started and saw action on 33 plays, posting two tackles (one solo) as part of a defense that held the Falcons to just 251 total yards of offense, including 108 in the second half when they were kept off the scoreboard entirely.
- ▶vs. St. Louis Rams (10/16): Saw action on 33 plays while rotating with DE C.J. Wilson and was credited with one assisted tackle...Helped the defense force five punts and three turnovers on downs and freed up LBs A.J. Hawk

- and Bishop to combine for 33 tackles on the afternoon.
- ►at Minnesota Vikings (10/23): Appeared on 12 defensive plays but did not record any statistics.
- ►at San Diego Chargers (11/6): Saw action on 29 plays and finished with two tackles (one solo).
- ▶vs. Minnesota Vikings (11/14): Posted three tackles (one solo).
- ▶vs. Tampa Bay Buccaneers (11/20: Saw action both on defense and special teams but did not tally any statistics for the second consecutive week.
- ►at Detroit Lions (11/24): Appeared on 18 plays and finished with three tack-les (two solo).
- ▶at New York Giants (12/4): Appeared in the game, seeing his most limited action of the season on defense, and did not record any statistics.
- ▶vs. Oakland Raiders (12/11): Saw action on 32 defensive plays and tallied three assisted tackles, helping limit the Raiders to just 355 net yards during the game.
- ▶at Kansas City Chiefs (12/18): Participated in 33 plays and his lone tackle was a tackle for loss on a third down on Kansas City's opening drive of the second half...On the play, fought off of a block by G Jon Asamoah and smothered RB Thomas Jones in the backfield for a 3-yard loss, forcing a punt.
- ▶vs. Chicago Bears (12/25): Appeared on 37 plays, making one assisted tackle.
- ▶vs. Detroit Lions (1/1): Appeared on 16 defensive plays and recorded an assisted tackle.

### 58 Frank Zombo, LB, 2nd Year, Central Michigan

- **2011 Season:** Second-year LB who was competing to start at the ROLB position opposite Clay Matthews during the 2011 training camp when he suffered a broken scapula in warm-ups prior to the second exhibition contest vs. Arizona (Aug. 19)...Spent the remainder of the preseason and the first three weeks of the regular season rehabilitating his injury before returning to practice in Week4 leading up to the Denver game...Made his 2011 debut vs. St. Louis in Week 6, but hyperextended his knee during the game...For the season, appeared in five games, with one start, totaling 15 tackles (11 solo) and a sack.
- ►vs. New Orleans (9/8) at Atlanta Falcons (10/9): Inactive with shoulder blade injury suffered during the preseason.
- ▶vs. St. Louis Rams (10/16): Returned to the lineup for the first time since Week 2 of the preseason, making his regular-season debut in rotation with LB Erik Walden at the ROLB position...Appeared on 34 defensive plays and finished with five tackles (four solo) as part of a defense that kept the opponent out of the end zone for the first time in 2011...Suffered a knee injury during the game, playing through it, but would miss time during the ensuing practice week.
- ►at Minnesota Vikings (10/23): Inactive (knee) with the injury suffered during his first playing time of the season vs. St Louis the week before.
- ►at San Diego Chargers (11/6): Returned to action, seeing 17 plays in a rotation at ROLB, making three tackles (one solo) and registering a QB hit... Suffered a hamstring injury in the second half and did not return.
- ▶vs. Minnesota Vikings (11/14): Inactive (hamstring).
- ▶vs. Tampa Bay Buccaneers (11/20): Inactive (hamstring).
- ▶at Detroit Lions (11/24): Inactive.
- ►at New York Giants (12/4): Dressed for the game, but did not see any action. ►vs. Oakland Raiders (12/11): Saw extended action in the second half in relief of starter Erik Walden, seeing 23 snaps at ROLB and recording three tackles (all solo) and his first sack of the season...Sack came on a third-down rush in the fourth quarter when he charged through a large opening in the left side of the line of scrimmage between LG and LT, dropping QB Carson Palmer for a 7-yard loss.
- ►at Kansas City Chiefs (12/18): Substituted in place of Walden for the final 10 defensive snaps of the game and recorded a solo tackle.
- ▶vs. Chicago Bears (12/25): Inactive.
- ▶vs. Detroit Lions (1/1): Made his first start of the year in the regular-season finale, appearing on 39 plays and posting three tackles (two solo).