

VOL. XIV; NO. 7

GREEN BAY, AUG. 26, 2012

PRESEASON WEEK 4

KANSAS CITY (1-2) AT GREEN BAY (1-2) Thursday, Aug. 30 ● Lambeau Field ● 6 p.m. CDT

PACKERS HOST CHIEFS IN PRESEASON FINALE

Green Bay welcomes Kansas City to Lambeau Field to close out the preseason slate with a game against the Chiefs on Thursday night.

- It marks the third consecutive year that the teams have met in the preseason finale, a first in the history of the preseason series between the clubs.
- ► The teams have met 13 times before in the preseason, with the series deadlocked at 6-6-
 - 1. The Packers hosted the Chiefs in the 2011 preseason finale, the first time Kansas City had visited Lambeau Field during the preseason since Aug. 8, 1992.
- ▶ For Head Coach **Mike McCarthy**, it is a matchup against the team where his NFL coaching career started. McCarthy spent six seasons on the Chiefs' staff (1993-98), the first two as an offensive assistant/quality control coach and the final four as the quarterbacks coach. Thursday night will be the fifth time McCarthy has coached against Kansas City since taking over as head coach of Green Bay in 2006 (two regular-season games, third preseason matchup).
- ► Ironically, McCarthy's very first game as an NFL coach was a preseason contest between the Chiefs and the Packers on Aug. 7, 1993, at Milwaukee County Stadium. Kansas City won, 29-21.
- The first meeting between the clubs was undoubtedly the most memorable game in the series. In January 1967, NFL champion Green Bay met AFL champion Kansas City in Los Angeles in the first-ever Super Bowl, won by the Packers, 35-10.
- ► Green Bay beat Cincinnati, 27-13, this past Thursday night in its preseason road finale. The Packers' No. 1 offense registered 245 total net yards in a half of work, including 100 yards on the ground on the way to a 17-6 halftime lead.

BISHOP'S CHARITIES GAME

Thursday night marks another Green Bay preseason tradition: the Bishop's Charities Game. It was first played in 1961 after **Vince Lombardi** was approached by the Diocese of Green Bay about playing a charitable contest in Green Bay (the Shrine contest was a fixture in Milwaukee).

- The series enjoys its 52nd contest this year and has raised more than \$3.5 million.
- For more than 30 years, the church handled much of the game's business-related tasks, including game program and advertising sales, using a network of volunteers covering 14 Northeastern Wisconsin counties. The Packers assumed many of those tasks in 1994.
- The Packers are 27-23-1 all-time in the series. They will be playing Kansas City for the fifth time in the series, with the other meetings coming in 1978, 1979, 1992 and 2011.
- ▶ Green Bay has won three straight games in the series, including a 20-19 victory over Kansas City in 2011. Prior to that, the Packers had lost six consecutive Bishop's Charities contests. That six-game losing streak (2003-08) came on the heels of a 12-game winning streak (1991-2002) in the series.

WITH THE CALL

Flagshipped by Milwaukee's WTMJ-TV and in conjunction with WGBA-TV in Green Bay, the game will be televised over a 14-station network throughout the state of Wisconsin, Upper Michigan, northeastern Minnesota, the Quad Cities and Des Moines in Iowa, and Omaha, Nebraska.

- ► The top-notch broadcast team includes CBS's **Kevin Harlan** (play-by-play) alongside fellow CBS broadcaster **Rich Gannon** (analyst), with **Trenni Kusnierek** of WTMJ Radio serving as the sideline reporter.
- ▶ In addition to WTMJ-TV (Milwaukee) and WFRV-TV (Green Bay), the final three preseason games will be televised over WKOW/ABC, Madison, Wis.; WAOW/ABC, Wausau/Rhinelander, Wis.; WXOW/ABC, La Crosse, Wis.; WQOW/ABC, Eau Claire, Wis.; WLUC/NBC, Escanaba/Marquette, Mich.; KQDS-TV/FOX, Duluth/Superior, Minn.; KLJB-TV/FOX and KGCW/CW, Davenport, Iowa (Quad Cities); KCWI-TV/CW, Des Moines, Iowa; and KMTV-TV/CBS, Omaha, Neb.
- ► In its first season, in conjunction with the Packers TV Network, Telemundo Wisconsin (WYTU-TV in Milwaukee and on Charter Cable elsewhere in Wisconsin) will broadcast the game with **Andy Olivares** (play-by-play) and **Kevin Holden** (analyst) calling the action.
- ▶ Milwaukee's WTMJ (620 AM), airing Green Bay games since 1929, heads up the 53-station Packers Radio Network, with Wayne Larrivee (play-by-play) and two-time Packers Pro Bowler Larry McCarren (color) calling the action. The duo enters its 14th season of broadcasts together across the Packers Radio Network, which covers 44 markets in six states.
- ► The game will also be televised live nationally on NFL Network.

REGULAR SEASON

REGUEAR SEASON			
Date	Opponent	Time (CT)	TV
Sun., Sept. 9	Opponent SAN FRANCISCO 49ERS	3:25 p.m.	FOX
Thu., Sept. 13	CHICAGO BEARS (Gold Pkg.)	7:20 p.m.	NFLN
Mon., Sept. 24	at Seattle Seahawks	7:30 p.m.	ESPN
Sun., Sept. 30	NEW ORLEANS SAINTS	3:25 p.m.	FOX
Sun., Oct. 7	at Indianapolis Colts	12 p.m.	FOX
Sun., Oct. 14	at Houston Texans	7:20 p.m.	NBC
Sun., Oct. 21	at St. Louis Rams	12 p.m.	FOX
Sun., Oct. 28	JACKSONVILLE JAGUARS	12 p.m.	CBS
Sun., Nov. 4	ARIZONA CARDINALS (Gold Pkg.)	12 p.m.	FOX
Sun., Nov. 11	Open Date		
Sun., Nov. 18	at Detroit Lions	*12 p.m.	FOX
Sun., Nov. 25	at New York Giants	. *7:20 p.m.	NBC
Sun., Dec. 2	MINNESOTA VIKINGS	*12 p.m.	FOX
Sun., Dec. 9	DETROIT LIONS	. *7:20 p.m.	NBC
Sun., Dec. 16	at Chicago Bears	*12 p.m.	FOX
Sun., Dec. 23	TENNESSEE TITANS	*12 p.m.	CBS
Sun., Dec. 30	at Minnesota Vikings	*12 p.m.	FOX
*—Start time a	nd broadcast may shift due to NFL	flexible sche	dulina





PACKERS TOP BENGALS IN THIRD PRESEASON GAME

Green Bay beat Cincinnati, 27-13, in its third preseason contest this past Thursday night in front of 52,584 at Paul Brown Stadium.

- ► The majority of the Packers' starters played the entire first half, with the offense generating 245 total net yards in the opening half, including 100 yards on the ground.
- ► Leading the way was QB **Aaron Rodgers** with 52 rushing yards and two TDs on six carries (8.7 avg.). Veteran RB **Cedric Benson**, making his debut in a Green Bay uniform, posted 38 yards on the ground on six carries (6.3 avg.)
- ▶ On Green Bay's second series, Rodgers led the offense on a five-play, 57-yard drive that was capped off with his 12-yard TD run. He completed back-to-back passes to WR **Greg Jennings** for 19 and 18 yards, respectively, and then found TE **Tom Crabtree** on an 8-yard completion before finishing the drive off with the TD run.
- ▶ After the defense forced its second straight three-and-out, the Packers pushed their lead to 14-0 with a seven-play, 69-yard drive that was finished off with another Rodgers TD run, this one from 5 yards out. The key play on that drive was a 22-yard completion to Crabtree, with another 15 yards added on because of a personal-foul penalty on Bengals S Taylor Mays.
- ► Rodgers connected on 12-of-22 passes for 154 yards and one interception on the evening. He completed passes to eight different receivers in his half of work.
- ► Green Bay's No. 1 defense limited the Bengals to just 87 total net yards and five first downs in the first half on the way to a 17-6 halftime advantage.
- ► The Packers forced three second-half turnovers, highlighted by LB **Jamari Lattimore's** 27-yard interception return for a TD with just less than three minutes remaining that put the game out of reach at 27-13.
- ►The Packers had 16 players that did not dress on Thursday night. Sitting out against Cincinnati were RB Du'ane Bennett (knee), LB Desmond Bishop (hamstring), TE DeMarco Cosby (hamstring), T Andrew Datko (concussion), G Ray Dominguez (ankle), TE Jermichael Finley (birth of child), FB Jon Hoese (hamstring), CB Davon House (shoulder), DE Johnny Jones (knee), TE Andrew Quarless (knee), RB Brandon Saine (hamstring), T Derek Sherrod (leg), WR Shaky Smithson (ankle), RB James Starks (toe), TE D.J. Williams (ankle), and LB Frank Zombo (hamstring).

HEAD COACH MIKE McCARTHY - POST-GAME EXCERPTS

► (how satisfying it was to see the first-team offense play the whole first half and put points on the board)

"I thought the first-team offense moved the ball. I thought they were productive, and it really starts with Aaron. I thought he had excellent command. They were covering down, rushing four there. We saw a lot of man in certain situations and he did a very good job of pulling the ball down and making plays with his feet when necessary. I thought we were productive, but I'm sure it will be like the last two weeks. When we evaluate the film, there are going to be things that we need to correct and grow and get better. But I thought the offense, really I thought the whole team, improved today."

► (Cedric Benson's performance)

"I liked the rotation with Cedric Benson and Alex Green. That was something we wanted to accomplish in the first half. I thought Cedric looked very natural, obviously, when carrying the ball. There are still some lan-

guage adjustments that he'll continue to work through. He is an instinctive, powerful football player. It was evident, particularly with those hard, inside runs he had. I thought he got off to a good start."

► (the defense's outing)

"I thought the defense, and really the whole team, had a lot of bounce, a lot of juice today throughout the whole football game. The pressure on defense was very good. I thought our guys did cover down when we were in pressure situations. I thought they did very good with the three-man rush and starting to apply pressure to the quarterback. I thought we played smart. I was very pleased with the defense. And on top of it, the young guys in the second half with the turnovers. That's huge."

► (whether it was important to win)

"Winning? Winning is fun. I've never had a problem with winning. The bigger objective is the evaluation of our team. We come out here to win. We always come out to win. That's the biggest part of playing the game, don't get me wrong. But preseason is different. There is a lot of conversation throughout the game about play time and making sure players get enough opportunities and different combinations, just things that you don't go through in a normal game. After we watch the tape and evaluate it, I'm hoping that we hit all of our targets as far as the amount of time each player was slated to play because it is important to our evaluation process."

▶ (whether this game helps him feel better to start the season)

"We got better today, so yes, we're definitely a step closer being ready for the season than we were when we left Green Bay. That was the goal, that was the objective, to improve, to grow, and take that step, and I felt like we accomplished that tonight. More importantly, the video will tell the true story."

WHAT IS AHEAD

After enjoying two days off from on-field work following the game on Thursday night at Cincinnati, the Packers will hit the practice field three times this week, with two of the three sessions (Sunday-Monday) scheduled for 11:15 a.m. and one scheduled for 11 a.m. (Tuesday).

- ▶The practices on Sunday and Monday are scheduled to be in full pads, though the health of the team heading into Thursday night's preseason finale against the Chiefs could determine if those numbers stay the same.
- ► Including the Family Night practice, the team will have 21 practices under its belt when it takes the field vs. Kansas City.
- ► This will be the final week of open practices for the Packers. The Aug. 28 session will be the last one open to the public this season.

SAVE THE DATE

Important dates to remember (all times CDT):

- ► Monday, Aug. 27 Roster reduction to a maximum of 75 players by 3 n m
- ► Tuesday, Aug. 28 Final practice open to public, 11 a.m., Nitschke Field
- ► Thursday, Aug. 30 Preseason game vs. Kansas City Chiefs, 6 p.m., Lambeau Field (Bishop's Charities Game)
- ► Friday, Aug. 31 Roster reduction to a maximum of 53 players by 8 p.m.
- ► Saturday, Sept. 1 After 11 a.m., clubs may establish a practice squad of eight players
- ► Sunday, Sept. 9 Regular-season opener vs. San Francisco 49ers, 3:25 p.m.

THE DOPE SHEET

THE DOPE ON THIS WEEK'S OPPONENT:

Packers vs. Kansas City Chiefs:

All-time regular season:

2-7-1

All-time, in Green Bay:

0-3-0

All-time, postseason:

1-0

All-time, preseason:

6-6-

Streaks: The Chiefs have won six of the last seven regular-sea-

son meetings.

Last meeting, regular season:

Dec. 18, 2011, at Arrowhead Stadium; Chiefs won, 19-14

Last meeting, regular season, in Green Bay:

Oct. 12, 2003, at Lambeau Field; Chiefs won, 40-34 (OT)

Last meeting, preseason:

Sept. 1, 2011, at Lambeau Field; Packers won, 20-19

COACHES CAPSULES

Mike McCarthy: 68-36-0, .654, (incl. 5-3 postseason); 7th NFL season

Romeo Crennel: 26-41-0, .388; 5th NFL season

Head to Head: Crennel 1-0

vs. Opponent: McCarthy 1-1 vs. Chiefs; Crennel 2-0 vs. Packers

MIKE McCARTHY...Is in seventh year as the Packers' 14th head coach.

- ► Joined Vince Lombardi and Mike Holmgren as the only coaches to guide the Packers to a Super Bowl title with a win over Pittsburgh in Super Bowl XLV.
- ► Has led the Packers to playoff appearances in four of his six seasons as the helm, and the team's four postseason berths over the past five seasons are the most by an NFC team.
- ► His .654 winning percentage (including playoffs) ranks No. 3 among active NFL coaches (min. 50 games) entering the 2012 season.
- One of only two coaches, along with New Orleans' Sean Payton, to have his offense ranked in the top 10 in total yardage each season from 2006-11.
- ► Was named Packers head coach on Jan. 12, 2006, his first headcoaching job after 13 years as an NFL assistant.
- ▶ Became the first Packers coach since Lombardi to lead the team to a championship game in his second season (2007).

ROMEO CRENNEL...Is in second year (interim coach for three games in 2011) as the Chiefs' 12th head coach.

- ▶ Originally joined the Chiefs in January 2010 as the club's defensive coordinator before taking over head-coaching responsibilities for the final three games in 2011.
- ► Has coached in six Super Bowls and has been a member of five Super Bowl-winning teams.
- ▶ Prior to joining the Chiefs, served a four-year stint (2005-08) as head coach of the Cleveland Browns. Before leading the Browns, spent four seasons (2001-04) as defensive coordinator for the New England Patriots, where he was a part of three Super Bowl-winning teams.
- ► Also coached on the staffs in Cleveland (2000), New York Jets (1997-99), New England (1993-96) and New York Giants (1981-92).

THE PACKERS-CHIEFS SERIES

The first meeting between the teams came in January 1967 when the NFL champion Packers met the AFL champion Chiefs in the first-ever Super Bowl, won by the Packers, 35-10.

- ► Kansas City has had the upper hand in the series ever since. The Chiefs have the second-highest winning percentage against the Packers (7-2-1, .750) among NFL teams. Only the Dolphins (10-3-0, .769) have a better record against Green Bay.
- ► When the Packers visited Kansas City in 2007, it was their first trip to that city since 1996, and they broke a five-game losing streak to the Chiefs by winning 33-22.

NOTABLE CONNECTIONS

Packers head coach Mike McCarthy began his NFL coaching career in Kansas City, first as quality control/offensive assistant (1993-94) and later as quarterbacks coach (1995-98)...Packers LB Erik Walden played in nine games for the Chiefs in 2008...Packers offensive coordinator Tom Clements served as the quarterbacks coach in Kansas City (2000) and also played quarterback for the Chiefs in 1980...Packers VP of football administration/player finance Russ Ball began his NFL career with the Chiefs and went on to work 10 seasons there (1989-98), the first eight as an assistant strength and conditioning coach and the final two in football operations...Ball played center at Central Missouri St. when Chiefs defensive backs coach Emmitt Thomas was on the staff there... Ball also coached at Missouri when Chiefs defensive quality control coach Otis Smith played for the Tigers...Thomas was Green Bay's defensive coordinator in 1999, when McCarthy was the QB coach for the Packers... Thomas also coached in Atlanta with Packers secondary-cornerbacks coach Joe Whitt Jr. ... Packers VP of sales and marketing Tim Connolly spent seven seasons with the Chiefs (1989-95) as executive VP and chief operating officer...Packers assistant director of pro personnel Tim Terry (1999) and director of player development Rob Davis (1996) went to training camp as players with the Chiefs...Packers college scout Brian Gutekunst worked for the Chiefs as a scouting assistant in 1998...Chiefs QB coach Jim Zorn played for the Packers in 1985...Packers TE Tom Crabtree spent 2009 training camp with the Chiefs...Packers WR Jordy Nelson played at Kansas State and is a native of Manhattan, Kan. ... Chiefs LS Thomas Gafford spent the 2006 training camp and the 2008 offseason with Green Bay...Chiefs DT Anthony Toribio played in one game for the Packers in '09 and spent parts of 2008-09 on Green Bay's practice squad...Chiefs offensive line coach Jack Bicknell Jr. was the head coach at Louisiana Tech when Packers CB Tramon Williams played there... Packers LB A.J. Hawk is the brother-in-law of Chiefs QB Brady Quinn; Hawk's wife, Laura, is Quinn's sister.

LAST MEETING, PRESEASON

Sept. 1, 2011, at Lambeau Field; Packers won, 20-19.

- ▶In his one series of work, QB Aaron Rodgers completed 3-of-4 passes for 20 yards, capping the drive with an 8-yard TD pass to TE Tom Crabtree.
- ►With the Packers trailing 16-13 late in the third quarter, rookie LB Vic So'oto picked off a QB Tyler Palko pass and returned it 33 yards for a touchdown, giving Green Bay a lead it would not relinquish.
- ►WR Dwayne Bowe led the Chiefs with eight receptions for 85 yards (10.6 avg.) and a TD, while QB Matt Cassel connected on 15-of-17 passes for 129 yards and a score.
- ► Chiefs K Ryan Succop attempted a 56-yard field goal as time expired, but the kick sailed wide left and the Packers emerged victorious in the preseason finale.



LOTS OF FAMILIAR FACES

General Manager **Ted Thompson** continued his philosophy of building through the draft in the 2012 offseason, but also added some veteran players in free agency.

- ► Green Bay welcomes the return of 19 of 22 players that started against the N.Y. Giants in the NFC Divisional playoff.
- ➤ Seven Packers earned Pro Bowl recognition in 2011, the largest contingent Green Bay had voted into the all-star game since 1967. Six of those players return in 2012, with C Scott Wells departing to St. Louis in free agency.
- ► The Packers filled the void left by Wells through unrestricted free agency when they signed veteran C Jeff Saturday, a five-time Pro Bowler with the Indianapolis Colts.
- ► Green Bay also added to its defensive line with the signings of free agents Phillip Merling and Daniel Muir.
- ► The continuity extends to the coaching staff, where almost the entire group returns for 2012 with a few changes in duties.
- ► Tom Clements, who tutored the quarterbacks for the past six seasons, moves into the role of offensive coordinator in 2012 after Joe Philbin left to become the head coach of the Miami Dolphins.
- ▶ Ben McAdoo, who coached the team's tight ends from 2006-11, will now direct the quarterbacks, while Jerry Fontenot, who tutored the running backs in 2011, will take over as tight ends coach. Alex Van Pelt, a six-year NFL assistant, enters his first season with the club as running backs coach.
- ► Two other coaches will have different duties, with **Joel Hilgenberg** serving as assistant offensive line coach and **John Rushing** as offensive assistant/special teams.

MEET THE DRAFT PICKS

Training-camp storylines always hover around new players and just how they figure into the depth chart. This past April, the Packers added to an already deep and talented roster with an eight-man draft class.

- ▶LB Nick Perry, the first Southern California defensive player to be selected in the first round of the NFL Draft since the Packers picked Clay Matthews in 2009, earned first-team All-Pacific-12 recognition as a junior in 2011. His career-high 9½ sacks led the conference and he was one of six finalists for the Hendricks Award, which is given to the nation's top defensive end.
- ▶ The Packers moved up in the second round to select DE **Jerel Worthy** out of Michigan State, the first of three times that GM Ted Thompson traded up in the 2012 NFL Draft. Worthy was a consensus first-team All-American as a junior in 2011, the first Spartan defensive tackle to earn first-team honors since Ronald Curl in 1971. Worthy was also the school's first All-Big Ten first-team selection since 1989.
- ► Green Bay traded up into the second round to draft a second player, CB Casey Hayward from Vanderbilt. Hayward twice earned second-team All-Southeastern Conference honors for the Commodores and tied for No. 3 in the country with a career-high seven INTs as a senior in 2011. He posted 15 INTs at Vanderbilt, tying him for the most in school history with Leonard Coleman (1980-83).
- ▶ In the fourth round, the Packers drafted DT **Mike Daniels** from Iowa. He earned second-team All-Big Ten honors from the coaches following his senior campaign in 2011 when he posted a career-high 67 tackles and nine sacks. Daniels posted a team-high 24½ tackles for loss and 13 sacks over his final two seasons.
- ► Green Bay selected S **Jerron McMillian** out of Maine with its second selection in the fourth round. He was a first-team All-Colonial Athletic

Conference selection in 2011 and earned second-team All-American honors from Phil Steele. McMillian finished second on the team in both tackles (92) and tackles for loss $(11\frac{1}{2})$ as a senior.

- ▶ Thompson traded up for the third and final time on draft weekend to select LB **Terrell Manning** from North Carolina State in the fifth round, the last of six consecutive defenders chosen by the Packers to open the draft. Manning earned second-team All-Atlantic Coast Conference honors as a junior in 2011, recording a career-high 83 tackles despite missing two games with a knee injury.
- ➤ With the first of two choices in the seventh round, Green Bay selected T **Andrew Datko** from Florida State. He was a four-year starter at LT for the Seminoles but saw his senior campaign cut short after just four games due to a shoulder injury. Datko was named to the preseason watch list in 2011 for the Outland Trophy and Lombardi Award. He allowed just one sack and was penalized only three times in 11 starts as a junior in 2010.
- ► The Packers drafted QB **B.J. Coleman** out of Tennesee-Chattanooga in the seventh round with their eighth and final selection. He finished his career at UTC ranked either first or second in every major statistical passing category despite playing only three seasons there after transferring from Tennessee. Coleman started 29 games in his three seasons at Chattanooga and threw for 6,871 yards and 52 TDs.

BREAKING DOWN THE ROSTER

The Packers' current 85-man roster is composed of 45 offensive players, 37 defensive players and three specialists.

- ► Of the 85 players on Green Bay's roster, 38 of them (44.7 percent) were drafted by the Packers.
- ► With 29 non-drafted free agents on the roster having started their NFL career with Green Bay, 67 of the 85 players (78.9 percent) began their pro careers with the Packers.
- ▶ Nearly two-thirds of the players (55 of 85, 64.7 percent) on Green Bay's roster entered the league as a sixth-round or seventh-round pick or as an undrafted player. Close to half the players (41, 48.2 percent) on the roster were not drafted.
- ► Of the 85 players on the roster, 77 of them (90.6 percent) are 28 years old or younger.

GREEN BAY'S ROSTER ... BY AGE (as of Aug. 30) 21-24 48 players 25-28 29 players 29-32 5 players 3 players 33-plus **BY EXPERIENCE** R-1 31 players 2-3 27 players 4-5 12 players 6-9 10 players 10-plus 5 players BY DRAFT ROUND 1st 10 players 2nd/3rd 11 players 4th/5th 9 players 6th/7th 14 players Undrafted 41 players

THE DOPE SHEET (1941)

CHIEFS AT PACKERS - PRESEASON WEEK 4

PUT IT ON THE BOARD

With 560 points in 2011, the Packers easily eclipsed the franchise record for the most points scored in a season, besting the previous mark by nearly 100 points:

Season	Total Points
1. 2011	560
2. 2009	461
3. 1996	456

► Green Bay's scoring total was good for No. 2 in NFL history behind only the 2007 New England Patriots:

<u>Team</u>	Total Points
1. New England, 2007	589
2. Green Bay, 2011	560
3. Minnesota, 1998	556

► Green Bay's average of 35.0 points per game ranked No. 1 in franchise annals and was good for No. 5 in NFL history:

<u>Season</u>	Points Per Game
1. 2011	35.0
2. 1962	29.6
3. 2009	28.8

<u>Team</u>	Points Per Game
1. L.A. Rams, 1950	38.8
2. New England, 2007	36.8
3. Houston, 1961	36.6
4. Chicago, 1941	36.0
5. Green Bay, 2011	35.0

► With the average of 35.0 points per game, the Packers led the league in scoring for the first time since 1996 (28.5 points per game):

<u>Team</u>	Points Per Game
1. Green Bay	35.0
2. New Orleans	34.2
3. New England	32.1

► Green Bay set a single-season franchise record with 70 TDs in 2011, with two of the top three totals coming over the past three seasons:

Touchdowns
70
56
54

▶ The Packers' TD total in 2011 was tied for No. 2 in NFL history:

<u>Team</u>	Touchdowns
1. New England, 2007	75
2t. Green Bay, 2011	70
2t. Miami, 1984	70

►The Packers ranked No. 2 in the NFL in 2011 with an average of 40.1 points per game at home, an average that also ranked No. 2 since the 1970 AFL-NFL merger:

<u>Team</u>	Points Per Game/Home
1. New Orleans, 2011	41.1
2. Green Bay, 2011	40.1
3. San Diego, 1982	39.5

► Last season's home scoring average ranked No. 1 in franchise history:

<u>Season</u>	Points Per Game/Home
1. 2011	40.1
2. 1942	38.0
3. 1945	34.6

- ► The Packers outscored their opponents 560-359 last season, a 201-point differential that ranked No. 2 in the NFL behind only New Orleans (plus-208, 547-339).
- ▶ It marked the **third straight season** that the Packers outscored their opponents by at least 145 points on the season. The last NFL team to accomplish that feat was the San Francisco 49ers from 1991-95.
- ► The Packers scored at least 24 points in each of the first 13 games in 2011, a streak that topped an eight-game one (Sept. 22-Nov. 10, 1963) for the longest single-season streak in franchise annals.
- ► Green Bay scored at least 24 points in every game but one last season (14 points at Kansas City in Week 15). That is tied for the second most in a season in NFL history:


<u>Team</u>	24-Point Games
1. Minnesota, 1998	16
2t. Green Bay, 2011	15
2t. Washington, 1983	15
2t. Miami, 1984	15
2t. New England, 2007	15

► With 45 points in the 2011 season finale vs. Detroit, Green Bay moved to the top of the NFL record book for the most 42-point games in a season since the merger:

<u>Team</u>	42-Point Games
1. Green Bay, 2011	6
2. Dallas, 1971	5
3. Several teams	4

- ► The Packers scored 28-plus points in the first half in Week 14 vs. Oakland for a franchise-record fourth time in 2011. The other 31 teams in the NFL combined for 12 first halves with 28-plus points.
- ► A look at Green Bay's regular-season record since 2006 by point total:

Points Scored	GB Record Since 2006
30-plus	39-2 (.951)
21-29	16-13 (.552)
11-20	5-11 (.313)
10 or less	3-7 (.300)



ON ALL CYLINDERS

For the sixth consecutive season, Green Bay was one of the most productive offenses in the league.

► The Packers ranked No. 3 in the NFL in total offense in 2011, their highest finish since a No. 2 ranking in 2007:

<u>Team</u>	Yards Per Game
1. New Orleans	467.1
2. New England	428.0
3. Green Bay	405.1

- ► Green Bay has finished in the top 10 in total offense in every season under Head Coach **Mike McCarthy**. The only other team in the league to accomplish that feat over the past six seasons is New Orleans.
- ►The Packers registered at least 390 yards of total offense in the first seven games in 2011, the first time in franchise history they accomplished that feat in seven straight games at any point in a season.
- ► Green Bay was the **only team in the league** to post at least 315 yards of offense in every game last season. By doing so, the Packers tied the NFL record for the most 315-yard games since the league went to a 16-game schedule in 1978:

<u>Team</u> 1t. Green Bay, 2011	<u>315-Yard Games</u> 16
1t. San Diego, 1981	16
1t. Miami, 1984	16
1t. St. Louis, 2001	16

►The Packers set a single-season franchise record with 6,482 yards in 2011. Three of the top five totals in team history have come under McCarthy's direction:

<u>Season</u>	Total Yards
1. 2011	6,482
2. 2004	6,357
3. 1983	6,172
4. 2009	6,065
5. 2007	5,931

► The Packers ranked No. 3 in the NFL last season with an average of 307.8 passing yards per game:

<u>Team</u>	Passing Yards Per Game
1. New Orleans	334.2
2. New England	317.8
3. Green Bay	307.8

► Green Bay set a franchise record with 4,924 net passing yards on the season:

<u>Season</u>	Net Passing Yards
1. 2011	4,924
2. 2004	4,449
3. 1983	4,365

► The Packers tied an NFL record for the most TD passes as a team:

<u>Team</u>	Passing TDs
1t. Green Bay, 2011	51
1t. Indianapolis, 2004	51
3. New England, 2007	50

- ▶ Last season marked the third straight campaign that the Packers averaged at least 250.0 net passing yards. Prior to 2009-11, Green Bay had never accomplished that feat in back-to-back seasons.
- ► The Packers had the No. 5 passing offense in 2010 at 257.8 yards per contest, following up an average of 261.3 net passing yards per game in 2009.
- ► Green Bay **ranked No. 2 in the NFL** in yards per play at 6.56 last season, well above its 5.73-yard average in 2010 that ranked No. 6 in the NFL:

<u>Team</u>	Yards Per Play
1. New Orleans	6.69
2. Green Bay	6.56
3. New England	6.33

RACKING UP WINS

With 15 victories in the 2011 regular season, the Packers became just the sixth team in NFL history to post a record of 15-1 or better:

<u>Team</u>	Record
1. New England, 2007	16-0
2t. Green Bay, 2011	15-1
2t. San Francisco, 1984	15-1
2t. Chicago, 1985	15-1
2t. Minnesota, 1998	15-1
2t. Pittsburgh, 2004	15-1

► The Packers won their first 13 games last season, the best start in franchise annals. A look at the best starts in team history:


<u>Season</u> 1. 2011	<u>Start</u> 13-0	Final Record 15-1
2t. 1929	10-0	12-0-1
2t. 1962	10-0	13-1

▶ Green Bay set the franchise record for the most wins in the regular season:

<u>Season</u>	Wins/Regular Season
1. 2011	15
2t. 1962, 1996, 1997, 2007	13

► With the 13 consecutive victories in 2011, the Packers posted the longest single-season winning streak in the regular season in team history:

<u>Season</u>	Consecutive Wins/Season
1. 2011	13
2t. 1929, 1962	10



AT THE HELM

Having led Green Bay to the playoffs in four of his six seasons as head coach, **Mike McCarthy** is joined by Vince Lombardi and Mike Holmgren as the only coaches to guide the Packers to a Super Bowl win with a victory over Pittsburgh in Super Bowl XLV.

- ► McCarthy led the Packers to a Super Bowl win in his fifth season in Green Bay, the same point that Holmgren led the Packers for the first time to the NFL title game in 1996.
- ► McCarthy joined Pittsburgh's Bill Cowher (2005) as the only Super Bowlwinning coaches to lead their respective teams to three road wins as the No. 6 seed in the postseason en route to a world title.
- ► The Packers' 21-14 win at Chicago in the 2010 season was their second NFC Championship Game appearance in four seasons, the only team in the conference to do so over that span.
- ►Including playoffs, McCarthy has a 68-36 record since taking over as head coach in 2006, a .654 winning percentage that ranks No. 3 among current NFL head coaches (minimum 50 games):

<u>Coach</u> 1. Mike Tomlin, PIT 2. John Harbaugh, BAL	Winning Pct. .682 (60-28) .671 (49-24)
3. Mike McCarthy, GB 4. Bill Belichick, NE/CLE	.654 (68-36) .649 (192-104)
5. Mike Smith, ATL	.642 (43-24)

- ► Since taking over as head coach in 2006, McCarthy has a 63-33 regularseason record (.656) and a 5-3 mark (.625) in the postseason.
- ►McCarthy's .625 winning percentage in the playoffs ranks No. 3 in franchise history behind only the legendary Lombardi (9-1, .900) and Holmgren (9-5, .643). With the five postseason wins, McCarthy trails only Lombardi and Holmgren (nine each) for the most in Packers annals.
- ► With 68 overall wins, McCarthy ranks No. 4 in team history:

Coach 1. Curly Lambeau, 1921-49 2. Vince Lombardi, 1959-67 3. Mike Holmgren, 1992-98 4. Mike McCarthy, 2006-	Overall Wins 212 98 84 68
4. Mike McCarthy, 2006-	68
5. Mike Sherman, 2000-05	59

► A look at where the Packers rank in the NFL in winning percentage and wins since 2009 (including postseason):

<u>Team</u>	Winning Pct.
1. New Orleans	.759 (41-13)
2. Green Bay	.741 (40-14)
3. New England	.736 (39-14)

Team 1. New Orleans 2. Green Bay 3. New England	<u>Overall Wins</u> 41 40 39
4. Baltimore	36
5. Pittsburgh	35

SPREAD THE WEALTH

The Packers made history in 2010 with three wide receivers (**Greg Jennings**, **Donald Driver** and **James Jones**) each hitting the 50-catch plateau for the first time in franchise history, and Green Bay displayed another balanced aerial attack in 2011.

- ► All five of Green Bay's wide receivers (**Jordy Nelson**, 68; Jennings, 67; Jones, 38; Driver, 37; **Randall Cobb**, 25) had at least 25 catches.
- ▶ It marked the **first time in franchise history** that the Packers had five different WRs catch at least 25 passes, topping the previous record of five WRs with 16-plus catches in 2007. The last NFL team to have five WRs with 25-plus catches each was the **1996 Atlanta Falcons**.
- ▶ In the Week 4 victory over Denver in 2011, Jennings, Nelson, Driver and Jones all had TD catches, the **first time in franchise history that four different wide receivers** caught TD passes in the same game.
- ► The last time an NFL team had four different listed wide receivers catch touchdown passes in the same game was on **Oct. 27**, **1991**, when the Houston Oilers' foursome of Drew Hill, Haywood Jeffires, Ernest Givins and Tony Jones all caught TD passes against the Cincinnati Bengals.
- ▶ Among the wide receivers, Nelson led the way with 1,263 receiving yards, with Jennings (949) and Jones (635) checking in behind him. With Driver (445) and Cobb (375) coming in behind them, the Packers have five wide receivers with 300-plus yards for the **first time in franchise history**.
- ► The Packers' wide receivers accounted for 3,667 receiving yards last season, an average of 229.2 per game that **led the NFL**, and a **league-best** 38 TD catches:

<u>Team</u>	Rec. Yards from WRs
1. Green Bay	3,667 (229.2)
2. N.Y. Giants	3,439 (214.9)
3. Pittsburgh	3,207 (200.4)

<u>Team</u>	Rec. TDs from WRs
1. Green Bay	38
2. Dallas	27
3. Detroit	25

► A look at where the yardage and TD totals from the Green Bay wide receivers last season ranked in franchise history:

Rec. Yards from WRs
3,667 (229.2)
3,215 (200.9)
3,140 (196.3)

Season	Rec. TDs from WRs
1. 2011	38
2. 1994	26
3t. 1995, 2004, 2010	23

- ▶ Green Bay's 38 TDs from its wide receivers ranked No. 2 in NFL history behind only the 39 TDs posted by New England's WRs in 2007.
- ▶ With Jones catching his seventh TD pass of the season in Week 16, he became the third Green Bay wide receiver (Nelson, Jennings) in 2011 to do so. It was the **first time in franchise history** that Green Bay has had three wide receivers with seven-plus TD catches in a season.



BIG-PLAY WAYS

In 2011, WR **Jordy Nelson** posted career bests in every receiving statistical category.

► Nelson led the team with 15 TD receptions, a total that also ranked No. 3 in the NFL in 2011. His TD total ranked No. 3 in franchise history:

Player/NFL in 2011	Receiving TDs
1. Rob Gronkowski, NE	17
2. Calvin Johnson, DET	16
3. Jordy Nelson, GB	15

Player/Packers	Receiving TDs
1. Sterling Sharpe, 1994	18
2. Don Hutson, 1942	17
3. Jordy Nelson, 2011	15

- Nelson caught at least one TD pass in every home game in 2011, becoming the first NFL player to catch at least one TD pass in all eight home games in a season.
- Nelson posted a career-high three TD catches in the 2011 season finale vs. Detroit, along with a career-best 162 receiving yards on nine receptions. The nine catches matched his career high set in the team's Super Bowl XLV win over Pittsburgh.
- ▶ Nelson joined WR Javon Walker (at Indianapolis, Sept. 26, 2004) as the **only players in franchise history** to have eight-plus receptions, 150-plus receiving yards and three TD catches in a game.
- ▶ Nelson led the Packers and ranked No. 9 in the league with 1,263 receiving yards last season. He checked in at No. 7 in the NFL in receiving yardage among wide receivers:

<u>Player</u>	Receiving Yards
 Calvin Johnson, DET 	1,681
2. Wes Welker, NE	1,569
3. Victor Cruz, NYG	1,536
4. Larry Fitzgerald, ARI	1,411
5. Steve Smith, CAR	1,394
6. Roddy White, ATL	1,296
7. Jordy Nelson, GB	1,263

- ▶In Week 6 vs. St. Louis, Nelson moved into a tie for the No. 2 spot in team history for the most 80-yard TD catches with the third of his career. WR **Greg Jennings** holds the career franchise mark with four.
- ► All three of those touchdown catches came over an eight-game span in the regular season (Week 16, 2010-Week 6, 2011). According to the Elias Sports Bureau, Nelson is the **only NFL player since the 1970 AFL-NFL merger** to have three 80-yard TD catches over an eight-game span in the regular season.
- ► Nelson's career-long 93-yard TD catch in Week 6 last season vs. St. Louis was the fourth-longest catch in franchise history.
- ►With two TD grabs of 80-plus yards in 2011, Nelson tied the singleseason franchise record:

Player 1t. Jordy Nelson, 2011 1t. Billy Howton, 1952 1t. Antonio Freeman, 1998	80-Yard TDs 2 2 2
1t. Donald Driver, 2002	2
1t. Greg Jennings, 2007	2

Nelson's 18.6-yard receiving average ranked No. 2 in the NFL in 2011 among players with 50-plus receptions.

<u>Player</u>	Receiving Avg.
1. Victor Cruz, NYG	18.7
2. Jordy Nelson, GB	18.6
3. Vincent Jackson, SD	18.4

► Among Packers with 50-plus receptions in a season, Nelson's receiving average ranks No. 5 in franchise history:

<u>Player</u>	Receiving Avg.
1. Billy Howton, 1952	23.2
2. James Lofton, 1983	22.4
3. James Lofton, 1984	22.0
4. Billy Howton, 1956	21.6
5. Jordy Nelson, 2011	18.6

- ▶ Over the past 19 games (including playoffs), Nelson has caught 89 passes for 1,549 yards (17.4 avg.) and 17 TDs.
- ► Nelson averaged 33.8 yards per TD catch last season, which ranked No. 5 in the league among players with at least seven TD receptions.

Player	Receiving Avg./TD
1. Victor Cruz, NYG	52.0
2. Julio Jones, ATL	42.1
3. Mike Wallace, PIT	37.8
4. Torrey Smith, BAL	34.4
5. Jordy Nelson, GB	33.8

Nelson's career TD average ranks No. 3 among active players with 20-plus TDs:

<u>Player</u>	Receiving Avg./TD
1. DeSean Jackson, PHI	42.8
2. Mike Wallace, PIT	40.0
3. Jordy Nelson, GB	32.1

PLENTY OF 70-YARDERS

On the Packers' opening drive of the second half at Minnesota in Week 7 last season, QB **Aaron Rodgers** connected with wide-open WR **Greg Jennings** for a 79-yard TD. For Rodgers, it was his third straight game with a TD pass of at least 70 yards.

- ► According to the Elias Sports Bureau, Rodgers became just the **third quarterback since the 1970 AFL-NFL merger** to throw a 70-yard TD pass in three consecutive games, joining Cowboys QB Craig Morton (Oct. 25-Nov. 8, 1970) and Saints QB Drew Brees (Dec. 12-26, 2004).
- ▶ Rodgers **tied for the NFL lead** (Giants QB Eli Manning) with four passes of 70-plus yards last season, and his 10 completions of 70-plus yards since taking over as the starter in 2008 also lead the NFL:

<u>Player</u>	70-yard passes (since '08)
1. Aaron Rodgers, GB	10
2. Drew Brees, NO	8
3t. Tony Romo, DAL; Eli Mann	ing, NYG 7

THE DOPE SHEET (1941)

CHIEFS AT PACKERS - PRESEASON WEEK 4

JENNINGS FLASHES HOT HANDS

In 2011, WR **Greg Jennings** was on the way to his fourth consecutive 1,000-yard campaign before his season was cut short by a knee injury sustained in Week 14.

- ▶ Through 13 games last season, Jennings led the team in receptions (67) and ranked No. 2 in receiving yards (949) and TD catches (nine). Despite missing the final three regular-season games, Jennings was selected to the Pro Bowl for the second straight season.
- ►In Week 12 at Detroit last season, Jennings went over the 6,000-yard receiving mark for his career in his 86th game in a Green Bay uniform, which tied him for the second fewest games needed to reach 6,000 receiving yards in franchise history:

<u>Player</u>	Games To Reach 6,000
1. Sterling Sharpe, 1988-94	84
2t. Greg Jennings, 2006-pres	ent 86
2t. James Lofton, 1978-86	86

- ▶ Jennings enters the 2012 season ranked in the top 10 in franchise history in receptions (7th, 389), receiving yards (8th, 6,171) and touchdown catches (t-6th, 49).
- ▶ Jennings is one of just five receivers in team history to post three consecutive 1,000-yard seasons (2008-10) and one of four to catch 12-plus TD passes in two different seasons (2007, 2010).
- ► A look at where some of Jennings' numbers over the past five seasons stack up against active NFL players:

ack up against active NFL players.		
<u>Player</u>	40-yard catches (since '07)	
1. Greg Jennings, GB	30	
2t. DeSean Jackson, PHI	25	
2t. Calvin Johnson, DET	25	
4t. Andre Johnson, HOU	23	
4t. Mike Wallace, PIT	23	
<u>Player</u>	25-Yard Catches (since '07)	
1t. Greg Jennings, GB	58	
1t. Larry Fitzgerald, ARI	58	
1t. Steve Smith, CAR	58	
4. Calvin Johnson, DET	55	
4. Oalviii ooiiiiooii, DE1	33	
Player	TD catches (since '07)	
,	- Control of the cont	
<u>Player</u>	TD catches (since '07)	
Player 1. Randy Moss, SF	TD catches (since '07) 52	
Player 1. Randy Moss, SF 2t. Larry Fitzgerald, ARI	TD catches (since '07) 52 49	
Player 1. Randy Moss, SF 2t. Larry Fitzgerald, ARI 2t. Calvin Johnson, DET	TD catches (since '07) 52 49 49	
Player 1. Randy Moss, SF 2t. Larry Fitzgerald, ARI 2t. Calvin Johnson, DET 4. Greg Jennings, GB	TD catches (since '07) 52 49 49 46	
Player 1. Randy Moss, SF 2t. Larry Fitzgerald, ARI 2t. Calvin Johnson, DET 4. Greg Jennings, GB Player	TD catches (since '07) 52 49 49 46 Receiving Yards (since '07)	
Player 1. Randy Moss, SF 2t. Larry Fitzgerald, ARI 2t. Calvin Johnson, DET 4. Greg Jennings, GB Player 1. Larry Fitzgerald, ARI	TD catches (since '07) 52 49 49 46 Receiving Yards (since '07) 6,480	
Player 1. Randy Moss, SF 2t. Larry Fitzgerald, ARI 2t. Calvin Johnson, DET 4. Greg Jennings, GB Player 1. Larry Fitzgerald, ARI 2. Roddy White, ATL	TD catches (since '07) 52 49 49 46 Receiving Yards (since '07) 6,480 6,422	
Player 1. Randy Moss, SF 2t. Larry Fitzgerald, ARI 2t. Calvin Johnson, DET 4. Greg Jennings, GB Player 1. Larry Fitzgerald, ARI 2. Roddy White, ATL 3. Reggie Wayne, IND	TD catches (since '07) 52 49 49 46 Receiving Yards (since '07) 6,480 6,422 6,234	

5,703

5,539

7. Andre Johnson, HOU

8. Greg Jennings, GB

THE DRIVE CONTINUES

WR **Donald Driver** returns for his 14th season with the Packers, a career that has seen him set multiple franchise receiving records.

► A look at where Driver ranks in several career receiving categories:

2. Sterling Sharpe, 1988-94 595 3. James Lofton, 1978-86 530	3 1 7	
--	-------	--

<u>Player</u>	Receiving Yards
1. Donald Driver, 1999-2011	10,060
2. James Lofton, 1978-86	9,656
3. Sterling Sharpe, 1988-94	8,134

<u>Player</u>	1,000-Yard Seasons
1. Donald Driver, 1999-2011	7
2t. James Lofton, 1978-86	5
2t. Sterling Sharpe, 1988-94	5

<u>Player</u>	TD Catches
1. Don Hutson, 1935-45	99
2. Sterling Sharpe, 1988-94	65
3. Donald Driver, 1999-2011	59

100-Yard Games
32
29
24
22
22

- ▶ Driver has caught 50-plus passes in a season a franchise-record nine times in his career (2002-10), topping Lofton and Sharpe (seven each) for the team mark.
- ▶ Driver holds Lambeau Field records for receptions (358) and receiving yards (4,951).
- ► He ranks No. 2 in team history in yards from scrimmage with 10,277, trailing only RB Ahman Green (11,048).
- ► Entering the 2012 season, Driver is one of only 35 players in NFL history with 700-plus career catches and one of only 36 with 10,000 or more receiving yards.
- ▶ Driver has a chance this season to move into the No. 2 spot for the most regular-season games played in franchise annals:

Player 1. Brett Favre, 1992-2007 2. Bart Starr, 1956-71	Games Played 255 196
3. Donald Driver, 1999-20114. Ray Nitschke, 1958-72	192 190
5. William Henderson, 1995-2006	188



RODGERS ROLLING

QB **Aaron Rodgers** connected on 343-of-502 passes (68.3 percent) for 4,643 yards and a career-high 45 TDs with six INTs last season on his way to earning NFL Most Valuable Player honors from *The Associated Press*:

► Rodgers' 122.5 passer rating set an NFL single-season record:

Quarterback	Passer Rating 122.5
 Aaron Rodgers, GB, 2011 Peyton Manning, IND, 2004 	121.1
3. Tom Brady, NE, 2007	117.2

► With the 45 TD passes, Rodgers set the single-season franchise record (Brett Favre, 39, 1996). The total ranked No. 5 in NFL annals:

Quarterback	TD Passes
1. Tom Brady, NE, 2007	50
2. Peyton Manning, IND, 2004	49
3. Dan Marino, MIA, 1984	48
4. Drew Brees, NO, 2011	46
5. Aaron Rodgers, GB, 2011	45

- ➤ Rodgers set a team record last season with 10 games with at least three TD passes (Favre, eight games, 1996). He is one of only **three QBs in NFL history** to have 10 or more games with three-plus TDs (Dan Marino, 1984; Tom Brady, 2007).
- ► Rodgers threw at least two TD passes in each of the first 13 games last season, a streak that tied Colts QB Peyton Manning (2004) and Brady (2010-11) for the longest in NFL history.
- ► Rodgers' 4,643 passing yards were a **franchise record** (Lynn Dickey, 4,458 in 1983). Rodgers now has two of the top three single-season passing yardage marks in franchise history (4,434 in 2009).
- ► With eight 300-yard passing games last season, Rodgers set the singleseason franchise record, topping Favre's mark of seven in both 1995 and 2007.
- ► Rodgers set a franchise record in Week 14 by reaching the 4,000-yard passing mark in just the 13th game of the season (previous record was 15 games). It was also tied for the second fastest to 4,000 yards in NFL history behind only Saints QB Drew Brees (12 games in 2011).
- ► Rodgers joined Favre (five) as the only Green Bay quarterbacks to post three or more 4,000-yard passing seasons.
- ► Rodgers became the first **4,000-yard passer in NFL history and the first with 45-plus TDs** to throw six or fewer INTs in that season.
- ▶ It was also his second season with at least 500 attempts and seven or fewer INTs. He is the **only QB in league history** to accomplish that feat in two seasons (Jason Campbell, 2008; Brett Favre, 2009).
- ► Rodgers has connected on 606-of-886 passes (68.4 percent) for 7,912 yards, 72 TDs and just 11 INTs for a 118.2 passer rating over his past 27 starts (including playoffs).
- ► The Packers have averaged 28.3 points per game in Rodgers' 62 career regular-season starts, No. 1 among NFL QBs since 1950 (min. 50 starts):

Quarterback	Points Per Game
 Aaron Rodgers, GB Philip Rivers, SD 	28.3 27.5
3. Tom Brady, NE	27.3
4. Norm Van Brocklin, LA/PHI	27.1

► A look at where Rodgers ranked in several categories in 2011:

<u>Quarterback</u>	Passer Rating
1. Aaron Rodgers, GB	122.5
2. Drew Brees, NO	110.6
3. Tom Brady, NE	105.6

Quarterback	Touchdowns
1. Drew Brees, NO	46
2. Aaron Rodgers, GB	45
3. Matthew Stafford, DET	41

<u>Quarterback</u> 1. Aaron Rodgers, GB	Yards/Attempt 9.25
2. Tom Brady, NE	8.50
3. Matt Schaub, HOU	8.49

<u>Quarterback</u>	Completion Pct.
1. Drew Brees, NO	70.7
2. Aaron Rodgers, GB	68.3
3. Tom Brady, NE	65.6

<u>Quarterback</u>	Yards Per Game
1. Drew Brees, NO	342.3
2. Tom Brady, NE	327.2
3. Matthew Stafford, DET	314.9
4. Aaron Rodgers, GB	309.5

<u>Quarterback</u>	TD/INT Ratio
1. Aaron Rodgers, GB	7.50
2. Tom Brady, NE	3.27
3. Tony Romo, DAL	3.22

► Rodgers' yards per attempt average in 2011 ranked No. 4 in the league since the 1970 AFL-NFL merger (min. 200 attempts):

<u>Quarterback</u>	Yards/Attempt
1. Kurt Warner, STL, 2000	9.88
2. Chris Chandler, ATL, 1998	9.65
3. Ken Stabler, OAK, 1976	9.41
4. Aaron Rodgers, GB, 2011	9.25

- ► Rodgers posted a regular-season career-high 408 passing yards in Green Bay's 49-23 win over Denver in Week 4. He became the first QB in team history to record two 400-yard passing games, and now has two of the top four single-game marks in franchise annals.
- ► Against Denver, Rodgers matched his career high with four TD passes and added a career-best two rushing TDs. He became the **first QB in team history** to post four passing TDs/two rushing TDs in a game.
- ► Even more noteworthy, Rodgers became the **first quarterback in**NFL history to register 400 passing yards/four passing TDs/two rushing TDs in a game, according to the Elias Sports Bureau.
- ▶ With two TD passes at Atlanta in Week 5, Rodgers hit the 100-TD mark as a starter. He accomplished that feat in his 52nd career start, besting the previous franchise mark of 59 starts by Favre. Among active QBs, Rodgers tied Cowboys QB Tony Romo for the fewest starts needed to hit the 100-TD mark as a starter.

A RATINGS SUCCESS

In 2011, QB **Aaron Rodgers** became the **first NFL quarterback** to start a season with 11 straight 110-rating games since the AFL-NFL merger in 1970. No other QB has done it in more than five games to begin a season.

- ► Rodgers' 11 consecutive 110-rating games was also a single-season NFL record, topping 49ers QB Steve Young's mark of seven straight in 1994.
- ► No quarterback in team history has posted more than five straight 110-rating games in a season, and Rodgers' 12 total games with a 110-plus rating is a single-season team record, topping the previous mark of eight by Brett Favre in 2007.
- ► Rodgers posted a 100-plus passer rating in each of the first 12 games in 2011, a streak that **topped the NFL single-season mark** of nine set by Colts QB Peyton Manning in 2004.
- ▶ Rodgers was the **first NFL quarterback** to record a stretch of four (or more) straight 110-rating games in three straight seasons since the AFL-NFL merger in 1970. No other NFL signal-caller over the past 42 seasons has ever posted four straight 110-rating games in back-to-back seasons, let alone three straight like Rodgers has registered.
- ▶ By posting at least six games with a 110-plus passer rating in each of the last three seasons, Rodgers joined Young (1992-94) as the only quarterbacks since the 1970 merger with at least six 110-rating games in three consecutive seasons.
- ► Including the postseason, Rodgers has recorded a 110-plus passer rating in 20 of his last 27 starts.
- ► With a 140.3 rating in Week 10 vs. Minnesota, Rodgers became just the **second QB in NFL history** to post three consecutive 140-plus rating games (min. 15 attempts) in a season. Rams QB Kurt Warner (1999) is the only other signal-caller to accomplish the feat.
- ► A look at where Rodgers' 2011 season ranked in league annals for 100plus passer rating games, 110-plus games and 140-plus games:

<u>Quarterback</u>	100-rating games
1. Aaron Rodgers, GB, 2011	13
2t. Steve Young, SF, 1994	12
2t. Tom Brady, NE, 2010	12

<u>Quarterback</u>	110-rating games
1. Aaron Rodgers, GB, 2011	12
2. Steve Young, SF, 1994	11
3. Tom Brady, NE, 2007	10

<u>Quarterback</u>	140-rating games
1t. Aaron Rodgers, GB, 2011	4
1t. Tom Brady, NE, 2007, 2010	4
1t. Roger Staubach, DAL, 1973	4

TAKING HIS PLACE AMONG THE GAME'S BEST

Rodgers surpassed the 1,500-attempt plateau for his career in 2010, the benchmark to qualify for passer rating in the NFL record book.

► Rodgers has completed 1,381-of-2,113 passes (65.4 percent) in his career for 17,366 yards and 132 touchdowns with 38 interceptions for a 104.1 passer rating in the regular season, No. 1 in NFL history:

Quarterback	Career Passer Rating
 Aaron Rodgers, GB Tony Romo, DAL 	104.1 96.9
3. Steve Young, TB/SF	96.8

- ► Rodgers became only the fourth quarterback in NFL history to register three straight 100-plus passer rating seasons. He joined Peyton Manning (2004-06), Young (1991-94) and Philip Rivers (2008-10).
- ▶Rodgers has thrown just 37 interceptions in his four seasons as a starter, a 1.8 interception percentage that leads the league over that span among guarterbacks with 50 or more starts.
- ► A look at where Rodgers ranks in NFL history in career interception percentage:

<u>Quarterback</u>	Career Int. Pct.
1. Aaron Rodgers, GB	1.8
2. Neil O'Donnell, PIT/NYJ/CIN/TEN 3. Donovan McNabb, PHI/WAS/MIN	2.1 2.2

►With six INTs on 502 passing attempts in 2011, Rodgers tied the top mark in franchise history for the lowest interception percentage (min. 200 attempts) in a season:

Quarterback 1t. Aaron Rodgers, 2011	Season Int. Pct. 1.20 (6 INTs, 502 att.)
1t. Bart Starr, 1966	1.20 (8 INTs, 302 att.)
3. Aaron Rodgers, 2009	1.29 (7 INTs, 541 att.)

- ► When he hit the 100-TD mark for his career, Rodgers had thrown just 34 INTs to that point, the **fewest in NFL history** (Philip Rivers, 43 INTs in first 100 games), according to the Elias Sports Bureau.
- With 4,643 passing yards last season, Rodgers brought his total in four seasons as a starter to 17,037. That ranks No. 1 in NFL history for the most passing yards by a QB in his first four seasons as a starter, topping the previous mark held by Peyton Manning (16,418, 1998-2001).
- ►In 62 career regular-season starts, Rodgers has eclipsed the century mark in passer rating 38 times and recorded 22 games of 300-plus yards. His 28 games with a 100-plus passer rating in his first 50 starts set an NFL record among quarterbacks whose careers began since 1970, topping the previous mark of 27 held by Dallas QB Tony Romo.
- ►Where Rodgers ranks among active NFL quarterbacks since he took over as the starter in 2008:

Quarterback 1. Drew Brees, NO 2. Philip Rivers, SD 3. Aaron Rodgers, GB	<u>Passing Yards</u> 19,553 17,597 17,037
Quarterback 1. Drew Brees, NO 2. Aaron Rodgers, GB 3. Philip Rivers, SD	<u>Passing TDs</u> 147 131 119
Quarterback 1. Aaron Rodgers, GB 2. Tom Brady, NE 3. Drew Brees, NO	Passer Rating 105.0 103.9 101.4
Quarterback 1. Philip Rivers, SD 2. Aaron Rodgers, GB 3. Tom Brady, NE	<u>Yards/Attempt</u> 8.43 8.29 8.11
Quarterback 1. Aaron Rodgers, GB 2. Drew Brees, NO 3. Philip Rivers, SD	25-yard passes 150 146 142



THIRD DOWN IS THE CHARM

QB **Aaron Rodgers** connected on 80-of-122 passes (65.6 percent) for 1,136 yards and nine TDs with two INTs on third down in 2011. His passer rating of 113.3 on third down ranked **No. 2 in the NFL**:

Quarterback	Third-Down Passer Rating
1. Drew Brees, NO	127.4
2. Aaron Rodgers, GB	113.3
3. Eli Manning, NYG	109.4

- ► Over the final seven games in 2010 (missed Week 15 at New England), Rodgers was No. 2 in the NFL with a 133.7 passer rating on third down, trailing only New England's Tom Brady (136.3) over that span.
- ▶In '09, Rodgers ranked No. 1 in the NFL in passer rating on third down at 133.5. No other quarterback in the league threw for as many yards (1,710) or touchdowns (14) on third down as Rodgers, and his passer rating was the best in the NFL since Kurt Warner's 137.3 rating in 1999 with St. Louis.
- ► In 62 career regular-season starts, Rodgers has posted a 100-plus passer rating on third down in 35 of those contests.
- ► A look at some of Rodgers' numbers on third down since 2009:

Quarterback 1. Aaron Rodgers, GB 2. Drew Brees, NO 3. Tom Brady, NE	Passer Rating 115.2 109.3 106.2
Quarterback 1. Drew Brees, NO 2t. Aaron Rodgers, GB 2t. Eli Manning, NYG	Passing TDs 41 34 34
Quarterback 1. Aaron Rodgers, GB 2. Eli Manning, NYG 3. Philip Rivers, SD	Yards/Attempt 9.31 8.62 8.60 * min. 100 attempts

COOL UNDER FIRE

Rodgers was one of the most effective passers in the league the past two seasons against the blitz, and that strong play continued in 2011.

- ►According to STATS LLC, Rodgers posted a career-high (min. 10 attempts) passer rating of 151.6 against the blitz (when a defender not lined up on the line of scrimmage rushes the QB, or more than four players rush the QB) in Week 1 vs. New Orleans.
- ▶Rodgers connected on 14-of-18 passes (77.8 percent) for 207 yards and two TDs against the Saints. The 151.6 rating topped his previous personal best of 130.4 at Minnesota on Nov. 21, 2010.
- ►The 151.6 rating was the third best by a Green Bay QB since 1993 (min. 10 attempts), according to STATS, trailing only Brett Favre's 158.3 rating at Oakland (Dec. 22, 2003) and his 155.9 rating at Carolina (Sept. 27, 1998).
- ► Rodgers posted a 155.8 rating in Week 5 at Atlanta (8-of-9, 168 yards, TD), but fell one attempt short of the required 10 attempts to qualify.
- ►In 2011, Rodgers ranked **No. 1 in the NFL** against the blitz with a 131.4 passer rating (85-of-125, 1,500 yards, 11 TDs, two INTs).

► A glance at where some of Rodgers' numbers against the blitz ranked in 2011 (according to STATS LLC, min. 100 attempts):

Quarterback 1. Aaron Rodgers, GB 2. Tom Brady, NE 3. Alex Smith, SF	Passer Rating 131.4 110.9 96.3
Quarterback1. Aaron Rodgers, GB2. Drew Brees, NO3. Tom Brady, NE	Completion Pct. 68.0 62.1 61.6
Quarterback 1. Aaron Rodgers, GB 2. Tom Brady, NE 3. Eli Manning, NYG	Yards/Attempt 12.00 9.25 8.82

► A look at the top blitz seasons in the NFL since 1993 (according to STATS):

Quarterback1. Peyton Manning, IND, 20042. Aaron Rodgers, GB, 20113. Steve Young, SF, 1994	Passer Rating 136.8 131.4 129.2
Quarterback 1. Aaron Rodgers, GB, 2011 2. Kurt Warner, STL, 1999 3. Drew Brees, NO, 2009	Yards/Attempt 12.00 9.83 9.74

► Rodgers ranks No. 1 in the league with a 114.7 passer rating against the blitz since 2009. He ranks No. 1 in yards per attempt (9.96) and No. 3 in TDs (33) over that span.

IN THE ZONE

In 2011, Rodgers ranked **No. 1 in the NFL** (min. 60 attempts) with a 107.0 passer rating in the red zone. He was tied for **No. 2 in the league** with 29 TD passes and threw just one interception all season (Week 14 vs. Oakland).

► A look at where Rodgers ranks among active quarterbacks (min. 150 attempts) in three red-zone categories **since 2008**:

<u>Quarterback</u>	Red-Zone Rating
1. Aaron Rodgers, GB	107.3
2. Peyton Manning, IND	105.6
3. Tom Brady, NE	100.5

Quarterback	Red-Zone TDs
1. Drew Brees, NO	96
2. Aaron Rodgers, GB	84
3. Philip Rivers, SD	74

Quarterback	Red-Zone Comp. Pct.
1. Aaron Rodgers, GB	62.3
2. Drew Brees, NO	61.5
3. Peyton Manning, IND	61.2

THE DOPE SHEET

CHIEFS AT PACKERS - PRESEASON WEEK 4

KEEPING THE CHAINS MOVING

2011 was the fifth straight season that the Packers finished in the top 10 on third down, one of only three teams in the league to do so over that span (New Orleans, New England).

► The Packers converted at a 48.1-percent clip on third down last season, good for No. 3 in the NFL:

<u>Team</u>	Third-Down Conversion Rate
1. New Orleans	56.7 (118-208)
2. San Diego	48.8 (103-211)
3. Green Bay	48.1 (91-189)
4. Pittsburgh	45.9 (90-196)
5. New England	45.9 (89-194)

► Last season's third-down percentage was the second-best mark posted by the Packers since the merger. Two of the top four seasons since 1970 have come under Head Coach **Mike McCarthy**:

Season	Third-Down Conversion Rate
1. 1995	49.1 (108-220)
2. 2011	48.1 (91-189)
3. 2004	47.3 (98-207)
4. 2009	47.0 (103-219)

▶The Packers' 51.6 conversion rate at Lambeau Field was the No. 2 rate at home in the NFL in 2011, and was the team's best mark at home the statistic began to be recorded in 1991, according to STATS LLC:

<u>Season</u> 1. 2011	Third-Down Conversion Rate 51.6 (49-95)
2. 1996	49.1 (56-114)
3. 2010	47.4 (46-97)
4. 2009	47.0 (54-115)

- ▶ On third-and-medium (4-6 yards), the Packers checked in at **No. 4 in the league** at 57.5 percent (23-of-40).
- ► Green Bay ranked **No. 2 in the NFL** on third-and-long (more than 6 yards) at 40.0 percent (36-of-90).
- ►Over the past 23 regular-season games, the Packers have converted at a 50-percent-or-better clip on third down in 13 of those contests (12-1 in those games).
- ►A look at where Green Bay's offense ranks in the NFL on third down since 2009:

<u>Team</u>	Third-Down Conversion Rate
1. New Orleans	50.2 (312-622)
2. San Diego	46.1 (278-603)
3. New England	45.9 (274-597)
4. Green Bay	45.5 (279-613)
5. Atlanta	44.4 (302-680)

FINDING FINLEY

Through the first four games of 2010, TE **Jermichael Finley** appeared poised to set franchise records for receptions and receiving yards by a tight end before he sustained a season-ending knee injury.

- ►In 2011, a healthy Finley played in every game for the first time in his career and picked up where he left off the previous season, ranking No. 3 on the team with 55 receptions and setting career highs with 767 receiving yards and eight TDs.
- ▶The reception total matched Finley's career high set in 2009, as he became the first TE in franchise history to post two seasons with 55-plus catches:

Tight End	Receptions
1. Paul Coffman, 1979	56
2t. Jermichael Finley, 2011	55
2t. Jermichael Finley, 2009	55

Finley's yardage total was good for No. 2 in franchise history among tight ends:

Tight End	Receiving Yards
1. Paul Coffman, 1983	814
2. Jermichael Finley, 2011	767
3. Paul Coffman, 1979	711

►With the eight TDs, Finley easily topped his career high (five in 2009) and ranked No. 3 among NFL tight ends last season:

Tight End	TD Catches
1. Rob Gronkowski, NE	17
2. Jimmy Graham, NO	11
3. Jermichael Finley, GB	8

► His TD total ranked No. 5 in single-season franchise history among TEs:

<u>Tight End</u>	TD Catches
1. Paul Coffman, 1983	11
2. Keith Jackson, 1996	10
3t. Paul Coffman, 1984	9
3t. Bubba Franks, 2001	9
5. Jermichael Finley, GB, 2011	8

- ▶Three of those scores came at Chicago in Week 3 as Finley **became**just the second tight end in franchise history to catch three
 TD passes in a game. He joined Keith Jackson, who accomplished the
 feat on Sept. 1, 1996, at Tampa Bay. Finley was the only tight end in the
 league with a three-TD game this season.
- ► Finley ranked No. 3 in receiving average among NFL tight ends in 2011 (min. 40 receptions):

Tight End	Rec. Avg.
1. Jared Cook, TEN	15.5
2. Rob Gronkowski, NE	14.7
3. Jermichael Finley, GB	13.9



DOWN THE MIDDLE

In 2011, his fifth year in the NFL, K **Mason Crosby** registered the finest season of his career.

- ► Crosby ranked No. 4 among kickers last season with 140 points and No. 3 in the league with 49 touchbacks. His 85.7 field goal percentage (24-of-28), a career-high, ranked No. 10 in the league.
- ► Crosby became only the **second player in franchise history** (Paul Hornung) and the **sixth player in NFL history** to register two or more seasons with 140-plus points:

Player 1. David Akers 2t. Mason Crosby 2t. Gino Cappelletti	140-Point Seasons 3 2 2
2t. Priest Holmes	2
2t. Paul Hornung 2t. Mike Vanderjagt	2 2

► Crosby joined Ryan Longwell (eight seasons) as the only players in franchise history to post five 100-point seasons. Crosby holds the top two scoring marks (no TDs) in team history:

<u>Player</u>	Most Points (No TDs)
1. Mason Crosby, 2007	141
2t. Mason Crosby, 2011	140
2t. Ryan Longwell, 2000	131

▶In 2011, Crosby broke Chris Jacke's franchise record for the most consecutive field goals made in the regular season. Dating back to Week 13 of 2010, Crosby made 23 consecutive FGs before his 29-yard attempt in Week 12 vs. Tampa Bay last season hit the right upright:

<u>Kicker</u>	Consecutive FGs Made
1. Mason Crosby, 2010-11	23
2. Chris Jacke, 1993	17
3. Chris Jacke, 1989-90	15

► Crosby set a franchise record for extra points made and posted the second-highest total by a kicker since the 1970 AFL-NFL merger:

<u>Kicker</u>	Extra Points Made
1. Stephen Gostkowski, NE, 2007	74
2. Mason Crosby, GB, 2011	68
3. Uwe von Schamann, MIA, 1984	66

- ► Crosby's 58-yard FG at Minnesota in Week 7 topped the previous franchise mark of 56 yards he set at Philadelphia in 2010 and earlier this season in Atlanta in Week 5.
- ► Crosby is the **only kicker in the NFL** with three field goals of 56-plus yards since 2010.
- ► With 649 career points (No. 5 in team history), Crosby set an NFL record for the most points scored by a player in his first five seasons in the league.

<u>Player</u>	Most Points (First 5 Season	s)
1. Mason Crosby, GB, 2	2007-11 649	
2. Chip Lohmiller, WAS, 198	88-92 625	
3. Nate Kaeding, SD, 2004-0	08 607	

MASTERFUL EFFORT

P **Tim Masthay** may have not had many opportunities to punt the ball in 2011, but he made the most of the chances he did get last season.

► Masthay set a **single-season franchise record** (min. 35 punts) with a gross punting average of 45.6 yards on the season:

<u>Player</u>	Punting Avg.
1. Tim Masthay, 2011	45.6
2. Craig Hentrich, 1997	45.0
3. Jerry Norton, 1963	44.7

► Masthay also set a franchise record for net punting average (since 1976). He now holds the top two marks in franchise history:

<u>Player</u>	Net Punting Avg.
1. Tim Masthay, 2011	38.56
2. Tim Masthay, 2010	37.65
3. Jon Ryan, 2007	37.60

- ▶ Over the final 10 games in 2011, Masthay posted a gross average of 48.1 yards and a net average of 43.6. He placed 19 of his 34 punts (55.9 percent) inside the 20-yard line over that span.
- ►At Kansas City in Week 15, Masthay posted career highs (min. four attempts) in gross average (53.4) and net average (46.2). He boomed a career-long 71-yard punt, the longest by a Packer since Jon Ryan's 72-yarder vs. Detroit on Dec. 30, 2007. The gross average ranks No. 4 in team annals and the net average checks in at No. 3 (since 1976).
- ▶In Week 13 at the N.Y. Giants, Masthay placed four punts inside the 20-yard line, the second straight week he had done so. He earned NFC Special Teams Player of the Week honors for the performance against New York, the second straight season he won the award after an outing at MetLife Stadium (Week 8 at N.Y. Jets in 2010).
- ► Masthay became the first Green Bay punter to post four punts inside the 20-yard line in consecutive games since the statistic began to be recorded in 1976.
- ►In Week 7 at Minnesota, Masthay only punted three times, but he registered a gross average of 59.3 and a net average of 55.3.
- ►His 59.3-yard gross average was the best by a Green Bay punter with three or more attempts since Don Chandler registered a 59.7-yard average on three punts vs. San Francisco on Oct. 10, 1965.
- ► Masthay's 55.3-yard net average at Minnesota in Week 7 was the **best by a Packers punter** with three or more attempts since the NFL began tracking net punting average in 1976. It was also the third best by an NFL punter in a game (min. three attempts) since 1976.
- ► Masthay recorded a punt of 65 yards or more in Weeks 6 and 7. He was the first Green Bay punter to accomplish that feat in back-to-back games since Chandler did so in 1965.
- ▶The Packers punted just 55 times last season. That was the franchise record for the fewest punts by Green Bay since the NFL went to a 16-game schedule in 1978, besting the previous mark of 62 punts in 2007.
- ▶Green Bay ranked No. 3 in the league in fewest punts last season behind only New Orleans and San Diego (47 punts each).

DYNAMIC DEBUT

Rookie WR **Randall Cobb** made a splash in his pro debut vs. New Orleans with a 108-yard kickoff return for a TD that matched the NFL record, and he continued that production throughout his rookie season.

▶In 2011, Cobb checked in among the league leaders in both kickoff returns and punt returns. He ranked No. 1 in kickoff return average and No. 2 in punt return average among NFL rookies:

<u>Player</u>	Kickoff Return Avg.
1. Joe McKnight, NYJ	31.6
2. Randall Cobb, GB	27.7
3. Ted Ginn Jr., SF	27.6

Player 1. Devin Hester, CHI 2. Patrick Peterson, ARI 3. Javier Arenas, KC 4. Ted Ginn Jr., SF	Punt Return Avg. 16.2 15.9 12.8 12.3
5. Davone Bess, MIA	11.9
 Joshua Cribbs, CLE Randall Cobb, GB 	11.4 11.3

► Cobb's kickoff return average ranked No. 3 in franchise history for players with 25 or more returns in a season:

<u>Player</u>	Kickoff Return Avg.
1. Dave Hampton, 1971	28.6
2. Al Carmichael, 1956	28.1
3. Randall Cobb, 2011	27.7

- ► Cobb set a rookie franchise record with 941 kickoff return yards last season. That bested the previous mark held by Charles Wilson (798 yards in 1990).
- ▶ Cobb posted an 80-yard punt return for a TD vs. Minnesota in Week 10, becoming the first rookie in team history to post a punt return for a TD and a kickoff return for a TD in the same season. He also became the first player in team history and the first NFL rookie since the merger to register a 100-yard kickoff return and an 80-yard punt return in the same season.
- ► Cobb added a 55-yard kickoff return in the third quarter against the Vikings to become the first Packer since Travis Williams (at Pittsburgh, Nov. 2, 1969) to post an 80-yard PR and a 55-yard KR in the same game.
- ▶ Cobb tied for No. 3 in the league last season in total kick return TDs:

<u>Player</u>	Total Kick Return TDs
 Patrick Peterson, ARI 	4 (4 PR, 0 KR)
2. Devin Hester, CHI	3 (2 PR, 1 KR)
3t. Randall Cobb, GB	2 (1 PR, 1 KR)
3t. Ted Ginn Jr., SF	2 (1 PR, 1 KR)

- ► According to the Elias Sports Bureau, Cobb became just the **second**NFL player to register a touchdown reception and a kickoff return for a score in his pro debut, joining Detroit's Bill Bowman (9-yard reception, 100-yard kickoff return, vs. Chicago on Sept. 26, 1954).
- ► Cobb also joined Williams and Robert Brooks as the only players in franchise history to register a receiving touchdown, a punt return for a TD and a kickoff return for a score in the same season.

GOOD START

Cobb's return skills, combined with efficient blocking on kickoff returns, helped Green Bay finish among the league leaders in starting field position after kickoffs in 2011.

▶The Packers finished **No. 4 in the NFL** in the category last season, the team's highest ranking since 1998 when they finished No. 2 in the league (according to STATS LLC):

<u>Team</u>	Avg. Starting Position After KO
1. N.Y. Jets	26.1
2. Cleveland	24.5
Minnesota	24.5
4. Green Bay	24.3
San Francisco	23.9

► That included three returns across the 50-yard line, which was tied for No. 3 in the league:

<u>Team</u>	Returns Across Midfield
1t. Chicago	4
1t. Minnesota	4
3t. Green Bay	3
3t. N.Y. Jets	3
3t. San Francisco	3

PROTECT AND SERVE

Green Bay's offensive line finished in the top 10 last season in the New York Life Protection Index, a formula created by STATS LLC to measure a team's efficiency in pass protection. It marked the Packers' first top-10 finish since 2007 (No. 6).

►While the New York Life Protection Index is calculated using a proprietary formula, the fundamentals are comprised of the length of a team's pass attempts combined with penalties by offensive linemen, sacks allowed, and quarterback hurries and knockdowns:

<u>Team</u>	N.Y. Life Protection Index
1. New Orleans	88.0
2. Tennessee	77.9
3. Detroit	77.2
4. Buffalo	77.2
5. San Diego	76.9
6. Atlanta	76.2
7. New England	75.3
8. N.Y. Giants	73.6
9. Green Bay	70.8
10. Cincinnati	67.6

►The Packers' line was flagged for just seven holding penalties in 2011, which was tied for the second fewest in the league and the fewest by a Green Bay line since 2001 (three holding penalties):

<u>Team</u>	Holding Penalties
1. San Francisco	6
2t. Green Bay	7
2t. Arizona	7
4. St. Louis	8



PRODUCTION APLENTY INSIDE THE 20

Green Bay had one of the best red-zone offenses in the league in 2010, and the Packers were even more efficient in that area last season.

► In 2011, the Packers ranked **No. 1 in the NFC** and **No. 3 in the NFL** in red-zone efficiency:

<u>Team</u>	Red-Zone TD Efficiency
1. N.Y. Jets	65.5
2. New England	65.3
3. Green Bay	65.2

- ► In their final nine regular-season games last season, the Packers scored TDs on 27-of-38 trips inside the 20-yard line (71.1 percent).
- ► Green Bay scored points on 62 of its 66 red-zone trips in 2011:

<u>Team</u> 1. Green Bay	Red-Zone Scoring Efficiency 93.9
2. Detroit	93.1
3. San Francisco	92.6

- ► Last season marked the fourth straight top-10 finish in the category for the Packers. In 2010, Green Bay checked in at No. 6 in the NFL at 60.4. The team finished No. 9 in 2009 (54.8) and No. 6 in 2008 (60.4).
- ► Green Bay was one of only two teams in the NFL (Tennessee) to finish in the top 10 in red-zone efficiency each year from 2009-11.
- ▶ Of the Packers' five best TD-efficiency marks in the red zone since 1995, three have come under Head Coach Mike McCarthy:

<u>Season</u>	Red-Zone TD Efficiency
1. 1995	66.67 (40-60)
2. 2004	65.38 (34-52)
3. 2011	65.15 (43-66)
4. 2008	60.42 (29-48)
5. 2010	60.38 (32-53)

OUTSIDE THE ZONE

In addition to their red-zone success in 2011, the Packers also displayed a high level of production outside that area.

► Last season, the Packers ranked **No. 1 in the league** in scoring outside the red zone:

<u>Team</u>	Points Outside Red Zone
1. Green Bay	154
2. New Orleans	149
3. San Diego	137

- ▶In 2010, the Packers were tied for No. 14 in the league with 100 points outside the red zone on the season. Green Bay's best mark since 1995 prior to this season came in 2007, when the team scored 150 points outside the red zone.
- ► Green Bay **led the league** in touchdowns outside the red zone in 2011:

<u>Team</u>	TDs Outside Red Zone
1. Green Bay	20
2. New Orleans	18
3t. Four teams	14

FEW FLAGS ON THE FIELD

One area of emphasis for the Packers last season was reducing penalties, and that focus continued to pay dividends in 2011.

►The Packers tied for the league lead last season for fewest penalties and ranked No. 2 in the NFL in fewest penalty yards:

<u>Team</u>	<u>Penalties</u>
1t. Green Bay	76
1t. Indianapolis	76
3. Jacksonville	77

<u>Team</u>	Penalty Yards
1. Indianapolis	549
2. Green Bay	591
3. Jacksonville	680

▶Both totals set 16-game franchise records:

<u>Season</u>	<u>Penalties</u>
1. 2011	76
2. 2010	78
3t. 1983, 2001	80

<u>Season</u>	Penalty Yards
1. 2011	591
2. 1995	604
3. 2001	633

- ► Green Bay's defense ranked **No. 1 in the league** in fewest penalty yards (185) and the offense ranked **No. 4 in the NFL** in fewest penalty yards (308) in 2011, according to STATS LLC.
- ► The Packers were not whistled for a penalty vs. Chicago in Week 16 last season, the first time they had accomplished that feat since Nov. 25, 1990, vs. Tampa Bay in Milwaukee.
- ►While Green Bay was penalized just 76 times on the season, its opponents were flagged for 122 penalties in 2011, the most by the Packers' opponents in a season since 1984 (145 penalties).
- ►The penalty differential of 46 last season led the league and was the highest in franchise history (since 1941):

<u>Season</u> 1. 2011	Penalty Differential 46 (76-122)
2. 1984	35 (110-145)
3. 1974	33 (55-88)

► A look at where the Packers rank in the NFL since 2010:

<u>Team</u>	Penalties
1. Atlanta	151
2. Green Bay	154
3. Indianapolis	155

<u>Team</u>	Penalty Yards
1. Green Bay	1,208
2. Indianapolis	1,258
3. Jacksonville	1,355

THE PRODUCTION CONTINUES

DB **Charles Woodson** enjoyed the finest season of his career in 2009, his first year in the 3-4 scheme, and has continued to make his presence felt ever since.

▶In 2011, Woodson **tied for the NFL lead** with seven interceptions. It marked the second time in three seasons (2009) that he has shared the league lead:

<u>Player</u> 1t. Charles Woodson, GB	Interceptions 7
1t. Kyle Arrington, NE	7
1t. Eric Weddle, SD	7
4t. Four players	6

- ►It was Woodson's fourth season with seven-plus INTs as a Packer. He joined Bobby Dillon as the only players in franchise history to accomplish that feat and is the only NFL player to have four seven-plus INT seasons since 2006.
- ►In the Week 7 win at Minnesota, he intercepted QB Christian Ponder two times on the afternoon, Woodson's sixth multi-INT game in a Green Bay uniform.

<u>Player</u>	Multi-INT Games
1. Bobby Dillon, 1952-59	12
2. Don Hutson, 1935-45	8
3. Herb Adderley, 1961-69	7
4t. Charles Woodson, 2006-11	6
4t. LeRoy Butler, 1990-2001	6

▶In the Week 4 win over Denver, Woodson picked off QB Kyle Orton and returned the interception 30 yards for a TD, his 11th career INT return for a TD to move into a tie for the **No. 2 spot in NFL history**:

<u>Player</u>	Interception TDs
1. Rod Woodson, 1987-2003	12
2t. Charles Woodson, 1998-2011	11
2t. Darren Sharper, 1997-2010	11

►The INT for a score against Denver gave Woodson 12 defensive scores for his career, which ties him for No. 3 in NFL annals:

<u>Player</u>	Defensive TDs
1t. Rod Woodson, 1987-2003	13 (12 INT, 1 FR)
1t. Darren Sharper, 1997-2010	13 (11 INT, 2 FR)
3t. Charles Woodson, 1998-2011	12 (11 INT, 1 FR)
3t. Aeneas Williams, 1991-2004	12 (9 INT, 3 FR)

- ►Woodson has now returned an INT for a touchdown in six straight seasons (2006-11), becoming the first player in NFL history to do so. No other NFL player has accomplished the feat in more than four consecutive seasons.
- ► Woodson's nine interceptions for TDs from 2006-11 ranked No. 1 in the league over that span, more than double the total of the nine players that tied for the No. 2 spot with four each.
- ► Woodson's nine interception TDs over the past six seasons (2006-11) are tied for the most by a player over a six-year period in NFL history, matching the mark of Houston Oilers safety Ken Houston (1967-72).

- ► With his first INT for a TD coming in his rookie season of 1998, the time from Woodson's first INT-TD to his most recent spans 14 seasons (1998-2011). That ranks tied for No. 3 in NFL history behind only Rod Woodson (1987-2002) and Deion Sanders (1990-2004), according to the Elias Sports Bureau.
- ► His INT return for a score against the Broncos was his ninth career with the Packers, further extending his franchise record. Adderley ranks No. 2 in team annals (seven, 1961-69).
- ▶It was also Woodson's 10th defensive TD (nine INTs, one fumble return) in a Green Bay uniform, which further extended his franchise mark.
- ►He led the Packers with a career-high five forced fumbles in 2010. He was the only defensive back in the NFL to register four forced fumbles each season in 2009 and 2010.
- ► Woodson is the only Packers defensive back since 1994 to record four forced fumbles in a season, and he has done it twice.
- ► Woodson achieved the highest individual honor bestowed upon a defensive player, taking home *The Associated Press* Defensive Player of the Year award in 2009.
- ► Woodson's INT return for a TD in Week 4 of 2010 against the Lions was the third straight year that he had returned an INT for a TD against Detroit. He became the **first player in NFL history** to return an interception for a TD in three consecutive seasons against the same team.
- ► Woodson registered two sacks in 2011, his fourth straight season with two-plus sacks. He is the **first defensive back in franchise history** (since 1982) to accomplish that feat.
- ►In 2009, Woodson became the fourth player in NFL history since sacks became an official statistic to record at least nine interceptions and two sacks in a single season.
- ▶ There's no doubt Woodson's career has undergone a revitalization since coming to Green Bay. He now has 54 career interceptions, which is second among active NFL players. Of his interceptions, 37 have come in 93 games with Green Bay. In 106 games with the Raiders, he had 17.
- ► A look at where Woodson ranks in several categories since 2008:

Player 1. Charles Woodson, GB 2t. Ed Reed, BAL 2t. Asante Samuel, ATL	Interceptions 25 23 23
Player 1. Charles Woodson, GB 2t. Four players	Interception TDs 7 4
Player 1. Ed Reed, BAL 2. Charles Woodson, GB 3. Tramon Williams, GB	INT Return Yards 583 459 351
Defensive Back 1. Roman Harper, NO 2. Charles Woodson, GB 3. Two players	<u>Sacks</u> 12.0 9.0 7.0
Defensive Back 1. Charles Tillman, CHI 2t. Charles Woodson, GB 2t. Oshiomogho Atogwe, PHI 2t. Bernard Pollard, BAL 2t. Roman Harper, NO	Forced Fumbles 17 11 11 11 11



PICKING PACK

In 2011, the Packers led the league in interceptions for the second time in the past three seasons (2009), registering eight more picks than the No. 2 teams:

<u>Team</u>	Interceptions
1. Green Bay	31
2t. New England, San Francisco	23
4. Seattle	22

<u>Team</u>	Interception TDs
1. Detroit	5
2t. Green Bay, three other teams	4

<u>Team</u>	INT Return Yards
1. Green Bay	468
2. Seattle	462
3. Detroit	458

► Green Bay's interception total in 2011 was the best by the team since the 1970 AFL-NFL merger and the most since the Packers also recorded 31 INTs in 1962. A look at the best team totals since 1970:

<u>Season</u>	<u>Interceptions</u>
1. 2011	31
2t. 1981	30
2t. 2009	30

- ▶The Packers' 85 INTs from 2009-11 were the most by the team over a three-year span since they posted 95 INTs from 1943-45. The last NFL team to record more over a three-year span was Minnesota and San Francisco in 1986, who each posted 86 INTs from 1986-88.
- ►The Packers have finished in the top six in the league in INTs every season under Head Coach **Mike McCarthy** (2006-11).
- ► Green Bay was the **only team in the league** to have six players with three or more interceptions in 2011. The last time the Packers had six or more players each post three-plus INTs was 1981 (seven players).
- ▶The Packers' two INTs for touchdowns in Week 9 at San Diego gave them three for the season, their franchise-record fourth straight season recording at least three interception returns for TDs. The last NFL team to register four straight seasons with at least three INT returns for TDs was the Los Angeles Rams from 1983-86.
- ► The Packers' 1,948 INT return yards since 2008 are the most by an NFL team over a four-year period since the merger. A look at where Green Bay ranks in several categories since 2008:

<u>Team</u> 1. Green Bay 2. Baltimore 3. New England	Interceptions 107 82 80
<u>Team</u> 1. Green Bay 2t. Baltimore, Buffalo, Tampa Bay	Interception TDs 16 11
Team 1. Green Bay 2. Baltimore 3. Tampa Bay	INT Return Yardage 1,948 1,287 1,205

KEEPING THEM OUT

Since 2010, the Packers have been one of the best defenses in the league when it comes to keeping their opponents out of the end zone.

- ▶The Packers rank **No. 2 in the league** in scoring defense in 2010, allowing the opposition an average of just 15.0 points per game, as they trailed only Pittsburgh (14.5) in the category. In 2011, Green Bay ranked No. 19 in the NFL in scoring defense (22.4).
- ► Since 2010, Green Bay ranks **No. 4 in the league** in scoring defense at 18.7 points per game:

<u>Team</u> 1. Pittsburgh	Points Allowed Per Game 14.3
2. Baltimore	16.8
3. San Francisco	18.0
4. Green Bay	18.7
5. Chicago	19.6

STIFLING SIGNAL-CALLERS

Over the past two seasons, Green Bay's defense has been one of the best in the league in opponent passer rating.

► Since 2010, opposing quarterbacks have completed 686-of-1,164 passes for 7,903 yards and 45 touchdowns with 55 interceptions against the Packers. The 74.6 passer rating registered by opposing signal-callers ranks **No. 4 in the NFL** since 2010:

<u>Team</u>	Oppponent Passer Rating
1. Pittsburgh	72.4
2. Baltimore	72.8
3. N.Y. Jets	73.4
4. Green Bay	74.6
5. Chicago	76.9

- ►In 2011, oppposing quarterbacks recorded a passer rating of 80.6 against the Packers, which ranked No. 10 in the league.
- ►With the opponent passer rating of 80.6 and Green Bay's offensive passer rating of 122.6, the Packers ranked **No. 1 in the league** in passer-rating differential last season:

<u>Team</u>	Passer-Rating Differential
1. Green Bay	42.0 (122.6-80.6)
2. New Orleans	24.1 (110.5-86.4)
3. Houston	23.7 (92.7-69.0)

► The Packers' passer-rating differential in 2011 was the best mark posted by the team since the 1970 AFL-NFL merger:

<u>Season</u> 1. 2011	Passer-Rating Differential 42.0 (122.6-80.6)
2. 1996	40.3 (95.7-55.4)
3. 2009	33.0 (101.8-68.8)

► Green Bay had a higher passer rating than its opponent in **15 of 16** regular-season games in 2011.

THE DOPE SHEET (YET)

CHIEFS AT PACKERS - PRESEASON WEEK 4

MAKING THEM PAY AFTER TAKING IT AWAY

The Packers were once again one of the most productive teams in the league from when it came to converting turnovers into points.

▶In 2011, Green Bay ranked No. 5 in the NFL in takeaway points.

<u>Team</u>	Takeaway Points
1. Detroit	139
2. Buffalo	127
3. New England	126
4. Houston	119
5. Green Bay	118

- ▶It marked the **fourth straight top-five finish for the Packers**, the only team in the league to do so from 2008-11.
- ► Since 2008, the Packers have scored 494 points off of takeaways, the **most in the NFL** over that span.
- ► The Packers have been productive at Lambeau Field, having scored points off a turnover in 21 of their last 26 home games.
- ► The Packers either won the turnover battle or came out even in the category in every game last season. They were the only team in the NFL to accomplish that feat in 2011.
- ► Green Bay ranked No. 2 in the league last season with a plus-24 turnover differential.

gin (2011)
28
24
7
1

<u>Team</u>	Turnover Margin (Since 2006)
1. New England	plus-76
2. Green Bay	plus-69
3. San Diego	plus-36

►The Packers' plus-24 turnover differential in 2011 was tied for No. 2 in franchise history. Two of the top five ratios have come under Head Coach Mike McCarthy:

<u>Season</u>	Turnover Margin (2011)
1, 1943	plus-26
2t. 2011	plus-24
2t. 1941	plus-24
2t. 1965	plus-24
2t. 2009	plus-24

- ► The Packers have posted at least three INTs for TDs in each of the last four seasons. That is the first time in franchise history that Green Bay has accomplished that feat. The Packers have posted at least three INTs for TDs in five of six seasons under McCarthy.
- ▶ During McCarthy's tenure, the Packers have a 48-6 (.889) regular-season record when they come out ahead in the game in turnover ratio, and a 6-20 (.231) mark when they lose the takeaway battle. Under McCarthy, Green Bay is 27-3 (.900) when its turnover margin is plus-2 or better.

Turnover Margin	GB Record Since 2006
minus-3 or worse	0-2 (.000)
minus-2	1-7 (.125)
minus-1	5-11 (.313)
even	9-7 (.563)
plus-1	21-3 (.875)
plus-2	12-1 (.923)
plus-3 or more	15-2 (.882)

► Green Bay was tied for No. 1 in the league last season in total takeaways:

<u>Team</u>	Total Takeaways
1t. Green Bay	38
1t. San Francisco	38
3t. Detroit, New England	34

<u>Team</u> 1. Green Bay	Total Takeaways Since 2008
2. Chicago	126
3. Philadelphia	125

FINISHING DRIVES

Green Bay was one of the most efficient teams in the league in goal-to-go situations in 2011, finishing tied for No. 1 in the league in the category:

<u>Team</u> 1t. Green Bay	Goal-to-Go TD Efficiency 80.0 (28-35)
1t. N.Y. Jets	80.0 (24-30)
3. New Orleans	78.4 (29-37)
4. Carolina	77.8 (21-27)
5. Oakland	77.3 (17-22)

►The Packers' goal-to-go percentage last season was the third-best mark posted by the team since 1995, according to STATS LLC:

<u>Season</u>	Goal-to-Go TD Efficiency
1. 1996	81.5 (22-27)
2. 2003	80.8 (21-26)
3. 2011	80.0 (24-30)

▶Green Bay averaged 6.03 points in goal-to-go situations in 2011, good for No. 2 in the NFL:

Team 1. Carolina 2. Green Bay 3. Detroit	Goal-to-Go Average Pts. 6.04 6.03 6.00
3. Detroit 4. New Orleans 5. Tennessee	6.00 5.97 5.90

► A look at Green Bay's best scoring marks since 1995:

<u>Season</u>	Goal-to-Go Average Pts.
1. 1996	6.11
2. 2003	6.04
3. 2011	6.03





NOT IN A GIVING MOOD

The Packers have always prided themselves on their ability to take care of the football, an emphasis that has helped place them among the league leaders once again last season.

▶In 2011, the Packers ranked No. 2 in the league in the category:

<u>Team</u> 1. San Francisco	Total Giveaways (2011)	
2. Green Bay	14	
3. New England	17	

►The 14 giveaways marked a single-season franchise record:

<u>Season</u> 1. 2011	<u>Total Giveaways</u> 14
2. 2009	16
3. 1972	19

▶The Packers tied a franchise record for the fewest fumbles lost:

<u>Season</u> 1t. 2011	<u>Fumbles Lost</u> 6
1t. 1943	6
1t. 1995	6

► Since '09, Green Bay has turned the ball over just 52 times, which ranks No. 2 in the NFL over that span:

<u>Team</u>	Total Giveaways Since 2009	
1. New England	49	
2. Green Bay	52	
3. San Francisco	57	

- ► The Packers' 52 giveaways since 2009 are the fewest over a three-year span in franchise history, besting the previous mark of 59 from 2008-10.
- ► When the Packers have turned the ball over the past two seasons, the defense helped limit opponent scoring following those giveaways.
- ▶In 2011, Green Bay ranked No. 4 in the NFL in giveaway points allowed:

<u>Team</u>	Giveaway Points (2011)
1. San Francisco	26
3. New England	47
3. Seattle	51
4. Green Bay	55
5t. New Orleans, Tennesse	e 63

► Since 2010, Green Bay ranks No. 3 in the league in fewest points allowed off of giveaways:

<u>Team</u>	Giveaway Points (Since 2010)	
1. New England	71	
2. San Francisco	85	
3. Green Bay	94	

- ► Since taking over as the starting quarterback in 2008, **Aaron Rodgers** hasn't thrown an interception in 35 regular-season games. In those contests, the Packers have a 28-7 (.800) record.
- ▶If the Packers don't commit a turnover, they're almost guaranteed to win. They are 48-5 (.906) regular-season games playing turnover-free football since a loss at Dallas, Nov. 18, 1996. Green Bay's only losses in such games during that stretch came three times against Minnesota, twice in Minneapolis (2005, '08) and once at home (2009), in Week 15 of 2009 at Pittsburgh, and in Week 15 last season at Kansas City.

Giveaways in game	GB Record Since 2006
None	23-4 (.852)
One	20-8 (.714)
Two	14-11 (.560)
Three-plus	5-10 (.333)

SUCCESS IN THE DIVISION

Green Bay's 45-41 victory over Detroit in the season finale gave the Packers a perfect 6-0 mark in divisional games last season.

- ► It marked the first time that the Packers had posted an undefeated record in their division since the NFL went to a divisional format in 1967.
- ► Green Bay became the first team to sweep the NFC North/Central since the 1987 Chicago Bears (7-0).
- ► The Packers have a 27-9 (.750) regular-season record against NFC North opponents under Head Coach **Mike McCarthy**, a divisional record that ranks **No. 2 in the NFL** over that span:

Team 1. New England	<u>W-L Record</u> 28-8-0	<u>Pct.</u> .778
2. Green Bay	27-9-0	.750
3. San Diego	26-10-0	.722
4. Pittsburgh	25-11-0	.694
5. Indianapolis	24-12-0	.667

► Green Bay has won 15 of 18 NFC North games at Lambeau Field under McCarthy, which is tied for the No. 1 divisional home mark in the league since 2006:

<u>Team</u> 1t. Green Bay	W-L Record 15-3-0	<u>Pct.</u> .824
1t. Indianapolis	15-3-0	.824
1t. New England	15-3-0	.813
4t. Several teams	13-5-0	.722

►The Packers have posted a winning record in their division every season under McCarthy. Green Bay and New England are the only teams in the league to accomplish that feat each season from 2006-11.

MATTHEWS MAKES HIS WAY TO THE QUARTERBACK

LB **Clay Matthews** has been one of the most productive players in the NFL since he entered the league in 2009 when it comes to getting after the quarterback.

- ► Matthews has registered 29.5 sacks since 2009, which is tied for No. 9 in the league over that span.
- ► Matthews' six sacks in 2011 led the team. He has paced the defense in sacks each of his first three seasons (2009-11) in Green Bay.
- ►While Matthews didn't rank among the league leaders in sacks last season, he continued to provide consistent pressure on opposing signal-callers.
- ► According to STATS LLC, Matthews ranked No. 4 in the league in combined quarterback knockdowns and hurries last season:

<u>Player</u>	QB Knockdowns/Hurries
1. Cameron Wake, MIA	43.5 (26.5/17.0)
2. DeMarcus Ware, DAL	40.5 (29.5/11.0)
3. Tamba Hali, KC	39.5 (24.5/15.0)
4. Clay Matthews, GB	38.5 (24.0/14.5)
5t. Jared Allen, MIN	37.5 (34.5/3.0)
5t. Jason Babin, PHI	37.5 (29.0/8.5)
5t. Jason Pierre-Paul, NYG	37.5 (30.5/7.0)

- ► When Matthews intercepted Giants QB Eli Manning at New York in Week 13 and returned the pick 38 yards for a score, it marked the third straight season that he had scored a defensive TD.
- ▶ By doing so, Matthews became the **first player in franchise history** to score a defensive TD (interception or fumble return) in each of his first three seasons in the league.
- ► Matthews was one of only two NFL linebackers (Miami LB Kevin Burnett) to record an interception for a score each of the past two seasons.
- ► Matthews posted a career-high three interceptions in 2011. It was tied for the most in a season by a Green Bay linebacker since 1984.
- ► Matthews was named to his third straight Pro Bowl last season, becoming the first Packer since RB John Brockington (1971-73) to earn Pro Bowl recognition in each of his first three seasons in the league.
- ► He received first-team All-Pro honors from *The Associated Press* in 2010, the first Packer LB to earn that recognition since Tim Harris in 1989. Matthews finished second to only Pittsburgh S Troy Polamalu in the *AP* Defensive Player of the Year voting a season ago.
- ► With a sack of QB Jon Kitna in the second quarter in Week 9 of 2010, Matthews became the first Packer since the stat became official in 1982 to register a double-digit sack total in each of his first two seasons in the NFL.
- ► According to the Elias Sports Bureau, Matthews became the **first NFL**player since sacks became an official statistic in 1982 to register

 double-digit sacks and a defensive TD in each of his first two seasons
 in the NFI
- ▶ With two sacks of Falcons QB Matt Ryan in the Divisional contest in 2010, Matthews became the **first player in team history** (since 1982) to post at least one sack in each of his first three career postseason games. With 4.5 career sacks in the postseason, Matthews already ranks No. 2 in team playoff annals behind only DE Reggie White (eight).
- ► Matthews' 3.5 sacks in the 2010 playoffs were the most in franchise history (since 1982) in a single postseason.

- ► Matthews has posted two or more sacks in a game six times in his career. Five of those two-sack games came in Matthews' first 18 games in a Packers uniform, breaking White's franchise mark of four in his first 18 games with Green Bay (1993-94).
- ▶ In 2009, Matthews set a Packers rookie record with 10 sacks on his way to earning Pro Bowl honors, the first Green Bay rookie to be named to the all-star game since Hall of Fame WR James Lofton in 1978.
- ► Matthews tied the top mark in team history (since 1982) for the most sacks by a Packer in his first three seasons in the NFL:

<u>Player</u> 1t. Clay Matthews, 2009-11	Sacks 29.5	
1t. Tony Bennett, 1990-92	29.5	
3. Tim Harris, 1986-88	28.5	
4. Kabeer Gbaja-Biamila, 2000-02	27.0	

► A look at where Matthews' sack total in his first 20 pro games ranked in NFL history (since 1982):

<u>Player</u>	<u>Sacks</u>	
1. Clay Matthews, GB	17.0	
2t. Leslie O'Neal, SD	16.5	
2t. John Abraham, NYJ	16.5	

SHARING THE SCORING

When three different Packers scored their first touchdowns of the 2011 season in Week 14 vs. Oakland, it brought Green Bay's total number of players with a TD on the season to 19.

►With 19 players scoring TDs last season, the Packers set a singleseason franchise record:

<u>Season</u>	Players Scoring TD
1. 2011	19
2. 2008	18
3t. 1931, 1990, 1996, 1998. 20	002 15

- ► Green Bay's total was two shy of the single-season NFL record of 21, a number posted by several teams, most recently by New England in 2007.
- ► Six Green Bay players scored at least six TDs last season, as the Packers were one of only two teams (New Orleans) in the league to accomplish that feat in 2011.
- ►It marked the first time in franchise history that the Packers had six players with six or more touchdowns each.
- ► The Packers checked in at No. 1 in the league in 2011 with the 19 different players having scored TDs:

<u>Team</u>	Players Scoring TD
1. Green Bay	19
2. Chicago	17
3t. Buffalo, Tennessee	16

A LOOK AT THE SCHEDULE

The Green Bay Packers' 92nd NFL regular-season schedule – headlined by five prime-time games (three against 2011 playoff teams) – was released in mid-April by the National Football League.

- ► The five prime-time games (subject to flexible scheduling) would be a franchise record, topping the previous mark of four contests on several occasions, most recently in 2010 and 2011. Since 2009, the Packers are 8-3 (.727) in prime-time contests.
- ► For the sixth time in seven seasons under Head Coach **Mike McCarthy**, the Packers will open the season at home, this year against San Francisco on Sunday, Sept. 9, in a matchup of the top two teams in the NFC in 2011. It marks only the second time in franchise history that Green Bay has opened the season against the 49ers (1976).
- ► The Packers will then stay at home on a short week to host Chicago in a Thursday night contest, Green Bay's third-ever game on NFL Network and its first since it traveled to Dallas in Week 13 of 2007. This will be the seventh straight season that the Packers and the Bears will square off in prime time.
- ▶ Green Bay will travel to Seattle for its first road contest of the season, one that begins a stretch of four road games in five weeks. It is the Packers' lone game of the season on ESPN's *Monday Night Football*. 2012 marks the 20th consecutive season (1993-2012) that Green Bay has appeared on *MNF*, the NFL's second-longest streak (Denver, 21).
- ► The Packers will host New Orleans in Week 4 in a matchup of the two highest-scoring teams in the league in 2011. Both teams have finished in the top 10 in total offense every season since 2006, the only teams in the NFL to accomplish the feat over that span.
- ► Starting with a trip to Indianapolis in Week 5, Green Bay will play on the road for three straight games (also at Houston and St. Louis), the first time the Packers have had three consecutive road games since the 1998 season (Weeks 10-12). All three contests could be indoors (Indianapolis and Houston have retractable-roof stadiums).
- ► Green Bay returns home for back-to-back games at Lambeau Field (Jacksonville and Arizona) before its Week 10 bye. The Packers come out of their open week with back-to-back road contests against a pair of 2011 playoff teams (Detroit and N.Y. Giants), the second straight season they have played those teams on the road in consecutive weeks.
- ► Under McCarthy, the team has won five of six games immediately after the bye week and 12 of its last 16 after the week off dating back further.
- ▶ Overall, the Packers are 38-20 (.655) after the bye under McCarthy, and since 2000, the team is 69-37 (.651) following the week off.
- ► The Packers wrap up the regular season with three of five games in December in front of the home crowd, including divisional matchups against Minnesota and Detroit at Lambeau Field in Weeks 13-14.
- ► Four of Green Bay's final five games and five of its last seven will come against NFC North foes, capped off with the season finale at Minnesota.
- ▶It is the sixth time in seven seasons under McCarthy that the Packers have finished the regular season with a divisional matchup (5-0 in season finales vs. the NFC North since 2006).
- ► The Packers could play up to five games indoors (Indianapolis, Houston, St. Louis, Detroit, Minnesota), which would be the most in a season in franchise history (four games in 1987, 1992, 1996, 2004, 2009).
- ► Since 2006, the Packers have a 13-5 mark indoors during the regular season, a .722 winning percentage that ranks No. 1 in the NFL (min. eight games).
- ► Fourteen games are slated for Sunday this season, including each of the final 13 contests, with one Thursday night game and one Monday night contest. Nine games are scheduled for noon (CT) starts with two games currently slated for 3:25 p.m. (CT).
- ▶ The Packers have six games on the schedule against 2011 playoff

teams, beginning right away in Week 1 vs. San Francisco. The other matchups come against New Orleans (Week 4), Houston (Week 6), Detroit (Weeks 11 and 14) and the N.Y. Giants (Week 12).

STARTING AND CLOSING

Green Bay was efficient starting games in 2011, scoring 59 points on game-opening drives. That total ranked **No. 1 in the NFL** and more than doubled the Packers' 23-point output in 2010:

<u>Team</u>	Points On First Possession
1. Green Bay	59
2. Houston	58
3. Atlanta	51

- ▶Green Bay's 59-point total was the best posted by the Packers since STATS LLC began recording the statistic in 1995. It was the best mark in the league since New England registered 71 points on game-opening drives in 2007.
- ► The Packers posted 58 points in the final two minutes of the first half last season. That easily topped Green Bay's season total of 31 points in 2010 and was the best by the team since 64 points in 2002:

<u>Team</u>	Points In Final Two Min./1st Half
1. Philadelphia	61
2. Green Bay	58
2. Oakland	56

2011 RESULTS PRESEASON Opponent Date Time at Cleveland Browns L, 17-27 (57,077) Sat., Aug. 13 Fri., Aug. 19 ARIZONA CARDINALS (Gold Pkg.) . . . W, 28-20 (67,688) (Midwest Shrine Game) Fri., Aug. 26 Thu., Sept. 1 (Bishop's Charities Game) **REGULAR SEASON** Time Date Opponent Thu., Sept. 8 Sun., Sept. 18 Sun., Sept. 25 Sun., Oct. 2 DENVER BRONCOS (Gold Pkg.) W, 49-23 (70,529) Sun., Oct. 9 Sun., Oct. 16 Sun., Oct. 23 Sun., Oct. 30 Sun., Nov. 6 Mon., Nov. 14 Sun., Nov. 20 TAMPA BAY BUCCANEERS (Gold Pkg.) . . W, 35-26 (70,498) Thu., Nov. 24 Sun., Dec. 4 Sun., Dec. 11 Sun., Dec. 18 Sun., Dec. 25 Sun., Jan. 1 **POSTSEASON** N.Y. GIANTS L, 20-37 (72,080) Sun., Jan. 15

ON THE ROAD AGAIN

Green Bay went 7-1 on the road in 2011, with the seven road wins setting a single-season franchise record.

- ► The Packers have been able to stay above the .500 mark on the road during Head Coach **Mike McCarthy's** tenure, a notable achievement in the National Football League.
- ► Since 2006, McCarthy's first season as the head coach in Green Bay, only 10 of 32 NFL teams have regular-season road records above .500.

<u>Team</u>	W-L record	Pct.
1. New England	35-13-0	.729
2. N.Y. Giants	31-17-0	.646
3. New Orleans	30-18-0	.625
4. Philadelphia	29-18-1	.615
5t. Green Bay	28-20-0	.583
5t. Indianapolis	28-20-0	.583
7t. Dallas	27-21-0	.563
7t. Pittsburgh	27-21-0	.563
9. San Diego	26-22-0	.542
10. Tennessee	25-23-0	.521

302 AND COUNTING

Another packed house at Lambeau Field against the Giants in the playoffs last season brought the stadium's consecutive sellouts streak to 302 games (285 regular season, 17 playoffs).

- ► The league's longest-tenured stadium, Lambeau Field will be hosting its 56th season of football in 2012. A total of 636,177 fans made their way through the turnstiles for the nine home contests last season.
- ► Across American professional sports, only Boston's Fenway Park (1912) and Chicago's Wrigley Field (1914) have longer tenures.

THE LAMBEAU ADVANTAGE

The crown jewel of the National Football League, Lambeau Field has long been known as one of the tougher venues to play in, particularly during the harsh Wisconsin winter.

- ▶ Re-establishing home-field advantage after a 4-4 mark in 2008 was one of the goals of 2009, and with the Packers finishing 6-2 at home, they accomplished that goal. Green Bay followed that up with a 7-1 mark at Lambeau Field in 2010 and a perfect 8-0 record in 2011, the first undefeated home mark since 2002.
- ► Head Coach **Mike McCarthy** stated consistently upon his arrival in Green Bay that one of the team's goals would be to reclaim the mystique of playing at Lambeau Field. Mission accomplished. The team is 34-8 (.810) at home over the past 42 regular-season games, good for No. 2 in the NFL over that span behind only New England (38-4, .905).
- ► Since Ron Wolf and Mike Holmgren began the revitalization of the franchise in 1992, Green Bay owns the best home record in the NFL. A look at the top regular-season home W-L records since the '92 season:

Team 1. Green Bay	W-L record 122-38-0	<u>Pct.</u> .763
2. Pittsburgh	116-43-1	.728
3. New England	111-49-0	.694
4. Baltimore (since '96)	88-39-1	.691
5. Denver	109-51-0	.681

HOME COOKING

The Packers' win over Dallas at Lambeau in November 2009 was the first step to a 7-1 finish and a playoff berth for Green Bay.

► Since that Week 10 victory over the Cowboys in '09, the Packers have been one of the best two teams in the league at home. Green Bay's lone defeat since then came to Miami in 2010 in Week 6 when the Packers fell to the Dolphins in overtime.

3. Baltimore 18-2-0 .900	Team 1t. Green Bay 1t. New England 3. Baltimore	W-L record 19-1-0 19-1-0 18-2-0	Pct. .950 .950 .900
--------------------------	---	--	------------------------------

IN THE FREE-AGENCY ERA

Talk of unrestricted free agency in the early '90s led many to forecast tough times for the small-town Green Bay Packers.

- ►However, Green Bay has remained among the most successful teams since the advent of free agency in 1993. The Packers have won 10 or more games 10 times since '93 and captured seven division crowns.
- ► A look at the most successful teams in the free-agency era:

Team 1. New England 2. Green Bay 3. Pittsburgh	W-L since '93 198-106-0 194-110-0 193-110-1	<u>Pct.</u> .651 .638 .637	Playoff berths 13 14 13
3. Pittsburgh4. Indianapolis5. Denver	176-128-0 174-130-0	.637 .579 .572	13 13 9

IN THE LEAGUE RANKINGS, 2011







GREEN BAY (Team)		KANSAS CITY (Team)	
<u>Category</u> <u>NFC</u>	<u>NFL</u>	<u>Category</u> <u>AFC</u>	<u>NFL</u>
Turnover Margin (+24) 2	2	Turnover Margin (-2)9	18
Points Scored (35.0)1	1	Points Scored (13.3) 16	31
Points Allowed (22.4) 9	19	Points Allowed (21.1) 9	12
Total Offense (405.1) 2	3	Total Offense (310.8) 13	27
Rushing (97.4) 13	27	Rushing (118.3)9	15
Passing (307.8) 2	3	Passing (192.5) 13	25
Total Defense (411.6) 16	32	Total Defense (333.3) 8	11
vs. Rush (111.8)	14	vs. Rush (132.0)12	26
vs. Pass (299.8)16	32	vs. Pass (201.3)6	6
Third-Down Offense (48.1%) 2	3	Third-Down Offense (36.0%) 9	19
Third-Down Defense (42.6%)13	26	Third-Down Defense (34.3%)5	8
Red-Zone Offense (66.2%)1	3	Red-Zone Offense (33.3%)16	32
Red-Zone Defense (55.4%)11	20	Red-Zone Defense (54.9%)9	18
GREEN BAY (Individual)		KANSAS CITY (Individual)	
Category NFC	<u>NFL</u>	<u>Category</u> <u>AFC</u>	<u>NFL</u>
Rushing: Starks (578) 18	38	Rushing: Battle (597) 18	34
Passing: Rodgers (122.5)1	1	Passing: Cassel (76.6) 13	25
Receptions: Nelson (68)18T	30T	Receptions: Bowe (81) 3T	10T
Rec. Yds.: Nelson (1,263)7	9	Rec. Yds.: Bowe (1,159)5	13
Sacks: Matthews (6.0) 17T	28T	Sacks: Hali (12.0) 2	8
Interceptions: Woodson (7) 1	1T	Interceptions: Flowers/Carr(4) 5T	12T

THE DOPE SHEET

PACKERS PROJECTED STARTERS - OFFENSE

WR Greg Jennings, 7th Year, Western Michigan, D2b-06

- ► Ranks in the top 10 in franchise history in receptions (7th, 389), receiving yards (8th, 6,171) and touchdown catches (t-6th, 49).
- ► Leads the NFL with 30 catches of 40-plus yards since 2007 and is tied for the league lead with 58 receptions of 25-plus yards over that span.
- ▶ One of just five receivers in team history to post three consecutive 1,000-yard seasons and one of only four to catch 12 touchdown passes in two different years.
- ► Has been named to the Pro Bowl each of the past two seasons (2010-11).

LT Marshall Newhouse, 3rd Year, Texas Christian, D5b-10

- ▶ Played in all 16 games with 13 starts in 2011, opening 10 contests at LT and three at RT.
- ► His 13 starts in 2011 were the most by a Green Bay offensive tackle.
- ► Gameday inactive (healthy scratch) for the first 14 contests of his rookie campaign in 2010 before sustaining a back injury in practice that sent him to injured reserve for the final two games and the entire postseason.
- ► Was a three-year starter at LT at Texas Christian and earned first-team All-Mountain West honors as a senior.

LG T.J. Lang, 4th Year, Eastern Michigan, D4-09

- ► One of only two Green Bay offensive linemen to start all 16 games in 2011, opening 15 contests at LG and one at RT.
- ► Has started games at three different positions on the line as a pro (LT, LG, RT).
- ▶ Played three different positions up front during his rookie campaign of 2009, starting games at both tackle spots and becoming the first Packers rookie to start consecutive games at left tackle since Chad Clifton in 2000.
- ► Began his college career as a defensive lineman, but converted to the offensive line as a sophomore and started 36 straight games (10 at RT, 26 at LT) over his final three years.

C Jeff Saturday, 14th Year, North Carolina, UFA-12 (Ind)

- ► Signed with the Packers as an unrestricted free agent in March 2012 after playing 13 seasons with the Indianapolis Colts.
- ► Has been selected to the Pro Bowl five times during his career (2005-07, 2009-10) and has twice earned first-team All-Pro honors.
- ► Was named to the NFL All-Decade Team by *Sporting News* for 2000-09.
- ► Played in 197 games during his 13 seasons with the Colts, which is tied for No. 4 in franchise history.
- ► From 2000-11, was part of an Indianapolis line that allowed just 242 sacks, the fewest in the league over that span.

RG Josh Sitton, 5th Year, Central Florida, D4b-08

- ► Started 46 games from 2009-11, tied for the most on the offensive line over that span with C Scott Wells.
- ► Was named 2010 Offensive Lineman of the Year by the NFL Alumni Association and was selected as a Pro Bowl alternate each of the past two seasons (2010-11).
- ▶ According to STATS LLC, has allowed only six sacks in his three seasons as a starter.
- ► Was the only Packer on either side of the ball to not miss a snap from 2009-10.

RT Bryan Bulaga, 3rd Year, Iowa, D1-10

- ► Has started 12 games at RT in each of his first two seasons as a pro.
- ➤ Started the final 12 games of 2010 and the entire postseason at right tackle after taking over for veteran Mark Tauscher (shoulder), the most regular-season starts by a Packers rookie tackle since Tauscher's 14 in 2000.
- ▶ Named to the *Pro Football Weekly*/PFWA All-Rookie team in 2010.
- ► Capped his rookie season by becoming the youngest player, according to STATS LLC, to ever start in the Super Bowl (21 years, 322 days).

TE Jermichael Finley, 5th Year, Texas, D3-08

- ► Matched his career high with 55 receptions in 2011, tied for the second most in team history by a tight end behind Paul Coffman's 56 in 1979.
- ► Set a career high with 767 receiving yards last season, the No. 2 mark in franchise annals behind only Coffman's 814 yards in 1983.
- ► In breakout 2009 campaign, posted second-most catches in a single season by a Green Bay tight end (55) and sixth-most yards (676), despite missing three games with a knee injury.
- ► Finished '09 with Green Bay playoff-record 159 receiving yards in NFC Wild Card loss at Arizona, the third-most productive game by a tight end in NFL postseason history.

WR Jordy Nelson, 5th Year, Kansas State, D2a-08

- ▶ Posted career highs in every receiving category in 2011, catching 68 passes for 1,263 yards (18.6 avg.) and 15 TDs on his way to being named a Pro Bowl alternate.
- ► Became only the third player in franchise history to catch 15 or more TDs in a season, joining WRs Sterling Sharpe (18 in 1994) and Don Hutson (17 in 1942).
- ► Ranks No. 3 among active players (min. 20 TD catches) with a 32.1-yard average on his 21 career TD receptions.
- ▶ Became the first player since the 1970 AFL-NFL merger to post three 80-yard TD grabs over an eight-game span in the regular season (Week 16, 2010-Week 6, 2011).

QB Aaron Rodgers, 8th Year, California, D1-05

- ► His career passer rating of 104.1 ranks No. 1 in NFL history (min. 1,500 attempts).
- ▶ Posted 17,037 passing yards from 2008-11, which ranked No. 1 in league history for the most passing yards by a QB in his first four seasons as a starter.
- ► In 62 regular-season starts (41-21 record), has posted 22 games with 300-plus passing yards, 35 without an interception and 38 with a 100plus passer rating.
- ▶ In 2011, set an NFL record with a 122.5 passer rating and set franchise marks for TD passes (45), passing yards (4,643), completion percentage (68.3), yards per attempt (9.25) and 300-yard games (eight) on his way to earning NFL Most Valuable Player honors from *The Associated Press*.

RB Alex Green, 2nd Year, Hawaii, D3-11

- ▶ Appeared in four games as a rookie in 2011 before sustaining a seasonending knee injury blocking on a kickoff return at Minnesota in Week 7.
- ▶ Rushed for 1,199 yards and 18 TDs as a senior at Hawaii in 2010, ranking second in school history for rushing yards in a single season and tying the single-season school mark for rushing TDs.
- ► His average of 8.2 yards per carry in 2010 ranked No. 1 in NCAA Division I-A among players with 100 or more carries.
- Attended the same junior college, Butte College in Oroville, Calif., as QB Aaron Rodgers.

FB John Kuhn, 7th Year, Shippensburg, W-07 (Pit)

- ► Has played in 78 of 80 games (86 of 88 including playoffs) during his five seasons in Green Bay, appearing in all 16 regular-season contests in four of those seasons.
- ► Selected to the Pro Bowl in 2011, becoming the first Green Bay fullback to be honored since William Henderson in 2004.
- ▶ Only player on the team to have a rushing and receiving touchdown each of the past four seasons, and is the first Packer to achieve that feat since RB Ahman Green (2001-04).
- ► Led the team with four rushing TDs in 2011 and led the running backs with six total TDs.

THE DOPE SHEET

PACKERS PROJECTED STARTERS - DEFENSE

LDE Ryan Pickett, 12th Year, Ohio State, UFA-06 (StL)

- ► Has played in 162 of a possible 176 regular-season games during his career, missing just nine contests due to injury.
- ► Had another productive season in 2011, starting all 14 games in which he played and leading the defensive line with 54 tackles (24 solo).
- ► Key component of Packers' No. 1-ranked rushing defense in 2009 (franchise-record 83.3 yards allowed per game), the first time in team history that Green Bay led the league in that category.
- ➤ Signed with Green Bay as an unrestricted free agent in 2006 after spending five seasons with St. Louis (2001-05). Led all NFL defensive linemen with 115 tackles in 2005.

NT B.J. Raji, 4th Year, Boston College, D1a-09

- ► Earned his first bid to the Pro Bowl in 2011, becoming the first Green Bay defensive tackle since Bob Brown in 1972 to be voted to the all-star team.
- ► Has played in 37 games over the past two seasons (including playoffs), the most in the NFL by a defensive lineman.
- ► Led all NFL nose tackles with 6½ sacks in 2010, the third most recorded by a nose tackle since 1990 (according to STATS LLC).
- ► Named to the *Pro Football Weekly*/PFWA All-Rookie team in 2009, the first Green Bay defensive lineman to be selected since DE Vonnie Holliday in 1998.

RDE C.J. Wilson, 3rd Year, East Carolina, D7-10

- ► Has appeared in all but one game in his two NFL seasons, seeing significant action in the rotation up front and totaling 56 tackles (33 solo) and a sack.
- ▶ Played in all 16 games in 2011 with two starts as he registered a career-high 35 tackles (21 solo).
- ► Appeared in 15 regular-season games and all four playoff contests as a rookie in 2010, starting Super Bowl XLV vs. Pittsburgh with the defense employing a fourth lineman as part of its "Hippo" package.

LOLB Nick Perry, Rookie, Southern California, D1-12

- ► Earned first-team All-Pacific-12 recognition as a junior in 2011, registering a team-high and career-best 9½ sacks. His sack total led the conference and was tied for No. 14 nationally.
- ► Was one of six finalists for the Hendricks Award, which is given to the nation's top defensive end, and was named second-team All-American by CBSSports.com.
- ► Led the Trojans with eight sacks as a redshirt freshman in 2009 on his way to earning Pac-10 All-Freshman Team honors from multiple publications.

BLB A.J. Hawk, 7th Year, Ohio State, D1-06

- ► Has either led the team or finished second in tackles in five of his six seasons in Green Bay.
- ► Has appeared in 94 of a possible 96 regular-season games in his career, starting 91 of them.
- ► Tied for No. 1 among NFL linebackers in 2010 with a career-high three interceptions. Earned first career Pro Bowl selection in 2010.
- ►Has posted 730 tackles (517 solo), 10½ sacks, eight interceptions, 34 passes defensed, two forced fumbles and four fumble recoveries during his career.

MLB D.J. Smith, 2nd Year, Appalachian State, D6b-11

- ► Was the lone Green Bay rookie in 2011 to appear in all 16 games, also leading the team's rookies with three starts.
- ► During his extended time on defense, led the team with 30 tackles (21 solo) over a three-game span from Weeks 13-15.
- ► Played primarily on special teams last season, tying for third on the squad with 11 coverage tackles.
- ► Finished his career at Appalachian State as the NCAA Division I FCS active leader in tackles and was one of only two players in school history

to record 500 tackles in his career, joining three-time NFL Pro Bowler Dexter Coakley.

ROLB Clay Matthews, 4th Year, Southern California, D1b-09

- ▶ Became the first Packer since RB John Brockington (1971-73) to earn Pro Bowl recognition in each of his first three seasons in the NFL.
- ▶ Is the only player in franchise history to score a defensive TD (interception or fumble return) in each of his first three seasons in the league.
- ► With 29½ sacks from 2009-11, tied LB Tony Bennett's franchise mark for the most sacks by a Packer in his first three seasons in the NFL.
- Named first-team All-Pro by The Associated Press in 2010, the first Green Bay LB to earn that honor since Tim Harris in 1989. Finished second to Pittsburgh safety Troy Polamalu in the AP's Defensive Player of the Year voting.

LCB Tramon Williams, 6th Year, Louisiana Tech, FA-06

- ► His 13 interceptions and 258 INT return yards since the start of the 2010 season (including playoffs) rank No. 1 in the league.
- ▶ Despite suffering a shoulder injury in the 2011 season opener, went on to start 15 games and post career highs for tackles (65) and passes defensed (24). Also added four interceptions.
- ▶ With three interceptions during the 2010 playoffs, tied Joe Laws (1944) and Craig Newsome (1996) for the franchise single-postseason record.
- ► Is the only non-drafted free agent in the NFL to post four or more interceptions each of the past four seasons.

RCB Jarrett Bush, 7th Year, Utah State, W-06 (Car)

- ▶ Played in all 16 games for the fourth straight season in 2011, and has appeared in all 16 contests in five of his six seasons in the NFL.
- ▶ Posted a career-high two interceptions and his first career sack last season.
- ► Has tallied a double-digit total in special teams tackles each of the past six seasons, becoming the first Packer to accomplish that feat since the statistic began being recorded in 1976.
- ► His current streak of 73 consecutive games played (including postseason) ranks No. 2 on the team behind K Mason Crosby (88 games).

SS Charles Woodson, 15th Year, Michigan, UFA-06 (Oak)

- ▶ In 2011, was named first-team All-Pro for the third time and earned his fourth consecutive and eighth career Pro Bowl bid, becoming the first Green Bay CB to earn in the honor in four or more straight seasons since Herb Adderley (1963-67).
- ► Is tied for No. 2 in NFL history (with Darren Sharper) with 11 INT returns for TDs, trailing only Rod Woodson (12).
- ▶ Named NFL Defensive Player of the Year by *The Associated Press* in 2009, becoming only the second Packer to win the award (DE Reggie White, 1998) and the oldest defensive back to earn the honor.
- ► In '09, posted a career-high nine interceptions, and earned NFC Defensive Player of the Month honors three times. Became first defensive player in the NFL to win a monthly award three times in the same season.

FS Morgan Burnett, 3rd Year, Georgia Tech, D3-10

- ► Enjoyed his first full season as a pro in 2011, joining DT B.J. Raji as the only two Green Bay defensive players to start all 16 regular-season games.
- ► Was one of only two players on the team (Woodson) to record a sack, an interception, a fumble recovery and a forced fumble in 2011.
- ►In 2010, became only the second Packers rookie to open the season as a starter at safety since Cecil in 1988, joining then-teammate and threetime Pro Bowl selection Nick Collins (2005).
- ► Started the first four games of the 2010 season at SS before sustaining a season-ending knee injury vs. Detroit in Week 4.



OFFENSE

WR:	85	Greg Jennings	89 <u>19</u>	James Jones <u>Diondre Borel</u>	18 <u>11</u>	Randall Cobb Jarrett Boykin
LT:	74	Marshall Newhouse	78	Derek Sherrod	11 7 77 69 67 54 60 73	Curenski Gilleylen Andrew Datko Shea Allard
LG:	70	T.J. Lang	62	Evan Dietrich-Smith	67 54	Don Barclay Greg Van Roten
C: RG: RT: TE:	63 71 75 88	Jeff Saturday Josh Sitton Bryan Bulaga Jermichael Finley	65 68 68 83 82 48	Sampson Genus Reggie Wells Reggie Wells Tom Crabtree Ryan Taylor Brandon Bostick Donald Driver	84 81 <u>46</u>	Tommie Draheim Ray Dominguez D.J. Williams Andrew Quarless DeMarco Cosby
WR: QB: RB:	87 12 20	Jordy Nelson Aaron Rodgers Alex Green	80 16 <u>6</u> 32 33	Shaky Smithson Graham Harrell Cedric Benson Brandon Saine	86 13 9 44 26	Tori Gurley Dale Moss B.J. Coleman James Starks Marc Tyler
FB:	30	John Kuhn	<u>35</u>	Jon Hoese	<u>23</u> <u>40</u>	<u>Du'ane Bennett</u> <u>Nic Cooper</u>
				<u>DEFENSE</u>		
LDE:	79	Ryan Pickett	69 91	Phillip Merling Lawrence Guy	<u>76</u> 67	Mike Daniels Johnny Jones
NT: RDE:	90 98	B.J. Raji C.J. Wilson	77 <u>99</u>	Daniel Muir <u>Jerel Worthy</u>	94	Jarius Wynn
LOLB:	<u>53</u>	Nick Perry	93	Erik Walden	96 59 58	Mike Neal Brad Jones
BLB: MLB:	50 51	A.J. Hawk D.J. Smith	49 57	Robert Francois Jamari Lattimore	56 59 55	Frank Zombo Terrell Manning Brad Jones Desmond Bishop
ROLB:	52	Clay Matthews	<u>54</u>	<u>Dezman Moses</u>	97 57	Vic So'oto Jamari Lattimore
LCB: RCB:	38 24	Tramon Williams Jarrett Bush	37 <u>29</u>	Sam Shields Casey Hayward	31 <u>39</u> <u>47</u>	Davon House <u>Brandian Ross</u> <u>Otis Merrill</u>
SS: FS:	21 42	Charles Woodson Morgan Burnett	43 <u>22</u>	M.D. Jennings <u>Jerron McMillian</u>	28 34	Sean Richardson Anthony Levine
			S	PECIAL TEAMS		
K: P: H: PR:	2 8 8 18	Mason Crosby Tim Masthay Tim Masthay Randall Cobb	8 2 18 38	Tim Masthay Mason Crosby Randall Cobb Tramon Williams	87	Jordy Nelson
KR:	18	Randall Cobb	<u>19</u> 37	<u>Diondre Borel</u> Sam Shields	16 87	Shaky Smithson Jordy Nelson

COACH LOCATIONS

- ► Coaches' Box: Dom Capers (defensive coordinator), Jerry Fontenot (tight ends), Joel Hilgenberg (assistant offensive line), Ben McAdoo (quarterbacks), Scott McCurley (defensive quality control), John Rushing (offensive assistant/special teams) and Joe Whitt (secondary cornerbacks).
- ▶Sideline: Edgar Bennett (wide receivers), James Campen (offensive line), Tom Clements (offensive coordinator), Mike Eayrs (research and development), Kevin Greene (outside linebackers), Chad Morton (special teams assistant), Winston Moss (inside linebackers/asst. head coach), Darren Perry (secondary safeties), Shawn Slocum (special teams coordinator), Mike Trgovac (defensive line) and Alex Van Pelt (running backs).

THE DOPE SHEET (1947)

HOW THE PACKERS WERE BUILT

Year 1999	Record 8-8	Draft (38) WR Donald Driver D7b	Waivers (2)	Free Agents (45)
2000	9-7	Wh Dollald Driver D70		
2001	12-4			
2002	12-4			
2003	10-6			
2004	10-6			
2005	4-12	QB Aaron Rodgers D1		
2006	8-8	LB A.J. Hawk D1 WR Greg Jennings D2b	CB Jarrett Bush (Car)	DE Ryan Pickett (UFA) CB Tramon Williams DB Charles Woodson (UFA)
2007	13-3	WR James Jones D3a LB Desmond Bishop D6b K Mason Crosby D6c	FB John Kuhn (Pit)	. ,
2008	6-10	WR Jordy Nelson D2a TE Jermichael Finley D3 G Josh Sitton D4b		LS Brett Goode
2009	11-5	DT B.J. Raji D1a LB Clay Matthews D1b G T.J. Lang D4 DE Jarius Wynn D6a (FA-10) LB Brad Jones D7		LB Robert Francois
2010	10-6	T Bryan Bulaga D1 DE Mike Neal D2 S Morgan Burnett D3 TE Andrew Quarless D5a T Marshall Newhouse D5b RB James Starks D6 DE C.J. Wilson D7		TE Tom Crabtree C/G Evan Dietrich-Smith QB Graham Harrell S Anthony Levine P Tim Masthay CB Sam Shields LB Erik Walden LB Frank Zombo
2011	15-1	T Derek Sherrod D1 WR Randall Cobb D2 RB Alex Green D3 CB Davon House D4 TE D.J. Williams D5 LB D.J. Smith D6b TE Ryan Taylor D7a DE Lawrence Guy D7b		WR Diondre Borel G Ray Dominguez C/G Sampson Genus WR Tori Gurley FB Jon Hoese S M.D. Jennings DE Johnny Jones LB Jamari Lattimore CB Brandian Ross RB Brandon Saine WR Shaky Smithson LB Vic So'oto
2012		LB Nick Perry D1 DE Jerel Worthy D2a CB Casey Hayward D2b DT Mike Daniels D4a S Jerron McMillian D4b LB Terrell Manning D5 T Andrew Datko D7a QB B.J. Coleman D7b		T Shea Allard G Don Barclay RB Du'ane Bennett RB Cedric Benson TE Brandon Bostick WR Jarrett Boykin FB Nic Cooper TE DeMarco Cosby C/G Tommie Draheim WR Curenski Gilleylen DE Philip Merling CB Otis Merrill LB Dezman Moses WR Dale Moss DT Daniel Muir S Sean Richardson C Jeff Saturday (UFA) RB Marc Tyler G Greg Van Roten G/T Reggie Wells



	Packers	Opponent
TOTAL FIRST DOWNS	46	43
Rushing	19	13
Passing	24	29
Penalty	3	1
3rd Down: Made/Att	20/49	14/41
3rd Down Pct	40.8	34.1
4th Down: Made/Att	3/6	1/2
4th Down Pct	50.0	50.0
POSSESSION AVG	29:49	30:11
TOTAL NET YARDS	793	858
Avg. Per Game	264.3	286.0
Total Plays	201	182
Avg. Per Play	3.9	4.7
NET YARDS RUSHING	304	253
Avg. Per Game	101.3	84.3
Total Rushes	80	86
NET YARDS PASSING	489	605
Avg. Per Game	163.0	201.7
Sacked/Yards Lost	6/45	4/31
Gross Yards	534	636
Att./Completions	115/57	92/52
Completion Pct	49.6	56.5
HAD INTERCEPTED	5	4
PUNTS/AVERAGE	18/49.8	17/45.5
Net Punting Avg	18/44.8	17/42.8
PENALTIES/YARDS	15/115	19/153
FUMBLES/BALL LOST	6/5	5/3
TOUCHDOWNS	6	7
Rushing	3	3
Passing	2	3
Returns	1	1
COODE DV DEDIODC		

SCORE BY PERIODS PACKERS OPPONENTS			21 21 16	Q2 10 20	Q3 0 21	Q4 19 12	OT 0 0	PTS 50 69
SCORING Mason Crosby. Aaron Rodgers Randall Cobb Jamari Lattimore. Jordy Nelson. Marc Tyler. PACKERS OPPONENTS. 2-Pt Conversions: Packers	0 2 1 1 1 1 6 7	-Ru 0 2 0 0 1 3 3 , Op	0 0 1 0 1 0 2 3	0 0 0 1 0 0 1 1	K-PAT 5/5 5/5 5/5 7/7	FG 3/4 3/4 6/8	\$ 0 0 0 0 0 0 0 0	PTS 14 12 6 6 6 50 69

SACKS: Nick Perry 1, Vic So'oto 1, Erik Walden 1, Clay Matthews 0.5, B.J. Raji 0.5, PACKERS 4, OPPONENTS 6

RUSHING	No	Yds	Avg	Long	TD
Marc Tyler	33	84	2.5	9	1
Aaron Řodgers	9	76	8.4	21	2
Cedric Benson	6	38	6.3	11	0
Graham Harrell	5	35	7.0	12	0
Alex Green	12	29	2.4	5	0
John Kuhn	3	19	6.3	9	0
James Starks	5	16	3.2	5	0
Nic Cooper	6	9	1.5	6	0
B.J. Coleman	1	-2	-2.0	-2	0
PACKERS	80	304	3.8	21	3
OPPONENTS	86	253	2.9	28	3

SEASON STATISTIC	5					
: RECEIVING		No	Yds	Avg	Long	TD
Randall Cobb		8	93	11.6	28	1
Jarrett Boykin		8	84	10.5	25	0
D.J. Williams		5	40	8.0	12	0
Marc Tyler		5	24	4.8	11	0
Diondre Borel		5	21	4.2	9	0
Dale Moss		4	36	9.0	14	0
Jordy Nelson		3	46	15.3	20t	1
: Tom Crabtree		3	39	13.0	22	0
James Jones		3	22	7.3	11	0
Ryan Taylor		3	16	5.3	9	0
: Greg Jennings		2	37	18.5	19	0
: Andrew Brewer		2 1	14 17	7.0	8 17	0
Curenski Gilleylen		1	16	17.0 16.0	16	0
: Cedric Benson		1	10	10.0	10	0
Brandon Bostick		1	7	7.0	7	0
: Alex Green		i	6	6.0	6	0
Tori Gurley		1	6	6.0	6	0
PACKERS		57	534	9.4	28	2
OPPONENTS		52	636	12.2	45	3
:						
INTERCEPTIONS		No	Yds	Ava	Long	TD
Jamari Lattimore		1	27	Avg 27.0	Long 27t	1
Tramon Williams		i	13	13.0	13	0
: Anthony Levine		i	1	1.0	1	0
Sam Shields		1	0	0.0	0	0
PACKERS		4	41	10.3	27t	1
OPPONENTS		5	96	19.2	38t	1
•						
:						
DUNTING	V-I-	A	Nat	TD 1	- 00 10	DII.
PUNTING No		Avg	Net		n 20 LG	Blk
Tim Masthay	897	49.8	44.8	1	4 63	0
Tim Masthay 18 PACKERS 18	897 897	49.8 49.8	44.8 44.8	1 1	4 63 4 63	0 0
Tim Masthay	897 897	49.8	44.8	1	4 63	0
Tim Masthay 18 PACKERS 18 OPPONENTS 17	897 897	49.8 49.8	44.8 44.8	1 1	4 63 4 63	0 0
Tim Masthay 18 PACKERS 18 OPPONENTS 17 PUNT RETURNS	897 897	49.8 49.8	44.8 44.8 42.8 Yds	1 1 0	4 63 4 63	0 0
Tim Masthay	897 897 773 Ret 6	49.8 49.8 45.5 FC	44.8 44.8 42.8 Yds 23	1 1 0 Avg 3.8	4 63 4 63 9 55 Long	0 0 0 TD 0
Tim Masthay	897 897 773 Ret 6	49.8 49.8 45.5 FC 0 1	44.8 44.8 42.8 Yds 23 10	1 1 0 Avg 3.8 10.0	4 63 4 63 9 55 Long 7	0 0 0 TD 0
Tim Masthay	897 773 Ret 6 1	49.8 49.8 45.5 FC 0 1 3	44.8 44.8 42.8 Yds 23 10 12	1 1 0 Avg 3.8 10.0 12.0	4 63 4 63 9 55 Long 7 10 12	0 0 0 TD 0 0
Tim Masthay 18 PACKERS 18 OPPONENTS 17 PUNT RETURNS Diondre Borel Andrew Brewer Randall Cobb Shaky Smithson	897 897 773 Ret 6 1 1	49.8 49.8 45.5 FC 0 1 3 0	44.8 44.8 42.8 Yds 23 10 12 0	1 1 0 Avg 3.8 10.0 12.0 0.0	4 63 4 63 9 55 Long 7 10 12 0	0 0 0 TD 0 0
Tim Masthay	897 897 773 Ret 6 1 1 9	49.8 49.8 45.5 FC 0 1 3 0 4	44.8 44.8 42.8 Yds 23 10 12 0 45	1 1 0 Avg 3.8 10.0 12.0 0.0 5.0	4 63 4 63 9 55 Long 7 10 12 0	0 0 0 TD 0 0 0
Tim Masthay 18 PACKERS 18 OPPONENTS 17 PUNT RETURNS Diondre Borel Andrew Brewer Randall Cobb Shaky Smithson	897 897 773 Ret 6 1 1	49.8 49.8 45.5 FC 0 1 3 0	44.8 44.8 42.8 Yds 23 10 12 0	1 1 0 Avg 3.8 10.0 12.0 0.0	4 63 4 63 9 55 Long 7 10 12 0	0 0 0 TD 0 0
Tim Masthay	897 897 773 Ret 6 1 1 9	49.8 49.8 45.5 FC 0 1 3 0 4 3	44.8 44.8 42.8 Yds 23 10 12 0 45 70	1 1 0 3.8 10.0 12.0 0.0 5.0	4 63 4 63 9 55 Long 7 10 12 0 12 20	0 0 0 TD 0 0 0 0
Tim Masthay	897 897 773 Ret 6 1 1 9 13	49.8 49.8 45.5 FC 0 1 3 0 4 3	44.8 44.8 42.8 Yds 23 10 12 0 45 70	1 1 0 3.8 10.0 12.0 0.0 5.0 5.4	4 63 4 63 9 55 Long 7 10 12 0 12 20 Long	0 0 0 TD 0 0 0 0
Tim Masthay	897 897 773 Ret 6 1 1 9 13	49.8 49.8 45.5 FC 0 1 3 0 4 3	44.8 44.8 42.8 Yds 23 10 12 0 45 70 Yds 54	1 1 0 3.8 10.0 12.0 0.0 5.0 5.4 Avg 18.0	4 63 4 63 9 55 Long 7 10 12 0 12 20 Long 21	0 0 0 0 0 0 0 0 0 0
Tim Masthay	897 897 773 Ret 6 1 1 9 13	49.8 49.8 45.5 FC 0 1 3 0 4 3 No 3 3	44.8 44.8 42.8 Yds 23 10 12 0 45 70 Yds 54 103	1 1 0 3.8 10.0 12.0 0.0 5.0 5.4 Avg 18.0 34.3	4 63 4 63 9 55 Long 7 10 12 0 12 20 Long 21 60	0 0 0 0 0 0 0 0 0 0 0
Tim Masthay	897 897 773 Ret 6 1 1 9 13	49.8 49.8 45.5 FC 0 1 3 0 4 3 No 3 2	44.8 44.8 42.8 Yds 23 10 12 0 45 70 Yds 54 103 58	1 1 0 3.8 10.0 12.0 0.0 5.0 5.4 Avg 18.0 34.3 29.0	4 63 4 63 9 55 Long 7 10 12 0 12 20 Long 21 60 34	0 0 0 0 0 0 0 0 0 0 0
Tim Masthay	897 897 773 Ret 6 1 1 9 13	49.8 49.8 45.5 FC 0 1 3 0 4 3 No 3 2 1	44.8 44.8 42.8 Yds 23 10 12 0 45 70 Yds 54 103 58 22	1 1 0 3.8 10.0 12.0 0.0 5.0 5.4 Avg 18.0 34.3 29.0 22.0	4 63 4 63 9 55 Long 7 10 12 20 Long 21 60 34 22	0 0 0 0 0 0 0 0 0 0 0 0
Tim Masthay	897 897 773 Ret 6 1 1 9 13	49.8 49.8 45.5 FC 0 1 3 0 4 3 No 3 3 2 1 1	44.8 44.8 42.8 Yds 23 10 12 0 45 70 Yds 54 103 58 22 20	1 1 0 3.8 10.0 12.0 0.0 5.0 5.4 Avg 18.0 34.3 29.0 22.0 20.0	4 63 4 63 9 55 Long 7 10 12 20 Long 21 60 34 22 20	0 0 0 0 0 0 0 0 0 0 0 0 0
Tim Masthay	897 897 773 Ret 6 1 1 9 13	49.8 49.8 45.5 FC 0 1 3 0 4 3 No 3 3 2 1 1 10	44.8 44.8 42.8 Yds 23 10 12 0 45 70 Yds 54 103 58 22 20 257	1 1 0 3.8 10.0 12.0 0.0 5.0 5.4 Avg 18.0 34.3 29.0 22.0 20.0 25.7	4 63 4 63 9 55 Long 7 10 12 0 12 20 Long 21 60 34 22 20 60	0 0 0 0 0 0 0 0 0 0 0 0 0 0 0
Tim Masthay	897 897 773 Ret 6 1 1 9 13	49.8 49.8 45.5 FC 0 1 3 0 4 3 No 3 3 2 1 1	44.8 44.8 42.8 Yds 23 10 12 0 45 70 Yds 54 103 58 22 20	1 1 0 3.8 10.0 12.0 0.0 5.0 5.4 Avg 18.0 34.3 29.0 22.0 20.0	4 63 4 63 9 55 Long 7 10 12 20 Long 21 60 34 22 20	0 0 0 0 0 0 0 0 0 0 0 0 0
Tim Masthay 18 PACKERS 18 OPPONENTS 17 PUNT RETURNS Diondre Borel Andrew Brewer Randall Cobb Shaky Smithson PACKERS OPPONENTS. KICKOFF RETURNS Andrew Brewer Otis Merrill Diondre Borel Curenski Gilleylen Randall Cobb PACKERS OPPONENTS.	897 897 773 Ret 6 1 1 9 13	49.8 49.8 45.5 FC 0 1 3 0 4 3 No 3 3 2 1 1 10	44.8 44.8 42.8 Yds 23 10 12 0 45 70 Yds 54 103 58 22 20 257	1 1 0 3.8 10.0 12.0 0.0 5.0 5.4 Avg 18.0 34.3 29.0 22.0 20.0 25.7	4 63 4 63 9 55 Long 7 10 12 0 12 20 Long 21 60 34 22 20 60	0 0 0 0 0 0 0 0 0 0 0 0 0 0 0
Tim Masthay	897 897 773 Ret 6 1 1 9 13	49.8 49.8 45.5 FC 0 1 3 0 4 3 No 3 3 2 1 1 10	44.8 44.8 42.8 Yds 23 10 12 0 45 70 Yds 54 103 58 22 20 257 195	1 1 0 3.8 10.0 12.0 0.0 5.0 5.4 Avg 18.0 34.3 29.0 22.0 20.0 25.7	4 63 4 63 9 55 Long 7 10 12 0 12 20 Long 21 60 34 22 20 60	0 0 0 0 0 0 0 0 0 0 0 0 0 0 0
Tim Masthay 18 PACKERS 18 OPPONENTS 17 PUNT RETURNS Diondre Borel Andrew Brewer Randall Cobb Shaky Smithson PACKERS OPPONENTS. KICKOFF RETURNS Andrew Brewer Otis Merrill Diondre Borel Curenski Gilleylen Randall Cobb PACKERS OPPONENTS. FIELD GOALS Mason Crosby.	897 897 773 Ret 6 1 1 9 13	49.8 49.8 45.5 FC 0 1 3 0 4 3 3 No 3 2 1 1 10 7	44.8 44.8 42.8 Yds 23 10 12 0 0 45 70 Yds 54 103 58 22 20 257 195	1 1 0 3.8 10.0 12.0 0.0 5.4 Avg 18.0 34.3 29.0 22.0 20.0 25.7 27.9 0-39 1/1	4 63 4 63 9 55 Long 7 10 12 20 Long 21 60 34 22 20 60 40	0 0 0 0 0 0 0 0 0 0 0 0 0 0 0 0 0 0 0
Tim Masthay	897 897 773 Ret 6 1 1 9 13	49.8 49.8 45.5 FC 0 1 3 0 4 3 3 No 3 2 1 1 10 7	44.8 44.8 42.8 Yds 23 10 12 0 45 70 Yds 54 103 58 22 20 257 195	1 1 0 3.8 10.0 12.0 0.0 5.4 Avg 18.0 34.3 29.0 22.0 22.0 25.7 27.9	4 63 4 63 9 55 Long 7 10 12 0 12 20 Long 21 60 34 22 20 60 40 40-49 2/2 2/2	0 0 0 0 0 0 0 0 0 0 0 0 0 0 0 0 0 0 0
Tim Masthay 18 PACKERS 18 OPPONENTS 17 PUNT RETURNS Diondre Borel Andrew Brewer Randall Cobb Shaky Smithson PACKERS OPPONENTS. KICKOFF RETURNS Andrew Brewer Otis Merrill Diondre Borel Curenski Gilleylen Randall Cobb PACKERS OPPONENTS. FIELD GOALS Mason Crosby.	897 897 773 Ret 6 1 1 9 13	49.8 49.8 45.5 FC 0 1 3 0 4 3 3 No 3 2 1 1 10 7	44.8 44.8 42.8 Yds 23 10 12 0 0 45 70 Yds 54 103 58 22 20 257 195	1 1 0 3.8 10.0 12.0 0.0 5.4 Avg 18.0 34.3 29.0 22.0 20.0 25.7 27.9 0-39 1/1	4 63 4 63 9 55 Long 7 10 12 20 Long 21 60 34 22 20 60 40	0 0 0 0 0 0 0 0 0 0 0 0 0 0 0 0 0 0 0

: Crosby: () (54N, 42G) (46G, 36G) Opponents: (35N) (53G, 47G, 52G, 56N, 34G) (42G, 30G)

<u>PASSING</u>	Att	Cmp	Yds	Cmp%	Yds/Att	TD	TD%	Int	Int%	Long	Sack/Lost	Rating
Graham Harrell	63	32	261	50.8	4.14	1	1.6	2	3.2	28	5/36	53.7
Aaron Rodgers	41	20	229	48.8	5.59	1	2.4	2	4.9	22	1/9	53.8
B.J. Coleman	11	5	44	45.5	4.00	0	0.0	1	9.1	12	0/0	18.8
PACKERS	115	57	534	49.6	4.64	2	1.7	5	4.3	28	6/45	50.4
OPPONENTS	92	52	636	56.5	6.91	3	3.3	4	4.3	45	4/31	70.7

THE DOPE SHEET (Y

2012 PRESEASON DEFENSIVE STATISTICS

Unofficial totals (based on press box statistics), through Aug. 23 at Cincinnati

	Total			Sacks/	Int/	Fum	For	Pass
<u>Player</u>	Tackles	Solo	<u>Asst</u>	Yards	Yards	Rec	<u>Fum</u>	<u>Def</u>
D.J. Smith	. 13	7	6	0.0/0.0	0/0	0	0	0
Anthony Levine	. 10	9	1	0.0/0.0	1/1	0	0	1
Jarrett Bush	. 9	8	1	0.0/0.0	0/0	0	0	0
Sean Richardson	. 9	8	1	0.0/0.0	0/0	1	0	0
A.J. Hawk	. 8	4	4	0.0/0.0	0/0	1	0	1
Casey Hayward	. 7	7	0	0.0/0.0	0/0	1	1	1
Brandian Ross		6	1	0.0/0.0	0/0	0	0	0
Dezman Moses		3	4	0.0/0.0	0/0	0	0	1
Robert Francois	. 6	5	1	0.0/0.0	0/0	0	0	0
Nick Perry	. 6	5	1	1.0/6.0	0/0	0	0	0
Jerron McMillian		4	1	0.0/0.0	0/0	0	0	0
M.D. Jennings	. 5	3	2	0.0/0.0	0/0	0	0	1
B.J. Raji		3	2	0.5/4.0	0/0	0	0	0
Ryan Pickett	. 5	2	3	0.0/0.0	0/0	0	0	0
Davon House	. 4	3	1	0.0/0.0	0/0	0	0	1
Daniel Muir	. 4	3	1	0.0/0.0	0/0	0	0	0
C.J. Wilson	. 4	3	1	0.0/0.0	0/0	0	0	1
Clay Matthews	. 4	2	2	0.5/4.0	0/0	0	0	1
Jerel Worthy		2	2	0.0/0.0	0/0	0	0	0
Jamari Lattimore		3	0	0.0/0.0	1/27	0	0	1
Otis Merrill		3	0	0.0/0.0	0/0	0	0	0
Morgan Burnett	. 3	2	1	0.0/0.0	0/0	0	0	0
Brad Jones	. 3	2	1	0.0/0.0	0/0	0	0	0
Terrell Manning	. 3	2	1	0.0/0.0	0/0	0	0	0
Philip Merling		2	1	0.0/0.0	0/0	0	0	0
Vic So'oto		2	1	1.0/8.0	0/0	0	0	0
Erik Walden	. 3	2	1	1.0/9.0	0/0	0	0	0
Tramon Williams		2	1	0.0/0.0	1/13	0	0	2
Desmond Bishop	. 2	2	0	0.0/0.0	0/0	0	0	0
Lawrence Guy	. 2	2	0	0.0/0.0	0/0	0	0	0
Mike Neal	. 2	2	0	0.0/0.0	0/0	0	0	0
Sam Shields	. 2	2	0	0.0/0.0	1/0	0	0	1
Micah Pellerin	. 1	1	0	0.0/0.0	0/0	0	0	0
Dion Turner	. 1	1	0	0.0/0.0	0/0	0	0	0
Charles Woodson	. 1	1	0	0.0/0.0	0/0	0	1	0
Jarius Wynn	. 1	1	0	0.0/0.0	0/0	0	0	0
Mike Daniels	. 1	0	1	0.0/0.0	0/0	0	0	0
Anthony Hargrove	. 0	0	0	0.0/0.0	0/0	0	0	1
Totals	162	119	43	4.0/31.0	4/41	3	2	13

SPECIAL TEAMS

<u>Player</u>	TT	FR	FF
Robert Francois	4	0	0
Brett Goode	3	0	0
Casey Hayward	2	0	0
Terrell Manning	2	0	0
Dion Turner	2	0	0
Curenski Gilleylen	1	0	0
Tori Gurley	1	0	0
M.D. Jennings	1	0	0
Brad Jones	1	0	0
Jamari Lattimore	1	0	0
Anthony Levine	1	0	0
Otis Merrill	1	0	0
Dezman Moses	1	0	0
Sean Richardson	1	0	0
Vic So'oto	1	0	0
Erik Walden	1	0	0
Shaky Smithson	0	1	0
Totals	24	1	0

MISCELLANEOUS TACKLES

<u>Player</u>	Tackles
Marc Tyler	2
Cedric Benson	
Randall Cobb	
B.J. Coleman	
Tom Crabtree	
James Jones	
Herb Taylor	
Totals	8



2011 REGULAR-SEASON STATISTICS

	Packers	Opponent
TOTAL FIRST DOWNS	353	358
RUSHING	89	96
PASSING	230	246
PENALTY	34	16
3RD DOWN: MADE/ATT	91/189	83/195
3RD DOWN PCT	48.1	42.6
4TH DOWN: MADE/ATT	4/8	4/16
4TH DOWN PCT	50.0	25.0
POSSESSION AVG	30:29	29:31
TOTAL NET YARDS	6482	6585
AVG. PER GAME	405.1	411.6
TOTAL PLAYS	988	1049
AVG. PER PLAY	6.6	6.3
NET YARDS RUSHING	1558	1789
AVG. PER GAME	97.4	111.8
TOTAL RUSHES	395	383
NET YARDS PASSING	4924	4796
AVG. PER GAME	307.8	299.8
SACKED/YARDS LOST	41/237	29/192
GROSS YARDS	5161	4988
ATT./COMPLETIONS	552/376	637/390
COMPLETION PCT	68.1	61.2
HAD INTERCEPTED	8	31
PUNTS/AVERAGE	55/45.6	58/43.0
NET PUNTING AVG	55/38.6	58/37.2
PENALTIES/YARDS	76/591	122/948
FUMBLES/BALL LOST	15/6	19/7
TOUCHDOWNS	70	41
RUSHING	12	10
PASSING	51	29
RETURNS	7	2

SCORE BY PERIODS			Q1	Q2	Q3	Q4	ОТ	PTS
PACKERS		- 1	32	154	150	124	0	560
OPPONENTS			66	97	66	130	0	359
SCORING	TD	-Ru	-Pa	-Rt	K-PAT	FG	s	PTS
Mason Crosby	0	0	0	0	68/69	24/28	0	140
Jordy Nelson	15	0	15	0			0	90
Greg Jennings	9	0	9	0			0	54
Jermichael Finley	8	0	8	0			0	48
James Jones	7	0	7	0			0	42
Donald Driver	6	0	6	0			0	36
John Kuhn	6	4	2	0			0	36
Randall Cobb	3	0	1	2			0	18
Ryan Grant	3	2	1	0			0	18
Aaron Rodgers	3	3	0	0			0	18
Tom Crabtree	1	0	1	0			0	6
Matt Flynn	1	1	0	0			0	6
Clay Matthews	1	0	0	1			0	6
Charlie Peprah	1	0	0	1			0	6
B.J. Raji	1	1	0	0			0	6
James Starks	1	1	0	0			0	6
Ryan Taylor	1	0	1	0			0	6
Erik Walden	1	0	0	1			0	6
Tramon Williams	1	0	0	1			0	6
Charles Woodson	1	0	0	1			0	6
PACKERS	70	12	51	7	68/69	24/28	0	560
OPPONENTS	41	10	29	2	35/35	22/27	0	359
2-Pt Conversions: Packer	s 0-1	, Op	pon	ents 4-6	5			

SACKS: Clay Matthews 6, Desmond Bishop 5, B.J. Raji 3, Erik Walden 3, Jarius Wynn 3, Charles Woodson 2, Jarrett Bush 1.5, A.J. Hawk 1.5, Morgan Burnett 1, Brad Jones 1, Vic So'oto 1, Frank Zombo 1, PACKERS 29, OPPONENTS 41

AR-SEASON STATIS	TICS	5				
RUSHING James Starks Ryan Grant Aaron Rodgers John Kuhn Brandon Saine Alex Green Tim Masthay Randall Cobb B.J. Raji Matt Flynn PACKERS OPPONENTS		No 133 134 60 30 18 3 1 2 1 13 395 383	Yds 578 559 257 78 69 11 6 5 1 -6 1558 1789	4.3 4.2 4.3 2.6 3.8 3.7 6.0 2.5 1.0 -0.5 3.9 4.7	Long 40 47t 25 12 8 8 6 4 1t 3t 47t 54t	TD 1 2 3 4 0 0 1 1 1 1 1 1 1 10
RECEIVING Jordy Nelson. Greg Jennings. Jermichael Finley James Jones. Donald Driver James Starks Randall Cobb Ryan Grant John Kuhn Brandon Saine Tom Crabtree Andrew Quarless D.J. Williams. Alex Green Ryan Taylor PACKERS OPPONENTS.		No 68 67 55 38 37 29 25 19 15 10 6 3 2 1 1 376 390	Yds 1263 949 767 635 445 216 375 268 77 69 38 36 13 6 4 5161 4988	Avg 18.6 14.2 13.9 16.7 12.0 7.4 15.0 14.1 5.1 6.9 6.3 12.0 6.5 6.0 4.0 13.7 12.8	93t 79t 41 70t 35t 17 61 80t 11 22 15 21 7 6 4t 93t 72	TD 15 9 8 7 6 0 1 1 2 0 1 5 1 2 9
INTERCEPTIONS Charles Woodson Charlie Peprah Tramon Williams Sam Shields Clay Matthews Morgan Burnett Jarrett Bush Robert Francois D.J. Smith PACKERS OPPONENTS		No 7 5 4 4 3 3 2 2 2 1 31 8	Yds 63 147 92 68 47 0 39 1 11 468 63	9.0 29.4 23.0 17.0 15.7 0.0 19.5 0.5 11.0 15.1 7.9	30t 76 43t 60 38t 0 35 1 11 76	TD 1 1 1 0 0 0 0 0 4 0
PUNTING No Tim Masthay 55 PACKERS 55 OPPONENTS 58	2506 2506	45.6 45.6	38.6 38.6	4 4	In 20 LG 23 71 23 71 18 71	0 0 0
PUNT RETURNS Randall Cobb Jarrett Bush Jordy Nelson. PACKERS OPPONENTS.	26 1 0 27 24	FC 18 0 1 19 10	Yds 295 0 0 295 305	Avg 11.3 0.0 0.0 10.9 12.7	80t 0 0 80t 72t	TD 1 0 1 1 1 1 1
KICKOFF RETURNS Randall Cobb Donald Driver Brandon Saine Tom Crabtree Pat Lee Charles Woodson PACKERS OPPONENTS.		No 34 2 2 1 1 1 41 59	Yds 941 5 40 11 -1 9 1005 1378	Avg 27.7 2.5 20.0 11.0 -1.0 9.0 24.5 23.4	Long 108t 5 20 11 -1 9 108t 57	TD 1 0 0 0 0 0 1 1 0
FIELD GOALS Mason Crosby. PACKERS OPPONENTS.	1-19 1/1 1/1 1/1	4	/5 /5	30-39 14/14 14/14 10/11	40-49 3/5 3/5 2/5	50+ 2/3 2/3 3/4

Crosby: () (37G, 19G, 34G) (37G, 28G) () (32G, 35G, 56G, 30G) (32G) (39G, 45G, 24G, 58G) (47G) (25G) (29RU) (35G, 32G) (43N, 31G) (34G, 38G, 49G, 33G) (54N) () (22G, 47N) Opponents: (30G, 38G) (20G, 33G, 21G) (25G) (27G) () (47N, 36G) (52G, 46G) (52G) (52N) (23G, 32G) (47N) (38G, 50G) () (19G, 32G, 46G, 20G) (49N, 35G, 30G) (30G, 39N)

<u>PASSING</u>	Att	Cmp	Yds	Cmp%	Yds/Att	TD	TD%	Int	Int%	Long	Sack/Lost	Rating
Aaron Rodgers	502	343	4643	68.3	9.25	45	9.0	6	1.2	93t	36/219	122.5
Matt Flynn	49	33	518	67.3	10.57	6	12.2	2	4.1	80t	5/18	124.8
Randall Cobb	1	0	0	0.0	0.0	0	0.0	0	0.0	0	0/0	39.6
PACKERS	552	376	5161	68.1	9.35	51	9.2	8	1.4	93t	41/237	122.6
OPPONENTS	637	390	4988	61.2	7.83	29	4.6	31	4.9	72	29/192	80.6

2011 REGULAR-SEASON DEFENSIVE STATISTICS

Official totals - based on coaches' film review, through Jan. 1 vs. Detroit

	Total			Sacks/	Int/	Fum	For	Pass
<u>Player</u>	Tackles	<u>Solo</u>	<u>Asst</u>	<u>Yards</u>	Yards	Rec	<u>Fum</u>	<u>Def</u>
Desmond Bishop	. 142	109	33	5.0/49.0	0/0	0	2	2
Morgan Burnett	. 107	83	24	1.0/3.0	3/0	2	2	14
A.J. Hawk	. 104	73	31	1.5/14.0	0/0	0	0	5
Charlie Peprah	. 96	80	16	0.0/0.0	5/147	0	1	14
Erik Walden		50	36	3.0/17.0	0/0	1	0	2
Charles Woodson	. 83	68	15	2.0/11.0	7/63	1	1	20
Clay Matthews		49	20	6.0/29.0	3/47	0	3	9
Tramon Williams	. 65	51	14	0.0/0.0	4/92	1	0	24
Ryan Pickett		24	30	0.0/0.0	0/0	0	0	2
B.J. Raji	. 43	19	24	3.0/15.0	0/0	1	0	3
D.J. Smith	. 38	26	12	0.0/0.0	1/11	0	0	2
Sam Shields	. 36	32	4	0.0/0.0	4/68	0	1	14
C.J. Wilson	. 35	21	14	0.0/0.0	0/0	0	0	0
Jarius Wynn	. 32	17	15	3.0/16.0	0/0	0	0	0
Robert Francois		15	6	0.0/0.0	2/1	0	1	3
Jarrett Bush	. 21	14	7	1.5/13.0	2/39	0	0	8
Howard Green	. 21	6	15	0.0/0.0	0/0	0	0	0
Frank Zombo	. 15	11	4	1.0/7.0	0/0	0	0	0
Brad Jones	. 12	6	6	1.0/7.0	0/0	0	0	0
Nick Collins	. 10	9	1	0.0/0.0	0/0	0	1	1
Vic So'oto	. 7	5	2	1.0/11.0	0/0	0	0	0
Mike Neal	. 5	3	2	0.0/0.0	0/0	0	0	0
Totals	1102	771	331	29.0/192.0	31/468	6	12	123

SPECIAL TEAMS

<u>Player</u>	TT	FR	<u>FF</u>
Jarrett Bush	12	0	0
Pat Lee	12	0	0
Brad Jones	11	0	0
D.J. Smith	11	0	0
Ryan Taylor	10	0	0
M.D. Jennings	9	0	0
Tom Crabtree	6	0	1
Sam Shields	6	0	0
Robert Francois	4	0	0
Jamari Lattimore	4	0	0
Charlie Peprah	4	0	0
Nick Collins	3	0	0
Mason Crosby		1	0
John Kuhn	3	0	0
Jordy Nelson	3	0	0
Brandon Saine	3	0	0
Vic So'oto	3	0	0
Andrew Quarless	2	0	0
D.J. Williams	2	0	0
Morgan Burnett	1	0	0
Brett Goode	1	0	0
Davon House	1	0	0
Tim Masthay	1	0	0
Erik Walden	1	0	1
Totals	116	1	2

DEFENSIVE SCORING

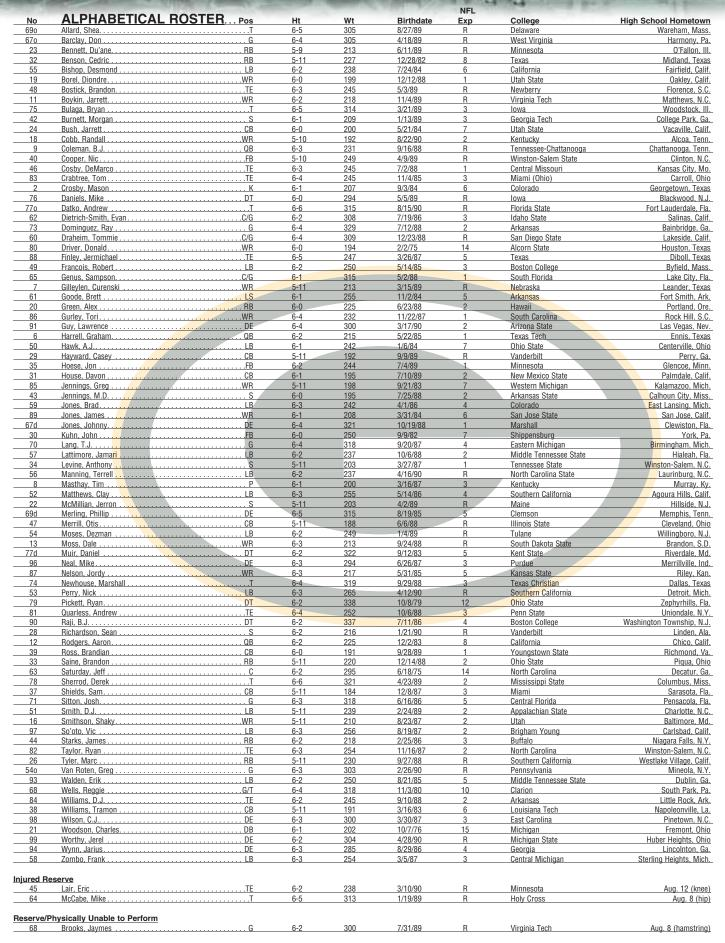
		Int	Fum	
<u>Player</u>	TD	Ret	Ret	Safeties
Clay Matthews	1	1	0	0
Charlie Peprah	1	1	0	0
Erik Walden		0	1	0
Tramon Williams	1	1	0	0
Charles Woodson	1	1	0	0
Totals	5	4	1	0

<u>Defensive touchdowns (5):</u>
Matthews — 38-yard INT return at N.Y. Giants (12/4) Peprah — 40-yard INT return at San Diego (11/6)
Walden — 5-yard fumble return vs. Oakland (12/11)
Williams — 43-yard INT return at San Diego (11/6)
Woodson — 30-yard INT return vs. Denver (10/2)

MISCELLANEOUS TACKLES

<u>Player</u>	<u>Tackles</u>
Jermichael Finley	2
T.J. Lang	
Tom Crabtree	
Greg Jennings	
James Jones	
Jordy Nelson	1
Derek Sherrod	
Totals	9

THE DOPE SHEET



THE DOPE SHEET (Y

No	NUMERICAL ROSTER	Pos	Ht	Wt	Ago	NFL	College	How Acquired	Reg. season GP/GS/DNP/IA
2	Mason Crosby		6-1	207	Age 27	Exp 6	College	D6c-07	0/0/0/0
6	Graham Harrell	QB	6-2	215	27	1	Texas Tech	FA-10	0/0/0/0
7	Curenski Gilleylen		5-11	213	23	R	Nebraska	FA-12	0/0/0/0
<u>8</u>	Tim Masthay		6-1 6-3	200 231	25 23	3 R	Kentucky Tennessee-Chattanooga	FA-10 D7b-12	0/0/0/0 0/0/0/0
11	Jarrett Boykin		6-2	218	22	R	Virginia Tech	FA-12	0/0/0/0
12	Aaron Rodgers	QB	6-2	225	28	8	California	D1-05	0/0/0/0
13	Dale Moss		6-3	213	23	R	South Dakota State	FA-12	0/0/0/0
16	Shaky Smithson		5-11	210	25	2 2	Utah	FA-11 D2-11	0/0/0/0 0/0/0/0
<u>18</u> 19	Randall Cobb		5-10 6-0	192 199	22 23	1	Kentucky Utah State	FA-11	0/0/0/0
20	Alex Green		6-0	225	24	2	Hawaii	D3-11	0/0/0/0
21	Charles Woodson	DB	6-1	202	35	15	Michigan	UFA-06 (Oak)	0/0/0/0
22	Jerron McMillian		5-11	203	23	R	Maine	D4b-12	0/0/0/0
23	Du'ane Bennett		5-9 6-0	213 200	23 28	R 7	Minnesota Utah State	FA-12 W-06 (Car)	0/0/0/0 0/0/0/0
26	Marc Tyler		5-11	230	23	R	Southern California	FA-12	0/0/0/0
28	Sean Richardson		6-2	216	22	R	Vanderbilt	FA-12	0/0/0/0
29	Casey Hayward		5-11	192	22	R	Vanderbilt	D2b-12	0/0/0/0
30	John Kuhn		6-0	250	29	7	Shippensburg	W-07 (Pitt)	0/0/0/0
31	Davon House		6-1	195	23	2	New Mexico State	D4-11	0/0/0/0
32	Cedric BensonBrandon Saine		5-11 5-11	227 220	29 23	<u>8</u> 2	Texas Ohio State	FA-12 FA-11	0/0/0/0 0/0/0/0
34	Anthony Levine		5-11	203	25	1	Tennessee State	FA-10	0/0/0/0
35	Jon Hoese		6-2	244	23	1	Minnesota	FA-11	0/0/0/0
37	Sam Shields	CB	5-11	184	24	3	Miami	FA-10	0/0/0/0
38	Tramon Williams		5-11	191	29	6	Louisiana Tech	FA-06	0/0/0/0
39	Brandian Ross		6-0	191	22	1	Youngstown State	FA-11	0/0/0/0
<u>40</u> 42	Nic Cooper		5-10 6-1	249 209	23 23	R 3	Winston-Salem State Georgia Tech	FA-12 D3-10	0/0/0/0 0/0/0/0
42	M.D. Jennings.		6-0	195	24	2	Arkansas State	FA-11	0/0/0/0
44	James Starks		6-2	218	26	3	Buffalo	D6-10	0/0/0/0
46	DeMarco Cosby		6-3	245	24	1	Central Missouri	FA-12	0/0/0/0
47	Otis Merrill		5-11	188	24	R	Illinois State	FA-12	0/0/0/0
48	Brandon Bostick		6-3	245 250	23 27	R 3	Newberry Reston College	FA-12 FA-09	0/0/0/0 0/0/0/0
<u>49</u> 50	A.J. Hawk		6-1	242	28	<u>3</u>	Boston College Ohio State	D1-06	0/0/0/0
51	D.J. Smith.		5-11	239	23	2	Appalachian State	D6b-11	0/0/0/0
52	Clay Matthews		6-3	255	26	4	Southern California	D1b-09	0/0/0/0
53	Nick Perry		6-3	265	22	R	Southern California	D1-12	0/0/0/0
540	Greg Van Roten		6-3	303	22	R	Pennsylvania	FA-12	0/0/0/0
<u>54d</u> 55	Dezman Moses		6-2 6-2	249 238	23 28	R 6	Tulane	FA-12 D6b-07	0/0/0/0 0/0/0/0
56	Desmond Bishop Terrell Manning		6-2	238	28	R	California North Carolina State	D50-07	0/0/0/0
57	Jamari Lattimor <mark>e.</mark>		6-2	237	23	2	Middle Tennessee State	FA-11	0/0/0/0
58	Frank Zombo		6-3	254	25	3	Central Michigan	FA-10	0/0/0/0
59	Brad Jones		6-3	242	26	4	Colorado	D7-09	0/0/0/0
60	Tommie Draheim		6-4	309	23	R	San Diego State	FA-12	0/0/0/0
61 62	Brett GoodeEvan Dietrich-Smith		6-1 6-2	255 308	27 26	<u>5</u> 3	Arkansas Idaho State	FA-08 FA-10	0/0/0/0 0/0/0/0
63	Jeff Saturday.		6-2	295	37	14	North Carolina	UFA-12 (Ind)	0/0/0/0
65	Sampson Genus		6-1	323	24	1	South Florida	FA-11	0/0/0/0
670	Don Barclay		6-4	305	23	R	West Virginia	FA-12	0/0/0/0
67d	Johnny Jones		6-4	321	22	1	Marshall	FA-11	0/0/0/0
68 690	Reggie Wells		6-4 6-5	318 305	31 23	10 R	Clarion	FA-12 FA-12	0/0/0/0 0/0/0/0
69d	Shea Allard		6-5	315	27	n5	<u>Delaware</u> Clemson	FA-12 FA-12	0/0/0/0
70	T.J. Lang.		6-4	318	24	4	Eastern Michigan	D4-09	0/0/0/0
71	Josh Sitton		6-3	318	26	5	Central Florida	D4b-08	0/0/0/0
73	Ray Dominguez		6-4	329	24	2	Arkansas	FA-11	0/0/0/0
74	Marshall Newhouse		6-4	319	23	3	Texas Christian	D5b-10	0/0/0/0
<u>75</u> 76	Bryan Bulaga		6-5 6-0	314 294	23 23	3 R	lowa Iowa	D1-10 D4a-12	0/0/0/0 0/0/0/0
770	Andrew Datko		6-6	315	22	R	Florida State	D7a-12	0/0/0/0
77d	Daniel Muir		6-2	322	28	5	Kent State	FA-12	0/0/0/0
78	Derek Sherrod.		6-6	321	23	2	Mississippi State	D1-11	0/0/0/0
79	Ryan Pickett		6-2	338	32	12	Ohio State	UFA-06 (StL)	0/0/0/0
80 81	Donald Driver		6-0 6-4	194 252	37 23	14 3	Alcorn State Penn State	D7b-99 D5a-10	0/0/0/0 0/0/0/0
82	Ryan Taylor.		6-3	254	24	2	North Carolina	D7a-10	0/0/0/0
83	Tom Crabtree		6-4	245	26	3	Miami (Ohio)	FA-09	0/0/0/0
84	D.J. Williams	TE	6-2	245	23	2	Arkansas	D5-11	0/0/0/0
85	Greg Jennings	WR	5-11	198	28	7	Western Michigan	D2b-06	0/0/0/0
86	Tori Gurley		6-4	232	24	15	South Carolina	FA-11	0/0/0/0
<u>87</u> 88	Jordy Nelson		6-3 6-5	217 247	27 25	<u> </u>	Kansas State Texas	D2a-08 D3-08	0/0/0/0 0/0/0/0
89	James Jones.		6-1	208	28	6	San Jose State	D3a-07	0/0/0/0
90	B.J. Raji		6-2	337	26	4	Boston College	D1a-09	0/0/0/0
91	Lawrence Guy	DE	6-4	300	22	2	Arizona State	D7b-11	0/0/0/0
93	Erik Walden.		6-2	250	27	5	Middle Tennessee State	FA-10	0/0/0/0
94	Jarius Wynn		6-3	285	26	4	Georgia	D6a-09 (FA-10)	0/0/0/0
96 97	Mike Neal		6-3 6-3	294 256	25 25	<u>3</u> 2	Purdue Brigham Young	D2-10 FA-11	0/0/0/0 0/0/0/0
98	C.J. Wilson		6-3	300	25 25	3	East Carolina	D7-10	0/0/0/0
99	Jerel Worthy		6-2	304	22	R	Michigan State	D2a-12	0/0/0/0
		·			-				
Injured Re						_	Monard	EA 10	= := := :
<u>45</u> 64	Eric Lair		6-2 6-5	238 313	22 23	R R	Minnesota Holy Cross	FA-12 FA-12	0/0/0/0 0/0/0/0
U4	IVIING IVICOAUE		0-0	313	۷۵	n	HUIY GIUSS	FM-12	0/0/0/0
Reserve/P	hysically Unable to Perform								
68	Jaymes Brooks	G	6-2	300	23	R	Virginia Tech	FA-12	0/0/0/0

ROSTER BY POSITION

QUARTERBACK (3/2)

B.J. Coleman Graham Harrell Aaron Rodgers

FULLBACK (3/1)

Nic Cooper Jon Hoese John Kuhn

RUNNING BACK (6/3)

Du'ane Bennett Cedric Benson Alex Green Brandon Saine James Starks Marc Tyler

WIDE RECEIVER (11/5)

Diondre Borel
Jarrett Boykin
Randall Cobb
Donald Driver
Curenski Gilleylen
Tori Gurley
Greg Jennings
James Jones
Dale Moss
Jordy Nelson
Shaky Smithson

TIGHT END (7/5)

Brandon Bostick
DeMarco Cosby
Tom Crabtree
Jermichael Finley
Andrew Quarless
Ryan Taylor
D.J. Williams

OFFENSIVE LINE (15/8)

Don Barclay
Bryan Bulaga
Andrew Datko
Evan Dietrich-Smith
Ray Dominguez
Tommie Draheim
Sampson Genus
T.J. Lang
Marshall Newhouse
Jeff Saturday
Derek Sherrod
Josh Sitton
Greg Van Roten
Reggie Wells

Shea Allard

DEFENSIVE LINE (11/6)

Mike Daniels
Lawrence Guy
Johnny Jones
Phillip Merling
Daniel Muir
Mike Neal
Ryan Pickett
B.J. Raji
C.J. Wilson
Jerel Worthy
Jarius Wynn

LINEBACKER (13/10)

Desmond Bishop Robert Francois A.J. Hawk Brad Jones Jamari Lattimore Terrell Manning Clay Matthews Dezman Moses Nick Perry D.J. Smith Vic So'oto Erik Walden Frank Zombo

CORNERBACK (7/6)

Jarrett Bush
Casey Hayward
Davon House
Otis Merrill
Brandian Ross
Sam Shields
Tramon Williams

SAFETY (6/4)

Morgan Burnett
M.D. Jennings
Anthony Levine
Jerron McMillian
Sean Richardson
Charles Woodson (also CB)

SPECIALIST (3/3)

Mason Crosby Brett Goode Tim Masthay

Rookies and first-year players are underlined

The first number lists how many players are currently at that position, while the second indicates how many players at that position were on the Packers' opening-day roster in 2011.

PRONUNCIATION GUIDE

Shea Allard
Don BarclayBAR-clay
Du'ane Bennett
Diondre Borel Dee-on-dray Buh-rell
Bryan BulagaBuh-LAH-gah
Tommie Draheim Dray-hime
Robert FrancoisFran-swah
Sampson Genus Jean-us
Curenski Gilleylen Cur-ren-skee Gill-luh-len
Brett Goode
Graham Harrell
Jon Hoese
John Kuhn KOON
Anthony Levine

Tim Masthay MASS-tay
Jerron McMillian Juh-ron Mick-mill-in
Daniel Muir
Ryan PickettPICK-ett
Andrew QuarlessQUAR-liss
B.J. Raji Rah-jee
Brandian RossBrandon
Brandon Saine SAIN
Derek Sherrod sher-ROD
Josh Sitton Sitt-en
Vic So'oto So-OH-toe
Tramon WilliamsTrah-mahn
Juh-rel

National Football League Game Summary

NFL Copyright © 2012 by The National Football League. All rights reserved. This summary and play-by-play is for the express purpose of assisting media in their coverage of the game; any other use of this material is prohibited without the written permission of the National Football League.

Updated: 8/23/2012

Date: Thursday, 8/23/2012 Green Bay Packers at Cincinnati Bengals Start Time: 7:06 PM EST

at Paul Brown Stadium, Cincinnati, Ohio

— Game Day Weather —

Game Weather: Sunny

Temp: 86° F (30.0° C) Humidity: 35%, Wind: SE 6 mph

Played Outdoor on Turf: FieldTurf

Officials -

Referee: Layne, Paul (64) Umpire: Hawkins, Lemuel (47)
Line Judge: Vachon, John (123) Side Judge: Hendley, Steve (136)

Head Linesman: Peek, Mike (77) Field Judge: White, Calvin (127)

Back Judge: Hay, Greg (48) Replay Official: McGrath, Bob

- Lineups

	Green Bay Packers					Cincinnati Bengals					
	Offense		Defense			Offense		Defense			
WR	85 G.Jennings	LDE	79 R.Pickett	WR	85	A.Binns	LDE	92 J.Anderson			
LT	74 M.Newhouse	NT	90 B.Raji	LOT	77	A.Whitworth	NT	94 D.Peko			
LG	70 T.Lang	RDE	98 C.Wilson	LG	65	C.Boling	DT	97 G.Atkins			
С	63 J.Saturday	LOLB	53 N.Perry	С	64	K.Cook	RDE	93 Mich.Johnson			
RG	71 J.Sitton	BLB	50 A.Hawk	RG	68	K.Zeitler	SLB	99 M.Lawson			
RT	75 B.Bulaga	MLB	51 D.Smith	ROT	71	A.Smith	MLB	56 R.Muckelroy			
TE	83 T.Crabtree	ROLB	52 C.Matthews	TE	86	D.Lee	WLB	53 T.Howard			
WR	87 J.Nelson	LCB	38 T.Williams	WR	18	A.Green	SS	22 N.Clements			
QB	12 A.Rodgers	RCB	24 J.Bush	QB	14	A.Dalton	RCB	29 L.Hall			
RB	20 A.Green	SS	21 C.Woodson	НВ	40	B.Leonard	LCB	23 T.Newman			
WR	80 D.Driver	FS	42 M.Burnett	FB	36	C.Pressley	FS	20 R.Nelson			

K 2 M.Crosby, QB 6 G.Harrell, WR 7 C.Gilleylen, P 8 T.Masthay, QB 9 B.Coleman, WR 11 J.Boykin, WR 13 D.Moss, WR 17 A.Brewer, WR 18 R.Cobb, WR 19 D.Borel, S 22 J.McMillian, RB 26 M.Tyler, S 28 S.Richardson, CB 29 C.Hayward, FB 30 J.Kuhn, S 32 M.Pellerin, RB 32 C.Benson, S 34 A.Levine, CB 37 S.Shields, CB 39 B.Ross, FB 40 N.Cooper, CB 41 D.Turner, S 43 M.Jennings, CB 47 O.Merrill, TE 48 B.Bostick, LB 49 R.Francois, LB 54 D.Moses, G 54 G.Van Roten, LB 56 T.Manning, LB 57 J.Lattimore, LB 59 B.Jones, C/G 60 T.Draheim, LS 61 B.Goode, C/G 62 E.Dietrich-Smith, C/G 65 S.Genus, G 67 D.Barclay, G/T 68 R.Wells, DE 69 P.Merling, T 69 S.Allard, T 72 H.Taylor, DT 76 M.Daniels, DT 77 D.Muir, TE 82 R.Taylor, WR 86 T.Gurley, WR 89 Ja.Jones, DE 91 L.Guy, LB

Substitutions

K 2 M.Nugent, QB 5 Z.Robinson, QB 7 B.Gradkowski, QB 9 T.Hansen, P 10 K.Huber, WR 12 M.Sanu, WR 15 J.Hilton, WR 16 A.Hawkins, WR 17 V.Hazelton, WR 19 B.Tate, S 26 T.Mays, HB 30 C.Peerman, FB 32 J.Brooks, HB 33 A.Brown, HB 34 D.Herron, FB 35 J.Develin, CB 37 C.Lewis-Harris, CB 39 T.Rogers, CB 41 T.Heath, S 43 G.Iloka, S 45 J.Miles, LS 46 C.Harris, LB 47 G.Hunter, LS 48 B.Davis, LB 49 E.Lamur, DE 50 Mica.Johnson, LB 51 D.Skuta, LB 52 D.Moch, LB 55 V.Burfict, LB 57 V.Rey, G 60 O.Hudson, G 61 M.Murphy, C 62 R.Stephens, G 66 T.Robinson, DT 67 V.Meatoga, OT 73 A.Collins, OT 74 D.Roland, DT 75 D.Still, OT 76 M.O'Donnell, DT 79 B.Thompson, TE 80 O.Charles, TE 81 C.Cochart, WR 82 M.Jones, WR 83 K.Moore, WR 88 R.Whalen, DT 98 N.Hayden

Substitutions -

Did Not Play

93 E.Walden, DE 94 J.Wynn, DE 96 M.Neal, LB 97 V.So'oto, DE 99 J.Worthy

Did Not Play -

WR 16 S.Smithson, RB 23 D.Bennett, CB 31 D.House, RB 33 B.Saine, FB 35 J.Hoese, RB 44 J.Starks, TE 46 D.Cosby, LB 55 D.Bishop, LB 58 F.Zombo, DE 67 Jo.Jones, G 73 R.Dominguez, T 77 A.Datko, T 78 D.Sherrod, TE 81 A.Quarless, TE 84 D.Williams, TE 88 J.Finley, DE 95 T.Hargrove

CB 21 B.Ghee, CB 24 A.Jones, CB 25 J.Allen, CB 27 D.Kirkpatrick, HB 28 B.Scott, S 31 R.Sands, CB 38 S.Prater, HB 42 B.Green-Ellis, S 44 T.Dye, LB 58 R.Maualuga, DE 69 D.Evans, G 70 T.Wharton, TE 84 J.Gresham, DT 90 P.Sims, DE 91 R.Geathers, DE 95 L.Black, DE 96 C.Dunlap

Not Active

Not Active

		Field Goals (made () & missed)						
M.Crosby	(46) (36)	M.Nugent	M.Nugent			(42) (30)		
		1	2	3	4	ОТ	Total	
VISITOR:	Green Bay Packers	14	3	0	10	0	27	
HOME:	Cincinnati Bengals	3	3	7	0	0	13	

Team	Qtr	Time	Play Description (Extra Point) (Drive Info)	Visitor	Home
Packers	1	7:56	A.Rodgers 12 yd. run (M.Crosby kick) (5-57, 2:06)	7	0
Packers	1	3:26	A.Rodgers 5 yd. run (M.Crosby kick) (7-69, 3:14)	14	0
Bengals	1	0:16	M.Nugent 42 yd. Field Goal (9-55, 3:10)	14	3

Scoring Plays

National Football League Game Summary

NFL Copyright © 2012 by The National Football League. All rights reserved. This summary and play-by-play is for the express purpose of assisting media in their coverage of the game; any other use of this material is prohibited without the written permission of the National Football League.

Updated: 8/23/2012

Bengals	2	10:08	M.Nugent 30 yd. Field Goal (9-13, 3:40)	14	6
Packers	2	4:59	M.Crosby 46 yd. Field Goal (11-51, 5:09)	17	6
Bengals	3	4:51	M.Jones 15 yd. pass from B.Gradkowski (M.Nugent kick) (1-15, 0:04)	17	13
Packers	4	8:11	M.Crosby 36 yd. Field Goal (12-32, 4:49)	20	13
Packers	4	2:57	J.Lattimore 27 yd. interception return (M.Crosby kick)	27	13
Paid Attenda	nce: 52 58	R4		Tin	ne: 3:06

Final Individual Statistics

	Gree	en Bay	y Pac	kers						Cine	cinnat	ti Ben	gals			
RUSHING			ATT	YDS	AVO	3	LG	TD	RUSHING			ATT	YDS	AVG	LG	TD
A.Rodgers			6	52	8.	7	14	2	A.Dalton			3	36	12.0	28	0
M.Tyler			12	46	3.		9	0	B.Leonard			4	19	4.8		
C.Benson			6	38	6.		11	0	C.Peerman			4	9	2.3		
J.Kuhn			3	19	6.		9	0	A.Brown			3	2	0.7		
G.Harrell			2	12	6.		12	0	D.Herron			2	1	0.5		
A.Green			5	10	2.0		3	0	J.Brooks			1	1	1.0		
N.Cooper			5	9	1.3		6	0	5.5.00.0			_	_		_	· ·
B.Coleman			1	-2	-2.0		-2	0								
Total			40	184	4.0		14	2	Total			17	68	4.0	28	0
PASSING	ATT	СМР	YDS	SK/YD	TD	LG	IN	RT	PASSING	ATT	СМР	YDS	SK/YD	TD	LG IN	RT
A.Rodgers	22	12	154	1/9	0	22	1	57.8	A.Dalton	17	5	40	2/17	0	11 0	39.6
G.Harrell	12	5	26	3/28	0	11	0	49.3	B.Gradkowski	12	7	61	0/0	1	15 0	99.7
B.Coleman	2	1	8	0/0	0	8	0	60.4	T.Hansen	5	3	43	0/0	0	30 1	48.3
				•					Z.Robinson	1	0	0	0/0	0	0 1	0.0
Total	36	18	188	4/37	0	22	1	53.9	Total	35	15	144	2/17	1	30 2	40.7
PASS RECEIVING		TAR	REC	YDS	AVO	3	LG	TD	PASS RECEIVING		TAR	REC	YDS	AVG	LG	TD
G.Jennings		5	2	37	18.	5	19	0	M.Jones		3	2	21	10.5	15	1
T.Crabtree		2	2	30	15.0	0	22	0	B.Tate		3	2	19	9.5	10	0
J.Nelson		4	2	26	13.0	0	14	0	M.Sanu		3	2	14	7.0	8	0
R.Cobb		2	2	23	11.	5	13	0	D.Herron		3	2	14	7.0	7	0
D.Borel		6	2	8	4.0	0	8	0	J.Hilton		1	1	30	30.0	30	0
R.Taylor		3	2	7	3.	5	6	0	V.Hazelton		2	1	14	14.0	14	0
D.Driver		2	1	16	16.		16	0	A.Binns		3	1	11	11.0		
M.Tyler		1	1	11	11.0		11	0	B.Leonard		2	1	7	7.0		
C.Benson		2	1	10	10.0		10	0	J.Brooks		1	1	6	6.0		
A.Brewer		1	1	8	8.0		8	0	C.Cochart		3	1	5	5.0		
A.Green		1	1	6	6.0		6	0	A.Green		6	1	3	3.0		
T.Gurley		1	1	6	6.0		6	0	J.Develin		1	0	0	0.0		
J.Kuhn		1	0	0	0.0		0	0	D.Lee		1	0	0	0.0		
Ja.Jones		1	0	0	0.0		0	0	R.Whalen		1	0	0	0.0		
B.Bostick		1	0	0	0.0		0	0	O.Charles		1	0	0	0.0		
D.Moss		1	0	0	0.0		0	0	O Charles		-	·	Ū	0.0	•	Ū
C.Gilleylen		1	0	0	0.0		0	0								
Total		35	18	188	10.		22	0	Total		34	15	144	9.6	30	1
		33	NO	YDS					INTERCEPTIONS		51	NO	YDS	AVG		
INTERCEPTIONS					AVO		LG	TD								
J.Lattimore			1	27	27.0		27	1	T.Newman			1	30	30.0	30	0
S.Shields			1	0	0.0		0	0	-				20	20.0		
Total			2	27	13.		27	1	Total			1	30	30.0		
PUNTING			AVG	NET	TI		N20	LG	PUNTING	NO	YDS	AVG	NET	ТВ		
T.Masthay	6	291	48.5	45.5		0	3	58	K.Huber	8	372	46.5	42.3	0		
Total	6	291	48.5	45.5	(0	3	58	Total	8	372	46.5	42.3	0	3	55
PUNT RETURNS		NO	YDS	AVG	F		LG	TD	PUNT RETURNS		NO	YDS	AVG	FC		
D.Borel		5	22	4.4		0	7	0	A.Hawkins		3	-1	-0.3	0		
R.Cobb		1	12	12.0		1	12	0	M.Jones		2	19	9.5	0		
[DOWNED]		1	0	0.0	(0	0	0	B.Tate		0	0	0.0	1		0
Total		6	34	5.7		1	12	0	Total		5	18	3.6	1	18	0
KICKOFF RETURNS		NO	YDS	AVG	F	C	LG	TD	KICKOFF RETURNS		NO	YDS	AVG	FC	LG	TD
R.Cobb		1	20	20.0	-	0	20	0	A.Brown		1	40	40.0	0	40	0
[TOUCHBACK]		3	0	0.0	(0	0	0	B.Tate		1	25	25.0	0	25	0
									[TOUCHBACK]		4	0	0.0	0	0	0
Total		1	20	20.0	(0	20	0	Total		2	65	32.5	0	40	0

Final Individual Statistics

Green Bay Packers										
FUMBLES	FUM	LOST	OWN-REC	YDS	TD	FORCED	OPP-REC	YDS	TD	OUT-BDS
G.Harrell	1	1	0	-1	0	0	0	0	0	0
C.Hayward	0	0	0	0	0	1	0	0	0	0
S.Richardson	0	0	0	0	0	0	1	7	0	0
Total	1	1	0	-1	0	1	1	7	0	0
Cincinnati Bengals										
FUMBLES	FUM	LOST	OWN-REC	YDS	TD	FORCED	OPP-REC	YDS	TD	OUT-BDS
J.Brooks	1	1	0	0	0	0	0	0	0	0
A.Hawkins	1	0	0	0	0	0	0	0	0	1
Mica.Johnson	0	0	0	0	0	0	1	0	0	0
Total	2	1	0	0	0	0	1	0	0	1

Final Team Statistics

	Visitor Packers	Home
TOTAL FIRST DOWNS	22	Bengals 9
By Rushing	12	2
By Passing	9	7
By Penalty	1	0
THIRD DOWN EFFICIENCY	7-18-39%	1-12-8%
FOURTH DOWN EFFICIENCY	2-3-67%	0-1-0%
TOTAL NET YARDS	335	195
Total Offensive Plays (inc. times thrown passing)	80	54
Average gain per offensive play	4.2	3.6
NET YARDS RUSHING	184	68
Total Rushing Plays	40	17
Average gain per rushing play	4.6	4.0
Tackles for a loss-number and yards	1-1	4-6
NET YARDS PASSING	151	127
Times thrown - yards lost attempting to pass	4-37	2-17
Gross yards passing	188	144
PASS ATTEMPTS-COMPLETIONS-HAD INTERCEPTED	36-18-1	35-15-2
Avg gain per pass play (inc.# thrown passing)	3.8	3.4
KICKOFFS Number-In End Zone-Touchbacks	6-6-4	4-3-3
PUNTS Number and Average	6-48.5	8-46.5
Had Blocked	0	0
FGs - PATs Had Blocked	0-0	0-0
Net Punting Average	45.5	42.3
TOTAL RETURN YARDAGE (Not Including Kickoffs)	61	48
No. and Yards Punt Returns	6-34	5-18
No. and Yards Kickoff Returns	1-20	2-65
No. and Yards Interception Returns	2-27	1-30
PENALTIES Number and Yards	4-25	4-35
FUMBLES Number and Lost	1-1	2-1
TOUCHDOWNS	3	1
Rushing	2	0
Passing	0	1
Interceptions	1	0
EXTRA POINTS Made-Attempts	3-3	1-1
Kicking Made-Attempts	3-3	1-1
FIELD GOALS Made-Attempts	2-2	2-2
RED ZONE EFFICIENCY	2-4-50%	1-2-50%
GOAL TO GO EFFICIENCY	1-2-50%	0-1-0%
SAFETIES	0	0
FINAL SCORE	27	13
TIME OF POSSESSION	36:21	23:39

Ball Possession And Drive Chart

Green Bay Packers

#	Time Recd	Time Lost	_	How Ball Obtained	Drive Began	# Play	Yds Gain	Yds Pen	Net Yds	1st Down	Last Scrm	How Given Up
1	15:00	12:11	2:49	Kickoff	GB 20	6	35	-5	30	2	50	Punt
2	10:02	7:56	2:06	Punt	GB 43	5	57	0	57	3	* CIN 12	Touchdown
3	6:40	3:26	3:14	Punt	GB 31	7	54	15	69	4	* CIN 5	Touchdown
4	0:16	13:48	1:28	Kickoff	GB 20	 5	19	0	19	1	GB 39	Interception
5	10:08	4:59	5:09	Kickoff	GB 21	11	51	0	51	4	CIN 28	Field Goal
6	3:27	1:00	2:27	Punt	GB 26	7	29	0	29	1	CIN 45	Downs
7	13:26	11:23	2:03	Punt	GB 22	3	-1	0	-1	0	GB 21	Punt
8	9:50	7:17	2:33	Punt	GB 28	6	11	5	16	1	GB 44	Punt
9	5:01	4:55	0:06	Punt	GB 16	1	-1	0	-1	0	GB 16	Fumble
10	4:51	3:21	1:30	Kickoff	GB 20	3	7	0	7	0	GB 27	Punt
11	1:12	13:07	3:05	Punt	GB 7	6	12	0	12	1	GB 19	Punt
12	13:00	8:11	4:49	Interception	50	12	32	0	32	3	* CIN 18	Field Goal
13	5:55	3:04	2:51	Punt	GB 9	5	21	-5	16	1	GB 25	Punt
14	2:11	0:00	2:11	Fumble	CIN 20	5	8	0	8	1	* CIN 10	End of Game

(393) Average GB 28

Cinc	inna	ti Re	ngals

#	Time Recd	Time Lost	_	How Ball Obtained	Drive Began	# Play	Yds Gain	Yds Pen	Net Yds	1st Down	Last Scrm	How Given Up
1	12:11	10:02	2:09	Punt	CIN 9	3	11	-5	6	0	CIN 15	Punt
2	7:56	6:40	1:16	Kickoff	CIN 20	3	-6	0	-6	0	CIN 14	Punt
3	3:26	0:16	3:10	Kickoff	CIN 20	9	55	0	55	3	GB 25	Field Goal
4	13:48	10:08	3:40	Interception	GB 25	9	13	0	13	2	* GB 12	Field Goal
5	4:59	3:27	1:32	Kickoff	CIN 20	3	9	0	9	0	CIN 29	Punt
6	1:00	0:00	1:00	Downs	CIN 45	4	5	0	5	0	50	Downs
7	15:00	13:26	1:34	Kickoff	CIN 34	3	4	0	4	0	CIN 38	Punt
8	11:23	9:50	1:33	Punt	CIN 26	3	7	0	7	0	CIN 33	Punt
9	7:17	5:01	2:16	Punt	CIN 23	5	21	0	21	1	CIN 44	Punt
10	4:55	4:51	0:04	Fumble	GB 15	1	15	0	15	1	* GB 15	Touchdown
11	3:21	1:12	2:09	Punt	CIN 28	5	18	0	18	1	CIN 46	Punt
12	13:07	13:00	0:07	Punt	CIN 41	1	0	0	0	0	CIN 41	Interception
13	8:11	5:55	2:16	Kickoff	CIN 20	4	36	-10	26	1	CIN 46	Punt
14	3:04	2:57	0:07	Punt	CIN 19	1	0	0	0	0	CIN 19	Interception
15	2:57	2:11	0:46	Kickoff	CIN 20	2	7	0	7	0	CIN 21	Fumble

(485) Average CIN 32

^{*} inside opponent's 20

Time of	Possession by Quarter	1st	2nd	3rd	4th	ОТ	Total
Visitor	Green Bay Packers	8:25	8:48	7:24	11:44		36:21
Home	Cincinnati Bengals	6:35	6:12	7:36	3:16		23:39

Packers: 4 - GB 20

Bengals: 6 - CIN 22

Kickoff Drive No.-Start Average

Final Defensive Statistics

Green Bay Packers			R	egular	Defens	ive Pl	ays					S	pecial 1	Геат	ıs			Misc		
	TKL	AST	СОМВ	SK	/ YDS	TFL	Q	IN	PD	FF	FR	TKL	AST	FF	FR	BL	TKL	AST	FF	FR
D.Moses	3	1	4	0	0	1	1	. 0	1	0	0	0	0	0	0	0	0	0	0	0
C.Matthews	2	1	3	0.5	4	0	1	. 0	1	0	0	0	0	0	0	0	0	0	0	0
R.Pickett	0	3	3	0	0	0	0	0	0	0	0	0	0	0	0	0	0	0	0	0
D.Smith	0	3	3	0	0	0	0	0	0	0	0	0	0	0	0	0	0	0	0	0
T.Williams	2	0	2	0	0	0	0	0	2	0	0	0	0	0	0	0	0	0	0	0
S.Shields	2	0	2	0	0	0	0	1	1	0	0	0	0	0	0	0	0	0	0	0
C.Hayward	2	0	2	0	0	0	0	0	0	1	0	0	1	0	0	0	0	0	0	0
A.Levine	2	0	2	0	0	0	0	0	0	0	0	0	0	0	0	0	0	0	0	0
M.Burnett	1	1	2	0	0	0	0	0	0	0	0	0	0	0	0	0	0	0	0	0
N.Perry	1	1	2	0	0	0	0	0	0	0	0	0	0	0	0	0	0	0	0	0
A.Hawk	1	1	2	0	0	0	0	0	0	0	0	0	0	0	0	0	0	0	0	0
J.Worthy	1	1	2	0	0	0	0	0	0	0	0	0	0	0	0	0	0	0	0	0
J.McMillian	1	1	2	0	0	0	0	0	0	0	0	0	0	0	0	0	0	0	0	0
E.Walden	1	0	1	1	9	1	2	. 0	0	0	0	0	0	0	0	0	0	0	0	0
M.Jennings	1	0	1	0	0	1	1	. 0	0	0	0	0	0	0	0	0	0	0	0	0
S.Richardson	1	0	1	0	0	0	0	0	0	0	1	0	0	0	0	0	0	0	0	0
R.Francois	1	0	1	0	0	0	0	0	0	0	0	0	1	0	0	0	0	0	0	0
J.Bush	1	0	1	0	0	0	0	0	0	0	0	0	0	0	0	0	0	0	0	0
B.Raji	0	1	1	0.5	4	0	1	. 0	0	0	0	0	0	0	0	0	0	0	0	0
T.Manning	0	1	1	0	0	0	1	. 0	0	0	0	1	1	0	0	0	0	0	0	0
C.Wilson	0	1	1	0	0	0	0	0	0	0	0	0	0	0	0	0	0	0	0	0
P.Merling	0	1	1	0	0	0	0	0	0	0	0	0	0	0	0	0	0	0	0	0
M.Neal	0	1	1	0	0	0	0	0	0	0	0	0	0	0	0	0	0	0	0	0
J.Lattimore	0	0	0	0	0	0	0	1	1	0	0	0	0	0	0	0	0	0	0	0
B.Jones	0	0	0	0	0	0	0	0	0	0	0	1	0	0	0	0	0	0	0	0
D.Turner	0	0	0	0	0	0	0	0	0	0	0	1	0	0	0	0	0	0	0	0
V.So'oto	0	0	0	0	0	0	0	0	0	0	0	0	1	0	0	0	0	0	0	0
C.Gilleylen	0	0	0	0	0	0	0	0	0	0	0	0	1	0	0	0	0	0	0	0
T.Gurley	0	0	0	0	0	0	0	0	0	0	0	0	1	0	0	0	0	0	0	0
C.Benson	0	0	0	0	0	0	0	0	0	0	0	0	0	0	0	0	1	0	0	0
M.Tyler	0	0	0	0	0	0	0	0	0	0	0	0	0	0	0	0	1	0	0	0
Total	23	18	41	2	17	3	7	2	6	1	1	3	6	0	0	0	2	0	0	0

TKL = Tackle AST = Assist COMB = Combined QH=QB Hit IN = Interception PD = Pass Defense FF = Forced Fumble FR = Fumble Recovery

Final Defensive Statistics

Cincinnati Bengals			R	egular	Defens	ive Pla	ays					5	Special '	Team	ıs			Misc		
	TKL	AST	СОМВ	SK	/ YDS	TFL	QH	IN	PD	FF	FR	TKL	AST	FF	FR	BL	TKL	AST	FF	FR
V.Rey	4	6	10	0	0	0	0	0	0	0	0	1	0	0	0	0	0	0	0	0
R.Muckelroy	5	1	6	1	14	1	1	0	0	0	0	0	0	0	0	0	0	0	0	0
T.Mays	4	2	6	0	0	0	0	0	0	0	0	0	0	0	0	0	0	0	0	0
J.Miles	2	3	5	0	0	0	0	0	2	0	0	0	0	0	0	0	0	0	0	0
N.Hayden	1	4	5	0	0	0	0	0	0	0	0	0	0	0	0	0	0	0	0	0
Mich.Johnson	2	2	4	0	0	0	0	0	1	0	0	0	0	0	0	0	0	0	0	0
D.Skuta	1	3	4	0	0	0	0	0	1	0	0	0	0	0	0	0	0	0	0	0
L.Hall	3	0	3	0	0	0	0	0	2	0	0	0	0	0	0	0	0	0	0	0
G.Atkins	3	0	3	0	0	0	0	0	0	0	0	0	0	0	0	0	0	0	0	0
C.Lewis-Harris	3	0	3	0	0	0	0	0	0	0	0	0	0	0	0	0	0	0	0	0
D.Still	0	3	3	0	0	0	2	0	0	0	0	0	0	0	0	0	0	0	0	0
T.Howard	2	0	2	1	9	1	1	0	0	0	0	0	0	0	0	0	0	0	0	0
T.Newman	2	0	2	0	0	0	0	1	1	0	0	0	0	0	0	0	0	0	0	0
Mica.Johnson	1	1	2	1	5	1	1	0	0	0	1	0	0	0	0	0	0	0	0	0
D.Moch	1	1	2	1	9	1	1	0	0	0	0	0	0	0	0	0	0	0	0	0
R.Nelson	1	1	2	0	0	0	0	0	1	0	0	0	0	0	0	0	0	0	0	0
D.Peko	1	1	2	0	0	0	0	0	0	0	0	0	0	0	0	0	0	0	0	0
T.Heath	1	1	2	0	0	0	0	0	0	0	0	0	0	0	0	0	0	0	0	0
B.Thompson	1	1	2	0	0	0	0	0	0	0	0	0	0	0	0	0	0	0	0	0
J.Anderson	1	0	1	0	0	0	0	0	0	0	0	0	0	0	0	0	0	0	0	0
N.Clements	1	0	1	0	0	0	0	0	0	0	0	0	0	0	0	0	0	0	0	0
G.Iloka	1	0	1	0	0	0	0	0	0	0	0	0	0	0	0	0	0	0	0	0
V.Burfict	0	1	1	0	0	0	0	0	1	0	0	0	0	0	0	0	0	0	0	0
V.Meatoga	0	1	1	0	0	0	0	0	0	0	0	0	0	0	0	0	0	0	0	0
C.Peerman	0	0	0	0	0	0	0	0	0	0	0	3	0	0	0	0	0	0	0	0
J.Develin	0	0	0	0	0	0	0	0	0	0	0	1	1	0	0	0	0	0	0	0
B.Davis	0	0	0	0	0	0	0	0	0	0	0	1	0	0	0	0	0	0	0	0
C.Cochart	0	0	0	0	0	0	0	0	0	0	0	0	1	0	0	0	0	0	0	0
R.Whalen	0	0	0	0	0	0	0	0	0	0	0	0	0	0	0	0	1	0	0	0
J.Brooks	0	0	0	0	0	0	0	0	0	0	0	0	0	0	0	0	1	0	0	0
Total	41	32	73	4	37	4	6	1	9	0	1	6	2	0	0	0	2	0	0	0

First Half Summary

					Fir	st	Ha	alf S	Summary	7							
	Р	ERIOD S	CORES						_	1E OF POSSESS	SION						
Packers		14	3 = 1	7			1	Packers		17:13							
Bengals		3	3 = 6				1	Bengals		12:47							
								Scorin	ng Plays ———								
Team Qtı	Time	Play D	escript	tion (Ext	ra Poi	int)	(Driv	e Info))					Vi	sito	r H	ome
Packers 1	7:56	A.Rodg	ers 12 y	yd. run (M	I.Crosl	by ki	ck) (5	-57, 2:0	06)						7	7	0
Packers 1				d. run (M.											14	4	0
Bengals 1				d. Field G				•	•						14	4	3
Bengals 2				d. Field G											14	4	6
Packers 2	4:59	M.Crosl	by 46 y	d. Field G	oal (1	1-51,	5:09)							17	7	6
TOTAL FIRST DO	4/3.10									Green Bay				Cincin	nati I	Benga	
TOTAL FIRST DO	_											5					5
First Downs R	_	sing-by P	'enalty								6 - 8 -					2 - 3 -	-
THIRD DOWN EFF											4-7-57				1	-7-14	
TOTAL NET YARD	_										24						87
Total Offensiv	,											10					29
NET YARDS RUSH NET YARDS PASS	_										10	_					64 23
Gross Yards I	_										14 15						23 40
Times thrown	Ü	ttempting	to nac	e								-9				2-	
Pass Attempts-Co	-									2	۱ - 12 - 2 <u>2</u>	_			10	- <u>-</u> - 5 - 6	
Punts-Number and	-	iaa iiitei	cepted	•						2	1 - 4					3 - 51	_
Penalties-Number	_										1 -				•	2 - 2	
Fumbles-Number											0 -	-				0 -	_
Red Zone Efficience										3	2-2-100	-				0-1-0	_
Average Drive Sta	-									_	GB 2					CIN:	
		reen Ba	y Pack	ers						Cin	cinnati		ıls				
RUSHING			ATT	YDS	AVG	 3	LG	TD	RUSHING			ATT	YDS	AVG		LG	TD
A.Rodgers			6	52	8.7	7	14	2	A.Dalton			3	36	12.0		28	0
C.Benson			6	38	6.3		11	0	B.Leonard			4	19	4.8		12	0
A.Green			5	10	2.0		3	0	C.Peerman			4	9	2.3		6	0
Total			17	100	5.9		14	2	Total			11	64	5.8		28	0
PASSING	ATT	СМР	YDS	SK/YD	TD	LG	IN	RT	PASSING	ATT	СМР	YDS	SK/YD	TD	LG	IN	RT
A.Rodgers	22	12	154	1/9	0	22	1	57.8	A.Dalton	16	5	40	2/17	0	11	0	40.6
Total	22	12	154	1/9	0	22	1	57.8	Total	16	5	40	2/17	0	11	0	40.6
PASS RECEIVING	G	TAR	REC	YDS	AVG	3	LG	TD	PASS RECEIVIN	IG	TAR	REC	YDS	AVG		LG	TD
G.Jennings		5	2	37	18.5	5	19	0	B.Tate		2	2	19	9.5		10	0
T.Crabtree		2	2	30	15.0)	22	0	A.Binns		3	1	11	11.0		11	0
J.Nelson		4	2	26	13.0)	14	0	B.Leonard		2	1	7	7.0		7	0
R.Cobb		2	2	23	11.5		13	0	A.Green		6	1	3	3.0		3	0
D.Driver		2	1	16	16.0)	16	0	J.Develin		1	0	0	0.0		0	0
C.Benson		2	1	10	10.0		10	0	D.Lee		1	0	0	0.0		0	0
R.Taylor		2	1	6	6.0		6	0									
A.Green		1	1	6	6.0		6	0									
Ja.Jones		1	0	0	0.0		0	0									
J.Kuhn		1	0	0	0.0)	0	0									
-		22	4.0	4-4	400	_		_	- · ·			_	4.0				_

22

12

154

12.8

Regular Defensive Plays

22

0

Total

15

Special Teams

5

40

8.0

Misc

11

0

Total

Green Bay Packers

First Half Summary

	TKL	AST	COMB	SK	/ YDS	TFL	Q	IN	PD	FF	FR	TKL	AST	FF	FR	BL	TKL	AST	FF	FR
C.Matthews	2	1	3	0.5	4	0	1	0	1	0	0	0	0	0	0	0	0	0	0	0
R.Pickett	0	3	3	0	0	0	0	0	0	0	0	0	0	0	0	0	0	0	0	0
D.Smith	0	3	3	0	0	0	0	0	0	0	0	0	0	0	0	0	0	0	0	0
D.Moses	2	0	2	0	0	0	0	0	0	0	0	0	0	0	0	0	0	0	0	0
Total	4	7	11	0.5	4	0	1	0	1	0	0	0	0	0	0	0	0	0	0	0

Cincinnati Bengals			R	egular	Defens	ive Pl	ays					S	pecial	Team	ıs			Misc		
	TKL	AST	СОМВ	SK	/ YDS	TFL	QH	IN	PD	FF	FR	TKL	AST	FF	FR	BL	TKL	AST	FF	FR
T.Mays	4	1	5	0	0	0	0	0	0	0	0	0	0	0	0	0	0	0	0	0
R.Muckelroy	4	1	5	0	0	0	0	0	0	0	0	0	0	0	0	0	0	0	0	0
Mich.Johnson	2	2	4	0	0	0	0	0	1	0	0	0	0	0	0	0	0	0	0	0
G.Atkins	3	0	3	0	0	0	0	0	0	0	0	0	0	0	0	0	0	0	0	0
Total	13	4	17	0	0	0	0	0	1	0	0	0	0	0	0	0	0	0	0	0

Green Bay Packers vs Cincinnati Bengals at Paul Brown Stadium First Quarter Play By Play 8/23/2012 CIN wins the coin toss and elects to defer. GB elects to Receive, and CIN elects to defend the south goal. M.Nugent kicks 73 yards from CIN 35 to GB -8. R.Cobb, Touchback. Green Bay Packers at 15:00 1-10-GB 20 (15:00) (Shotgun) A.Green right guard to GB 23 for 3 yards (J.Anderson). 2-7-GB 23 Р1 (14:29) A.Rodgers pass short right to J.Nelson pushed ob at GB 35 for 12 yards (T.Newman). 1-10-GB 35 (14:22) (Shotgun) A.Rodgers scrambles to GB 49 for 14 yards. R2 1-10-GB 49 (13:49) (Shotgun) A.Rodgers pass to A.Green to CIN 45 for 6 yards (N.Clements). 2-4-CIN 45 (13:09) A.Green left end to CIN 45 for no gain (G.Atkins). 3-4-CIN 45 (12:32) (Shotgun) PENALTY on GB-M.Newhouse, False Start, 5 yards, enforced at CIN 45 - No Play. 3-9-50 (12:25) (Shotgun) A.Rodgers pass incomplete short middle to J.Kuhn (Mich.Johnson). Penalty on GB-M.Newhouse, Offensive Holding, declined. 4-9-50 (12:19) T.Masthay punts 41 yards to CIN 9, Center-B.Goode, fair catch by B.Tate. Cincinnati Bengals at 12:11 1-10-CIN 9 (12:11) A.Dalton scrambles right end ran ob at CIN 12 for 3 yards (M.Burnett). 2-7-CIN 12 (11:45) B.Leonard right end to CIN 13 for 1 yard (R.Pickett; N.Perry). 3-6-CIN 13 (11:03) (Shotgun) PENALTY on CIN-A.Smith, False Start, 5 yards, enforced at CIN 13 - No Play. 3-11-CIN 8 (10:49) (Shotgun) A.Dalton pass short middle to B.Leonard to CIN 15 for 7 yards (C.Matthews). 4-4-CIN 15 (10:15) K.Huber punts 54 yards to GB 31, Center-C.Harris. R.Cobb to GB 43 for 12 yards (C.Peerman). Green Bay Packers at 10:02 1-10-GB 43 (10:02) A.Rodgers pass incomplete deep middle to J.Nelson. 2-10-GB 43 (9:52) A.Rodgers pass deep left to G.Jennings to CIN 38 for 19 yards (L.Hall). Р3 1-10-CIN 38 (9:14) (Shotgun) A.Rodgers pass short left to G.Jennings pushed ob at CIN 20 for 18 yards (T.Mays). (8:47) (Shotgun) A.Rodgers pass short middle to T.Crabtree to CIN 12 for 8 yards (R.Muckelroy). 1-10-CIN 20 2-2-CIN 12 (8:04) (Shotgun) A.Rodgers scrambles left end for 12 yards, TOUCHDOWN. R5 M.Crosby extra point is GOOD, Center-B.Goode, Holder-T.Masthay. GB 7 CIN 0, 5 plays, 57 yards, 2:06 drive, 7:04 elapsed M.Crosby kicks 73 yards from GB 35 to CIN -8. B.Tate, Touchback. Cincinnati Bengals at 7:56 1-10-CIN 20 (7:56) C.Peerman right guard to CIN 22 for 2 yards (R.Pickett; C.Wilson). 2-8-CIN 22 (7:19) A.Dalton pass incomplete short right. {Thrown away} 3-8-CIN 22 (7:10) (Shotgun) A.Dalton sacked at CIN 14 for -8 yards (sack split by C.Matthews and B.Raji). 4-16-CIN 14 (6:53) K.Huber punts 55 yards to GB 31, Center-C.Harris, downed by CIN-C.Peerman. Green Bay Packers at 6:40 1-10-GB 31 (6:40) (Run formation) A.Rodgers pass incomplete deep right to J.Nelson. (6:32) (Shotgun) C.Benson right guard to GB 39 for 8 yards (Mich.Johnson). 2-10-GB 31 3-2-GB 39 (6:00) (Shotgun) A.Rodgers pass short middle to T.Crabtree to CIN 39 for 22 yards (T.Mays). P6 PENALTY on CIN-T.Mays, Personal Foul, 15 yards, enforced at CIN 39. X7 Penalty on GB-J. Wynn, Defensive Offside, superseded. 1-10-CIN 24 (5:30) (Shotgun) C.Benson right tackle to CIN 15 for 9 yards (R.Nelson). 2-1-CIN 15 (5:00) A.Rodgers scrambles right end to CIN 4 for 11 yards (T.Mays). **R**8 Timeout #1 by GB at 04:12. (4:12) (Shotgun) C.Benson left guard to CIN 5 for -1 yards (Mich.Johnson; T.Mays). 1-4-CIN 4 2-5-CIN 5 (3:35) (Shotgun) A.Rodgers scrambles right end for 5 yards, TOUCHDOWN. R9 M.Crosby extra point is GOOD, Center-B.Goode, Holder-T.Masthay. GB 14 CIN 0, 7 plays, 69 yards, 1 penalty, 3:14 drive, 11:34 elapsed M.Crosby kicks 65 yards from GB 35 to end zone, Touchback. Cincinnati Bengals at 3:26

2-10-CIN 20 (3:23) (Shotgun) A.Dalton scrambles up the middle ran ob at CIN 48 for 28 yards (T.Williams). R1

1-10-CIN 48 (3:00) B.Leonard right guard to GB 40 for 12 yards (C.Matthews). R2

1-10-GB 40 (2:23) B.Leonard right end to GB 33 for 7 yards (D.Smith; M.Burnett).

(3:26) A.Dalton pass incomplete short left to A.Green (C.Matthews). {Knocked down at the line of scrimmage}

1-10-CIN 20

GB 14 CIN 3, 9 plays, 55 yards, 3:10 drive, 14:44 elapsed						
4-11-GB 25	(:22) M.Nugent 42 yard field goal is GOOD, Center-C.Harris, Holder-K.Huber.					
3-11-GB 25	(:28) (Shotgun) A.Dalton pass incomplete short left to B.Leonard.					
2-11-GB 25	(:34) A.Dalton pass incomplete deep right to A.Binns.					
1-10-GB 24	(1:14) B.Leonard left end to GB 25 for -1 yards (D.Smith; R.Pickett).					
2-3-GB 33	(1:44) A.Dalton pass short left to B.Tate to GB 24 for 9 yards (T.Williams).	P3				

M.Nugent kicks 72 yards from CIN 35 to GB -7. R.Cobb, Touchback.

Green Bay Packers at 0:16

1-10-GB 20 (:16) A.Green left tackle to GB 23 for 3 yards (D.Peko).

END OF QUARTER		Time	F	irst D	owns		Effici	Efficiencies		
	Score	Poss	R	P	X	T	3 Down	4 Down		
Green Bay Packers	14	8:25	4	4	1	9	1/2	0/0		
Cincinnati Bengals	3	6:35	2	1	0	3	0/3	0/0		

Green Bay Packers vs Cincinnati Bengals at Paul Brown Stadium Second Quarter Play By Play 8/23/2012 Green Bay Packers continued. 2-7-GB 23 (15:00) (Shotgun) A.Rodgers pass incomplete short left to R.Taylor (R.Nelson). 3-7-GB 23 (14:57) (Shotgun) A.Rodgers pass short middle to R.Cobb to GB 36 for 13 yards (L.Hall). P10 1-10-GB 36 (14:23) C.Benson up the middle to GB 39 for 3 yards (D.Peko; Mich.Johnson). 2-7-GB 39 (13:58) A.Rodgers pass deep right intended for Ja.Jones INTERCEPTED by T.Newman at CIN 45. T.Newman pushed ob at GB 25 for 30 yards Cincinnati Bengals at 13:48 1-10-GB 25 (13:48) A.Dalton pass incomplete deep left to A.Green (T.Williams). 2-10-GB 25 (13:42) C.Peerman right tackle to GB 22 for 3 yards (A.Levine). 3-7-GB 22 (13:02) (Shotgun) A.Dalton pass short middle to B.Tate to GB 12 for 10 yards (D.Moses). Ρ4 1-10-GB 12 (12:17) A.Dalton pass incomplete short left to A.Green (T.Williams). (12:11) (Shotgun) A.Dalton pass short middle to A.Binns to GB 1 for 11 yards (A.Hawk). P5 2-10-GB 12 1-1-GB 1 (11:31) A.Dalton pass incomplete short left to J.Develin [E.Walden]. 2-1-GB 1 (11:25) C.Peerman left tackle to GB 3 for -2 yards (D.Smith; A.Hawk). 3-3-GB 3 (10:39) (Shotgun) A.Dalton sacked at GB 12 for -9 yards (E.Walden). 4-12-GB 12 (10:12) M.Nugent 30 yard field goal is GOOD, Center-C.Harris, Holder-K.Huber. GB 14 CIN 6, 9 plays, 13 yards, 3:40 drive, 4:52 elapsed M.Nugent kicks 64 yards from CIN 35 to GB 1. R.Cobb to GB 21 for 20 yards (C.Peerman). Green Bay Packers at 10:08, (1st play from scrimmage 10:03) 1-10-GB 21 (10:03) (Shotgun) A.Rodgers pass incomplete deep left to G.Jennings (L.Hall). 2-10-GB 21 (9:56) (Shotgun) A.Rodgers pass short middle to R.Taylor to GB 27 for 6 yards (T.Mays). R11 3-4-GB 27 (9:12) (Shotgun) A.Rodgers scrambles right end ran ob at GB 33 for 6 yards (R.Muckelroy). 1-10-GB 33 (8:44) (Shotgun) C.Benson left guard to GB 44 for 11 yards (R.Nelson; R.Muckelroy). R12 1-10-GB 44 (8:12) (Shotgun) A.Rodgers pass short middle to C.Benson to CIN 46 for 10 yards (R.Muckelroy). P13 1-10-CIN 46 (7:34) A.Green right end to CIN 45 for 1 yard (G.Atkins). 2-9-CIN 45 (7:05) A.Rodgers pass short left to R.Cobb to CIN 35 for 10 yards (L.Hall). P14 (6:24) (Shotgun) A.Rodgers scrambles right end ran ob at CIN 31 for 4 yards (Mich.Johnson). 1-10-CIN 35 (5:55) A.Green right end to CIN 28 for 3 yards (G.Atkins). 2-6-CIN 31 3-3-CIN 28 (5:11) (Shotgun) A.Rodgers pass incomplete deep left to D.Driver (L.Hall). 4-3-CIN 28 (5:04) M.Crosby 46 yard field goal is GOOD, Center-B.Goode, Holder-T.Masthay. GB 17 CIN 6, 11 plays, 51 yards, 5:09 drive, 10:01 elapsed M.Crosby kicks 70 yards from GB 35 to CIN -5. B.Tate to CIN 20 for 25 yards (T.Manning; C.Hayward). Cincinnati Bengals at 4:59, (1st play from scrimmage 4:53) 1-10-CIN 20 (4:53) A.Dalton pass incomplete deep right to A.Green. 2-10-CIN 20 (4:46) (Shotgun) C.Peerman up the middle to CIN 26 for 6 yards (J.Bush). 3-4-CIN 26 (4:09) (Shotgun) A.Dalton pass short middle to A.Green to CIN 29 for 3 yards (D.Moses). 4-1-CIN 29 (3:35) K.Huber punts 45 yards to GB 26, Center-C.Harris, fair catch by R.Cobb. Green Bay Packers at 3:27 1-10-GB 26 (3:27) (Shotgun) C.Benson right guard to GB 34 for 8 yards (R.Muckelroy). 2-2-GB 34 (2:47) (Shotgun) A.Rodgers pass incomplete short left to G.Jennings. 3-2-GB 34 (2:43) (Shotgun) A.Rodgers pass short right to J.Nelson to GB 48 for 14 yards (T.Newman). P15 Two-Minute Warning 1-10-GB 48 (2:00) (Shotgun) A.Rodgers pass incomplete short left to C.Benson (J.Miles). {Tipped at the line of scrimmage} 2-10-GB 48 (1:56) (Shotgun) A.Rodgers sacked at GB 39 for -9 yards (T.Howard). 3-19-GB 39 (1:14) (Shotgun) A.Rodgers pass short right to D.Driver to CIN 45 for 16 yards (T.Howard). Timeout #1 by CIN at 01:06. 4-3-CIN 45 (1:06) (Shotgun) A.Rodgers pass incomplete deep left to G.Jennings (J.Miles). Cincinnati Bengals at 1:00 1-10-CIN 45 (1:00) (Shotgun) A.Dalton pass incomplete short left to A.Binns.

2-10-CIN 45

3-10-CIN 45

(:53) (Shotgun) A.Dalton pass incomplete short middle to D.Lee.

(:49) (Shotgun) A.Dalton scrambles to 50 for 5 yards (N.Perry).

Timeout #2 by CIN at 00:02.

4-5-50 (:02) (Shotgun) A.Dalton pass incomplete deep right to A.Green.

END OF QUARTER		Time	F	irst D	owns		Effici	Efficiencies		
	Score	Poss	R	P	\mathbf{X}	T	3 Down	4 Down		
Green Bay Packers	17	8:48	2	4	0	6	3/5	0/1		
Cincinnati Bengals	6	6:12	0	2	0	2	1/4	0/1		

Play By Play Third Quarter 8/23/2012

CIN elects to Receive, and GB elects to defend the North goal.

M.Crosby kicks 71 yards from GB 35 to CIN -6. A.Brown to CIN 34 for 40 yards (V.So'oto; R.Francois).

Cincinnati Bengals at 15:00, (1st play from scrimmage 14:53)

1-10-CIN 34	(14:53) A.Brown left guard to CIN 34 for no gain (J.Worthy).

- 2-10-CIN 34 (14:19) (Shotgun) A.Brown left guard to CIN 38 for 4 yards (R.Francois).
- 3-6-CIN 38 (13:41) (Shotgun) A.Dalton pass incomplete deep middle to B.Tate [M.Jennings].
- 4-6-CIN 38 (13:36) K.Huber punts 44 yards to GB 18, Center-C.Harris. D.Borel to GB 22 for 4 yards (V.Rey).

Green Bay Packers at 13:26

- 1-10-GB 22 (13:26) {#6-G.Harrell under center} M.Tyler right guard to GB 25 for 3 yards (D.Skuta; D.Still).
- 2-7-GB 25 (12:52) (Shotgun) G.Harrell pass short right to R.Taylor to GB 26 for 1 yard (V.Rey) [D.Still].
- 3-6-GB 26 (12:08) (Shotgun) G.Harrell sacked at GB 21 for -5 yards (Mica.Johnson).
- 4-11-GB 21 (11:39) T.Masthay punts 51 yards to CIN 28, Center-B.Goode. A.Hawkins to CIN 26 for -2 yards (B.Jones).

Cincinnati Bengals at 11:23

- 1-10-CIN 26 (11:23) {#7-B.Gradkowski under center} D.Herron left guard to CIN 28 for 2 yards (D.Moses; J.Worthy).
- 2-8-CIN 28 (10:50) (Shotgun) B.Gradkowski pass short right to C.Cochart to CIN 33 for 5 yards (J.McMillian).
- 3-3-CIN 33 (10:07) (Shotgun) B.Gradkowski pass incomplete deep left to M.Jones.
- 4-3-CIN 33 (10:01) K.Huber punts 44 yards to GB 23, Center-C.Harris. D.Borel to GB 28 for 5 yards (B.Davis).

Green Bay Packers at 9:50

- 1-10-GB 28 (9:50) J.Kuhn up the middle to GB 37 for 9 yards (T.Heath; J.Miles).
- 2-1-GB 37 (9:17) G.Harrell pass short left to D.Borel to GB 37 for no gain (C.Lewis-Harris).
- 3-1-GB 37 (8:40) (Shotgun) M.Tyler left guard to GB 39 for 2 yards (D.Skuta; Mica.Johnson).

Timeout #1 by GB at 07:49.

- 1-10-GB 39 (7:49) G.Harrell pass incomplete deep right to D.Borel.
- 2-10-GB 39 (7:41) (Shotgun) G.Harrell pass incomplete short middle to C.Gilleylen.
 - PENALTY on CIN-T.Heath, Defensive Offside, 5 yards, enforced at GB 39 No Play.
- 2-5-GB 44 (7:36) G.Harrell pass incomplete deep middle to D.Borel (D.Skuta).
- 3-5-GB 44 (7:32) (Shotgun) G.Harrell pass incomplete short middle to B.Bostick (V.Burfict).
- 4-5-GB 44 (7:27) T.Masthay punts 38 yards to CIN 18, Center-B.Goode. A.Hawkins MUFFS catch, ball out of bounds at CIN 23.

Cincinnati Bengals at 7:17

- 1-10-CIN 23 (7:17) B.Gradkowski pass short left to M.Jones to CIN 29 for 6 yards (C.Hayward).
- 2-4-CIN 29 (6:39) B.Gradkowski pass short middle to M.Sanu to CIN 37 for 8 yards (S.Shields).
- 1-10-CIN 37 (6:07) B.Gradkowski pass incomplete short middle to C.Cochart (D.Moses). {Tipped at the line of scrimmage}
- 2-10-CIN 37 (6:01) (Shotgun) B.Gradkowski pass short middle to D.Herron to CIN 44 for 7 yards (P.Merling; J.McMillian).
- 3-3-CIN 44 (5:18) (Shotgun) B.Gradkowski pass incomplete short right to C.Cochart.
- 4-3-CIN 44 (5:11) K.Huber punts 47 yards to GB 9, Center-C.Harris. D.Borel to GB 16 for 7 yards (C.Cochart; J.Develin).

Green Bay Packers at 5:01

1-10-GB 16 (5:01) G.Harrell FUMBLES (Aborted) at GB 15, RECOVERED by CIN-Mica.Johnson at GB 15. Mica.Johnson to GB 15 for no gain (M.Tyler).

{Fumbled on the handoff attempt to #30}

Cincinnati Bengals at 4:55

1-10-GB 15 (4:55) B.Gradkowski pass short left to M.Jones for 15 yards, TOUCHDOWN.

M.Nugent extra point is GOOD, Center-C.Harris, Holder-K.Huber.

GB 17 CIN 13, 1 plays, 15 yards, 0:04 drive, 10:09 elapsed

M.Nugent kicks 65 yards from CIN 35 to end zone, Touchback.

Green Bay Packers at 4:51

- 1-10-GB 20 (4:51) M.Tyler left tackle to GB 21 for 1 yard (D.Skuta).
- 2-9-GB 21 (4:12) (Shotgun) G.Harrell pass short left to T.Gurley to GB 27 for 6 yards (C.Lewis-Harris).
- 3-3-GB 27 (3:36) (Shotgun) G.Harrell pass incomplete short middle to D.Borel.
- 4-3-GB 27 (3:32) T.Masthay punts 46 yards to CIN 27, Center-B.Goode. A.Hawkins pushed ob at CIN 28 for 1 yard (T.Manning).

Cincinnati Bengals at 3:21

- 1-10-CIN 28 (3:21) B.Gradkowski pass incomplete short middle to V.Hazelton.
- 2-10-CIN 28 (3:10) (Shotgun) B.Gradkowski pass short right to V.Hazelton pushed ob at CIN 42 for 14 yards (S.Shields).

R16

P6

P7

1-10-CIN 42	(2:45) A.Brown right end to CIN 40 for -2 yards (D.Moses).
2-12-CIN 40	(2:13) (Shotgun) B.Gradkowski pass short right to M.Sanu to CIN 46 for 6 yards (A.Levine) [D.Moses].
3-6-CIN 46	(1:28) (Shotgun) B.Gradkowski pass incomplete short middle to M.Sanu [T.Manning].
4-6-CIN 46	(1:24) K.Huber punts 46 yards to GB 8, Center-C.Harris. D.Borel to GB 13 for 5 yards (C.Peerman).
	PENALTY on GB, Illegal Block Above the Waist, 6 yards, enforced at GB 13. {No number given on penalty}

Green Bay Packers at 1:12

1-10-GB 7 (1:12) (Shotgun) M.Tyler left guard to GB 11 for 4 yards (N.Hayden; V.Rey).

2-6-GB 11 (:37) J.Kuhn right guard to GB 16 for 5 yards (B.Thompson).

END OF QUARTER		Time	F	irst D	owns		Efficiencies		
	Score	Poss	R	P	\mathbf{X}	T	3 Down	4 Down	
Green Bay Packers	17	7:24	1	0	0	1	1/4	0/0	
Cincinnati Bengals	13	7:36	0	3	0	3	0/4	0/0	

Green Bay Packers vs Cincinnati Bengals at Paul Brown Stadium Fourth Quarter Play By Play 8/23/2012 Green Bay Packers continued. 3-1-GB 16 R17 (15:00) G.Harrell scrambles to GB 28 for 12 yards (J.Miles). 1-10-GB 28 (14:24) J.Kuhn right guard to GB 33 for 5 yards (V.Rey). 2-5-GB 33 (13:45) G.Harrell pass incomplete short right. {Thrown away} 3-5-GB 33 (13:35) (Shotgun) G.Harrell sacked at GB 19 for -14 yards (R.Muckelroy). 4-19-GB 19 (13:22) T.Masthay punts 58 yards to CIN 23, Center-B.Goode. M.Jones to CIN 41 for 18 yards (C.Gilleylen; T.Gurley). Cincinnati Bengals at 13:07 1-10-CIN 41 (13:07) {#5-Z.Robinson under center} Z.Robinson pass short right intended for R.Whalen INTERCEPTED by S.Shields at 50. S.Shields to 50 for no gain (R.Whalen). Green Bay Packers at 13:00 1-10-50 (13:00) G.Harrell pass short left to D.Borel to CIN 42 for 8 yards (C.Lewis-Harris). 2-2-CIN 42 (12:18) (Shotgun) M.Tyler right guard to CIN 41 for 1 yard (B.Thompson; N.Hayden). 3-1-CIN 41 (11:41) M.Tyler left end to CIN 36 for 5 yards (V.Rey). R18 1-10-CIN 36 (10:58) M.Tyler up the middle to CIN 27 for 9 yards (V.Rey; J.Miles). GB-M.Tyler was injured during the play. 2-1-CIN 27 (10:31) N.Cooper right guard to CIN 27 for no gain (N.Hayden). 3-1-CIN 27 (9:48) G.Harrell pass incomplete deep right to D.Borel. 4-1-CIN 27 (9:43) N.Cooper up the middle to CIN 25 for 2 yards (D.Skuta; D.Still). R19 1-10-CIN 25 (9:36) (Shotgun) G.Harrell pass short right to M.Tyler to CIN 14 for 11 yards (V.Rey; T.Mays) [D.Still]. P20 (8:58) M.Tyler left tackle to CIN 9 for 5 yards (D.Still; V.Rey). CIN-V.Rey was injured during the play. 1-10-CIN 14 2-5-CIN 9 (8:40) (Shotgun) G.Harrell sacked at CIN 18 for -9 yards (D.Moch). Penalty on GB-[540], Offensive Holding, declined. 3-14-CIN 18 (8:22) (Shotgun) G.Harrell pass incomplete deep left to D.Moss. 4-14-CIN 18 (8:14) M.Crosby 36 yard field goal is GOOD, Center-B.Goode, Holder-T.Masthay. GB 20 CIN 13, 12 plays, 32 yards, 4:49 drive, 6:49 elapsed M.Crosby kicks 65 yards from GB 35 to end zone, Touchback. Cincinnati Bengals at 8:11 1-10-CIN 20 P9 (8:11) T.Hansen pass deep right to J.Hilton ran ob at 50 for 30 yards. 1-10-50 (7:47) D.Herron right tackle to CIN 49 for -1 yards (M.Jennings). 2-11-CIN 49 (7:11) (Shotgun) T.Hansen sacked ob at CIN 48 for -1 yards (J.Wynn). PENALTY on CIN-A.Collins, Offensive Holding, 10 yards, enforced at CIN 49 - No Play. 2-21-CIN 39 (6:51) (Shotgun) T.Hansen pass short middle to D.Herron to CIN 46 for 7 yards (S.Richardson). 3-14-CIN 46 (6:13) (Shotgun) T.Hansen pass incomplete short middle to D.Herron. 4-14-CIN 46 (6:07) K.Huber punts 37 yards to GB 17, Center-C.Harris. D.Borel to GB 18 for 1 yard (J.Develin). PENALTY on GB-M.Pellerin, Defensive Holding, 9 yards, enforced at GB 18. Green Bay Packers at 5:55 1-10-GB 9 (5:55) {#9-B.J.Coleman under center} M.Tyler up the middle to GB 15 for 6 yards (J.Miles). 2-4-GB 15 R21 (5:25) N.Cooper left tackle to GB 21 for 6 yards (G.Iloka). 1-10-GB 21 (4:44) N.Cooper right guard to GB 22 for 1 yard (V.Burfict; D.Moch). 2-9-GB 22 (4:07) B.Coleman pass short right to A.Brewer to GB 30 for 8 yards (T.Heath). 3-1-GB 30 (3:28) B.Coleman pass incomplete deep left to C.Gilleylen. 4-1-GB 30 (3:20) (Punt formation) PENALTY on GB-O.Merrill, False Start, 5 yards, enforced at GB 30 - No Play. 4-6-GB 25 (3:14) T.Masthay punts 57 yards to CIN 18, Center-B.Goode. M.Jones to CIN 19 for 1 yard (D.Turner). Cincinnati Bengals at 3:04 1-10-CIN 19 (3:04) (Shotgun) T.Hansen pass short right intended for O.Charles INTERCEPTED by J.Lattimore at CIN 27. J.Lattimore for 27 yards, TOUCHDOWN.

Green Bay Packers at 2:57

M.Crosby extra point is GOOD, Center-B.Goode, Holder-T.Masthay.

GB 27 CIN 13, 0 plays, 27 yards, 0:00 drive, 12:03 elapsed

M.Crosby kicks 65 yards from GB 35 to end zone, Touchback.

Cincinnati Bengals at 2:57

1-10-CIN 20 (2:57) (Shotgun) J.Brooks up the middle to CIN	21 for 1 yard (M.Neal; T.Manning).
--	------------------------------------

2-9-CIN 21 (2:23) (Shotgun) T.Hansen pass short left to J.Brooks to CIN 27 for 6 yards (C.Hayward). FUMBLES (C.Hayward), RECOVERED by GB-

S.Richardson at CIN 27. S.Richardson to CIN 20 for 7 yards (J.Brooks).

Green Bay Packers at 2:11

1-10-CIN 20 (2:11) M.Tyler up the middle to CIN 17 for 3 yards (N.Hayden; V.Meatoga).

Two-Minute Warning

2-7-CIN 17 (2:00) N.Cooper up the middle to CIN 17 for no gain (J.Miles; V.Rey).
3-7-CIN 17 (1:17) M.Tyler right tackle to CIN 15 for 2 yards (N.Hayden; V.Rey).
4-5-CIN 15 (:32) M.Tyler right end pushed ob at CIN 10 for 5 yards (V.Rey).

 $\underline{\text{1-10-CIN }10} \hspace{1.5cm} \text{(:26) B.Coleman kneels to CIN } 12 \text{ for -2 yards.}$

END OF QUARTER		Time	F	irst D	owns		Efficiencies		
	Score	Poss	R	P	\mathbf{X}	T	3 Down	4 Down	
Green Bay Packers	27	11:44	5	1	0	6	2/7	2/2	
Cincinnati Bengals	13	3:16	0	1	0	1	0/1	0/0	

R22

Miscellaneous Statistics Report

Green Bay Packers vs Cincinnati Bengals 8/23/2012 at Paul Brown Stadium

Ten Longest Plays for Green Bay Packers

Yards	Qtr	Play Start	Play Description
37	1	3-2-GB 39	(6:00) (Shotgun) A.Rodgers pass short middle to T.Crabtree to CIN 39 for 22 yards (T.Mays). PENALTY on CIN-T.Mays, Personal Foul, 15 yards, enforced at CIN 39. Penalty on GB-J.Wynn, Defensive Offside, superseded.
19	1	2-10-GB 43	(9:52) A.Rodgers pass deep left to G.Jennings to CIN 38 for 19 yards (L.Hall).
18	1	1-10-CIN 38	(9:14) (Shotgun) A.Rodgers pass short left to G.Jennings pushed ob at CIN 20 for 18 yards (T.Mays).
16	2	3-19-GB 39	(1:14) (Shotgun) A.Rodgers pass short right to D.Driver to CIN 45 for 16 yards (T.Howard).
14	1	1-10-GB 35	(14:22) (Shotgun) A.Rodgers scrambles to GB 49 for 14 yards.
14	2	3-2-GB 34	(2:43) (Shotgun) A.Rodgers pass short right to J.Nelson to GB 48 for 14 yards (T.Newman).
13	2	3-7-GB 23	(14:57) (Shotgun) A.Rodgers pass short middle to R.Cobb to GB 36 for 13 yards (L.Hall).
12	1	2-7-GB 23	(14:29) A.Rodgers pass short right to J.Nelson pushed ob at GB 35 for 12 yards (T.Newman).
12	1	2-2-CIN 12	(8:04) (Shotgun) A.Rodgers scrambles left end for 12 yards, TOUCHDOWN.
12	4	3-1-GB 16	(15:00) G.Harrell scrambles to GB 28 for 12 yards (J.Miles).

Ten Longest Plays for Cincinnati Bengals

Yards	Qtr	Play Start	Play Description
30	4	1-10-CIN 20	(8:11) T.Hansen pass deep right to J.Hilton ran ob at 50 for 30 yards.
28	1	2-10-CIN 20	(3:23) (Shotgun) A.Dalton scrambles up the middle ran ob at CIN 48 for 28 yards (T.Williams).
15	3	1-10-GB 15	(4:55) B.Gradkowski pass short left to M.Jones for 15 yards, TOUCHDOWN.
14	3	2-10-CIN 28	(3:10) (Shotgun) B.Gradkowski pass short right to V.Hazelton pushed ob at CIN 42 for 14 yards (S.Shields).
12	1	1-10-CIN 48	(3:00) B.Leonard right guard to GB 40 for 12 yards (C.Matthews).
11	2	2-10-GB 12	(12:11) (Shotgun) A.Dalton pass short middle to A.Binns to GB 1 for 11 yards (A.Hawk).
10	2	3-7-GB 22	(13:02) (Shotgun) A.Dalton pass short middle to B.Tate to GB 12 for 10 yards (D.Moses).
9	1	2-3-GB 33	(1:44) A.Dalton pass short left to B.Tate to GB 24 for 9 yards (T.Williams).
8	3	2-4-CIN 29	(6:39) B.Gradkowski pass short middle to M.Sanu to CIN 37 for 8 yards (S.Shields).
7	1	3-11-CIN 8	(10:49) (Shotgun) A.Dalton pass short middle to B.Leonard to CIN 15 for 7 yards (C.Matthews).

Touchdown S	Scoring Information	Offense	Defense	Special Teams
VISITOR	Green Bay Packers	2	1	0
HOME	Cincinnati Bengals	1	0	0

Player Scoring Information

Club	Player	TD	Rush TD	Rec K TD	O TD	Punt Ir TD	nt TD	Fum TD	Misc TD	FG	XP	2Pt Rush	2Pt Rec	Sfty	Points
GB	A.Rodgers	0	2	0	0	0	0	0	0	0	0	0	0	0	12
GB	M.Crosby	0	0	0	0	0	0	0	0	2	3	0	0	0	9
GB	J.Lattimore	0	0	0	0	0	1	0	0	0	0	0	0	0	6
CIN	M.Nugent	0	0	0	0	0	0	0	0	2	1	0	0	0	7
CIN	M.Jones	0	0	1	0	0	0	0	0	0	0	0	0	0	6

Possession Detail	First Half		Second Half		Game	
	Visitor	Home	Visitor	Home	Visitor	Home
Largest Lead	14	0	14	0	14	0
Drives Leading	4	0	8	0	12	0
Time of Possession Leading	12:18	0:00	19:08	0:00	31:26	0:00
Largest Deficit	0	-14	0	-14	0	-14
Drives Trailing	0	5	0	9	0	14
Time of Possession Trailing	0:00	10:38	0:00	10:52	0:00	21:30
Times Score Tied Up		0		0		0
Lead Changes		1		0		1