


PACKERS WEEKLY MEDIA INFORMATION PACKET

GREEN BAY PACKERS VS HOUSTON TEXANS SUNDAY, OCTOBER 14, 2012 @ 7:20 PM CDT - RELIANT STADIUM



VOL. XIV; NO. 13

GREEN BAY, OCT. 9, 2012

WEEK 6

GREEN BAY (2-3) AT HOUSTON (5-0) Sunday, Oct. 14 ● Reliant Stadium ● 7:20 p.m. CDT

PACKERS PAY RARE VISIT TO HOUSTON TO FACE TEXANS

Green Bay travels to Houston for the first time since 2004 to take on the undefeated Texans in the Packers' second game of a three-game road trip.

- It will be the first time the Packers have faced an undefeated team with five or more wins since they played the 7-0 Tennessee Titans in Nashville on Nov. 2, 2008. Houston and Atlanta are the only remaining undefeated teams this season.
- ► This marks only the second visit to Reliant Stadium for the Packers, with the first meeting also played on a Sunday night. That game (Nov. 21, 2004) ended with a 46-yard Ryan Longwell field goal as time expired to give Green Bay a 16-13 win.
- ► The Packers are 4-0 all-time in the city of Houston, with three of those victories coming against the Oilers.
- ► The only other meeting between the Packers and Texans also ended with a field goal as time expired. Kris Brown's 40-yarder at Lambeau Field on Dec. 7, 2008, gave Houston the 24-21 victory.
- ► Green Bay fell to 2-3 this season with a 30-27 loss to Indianapolis on Sunday at Lucas Oil Stadium. The Packers have won 19 of their last 23 regular-season games (.826), the best record in the league over that span.
- ▶ The Texans improved to 5-0 with a 23-17 win at the N.Y. Jets on Monday night. Houston enters Sunday's game tied for No. 3 in the league in points scored (29.8 ppg) and ranked No. 4 in points allowed (14.6 ppg).
- Following Sunday's contest at Houston, Green Bay will close out its threegame road swing at St. Louis next Sunday. It is the first time the Packers have played three straight road contests since 1998 (Weeks 10-12).
- ► Ironically, Houston (Weeks 12-14) is the only other team in the league with three consecutive road games on the 2012 schedule.
- Including playoffs, Green Bay is 10-3 (.769) away from Lambeau Field over its last 13 games. The Packers have won seven of their last 10 regular-season road contests.

UNDER THE LIGHTS

This week's contest at Houston is one of three scheduled Sunday night contests for the Packers this season, with games at the N.Y. Giants in Week 12 and vs. Detroit in Week 14 (both subject to flex scheduling).

- ► The Packers have won five of their last six games played on Sunday night, with the lone loss over that span coming at New England (31-27) in Week 15 of the 2010 season.
- Under Head Coach **Mike McCarthy**, the Packers are 6-3 (.667) in Sunday night contests.
- ► Green Bay is 18-5 all-time in Sunday night contests, a .783 winning percentage that ranks **No. 1 in NFL history**, ahead of Miami (15-7, .682) and Kansas City (10-5, .667).
- ➤ Since 2009, Green Bay is 9-4 overall (.692) in prime-time games.

WITH THE CALL

NBC Sports will broadcast the game to a national audience. Play-by-play
man Al Michaels joins color commentator Cris Collinsworth in
the booth with Michael Tafoya reporting from the

sidelines.

► Milwaukee's WTMJ (620 AM), airing Green Bay games since 1929, heads up the 53-station Packers Radio Network, with Wayne Larrivee (play-by-play) and two-time Packers Pro Bowler Larry McCarren (analyst) calling the action. The duo enters its 14th season of broadcasts together across the Packers Radio Network, which covers 44 markets in six states.

- ▶ Dial Global Sports radio will air the game across the country. Dave Sims (play-by-play) and James Lofton (analyst) will call the action, with Hub Arkush reporting from the sidelines. Scott Graham hosts pregame and halftime shows.
- ► Univision Radio will broadcast the game in Spanish to a national audience, with **Raul Striker Jr.** (play-by-play) and **Joaquin Duro** (color) calling the action.
- ► The broadcast is also available on Sirius Satellite Radio (Channel 92, WTMJ feed) as part of the network's NFL Sunday Drive.

REGULAR SEASON

Date	Opponent	Time (CT)	TV
Sun., Sept. 9	SAN FRANCISCO 49ERS		(70,523)
Thu., Sept. 13	CHICAGO BEARS (Gold Pkg.)	W, 23-10	(70,543)
Mon., Sept. 24	at Seattle Seahawks	L, 12-14	(68,218)
Sun., Sept. 30	NEW ORLEANS SAINTS	W, 28-27	(70,571)
Sun., Oct. 7	at Indianapolis Colts	L, 27-30	(67,020)
Sun., Oct. 14	at Houston Texans	7:20 p.m.	NBC
Sun., Oct. 21	at St. Louis Rams	12 p.m.	FOX
Sun., Oct. 28	JACKSONVILLE JAGUARS	12 p.m.	CBS
Sun., Nov. 4	ARIZONA CARDINALS (Gold Pkg.)	12 p.m.	FOX
Sun., Nov. 11	Open Date		
Sun., Nov. 18	at Detroit Lions	*12 p.m.	FOX
Sun., Nov. 25	at New York Giants	. *7:20 p.m.	NBC
Sun., Dec. 2	MINNESOTA VIKINGS	*12 p.m.	FOX
Sun., Dec. 9	DETROIT LIONS	. *7:20 p.m.	NBC
Sun., Dec. 16	at Chicago Bears	*12 p.m.	FOX
Sun., Dec. 23	TENNESSEE TITANS	*12 p.m.	CBS
Sun., Dec. 30	at Minnesota Vikings	*12 p.m.	FOX

NFL POSTSEASON

*-Start time and broadcast may shift due to NFL flexible scheduling

Jan. 5-6	AFC and NFC Wild Card Playoffs
Jan. 12-13	AFC and NFC Divisional Playoffs
	AFC and NFC Championship Games
Jan. 27	AFC-NFC Pro Bowl at Aloha Stadium. Honolulu
	VII Mercedes-Benz Superdome New Orleans Ta





PRODUCTION APLENTY INSIDE THE 20

The Packers are off to another fast start when it comes to productivity in the red zone, converting 11-of-15 opportunities this season.

▶Green Bay's 73.3 conversion percentage inside the 20 through Week 5 ranks No. 1 in the NFL:

<u>Team</u> 1. Green Bay	Red-Zone TD Efficiency 73.3 (11-15)
2t. Denver	66.7 (12-18)
2t. New Orleans	66.7 (12-18)
4t. Atlanta	65.2 (15-23)
4t. New England	65.2 (15-23)

►In 2011, the Packers ranked No. 1 in the NFC and No. 3 in the NFL in red-zone efficiency:

<u>Team</u>	Red-Zone TD Efficiency
1. N.Y. Jets	65.5 (36-55)
2. New England	65.3 (47-72)
3. Green Bay	65.2 (43-66)

- ► Last season marked the fourth straight top-10 finish in the category for the Packers. In 2010, Green Bay checked in at No. 6 in the NFL at 60.4. The team finished No. 9 in 2009 (54.8) and No. 6 in 2008 (60.4).
- ► Green Bay was one of only two teams in the NFL (Tennessee) to finish in the top 10 in red-zone efficiency each year from 2008-11.
- ► A look at the top red-zone percentages in the league since 2008:

<u>Team</u>	Red-Zone TD Efficiency
 Indianapolis 	61.3 (130-212)
2. Green Bay	61.1 (149-244)
3. Detroit	59.5 (110-185)

► Of the Packers' five best TD-efficiency marks in the red zone since 1995, three have come under Head Coach **Mike McCarthy**:

<u>Season</u>	Red-Zone TD Efficiency
1. 1995	66.67 (40-60)
2. 2004	65.38 (34-52)
3. 2011	65.15 (43-66)
4. 2008	60.42 (29-48)
5. 2010	60.38 (32-53)

- ▶ Over their past 14 regular-season games, the Packers have scored TDs on 38-of-53 trips inside the 20-yard line (71.7 percent).
- ► Green Bay will be put to the test on Sunday night by a Houston club that ranks No. 6 in the league in red-zone defense (36.4 percent, 4-of-11).
- ► A look at the top red-zone percentages in the league since Week 9 of last season:

<u>Team</u> 1. Green Bay	Red-Zone TD Efficiency 71.7 (38-53)
2. Tampa Bay	65.4 (17-26)
3. New England	65.1 (41-63)

ON THE ROAD

Since taking over as the starter in 2008, QB **Aaron Rodgers** has been one of the most effective signal-callers in the league away from home.

► A look at where Rodgers ranks in several categories on the road since '08:

<u>Quarterback</u>	Passer Rating	
1. Tom Brady, NE	101.4	
2. Aaron Rodgers, GB	99.4	
3. Peyton Manning, DEN	97.1	

<u>Quarterback</u>	Passing TDs
1t. Aaron Rodgers, GB	62
1t. Drew Brees, NO	62
1t. Philip Rivers, SD	62

<u>Quarterback</u>	Passing Yards	
1. Drew Brees, NO	10,247	
2. Philip Rivers, SD	9,734	
3. Aaron Rodgers, GB	8,872	

- ► Rodgers' 117.5 passer rating on the road in 2011 (185-of-277, 2,494 yards, 21 TDs, two INTs) set a single-season franchise record, and he now holds the top two spots with that and his 108.4 rating in 2009.
- ► A look at where Rodgers' career rating (min. 700 attempts) on the road ranks in NFL history:

Quarterback	Passer Rating	
1. Aaron Rodgers, GB	98.6	
2. Tom Brady, NE	96.6	
3. Joe Montana, SF/KC	95.2	

▶ In his last 13 regular-season starts away from Lambeau Field, Rodgers has completed 287-of-426 passes (67.4 percent) for 3,651 yards and 29 TDs with just four INTs for a 112.7 passer rating. Rodgers has posted a 100-plus passer rating in 10 of those 13 games.

STAT OF THE WEEK

- ►At Indianapolis this past Sunday, WR **James Jones** caught two TD passes for the second straight week.
- ► The two TD catches matched Jones' career high (Week 4 vs. New Orleans, last season in Week 16 vs. Chicago), with all three of his two-TD catch games coming over the past seven regular-season contests.
- ▶Jones is the **only player in the NFL** with three two-TD catch games over the past seven regular-season contests, and his seven TD catches over that span are tied for No. 1 in the league with Saints WR Marques Colston, Giants WR Victor Cruz and Falcons WR Julio Jones.
- ► Jones is the second Packer since 2011 to accomplish that feat, with WR Jordy Nelson also recording three two-TD catch games in the final seven games last season.
- ►With five TD grabs this season, Jones is **tied with Cruz for the league lead** through Week 5.
- ► Jones is the **first Packer** to have five or more TD catches in the first five games of a season since WR Javon Walker registered five TD grabs in the opening five games of the 2004 season.
- ▶Jones now has five-plus TD catches each of the past four seasons (2009-12), the first Packer to accomplish that feat since WR Antonio Freeman did so in six consecutive seasons (1996-2001).

THE DOPE ON THIS WEEK'S OPPONENT:

Packers vs. Houston Texans: All-time regular season:

1-

All-time, in Houston: 1-0 **Streaks:** The teams have split the only two meetings.

Last meeting, regular season:

Dec. 7, 2008, at Lambeau Field, Texans won, 24-21



Mike McCarthy: 70-39-0, .648, (incl. 5-3 postseason); 7th NFL season Gary Kubiak: 53-50-0, .515, (incl. 1-1 postseason); 7th NFL season

Head to Head: Kubiak 1-0

vs. Opponent: McCarthy 0-1 vs. Texans; Kubiak 1-0 vs. Packers

MIKE McCARTHY...Is in seventh year as the Packers' 14th head coach.

- ▶ Joined Vince Lombardi and Mike Holmgren as the only coaches to guide the Packers to a Super Bowl title with a win over Pittsburgh in Super Bowl XLV.
- ► Has led the Packers to playoff appearances in four of his six seasons as the helm, and the team's four postseason berths over the past five seasons are the most by an NFC team.
- ► His .642 winning percentage (including playoffs) ranks No. 5 among active NFL coaches (min. 50 games).
- One of only two coaches, along with New Orleans' Sean Payton, to have his offense ranked in the top 10 in total yardage each season from 2006-11.
- ► Was named Packers head coach on Jan. 12, 2006, his first head-coaching job after 13 years as an NFL assistant.
- ► Became the first Packers coach since Lombardi to lead the team to a championship game in his second season (2007).

GARY KUBIAK...Is in seventh year as Texans' second head coach.

- ► In 2011, led the Texans to a franchise-best 10-6 record, their first division title, their first playoff appearance and first postseason victory.
- ► His tenure has produced the top five scoring, total offense and passing marks in franchise history from 2007-11.
- ▶ Prior to joining the Texans, spent 20 of the previous 23 years with the Broncos, including 11 years (1995-2005) as Denver's offensive coordinator, helping guide the team to back-to-back world titles in Super Bowls XXXII and XXXIII.
- ► Starred at quarterback for Texas A&M (1979-82), earning All-Southwest Conference honors as a senior. Played for the Broncos for nine seasons (1983-91) as John Elway's backup. Appeared in 119 career games and was a part of three teams that reached the Super Bowl.

THE PACKERS-TEXANS SERIES

- ► This will be just the third meeting between the clubs since the Texans entered the NFL as an expansion club in 2002.
- ► The first meeting also came in a nationally televised Sunday night contest at Reliant Stadium in Houston, one the Packers won 16-13, on a 46-yard field goal by Ryan Longwell as time expired.
- ► Houston native Donald Driver led the Packers with 10 catches for 148 yards (14.8 avg.) and QB Brett Favre threw for 383 yards.
- ► The last meeting came at Lambeau Field on Dec. 7, 2008, a 24-21 Texans win that ended with a 40-yard field goal from Kris Brown as time expired.

NOTABLE CONNECTIONS

Packers defensive coordinator Dom Capers was the first head coach in Texans franchise history, leading the club for four seasons (2002-05) after being hired in January 2001, more than a year before Houston's inaugural season...CB Tramon Williams entered the NFL as a non-drafted free agent with the Texans in May 2006 before being released by the club at the end of the 2006 preseason...Packers WR Donald Driver is a Houston native and attended Milby High...Packers general manager Ted Thompson was born in Atlanta, Texas, played at Southern Methodist, and played in the city of Houston for 10 seasons (1975-84) with the Oilers...Texans defensive coordinator Wade Phillips was on the Oilers' staff from 1976-80 and was Thompson's position coach in '76...Packers running backs coach Alex Van Pelt played QB for the Bills when Phillips was Buffalo's head coach from 1998-2000...Packers RB Cedric Benson played at the University of Texas and attended Robert E. Lee High in Midland, Texas...Packers TE Jermichael Finley also played at Texas and Diboll (Texas) High...Packers K Mason Crosby was born in Lubbock, Texas, and attended Georgetown (Texas) High...Packers QB Graham Harrell played at Texas Tech and attended Ennis (Texas) High, finishing his high school career as the state's all-time leading passer with 12,532 yards and 167 TDs...Packers T Marshall Newhouse was born in Dallas, attended Lake Highlands High there, and played at Texas Christian... Packers special teams coordinator Shawn Slocum is from Bryan, Texas, played at Texas A&M, and coached at the school in three different stints (1989, 1991-93, 2000-02)...Slocum coached at Texas A&M with Texans head coach Gary Kubiak in 1992-93...Packers tight ends coach Jerry Fontenot twice earned honorable mention All-American honors (1986-87) as an offensive lineman at Texas A&M...Texans DE J.J. Watt played at the University of Wisconsin and attended Pewaukee (Wis.) High...Texans TEs Owen Daniels and Garrett Graham also played at Wisconsin...Texans G Brandon Brooks is from Milwaukee and attended Riverside University High in the city...Packers head coach Mike McCarthy coached on Kansas City's staff when Texans assistant defensive backs coach Perry Carter played for the Chiefs in 1995...Carter was also a teammate of Packers DB Charles Woodson with the Oakland Raiders in 1998...McCarthy was a volunteer assistant at the University of Pittsburgh in 1989 when Texans wide receivers coach Larry Kirksey was on the Panthers' staff...Capers and Texans special teams coordinator Joe Marciano coached together with the USFL's Philadelphia/Baltimore Stars, the New Orleans Saints, and with the Texans when Marciano coached on Capers' staff...Former college teammates include Packers LB Clay Matthews and Texans LB Brian Cushing (Southern California), Packers QB Aaron Rodgers and Texans RB Justin Forsett (California), Packers LB Frank Zombo and Watt (Central Michigan), Packers CB Sam Shields and Texans CB Brandon Harris (Miami), Packers S Morgan Burnett and Texans T Andrew Gardner (Georgia Tech), Packers S M.D. Jennings and Texans T Derek Newton (Arkansas State), Packers TE Ryan Taylor and Texans QB T.J. Yates (North Carolina), Packers RB Brandon Saine and Texans WR DeVier Posey (Ohio State), and Packers TE Tom Crabtree and Texans G Brandon Brooks (Miami of Ohio).

LAST MEETING, REGULAR SEASON

Dec. 7, 2008, at Lambeau Field; Texans won, 24-21.

- ►QB Aaron Rodgers led the way with 295 yards and two TDs on 19-of-30 passing, with RB Ryan Grant chipping in 104 rushing yards and a score on 19 carries (5.5 avg.).
- ► CB Tramon Williams recorded an interception for Green Bay and LB Desmond Bishop posted 12 tackles, his first career sack and two forced fumbles in his first career start.
- ►After Green Bay P Jeremy Kapinos pinned the Texans at their own 3-yard line with 1:49 remaining, QB Matt Schaub led Houston on a nine-play, 75-yard drive that was capped off by a 40-yard Kris Brown field goal as time expired.



BREAKING DOWN THE 53

The Packers' current roster is composed of 24 offensive players, 26 defensive players and three specialists.

- ► Of the 53 players on Green Bay's roster, 31 of them (58.5 percent) were drafted by the Packers.
- ► With 10 non-drafted free agents on the roster having started their NFL career with Green Bay, 41 of the 53 players (77.4 percent) began their pro careers with the Packers.
- Nearly half of the players (26 of 53, 49.1 percent) on Green Bay's roster entered the league as a sixth-round or seventh-round pick or as an undrafted player. More than a third of the players (18, 34.0 percent) on the roster were not drafted.
- ► The Packers had four rookie free agents make the 53-man roster (G/T Don Barclay, WR Jarrett Boykin, LB Dezman Moses, S Sean Richardson), a roster that features 10 rookies overall.
- ► Of the 53 players on the roster, 45 of them (84.9 percent) are 28 years old or younger.

GREEN BAY'S ROSTER			
BY AGE (a	s of Oct. 14)		
21-24	23 players	29-32	5 players
25-28	22 players	33-plus	3 players
BY EXPER	RIENCE		
R-1	11 players	6-9	9 players
2-3	20 players	10-plus	4 players
4-5	9 players		
BY DRAFT ROUND			
1st	9 players	6th/7th	8 players
2nd/3rd	10 players	Undrafted	18 players
4th/5th	8 players		

SACKING PACK

In the Week 2 win over Chicago, the Packers posted seven sacks, the most in a single game since they recorded nine at Chicago on Jan. 2, 2005.

►Through Week 5, the Packers are **tied for the league lead** in sacks and rank No. 2 in sack yardage:

<u>Team</u>	Sacks (2012)
1t. Green Bay	18
1t. Chicago	18
1t. Cincinnati	18
4. Arizona	17
5t. Houston, Seattle	16

Team 1. Cincinnati 2. Green Bay 3. Chicago 4. Minnesota	Sack Yardage (2012) 131 125 118 113
•	
5. Denver	104

- ► The Packers have had nine different players register at least one half-sack this season, including rookies Nick Perry (two sacks), Mike Daniels (one) and Jerel Worthy (one).
- ► Since 2010, the Packers have registered 94 sacks as a team, which is **tied for No. 6 in the league** over that span.

AT THE HELM

Having led Green Bay to the playoffs in four of his six seasons as head coach, **Mike McCarthy** is joined by Vince Lombardi and Mike Holmgren as the only coaches to guide the Packers to a Super Bowl win with a victory over Pittsburgh in Super Bowl XLV.

- ► McCarthy led the Packers to a Super Bowl win in his fifth season in Green Bay (2010), the same point that Holmgren led the Packers for the first time to the NFL title game in 1996.
- ► McCarthy joined Pittsburgh's Bill Cowher (2005) as the only Super Bowlwinning coaches to lead their respective teams to three road wins as the No. 6 seed in the postseason en route to a world title.
- ► The Packers' 21-14 win at Chicago in the 2010 season was their second NFC Championship Game appearance in four seasons, the only team in the conference to do so over that span.
- ►Including playoffs, McCarthy has a 70-39 record since taking over as head coach in 2006, a .642 winning percentage that ranks No. 5 among current NFL head coaches (minimum 50 games):

<u>Coach</u>	Winning Pct.
1. John Harbaugh, BAL	.675 (52-25)
2. Mike Tomlin, PIT	.674 (62-30)
3. Mike Smith, ATL	.667 (48-24)
4. Bill Belichick, NE/CLE	.648 (195-106)
5. Mike McCarthy, GB	.642 (70-39)

- ► Since taking over in 2006, McCarthy has a 65-36 regular-season record (.644) and a 5-3 mark (.625) in the postseason.
- ► McCarthy's .625 winning percentage in the playoffs ranks No. 3 in franchise history behind only the legendary Lombardi (9-1, .900) and Holmgren (9-5, .643). With the five postseason wins, McCarthy trails only Lombardi and Holmgren (nine each) for the most in Packers annals.
- ►With 70 overall wins, McCarthy ranks No. 4 in team history:

<u>Coach</u>	Overall Wins
1. Curly Lambeau, 1921-49	212
2. Vince Lombardi, 1959-67	98
3. Mike Holmgren, 1992-98	84
4. Mike McCarthy, 2006-12	70
5. Mike Sherman, 2000-05	59

► A look at where the Packers rank in the NFL in winning percentage and victories since 2009 (including postseason):

<u>Team</u>	Winning Pct.
1. New England	.724 (42-16)
2t. Green Bay	.712 (42-17)
2t. New Orleans	.712 (42-17)

<u>Team</u>	Overall Wins
1t. Green Bay	42
1t. New England	42
1t. New Orleans	42
4. Baltimore	40
5t. Atlanta, Pittsburgh	37

THE DOPE SHEET (1941)

PACKERS AT TEXANS - WEEK 6

PROLIFIC PACKERS

Over the past two-plus seasons, Green Bay has been one of the most productive offenses in the NFL.

► A glance at where the Packers rank in several offensive categories since 2010:

<u>Team</u>	Points Per Game
1. New England	32.3
2. New Orleans	29.0
3. Green Bay	28.6

<u>Team</u>	30-Point Games
1. New England	27
2. New Orleans	18
3. Green Bay	16

<u>Team</u>	40-Point Games
1. Green Bay	8
2t. Detroit, New England, New Orlea	ns 6

<u>Team</u>	Total Touchdowns
1. New England	145
2. Green Bay	130
3. New Orleans	127

<u>Team</u>	Passing Touchdowns
1t. Green Bay	93
1t. New Orleans	93
3. New England	84

<u>Team</u>	Net Yards Per Game
1. New Orleans	417.4
2. New England	401.8
3. Philadelphia	392.8
4. N.Y. Giants	389.0
5. San Diego	386.3
6. Houston	378.4
7. Green Bay	375.7

<u>Team</u>	Net Passing Yards/Game
1. New Orleans	308.7
2. New England	278.4
3. Green Bay	277.3

► A look at Green Bay's regular-season record **since 2006** by point total:

Points Scored	GB Record Since 2006
30-plus	39-2 (.951)
21-29	18-15 (.545)
11-20	5-12 (.294)
10 or less	3-7 (.300)

KEEPING THEM OUT

Since defensive coordinator **Dom Capers** joined the staff in 2009, the Packers have been one of the best defenses in the league when it comes to points and touchdowns allowed.

►The Packers rank No. 4 in the league in both scoring defense and overall touchdowns allowed since 2009:

<u>Team</u>	Points Allowed Per Game
1. Baltimore	16.7
2. Pittsburgh	16.8
3. San Francisco	17.4
4. Green Bay	19.0
5. N.Y Jets	19.5

<u>Team</u>	Overall TDs Allowed
1. Baltimore	88
2. Pittsburgh	93
3. San Francisco	95
4. Green Bay	113
5. N.Y. Jets	116

► Green Bay's defense has been particularly stout when it comes to rushing TDs given up, ranking No. 2 in the NFL in that category since '09:

<u>Team</u> 1. Pittsburgh	Rushing TDs Allowed 21
2. Green Bay	23
3. San Francisco	25
4. Minnesota	26
5. Baltimore	29

- ► Through Week 5 this season, the Packers have allowed an average of 22.2 points per game, which is tied for No. 14 in the league.
- ► The Packers allowed 101 touchdowns from 2009-11, the **fewest** allowed by the team over a three-year span since Green Bay gave up 99 touchdowns from 2001-03.
- ► Last season, the Packers ranked No. 19 in the league in scoring defense at 22.4 points per game.
- ► That came on the heels of a 2010 Super Bowl campaign that saw Green Bay finish No. 2 in the NFL at 15.0 points per game, the team's best scoring-defense mark since its Super Bowl title team of 1996 (13.1 ppg.).
- ► It was the second consecutive top-10 finish in scoring defense for the Packers after they ranked No. 7 in the league in 2009 at 18.6 ppg.
- ► A look at the Packers' regular-season record **since 2006** by points allowed:

Points Allowed	GB Record Since 2006
10 or less	19-1 (.950)
11-20	26-8 (.765)
21-29	16-9 (.640)
30-plus	4-18 (.181)



BIG-PLAY WAYS

In 2011, WR **Jordy Nelson** posted career bests in every receiving statistical category.

- ▶ Nelson led the team with 15 TD receptions, a total that also ranked No. 3 in the NFL in 2011. His TD total ranked No. 3 in franchise history behind only Sterling Sharpe (18 in 1994) and Don Hutson (17 in 1942).
- ► A look at where Nelson ranks in TD grabs in the NFL since 2011:

<u>Player</u>	Receiving TDs
1. Rob Gronkowski, NE	20
2. Calvin Johnson, DET	17
3. Jordy Nelson, GB	16

- Nelson caught at least one TD pass in every home game in 2011, becoming the first NFL player to catch at least one TD pass in all eight home games in a season.
- ► Nelson leads the league in both TD catches and receiving yards at home since 2011:

<u>Player</u>	Receiving TDs (Home)
1. Jordy Nelson, GB	14
2. Rob Gronkowski, NE	10
3. Jimmy Graham, NO	9

<u>Player</u>	Receiving Yards (Home)
1. Jordy Nelson, GB	1,057
2. Victor Cruz, NYG	1,045
3. Larry Fitzgerald, ARI	944

- ▶ Nelson led the Packers and ranked No. 9 in the league with 1,263 receiving yards last season.
- ►In Week 6 of 2011 vs. St. Louis, Nelson moved into a tie for the No. 2 spot in team history for the most 80-yard TD catches with the third of his career. WR Greg Jennings holds the career franchise mark with four.
- ► All three of those touchdown catches came over an eight-game span in the regular season (Week 16, 2010-Week 6, 2011). According to the Elias Sports Bureau, Nelson is the **only NFL player since the 1970 AFL-NFL merger** to have three 80-yard TD catches over an eight-game span in the regular season.
- ►With two TD grabs of 80-plus yards in 2011, Nelson tied the singleseason franchise record:

<u>Player</u>	80-Yard TDs
1t. Jordy Nelson, 2011	2
1t. Billy Howton, 1952	2
1t. Antonio Freeman, 1998	2
1t. Donald Driver, 2002	2
1t. Greg Jennings, 2007	2

► Nelson's 18.6-yard receiving average ranked **No. 2 in the NFL in 2011** among players with 50-plus receptions.

<u>Player</u>	Receiving Avg.
1. Victor Cruz, NYG	18.7
2. Jordy Nelson, GB	18.6
3. Vincent Jackson, SD	18.4

► Nelson ranks **No. 3 in the league** in receiving average **since 2011** among players with 75 or more catches:

<u>Player</u>	Receiving Avg.
1. Vincent Jackson, TB	18.6
2. Steve Smith, CAR	17.8
3. Jordy Nelson, GB	17.1

► Nelson averaged 33.8 yards per TD catch in 2011, which ranked No. 5 in the league among players with seven or more TD receptions.

<u>Player</u>	Receiving Avg./TD
1. Victor Cruz, NYG	52.0
2. Julio Jones, ATL	42.1
3. Mike Wallace, PIT	37.8
4. Torrey Smith, BAL	34.4
5. Jordy Nelson, GB	33.8

► Nelson's career TD average ranks **No. 4 among active players** with 20-plus TDs:

<u>Player</u>	Receiving Avg./TD
 DeSean Jackson, PHI 	41.68
2. Mike Wallace, PIT	37.63
3. Steve Smith, CAR	31.25
4. Jordy Nelson, GB	31.18

SPREADING THE WEALTH

Through five games this season, Green Bay's air attack has been a balanced one, with four players posting 20-plus receptions in 2012.

- ▶ The Packers are the only team in the league to have four different players each catch 20 or more passes this season, with WR Jordy Nelson (23), WR Randall Cobb (22), TE Jermichael Finley (22) and WR James Jones (20) all hitting the 20-catch mark.
- ▶ Last year's record-setting Green Bay offense also featured a distributed attack, with the Packers having **five WRs** each catch 25-plus passes for the first time in franchise history. Nelson (68) led the way with Nelson (67), Jones (38), WR **Donald Driver** (37) and Cobb (25) coming in behind him. Finley had 55 receptions on the season.
- ►The Packers set single-season franchise records in 2011 with 3,667 yards receiving and 38 receiving TDs coming from their wide receivers, easily eclipsing the previous marks of 3,215 yards in 2004 and 26 TDs in 1994.
- ► A look at where Green Bay's production from the wide receiver position ranks since 2011:

<u>Team</u>	Rec. Yards from WRs
1. N.Y. Giants	4,640
2. Green Bay	4,558
3. New Orleans	3,990

<u>Team</u>	Rec. TDs from WRs
1. Green Bay	47
2t. Dallas, New Orleans	32
4. Detroit	28

PACKERS AT TEXANS - WEEK 6

JENNINGS FLASHES HOT HANDS

In 2011, WR **Greg Jennings** was on the way to his fourth consecutive 1,000-yard campaign before his season was cut short by a knee injury sustained in Week 14.

- ▶ Through 13 games last season, Jennings led the team in receptions (67) and ranked No. 2 in receiving yards (949) and TD catches (nine). Despite missing the final three regular-season games in 2011, Jennings was selected to the Pro Bowl for the second straight season.
- ▶In Week 12 at Detroit last season, Jennings went over the 6,000-yard receiving mark for his career in his 86th game in a Green Bay uniform, which tied him for the second fewest games needed to reach 6,000 receiving yards in franchise history:

<u>Player</u>	Games To Reach 6,000
1. Sterling Sharpe, 1988-94	84
2t. Greg Jennings, 2006-12	86
2t. James Lofton, 1978-86	86

- ▶ Jennings ranks in the top 10 in franchise history in receptions (7th, 401), receiving yards (8th, 6,249), 100-yard receiving games (t-4th, 22) and touchdown catches (t-5th, 50).
- ▶ Jennings is one of only five receivers in team history to post three consecutive 1,000-yard seasons (2008-10) and one of four to catch 12-plus TD passes in two different seasons (2007, 2010).
- ► A look at where some of Jennings' numbers over the past five-plus seasons stack up against active NFL players:

asons stack up against active in E players.		
Player 1. Greg Jennings, GB 2t. DeSean Jackson, PHI 2t. Calvin Johnson, DET	40-yard catches (since '07) 30 26 26	
Player 1. Steve Smith, CAR 2. Larry Fitzgerald, ARI 3. Calvin Johnson, DET 4. Greg Jennings, GB	25-Yard Catches (since '07) 64 60 59 58	
Player 1. Randy Moss, SF 2. Larry Fitzgerald, ARI 3. Calvin Johnson, DET 4. Greg Jennings, GB	TD catches (since '07) 53 51 50 47	
Player 1. Roddy White, ATL 2. Larry Fitzgerald, ARI 3. Reggie Wayne, IND 4. Wes Welker, NE 5. Brandon Marshall, CHI 6. Calvin Johnson, DET 7. Andre Johnson, HOU 8. Steve Smith, CAR 9. Marques Colston, NO	Receiving Yards (since '07) 6,903 6,817 6,740 6,589 6,434 6,295 5,986 5,741 5,646	

5,617

10. Greg Jennings, GB

THE DRIVE CONTINUES

WR **Donald Driver** returns for his 14th season with the Packers, a career that has seen him set multiple franchise receiving records.

► A look at where Driver ranks in franchise history in several career receiving categories:

<u>Player</u> 1. Donald Driver, 1999-2012	Receptions 738
2. Sterling Sharpe, 1988-94	595
3. James Lofton, 1978-86	530

Player 1. Donald Driver, 1999-2012	Receiving Yards 10,103
2. James Lofton, 1978-86	9,656
3. Sterling Sharpe, 1988-94	8,134

<u>Player</u>	1,000-Yard Seasons
1. Donald Driver, 1999-2012	7
2t. James Lofton, 1978-86	5
2t. Sterling Sharpe, 1988-94	5

<u>Player</u>	TD Catches
1. Don Hutson, 1935-45	99
2. Sterling Sharpe, 1988-94	65
3. Donald Driver, 1999-2012	60

<u>Player</u>	100-Yard Games
1. James Lofton, 1978-86	32
2. Sterling Sharpe, 1988-94	29
3. Don Hutson, 1935-45	24
4t. Donald Driver, 1999-2012	22
4t. Greg Jennings, 2006-12	22

- ▶ Driver has caught 50-plus passes in a season a franchise-record nine times in his career (2002-10), topping Lofton and Sharpe (seven each) for the team mark.
- ▶ Driver holds Lambeau Field records for receptions (360) and receiving yards (4,980).
- ► He ranks No. 2 in team history in yards from scrimmage with 10,320, trailing only RB Ahman Green (11,048).
- ▶ Driver is one of only 38 players in NFL history with 700-plus career catches and one of only 36 with 10,000 or more receiving yards.
- ►This past Sunday at Indianapolis, Driver moved past Hall of Fame QB Bart Starr for sole possession of the No. 2 spot in franchise history for most games played:

Player 1. Brett Favre, 1992-2007 2. Donald Driver, 1999-2012 3. Bart Starr, 1956-71	<u>Games Played</u> 255 197 196
3. Bart Starr, 1956-714. Ray Nitschke, 1958-72	196 190
5. William Henderson, 1995-2006	188





AMONG THE LEADERS

Coming off one of the finest seasons by a quarterback in NFL history, QB **Aaron Rodgers** ranks in the top 10 in the league in passing TDs and passer rating through Week 5 this season:

<u>Quarterback</u>	Passing TDs
1. Drew Brees, NO	14
2. Matt Ryan, ATL	13
3. Ryan Fitzpatrick, BUF	12
4. Peyton Manning, DEN	11
5t. Aaron Rodgers, GB	10
5t. Eli Manning, NYG	10

<u>Quarterback</u>	Passer Rating
1. Alex Smith, SF	108.7
2. Matt Ryan, ATL	106.1
3. Tom Brady, NE	102.8
4. Peyton Manning, DEN	101.2
5. Robert Griffin III, WAS	101.0
6. Ben Roethlisberger, PIT	100.6
7. Matt Schaub, HOU	99.2
8. Aaron Rodgers, GB	97.0

- ► Rodgers has completed 130-of-189 passes (68.8 percent) for 1,307 yards and 10 touchdowns with four interceptions.
- ► In 2011, Rodgers connected on 343-of-502 passes (68.3 percent) for 4,643 yards and a career-high 45 TDs with six INTs in 2011 on his way to earning NFL Most Valuable Player honors from *The Associated Press*.
- ► Rodgers' 122.5 passer rating in 2011 set an NFL single-season record:

<u>Quarterback</u>	Passer Rating
1. Aaron Rodgers, GB, 2011	122.5
2. Peyton Manning, IND, 2004	121.1
3. Tom Brady, NE, 2007	117.2

► With the 45 TD passes, Rodgers set the **single-season franchise record** (Brett Favre, 39, 1996). The total ranked No. 5 in NFL annals:

<u>Quarterback</u>	TD Passes
1. Tom Brady, NE, 2007	50
2. Peyton Manning, IND, 2004	49
3. Dan Marino, MIA, 1984	48
4. Drew Brees, NO, 2011	46
5. Aaron Rodgers, GB, 2011	45

- ▶ Rodgers set a team record last season with 10 games with at least three TD passes (Favre, eight games, 1996). He is one of only three QBs in NFL history to have 10 or more games with three-plus TDs (Dan Marino, 1984; Tom Brady, 2007).
- ► Rodgers' 4,643 passing yards in 2011 were a **franchise record** (Lynn Dickey, 4,458 in 1983). Rodgers now has two of the top three single-season passing yardage marks in franchise history (4,434 in 2009).
- ► With eight 300-yard passing games last season, Rodgers set the single-season franchise record, topping Favre's mark of seven (1995, 2007).

- ▶ Rodgers set a franchise record in Week 14 of 2011 by reaching the 4,000-yard passing mark in just the 13th game of the season (previous record was 15 games). It was also tied for the second fastest to 4,000 yards in NFL history behind only Saints QB Drew Brees (12 games in 2011).
- ► Rodgers joined Favre (five) as the only Green Bay quarterbacks to post three or more 4,000-yard passing seasons.
- ► Rodgers became the first **4,000-yard passer in NFL history and the first with 45-plus TDs** to throw six or fewer INTs in that season.
- ▶ It was also his second season with at least 500 attempts and seven or fewer INTs. He was the **only QB in league history** to accomplish that feat in two seasons (Jason Campbell, 2008; Brett Favre, 2009).
- ► The Packers have averaged 27.9 points per game in Rodgers' 67 career regular-season starts, No. 1 among NFL QBs since 1950 (min. 50 starts):

<u>Quarterback</u>	Points Per Game
1. Aaron Rodgers, GB	27.9
2. Tom Brady, NE	27.5
2. Philip Rivers, SD	27.4
4. Norm Van Brocklin, LA/PHI	27.1

► A look at where Rodgers ranks in several categories since 2011:

Quarterback	Passer Rating
1. Aaron Rodgers, GB	115.5
2. Drew Brees, NO	105.4
3. Tom Brady, NE	104.9

Quarterback	Touchdowns
1. Drew Brees, NO	60
2. Aaron Rodgers, GB	55
3. Tom Brady, NE	47

Quarterback	Yards/Attempt
1. Aaron Rodgers, GB	8.61
2. Tom Brady, NE	8.40
3. Eli Manning, NYG	8.28

<u>Quarterback</u> 1. Aaron Rodgers, GB	Completion Pct. 68.5
2. Drew Brees, NO	68.0
3. Tony Romo, DAL	66.4

<u>Quarterback</u>	Yards Per Game
1. Drew Brees, NO	342.7
2. Tom Brady, NE	318.3
3. Matthew Stafford, DET	311.0
4. Eli Manning, NYG	310.1
5. Aaron Rodgers, GB	297.5

Quarterback	TD/INT Ratio
1. Aaron Rodgers, GB	5.50
2. Alex Smith, SF	4.17
3. Tom Brady, NE	3.62

PACKERS AT TEXANS - WEEK 6

A RATINGS SUCCESS

Since taking over as the starter in 2008, **QB Aaron Rodgers** has posted more 100-plus passer rating games (min. 15 attempts) than any other quarterback in the league:

Quarterback 1. Aaron Rodgers, GB 2. Drew Brees, NO	100-rating games (Since '08) 40 37
3. Philip Rivers, SD	35
4. Tom Brady, NE 5. Tony Romo, DAL	34 27

- ▶ In 2011, Rodgers became the **first NFL quarterback** to start a season with 11 straight 110-rating games since the AFL-NFL merger in 1970. No other QB has done it in more than five games to begin a season.
- ► Rodgers' 11 consecutive 110-rating games were also a single-season NFL record, topping 49ers QB Steve Young's mark of seven straight in 1994.
- ► No quarterback in team history had posted more than five straight 110-rating games in a season, and Rodgers' 12 total games with a 110-plus rating is a single-season team record, topping the previous mark of eight by Brett Favre in 2007.
- ► Rodgers posted a 100-plus passer rating in each of the first 12 games in 2011, a streak that **topped the NFL single-season mark** of nine set by Colts QB Peyton Manning in 2004.
- ▶ Rodgers was the **first NFL quarterback** to record a stretch of four (or more) straight 110-rating games in three straight seasons since the AFL-NFL merger in 1970. No other NFL signal-caller over the past 42 seasons has ever posted four straight 110-rating games in back-to-back seasons, let alone three straight like Rodgers has registered.
- ▶ By posting at least six games with a 110-plus passer rating in each of the last three seasons (2009-11), Rodgers joined Young (1992-94) as the **only quarterbacks since the 1970 merger** with at least six 110-rating games in three consecutive seasons.
- ► Including the postseason, Rodgers has recorded a 110-plus passer rating in 21 of his last 32 starts (20-1 record in those games).
- ► With a 140.3 rating in Week 10 vs. Minnesota last season, Rodgers became just the **second QB in NFL history** to post three consecutive 140-plus rating games (min. 15 attempts) in a season. Rams QB Kurt Warner (1999) is the only other signal-caller to accomplish the feat.
- ► A look at where Rodgers' 2011 season ranked in league annals for 100plus passer rating games, 110-plus games and 140-plus games:

<u>Quarterback</u>	100-rating games
1. Aaron Rodgers, GB, 2011	13
2t. Steve Young, SF, 1994	12
2t. Tom Brady, NE, 2010	12

<u>Quarterback</u>	110-rating games
1. Aaron Rodgers, GB, 2011	12
2. Steve Young, SF, 1994	11
3. Tom Brady, NE, 2007	10

<u>Quarterback</u>	140-rating games
1t. Aaron Rodgers, GB, 2011	4
1t. Tom Brady, NE, 2007, 2010	4
1t. Roger Staubach, DAL, 1973	4

TAKING HIS PLACE AMONG THE GAME'S BEST

Rodgers surpassed the 1,500-attempt plateau for his career in 2010, the benchmark to qualify for passer rating in the NFL record book.

► Rodgers has completed 1,511-of-2,302 passes (65.6 percent) in his career for 18,673 yards and 142 touchdowns with 42 interceptions for a 103.5 passer rating in the regular season, **No. 1 in NFL history**:

<u>Quarterback</u> 1. Aaron Rodgers, GB	Career Passer Rating 103.5
2. Steve Young, TB/SF	96.8
3. Tom Brady, NE	96.6
4. Tony Romo, DAL	95.9
5. Philip Rivers, SD	95.4

- ►In 2011, Rodgers became only the fourth quarterback in NFL history to register three straight 100-plus passer rating seasons. He joined Peyton Manning (2004-06), Young (1991-94) and Philip Rivers (2008-10).
- ► With 4,643 passing yards in 2011, Rodgers brought his total in four seasons as a starter to 17,037. That ranks **No. 1 in NFL history** for the most passing yards by a QB in his first four seasons as a starter, topping the previous mark held by Peyton Manning (16,418, 1998-2001).
- ►In 67 career regular-season starts, Rodgers has eclipsed the century mark in passer rating 40 times and recorded 24 games of 300-plus yards. His 28 games with a 100-plus passer rating in his first 50 starts set an NFL record among quarterbacks whose careers began since 1970, topping the previous mark of 27 held by Dallas QB Tony Romo.
- ►Where Rodgers ranks among active NFL quarterbacks since he took over as the starter in 2008:

Quarterback 1. Drew Brees, NO 2. Philip Rivers, SD 3. Aaron Rodgers, GB	Passing Yards 21,273 18,848 18,344
Quarterback1. Drew Brees, NO2. Aaron Rodgers, GB3. Philip Rivers, SD	Passing TDs 161 141 127
Quarterback 1. Aaron Rodgers, GB 2. Tom Brady, NE 3. Drew Brees, NO	Passer Rating 104.3 103.7 100.5
Quarterback1. Philip Rivers, SD2. Aaron Rodgers, GB3. Tom Brady, NE	<u>Yards/Attempt</u> 8.36 8.18 8.08
Quarterback1. Drew Brees, NO2. Aaron Rodgers, GB3. Philip Rivers, SD	<u>25-yard passes</u> 161 157 151
Quarterback 1. Michael Vick, PHI 2. Aaron Rodgers, GB 3. Ryan Fitzpatrick, BUF	Rushing Yards 1,506 1,244 996



TAKING CARE OF THE BALL

Since taking over as the starter in 2008, QB **Aaron Rodgers** has been the best in the league when it comes to limiting interceptions.

► Rodgers has thrown just 41 interceptions as a starter. His career INT percentage of 1.82 (42 INTs on 2,302 attempts) ranks No. 1 in NFL history:

Quarterback	Career Int. Pct.
1. Aaron Rodgers, GB	1.82
2. Neil O'Donnell, PIT/NYJ/CIN/TEN	2.11
3. Tom Brady, NE	2.11

▶ Rodgers also ranks **No. 1 in league annals** in career TD/INT ratio:

Quarterback	TD/INT Ratio
1. Aaron Rodgers, GB	3.38 (142/42)
2. Tom Brady, NE	2.66 (308/116)
3. Matt Ryan, ATL	2.20 (108/49)

►With six INTs on 502 passing attempts in 2011, Rodgers tied the top mark in franchise history for the lowest interception percentage (min. 200 attempts) in a season:

<u>Quarterback</u>	Season Int. Pct.
1t. Aaron Rodgers, 2011	1.20 (6 INTs, 502 att.)
1t. Bart Starr, 1966	1.20 (3 INTs, 251 att.)
3. Aaron Rodgers, 2009	1.29 (7 INTs, 541 att.)

- ► When he hit the 100-TD mark for his career, Rodgers had thrown just 34 INTs to that point, the **fewest in NFL history** (Philip Rivers, 43 INTs at time of 100th TD), according to the Elias Sports Bureau.
- ▶ Rodgers **leads the league** with 36 zero-interception games since 2008:

Quarterback	Zero-INT Games
1. Aaron Rodgers, GB	36
2t. Tom Brady, NE	33
2t. Joe Flacco, BAL	33

HITTING HIS MARK

Through Week 5, QB **Aaron Rodgers** has completed 130-of-189 passes, a 68.78 completion percentage that ranks **No. 3 in the NFL**:

<u>Quarterback</u>	Completion Pct.
1. Robert Griffin III, WAS	69.06
2. Christian Ponder, MIN	68.99
3. Aaron Rodgers, GB	68.78

- ► Rodgers set a single-season franchise record with his 68.33 completion percentage (343-502) in 2011. He holds two of the top three single-season marks in team annals, also checking in at No. 3 with his 65.58 percentage in 2010 (312-475).
- ► Rodgers ranks **No. 3 in NFL history** in completion percentage (min. 1,500 attempts):

<u>Quarterback</u>	Completion Pct.
1. Chad Pennington, NYJ/MIA	66.05
2. Drew Brees, SD/NO	65.65
3. Aaron Rodgers, GB	65.64

THIRD DOWN IS THE CHARM

QB Aaron Rodgers has continued his success on third down this season, ranking No. 3 in the league in passer rating through Week 5:

<u>Quarterback</u>	Third-Down Passer Rating
1. Ben Roethlisberger, PIT	132.6
2. Peyton Manning, DEN	113.2
3. Aaron Rodgers, GB	106.7

- ► Rodgers has thrown for 355 yards and three TDs with one INT on 28-of-42 passing (66.7 percent) on third down this season.
- ► He connected on 80-of-122 passes (65.6 percent) for 1,136 yards and nine TDs with two INTs on third down in 2011. His passer rating of 113.3 on third down ranked **No. 2 in the NFL** last season.
- ▶In '09, Rodgers ranked No. 1 in the NFL with a 133.5 rating. No other quarterback in the league threw for as many yards (1,710) or touchdowns (14) on third down as Rodgers, and his passer rating was the best in the NFL since Kurt Warner's 137.3 rating in 1999 with St. Louis.
- ► In 67 career regular-season starts, Rodgers has posted a 100-plus passer rating on third down in 37 of those contests.
- ► A look at some of Rodgers' numbers on third down since 2009:

Quarterback 1. Aaron Rodgers, GB 2. Drew Brees, NO 3. Tom Brady, NE	Passer Rating 114.4 107.0 105.3
Quarterback 1. Tom Brady, NE 2. Aaron Rodgers, GB 3. Sam Bradford, STL	TD/INT Ratio 8.50 (34/4) 4.63 (37/8) 3.25 (13/4)
Quarterback 1. Aaron Rodgers, GB 2. Philip Rivers, SD 3. Eli Manning, NYG	Yards/Attempt 9.23 8.62 8.50 * min. 100 attempts

IN THE ZONE

In 2011, Rodgers ranked **No. 1 in the NFL** with a 107.0 passer rating in the red zone. He is off to another good start this season with a 123.3 rating (14-for-20, 112 yards, eight TDs) inside the 20, good for **No. 1 in the NFL**.

► A look at where Rodgers ranks among active quarterbacks (min. 150 attempts) in three red-zone categories **since 2008**:

Quarterback	Red-Zone Rating	
1. Aaron Rodgers, GB	108.3	
2. Peyton Manning, DEN	105.5	
3. Tom Brady, NE	101.7	

<u>Quarterback</u>	Red-Zone TDs
1. Drew Brees, NO	105
2. Aaron Rodgers, GB	92
3. Philip Rivers, SD	81

<u>Quarterback</u> 1. Aaron Rodgers, GB	TD/INT Ratio (min. 30 TDs) 46.0 (92/2)
2. Peyton Manning, DEN	37.0 (74/2)
3. Alex Smith, SF	31.0 (31/1)

PACKERS AT TEXANS - WEEK 6

COOL UNDER FIRE

QB **Aaron Rodgers** has been one of most effective passers in the league against the blitz over the past three-plus seasons.

► A glance at where some of Rodgers' numbers against the blitz (when a defender not lined up on the line of scrimmage rushes the QB, or more than four players rush the QB) rank among active quarterbacks **since 2009** (according to STATS LLC, min. 200 attempts):

Quarterback 1. Aaron Rodgers, GB 2. Tom Brady, NE 3. Drew Brees, NO	Passer Rating 114.2 104.3 98.1
Quarterback1. Aaron Rodgers, GB2. Drew Brees, NO3. Peyton Manning, DEN	Completion Pct. 68.1 66.4 64.3
Quarterback1. Aaron Rodgers, GB2. Philip Rivers, SD3. Cam Newton, CAR	<u>Yards/Attempt</u> 9.64 9.08 8.94
Quarterback 1. Aaron Rodgers, GB 2. Philip Rivers, SD 3. Eli Manning, NYG	25-Yard Passes 55 53 50

- ► Through Week 5 this season, Rodgers has a **109.6 passer rating** against the blitz, good for No. 7 in the NFL. He has thrown for 379 yards and six TDs with two INTs on 38-of-55 passing (69.1 percent).
- ►In 2011, Rodgers ranked **No. 1 in the NFL** against the blitz with a 131.4 passer rating (85-of-125, 1,500 yards, 11 TDs, two INTs). He also led the league with an average of 12.0 yards per attempt vs. the blitz.
- ► According to STATS LLC, Rodgers posted a career-high (min. 10 attempts) passer rating of 151.6 against the blitz last season in Week 1 vs. New Orleans (14-of-18, 207 yards, two TDs).
- ▶The 151.6 rating was the third best by a Green Bay QB since 1993 (min. 10 attempts), according to STATS, trailing only Brett Favre's 158.3 rating at Oakland (Dec. 22, 2003) and his 155.9 rating at Carolina (Sept. 27, 1998).
- ► Rodgers had another prolific day against the Saints' blitz this season in Week 4, connecting on 10-of-13 passes for 98 yards and two TDs for a 137.2 passer rating.
- ► A look at the top seasons against the blitz in the NFL since 1993 (according to STATS):

Quarterback 1. Peyton Manning, IND, 2004 2. Aaron Rodgers, GB, 2011 3. Steve Young, SF, 1994	Passer Rating 136.8 131.4 129.2
Quarterback 1. Aaron Rodgers, GB, 2011 2. Kurt Warner, STL, 1999 3. Drew Brees, NO, 2009	Yards/Attempt 12.00 9.83 9.74

KEEPING THE CHAINS MOVING

2011 was the fifth straight season that Green Bay's offense finished in the top 10 on third down, one of only three teams in the league to do so over that span (New Orleans, New England).

► The Packers converted at a 48.1-percent clip on third down last season, good for No. 3 in the NFL:

<u>Team</u>	Third-Down Conversion Rate
1. New Orleans	56.7 (118-208)
2. San Diego	48.8 (103-211)
3. Green Bay	48.1 (91-189)
4. Pittsburgh	45.9 (90-196)
5. New England	45.9 (89-194)

► Last season's third-down percentage was the second-best mark posted by the Packers since the merger. Two of the top four seasons since 1970 have come under Head Coach **Mike McCarthy**:

<u>Season</u>	Third-Down Conversion Rate
1. 1995	49.1 (108-220)
2. 2011	48.1 (91-189)
3. 2004	47.3 (98-207)
4. 2009	47.0 (103-219)

▶The Packers' 51.6 conversion rate at Lambeau Field was the No. 2 rate at home in the NFL in 2011. Three of the top four mark at home since the statistic began to be recorded in 1991 have come under McCarthy, according to STATS LLC:

<u>Season</u>	Third-Down Conversion Rate	
1. 2011	51.6 (49-95)	
2. 1996	49.1 (56-114)	
3. 2010	47.4 (46-97)	
4. 2009	47.0 (54-115)	

- ▶ Over the past 29 regular-season games, the Packers have converted at a 50-percent-or-better clip on third down in 14 of those contests (13-1 in those games).
- ► Through Week 5 this season, the Packers rank No. 15 in the league on third down with a 39.7 percentage (25-of-63) on third down. They posted a season-high 50.0 mark (4-of-8) vs. New Orleans in Week 4.
- ► A look at where Green Bay's offense ranks on third down in the NFL since 2009:

<u>Team</u>	Third-Down Conversion Rate
1. New Orleans	49.7 (344-692)
2. New England	46.0 (307-667)
3. San Diego	45.7 (305-668)
4. Green Bay	45.0 (304-676)
5. Atlanta	44.8 (334-746)

► The Packers will be facing a Houston club that ranks No. 1 in the league in third-down defense this season (25.8 percent, 16-of-62).



FINDING FINLEY

After matching his career high in receptions last season, TE **Jermichael Finley** is off to another productive start in 2012.

► Finley has 22 receptions through Week 5, which is tied for No. 6 in the league among tight ends:

Tight End	Receptions (2012)
1. Tony Gonzalez, ATL	39
2. Jimmy Graham, NO	25
3t. Owen Daniels, HOU	23
3t. Rob Gronkowski, NE	23
3t. Brandon Pettigrew, DET	23
6t. Jermichael Finley, GB	22
6t. Jermaine Gresham, CIN	22
6t. Greg Olsen, CAR	22

- ► In 2011, Finley played in every game for the first time in his career, ranking No. 3 on the team with 55 receptions and setting career highs with 767 receiving yards and eight TDs.
- ▶The reception total matched Finley's career high set in 2009, as he became the first TE in franchise history to post two seasons with 55-plus catches:

Tight End	Receptions
1. Paul Coffman, 1979	56
2t. Jermichael Finley, 2009	55
2t. Jermichael Finley, 2011	55

▶Finley's yardage total was good for No. 2 in team annals among TEs:

Tight End	Receiving Yards
1. Paul Coffman, 1983	814
2. Jermichael Finley, 2011	767
3. Paul Coffman, 1979	711

► Finley ranks No. 7 in team history for receiving yards among tight ends (games played in parentheses):

Tight End	Receiving Yards
1. Paul Coffman, 1978-85	4,223 (119)
2. Ron Kramer, 1957-64	2,594 (89)
3. Rich McGeorge, 1970-78	2,370 (116)
4. Ed West, 1984-94	2,321 (167)
5. Bubba Franks, 2000-07	2,300 (114)
6. Mark Chmura, 1993-99	2,253 (89)
7. Jermichael Finley, 2008-12	2,016 (53)

▶ Finley went over the 2,000-yard receiving mark for his career in Week 4 vs. New Orleans, his 52nd career game. That easily eclipsed the previous franchise record for fastest to 2,000 yards among Green Bay tight ends, eclipsing Coffman's mark of 66 games.

► With the eight TDs in 2011, Finley easily topped his career high (five in 2009) and ranked No. 3 among NFL tight ends last season:

Tight End	TD Catches (2011)
1. Rob Gronkowski, NE	17
2. Jimmy Graham, NO	11
3. Jermichael Finley, GB	8

► Finley ranks No. 7 in receiving average among NFL tight ends with 75 or more receptions **since 2011**:

Tight End	Rec. Avg.
1. Rob Gronkowski, NE	14.4
2. Brent Celek, PHI	13.7
3. Fred Davis, WAS	13.4
4. Owen Daniels, HOU	12.8
5. Jimmy Graham, NO	12.6
6. Vernon Davis, SF	12.6
7. Jermichael Finley, GB	12.5

A WEALTH OF EXPERIENCE

In the first four weeks of the season, the Packers had two players appear in their 200th career regular-season game, with DB **Charles Woodson** hitting the number in Week 1 and C Jeff Saturday in Week 3.

- ►The veteran duo could be joined by WR Donald Driver (197 games played), in the 200-game club this season.
- ►With a combined 603 games played between them, Green Bay's trio of veterans ranks No. 3 in the NFL for most games played by three current teammates (position players only):

<u>Teammates</u>	Games Played
1. Brooking, Manning, Bailey (Denver)	626
2. Gonzalez, McClure, Peterson (Atlanta)	617
3. Woodson, Saturday, Driver (Green B	ay) 603

► A look at where each player ranks in games played among active players at his position:

Offensive Line	Games Played
1. Jeff Saturday, GB	202
2. Matt Birk, BAL	199
3. Todd McClure, ATL	187

Defensive Backs	Games Played
1. Ronde Barber, TB	229
2. Charles Woodson, GB	204
3. Champ Bailey, DEN	199

Wide Receivers	Games Played
1. Randy Moss, SF	207
2. Donald Driver, GB	197
3. Reggie Wayne, IND	177

PACKERS AT TEXANS - WEEK 6

DOWN THE MIDDLE

In 2011, his fifth year in the NFL, K **Mason Crosby** registered the finest season of his career.

- ► Crosby ranked No. 4 among kickers last season with 140 points and No. 3 in the league with 49 touchbacks. His 85.7 field goal percentage (24-of-28), a career-high, ranked No. 10 in the league.
- ► Crosby became only the **second player in franchise history** (Paul Hornung) and the **sixth player in NFL history** to register two or more seasons with 140-plus points:

Player 1. David Akers 2t. Mason Crosby 2t. Gino Cappelletti 2t. Priest Holmes 2t. Paul Hornung	140-Point Seasons 3 2 2 2 2 2 2
2t. Mike Vanderjagt	2

► Crosby holds the top two scoring marks (no TDs) in team history:

<u>Player</u>	Most Points (No TDs)
1. Mason Crosby, 2007	141
2t. Mason Crosby, 2011	140
2t. Ryan Longwell, 2000	131

▶In 2011, Crosby broke Chris Jacke's franchise record for the most consecutive field goals made in the regular season. Dating back to Week 13 of 2010, Crosby made 23 consecutive FGs before his 29-yard attempt in Week 12 vs. Tampa Bay last season hit the right upright:

<u>Kicker</u>	Consecutive FGs Made
1. Mason Crosby, 2010-11	23
2. Chris Jacke, 1993	17
3. Chris Jacke, 1989-90	15

- ► Crosby's 58-yard FG at Minnesota in Week 7 of 2011 topped the previous franchise mark of 56 yards he set at Philadelphia in 2010 and earlier this season in Atlanta in Week 5. Crosby is the **only kicker in the NFL** with three field goals of 56-plus yards since 2010.
- ► Crosby's 54-yard FG in Week 2 this season vs. Chicago was the **Iongest by a Packer kicker** in Lambeau Field history.
- ► With 649 points from 2007-11, Crosby set an NFL record for the most points scored by a player in his first five seasons in the league:

<u>Player</u>	Most Points (First 5 Season	าร)
1. Mason Crosby, GB, 20	007-11 649	
2. Chip Lohmiller, WAS, 198		
3. Nate Kaeding, SD, 2004-0	8 607	

► Crosby ranks No. 4 in the NFL in scoring among active players since 2010:

Points (Since 2010) 356 300 300 278
278 278

MASTERFUL PERFORMANCES

P **Tim Masthay** was one of the more effective punters in the league over the final 10 games in 2011, and he has picked up where he left off.

- ►Through five games, Masthay has averaged 45.8 yards per punt with a 42.4-yard net average and a league-best 15 punts inside the 20.
- ► A look at where Masthay ranks in the league in several punting categories since Week 7 of last season:

<u>Player</u>	Net Punting Avg.
1. Thomas Morstead, NO	43.10
2. Tim Masthay, GB	43.06
3. Andy Lee, SF	42.53

<u>Player</u>	Punting Avg.
1. Andy Lee, SF	50.2
2. Shane Lechler, OAK	49.4
3. Brandon Fields, MIA	49.2
4. Thomas Morstead, NO	49.1
5. Mike Scifres, SD	49.0
6. Tim Masthay, GB	47.1

<u>Player</u>	Punts Inside 20
1. Britton Colquitt, DEN	35
2t. Tim Masthay, GB	34
2t. Brett Kern, TEN	34

► Masthay set a **single-season franchise record** (min. 35 punts) with a gross punting average of 45.6 yards in 2011:

Punting Avg.
45.6
45.0
44.7

Masthay also set a team record for net punting average (since 1976). He holds the top two marks in franchise history:

<u>Player</u> 1. Tim Masthay, 2011	Net Punting Avg. 38.56
2. Tim Masthay, 2010	37.65
3. Jon Ryan, 2007	37.60

▶ By clearing the 150-punt mark for his career this past Sunday, Masthay now qualifies in the franchise record books for career gross punting average. He ranks No. 1 in team history (min. 150 punts):

Player 1. Tim Masthay, 2010-12	Career Punting Avg. 44.8
2. Craig Hentrich, 1994-97	42.8
3. Dick Deschaine, 1955-57	42.6

- ► Masthay became the first NFL punter to win Special Teams
 Player of the Week in each of his first three seasons (Week
 8 at N.Y. Jets in 2010 and Week 13 at the N.Y. Giants in 2011) when he
 won the award in Week 2 this season for his performance vs. Chicago.
- ►Against the Bears, Masthay placed three punts inside the 20 and posted a 42.0-yard net average. He threw a 27-yard TD pass to TE Tom Crabtree on a fake field goal in the second quarter, becoming the **first Green** Bay punter to throw a TD pass since Ron Widby on Nov. 19, 1972.



MANY HAPPY RETURNS

When WR **Randall Cobb** returned a fourth-quarter punt 75 yards for a touchdown vs. San Francisco in the season opener, it marked the second straight season that he scored on a kick return in Week 1.

- ► Last season, Cobb made a splash in his pro debut vs. New Orleans with a 108-yard kickoff return for a TD that matched the NFL record.
- ► According to the Elias Sports Bureau, Cobb is the **only player in NFL history** to score on a kick return (punt or kickoff) in Week 1 each of his
 first two seasons in the league.
- ► Cobb now has three kick return scores in just 20 NFL games, which already ties him for No. 2 in franchise history:

<u>Player</u>	Total Kick Return TDs
1. Travis Williams	6
2t. Randall Cobb	3
2t. Six other players	3

► Cobb is tied for No. 2 in the league in kick return TDs since 2011:

<u>Player</u>	Total Kick Return TDs
1. Patrick Peterson, ARI	4 (4 PR, 0 KR)
2t. Randall Cobb, GB	3 (2 PR, 1 KR)
2t. Devin Hester, CHI	3 (2 PR, 1 KR)

► A look at where Cobb ranks in both kick return categories in 2012, as he joins Cleveland's Joshua Cribbs as the only players in the league to rank in the top 10 in both kick return categories:

<u>Player</u>	Punt Return Avg.
1. Leodis McKelvin, BUF	29.4
2. Adam Jones, CIN	17.6
3. Jeremy Kerley, NYJ	17.0
4. Marcus Sherels, MIN	14.9
5. Marcus Thigpen, MIA	14.5
6. Joshua Cribbs, CLE	13.0
7. Randall Cobb, GB	11.5

<u>Player</u>	Kickoff Return Avg.
1. Percy Harvin, MIN	38.3
2. Leon Washington, SEA	34.3
3. Joshua Cribbs, CLE	31.2
4. Joe McKnight, NYJ	29.4
5. Darren Sproles, NO	28.7
6. Richard Goodman, SD	27.8
7. Darius Reynaud, TEN	27.6
8. Cassius Vaughn, IND	27.3
9. Randall Cobb, GB	27.3

- ▶In 2011, Cobb checked in among the league leaders in both kickoff returns (27.7, 2nd) and punt returns (11.3, 7th). He ranked No. 1 in kickoff return average and No. 2 in punt return average among NFL rookies.
- ► Cobb's kickoff return average ranked No. 3 in franchise history for players with 25 or more returns in a season behind only Dave Hampton (28.6 in 1971) and Al Carmichael (28.1 in 1956).
- ►Cobb posted an 80-yard punt return for a TD vs. Minnesota in Week 10 last season, becoming the **first NFL rookie since the merger** to register a 100-yard kickoff return and an 80-yard punt return in the same season.

NOT IN A GIVING MOOD

In five games this season, Green Bay has turned the ball over six times, which is tied for No. 9 in the league.

▶In 2011, the Packers ranked No. 2 in the league in the category:

<u>Team</u>	Total Giveaways (2011)
1. San Francisco	10
2. Green Bay	14
3. New England	17

►The 14 giveaways in 2011 marked a single-season franchise record:

<u>Season</u> 1. 2011	<u>Total Giveaways</u> 14
2. 2009	16
3. 1972	19

► Since 2009, Green Bay has turned the ball over just 57 times, which ranks No. 2 in the NFL over that span:

<u>Team</u>	Total Giveaways Since 2009
1. New England	53
2. Green Bay	58
3. San Francisco	62

- ►The Packers' 52 giveaways from 2009-11 were the fewest over a threeyear span in franchise history, besting the previous mark of 59 from 2008-10.
- ► When the Packers have turned the ball over the past two-plus seasons, the defense has helped limit opponent scoring following those giveaways.
- ▶In 2011, Green Bay ranked No. 4 in the NFL in giveaway points allowed:

<u>Team</u>	Giveaway Points (2011)
1. San Francisco	26
2. New England	47
3. Seattle	51
4. Green Bay	55

►Since 2010, Green Bay is tied for No. 4 in the league in fewest points allowed off giveaways:

<u>Team</u>	Giveaway Points (Since 2010)
1. New England	81
2. San Francisco	88
Baltimore	116
4t. Green Bay , Atlant	a 125

► A look at the Packers' record by the number of giveaways they have in a game since Head Coach **Mike McCarthy** took over in 2006:

Giveaways In Game	GB Record Since 2006
None	24-5 (.828)
One	20-10 (.667)
Two	16-11 (.593)
Three-plus	5-10 (.333)

PACKERS AT TEXANS - WEEK 6

OUTSIDE THE ZONE

In addition to their red-zone success in recent years, the Packers have also displayed a high level of production outside that area.

► Green Bay is tied for the league lead in touchdowns outside the red zone since 2011:

<u>Team</u>	TDs Outside Red Zone (Since 2011)
1t. Green Bay	22
1t. New Orleans	22
3. N.Y. Giants	19

▶Last season, the Packers ranked No. 1 in the league in scoring outside the red zone:

<u>Team</u>	Points Outside Red Zone (2011)
1. Green Bay	154
2. New Orleans	149
3. San Diego	137

▶ That was a significant jump from 2010, when the Packers tied for No. 14 in the league with 100 points outside the red zone on the season. Green Bay's best mark since 1995 prior to 2011 came in 2007, when the team scored 150 points outside the red zone.

AWAY FROM LAMBEAU

This Sunday's game at Houston is the second in a stretch of three consecutive road games for the Packers, an environment the team has had success in under Head Coach **Mike McCarthy**.

- ► Green Bay enters Sunday's contest having won seven of its last 10 regular-season games away from Lambeau Field.
- ► A look at the top road records in the league since 2011:

<u>Team</u>	W-L Record	Pct.
1t. Houston	8-3	.727
1t. New England	8-3	.727
1t. San Francisco	8-3	.727
4. Green Bay	7-3	.700
5t. Atlanta, Cincinnati	7-4	.636

- ► Including playoff games, the Packers have won 10 of their last 13 games from home.
- ► The top road marks in the league since the start of the 2010 postseason:

<u>Team</u> 1. Green Bay	W-L Record 10-3	<u>Pct.</u> .769
2t. New England	8-3	.727
2t. San Francisco	8-3	.727
4t. Houston	8-4	.667
4t. N.Y. Giants	8-4	.667

►The Packers posted a league-best 7-1 road record in 2011, with the seven road victories setting a single-season franchise record.

SUCCESS AGAINST FAMILIAR FOES

The Packers' 45-41 victory over Detroit in the season finale gave them a perfect 6-0 mark in divisional games in 2011.

- ► It marked the first time that the Packers had posted an undefeated record in their division since the NFL went to a divisional format in 1967.
- ► Green Bay became the first team to sweep the NFC North/Central since the 1987 Chicago Bears (7-0).
- ► The Packers have a 28-9 (.757) regular-season record against NFC North opponents under Head Coach **Mike McCarthy**, a divisional record that ranks **No. 2 in the NFL** since 2006:

Team 1. New England 2. Green Bay 3. San Diego 4. Pittsburgh	W-L Record 29-8 28-9 28-10 25-11	Pct. .784 .757 .737 .694
4. Pittsburgh	25-11	.694
5. Baltimore	25-13	.658

► Green Bay has won 16 of 19 NFC North games at Lambeau Field under McCarthy, which is the No. 1 divisional home mark in the league since 2006:

<u>Team</u> 1. Green Bay	W-L Record 16-3	<u>Pct.</u> .842
2. New England	15-3	.833
3. Indianapolis	15-4	.789

- ► Green Bay's .833 winning percentage at home from 2006-11 was the **best by the club over a six-year span** since the Packers went 20-3 (.870) in divisional games at Lambeau Field from 1997-2002.
- ▶ Dating back to the 2010 season finale vs. Chicago, the Packers have won eight consecutive games in their division. That is the second-longest current winning streak in the league behind only Baltimore's 10-game winning streak in AFC North contests.
- ►With the eight-game winning streak in NFC North games, Green Bay has matched the franchise record for the longest winning streak in divisional contests. A look at the longest winning streaks in franchise annals by the Packers since the league went to a divisional format in 1967:

Seasons 1t. 2010-current	<u>Divisional Winning Streak</u> 8	
1t. 1996-97	8	
1t. 2001-02	8	
4. 1997-98	7	

- ► The Packers have posted a winning record in their division every season under McCarthy. Green Bay and New England were the **only teams in the league** to accomplish that feat each season from 2006-11.
- ►The Week 2 contest vs. Chicago was Green Bay's only NFC North game until Week 11 at Detroit. The Packers close their season with five divisional contests in the final seven weeks.



THE PRODUCTION CONTINUES

DB **Charles Woodson** enjoyed the finest season of his career in 2009, his first year in the 3-4 scheme, and has continued to make his presence felt ever since.

▶In 2011, Woodson **tied for the NFL lead** with seven interceptions. It marked the second time in three seasons (2009) that he has shared the league lead:

Player 1t. Charles Woodson, GB 1t. Kyle Arrington, NE 1t. Eric Weddle, SD	Interceptions 7 7 7
,	7
4t. Four players	6

- ►It was Woodson's fourth season with seven-plus INTs as a Packer. He joined Bobby Dillon as the only players in franchise history to accomplish that feat and is the only NFL player to have four seven-plus INT seasons since 2006.
- ►In the Week 7 win at Minnesota last season, he intercepted QB Christian Ponder two times on the afternoon, Woodson's sixth multi-INT game in a Green Bay uniform.

<u>Player</u>	Multi-INT Games
1. Bobby Dillon, 1952-59	12
2. Don Hutson, 1935-45	8
3. Herb Adderley, 1961-69	7
4t. Charles Woodson, 2006-12	2 6
4t. LeRoy Butler, 1990-2001	6

►In the Week 4 win over Denver in 2011, Woodson picked off QB Kyle Orton and returned the interception 30 yards for a TD, his 11th career INT return for a TD to move into a tie for the **No. 2 spot in NFL history**:

<u>Player</u>	Interception TDs
1. Rod Woodson, 1987-2003	12
2t. Charles Woodson, 1998-2012	11
2t. Darren Sharper, 1997-2010	11

► The INT for a score against Denver gave Woodson 12 defensive scores for his career, which ties him for **No. 3 in NFL annals**:

<u>Player</u>	Defensive TDs
1t. Rod Woodson, 1987-2003	13 (12 INT, 1 FR)
1t. Darren Sharper, 1997-2010	13 (11 INT, 2 FR)
3t. Charles Woodson, 1998-2012	12 (11 INT, 1 FR)
3t. Aeneas Williams, 1991-2004	12 (9 INT, 3 FR)

- ► Woodson has returned an INT for a touchdown in six straight seasons (2006-11), becoming the first player in NFL history to do so. No other NFL player has accomplished the feat in more than four consecutive seasons.
- ► Woodson's nine interceptions for TDs from 2006-11 ranked No. 1 in the league over that span, more than double the total of the nine players that tied for the No. 2 spot with four each.
- ► Woodson's nine interception TDs over the past six seasons (2006-11) were tied for the most by a player over a six-year period in NFL history, matching the mark of Houston Oilers safety Ken Houston (1967-72).

- ►With his first INT for a TD coming in his rookie season of 1998, the time from Woodson's first INT-TD to his most recent spans 14 seasons (1998-2011). That ranks tied for No. 3 in NFL history behind only Rod Woodson (1987-2002) and Deion Sanders (1990-2004), according to the Elias Sports Bureau.
- ► His INT return for a score against the Broncos was his ninth career with the Packers, further extending his franchise record. Adderley ranks No. 2 in team annals (seven, 1961-69).
- ►It was also Woodson's 10th defensive TD (nine INTs, one fumble return) in a Green Bay uniform, which further extended his franchise mark.
- ►He led the Packers with a career-high five forced fumbles in 2010. He was the only defensive back in the NFL to register four or more forced fumbles each season in 2009 and 2010.
- ► A look at where Woodson ranks in career forced fumbles among active defensive backs (according to STATS LLC):

Defensive Back	Forced Fumbles
1t. Charles Woodson, GB	29
1t. Charles Tillman, CHI	29
3. Nate Clements, CIN	23

- ► Woodson achieved the highest individual honor bestowed upon a defensive player, taking home *The Associated Press* Defensive Player of the Year award in 2009.
- ►In 2009, Woodson became the fourth player in NFL history since sacks became an official statistic to record at least nine interceptions and two sacks in a single season.
- ► Woodson registered two sacks in 2011, his fourth straight season with two-plus sacks. He is the **first defensive back in franchise history** (since 1982) to accomplish that feat. With one more half-sack this season, he would join Rodney Harrison (2000-04) and Adam Archuleta (2001-05) as the only NFL defensive backs to post two-plus sacks in five straight seasons.
- ► A look at where Woodson ranks in several categories since 2008:

Player 1. Charles Woodson, GB 2. Ed Reed, BAL 3. Asante Samuel, ATL	Interceptions 26 25 23
Player 1. Charles Woodson, GB 2. Charles Tillman, CHI 3t. Five players	Interception TDs 7 6 4
Player 1. Ed Reed, BAL 2. Charles Woodson, GB 3. Cortland Finnegan, STL	1NT Return Yards 626 459 411
<u>Defensive Back</u> 1. Roman Harper, NO 2. Charles Woodson, GB 3. Adrian Wilson, ARI	<u>Sacks</u> 12.0 10.5 7.5
Defensive Back 1. Charles Tillman, CHI 2. Charles Woodson, GB 3t. Roman Harper, NO; Bernard Polla	Forced Fumbles 18 12 rd, BAL 11

PICKING PACK

In 2011, the Packers led the league in interceptions (31) for the second time in the past three seasons (2009).

► Green Bay has five INTs this season, tied for No. 13 in the NFL. A look at where the team ranks in several categories **since 2011**:

<u>Team</u>	Interceptions
1. Green Bay	36
2. Chicago	33
3. New England	29

<u>Team</u>	Interception TDs
1. Chicago	9
2. Detroit	5
3t. Green Bay, five other teams	4

<u>Team</u>	INT Return Yards
1. Seattle	526
2. Green Bay	506
3. Chicago	465

► Green Bay's interception total in 2011 was the best by the team since the 1970 AFL-NFL merger and the most since the Packers also recorded 31 INTs in 1962. A look at the best team totals since 1970:

<u>Season</u>	<u>Interceptions</u>
1. 2011	31
2t. 1981	30
2t. 2009	30

- ▶The Packers' 85 INTs from 2009-11 were the most by the team over a three-year span since they posted 95 INTs from 1943-45. The last NFL team to record more over a three-year span was Minnesota and San Francisco in 1986, who each posted 86 INTs from 1986-88.
- ► The Packers have finished in the top six in the league in INTs every season under Head Coach **Mike McCarthy** (2006-11).
- ▶The Packers' two INTs for touchdowns in Week 9 at San Diego in 2011 gave them three for the season, their franchise-record fourth straight season recording at least three interception returns for TDs. The last NFL team to register four straight seasons with at least three INT returns for TDs was the Los Angeles Rams from 1983-86.
- ►The Packers' 1,948 INT return yards from 2008-11 were the most by an NFL team over a four-year period since the merger. A look at where Green Bay ranks in several categories since 2008:

<u>Team</u>	Interceptions
1. Green Bay	112
2. Chicago	89
3. Baltimore	88
<u>Team</u>	Interception TDs
1. Green Bay	16
2. Baltimore	13
3t. Chicago, Tampa Bay	12
<u>Team</u>	INT Return Yardage
1. Green Bay	1,986
2. Baltimore	1,402
3. Tampa Bay	1,329

TRAMON TAKES IT AWAY

In Week 2 vs. Chicago, CB **Tramon Williams** matched his career high with two interceptions, his second two-INT game over the past nine regular-season games (also Week 11 in 2011 vs. Tampa Bay).

- ► Williams is the only undrafted player in the league to record at least four INTs in each of the past four seasons (2008-11).
- ►In Green Bay's Week 9 win at San Diego in 2011, Williams posted the first TD of his career in the regular season on a 43-yard INT return for a score.
- ► Williams led the team in INTs in 2010 with a career-high six picks, and added three more during the postseason.
- ► Including playoffs, Williams ranks No. 1 in the NFL in both interceptions and interception return yards since 2010:

<u>Interceptions</u>
15
14
11

<u>Player</u>	INT Return Yards
1. Tramon Williams, GB	296
2. Brandon Browner, SEA	255
3. Charles Tillman, CHI	254

STIFLING SIGNAL-CALLERS

Under defensive coordinator **Dom Capers**, Green Bay's defense has been one of the best in the league in opponent passer rating.

▶Since 2009, opposing quarterbacks have completed 1,087-of-1,887 passes (57.6 percent) for 13,153 yards and 84 touchdowns with 90 interceptions against the Packers. The 74.1 passer rating registered by opposing signal-callers over that span ranks No. 3 in the NFL:

<u>Team</u>	Opp. Passer Rating (Since 2009)
1. N.Y. Jets	69.4
2. Baltimore	72.7
3. Green Bay	74.1

▶Green Bay has held its opponents to a passer rating less than 80 in 31 of 53 games since 2009. The Packers have a 29-2 mark (.935) in those games:

<u>Team</u>	<80-Rating Games (Since 2009)
1. N.Y. Jets	34 (22-12)
2. Baltimore	32 (27-5)
3. Green Bay	31 (29-2)

► A look at the Packers' record by opponent passer rating since 2009:

Passer Rating	GB Record Since 2009
70-less	21-1 (.955)
71-79	8-1 (.889)
80-89	4-4 (.500)
90-99	1-2 (.333)
100-plus	4-7 (.364)



MAKING THEM PAY

The Packers were once again one of the most productive teams in the league last season when it came to converting turnovers into points.

▶In 2011, Green Bay ranked **No. 5 in the NFL** in takeaway points.

<u>Team</u>	Takeaway Points
1. Detroit	139
2. Buffalo	127
3. New England	126
4. Houston	119
5. Green Bay	118

- ►It marked the fourth straight top-five finish for the Packers, the only team in the league to do so from 2008-11.
- ► Since 2008, the Packers rank **No. 1 in the NFL** in points off takeaways:

Takeaway Points (Since 2008)
504
478
467

- ►The Packers have been productive at Lambeau Field, having scored points off a turnover in 22 of their last 29 home games.
- ►The Packers either won the turnover battle or came out even in the category in every game last season. They were the only team in the NFL to accomplish that feat in 2011.
- ► Green Bay has won the turnover battle or come out even in 21 of its last 23 regular-season games (Week 1 vs. San Francisco and Week 4 vs. New Orleans this season the lone exceptions).
- ► Green Bay ranked No. 2 in the league last season with a plus-24 turnover differential.

<u>Team</u>	Turnover Margin (2011)
1. San Francisco	plus-28
2. Green Bay	plus-24
3. New England	plus-17

► The Packers' plus-24 turnover differential in 2011 was tied for No. 2 in franchise history. Two of the top five ratios have come under Head Coach Mike McCarthy:

<u>Season</u>	Turnover Margin (2011)
1. 1943	plus-26
2t. 2011	plus-24
2t. 1941	plus-24
2t. 1965	plus-24
2t. 2009	plus-24

► A look at where Green Bay ranks in the category since 2009:

<u>Team</u>	Turnover Margin (Since 2009)
1. New England	plus-61
2. Green Bay	plus-57
3. San Francisco	plus-41

▶ During McCarthy's tenure, the Packers have a 49-6 (.891) regular-season record when they come out ahead in the game in turnover ratio, and a 7-21 (.250) mark when they lose the takeaway battle. Under McCarthy, Green Bay is 28-3 (.903) when its turnover margin is plus-2 or better.

Turnover Margin	GB Record Since 2006
minus-3 or worse	0-2 (.000)
minus-2	2-7 (.222)
minus-1	5-12 (.294)
even	9-9 (.500)
plus-1	21-3 (.875)
plus-2	13-1 (.929)
plus-3 or more	15-2 (.882)

TAKE IT AWAY NOW

Since Head Coach **Mike McCarthy** took over in 2006, Green Bay has been one of the most productive teams in the league when it comes to taking the ball away from its opponents.

►The Packers have generated 203 takeaways since '06, No. 2 in the NFL over that span:

<u>Team</u>	Total Takeaways Since 2006
1. Chicago	220
2. Green Bay	204
3. New England	202

► Green Bay tied for the league lead in the category in 2011:

<u>Team</u> 1t. Green Bay	Total Takeaways (2011) 38
1t. San Francisco	38
3t. Detroit, New England	34

► Since **Dom Capers** took over as defensive coordinator in 2009, the Packers have posted at least 32 takeaways each season (2009-11), the only team in the league to accomplish that feat over that span:

<u>Team</u>	Total Takeaways Since 2009
1. Green Bay	115
2. New England3. Chicago	114 111

- ► Green Bay's 110 takeaways from 2009-11 was the best three-year mark by the club since it generated 116 turnovers from 2001-03.
- ►The Packers have a **49-12 record** (.803) when they record **at least two takeaways** in a game under McCarthy. A look at the Packers' record by the number of takeaways they have in a game since 2006:

Takeaways In Game	GB Record Since 2006
None	1-11 (.083)
One	15-13 (.536)
Two	20-7 (.741)
Three-plus	29-5 (.853)

CLAY MAKING HIS WAY TO THE QUARTERBACK

For the second time in three seasons, LB **Clay Matthews** got off to a torrid start when it came to sacking opposing quarterbacks with **six sacks** in the first two games.

▶ Through Week 5, Matthews ranks No. 2 in the league in sacks:

<u>Player</u> 1. J.J. Watt, HOU	<u>Sacks</u> 8.5
2. Clay Matthews, GB	8.0
3t. Three players	6.0

- ► Matthews also registered six sacks in the first two games in 2010. He is just the sixth NFL player in history to register six or more sacks in the opening two games of a season and the **only one** to do it more than once.
- ► His six sacks over a two-game span this season and in 2010 rank No. 2 in team history behind only Bryce Paup's 6.5 in 1991 (Weeks 3-4).
- ► Matthews has registered 37.5 sacks since 2009, which is **No. 4 in the league** over that span:

<u>Player</u>	<u>Sacks</u>
1. DeMarcus Ware, DAL	51.0
2. Jared Allen, MIN	50.5
3. Tamba Hali, KC	38.0
4. Clay Matthews, GB	37.5

► With Matthews' career-high 3.5 sacks vs. Chicago in Week 2, he moved into sole possession of the No. 5 spot for the most two-sack games in franchise history (games played in parentheses):

<u>Player</u>	Two-Sack Games
1. Reggie White, 1993-98	16 (95)
2. Kabeer Gbaja-Biamila, 2000-0	8 15 (124)
3. Tim Harris, 1986-90	14 (76)
4. Aaron Kampman, 2002-09	10 (112)
5. Clay Matthews, 2009-12	8 (51)

- ► Matthews ranks No. 6 in team history with 37.5 sacks, four shy of No. 5 Ezra Johnson (41.5).
- ► Matthews' six sacks last season led the team, the third straight year (2009-11) he paced the Packers in the category.
- ► When Matthews intercepted Giants QB Eli Manning at New York in Week 13 of 2011 and returned the pick 38 yards for a score, it marked the third straight season that he had scored a defensive TD.
- ► Matthews is the **only player in franchise history** to score a defensive TD in each of his first three seasons in the league.
- ► Matthews was one of only two NFL linebackers (Miami LB Kevin Burnett) to record an interception for a score in 2010 and 2011.
- ► Matthews posted a career-high three interceptions in 2011. It was tied for the most in a season by a Green Bay linebacker since 1984. He is tied for No. 2 among NFL linebackers with four INTs since 2010:
- ► Matthews was named to his third straight Pro Bowl in 2011, becoming the first Packer since RB John Brockington (1971-73) to earn Pro Bowl recognition in each of his first three seasons in the league.
- ► He received first-team All-Pro honors from *The Associated Press* in 2010, the first Packer LB to earn that recognition since Tim Harris in 1989. Matthews finished second to only Pittsburgh S Troy Polamalu in the *AP* Defensive Player of the Year voting a season ago.

- ►With a sack of QB Jon Kitna in the second quarter in Week 9 of 2010, Matthews became the first Packer since the stat became official in 1982 to register a double-digit sack total in each of his first two seasons in the NFL.
- ▶According to the Elias Sports Bureau, Matthews became the first NFL player since sacks became an official statistic in 1982 to register double-digit sacks and a defensive TD in each of his first two seasons in the NFL.
- ▶ In 2009, Matthews set a Packers rookie record with 10 sacks on his way to earning Pro Bowl honors, the first Green Bay rookie to be named to the all-star game since Hall of Fame WR James Lofton in 1978.
- ► Matthews tied the top mark in team history (since 1982) for the most sacks by a Packer in his first three seasons in the NFL:

<u>Player</u>	<u>Sacks</u>
1t. Clay Matthews, 2009-11	29.5
1t. Tony Bennett, 1990-92	29.5
3. Tim Harris, 1986-88	28.5

► A look at where Matthews' sack total in his first 20 pro games ranked in NFL history (since 1982):

<u>Player</u> 1. Clay Matthews, GB	<u>Sacks</u> 17.0	
2t. Leslie O'Neal, SD	16.5	
2t. John Abraham, NYJ	16.5	

PACKERS IN WEEKLY 2012 TEAM RANKINGS NFL Offense NFL Defense After Week Opp. **Total** Rush **Pass Total** Rush **Pass** CHI 26T 14T at Sea NO at Ind 16T at Hou at StL JAX ARI (bye) at Det at NYG MIN DET at Chi TEN at Min Packers in 2011 Packers in 2010 Packers in 2009 Packers in 2008 Packers in 2007 Packers in 2006 Packers in 2005 Packers in 2004 Packers in 2003 Packers in 2002 Packers in 2001 Packers in 2000 Packers in 1999 Packers in 1998 Packers in 1997 Packers in 1996 Packers in 1995



ON THE ROAD AGAIN

Green Bay went 7-1 away from Lambeau Field in 2011, with the seven road wins setting a single-season franchise record.

- ► The Packers have been able to stay above the .500 mark on the road during Head Coach **Mike McCarthy's** tenure, a notable achievement in the National Football League.
- ► Since 2006, McCarthy's first season as the head coach in Green Bay, only 10 of 32 NFL teams have regular-season road records above .500.

<u>Team</u>	W-L Record	Pct.
1. New England	37-14-0	.725
2. N.Y. Giants	32-18-0	.640
3. New Orleans	30-20-0	.600
4. Philadelphia	30-20-1	.598
5. Indianapolis	28-21-0	.571
6t. Green Bay	28-22-0	.560
6t. Dallas	28-22-0	.560
8. San Diego	28-23-0	.549
9. Pittsburgh	27-23-0	.540
10. Chicago	26-25-0	.510

305 AND COUNTING

Another packed house at Lambeau Field against the Saints in Week 4 brought the stadium's consecutive sellouts streak to 305 games (288 regular season, 17 playoffs).

- ▶The league's longest-tenured stadium, Lambeau Field is hosting its 56th season of football in 2012. A total of 636,177 fans made their way through the turnstiles for the nine home contests last season.
- ► Across American professional sports, only Boston's Fenway Park (1912) and Chicago's Wrigley Field (1914) have longer tenures.

THE LAMBEAU ADVANTAGE

The crown jewel of the National Football League, Lambeau Field has long been known as one of the tougher venues to play in, particularly during the harsh Wisconsin winter.

- ▶ Re-establishing home-field advantage after a 4-4 mark in 2008 was one of the goals of 2009, and with the Packers finishing 6-2 at home, they accomplished that goal. Green Bay followed that up with a 7-1 mark at Lambeau Field in 2010 and a perfect 8-0 record in 2011, the first undefeated home mark since 2002.
- ► Head Coach **Mike McCarthy** stated consistently upon his arrival in Green Bay that one of the team's goals would be to reclaim the mystique of playing at Lambeau Field. Mission accomplished. The team is 36-9 (.800) at home over the past 45 regular-season games.
- ► Since **Ron Wolf** and **Mike Holmgren** began the revitalization of the franchise in 1992, Green Bay owns the best home record in the NFL. A look at the top regular-season home W-L records since the '92 season:

<u>Team</u> 1. Green Bay	W-L Record 124-39-0	<u>Pct.</u> .761
2. Pittsburgh	118-43-1	.731
3. Baltimore (since '96)	91-39-1	.698
4. New England	112-50-0	.691
5. Denver	111-52-0	.681

HOME COOKING

The Packers' win over Dallas at Lambeau in November 2009 was the first step to a 7-1 finish and a playoff berth for Green Bay.

► Since that victory, the Packers have been one of the best teams in the league at home. Green Bay's lone defeats since then came to Miami in 2010 in Week 6 and in the 2012 season opener vs. San Francisco:

<u>Team</u>	W-L Record	<u>Pct.</u>
1t. Green Bay	21-2-0	.913
1t. Baltimore	21-2-0	.913
3. New England	19-2-0	.905

IN THE FREE-AGENCY ERA

Talk of unrestricted free agency in the early '90s led many to forecast tough times for the small-town Green Bay Packers.

- ► However, Green Bay has remained among the most successful teams since the advent of free agency in 1993. The Packers have won 10 or more games 12 times since '93 and captured eight division crowns.
- ► A look at the most successful teams in the free-agency era:

<u>Team</u>	W-L Since '93	Pct.	Playoff Berths
1. New England	201-108-0	.650	13
2. Green Bay	196-113-0	.635	14
3. Pittsburgh	195-112-1	.634	13
4. Indianapolis	178-130-0	.578	13
5. Denver	176-133-0	.570	9

IN THE LEAGUE RANKINGS, 2012







GREEN BAY (Team)		HOUSTON (Team)	
` '	<u>NFL</u>	<u>Category</u> <u>AFC</u>	<u>NFL</u>
Turnover Margin (-1) 11T	17T	Turnover Margin (+8) 2	4
Points Scored (22.4) 9	18	Points Scored (29.8) 2	3T
Points Allowed (22.2) 10T	14T	Points Allowed (14.6) 1	4
Total Offense (338.0) 11	21	Total Offense (371.8) 7	14
Rushing (95.6) 9	20	Rushing (143.0)4	6
Passing (242.4) 7	15	Passing (228.8) 12	20
Total Defense (344.2) 10	16	Total Defense (275.6) 1	3
vs. Rush (114.2)12	17	vs. Rush (86.0) 4	9
vs. Pass (230.0)10	16T	vs. Pass (189.6)2	4
Third-Down Offense (39.7%) 6	15	Third-Down Offense (44.2%) 5	7
Third-Down Defense (36.1%)10	14	Third-Down Defense (25.8%)1	1
Red-Zone Offense (73.3%)1	1	Red-Zone Offense (52.4%)8	17
Red-Zone Defense (58.3%) 12	17T	Red-Zone Defense (36.4%)1	6
GREEN BAY (Individual)		HOUSTON (Individual)	

GREEN BAY (Individua	I)		HOUSTON (Individual)	
<u>Category</u>	<u>NFC</u>	<u>NFL</u>	<u>Category</u> <u>AFC</u>	<u>NFL</u>
Rushing: Benson (248)	10	20	Rushing: Foster (532)2	2
Passing: Rodgers (97.0)	4	8	Passing: Schaub (99.2)4	7
Receptions: Nelson (23)	15T	25T	Receptions: Daniels (23) 11T	25T
Rec. Yds.: Nelson (289)	19	36	Rec. Yds.: Daniels (311) 14	27T
Sacks: Matthews (8.0)	1	2	Sacks: Watt (8.5) 1	1
Interceptions: Williams (2)	7T	8T	Interceptions: Jackson (3)1	3T

2012 SCHEDULE NOTES

2012 OPP0	DNENTS		
	Record	NFL Offense	Rank <u>Defens</u>
-	Arizona Cardinals(4-1)	31	11T
	Chicago Bears(4-1)	19	6
	Detroit Lions(1-3)	3	9
	at Houston Texans(5-0)	14	3
	at Indianapolis Colts(2-2)	10	19
	Jacksonville Jaguars(1-4)	32	30
	Minnesota Vikings(4-1)	20	7
	New Orleans Saints(1-4)	5	32
	at New York Giants(3-2)	2	21
	at St. Louis Rams(3-2)	29	14
	San Francisco 49ers(4-1)	6	2
	at Seattle Seahawks(3-2)	27	1
	Tennessee Titans(1-4)	26	29

A LOOK AT THE SCHEDULE

The Green Bay Packers' 92nd NFL regular-season schedule is headlined by five prime-time games (three against 2011 playoff teams).

- ► The five prime-time games (subject to flexible scheduling) would be a franchise record, topping the previous mark of four contests on several occasions, most recently in 2010 and 2011. Since 2009, the Packers are 9-3 (.750) in prime-time contests.
- ► For the sixth time in seven seasons under Head Coach **Mike McCarthy**, the Packers opened the season at home, this year against San Francisco in a matchup of the top two teams in the NFC in 2011.
- ▶ The Packers stayed at home on a short week to host Chicago in a Thursday night contest, Green Bay's third-ever game on NFL Network and its first since it traveled to Dallas in Week 13 of 2007. It was the seventh straight season that the Packers and the Bears squared off in prime time.
- ► Green Bay visited Seattle for its first road contest of the season, one that began a stretch of four road games in five weeks. It was the Packers' lone game of the season on ESPN's *Monday Night Football*. 2012 marked the 20th consecutive season (1993-2012) that Green Bay has appeared on *MNF*, the NFL's second-longest streak (Denver, 21).
- ► The Packers hosted New Orleans in Week 4 in a matchup of the two highest-scoring teams in the league in 2011. Both teams have finished in the top 10 in total offense every season since 2006, the only teams in the NFL to accomplish the feat over that span.
- ➤ Starting with a trip to Indianapolis this past Sunday, Green Bay will play on the road for three straight games (also at Houston and St. Louis), the first time the Packers have had three consecutive road games since the 1998 season (Weeks 10-12). All three contests could be indoors (Indianapolis and Houston have retractable-roof stadiums).
- ► Green Bay returns home for back-to-back games at Lambeau Field (Jacksonville and Arizona) before its Week 10 bye. The Packers come out of their open week with back-to-back road contests against a pair of 2011 playoff teams (Detroit and N.Y. Giants), the second straight season they have played those teams on the road in consecutive weeks.
- ► Under McCarthy, the team has won five of six games immediately after the bye week and 12 of its last 16 after the week off dating back further.
- ▶ Overall, the Packers are 38-20 (.655) after the bye under McCarthy, and since 2000, the team is 69-37 (.651) following the week off.
- ► The Packers wrap up the regular season with three of five games in December in front of the home crowd, including divisional matchups against Minnesota and Detroit at Lambeau Field in Weeks 13-14.
- ► Four of Green Bay's final five games and five of its last seven will come against NFC North foes, capped off with the season finale at Minnesota.
- ▶It is the sixth time in seven seasons under McCarthy that the Packers have finished the regular season with a divisional matchup (5-0 in season finales vs. the NFC North since 2006).
- ► The Packers could play up to five games indoors (Indianapolis, Houston, St. Louis, Detroit, Minnesota), which would be the most in a season in franchise history (four games in 1987, 1992, 1996, 2004, 2009).
- ► Since 2006, the Packers have a 13-5 mark indoors during the regular season, a .722 winning percentage that ranks No. 1 in the NFL (min. eight games).
- ► Fourteen games are slated for Sunday this season, including each of the final 13 contests, with one Thursday night game and one Monday night contest. Nine games are scheduled for noon (CT) starts with two games currently slated for 3:25 p.m. (CT).
- ▶ The Packers have six games on the schedule against 2011 playoff teams, beginning right away in Week 1 vs. San Francisco. The other matchups come against New Orleans (Week 4), Houston (Week 6), Detroit (Weeks 11 and 14) and the N.Y. Giants (Week 12).

STREAKS & MILESTONES - REGULAR SEASON

2 MASON CROSBY

- ► His 649 points from 2006-11 rank No. 1 in NFL history for the most points scored by a player in his first five seasons, topping the mark of Washington K Chip Lohmiller (625, 1988-92).
- ► In 2011, set a franchise record with a 58-yard field goal in Week 7 at Minnesota, eclipsing the mark of 56 yards he held (Week 1 at Philadelphia, 2010; Week 5 at Atlanta, 2011).
- ► Ranks No. 5 in team annals with 675 career points, having surpassed Jim Taylor (546) last season at Atlanta in Week 5. Needs 86 points to surpass No. 4 Paul Hornung (760).
- ► Ranks No. 2 in team history for the most 100-point seasons with five, trailing only K Ryan Longwell (eight).
- ► Made 23 straight field goals from Week 13 of 2010 through Week 10 of 2011, the longest regular-season streak in franchise history as he eclipsed Chris Jacke's mark of 17 (1993).
- ► For his career, has hit 92-of-101 field goals (91.1 percent) from 39 yards and closer.
- ► Has hit 31-of-44 field goals (70.5 percent) from 40-49 yards.
- ► Has hit 13-of-27 field goals (48.1 percent) from 50-plus yards.

80 DONALD DRIVER

- ► Has 10,103 career receiving yards, which ranks No. 1 on the franchise's all-time list. Surpassed James Lofton (9,656) at Carolina in Week 2 of 2011.
- ► Surpassed Sterling Sharpe (595) in 2009 to become the franchise's alltime leader in receptions. Driver now has 738 career catches.
- ► Had a reception in 133 consecutive games, besting the franchise's previous long streak of Sharpe's 103 (1988-94), before not catching a pass in Week 7 of 2011 against Minnesota.
- ► In 2010, had 50-plus receptions for the ninth time, extending his franchise record. Lofton and Sharpe each had seven seasons with 50-plus catches.
- ► Holds Lambeau Field records for receptions (360) and receiving yards (4,980).
- ► Topped the 1,000-yard receiving mark for a seventh overall season and sixth consecutive in 2009, extending his own team record in each category.
- ► Ranks No. 2 in team annals with 26 TD catches at Lambeau Field, trailing only WR Antonio Freeman (36) in the stadium's history.
- ► Has 22 career 100-yard receiving games, which is tied for No. 4 in team history. Needs two more games to equal No. 3 Don Hutson (24) on the all-time list.
- ► With 60 career TD receptions, ranks No. 3 in team history behind only Hutson (99) and Sharpe (65).
- ► Ranks No. 6 in team history with 61 overall touchdowns, needing one more to tie No. 5 Paul Hornung (62).
- ► Ranks No. 2 all-time in yards from scrimmage with 10,320, trailing only RB Ahman Green (11,048).
- ► Ranks No. 2 in team history for the most games played with 197, trailing only QB Brett Favre (255).

88 JERMICHAEL FINLEY

- ► Is the only tight end in franchise history to register two 55-catch seasons (2009 and 2011).
- ► Ranks No. 2 all-time among Green Bay tight ends with three 100-yard receiving games in his career, trailing only Paul Coffman (six).
- ► Ranks No. 7 among TEs in team history with 2,016 receiving yards and needs 238 more yards to surpass No. 6 Mark Chmura (2,253).
- ► Ranks No. 8 among TEs in franchise annals with 159 receptions and needs 12 more catches to surpass No. 7 Ron Kramer (170).
- ►In Week 4 vs. New Orleans, surpassed 2,000 career receiving yards in his 52nd career game, fastest among tight ends in franchise history (Coffman, 66 games).

50 A.J. HAWK

- ► Has played in 99 of a possible 101 games in his career, including 96 starts, and has posted 28 double-digit tackle games.
- ▶ Posted a career-high three interceptions in 2010, a total that also was tied for No. 1 among NFL LBs.
- ► Has led the team in tackles three times during his career (2006, 2008, 2010).

85 GREG JENNINGS

- With 12 TD receptions in 2010, joined Sterling Sharpe, Antonio Freeman and Billy Howton as the only Packers to post 12-plus TD catches in two different seasons.
- ▶ By eclipsing the 1,000-yard receiving mark in 2010, became the fifth player in team history to post three straight 1,000-yard receiving seasons, joining Lofton, Sharpe, Freeman and Driver.
- ► His four career catches of 80-plus yards are a franchise record.
- ► His 30 catches of 40-plus yards since 2007 lead all NFL players.
- ▶In 2011, had 147 receiving yards in Week 7 at Minnesota for his 22nd career 100-yard game, which moved him into a tie for the No. 4 spot in franchise history with Donald Driver.
- ►In Week 12 vs. Detroit, surpassed 6,000 career receiving yards in his 86th career game, which tied him for the second fastest to 6,000 yards receiving in team annals behind only WR Sterling Sharpe (84 games).
- ► Ranks No. 8 in team history with 6,249 career receiving yards and needs 98 more yards to surpass No. 7 Max McGee (6,346).
- ► Ranks No. 7 in franchise annals with 401 career catches and needs 31 more receptions to surpass No. 6 Freeman (431).
- ► Is tied for No. 5 in team history (with McGee) with 50 TD catches.



Two years after he co-founded the Packers with Curly Lambeau, George Calhoun began writing a piece called The Dope Sheet, which served as the official press release and game program from 1921-24.

STREAKS & MILESTONES - REGULAR SEASON

52 CLAY MATTHEWS

- ▶ Only player in team history to score a defensive TD in each of his first three seasons in the league (2009-11).
- ►His 17 sacks in his first 20 games were the most by an NFL player to start his career, eclipsing the mark of 16.5 set by Leslie O'Neal (1986, 1988) and John Abraham (2000-01).
- ► Is the first NFL player since sacks became an official stat in 1982 to post a double-digit sack total and a defensive TD in each of his first two seasons in the league.
- ► First player in franchise annals to post 10-plus sacks in each of his first two years in the NFL.
- ► Ranks No. 6 in team history with 37.5 career sacks. Needs 4.5 sacks to move past No. 5 Ezra Johnson (41.5).
- ►His 29.5 sacks from 2009-11 were tied for No. 1 in team history with Tony Bennett for the most sacks by a Packer in his first three seasons in the league.
- ▶ Ranks No. 4 in the NFL with 36.5 sacks since 2009.
- ► Set a franchise rookie record with 10 sacks in 2009.

12 AARON RODGERS

- ► Ranks No. 1 in NFL history with a 103.5 career passer rating.
- ►Set an NFL single-season record in 2011 with a 122.5 passer rating and set team marks for TD passes (45), passing yards (4,643), completion percentage (68.3), yards per attempt (9.25), TD/INT ratio (7.50) and 300-yard games (eight).
- ► Posted 17,037 passing yards from 2008-11, the most in NFL history by a quarterback in his first four seasons as a starter.
- ► Has thrown a TD pass in 32 straight regular-season games at Lambeau Field, a team record (previous mark was 25 by Brett Favre, 1992-96). It is the longest NFL streak since Dan Marino (39 games from 1983-88).
- ► In 67 regular-season starts, has 24 career 300-yard games, 26 three-TD games and 36 zero-INT games.
- ► Has posted a 100-plus passer rating 40 times. Set an NFL record for quarterbacks whose careers started since 1970 with 28 games with a 100-plus passer rating in his first 50 starts.
- ► Posted a 100-plus passer rating in three straight seasons (2009-11), one of only four QBs in league history to accomplish that feat (Steve Young, 1991-94; Peyton Manning, 2004-06; Philip Rivers, 2008-10).
- ▶Is the only QB in team history with two 400-yard passing games.
- ► When he hit the 100-TD mark for his career, he had thrown just 34 INTs to that point, the fewest in NFL history as he surpassed Rivers' mark of 43 INTs.
- ►In 2009, became first QB in NFL history to throw 30 or more TDs, seven or fewer INTs, and rush for five TDs in the same season.
- ► Has registered a passer rating over 110.0 in four or more consecutive games three times in his career (Weeks 3-7, 2009; Week 9, Weeks 11-13, 2010; Weeks 1-7, 9-12, 2011), one of only two quarterbacks in franchise history (Bart Starr, 1966) to accomplish the feat in a single season.
- ► Is the only NFL QB since the 1970 merger to post four straight 110-plus rating games in three straight seasons (2009-11).
- ▶ Posted four or more rushing TDs in three straight seasons (2008-10), becoming only the second Packers QB to accomplish that feat (Tobin

- Rote, 1954-56), and eclipsed 300 rushing yards in back-to-back seasons (2009-10), the first since Rote in 1954-56.
- ► Ranks No. 3 in team history with 142 TD passes, 11 shy of surpassing No. 2 Bart Starr (152).
- ► With 16 career rushing TDs, ranks No. 2 in team history among QBs behind only Tobin Rote (29).

21 CHARLES WOODSON

- ►His 10 defensive touchdowns with Green Bay (nine interceptions, one fumble recovery) are a team record.
- ► With nine interception returns for scores, ranks No. 1 on Green Bay's all-time list, eclipsing the previous mark set by Herb Adderley (seven, 1961-69).
- ► For his career, has 11 INT-return TDs, which ranks tied for No. 2 in NFL history with Darren Sharper behind only Rod Woodson (12).
- ▶ Ranks No. 1 in the NFL with 26 interceptions since 2008.
- ► His five forced fumbles in 2010 were a career high and the most by a Packer since LB/DE Keith McKenzie posted five in 1999.
- ▶In 2009, established career highs in interceptions (9, tied league lead), and interception returns for TDs (3, tied league lead and team record), and matched a then career high with four forced fumbles.
- ► Has 55 career interceptions, 38 in 98 games since coming to Green Bay in 2006. Woodson had 17 interceptions in 106 games with Oakland. Is tied for No. 4 in team history with S LeRoy Butler with the 38 interceptions. Needs one more to tie CB Herb Adderley (39) for No. 3.
- ▶ Became the fourth player in NFL history since sacks became an official statistic in 1982 to record at least nine interceptions and two sacks in a single season. Is the only player in NFL history to post at least seven interceptions and two sacks in back-to-back seasons.
- ►In 2009, became the first NFC player to win the conference's Defensive Player of the Month award multiple times in one season (Sept., Nov., Dec.).
- ► With nine interceptions in 2009, became only the second player in franchise history to post at least seven interceptions in three different seasons (Bobby Dillon, 1953-57).
- ► With two interceptions against Minnesota in Week 7 of 2011, recorded the seventh multi-interception game of his career. Six of those games have come with Green Bay.
- ▶ Became the first NFL player since sacks became an official statistic in 1982 to record two interceptions, an interception for a touchdown, a sack and a fumble recovery in the same game when he posted all of those statistics at Detroit on Thanksgiving in 2009.
- ►Is the only defensive back in Packers history (since 1982) to register at least two sacks in four straight seasons (2008-11).

2012 HONOR ROLL

P Tim Masthay

NFC Special Teams Player of the Week – Week 2 (vs. Chicago)

QB Aaron Rodgers

NFC Offensive Player of the Week – Week 4 (vs. New Orleans)

PACKERS PROJECTED STARTERS - OFFENSE

WR Greg Jennings, 7th Year, Western Michigan, D2b-06

- ▶ Ranks in the top 10 in franchise history in receptions (7th, 401), receiving yards (9th, 6,249) and touchdown catches (t-5th, 50).
- ► Leads the NFL with 30 catches of 40-plus yards since 2007 and ranks No. 4 in the NFL with 58 receptions of 25-plus yards over that span.
- ▶ One of just five receivers in team history to post three consecutive 1,000-yard seasons and one of only four to catch 12 touchdown passes in two different years.
- ► Has been named to the Pro Bowl each of the past two seasons (2010-11).

LT Marshall Newhouse, 3rd Year, Texas Christian, D5b-10

- ▶ Played in all 16 games with 13 starts in 2011, opening 10 contests at LT and three at RT.
- ► His 13 starts in 2011 were the most by a Green Bay offensive tackle.
- ► Gameday inactive (healthy scratch) for the first 14 contests of his rookie campaign in 2010 before sustaining a back injury in practice that sent him to injured reserve for the final two games and the entire postseason.
- ► Was a three-year starter at LT at Texas Christian and earned first-team All-Mountain West honors as a senior.

LG T.J. Lang, 4th Year, Eastern Michigan, D4-09

- ► One of only two Green Bay offensive linemen to start all 16 games in 2011, opening 15 contests at LG and one at RT.
- ► Has started games at three different positions on the line as a pro (LT, LG, RT).
- ▶ Played three different positions up front during his rookie campaign of 2009, starting games at both tackle spots and becoming the first Packers rookie to start consecutive games at left tackle since Chad Clifton in 2000.
- ▶ Began his college career as a defensive lineman, but converted to the offensive line as a sophomore and started 36 straight games (10 at RT, 26 at LT) over his final three years.

C Jeff Saturday, 14th Year, North Carolina, UFA-12 (Ind)

- ► Signed with the Packers as an unrestricted free agent in March 2012 after playing 13 seasons with the Indianapolis Colts.
- ► Has been selected to the Pro Bowl five times during his career (2005-07, 2009-10) and has twice earned first-team All-Pro honors.
- ► Was named to the NFL All-Decade Team by *Sporting News* for 2000-09.
- ▶ Played in 197 games during his 13 seasons with the Colts, which is tied for No. 4 in franchise history. Has played in 202 career games, the most among active NFL offensive linemen.
- ► From 2000-11, was part of an Indianapolis line that allowed just 242 sacks, the fewest in the league over that span.

RG Josh Sitton, 5th Year, Central Florida, D4b-08

- ► Has started 51 games since 2009, the most by an offensive lineman in a Green Bay uniform over that span.
- ► Was named 2010 Offensive Lineman of the Year by the NFL Alumni Association and was selected as a Pro Bowl alternate each of the past two seasons (2010-11).
- According to STATS LLC, has allowed only six sacks in his three seasons as a starter.
- ► Was the only Packer on either side of the ball to not miss a snap from 2009-10.

RT Bryan Bulaga, 3rd Year, Iowa, D1-10

- ► Has started 12 games at RT in each of his first two seasons as a pro (2010-11).
- ➤ Started the final 12 games of 2010 and the entire postseason at right tackle after taking over for veteran Mark Tauscher (shoulder), the most regular-season starts by a Packers rookie tackle since Tauscher's 14 in 2000.
- ▶ Named to the *Pro Football Weekly*/PFWA All-Rookie team in 2010.
- ► Capped his rookie season by becoming the youngest player, according to STATS LLC, to ever start in the Super Bowl (21 years, 322 days).

TE Jermichael Finley, 5th Year, Texas, D3-08

- ► Matched his career high with 55 receptions in 2011, tied for the second most in team history by a tight end behind Paul Coffman's 56 in 1979.
- ► Set a career high with 767 receiving yards last season, the No. 2 mark in franchise annals behind only Coffman's 814 yards in 1983.
- ► In breakout 2009 campaign, posted second-most catches in a single season by a Green Bay tight end (55) and sixth-most yards (676), despite missing three games with a knee injury.
- ► Finished '09 with Green Bay playoff-record 159 receiving yards in NFC Wild Card loss at Arizona, the third-most productive game by a tight end in NFL postseason history.

WR Jordy Nelson, 5th Year, Kansas State, D2a-08

- ▶ Posted career highs in every receiving category in 2011, catching 68 passes for 1,263 yards (18.6 avg.) and 15 TDs on his way to being named a Pro Bowl alternate.
- ▶ Became only the third player in franchise history to catch 15 or more TDs in a season, joining WRs Sterling Sharpe (18 in 1994) and Don Hutson (17 in 1942).
- ► Ranks No. 3 in the league with a 17.1-yard receiving average since 2011 (min. 75 receptions).
- ▶ Became the first player since the 1970 AFL-NFL merger to post three 80-yard TD grabs over an eight-game span in the regular season (Week 16, 2010-Week 6, 2011).

QB Aaron Rodgers, 8th Year, California, D1-05

- ► His career passer rating of 103.5 ranks No. 1 in NFL history (min. 1,500 attempts).
- ▶ Posted 17,037 passing yards from 2008-11, which ranked No. 1 in league history for the most passing yards by a QB in his first four seasons as a starter.
- ► In 67 regular-season starts (43-24 record), has posted 24 games with 300-plus passing yards, 36 without an interception and 40 with a 100plus passer rating.
- ▶ in 2011, set an NFL record with a 122.5 passer rating and set franchise marks for TD passes (45), passing yards (4,643), completion percentage (68.3), yards per attempt (9.25) and 300-yard games (eight) on his way to earning NFL Most Valuable Player honors from *The Associated Press*.

RB Alex Green, 2nd Year, Hawaii, D3-11

- ► Has 57 yards on 11 carries (5.2 avg.) this season, including a 41-yard run at Indianapolis in Week 5, the longest by a Packer this season.
- ► Appeared in four games as a rookie in 2011 before sustaining a seasonending knee injury blocking on a kickoff return at Minnesota in Week 7.
- ► Rushed for 1,199 yards and 18 TDs as a senior at Hawaii in 2010, ranking second in school history for rushing yards in a single season and tying the single-season school mark for rushing TDs.
- ► His average of 8.2 yards per carry in 2010 ranked No. 1 in NCAA Division I-A among players with 100 or more carries.
- ► Attended the same junior college, Butte College in Oroville, Calif., as QB Aaron Rodgers.

FB John Kuhn, 7th Year, Shippensburg, W-07 (Pit)

- ► Has played in 83 of 85 games (90 of 92 including playoffs) during his five-plus seasons in Green Bay, appearing in all 16 regular-season contests in four of those seasons.
- ► Selected to the Pro Bowl in 2011, becoming the first Green Bay fullback to be honored since William Henderson in 2004.
- ▶ Only player on the team to have a rushing and receiving touchdown each of the past four seasons (2008-11), and is the first Packer to achieve that feat since RB Ahman Green (2001-04).
- ► Led the team with four rushing TDs in 2011 and led the running backs with six total TDs.

PACKERS PROJECTED STARTERS - DEFENSE

LDE Ryan Pickett, 12th Year, Ohio State, UFA-06 (StL)

- ► Has played in 167 of a possible 181 regular-season games during his career, missing just nine contests due to injury.
- ► Had another productive season in 2011, starting all 14 games in which he played and leading the defensive line with 54 tackles (24 solo).
- ► Key component of Packers' No. 1-ranked rushing defense in 2009 (franchise-record 83.3 yards allowed per game), the first time in team history that Green Bay led the league in that category.
- ➤ Signed with Green Bay as an unrestricted free agent in 2006 after spending five seasons with St. Louis (2001-05). Led all NFL defensive linemen with 115 tackles in 2005.

NT B.J. Raji, 4th Year, Boston College, D1a-09

- ► Earned his first bid to the Pro Bowl in 2011, becoming the first Green Bay defensive tackle since Bob Brown in 1972 to be voted to the all-star team.
- ► Has played in 42 games since 2010 (including playoffs), the most in the NFL by a defensive lineman.
- ► Led all NFL nose tackles with 6½ sacks in 2010, the third most recorded by a nose tackle since 1990 (according to STATS LLC).
- Named to the Pro Football Weekly/PFWA All-Rookie team in 2009, the first Green Bay defensive lineman to be selected since DE Vonnie Holliday in 1998.

RDE C.J. Wilson, 3rd Year, East Carolina, D7-10

- ► Has appeared in all but two games in his two-plus NFL seasons, seeing significant action in the rotation up front and totaling 56 tackles (33 solo) and a sack in 2011.
- ► Played in all 16 games in 2011 with two starts as he registered a career-high 35 tackles (21 solo).
- ► Appeared in 15 regular-season games and all four playoff contests as a rookie in 2010, starting Super Bowl XLV vs. Pittsburgh with the defense employing a fourth lineman as part of its "Hippo" package.

LOLB Nick Perry, Rookie, Southern California, D1-12

- ► Has started four games, the most among Green Bay's rookies.
- ► Earned first-team All-Pacific-12 recognition as a junior in 2011, registering a team-high and career-best 9½ sacks. His sack total led the conference and was tied for No. 14 nationally.
- ► Was one of six finalists for the Hendricks Award, which is given to the nation's top defensive end, and was named second-team All-American by CBSSports.com.
- ▶Led the Trojans with eight sacks as a redshirt freshman in 2009 on his way to earning Pac-10 All-Freshman Team honors from multiple publications.

BLB A.J. Hawk, 7th Year, Ohio State, D1-06

- ► Has either led the team or finished second in tackles in five of his six seasons in Green Bay.
- ► Has appeared in 99 of a possible 101 regular-season games in his career, starting 96 of them.
- ► Tied for No. 1 among NFL linebackers in 2010 with a career-high three interceptions. Earned first career Pro Bowl selection in 2010.
- ►Has posted 773 tackles (553 solo), 10½ sacks, eight interceptions, 34 passes defensed, two forced fumbles and four fumble recoveries during his career.

MLB D.J. Smith, 2nd Year, Appalachian State, D6b-11

- ► Was the lone Green Bay rookie in 2011 to appear in all 16 games, also leading the team's rookies with three starts.
- ▶ During his extended time on defense, led the team with 30 tackles (21 solo) over a three-game span from Weeks 13-15.
- ▶ Played primarily on special teams last season, tying for third on the squad with 11 coverage tackles.

► Finished his career at Appalachian State as the NCAA Division I FCS active leader in tackles and was one of only two players in school history to record 500 tackles in his career, joining three-time NFL Pro Bowler Dexter Coakley.

ROLB Clay Matthews, 4th Year, Southern California, D1b-09

- ▶ Became the first Packer since RB John Brockington (1971-73) to earn Pro Bowl recognition in each of his first three seasons in the NFL.
- ► Ranks No. 2 in the NFL with eight sacks this season and is No. 4 in the league with 37.5 sacks since 2009.
- ▶ Is the only player in franchise history to score a defensive TD (interception or fumble return) in each of his first three seasons in the league.
- ▶ Named first-team All-Pro by *The Associated Press* in 2010, the first Green Bay LB to earn that honor since Tim Harris in 1989. Finished second to Pittsburgh safety Troy Polamalu in the *AP's* Defensive Player of the Year voting.

LCB Tramon Williams, 6th Year, Louisiana Tech, FA-06

- ► Ranks No. 1 in the league in interceptions (15) and INT return yards (296) since 2010 (including playoffs).
- ▶ Despite suffering a shoulder injury in the 2011 season opener, went on to start 15 games and post career highs for tackles (65) and passes defensed (24). Also added four interceptions.
- ► With three interceptions during the 2010 playoffs, tied Joe Laws (1944) and Craig Newsome (1996) for the franchise single-postseason record.
- ▶ Is the only non-drafted free agent in the NFL to post four or more interceptions each of the past four seasons (2008-11).

RCB Sam Shields, 3rd Year, Miami, FA-10


- ► Appeared in 15 games with seven starts in 2011 and posted 36 tackles (32 solo), four interceptions, 14 passes defensed and a forced fumble.
- ► Made an impact in 2010 after making the team as a non-drafted rookie, earning the nickel CB job despite playing the position only one season in college.
- ► In Green Bay's NFC Championship win over Chicago in the 2010 season, became the first rookie in NFL history to record two INTs and a sack in a postseason contest.
- Played primarily wide receiver and special teams during his first three seasons at Miami.

SS Charles Woodson, 15th Year, Michigan, UFA-06 (Oak)

- ▶ In 2011, was named first-team All-Pro for the third time and earned his fourth consecutive and eighth career Pro Bowl bid, becoming the first Green Bay CB to earn in the honor in four or more straight seasons since Herb Adderley (1963-67).
- ► Is tied for No. 2 in NFL history (with Darren Sharper) with 11 INT returns for TDs, trailing only Rod Woodson (12).
- ► Leads the NFL with 26 interceptions since 2008.
- ► Named NFL Defensive Player of the Year by *The Associated Press* in 2009, becoming only the second Packer to win the award (DE Reggie White, 1998) and the oldest defensive back to earn the honor.

FS Morgan Burnett, 3rd Year, Georgia Tech, D3-10

- ► Enjoyed his first full season as a pro in 2011, joining NT B.J. Raji as the only two Green Bay defensive players to start all 16 regular-season games.
- ► Was one of only two players on the team (Woodson) to record a sack, an interception, a fumble recovery and a forced fumble in 2011.
- ▶In 2010, became only the second Packers rookie to open the season as a starter at safety since Chuck Cecil in 1988, joining then-teammate and three-time Pro Bowl selection Nick Collins (2005).
- ► Started the first four games of the 2010 season at SS before sustaining a season-ending knee injury vs. Detroit in Week 4.



Unofficial, Oct. 9, 2012


				<u>OFFENSE</u>		
WR:	85	Greg Jennings	89	James Jones	18	Randall Cobb
LT:	74	Marshall Newhouse	<u>67</u>	Don Barclay		
LG:	70	T.J. Lang	62	Evan Dietrich-Smith		
C:	63	Jeff Saturday	62	Evan Dietrich-Smith		
RG:	71	Josh Sitton	62	Evan Dietrich-Smith		
RT:	75	Bryan Bulaga	<u>67</u>	Don Barclay		
TE:	88	Jermichael Finley	83	Tom Crabtree	84	D.J. Williams
					82	Ryan Taylor
WR:	87	Jordy Nelson	80	Donald Driver	<u>11</u>	Jarrett Boykin
QB:	12	Aaron Rodgers	<u>6</u>	<u>Graham Harrell</u>		
RB:	20	Alex Green	44	James Starks	33	Brandon Saine
					32	Cedric Benson
FB:	30	John Kuhn				
				DEFENSE		
LDE:	79	Ryan Pickett	96	Mike Neal	<u>76</u>	Mike Daniels
NT:	90	B.J. Raji	79	Ryan Pickett		
RDE:	98	C.J. Wilson	<u>99</u>	<u>Jerel Worthy</u>		
LOLB:	<u>53</u>	Nick Perry	93	Erik Walden	59	Brad Jones
BLB:	50	A.J. Hawk	59	Brad Jones	49	Robert Francois
MLB:	51	D.J. Smith	57	Jamari Lattimore	<u>56</u>	Terrell Manning
ROLB:	52	Clay Matthews	<u>54</u>	<u>Dezman Moses</u>	57	Jamari Lattimore
LCB:	38	Tramon Williams	24	Jarrett Bush	31	Davon House
RCB:	37	Sam Shields	<u>29</u>	Casey Hayward		
SS:	21	Charles Woodson	43	M.D. Jennings	<u>28</u>	Sean Richardson
FS:	42	Morgan Burnett	<u>22</u>	<u>Jerron McMillian</u>		
			S	PECIAL TEAMS		
K:	2	Mason Crosby	8	Tim Masthay		
P:	8	Tim Masthay	2	Mason Crosby		
H:	8	Tim Masthay	18	Randall Cobb		
PR:	18	Randall Cobb	38	Tramon Williams	87	Jordy Nelson
KR:	18	Randall Cobb	37	Sam Shields	87	Jordy Nelson
LS:	61	Brett Goode	62	Evan Dietrich-Smith		

OFFENSE

Rookies and first-year players are underlined

COACH LOCATIONS

- ▶ Coaches' Box: Dom Capers (defensive coordinator), Jerry Fontenot (tight ends), Joel Hilgenberg (assistant offensive line), Ben McAdoo (quarterbacks), Scott McCurley (defensive quality control), John Rushing (offensive assistant/special teams) and Joe Whitt (secondary cornerbacks).
- ▶ Sideline: Edgar Bennett (wide receivers), James Campen (offensive line), Tom Clements (offensive coordinator), Mike Eayrs (research and development), Kevin Greene (outside linebackers), Chad Morton (special teams assistant), Winston Moss (inside linebackers/asst. head coach), Darren Perry (secondary safeties), Shawn Slocum (special teams coordinator), Mike Trgovac (defensive line) and Alex Van Pelt (running backs).



HOW THE PACKERS WERE BUILT

Year	Record	Draft (31)	Waivers (2)	Free Agents (20)
1999	8-8	WR Donald Driver D7b		
2000	9-7			
2001	12-4			
2002	12-4			
2003	10-6			
2004	10-6			
2005	4-12	QB Aaron Rodgers D1		
2006	8-8	LB A.J. Hawk D1	CB Jarrett Bush (Car)	DT Ryan Pickett (UFA)
		WR Greg Jennings D2b		CB Tramon Williams
				DB Charles Woodson (UFA)
2007	13-3	WR James Jones D3a	FB John Kuhn (Pit)	
		K Mason Crosby D6c		
2008	6-10	WR Jordy Nelson D2a		LS Brett Goode
		TE Jermichael Finley D3		
		G Josh Sitton D4b		
2009	11-5	DT B.J. Raji D1a		LB Robert Francois
		LB Clay Matthews D1b		
		G T.J. Lang D4		
		LB Brad Jones D7		
2010	10-6	T Bryan Bulaga D1		TE Tom Crabtree
		DE Mike Neal D2		C/G Evan Dietrich-Smith
		S Morgan Burnett D3		QB Graham Harrell
		T Marshall Newhouse D5b		P Tim Masthay
		RB James Starks D6		CB Sam Shields
		DE C.J. Wilson D7		LB Erik Walden
2011	15-1	WR Randall Cobb D2		S M.D. Jennings
		RB Alex Green D3		LB Jamari Lattimore
		CB Davon House D4		RB Brandon Saine
		TE D.J. Williams D5		
		LB D.J. Smith D6b		
		TE Ryan Taylor D7a		
2012	2-3	LB Nick Perry D1		G/T Don Barclay
		DE Jerel Worthy D2a		RB Cedric Benson
		CB Casey Hayward D2b		WR Jarrett Boykin
		DE Mike Daniels D4a		LB Dezman Moses
		S Jerron McMillian D4b		S Sean Richardson
		LB Terrell Manning D5		C Jeff Saturday (UFA)
		- J		, (= /



	Packers	Opponent
TOTAL FIRST DOWNS	113	100
Rushing	24	24
Passing	71	63
Penalty	18	13
3rd Down: Made/Att	25/63	26/72
3rd Down Pct	39.7	36.1
4th Down: Made/Att	2/3	4/7
4th Down Pct	66.7	57.1
POSSESSION AVG	29:25	30:35
TOTAL NET YARDS	1690	1721
Avg. Per Game	338.0	344.2
Total Plays	322	334
Avg. Per Play	5.2	5.2
NET YARDS RUSHING	478	571
Avg. Per Game	95.6	114.2
Total Rushes	111	133
NET YARDS PASSING	1212	1150
Avg. Per Game	242.4	230.0
Sacked/Yards Lost	21/122	18/125
Gross Yards	1334	1275
Att./Completions	190/131	183/107
Completion Pct	68.9	58.5
HAD INTERCEPTED	4	5
PUNTS/AVERAGE	26/45.8	25/47.1
Net Punting Avg	26/42.4	25/41.2
PENALTIES/YARDS	40/390	49/421
FUMBLES/BALL LOST	6/2	2/0
TOUCHDOWNS	14	12
Rushing	2	2
Passing	11	10
Returns	1	0

SCORE BY PERIODS PACKERS OPPONENTS		(21 14 10	Q2 48 30	Q3 6 36	Q4 44 35	OT 0 0	PTS 112 111
SCORING	TD	-Ru	-Pa	-Rt	K-PAT	FG	s	PTS
James Jones	5	0	5	0			0	30
Mason Crosby	0	0	0	0	11/11	5/7	0	26
Randall Cobb	2	0	1	1			0	12
Jordy Nelson	1	0	1	0			0	8
Cedric Benson	1	1	0	0			0	6
Tom Crabtree	1	0	1	0			0	6
Donald Driver	1	0	1	0			0	6
John Kuhn	1	1	0	0			0	6
Jermichael Finley	1	0	1	0			0	6
Greg Jennings	1	0	1	0			0	6
PACKERS	14	2	11	1	11/11	5/7	0	112
OPPONENTS	12	2		0	10/10	9/11	0	111
2-Pt Conversions: Packers	s 1-3	. Op	pon	ents 1-2	?			

SACKS: Clay Matthews 8, Nick Perry 2, D.J. Smith 2, Charles Woodson 1.5, Mike Daniels 1, Mike Neal 1, C.J. Wilson 1, Jerel Worthy 1, Erik Walden 0.5, PACKERS 18, OPPONENTS 21

RUSHING	No	Yds	Avg	Long	TD
Cedric Benson	71	248	3.5	11	1
Aaron Rodgers	20	108	5.4	19	0
Alex Green	11	57	5.2	41	0
Randall Cobb	2	48	24.0	28	0
John Kuhn	6	17	2.8	7	1
Graham Harrell	1	0	0.0	0	0
PACKERS	111	478	4.3	41	2
OPPONENTS	133	571	4.3	23t	2

AR-SLASUN STATI	191	1105	,				
: RECEIVING			No	Yds	Avq	Long	TD
Jordy Nelson			23	289	12.6	28	1
Randall Cobb			22	244	11.1	31t	1
Jermichael Finley			22	198	9.0	31	1
James Jones			20	237	11.9	49	5
: Cedric Benson			14	97	6.9	18	0
Greg Jennings			12	78	6.5	13	1
John Kuhn			7	54	7.7	16	0
D.J. Williams			4	37	9.3	12	0
Tom Crabtree			3	49	16.3	27t	1
Donald Driver			3	43	14.3	27t	1
: Alex Green			1	8	8.0	201 8	0
PACKERS			131	1334	10.2	o 49	11
OPPONENTS			107	1275	11.9		10
: OPPONENTS			107	12/5	11.9	80t	10
INTERCEPTIONS					_		
INTERCEPTIONS			No	Yds	Avg	Long	TD
Tramon Williams			2	38	19.0	38	0
Casey Hayward			1	0	0.0	0	0
: Jerron McMillian			1	0	0.0	0	0
Charles Woodson			1	0	0.0	0	0
PACKERS			5	38	7.6	38	0
OPPONENTS			4	31	7.8	20	0
PUNTING	No	Yds	Avq	Net	ТВ	In 20 LG	Blk
Tim Masthay	26	1192	45.8		2	15 60	0
PACKERS	26	1192			2	15 60	ő
OPPONENTS	25	1177		41.2	1	10 73	0
:					•	10 10	·
: PUNT RETURNS		D-4		Vala	A		TD
		Ret	FC	Yds	Avg		TD
Randall Cobb		11	9	127	11.5		1
: Sam Shields		1	0	0	0.0	-	0
PACKERS		12	9	127	10.6		1
OPPONENTS		8	11	50	6.3	20	0
: KICKOFF RETURNS			NI-	Vala	A	1	TD
			No	Yds	Avg	Long	TD
Randall Cobb			11	300	27.3	35	0
PACKERS			11	300	27.3	35	0
OPPONENTS			8	221	27.6	38	0
:							
FIELD GOALS		1-19	20-2	29 3	30-39	40-49	50+
Mason Crosby		0/0	1	/1	1/1	2/2	1/3
PACKERS		0/0	1	/1	1/1	2/2	1/3
OPPONENTS		0/0	4	/4	0/0	3/4	2/3
:							
: Crocky: () (49C 25C 54C) (20C 4	$\alpha \alpha \lambda \alpha$	/EOM/D	E 4 \ \ \ \ \ \				

Crosby: () (48G, 35G, 54G) (29G, 40G) () (52WR, 51WL) Opponents: (40G, 43G, 63G) (45G) () (20G, 27G, 48WL) (24G, 53WL, 50G, 28G)

PASSING	Att	Cmp	Yds	Cmp%	Yds/Att	TD	TD%	Int	Int%	Long	Sack/Lost	Rating
Aaron Rodgers	189	130	1307	68.8	6.92	10	5.3	4	2.1	49	21/122	97.0
Tim Masthay	1	1	27	100.0	27.00	1	100.0	0	0.0	27t	0/0	158.3
PACKERS	190	131	1334	68.9	7.02	11	5.8	4	2.1	49	21/122	99.3
OPPONENTS	183	107	1275	58.5	6.97	10	5.5	5	2.7	80t	18/125	86.7

THE DOPE SHEET (YAY)

2012 REGULAR-SEASON DEFENSIVE STATISTICS

Official totals - based on coaches' film review, through Oct. 7 at Indianapolis

	Total			Sacks/	Int/	Fum	For	Pass
Player	Tackles	Solo	Asst	Yards	Yards	Rec	Fum	Def
A.J. Hawk	. 43	34	9	0.0/0.0	0/0	0	0	0
Morgan Burnett		22	18	0.0/0.0	0/0	0	0	4
D.J. Smith		32	7	2.0/13.0	0/0	0	0	4
Charles Woodson	. 35	28	7	1.5/5.5	1/0	0	1	5
Nick Perry	. 28	17	11	2.0/27.0	0/0	0	0	0
Clay Matthews		20	7	8.0/53.5	0/0	0	1	1
Tramon Williams		22	3	0.0/0.0	2/38	0	0	10
Ryan Pickett	. 23	4	19	0.0/0.0	0/0	0	0	0
Sam Shields	. 18	14	4	0.0/0.0	0/0	0	0	6
Erik Walden	. 17	11	6	0.5/5.0	0/0	0	0	3
C.J. Wilson	. 16	8	8	1.0/7.0	0/0	0	0	0
B.J. Raji	. 16	7	9	0.0/0.0	0/0	0	0	0
Casey Hayward	. 14	12	2	0.0/0.0	1/0	0	0	3
Jerel Worthy	. 10	6	4	1.0/4.0	0/0	0	0	0
Jerron McMillian	. 10	5	5	0.0/0.0	1/0	0	0	5
Phillip Merling	. 6	2	4	0.0/0.0	0/0	0	0	0
Jarrett Bush		4	1	0.0/0.0	0/0	0	0	0
Dezman Moses	. 3	0	3	0.0/0.0	0/0	0	0	0
M.D. Jennings	. 2	2	0	0.0/0.0	0/0	0	0	0
Mike Daniels		1	1	1.0/1.0	0/0	0	0	0
Mike Neal	. 1	1	0	1.0/9.0	0/0	0	0	0
Totals	380	252	128	18.0/125.0	5/38	0	2	41

SPECIAL TEAMS

<u>Player</u>	TT	FR	FF
Jarrett Bush	5	0	0
Robert Francois	4	0	0
John Kuhn		0	0
Dezman Moses		0	0
Sam Shields	3	0	0
Ryan Taylor		0	0
Casey Hayward		0	0
Brad Jones		0	0
M.D. Jennings	1	0	0
Brandon Saine	1	0	0
D.J. Williams	1	0	0
Totale	28	0	0

MISCELLANEOUS TACKLES

<u>Player</u>	Tackles
Cedric Benson	. 3
Jermichael Finley	. 1
James Jones	
Jordy Nelson	. 1
Totals	6

	The second secon				CAMBILLIANCE	NFL	1	
No	ALPHABETICAL ROSTE	RPos	Ht	Wt	Birthdate	Exp	College	High School Hometown
67	Barclay, Don	G/T	6-4	305	4/18/89	R	West Virginia	Harmony, Pa.
32	Benson, Cedric	RB	5-11	227	12/28/82	8	Texas	Midland, Texas
11	Boykin, Jarrett.	WR	6-2	218	11/4/89	R	Virginia Tech	Matthews, N.C.
75	Bulaga, Bryan		6-5	314	3/21/89	3	lowa	Woodstock, III.
42	Burnett, Morgan		6-1	209	1/13/89	3	Georgia Tech	College Park, Ga.
24	Bush, Jarrett	CB	6-0	200	5/21/84	7	Utah State	Vacaville, Calif.
18	Cobb, Randall	WR	5-10	192	8/22/90	2	Kentucky	Alcoa, Tenn.
83	Crabtree, Tom.		6-4	245	11/4/85	3	Miami (Ohio)	Carroll, Ohio
2		K				6		
	Crosby, Mason		6-1	207	9/3/84		Colorado	Georgetown, Texas
76	Daniels, Mike	DE	6-0	294	5/5/89	R	lowa	Blackwood, N.J.
62	Dietrich-Smith, Evan		6-2	308	7/19/86	3	Idaho State	Salinas, Calif.
80	Driver, Donald	WR	6-0	194	2/2/75	14	Alcorn State	Houston, Texas
88	Finley, Jermichael	TE	6-5	247	3/26/87	5	Texas	Diboll, Texas
49	Francois, Robert	LB	6-2	250	5/14/85	3	Boston College	Byfield, Mass.
61	Goode, Brett	LS	6-1	255	11/2/84	5	Arkansas	Fort Smith, Ark.
20	Green, Alex	RB	6-0	225	6/23/88	2	Hawaii	Portland, Ore.
6	Harrell, Graham	QB	6-2	215	5/22/85	1	Texas Tech	Ennis, Texas
50	Hawk, A.J	LB	6-1	242	1/6/84	7	Ohio State	Centerville, Ohio
29	Hayward, Casey	CB	5-11	192	9/9/89	R	Vanderbilt	Perry, Ga.
31	House, Davon	CB	6-1	195	7/10/89	2	New Mexico State	Palmdale, Calif.
85	Jennings, Greg	WR	5-11	198	9/21/83	7	Western Michigan	Kalamazoo, Mich.
43	Jennings, M.D	s	6-0	195	7/25/88	2	Arkansas State	Calhoun City, Miss.
59	Jones, Brad	LB	6-3	242	4/1/86	4	Colorado	East Lansing, Mich.
89	Jones, James	WR	6-1	208	3/31/84	6	San Jose State	San Jose, Calif.
30	Kuhn, John	FB	6-0	250	9/9/82	7	Shippensburg	York, Pa.
70	Lang, T.J.	G	6-4	318	9/20/87	4	Eastern Michigan	Birmingham, Mich.
57	Lattimore, Jamari	LB	6-2	237	10/6/88	2	Middle Tennessee State	Hialeah, Fla.
56	Manning, Terrell	LB	6-2	237	4/16/90	R	North Carolina State	Laurinburg, N.C.
8	Masthay, Tim	Р	6-1	200	3/16/87	3	Kentucky	Murray, Ky.
52	Matthews, Clay	LB	6-3	255	5/14/86	4	Southern California	Agoura Hills, Calif.
22	McMillian, Jerron	s	5-11	203	4/2/89	R	Maine	Hillside, N.J.
94	Merling, Phillip	DE	6-5	315	8/19/85	5	Clemson	Memphis, Tenn.
54		LB	6-2			R	Tulane	
	Moses, Dezman	DE		249 294	1/4/89	3		Willingboro, N.J.
96	Neal, Mike		6-3		6/26/87		Purdue	Merrillville, Ind.
87	Nelson, Jordy	WR	6-3	217	5/31/85	5	Kansas State	Riley, Kan.
74	Newhouse, Marshall		6-4	319	9/29/88	3	Texas Christian	Dallas, Texas
53	Perry, Nick	LB	6-3	265	4/12/90	R	Southern California	Detroit, Mich.
=-	B1 1 11 B							
79	Pickett, Ryan	DT	6-2	338	10/8/79	12	Ohio State	Zephyrhills, Fla.
90	Raji, B.J.	DT	6-2	337	7/11/86	4	Boston College	Washington Township, N.J.
90 28	Raji, B.J	DT S	6-2 6-2	337 216	7/11/86 1/21/90	4 R	Boston College Vanderbilt	Washington Township, N.J. Linden, Ala.
90 28 12	Raji, B.J. Richardson, Sean Rodgers, Aaron	DT S QB	6-2 6-2 6-2	337 216 225	7/11/86 1/21/90 12/2/83	4 R 8	Boston College Vanderbilt California	Washington Township, N.J. Linden, Ala. Chico, Calif.
90 28 12 33	Raji, B.J	DT S QB	6-2 6-2 6-2 5-11	337 216 225 220	7/11/86 1/21/90	4 R 8 2	Boston College Vanderbilt California Ohio State	Washington Township, N.J. Linden, Ala.
90 28 12	Raji, B.J. Richardson, Sean Rodgers, Aaron	DT S QB	6-2 6-2 6-2	337 216 225	7/11/86 1/21/90 12/2/83	4 R 8	Boston College Vanderbilt California	Washington Township, N.J. Linden, Ala. Chico, Calif.
90 28 12 33	Raji, B.J. Richardson, Sean Rodgers, Aaron. Saine, Brandon	DT S QB RB C	6-2 6-2 6-2 5-11	337 216 225 220	7/11/86 1/21/90 12/2/83 12/14/88	4 R 8 2	Boston College Vanderbilt California Ohio State	Washington Township, N.J. Linden, Ala. Chico, Calif. Piqua, Ohio
90 28 12 33 63	Raji, B.J. Richardson, Sean Rodgers, Aaron. Saine, Brandon Saturday, Jeff	DT S QB RB C	6-2 6-2 6-2 5-11 6-2	337 216 225 220 295	7/11/86 1/21/90 12/2/83 12/14/88 6/18/75	4 R 8 2 14	Boston College Vanderbilt California Ohio State North Carolina	Washington Township, N.J. Linden, Ala. Chico, Calif. Piqua, Ohio Decatur, Ga.
90 28 12 33 63 37	Raji, B.J. Richardson, Sean Rodgers, Aaron. Saine, Brandon Saturday, Jeff Shields, Sam.	DT S QB RB C CB G	6-2 6-2 6-2 5-11 6-2 5-11	337 216 225 220 295 184	7/11/86 1/21/90 12/2/83 12/14/88 6/18/75 12/8/87	4 R 8 2 14 3	Boston College Vanderbilt California Ohio State North Carolina Miami	Washington Township, N.J. Linden, Ala. Chico, Calif. Piqua, Ohio Decatur, Ga. Sarasota, Fla.
90 28 12 33 63 37 71	Raji, B.J. Richardson, Sean Rodgers, Aaron. Saine, Brandon Saturday, Jeff Shields, Sam. Sitton, Josh.	DT S QB RB C CB G LB	6-2 6-2 6-2 5-11 6-2 5-11 6-3	337 216 225 220 295 184 318	7/11/86 1/21/90 12/2/83 12/14/88 6/18/75 12/8/87 6/16/86	4 R 8 2 14 3 5	Boston College Vanderbilt California Ohio State North Carolina Miami Central Florida	Washington Township, N.J. Linden, Ala. Chico, Calif. Piqua, Ohio Decatur, Ga. Sarasota, Fla. Pensacola, Fla.
90 28 12 33 63 37 71 51	Raji, B.J. Richardson, Sean Rodgers, Aaron. Saine, Brandon Saturday, Jeff Shields, Sam. Sitton, Josh. Smith, D.J.	DT S G G LB RB	6-2 6-2 6-2 5-11 6-2 5-11 6-3 5-11	337 216 225 220 295 184 318 239	7/11/86 1/21/90 12/2/83 12/14/88 6/18/75 12/8/87 6/16/86 2/24/89	4 R 8 2 14 3 5	Boston College Vanderbilt California Ohio State North Carolina Miami Central Florida Appalachian State	Washington Township, N.J. Linden, Ala. Chico, Calif. Piqua, Ohio Decatur, Ga. Sarasota, Fla. Pensacola, Fla. Charlotte, N.C.
90 28 12 33 63 37 71 51	Raji, B.J. Richardson, Sean Rodgers, Aaron Saine, Brandon Saturday, Jeff Shields, Sam. Sitton, Josh. Smith, D.J. Starks, James	DT S G G LB RB TE	6-2 6-2 5-11 6-2 5-11 6-3 5-11 6-2	337 216 225 220 295 184 318 239 218	7/11/86 1/21/90 12/2/83 12/14/88 6/18/75 12/8/87 6/16/86 2/24/89	4 R 8 2 14 3 5 2	Boston College Vanderbilt California Ohio State North Carolina Miami Central Florida Appalachian State Buffalo	Washington Township, N.J. Linden, Ala. Chico, Calif. Piqua, Ohio Decatur, Ga. Sarasota, Fla. Pensacola, Fla. Charlotte, N.C. Niagara Falls, N.Y.
90 28 12 33 63 37 71 51 44	Raji, B.J. Richardson, Sean Rodgers, Aaron Saine, Brandon Saturday, Jeff Shields, Sam. Sitton, Josh. Smith, D.J. Starks, James Taylor, Ryan	DT S OB	6-2 6-2 6-2 5-11 6-2 5-11 6-3 5-11 6-2 6-3	337 216 225 220 295 184 318 239 218 254	7/11/86 1/21/90 12/2/83 12/14/88 6/18/75 12/8/87 6/16/86 2/24/89 2/25/86 11/16/87	4 R 8 2 14 3 5 2	Boston College Vanderbilt California Ohio State North Carolina Miami Central Florida Appalachian State Buffalo North Carolina	Washington Township, N.J. Linden, Ala. Chico, Calif. Piqua, Ohio Decatur, Ga. Sarasota, Fla. Pensacola, Fla. Charlotte, N.C. Niagara Falls, N.Y. Winston-Salem, N.C.
90 28 12 33 63 37 71 51 44 82	Raji, B.J. Richardson, Sean Rodgers, Aaron Saine, Brandon Saturday, Jeff Shields, Sam. Sitton, Josh. Smith, D.J. Starks, James Taylor, Ryan. Walden, Erik	DT S OB	6-2 6-2 6-2 5-11 6-2 5-11 6-3 5-11 6-2 6-3 6-2	337 216 225 220 295 184 318 239 218 254 250	7/11/86 1/21/90 12/2/83 12/14/88 6/18/75 12/8/87 6/16/86 2/24/89 2/25/86 11/16/87 8/21/85	4 R 8 2 14 3 5 2 3 2 5	Boston College Vanderbilt California Ohio State North Carolina Miami Central Florida Appalachian State Buffalo North Carolina Middle Tennessee State	Washington Township, N.J. Linden, Ala. Chico, Calif. Piqua, Ohio Decatur, Ga. Sarasota, Fla. Pensacola, Fla. Charlotte, N.C. Niagara Falls, N.Y. Winston-Salem, N.C. Dublin, Ga.
90 28 12 33 63 37 71 51 44 82 93	Raji, B.J. Richardson, Sean Rodgers, Aaron Saine, Brandon Saturday, Jeff Shields, Sam. Sitton, Josh Smith, D.J. Starks, James Taylor, Ryan Walden, Erik Williams, D.J.	DT S S OB	6-2 6-2 6-2 5-11 6-2 5-11 6-3 5-11 6-2 6-3 6-2 6-2	337 216 225 220 295 184 318 239 218 254 250 245	7/11/86 1/21/90 12/2/83 12/14/88 6/18/75 12/8/87 6/16/86 2/24/89 2/25/86 11/16/87 8/21/85	4 R 8 2 14 3 5 2 3 2 5 2	Boston College Vanderbilt California Ohio State North Carolina Miami Central Florida Appalachian State Buffalo North Carolina Middle Tennessee State Arkansas	Washington Township, N.J. Linden, Ala. Chico, Calif. Piqua, Ohio Decatur, Ga. Sarasota, Fla. Pensacola, Fla. Charlotte, N.C. Niagara Falls, N.Y. Winston-Salem, N.C. Dublin, Ga. Little Rock, Ark.
90 28 12 33 63 37 71 51 44 82 93 84	Raji, B.J. Richardson, Sean Rodgers, Aaron Saine, Brandon Saturday, Jeff Shields, Sam. Sitton, Josh. Smith, D.J. Starks, James Taylor, Ryan Walden, Erik Williams, D.J. Williams, Tramon	DT S S OB	6-2 6-2 6-2 5-11 6-2 5-11 6-3 5-11 6-2 6-3 6-2 6-2 5-11	337 216 225 220 295 184 318 239 218 254 250 245 191 300	7/11/86 1/21/90 12/2/83 12/14/88 6/18/75 12/8/87 6/16/86 2/24/89 2/25/86 11/16/87 8/21/85 9/10/88 3/16/83 3/30/87	4 R 8 2 14 3 5 2 3 2 5 2 5	Boston College Vanderbilt California Ohio State North Carolina Miami Central Florida Appalachian State Buffalo North Carolina Middle Tennessee State Arkansas Louisiana Tech	Washington Township, N.J. Linden, Ala. Chico, Calif. Piqua, Ohio Decatur, Ga. Sarasota, Fla. Pensacola, Fla. Charlotte, N.C. Niagara Falls, N.Y. Winston-Salem, N.C. Dublin, Ga. Little Rock, Ark. Napoleonville, La. Pinetown, N.C.
90 28 12 33 63 37 71 51 44 82 93 84 38 98	Raji, B.J. Richardson, Sean Rodgers, Aaron. Saine, Brandon Saturday, Jeff Shields, Sam. Sitton, Josh. Smith, D.J. Starks, James Taylor, Ryan Walden, Erik Williams, D.J. Williams, Tramon Wilson, C.J.	DT S OB	6-2 6-2 6-2 5-11 6-2 5-11 6-3 5-11 6-2 6-3 6-2 6-2 5-11 6-3 6-1	337 216 225 220 295 184 318 239 218 254 250 245 191 300 202	7/11/86 1/21/90 12/2/83 12/14/88 6/18/75 12/8/87 6/16/86 2/24/89 2/25/86 11/16/87 8/21/85 9/10/88 3/16/83 3/30/87 10/7/76	4 R 8 2 14 3 5 2 2 3 2 5 2 6 3 15	Boston College Vanderbilt California Ohio State North Carolina Miami Central Florida Appalachian State Buffalo North Carolina Middle Tennessee State Arkansas Louisiana Tech East Carolina Michigan	Washington Township, N.J. Linden, Ala. Chico, Calif. Piqua, Ohio Decatur, Ga. Sarasota, Fla. Pensacola, Fla. Charlotte, N.C. Niagara Falls, N.Y. Winston-Salem, N.C. Dublin, Ga. Little Rock, Ark. Napoleonville, La. Pinetown, N.C. Fremont, Ohio
90 28 12 33 63 37 71 51 44 82 93 84 38	Raji, B.J. Richardson, Sean Rodgers, Aaron. Saine, Brandon Saturday, Jeff Shields, Sam Sitton, Josh Smith, D.J. Starks, James Taylor, Ryan Walden, Erik Williams, D.J. Williams, Tramon Wilson, C.J.	DT S OB	6-2 6-2 6-2 5-11 6-2 5-11 6-3 5-11 6-2 6-3 6-2 6-2 5-11 6-3	337 216 225 220 295 184 318 239 218 254 250 245 191 300	7/11/86 1/21/90 12/2/83 12/14/88 6/18/75 12/8/87 6/16/86 2/24/89 2/25/86 11/16/87 8/21/85 9/10/88 3/16/83 3/30/87	4 R 8 2 14 3 5 2 3 2 5 2 6 3	Boston College Vanderbilt California Ohio State North Carolina Miami Central Florida Appalachian State Buffalo North Carolina Middle Tennessee State Arkansas Louisiana Tech East Carolina	Washington Township, N.J. Linden, Ala. Chico, Calif. Piqua, Ohio Decatur, Ga. Sarasota, Fla. Pensacola, Fla. Charlotte, N.C. Niagara Falls, N.Y. Winston-Salem, N.C. Dublin, Ga. Little Rock, Ark. Napoleonville, La. Pinetown, N.C.
90 28 12 33 63 37 71 51 44 82 93 84 38 98 21	Raji, B.J. Richardson, Sean Rodgers, Aaron. Saine, Brandon Saturday, Jeff Shields, Sam. Sitton, Josh. Smith, D.J. Starks, James Taylor, Ryan Walden, Erik Williams, D.J. Williams, Tramon Wilson, C.J. Woodson, Charles. Worthy, Jerel	DT S OB	6-2 6-2 6-2 5-11 6-2 5-11 6-3 5-11 6-2 6-3 6-2 6-2 5-11 6-3 6-1	337 216 225 220 295 184 318 239 218 254 250 245 191 300 202	7/11/86 1/21/90 12/2/83 12/14/88 6/18/75 12/8/87 6/16/86 2/24/89 2/25/86 11/16/87 8/21/85 9/10/88 3/16/83 3/30/87 10/7/76	4 R 8 2 14 3 5 2 2 3 2 5 2 6 3 15	Boston College Vanderbilt California Ohio State North Carolina Miami Central Florida Appalachian State Buffalo North Carolina Middle Tennessee State Arkansas Louisiana Tech East Carolina Michigan	Washington Township, N.J. Linden, Ala. Chico, Calif. Piqua, Ohio Decatur, Ga. Sarasota, Fla. Pensacola, Fla. Charlotte, N.C. Niagara Falls, N.Y. Winston-Salem, N.C. Dublin, Ga. Little Rock, Ark. Napoleonville, La. Pinetown, N.C. Fremont, Ohio
90 28 12 33 63 37 71 51 44 82 93 84 38 98 21 99	Raji, B.J. Richardson, Sean Rodgers, Aaron. Saine, Brandon Saturday, Jeff Shields, Sam. Sitton, Josh. Smith, D.J. Starks, James Taylor, Ryan Walden, Erik Williams, D.J. Williams, D.J. Williams, Tramon Wilson, C.J. Woodson, Charles Worthy, Jerel	DT S QB	6-2 6-2 6-2 5-11 6-2 5-11 6-3 5-11 6-2 6-3 6-2 5-11 6-2 6-1 6-3	337 216 225 220 295 184 318 239 218 254 250 245 191 300 202 304	7/11/86 1/21/90 12/2/83 12/14/88 6/18/75 12/8/87 6/16/86 2/24/89 2/25/86 11/16/87 8/21/85 9/10/88 3/16/83 3/30/87 10/7/76	4 R 8 2 14 3 5 2 3 2 5 2 6 3 15 R	Boston College Vanderbilt California Ohio State North Carolina Miami Central Florida Appalachian State Buffalo North Carolina Middle Tennessee State Arkansas Louisiana Tech East Carolina Michigan Michigan State	Washington Township, N.J. Linden, Ala. Chico, Calif. Piqua, Ohio Decatur, Ga. Sarasota, Fla. Pensacola, Fla. Charlotte, N.C. Niagara Falls, N.Y. Winston-Salem, N.C. Dublin, Ga. Little Rock, Ark. Napoleonville, La. Pinetown, N.C. Fremont, Ohio Huber Heights, Ohio
90 28 12 33 63 37 71 51 44 82 93 84 38 98 21 99	Raji, B.J. Richardson, Sean Rodgers, Aaron. Saine, Brandon Saturday, Jeff Shields, Sam. Sitton, Josh. Smith, D.J. Starks, James Taylor, Ryan Walden, Erik Williams, D.J. Williams, Tramon Wilson, C.J. Woodson, Charles Worthy, Jerel	DT S OB	6-2 6-2 6-2 5-11 6-2 5-11 6-3 5-11 6-2 6-3 6-2 6-2 5-11 6-3 6-1 6-2	337 216 225 220 295 184 318 239 218 254 250 245 191 300 202 304	7/11/86 1/21/90 12/2/83 12/14/88 6/18/75 12/8/87 6/16/86 2/24/89 2/25/86 11/16/87 8/21/85 9/10/88 3/16/83 3/30/87 10/7/76 4/28/90	4 R 8 2 14 3 5 2 3 2 5 2 6 3 15 R	Boston College Vanderbilt California Ohio State North Carolina Miami Central Florida Appalachian State Buffalo North Carolina Middle Tennessee State Arkansas Louisiana Tech East Carolina Michigan Michigan State	Washington Township, N.J. Linden, Ala. Chico, Calif. Piqua, Ohio Decatur, Ga. Sarasota, Fla. Pensacola, Fla. Charlotte, N.C. Niagara Falls, N.Y. Winston-Salem, N.C. Dublin, Ga. Little Rock, Ark. Napoleonville, La. Pinetown, N.C. Fremont, Ohio Huber Heights, Ohio
90 28 12 33 63 37 71 51 44 82 93 84 38 98 21 99 Practice S 19 48	Raji, B.J. Richardson, Sean Rodgers, Aaron. Saine, Brandon Saturday, Jeff Shields, Sam. Sitton, Josh. Smith, D.J. Starks, James Taylor, Ryan Walden, Erik Williams, D.J. Williams, Tramon Wilson, C.J. Woodson, Charles Worthy, Jerel Squad Borel, Diondre Bostick, Brandon.	DT S QB	6-2 6-2 6-2 5-11 6-2 5-11 6-3 5-11 6-2 6-3 6-2 6-2 5-11 6-3 6-1 6-2	337 216 225 220 295 184 318 239 218 254 250 245 191 300 202 304	7/11/86 1/21/90 12/2/83 12/14/88 6/18/75 12/8/87 6/16/86 2/24/89 2/25/86 11/16/87 8/21/85 9/10/88 3/16/83 3/30/87 10/7/76 4/28/90	4 R 8 2 14 3 5 2 3 2 5 2 6 3 15 R	Boston College Vanderbilt California Ohio State North Carolina Miami Central Florida Appalachian State Buffalo North Carolina Middle Tennessee State Arkansas Louisiana Tech East Carolina Michigan Michigan State	Washington Township, N.J. Linden, Ala. Chico, Calif. Piqua, Ohio Decatur, Ga. Sarasota, Fla. Pensacola, Fla. Charlotte, N.C. Niagara Falls, N.Y. Winston-Salem, N.C. Dublin, Ga. Little Rock, Ark. Napoleonville, La. Pinetown, N.C. Fremont, Ohio Huber Heights, Ohio Oakley, Calif. Florence, S.C.
90 28 12 33 63 37 71 51 44 82 93 84 38 98 21 99 Practice S 19 48 9	Raji, B.J. Richardson, Sean Rodgers, Aaron. Saine, Brandon Saturday, Jeff Shields, Sam. Sitton, Josh. Smith, D.J. Starks, James Taylor, Ryan Walden, Erik Williams, D.J. Williams, Tramon Wilson, C.J. Woodson, Charles Worthy, Jerel Boguad Borel, Diondre. Bostick, Brandon. Coleman, B.J.	DT S QB	6-2 6-2 6-2 5-11 6-2 5-11 6-3 5-11 6-2 6-3 6-2 6-1 6-2 6-1 6-2 6-3 6-1 6-2	337 216 225 220 295 184 318 239 218 254 250 245 191 300 202 304	7/11/86 1/21/90 12/2/83 12/14/88 6/18/75 12/8/87 6/16/86 2/24/89 2/25/86 11/16/87 8/21/85 9/10/88 3/16/83 3/30/87 10/7/76 4/28/90	4 R 8 2 14 3 5 2 3 2 5 2 6 3 15 R	Boston College Vanderbilt California Ohio State North Carolina Miami Central Florida Appalachian State Buffalo North Carolina Middle Tennessee State Arkansas Louisiana Tech East Carolina Michigan Michigan State	Washington Township, N.J. Linden, Ala. Chico, Calif. Piqua, Ohio Decatur, Ga. Sarasota, Fla. Pensacola, Fla. Charlotte, N.C. Niagara Falls, N.Y. Winston-Salem, N.C. Dublin, Ga. Little Rock, Ark. Napoleonville, La. Pinetown, N.C. Fremont, Ohio Huber Heights, Ohio Oakley, Calif. Florence, S.C. Chattanooga, Tenn.
90 28 12 33 63 37 71 51 44 82 93 84 38 98 21 99 Practice \$ 19 48 9 77	Raji, B.J. Richardson, Sean Rodgers, Aaron. Saine, Brandon Saturday, Jeff Shields, Sam. Sitton, Josh. Smith, D.J. Starks, James Taylor, Ryan Walden, Erik Williams, D.J. Williams, Tramon Wilson, C.J. Woodson, Charles Worthy, Jerel Squad Borel, Diondre. Bostick, Brandon. Coleman, B.J. Datko, Andrew	DT S QB	6-2 6-2 6-2 5-11 6-2 5-11 6-3 5-11 6-2 6-3 6-2 5-11 6-3 6-1 6-2 6-1 6-2	337 216 225 220 295 184 318 239 218 254 250 245 191 300 202 304 199 245 231 315	7/11/86 1/21/90 12/2/83 12/14/88 6/18/75 12/8/87 6/16/86 2/24/89 2/25/86 11/16/87 8/21/85 9/10/88 3/16/83 3/30/87 10/7/76 4/28/90 12/12/88 5/3/89 9/16/88 8/15/90	4 R 8 2 14 3 5 2 3 2 5 2 6 3 15 R	Boston College Vanderbilt California Ohio State North Carolina Miami Central Florida Appalachian State Buffalo North Carolina Middle Tennessee State Arkansas Louisiana Tech East Carolina Michigan Michigan State Utah State Newberry Tennessee-Chattanooga Florida State	Washington Township, N.J. Linden, Ala. Chico, Calif. Piqua, Ohio Decatur, Ga. Sarasota, Fla. Pensacola, Fla. Charlotte, N.C. Niagara Falls, N.Y. Winston-Salem, N.C. Dublin, Ga. Little Rock, Ark. Napoleonville, La. Pinetown, N.C. Fremont, Ohio Huber Heights, Ohio Oakley, Calif. Florence, S.C. Chattanooga, Tenn. Fort Lauderdale, Fla.
90 28 12 33 63 37 71 51 44 82 93 84 38 98 21 99 Practice \$ 19 48 9 77	Raji, B.J. Richardson, Sean Rodgers, Aaron Saine, Brandon Saturday, Jeff Shields, Sam. Sitton, Josh. Smith, D.J. Starks, James Taylor, Ryan Walden, Erik Williams, D.J. Williams, Tramon Wilson, C.J. Woodson, Charles Worthy, Jerel Squad Borel, Diondre Bostick, Brandon. Coleman, B.J. Datko, Andrew Guy, Lawrence	DT S QB	6-2 6-2 6-2 5-11 6-2 5-11 6-3 5-11 6-2 6-3 6-2 5-11 6-3 6-1 6-2 6-3 6-3 6-3 6-3 6-6 6-4	337 216 225 220 295 184 318 239 218 254 250 245 191 300 202 304 199 245 231 315 300	7/11/86 1/21/90 12/2/83 12/14/88 6/18/75 12/8/87 6/16/66 2/24/89 2/25/86 11/16/87 8/21/85 9/10/88 3/16/83 3/30/87 10/7/76 4/28/90 12/12/88 5/3/89 9/16/88 8/15/90 3/17/90	4 R 8 2 14 3 5 2 3 2 5 2 6 3 15 R	Boston College Vanderbilt California Ohio State North Carolina Miami Central Florida Appalachian State Buffalo North Carolina Middle Tennessee State Arkansas Louisiana Tech East Carolina Michigan Michigan State Utah State Newberry Tennessee-Chattanooga Florida State Arizona State	Washington Township, N.J. Linden, Ala. Chico, Calif. Piqua, Ohio Decatur, Ga. Sarasota, Fla. Pensacola, Fla. Charlotte, N.C. Niagara Falls, N.Y. Winston-Salem, N.C. Dublin, Ga. Little Rock, Ark. Napoleonville, La. Pinetown, N.C. Fremont, Ohio Huber Heights, Ohio Oakley, Calif. Florence, S.C. Chattanooga, Tenn. Fort Lauderdale, Fla. Las Vegas, Nev.
90 28 12 33 63 37 71 51 44 82 93 84 38 98 21 99 Practice S 19 48 9 77	Raji, B.J. Richardson, Sean Rodgers, Aaron Saine, Brandon Saturday, Jeff Shields, Sam. Sitton, Josh. Smith, D.J. Starks, James Taylor, Ryan Walden, Erik Williams, D.J. Williams, Tramon Wilson, C.J. Woodson, Charles Worthy, Jerel Squad Borel, Diondre Bostick, Brandon. Coleman, B.J. Datko, Andrew Guy, Lawrence Nixon, James	DT S QB	6-2 6-2 6-2 5-11 6-2 5-11 6-3 5-11 6-2 6-3 6-2 5-11 6-3 6-1 6-2 5-11 6-3 6-1 6-2	337 216 225 220 295 184 318 239 218 254 250 245 191 300 202 304 199 245 231 315 300 180	7/11/86 1/21/90 12/2/83 12/14/88 6/18/75 12/8/87 6/16/86 2/24/89 2/25/86 11/16/87 8/21/85 9/10/88 3/16/83 3/30/87 10/7/76 4/28/90 12/12/88 5/3/89 9/16/88 8/15/90 3/17/90 2/2/88	4 R 8 2 14 3 5 2 5 2 6 3 15 R	Boston College Vanderbilt California Ohio State North Carolina Miami Central Florida Appalachian State Buffalo North Carolina Middle Tennessee State Arkansas Louisiana Tech East Carolina Michigan Michigan State Utah State Newberry Tennessee-Chattanooga Florida State Arizona State California (Pa.)	Washington Township, N.J. Linden, Ala. Chico, Calif. Piqua, Ohio Decatur, Ga. Sarasota, Fla. Pensacola, Fla. Charlotte, N.C. Niagara Falls, N.Y. Winston-Salem, N.C. Dublin, Ga. Little Rock, Ark. Napoleonville, La. Pinetown, N.C. Fremont, Ohio Huber Heights, Ohio Oakley, Calif. Florence, S.C. Chattanooga, Tenn. Fort Lauderdale, Fla. Las Vegas, Nev. New Haven, Conn.
90 28 12 33 63 37 71 51 44 82 93 84 38 98 21 99 Practice S 19 48 9 77 91 23 69	Raji, B.J. Richardson, Sean Rodgers, Aaron. Saine, Brandon Saturday, Jeff Shields, Sam Sitton, Josh Smith, D.J. Starks, James Taylor, Ryan Walden, Erik Williams, D.J. Williams, Tramon Wilson, C.J. Woodson, Charles, Worthy, Jerel Squad Borel, Diondre, Bostick, Brandon, Coleman, B.J. Datko, Andrew Guy, Lawrence Nixon, James Scott, Chris	DT S OB	6-2 6-2 6-2 5-11 6-2 5-11 6-3 5-11 6-2 6-3 6-2 6-2 5-11 6-3 6-1 6-2	337 216 225 220 295 184 318 239 218 254 250 245 191 300 202 304 199 245 231 315 300 180 332	7/11/86 1/21/90 12/2/83 12/14/88 6/18/75 12/8/87 6/16/86 2/24/89 2/25/86 11/16/87 8/21/85 9/10/88 3/16/83 3/30/87 10/7/76 4/28/90 12/12/88 5/3/89 9/16/88 8/15/90 3/17/90 2/2/88	4 R 8 2 14 3 5 2 3 2 5 2 6 3 15 R	Boston College Vanderbilt California Ohio State North Carolina Miami Central Florida Appalachian State Buffalo North Carolina Middle Tennessee State Arkansas Louisiana Tech East Carolina Michigan Michigan State Utah State Newberry Tennessee-Chattanooga Florida State Arizona State California (Pa.) Tennessee	Washington Township, N.J. Linden, Ala. Chico, Calif. Piqua, Ohio Decatur, Ga. Sarasota, Fla. Pensacola, Fla. Charlotte, N.C. Niagara Falls, N.Y. Winston-Salem, N.C. Dublin, Ga. Little Rock, Ark. Napoleonville, La. Pinetown, N.C. Fremont, Ohio Huber Heights, Ohio Oakley, Calif. Florence, S.C. Chattanooga, Tenn. Fort Lauderdale, Fla. Las Vegas, Nev. New Haven, Conn. Hampton, Ga.
90 28 12 33 63 37 71 51 44 82 93 84 38 98 21 99 Practice S 19 48 9 77	Raji, B.J. Richardson, Sean Rodgers, Aaron Saine, Brandon Saturday, Jeff Shields, Sam. Sitton, Josh. Smith, D.J. Starks, James Taylor, Ryan Walden, Erik Williams, D.J. Williams, Tramon Wilson, C.J. Woodson, Charles Worthy, Jerel Squad Borel, Diondre Bostick, Brandon. Coleman, B.J. Datko, Andrew Guy, Lawrence Nixon, James	DT S QB	6-2 6-2 6-2 5-11 6-2 5-11 6-3 5-11 6-2 6-3 6-2 5-11 6-3 6-1 6-2 5-11 6-3 6-1 6-2	337 216 225 220 295 184 318 239 218 254 250 245 191 300 202 304 199 245 231 315 300 180	7/11/86 1/21/90 12/2/83 12/14/88 6/18/75 12/8/87 6/16/86 2/24/89 2/25/86 11/16/87 8/21/85 9/10/88 3/16/83 3/30/87 10/7/76 4/28/90 12/12/88 5/3/89 9/16/88 8/15/90 3/17/90 2/2/88	4 R 8 2 14 3 5 2 5 2 6 3 15 R	Boston College Vanderbilt California Ohio State North Carolina Miami Central Florida Appalachian State Buffalo North Carolina Middle Tennessee State Arkansas Louisiana Tech East Carolina Michigan Michigan State Utah State Newberry Tennessee-Chattanooga Florida State Arizona State California (Pa.)	Washington Township, N.J. Linden, Ala. Chico, Calif. Piqua, Ohio Decatur, Ga. Sarasota, Fla. Pensacola, Fla. Charlotte, N.C. Niagara Falls, N.Y. Winston-Salem, N.C. Dublin, Ga. Little Rock, Ark. Napoleonville, La. Pinetown, N.C. Fremont, Ohio Huber Heights, Ohio Oakley, Calif. Florence, S.C. Chattanooga, Tenn. Fort Lauderdale, Fla. Las Vegas, Nev. New Haven, Conn.
90 28 12 33 63 37 71 51 44 82 93 84 38 98 21 99 Practice S 19 48 9 77 91 23 69 64	Raji, B.J. Richardson, Sean Rodgers, Aaron. Saine, Brandon Saturday, Jeff Shields, Sam. Sitton, Josh. Smith, D.J. Starks, James Taylor, Ryan Walden, Erik Williams, D.J. Williams, Tramon Wilson, C.J. Woodson, Charles Worthy, Jerel Squad Borel, Diondre Bostick, Brandon. Coleman, B.J. Datko, Andrew Guy, Lawrence Nixon, James Scott, Chris Van Roten, Greg	DT S OB	6-2 6-2 6-2 5-11 6-2 5-11 6-3 5-11 6-2 6-3 6-2 6-2 5-11 6-3 6-1 6-2	337 216 225 220 295 184 318 239 218 254 250 245 191 300 202 304 199 245 231 315 300 180 332	7/11/86 1/21/90 12/2/83 12/14/88 6/18/75 12/8/87 6/16/86 2/24/89 2/25/86 11/16/87 8/21/85 9/10/88 3/16/83 3/30/87 10/7/76 4/28/90 12/12/88 5/3/89 9/16/88 8/15/90 3/17/90 2/2/88	4 R 8 2 14 3 5 2 3 2 5 2 6 3 15 R	Boston College Vanderbilt California Ohio State North Carolina Miami Central Florida Appalachian State Buffalo North Carolina Middle Tennessee State Arkansas Louisiana Tech East Carolina Michigan Michigan State Utah State Newberry Tennessee-Chattanooga Florida State Arizona State California (Pa.) Tennessee	Washington Township, N.J. Linden, Ala. Chico, Calif. Piqua, Ohio Decatur, Ga. Sarasota, Fla. Pensacola, Fla. Charlotte, N.C. Niagara Falls, N.Y. Winston-Salem, N.C. Dublin, Ga. Little Rock, Ark. Napoleonville, La. Pinetown, N.C. Fremont, Ohio Huber Heights, Ohio Oakley, Calif. Florence, S.C. Chattanooga, Tenn. Fort Lauderdale, Fla. Las Vegas, Nev. New Haven, Conn. Hampton, Ga.
90 28 12 33 63 37 71 51 44 82 93 84 38 98 21 99 Practice S 19 48 9 77 91 23 69 64	Raji, B.J. Richardson, Sean Rodgers, Aaron. Saine, Brandon Saturday, Jeff Shields, Sam. Sitton, Josh. Smith, D.J. Starks, James Taylor, Ryan Walden, Erik Williams, D.J. Williams, Tramon Wison, C.J. Woodson, Charles Worthy, Jerel Squad Borel, Diondre Bostick, Brandon. Coleman, B.J. Datko, Andrew Guy, Lawrence Nixon, James Scott, Chris Van Roten, Greg	DT S QB RB C C CB G G LB TE CB DE DB DE WR TE CB	6-2 6-2 6-2 5-11 6-2 5-11 6-3 5-11 6-2 6-3 6-2 6-2 5-11 6-3 6-1 6-2 6-3 6-1 6-2 6-3 6-1 6-2	337 216 225 220 295 184 318 239 218 254 250 245 191 300 202 304 199 245 231 315 300 180 332 303	7/11/86 1/21/90 12/2/83 12/14/88 6/18/75 12/8/87 6/16/86 2/24/89 2/25/86 11/16/87 8/21/85 9/10/88 3/16/83 3/30/87 10/7/76 4/28/90 12/12/88 5/3/89 9/16/88 8/15/90 3/17/90 2/2/88 8/4/87 2/26/90	4 R 8 2 14 3 5 2 3 2 5 2 6 3 15 R	Boston College Vanderbilt California Ohio State North Carolina Miami Central Florida Appalachian State Buffalo North Carolina Middle Tennessee State Arkansas Louisiana Tech East Carolina Michigan Michigan State Utah State Newberry Tennessee-Chattanooga Florida State Arizona State California (Pa.) Tennessee Pennsylvania	Washington Township, N.J. Linden, Ala. Chico, Calif. Piqua, Ohio Decatur, Ga. Sarasota, Fla. Pensacola, Fla. Charlotte, N.C. Niagara Falls, N.Y. Winston-Salem, N.C. Dublin, Ga. Little Rock, Ark. Napoleonville, La. Pinetown, N.C. Fremont, Ohio Huber Heights, Ohio Oakley, Calif. Florence, S.C. Chattanooga, Tenn. Fort Lauderdale, Fla. Las Vegas, Nev. New Haven, Conn. Hampton, Ga. Mineola, N.Y.
90 28 12 33 63 37 71 51 44 82 93 84 38 98 21 99 Practice S 19 48 9 77 91 23 69 64 Injured Re	Raji, B.J. Richardson, Sean Rodgers, Aaron. Saine, Brandon Saturday, Jeff Shields, Sam. Sitton, Josh. Smith, D.J. Starks, James Taylor, Ryan Walden, Erik Williams, D.J. Williams, D.J. Wodson, Charles Worthy, Jerel Squad Borel, Diondre Bostick, Brandon. Coleman, B.J. Datko, Andrew Guy, Lawrence Nixon, James Scott, Chris Van Roten, Greg	DT S QB RB C C C C C C C C C C C C C C C C C C	6-2 6-2 6-2 5-11 6-2 5-11 6-3 5-11 6-2 6-3 6-2 5-11 6-3 6-1 6-2 6-0 6-3 6-3 6-3 6-4 6-6 6-4 6-0 6-5 6-3	337 216 225 220 295 184 318 239 218 254 250 245 191 300 202 304 199 245 231 315 300 180 332 303	7/11/86 1/21/90 12/2/83 12/14/88 6/18/75 12/8/87 6/16/86 2/24/89 2/25/86 11/16/87 8/21/85 9/10/88 3/16/83 3/30/87 10/7/76 4/28/90 12/12/88 8/15/90 3/17/90 2/2/88 8/4/87 2/26/90	4 R 8 2 14 3 5 2 3 2 5 2 6 3 15 R 1 R R R R R R R	Boston College Vanderbilt California Ohio State North Carolina Miami Central Florida Appalachian State Buffalo North Carolina Middle Tennessee State Arkansas Louisiana Tech East Carolina Michigan Michigan State Utah State Newberry Tennessee-Chattanooga Florida State Arizona State California (Pa.) Tennessee Pennsylvania	Washington Township, N.J. Linden, Ala. Chico, Calif. Piqua, Ohio Decatur, Ga. Sarasota, Fla. Pensacola, Fla. Charlotte, N.C. Niagara Falls, N.Y. Winston-Salem, N.C. Dublin, Ga. Little Rock, Ark. Napoleonville, La. Pinetown, N.C. Fremont, Ohio Huber Heights, Ohio Oakley, Calif. Florence, S.C. Chattanooga, Tenn. Fort Lauderdale, Fla. Las Vegas, Nev. New Haven, Conn. Hampton, Ga. Mineola, N.Y.
90 28 12 33 63 37 71 51 44 82 93 84 38 98 21 99 Practice S 19 48 9 77 91 23 69 64	Raji, B.J. Richardson, Sean Rodgers, Aaron. Saine, Brandon Saturday, Jeff Shields, Sam. Sitton, Josh. Smith, D.J. Starks, James Taylor, Ryan Walden, Erik Williams, D.J. Williams, Tramon Wison, C.J. Woodson, Charles Worthy, Jerel Squad Borel, Diondre Bostick, Brandon. Coleman, B.J. Datko, Andrew Guy, Lawrence Nixon, James Scott, Chris Van Roten, Greg	DT S QB RB C C C C C C C C C C C C C C C C C C	6-2 6-2 6-2 5-11 6-2 5-11 6-3 5-11 6-2 6-3 6-2 6-2 5-11 6-3 6-1 6-2 6-3 6-1 6-2 6-3 6-1 6-2	337 216 225 220 295 184 318 239 218 254 250 245 191 300 202 304 199 245 231 315 300 180 332 303	7/11/86 1/21/90 12/2/83 12/14/88 6/18/75 12/8/87 6/16/86 2/24/89 2/25/86 11/16/87 8/21/85 9/10/88 3/16/83 3/30/87 10/7/76 4/28/90 12/12/88 5/3/89 9/16/88 8/15/90 3/17/90 2/2/88 8/4/87 2/26/90	4 R 8 2 14 3 5 2 3 2 5 2 6 3 15 R	Boston College Vanderbilt California Ohio State North Carolina Miami Central Florida Appalachian State Buffalo North Carolina Middle Tennessee State Arkansas Louisiana Tech East Carolina Michigan Michigan State Utah State Newberry Tennessee-Chattanooga Florida State Arizona State California (Pa.) Tennessee Pennsylvania	Washington Township, N.J. Linden, Ala. Chico, Calif. Piqua, Ohio Decatur, Ga. Sarasota, Fla. Pensacola, Fla. Charlotte, N.C. Niagara Falls, N.Y. Winston-Salem, N.C. Dublin, Ga. Little Rock, Ark. Napoleonville, La. Pinetown, N.C. Fremont, Ohio Huber Heights, Ohio Oakley, Calif. Florence, S.C. Chattanooga, Tenn. Fort Lauderdale, Fla. Las Vegas, Nev. New Haven, Conn. Hampton, Ga. Mineola, N.Y.
90 28 12 33 63 37 71 51 44 82 93 84 38 98 21 99 Practice S 19 48 9 77 91 23 69 64 Injured Re	Raji, B.J. Richardson, Sean Rodgers, Aaron. Saine, Brandon Saturday, Jeff Shields, Sam. Sitton, Josh. Smith, D.J. Starks, James Taylor, Ryan Walden, Erik Williams, D.J. Williams, D.J. Wodson, Charles Worthy, Jerel Squad Borel, Diondre Bostick, Brandon. Coleman, B.J. Datko, Andrew Guy, Lawrence Nixon, James Scott, Chris Van Roten, Greg	DT S QB RB C C C C C C C C C C C C C C C C C C	6-2 6-2 6-2 5-11 6-2 5-11 6-3 5-11 6-2 6-3 6-2 5-11 6-3 6-1 6-2 6-0 6-3 6-3 6-4 6-6 6-4 6-0 6-5 6-3	337 216 225 220 295 184 318 239 218 254 250 245 191 300 202 304 199 245 231 315 300 180 332 303	7/11/86 1/21/90 12/2/83 12/14/88 6/18/75 12/8/87 6/16/86 2/24/89 2/25/86 11/16/87 8/21/85 9/10/88 3/16/83 3/30/87 10/7/76 4/28/90 12/12/88 8/15/90 3/17/90 2/2/88 8/4/87 2/26/90	4 R 8 2 14 3 5 2 3 2 5 2 6 3 15 R 1 R R R R R R R	Boston College Vanderbilt California Ohio State North Carolina Miami Central Florida Appalachian State Buffalo North Carolina Middle Tennessee State Arkansas Louisiana Tech East Carolina Michigan Michigan State Utah State Newberry Tennessee-Chattanooga Florida State Arizona State California (Pa.) Tennessee Pennsylvania	Washington Township, N.J. Linden, Ala. Chico, Calif. Piqua, Ohio Decatur, Ga. Sarasota, Fla. Pensacola, Fla. Charlotte, N.C. Niagara Falls, N.Y. Winston-Salem, N.C. Dublin, Ga. Little Rock, Ark. Napoleonville, La. Pinetown, N.C. Fremont, Ohio Huber Heights, Ohio Oakley, Calif. Florence, S.C. Chattanooga, Tenn. Fort Lauderdale, Fla. Las Vegas, Nev. New Haven, Conn. Hampton, Ga. Mineola, N.Y.
90 28 12 33 63 37 71 51 44 82 93 84 38 98 21 99 Practice S 19 48 9 77 91 23 69 64 Injured Re 55 67	Raji, B.J. Richardson, Sean Rodgers, Aaron. Saine, Brandon Saturday, Jeff Shields, Sam. Sitton, Josh. Smith, D.J. Starks, James Taylor, Ryan Walden, Erik Williams, D.J. Williams, Tramon Wilson, C.J. Woodson, Charles. Worthy, Jerel Squad Borel, Diondre. Bostick, Brandon. Coleman, B.J. Datko, Andrew Guy, Lawrence Nixon, James Scott, Chris Van Roten, Greg eserve Bishop, Desmond Jones, Johnny.	DT S OB	6-2 6-2 6-2 5-11 6-2 5-11 6-3 5-11 6-2 6-3 6-2 5-11 6-3 6-1 6-2 6-0 6-3 6-3 6-4 6-6 6-4 6-0 6-5 6-3	337 216 225 220 295 184 318 239 218 254 250 245 191 300 202 304 199 245 231 315 300 180 332 303	7/11/86 1/21/90 12/2/83 12/14/88 6/18/75 12/8/87 6/16/86 2/24/89 2/25/86 11/16/87 8/21/85 9/10/88 3/16/83 3/30/87 10/7/76 4/28/90 12/12/88 8/15/90 3/17/90 2/2/88 8/4/87 2/26/90	4 R 8 2 14 3 5 2 3 2 5 2 6 3 15 R 1 R R R R R R R	Boston College Vanderbilt California Ohio State North Carolina Miami Central Florida Appalachian State Buffalo North Carolina Middle Tennessee State Arkansas Louisiana Tech East Carolina Michigan Michigan State Utah State Newberry Tennessee-Chattanooga Florida State Arizona State California (Pa.) Tennessee Pennsylvania	Washington Township, N.J. Linden, Ala. Chico, Calif. Piqua, Ohio Decatur, Ga. Sarasota, Fla. Pensacola, Fla. Charlotte, N.C. Niagara Falls, N.Y. Winston-Salem, N.C. Dublin, Ga. Little Rock, Ark. Napoleonville, La. Pinetown, N.C. Fremont, Ohio Huber Heights, Ohio Oakley, Calif. Florence, S.C. Chattanooga, Tenn. Fort Lauderdale, Fla. Las Vegas, Nev. New Haven, Conn. Hampton, Ga. Mineola, N.Y.
90 28 12 33 63 37 71 51 44 82 93 84 38 98 21 99 Practice S 19 48 9 77 91 23 69 64 Injured Re 55 67	Raji, B.J. Richardson, Sean Rodgers, Aaron. Saine, Brandon Saturday, Jeff Shields, Sam. Sitton, Josh. Smith, D.J. Starks, James Taylor, Ryan Walden, Erik Williams, D.J. Williams, D.J. Wodson, Charles Worthy, Jerel Squad Borel, Diondre. Bostick, Brandon, Coleman, B.J. Datko, Andrew Guy, Lawrence Nixon, James Scott, Chris Van Roten, Greg eserve Bishop, Desmond Jones, Johnny.	DT S OB	6-2 6-2 6-2 5-11 6-2 5-11 6-3 5-11 6-2 6-3 6-2 5-11 6-3 6-1 6-2 6-0 6-3 6-3 6-4 6-6 6-4 6-0 6-5 6-3	337 216 225 220 295 184 318 239 218 254 250 245 191 300 202 304 199 245 231 315 300 180 332 303	7/11/86 1/21/90 12/2/83 12/14/88 6/18/75 12/8/87 6/16/86 2/24/89 2/25/86 11/16/87 8/21/85 9/10/88 3/16/83 3/30/87 10/7/76 4/28/90 12/12/88 8/15/90 3/17/90 2/2/88 8/4/87 2/26/90	4 R 8 2 14 3 5 2 3 2 5 2 6 3 15 R 1 R R R R R R R	Boston College Vanderbilt California Ohio State North Carolina Miami Central Florida Appalachian State Buffalo North Carolina Middle Tennessee State Arkansas Louisiana Tech East Carolina Michigan Michigan State Utah State Newberry Tennessee-Chattanooga Florida State Arizona State California (Pa.) Tennessee Pennsylvania	Washington Township, N.J. Linden, Ala. Chico, Calif. Piqua, Ohio Decatur, Ga. Sarasota, Fla. Pensacola, Fla. Charlotte, N.C. Niagara Falls, N.Y. Winston-Salem, N.C. Dublin, Ga. Little Rock, Ark. Napoleonville, La. Pinetown, N.C. Fremont, Ohio Huber Heights, Ohio Oakley, Calif. Florence, S.C. Chattanooga, Tenn. Fort Lauderdale, Fla. Las Vegas, Nev. New Haven, Conn. Hampton, Ga. Mineola, N.Y.
90 28 12 33 63 37 71 51 44 82 93 84 38 98 21 99 Practice S 19 48 9 77 91 23 69 64 Injured Re 55 67	Raji, B.J. Richardson, Sean Rodgers, Aaron. Saine, Brandon Saturday, Jeff Shields, Sam. Sitton, Josh. Smith, D.J. Starks, James Taylor, Ryan Walden, Erik Williams, D.J. Williams, Tramon Wilson, C.J. Woodson, Charles. Worthy, Jerel Squad Borel, Diondre. Bostick, Brandon. Coleman, B.J. Datko, Andrew Guy, Lawrence Nixon, James Scott, Chris Van Roten, Greg eserve Bishop, Desmond Jones, Johnny.	DT S OB	6-2 6-2 6-2 5-11 6-2 5-11 6-3 5-11 6-2 6-3 6-2 6-2 5-11 6-3 6-1 6-2 6-3 6-1 6-2 6-3 6-6 6-4 6-0 6-5 6-3 6-4	337 216 225 220 295 184 318 239 218 254 255 245 191 300 202 304 199 245 231 315 300 180 332 303	7/11/86 1/21/90 12/2/83 12/14/88 6/18/75 12/8/87 6/16/86 2/24/89 2/25/86 11/16/87 8/21/85 9/10/88 3/16/83 3/30/87 10/7/76 4/28/90 12/12/88 5/3/89 9/16/88 8/15/90 3/17/90 2/2/88 8/4/87 2/26/90	4 R 8 2 14 3 5 2 3 2 5 2 6 3 15 R 1 R R R 2 R	Boston College Vanderbilt California Ohio State North Carolina Miami Central Florida Appalachian State Buffalo North Carolina Middle Tennessee State Arkansas Louisiana Tech East Carolina Michigan Michigan State Utah State Newberry Tennessee-Chattanooga Florida State Arizona State California (Pa.) Tennessee Pennsylvania California Marshall	Washington Township, N.J. Linden, Ala. Chico, Calif. Piqua, Ohio Decatur, Ga. Sarasota, Fla. Pensacola, Fla. Charlotte, N.C. Niagara Falls, N.Y. Winston-Salem, N.C. Dublin, Ga. Little Rock, Ark. Napoleonville, La. Pinetown, N.C. Fremont, Ohio Huber Heights, Ohio Oakley, Calif. Florence, S.C. Chattanooga, Tenn. Fort Lauderdale, Fla. Las Vegas, Nev. New Haven, Conn. Hampton, Ga. Mineola, N.Y. Aug. 27 (knee)
90 28 12 33 63 37 71 51 44 82 93 84 38 98 21 99 Practice S 19 48 9 77 91 23 69 64 Injured Re 55 67	Raji, B.J. Richardson, Sean Rodgers, Aaron. Saine, Brandon Saturday, Jeff Shields, Sam. Sitton, Josh. Smith, D.J. Starks, James Taylor, Ryan Walden, Erik Williams, D.J. Williams, Tramon Wilson, C.J. Woodson, Charles Worthy, Jerel Squad Borel, Diondre. Bostick, Brandon. Coleman, B.J. Datko, Andrew Guy, Lawrence Nixon, James Scott, Chris Van Roten, Greg Physically Unable to Perform Quarless, Andrew	DT S S OB	6-2 6-2 6-2 5-11 6-3 5-11 6-3 5-11 6-2 6-3 6-2 6-2 5-11 6-3 6-1 6-2 6-3 6-1 6-2 6-3 6-1 6-3 6-1 6-2 6-3 6-4 6-4	337 216 225 220 295 184 318 239 218 254 255 245 191 300 202 304 199 245 231 315 300 180 332 303 238 321	7/11/86 1/21/90 12/2/83 12/14/88 6/18/75 12/8/87 6/16/86 2/24/89 2/25/86 11/16/87 8/21/85 9/10/88 3/16/83 3/30/87 10/7/76 4/28/90 12/12/88 5/3/89 9/16/88 8/15/90 3/17/90 2/2/88 8/4/87 2/26/90	4 R 8 2 14 3 5 2 3 2 5 2 6 3 15 R 1 R R 2 R 2 8	Boston College Vanderbilt California Ohio State North Carolina Miami Central Florida Appalachian State Buffalo North Carolina Middle Tennessee State Arkansas Louisiana Tech East Carolina Michigan Michigan State Utah State Newberry Tennessee-Chattanooga Florida State Arizona State California (Pa.) Tennessee Pennsylvania California Marshall	Washington Township, N.J. Linden, Ala. Chico, Calif. Piqua, Ohio Decatur, Ga. Sarasota, Fla. Pensacola, Fla. Charlotte, N.C. Niagara Falls, N.Y. Winston-Salem, N.C. Dublin, Ga. Little Rock, Ark. Napoleonville, La. Pinetown, N.C. Fremont, Ohio Huber Heights, Ohio Oakley, Calif. Florence, S.C. Chattanooga, Tenn. Fort Lauderdale, Fla. Las Vegas, Nev. New Haven, Conn. Hampton, Ga. Mineola, N.Y. Aug. 27 (knee)

THE DOPE SHEET (17/17

	THE RESERVE OF THE PARTY OF THE PARTY.	1224000	4000	100	CHROLIN	NFL	THE RESERVE OF THE PARTY OF THE	How	Reg. season
No	NUMERICAL ROSTER	Pos	Ht	Wt	Age	Exp	College	Acquired	GP/GS/DNP/IA
2	Mason Crosby	K	6-1	207	28	6	Colorado	D6c-07	5/0/0/0
6	Graham Harrell	QB	6-2	215	27	1	Texas Tech	FA-10	1/0/4/0
8	Tim Masthay	P	6-1	200	25	3	Kentucky	FA-10	5/0/0/0
11	Jarrett Boykin	WR	6-2	218	22	R	Virginia Tech	FA-12	0/0/0/5
12	Aaron Rodgers	QB	6-2	225	28	8	California	D1-05	5/5/0/0
18	Randall Cobb		5-10	192	22	2	Kentucky	D2-11	5/0/0/0
20	Alex Green		6-0	225	24	2	Hawaii	D3-11	3/0/2/0
21	Charles Woodson	DB	6-1	202	36	15	Michigan	UFA-06 (Oak)	5/5/0/0
22		S	5-11	202	23	15 R		D4b-12	
	Jerron McMillian	S CB			28	к	Maine		5/0/0/0
24	Jarrett Bush		6-0	200		-	Utah State	W-06 (Car)	5/1/0/0
28	Sean Richardson.		6-2	216	22	R	Vanderbilt	FA-12	0/0/0/5
29	Casey Hayward		5-11	192	23	R	Vanderbilt	D2b-12	5/0/0/0
30	John Kuhn		6-0	250	30	7	Shippensburg	W-07 (Pitt)	5/1/0/0
31	Davon House	CB	6-1	195	23	2	New Mexico State	D4-11	0/0/0/5
32	Cedric Benson	RB	5-11	227	29	8	Texas	FA-12	5/5/0/0
33	Brandon Saine	RB	5-11	220	23	2	Ohio State	FA-11	5/0/0/0
37	Sam Shields	CB	5-11	184	24	3	Miami	FA-10	5/4/0/0
38	Tramon Williams	CB	5-11	191	29	6	Louisiana Tech	FA-06	5/5/0/0
42	Morgan Burnett	S	6-1	209	23	3	Georgia Tech	D3-10	5/5/0/0
43	M.D. Jennings	S	6-0	195	24	2	Arkansas State	FA-11	5/0/0/0
44	James Starks	RB	6-2	218	26	3	Buffalo	D6-10	0/0/0/5
49	Robert Francois	LB	6-2	250	27	3	Boston College	FA-09	5/0/0/0
50	A.J. Hawk		6-1	242	28	7	Ohio State	D1-06	5/5/0/0
51	D.J. Smith.	LB	5-11	239	23	2	Appalachian State	D6b-11	5/5/0/0
52	Clay Matthews		6-3	255	26	4	Southern California	D1b-09	5/5/0/0
53		LB	6-3	265	22	R R			
	Nick Perry						Southern California	D1-12	5/4/0/0
54	Dezman Moses	LB	6-2	249	23	R	Tulane	FA-12	5/0/0/0
56	Terrell Manning	LB	6-2	237	22	R	North Carolina State	D5-12	1/0/0/4
57	Jamari Lattimore	LB	6-2	237	24	2	Middle Tennessee State	FA-11	3/0/0/2
59	Brad Jones	LB	6-3	242	26	4	Colorado	D7-09	5/0/0/0
61	Brett Goode	LS	6-1	255	27	5	Arkansas	FA-08	5/0/0/0
62	Evan Dietrich-S <mark>mith</mark>	C/G	6-2	308	26	3	Idaho State	FA-10	5/0/0/0
63	Jeff Saturday <mark></mark>	C	6-2	295	37	14	North Carolina	UFA-12 (Ind)	5/5/0/0
67	Don Barclay <mark></mark>	G/T	6-4	305	23	R	West Virginia	FA-12	5/0/0/0
70	T.J. Lang <mark></mark>	G	6-4	318	25	4	Eastern Michigan	D4-09	5/5/0/0
71	Josh Sitton	G	6-3	318	26	5	Central Florida	D4b-08	5/5/0/0
74	Marshall Newhouse	T	6-4	319	24	3	Texas Christian	D5b-10	5/5/0/0
75	Bryan Bulaga	T	6-5	314	23	3	Iowa	D1-10	5/5/0/0
76	Mike Daniels	DE	6-0	294	23	R	lowa	D4a-12	3/0/0/2
79	Ryan Pickett	DT	6-2	338	33	12	Ohio State	UFA-06 (StL)	5/5/0/0
80	Donald Driver	WR	6-0	194	37	14	Alcorn State	D7b-99	5/0/0/0
82	Ryan Taylor	TE	6-3	254	24	2	North Carolina	D7a-11	5/0/0/0
83		TE	6-4		26	3	Miami (Ohio)		
	Tom Crabtree		_	245				FA-09	4/3/0/1
84	D.J. Williams.	TE	6-2	245	24	2	Arkansas	D5-11	4/1/0/1
85	Greg Jennings		5-11	198	29	7	Western Michigan	D2b-06	3/2/0/2
87	Jordy Nelson		6-3	217			Kansas State	D2a-08	5/3/0/0
88	Jermichael Finley	TE	6-5	247	25	5	Texas	D3-08	5/5/0/0
89	James Jones	WR	6-1	208	28	6	San Jose State	D3a-07	5/5/0/0
90	B.J. Raji	DT	6-2	337	26	4	Boston College	D1a-09	5/5/0/0
93	Erik Walden	LB	6-2	250	27	5	Middle Tennessee State	FA-10	4/1/0/0
96	Mike Neal	DE	6-3	294	25	3	Purdue	D2-10	1/0/0/0
98	C.J. Wilson	DE	6-3	300	25	3	East Carolina	D7-10	4/4/0/1
99	Jerel Worthy	DE	6-2	304	22	R	Michigan State	D2a-12	5/1/0/0
Practice S	guad								
9	B.J. Coleman.	QB	6-3	231	24	R	Tennessee-Chattanooga	D7b-12	0/0/0/0
19	Diondre Borel		6-0	199	23	1	Utah State	FA-11	0/0/0/0
23	James Nixon		6-0	180	23	R	California (Pa.)	FA-12	0/0/0/0
48	Brandon Bostick	TE	6-3	245	23	R	Newberry	FA-12	0/0/0/0
64					22	R			
	Greg Van Roten		6-3	303			Pennsylvania	FA-12	0/0/0/0
69	Chris Scott		6-5	332	25	2	Tennessee	FA-12	0/0/0/0
77	Andrew Datko		6-6	315	22	R	Florida State	D7a-12	0/0/0/0
91	Lawrence Guy	DE	6-4	300	22	2	Arizona State	D7b-11	0/0/0/0
Injured Re									
55	Desmond Bishop		6-2	238	28	6	California	D6b-07	0/0/0/0
67	Johnny Jones	DE	6-4	321	22	11	Marshall	FA-11	0/0/0/0
Reserve/P	hysically Unable to Perform								
58	Frank Zombo	LB	6-3	254	25	3	Central Michigan	FA-10	0/0/0/0
78	Derek Sherrod	T	6-6	321	23	2	Mississippi State	D1-11	0/0/0/0
81	Andrew Quarless.	TE	6-4	252	24	3	Penn State	D5a-10	0/0/0/0
			V 1	LUL		U	5.00	20u 10	5/0/0/0

ROSTER BY POSITION

QUARTERBACK (2)

Graham Harrell Aaron Rodgers

FULLBACK (1)

John Kuhn

RUNNING BACK (4)

Cedric Benson Alex Green Brandon Saine James Starks

WIDE RECEIVER (6)

Jarrett Boykin
Randall Cobb
Donald Driver
Greg Jennings
James Jones
Jordy Nelson

TIGHT END (4)

Tom Crabtree
Jermichael Finley
Ryan Taylor
D.J. Williams

OFFENSIVE LINE (7)

<u>Don Barclay</u> Bryan Bulaga Evan Dietrich-Smith T.J. Lang

Marshall Newhouse Jeff Saturday Josh Sitton

DEFENSIVE LINE (6)

Mike Daniels
Mike Neal
Ryan Pickett
B.J. Raji
C.J. Wilson
Jerel Worthy

LINEBACKER (10)

Robert Francois

A.J. Hawk
Brad Jones
Jamari Lattimore
Terrell Manning
Clay Matthews
Dezman Moses
Nick Perry
D.J. Smith
Erik Walden

CORNERBACK (5)

Jarrett Bush

<u>Casey Hayward</u>

Davon House

Sam Shields

Tramon Williams

SAFETY (5)

Morgan Burnett
M.D. Jennings

<u>Jerron McMillian</u>

<u>Sean Richardson</u>

Charles Woodson (also CB)

SPECIALIST (3)

Mason Crosby Brett Goode Tim Masthay

Rookies and first-year players are underlined

PRONUNCIATION GUIDE

PLAYERSDon Barclay.BAR-clayBryan Bulaga.Buh-LAH-gahRobert Francois.Fran-swahBrett Goode.GEWDGraham HarrellHair-uhlJohn Kuhn.KOONTim Masthay.MASS-tayJerron McMillian.Juh-ron Mick-mill-inRyan PickettPICK-ettAndrew QuarlessQUAR-lissB.J. Raji.Rah-jeeBrandon Saine.SAIN

Derek Sherrod	Sher-ROD
Josh Sitton	Sitt-en
Tramon Williams	Trah-mahn
Jerel Worthy	Juh-rel

COACHES

James Campen	Kamp-en
Tom Clements	Klemm-ints
Jerry Fontenot	Fon-tin-oh
Ben McAdoo	Mack-ah-doo
Shawn Slocum	Slow-kumm
Mike Trgovac	Ter-guh-vac

TEAM STATISTICS/STARTERS

OF	E	NSE						Fi	irst D	own	s	Third	Fourth	То	tal Off	ense	Net	Rushi	ng	Net Passing			QB	Punts	Punts	Pen	Fumbles	2-pt	
Date/0			1	2	3	4	ОТ	Tot	Ru	Pa	Pe	Downs	Downs	PI	Yds	Avg	Att	Yds	ΤĎ	Att-Com-Int	Yds	TD:	Sacked	No/Avg	NetAvg	No/Yds	No-Lost	Conv	Poss
9/9		SF	0	7	0	15	0	21	2	16	3	6-13	0-1	61	324	5.3	14	45	0	44-30-1	279	2	3	6/48.2	41.5	10/77	1-0	1-1	27:00
9/13		Chi	0	13	0	10	0	19	6	11	2	4-14	1-1	66	321	4.9	28	106	0	33-23-1	215	2	5	5/47.6	42.0	4/54	2-1	0-0	32:11
9/24	at	Sea	0	0	6	6	0	22	2 6	11	5	7-15	0-0	68	268	3.9	21	84	1	39-26-0	184	0	8	6/44.5	43.7	10/127	2-0	0-1	33:39
9/30		NO	7	14	0	7	0	30) 5	21	4	4-8	1-1	66	421	6.4	25	102	0	41-31-1	319	4	0	2/41.0	39.0	7/43	1-1	0-0	24:32
10/7	at	Ind	7	14	0	6	0	21	5	12	4	4-13	0-0	61	356	5.8	23	141	1	33-21-1	215	3	5	7/45.1	43.3	9/89	0-0	0-1	24:44
10/14	at	Hou																											
10/21	at	StL																											
10/28		Jax																											
11/4		Ari																											
11/18	at	Det																											
11/25	at	NYG																											
12/2		Min																											
12/9		Det																											
12/16	at	Chi																											
12/23		Ten																											
12/30	at	Min																											
SEAS	SON		14	48	6	44	0	113	3 24	71	18	25-63	2-3	322	1690	5.2	111	478	2	190-131-4	1212	11	21	26/45.8	42.4	40/390	6-2	1-3	29:25

DE	E	NSE	Ξ					Fi	rst C	own	s	Third	Fourth	Tota	al Offe	nse	Net	Rushi	ng	Net Passing			QB	Punts	Punts	Pen	Fumbles	2-pt	
Date/0	Орр		1	2	3	4	ОТ	Tot	Ru	Pa	Pe	Downs	Downs	PI	Yds	Avg	Att	Yds	ΤĎ	Att-Com-Int	Yds	TD	Sacked	No/Avg	NetAvg	No/Yds	No-Lost	Conv	Poss
9/9		SF	3	13	7	7	0	22	2 6	13	3	2-9	0-0	62	377	6.1	32	186	1	26-20-0	191	2	4	5/51.2	35.2	8/66	1-0	0-0	33:00
9/13		Chi	0	0	3	7	0	11	3	7	1	5-15	1-2	57	168	2.9	23	94	0	27-11-4	74	1	7	6/46.8	40.8	8/65	0-0	0-0	27:49
9/24	at	Sea	0	7	0	7	0	14	1 6	4	4	2-11	2-3	51	238	4.7	29	127	0	21-10-0	111	2	1	6/51.5	49.5	14/118	0-0	0-0	26:21
9/30		NO	7	7	10	3	0	25	5 1	23	1	9-17	1-1	75	474	6.3	19	45	0	54-35-0	429	3	2	3/36.0	36.0	10/72	0-0	0-0	30:28
10/7	at	Ind	0	3	16	11	0	28	8	16	4	8-20	0-1	89	464	5.2	30	119	1	55-31-1	345	2	4	5/44.6	40.8	9/100	1-0	1-2	35:16
10/14	at	Hou																											
10/21	at	StL																											
10/28		Jax																											
11/4		Ari																											
11/18	at	Det																											
11/25	at	NYG																											
12/2		Min																											
12/9		Det																											
12/16	at	Chi																											
12/23		Ten																											
12/30	at	Min																											
SEAS	SON		10	30	36	35	0	100	24	63	13	26-72	4-7	334	1721	5.2	133	571	2	183-107-5	1150	10	18	25/47.1	41.2	49/421	2-0	1-2	30:35

OFFEN	ICIVE.	CTAD	LEDC
OFFEI	101VE	SIAN	IENO

<u> </u>																
			Split End	3rd WR	<u>TE</u>	<u>LT</u>	<u>LG</u>	<u>C</u>	RG	RT	2nd TE	<u>Flanker</u>	QB	RB	<u>FB</u>	3rd TE
9/9		SF	G.Jennings	J.Jones	J.Finley	M.Newhouse	T.Lang	J.Saturday	J.Sitton	B.Bulaga		J.Nelson	A.Rodgers	C.Benson		
9/13		Chi	J.Jones		J.Finley	M.Newhouse	T.Lang	J.Saturday	J.Sitton	B.Bulaga	T.Crabtree	J.Nelson	A.Rodgers	C.Benson		
9/24	at	Sea	G.Jennings	J.Jones	J.Finley	M.Newhouse	T.Lang	J.Saturday	J.Sitton	B.Bulaga		J.Nelson	A.Rodgers	C.Benson		
9/30		NO	J.Jones		J.Finley	M.Newhouse	T.Lang	J.Saturday	J.Sitton	B.Bulaga	T.Crabtree		A.Rodgers	C.Benson	J.Kuhn	
10/7	at	Ind	J.Jones		J.Finley	M.Newhouse	T.Lang	J.Saturday	J.Sitton	B.Bulaga	T.Crabtree		A.Rodgers	C.Benson		D.Williams
10/14	at	Hou														
10/21	at	StL														
10/28		Jax														
11/4		Ari														
11/18	at	Det														

12/16 at Chi 12/23 Ten 12/30 at Min

12/9

11/25 at NYG 12/2

DEFEN	ISIVE	STAI	RTERS

Min

Det

			<u>LDE</u>	<u>NT</u>	<u>RDE</u>	<u>LOLB</u>	<u>BLB</u>	MLB	ROLB	3rd CB	<u>LCB</u>	RCB	<u>ss</u>	<u>FS</u>	5th LB
9/9		SF	R.Pickett	B.Raji	C.Wilson	N.Perry	A.Hawk	D.Smith	C.Matthews		T.Williams	J.Bush	C.Woodson	M.Burnett	
9/13		Chi	R.Pickett	B.Raji	J.Worthy	N.Perry	A.Hawk	D.Smith	C.Matthews		T.Williams	S.Shields	C.Woodson	M.Burnett	
9/24	at	Sea	R.Pickett	B.Raji	C.Wilson	N.Perry	A.Hawk	D.Smith	C.Matthews		T.Williams	S.Shields	C.Woodson	M.Burnett	
9/30		NO	R.Pickett	B.Raji	C.Wilson	N.Perry	A.Hawk	D.Smith	C.Matthews		T.Williams	S.Shields	C.Woodson	M.Burnett	
10/7	at	Ind	R.Pickett	B.Raji	C.Wilson	E.Walden	A.Hawk	D.Smith	C.Matthews		T.Williams	S.Shields	C.Woodson	M.Burnett	
10/14	at	Hou													
10/21	at	StL													

10/28 11/4 Ari 11/18 at Det 11/25 at NYG 12/2 Min 12/9

12/16 at Chi 12/23 Ten 12/30 at Min

INDIVIDUAL STATISTICS, OFFENSE

RUSHING	C.B	enso	n		:	A.G	reen			∃J.	Starks	3		;	J.K	uhn			:	B.S	aine			:	A.F	Rodge	ers		
	No	Yds	Ava	La	TD:	No	Yds	Ava	La	TD No	Yds	Avq	La	TD :	No	Yds	Avq	La	TD:	No	Yds	Avq	La	TD:	No	Yds	Ava	La 1	ſD
9/9 SF	9	18	2.0	4	0:			Not Pla		-:-		nactive)		:	0	0	0.0	0	0:	0	0	0.0	0	0:	5	27	5.4	9	0
9/13 Chi	20	81	4.1	11	0 :	2	` 2	1.0	2	0 :	(Ir	nactive)			2	1	0.5	- 1	0:	0	0	0.0	0	0:	3	-6	-2.0	-2	0
9/24 at Sea	17	45	2.6	9	1:		(Did I	Not Pla	av)	:		nactive)		:	1	2	2.0	2	0:	0	0	0.0	0	0:	2	17	8.5	16	0
9/30 NO	18	84	4.7	9	0 :	0	` 0		0	0 :		nactive)			1	5	5.0	5	0 :	0	0	0.0	0	0:	5	13	2.6	10	0
10/7 at Ind	7	20	2.9	9	0 :	9	55	6.1	41	0 :		nactive)		:	2	9	4.5	7	1:	0	0	0.0	0	0 :	5	57	11.4	19	0
10/14 at Hou											,	,		- 3					:										
10/21 at StL					:					:				:					:					:					
10/28 Jax					:					:				:					:					:					
11/4 Ari					:					:									:					:					
11/18 at Det					:					•				- 3					:					:					
11/25 at NYG					:					:									:					:					
12/2 Min					:					:				- 3					:					:					
12/9 Det					:					:									;					;					
12/16 at Chi					:					:									:					:					
12/23 Ten					:					•				- 3					:					:					
12/30 at Min					:					:				:					:					:					
SEASON	71	248	3.5	11	1:	11	57	5.2	41	0: (0	0.0	0	0	6	17	2.8	7	1:	0	0	0.0	0	0 :	20	108	5.4	19	0
CAREER	1600	6017	3.8	46	32	14	68	4.9	41	0 162	679	4.2	40	1	138	422	3.1	18	11	18	69	3.8	10	0 :	269	1291	4.8	35	16

ADDITIONAL RUSHING: R.Cobb 1-28 vs. Chi (Sept. 13), 1-20 at Sea (Sept. 24); G.Harrell 1-0 vs. NO (Sept. 30)

PASSING	A.R	odgers								G.H	arrell							
	<u>Att</u>	Com	Pct	Yds	Sk/Yd	TD	<u>Lg</u>	<u>Int</u>	Rtng	Att	Com	<u>Pct</u>	Yds	Sk/Yd	TD	Lg	<u>Int</u>	Rtng
9/9 SF	44	30	68.2	303	3/24	2	49	1	93.3				(Dic	d Not Play)				
9/13 Chi	32	22	68.8	219	5/31	1	26t	1	85.3				(Dic	d Not Play)				
9/24 at Sea	39	26	66.7	223	8/39	0	31	0	81.5				(Dic	d Not Play)				
9/30 NO	41	31	75.6	319	0/0	4	20	1	119.9	0	0	0.0	0 `	0/0	0	0	0	-
10/7 at Ind	33	21	63.6	243	5/28	3	31t	1	103.5				(Dic	d Not Play)				
10/14 at Hou																		
10/21 at StL																		
10/28 Jax																		
11/4 Ari																		
11/18 at Det																		
11/25 at NYG																		
12/2 Min																		
12/9 Det																		
12/16 at Chi																		
12/23 Ten																		
12/30 at Min																		
SEASON	189	130	68.8	1307	21/122	10	49	4	97.0	0	0	0.0	0	0/0	0	0	0	-
CAREER	2302	1511	65.6	18673	18/1141	142	93t	42	103.5	0	0	0.0	0	0/0	0	0	0	

ADDITIONAL PASSING: T.Masthay 1-1-0, 27 yards, 1 TD vs. Chi (Sept. 13)

RECEIVING G.Jennings J.I					J.Ne	osle	ı	J.Jones					R.Cobb					:	J.F	inley		D.Driver							
	No	Yds	Avq	Lq	TD:	No '	Yds	Avq	Lq	TD : N	o Yd	s Av	q Lo	ı TD	: No	Yds	Avg	Lq	TD:	No	Yds	Avq	Lq	TD 3	No	Yds	Avq	Lq	TD
9/9 SF	5	34	6.8	10	0 :	5	64	12.8	28	0:	4 8				: 9		8.6	16	0:		47	6.7	16	1	0	0	0.0	0	0
9/13 Chi		(Ir	nactive)		:	6	84	14.0	26	0 :	2 -	1 -0	.5	4 0	: 1	20	20.0	20	0 :	4	26	6.5	16	0	1	26	26.0	26t	1
9/24 at Sea	6	35	5.8	13	0 :	2	19	9.5	13	0 :	5 5	5 11	.0 14	1 0	: 1	-1	-1.0	-1	0 :	4	60	15.0	31	0	0	0	0.0	0	0
9/30 NO	1	9	9.0	9t	1 :	8	93	11.6	18	1 :	5 5	6 11	.2 20) 2	: 7	66	9.4	17	0 :	4	54	13.5	20	0	1	3	3.0	0	0
10/7 at Ind		(Ir	nactive)		:	2	29	14.5	19	0 :	4 4	6 11	.5 24	1 2	: 4	82	20.5	31t	1	3	11	3.7	6	0	1	14	14.0	14	0
10/14 at Hou		,	,		:					:					:				:										
10/21 at StL					:					:					:				:					:					
10/28 Jax					:					:					:				:										
11/4 Ari					:					:					:				:					- 3					
11/18 at Det					:					:					:				:										
11/25 at NYG					:					:					:				:					- 3					
12/2 Min					:					:					:				:					:					
12/9 Det					:					:					:				:										
12/16 at Chi					:					:					:				:					:	:				
12/23 Ten					:					:					:				:										
12/30 at Min					:					:					:				:					- 3					
SEASON	12	78	6.5	13	1:	23	289	12.6	28	1:2	0 23	7 11	9 49	9 5	: 22	244	11.1	31t	1	22	198	9.0	31	1	3	43	14.3	26t	1
CAREER	401	6249	15.6	86t	50 :1	91 2	820	14.8	93t	22 20	7 294	1 14	2 79	t 25	: 47	619	13.2	61	2	159	2016	12.7	62t	16	738 1	10103	13.7	85t	60

INDIVIDUAL STATISTICS, OFFENSE

RECEIVING J.Boykin No Yds Avg Lg TD							rabtı					Villia			R.Taylor						on		A.Green							
	No				ſD :	<u>No</u>		Avg	Lg		: <u>No</u>	<u>Yds</u>	Avg	Lg			<u>Yds</u>		Lg		<u>No</u>	<u>Yds</u>		Lg	TD:			Avg !		D
9/9 SF		(Ir	nactive)			0	0	0.0	0	0	: 0	0	0.0	0	0	: 0	0	0.0	0	0 :	0	0	0.0	0	0:		(Did I	Not Pla	y)	
9/13 Chi		(Ir	nactive)			1	27	27.0	27t	1	: 1	6	6.0	6	0	0	0	0.0	0	0 :	4	35	8.8	17	0 :	0	0	0.0	0	0
9/24 at Sea		(Ir	nactive)				(Inactiv	/e)		: 1	11	11.0	11	0	. 0	0	0.0	0	0 :	4	19	4.8	8	0:		(Did I	Not Pla	y)	
9/30 NO		(Ir	nactive)		:	1	16	16.0	16	0	:	(Inactiv	e)		: 0	0	0.0	0	0:	4	22	5.5	11	0:	0	0	0.0	0	0
10/7 at Ind		(Ir	nactive)			1	6	6.0	6	0	: 2	20	10.0	12	0	. 0	0	0.0	0	0 :	2	21	10.5	18	0:	1	8	8.0	8	0
10/14 at Hou		`	,			:					;					:				:					:					
10/21 at StL											:					:				:					:					
10/28 Jax					:	:					:					:				:					:					
11/4 Ari											:					:				:					:					
11/18 at Det						:					:					:				:					:					
11/25 at NYG											:					:				:					:					
12/2 Min											:					:				:					:					
12/9 Det											:									:					:					
12/16 at Chi											:					:				:					:					
12/23 Ten											:					:				:					:					
12/30 at Min					- 3						:					:				:					:					
SEASON	0	0	0.0	^	_	3	49	16.3	27+	- 1	: 1	37	9.3	12	0	. 0	0	0.0	0	<u>.</u>	1/	97	6.9	18	0:	-1	8	8.0	8	_
		Ü	0.0	0	0						: 4				-		0	0.0			14				0:	1			_	0
CAREER	0	0	0.0	0	0 .	13	148	11.4	33	2	. 6	50	8.3	12	0	· 1	4	4.0	4t	1 .	120	833	6.9	79	1 .	2	14	7.0	8	0

RECEIVING	ECEIVING J.Starks					J.K	uhn				: в.s	aine		:							:				:						
	No	Yds	Avg	Lq	TD	No	Yds	Avg	Lq	TD	No	Yds	Avg	Lq	TD :	No Y	/ds	Avg	Lq	TD	: <u>No</u>	Yds	Avg	Lq	TD	No	Yds /	Avg L	Lq TD		
9/9 SF		(In	active)		: 0	0	0.0	0	0	: 0	0	0.0	0	0 :			_	_		:		_	_		:			_		
9/13 Chi		(Ir	active)		3	23	7.7	16	0	: 0	0	0.0	0	0 :						:					:					
9/24 at Sea		ίΙr	active)		: 3	25	8.3	10	0	: 0	0	0.0	0	0:						:					:					
9/30 NO		(In	active)		: 0	0	0.0	0	0	: 0	0	0.0	0	0 :						:					:					
10/7 at Ind			active			: 1	6	6.0	6	0	: 0	0	0.0	0	0:						:					:					
10/14 at Hou		`		,		:															:					:					
10/21 at StL						:					:				:						:					:					
10/28 Jax						:					:				:						:					:					
11/4 Ari						:					:				:						:					:					
11/18 at Det						:					:				:						:					:					
11/25 at NYG						:					:				:						:					:					
12/2 Min						:					:				:						:					:					
12/9 Det						:					:				:						:					:					
12/16 at Chi						:					:				:						:					:					
12/23 Ten						:					:				:						:					:					
12/30 at Min						:					:				:						:					:					
SEASON	0	0	0.0	0	0	7	54	7.7	16	0	. 0	0	0.0	0	0 :						:					:					
CAREER	31	231	7.5	17	Ō	51	318			8	10	69	6.9	22	0						:					:					

RUSHING	C.Benson								Α.0	Greer	ı								A.F	Rodg	ers						
	First	Half		Se	cond H	lalf	:		Fire	st Ha	lf		,	Sec	ond I	Half			Fire	st Ha	ılf			Sec	ond H	lalf	
	No Yds Av	/g Lg	TD I	No Yo	ds Avg	Lg	TD:	No	<u>Yds</u>	Avg	Lg	<u>TD</u>	No 1	Yds	Avg	Lg	TD :	No	<u>Yds</u>	Avg	Lg	<u>TD</u>	No	Yds	Avg	Lg	<u>TD</u>
9/9 SF	6 12 2	.0 4	0	3	6 2.0	3	0:])	Did No	t Play)			:	2	12	6.0	8	0	3	15	5.0	9	0
9/13 at Chi	11 45 4	.1 7	0	9	36 4.0	11	0 :	1	2	2.0	2	0	1	0	0.0	0	0	0	0	0.0	0	0	3	-6	-2.0	-2	0
9/24 at Sea	2 4 2	.0 4	0	15	41 2.7	9	1 :				1)	Did No	t Play)				1	16	16.0	16	0	1	1	1.0	1	0
9/30 NO	11 51 4	.6 7	0	7	33 4.7	9	0 :	0	0	0.0	0	0	0	0	0.0	0	0	1	7	7.0	7	0	4	6	1.5	10	0
10/7 at Ind	7 20 2	9	0	0	0.0	0	0 :	3	13	4.3	9	0	6	42	7.0	41	0	1	15	15.0	15	0	4	42	10.5	19	0
10/14 Hou							:																				
10/21 at StL							:																				
10/28 at Jax							:																				
11/4 Ari							:																				
11/18 Det							:																				
11/25 at NYG							:										:										
12/2 at Min							:																				
12/9 Det							:																				
12/16 at Chi							:																				
12/23 Ten							:										:										
12/30 Min							:											<u>: </u>									
SEASON	37 132 3	.6 9	0	34 1	16 3.4	11	- 1	4	15	3.8	9	0	7	42	6.0	41	0	5	50	10.0	16	0	15	58	3.9	19	0

INDIVIDUAL STATISTICS, OFFENSE

PASSING	Λ.	Rodger																							
<u>i Addiita</u>		st Half								ı		S	econd	Half											
0.40	Att (Com F	ct Y				<u>Lg</u>		Rtng			<u>Att</u>	Com	Pct	Yds	Sk/\				<u>Int</u>	Rtn				
9/9 SF 9/13 Chi	20 21			31 28	2/17 4/30	1 0	28 21	0	108.5 83.0			24 11	15 8	62.5 72.7	172 91		/7 /1	1 2	49 26t	1 1	80. 89.				
9/24 at Sea 9/30 NO	15 22			86 65	8/39 0/0	0	14 20	0	90.6 137.3			24 19	14 14	58.3 73.7	137 154		/0 /0		31 20	0 1	74. 92.				
10/7 at Ind	17			22	0/0		31t	0	125.1			16	10	62.5	121	5/:			26	1	80.				
10/14 at Hou 10/21 at StL																									
10/28 Jax																									
11/4 Ari 11/18 at Det																									
11/25 at NYG																									
12/2 Min 12/9 Det																									
12/16 at Chi 12/23 Ten																									
12/30 at Min																		_				_			
SEASON	95	69 72	2.6 6	32 1	14/86	6	31t	0	111.4			94	61	64.9	675	7/3	36	4	49	4	82.	.5			
<u>PASSING</u>		Harrell st Half								ı		9	econd	Half											
0.0		Com F					<u>Lg</u>	<u>Int</u>	Rtng			<u>Att</u>	Com	Pct	<u>Yds</u>		<u>d</u> <u>T</u>	<u>D</u>	Lg	<u>Int</u>	Rtn	g			
9/9 SF 9/13 Chi					Not Pla Not Pla											(Did Not									
9/24 at Sea 9/30 NO	0	0	0.0		Not Pla 0/0	aý) O	0	0	_			0	0	0.0	0	(Did Not	Play)	0	0	0					
10/7 at Ind	U	0	J.U		Not Pla		U	U				U	U	0.0		(Did No		U	U	U					
10/14 at Hou 10/21 at StL																									
10/28 Jax																									
11/4 Ari 11/18 at Det																									
11/25 at NYG 12/2 Min																									
12/9 Det																									
12/16 at Chi 12/23 Ten																									
12/30 at Min SEASON	0	0 (0.0	0	0/0	0	0	0	-			0	0	0.0	0	0/0)	0	0	0		_			
RECEIVING	G G.Jenn	inas							: J.Ne	elson						:.	Jon	es							
RECEIVIN	G G.Jenn First Ha	-		Se	econo					elson st Half			Seco	nd Hal		:	Jon irst l					Sec	ond H	alf	
	First Ha	ılf Avg <u>L</u>	<u>I</u> <u>TD</u>	No	Yds	Ava	Lg	<u>TD</u>	Firs	t Half <u>/ds</u> Avg	<u>Lg</u> 28	<u>TD</u> ∩	No Yds	Avg	Lg	F TD N	irst I	Half				No Y	ds Av	<u>Lg</u>	I <u>TD</u>
9/9 SF 9/13 Chi	First Ha No Yds A 3 21	alf Avg <u>L</u> g 7.0 1	0 (Ina	No 2 active)	<u>Yds</u> 13	Avg 6.5	Lg 9	0	Firs	t Half /ds Avg 41 20.5 43 10.8	28 21	0	No Yds 3 23 2 4	Avg 7.7 20.5	Lg 9 26	TD No	irst I 2	Half Avg 0.0 5 -5.0)	0 -5	0	No Y 4 1	7ds Avg 81 20.3 4 4.0	Lg 49 49 4) 1 0
9/9 SF	First Ha No Yds 4 3 21	ılf Avg <u>L</u>	0 0 (In: 3 0	No 2 active) 4	Yds 13 21	Ava	Lg	TD 0	Firs No Y 2 4 2	st Half /ds <u>Avg</u> 41 20.5	28	0	No Yds 3 23 2 4 0 0	Avg 7.7 20.5	Lg 9	TD No.	irst I 2	Half Avg 0.0 5 -5.0 1 10.5 8 9.3)) 5 1	0	0	No Y 4 1 3	ds Avo 81 20.3	Lg 3 49 0 4 3 13	9 1 4 0 3 0
9/9 SF 9/13 Chi 9/24 at Sea 9/30 NO 10/7 at Ind	First Ha No Yds 4 3 21	alf Avg Le 7.0 1	0 0 (In: 3 0 t 1	No 2 active) 4	Yds 13 21 0	Avg 6.5 5.3	Lg 9	0	Firs No Y 2 4 2	t Half /ds Avg 41 20.5 43 10.8 19 9.5	28 21 13	0 0 0	No Yds 3 23 2 4 0 0	Avg 7.7 20.5 0 0.0 10.0	Lg 9 26 0	TD No.	irst I 2	Half Avg 0.05 -5.0 1 10.5 3 9.3)) 5 1	0 -5 14	0 0 0	No Y 4 1 3 2	7ds Avo 81 20.3 4 4.0 34 11.3	Lg 3 49 0 4 3 13 0 20	0 1 4 0 8 0 0 0
9/9 SF 9/13 Chi 9/24 at Sea 9/30 10/7 at Ind 10/14 at Hou 10/21 at StL	First Ha No Yds 4 3 21	alf Avg Le 7.0 1	0 0 (In: 3 0 t 1	No 2 active) 4 0	Yds 13 21 0	Avg 6.5 5.3	Lg 9	0	Firs <u>No</u> Y 2 4 2 2	t Half /ds Avg 41 20.5 43 10.8 19 9.5 33 16.5	28 21 13 18	0 0 0 0	No Yds 3 23 2 4 0 0 6 60	Avg 7.7 20.5 0.0 10.0	Lg 9 26 0 16	TD No.	First I 2 Yds 0 (1 -5 2 21 3 28	Half Avg 0.0 5 -5.0 1 10.5 8 9.3)) 5 1	0 -5 14 4t	0 0 0 2	No Y 4 1 3 2	7ds Avg 81 20.3 4 4.0 34 11.3 28 14.0	Lg 3 49 0 4 3 13 0 20	0 1 4 0 8 0 0 0
9/9 SF 9/13 Chi 9/24 at Seo 9/30 NO 10/7 at Ind 10/14 at Hou	First Ha No Yds 4 3 21	alf Avg Le 7.0 1	0 0 (In: 3 0 t 1	No 2 active) 4 0	Yds 13 21 0	Avg 6.5 5.3	Lg 9	0	Firs <u>No</u> Y 2 4 2 2	t Half /ds Avg 41 20.5 43 10.8 19 9.5 33 16.5	28 21 13 18	0 0 0 0	No Yds 3 23 2 4 0 0 6 60	Avg 7.7 20.5 0.0 10.0	Lg 9 26 0 16	TD No.	First I 2 Yds 0 (1 -5 2 21 3 28	Half Avg 0.0 5 -5.0 1 10.5 8 9.3)) 5 1	0 -5 14 4t	0 0 0 2	No Y 4 1 3 2	7ds Avg 81 20.3 4 4.0 34 11.3 28 14.0	Lg 3 49 0 4 3 13 0 20	0 1 4 0 8 0 0 0
9/9 SF 9/13 Chi 9/24 at Sea 9/30 NO 10/7 at Ind 10/14 at Hou 10/21 at StL 10/28 Ari 11/18 at Det	First Ha No Yds 4 3 21	alf Avg Le 7.0 1	0 0 (In: 3 0 t 1	No 2 active) 4 0	Yds 13 21 0	Avg 6.5 5.3	Lg 9	0	Firs <u>No</u> Y 2 4 2 2	t Half /ds Avg 41 20.5 43 10.8 19 9.5 33 16.5	28 21 13 18	0 0 0 0	No Yds 3 23 2 4 0 0 6 60	Avg 7.7 20.5 0.0 10.0	Lg 9 26 0 16	TD No.	First I 2 Yds 0 (1 -5 2 21 3 28	Half Avg 0.0 5 -5.0 1 10.5 8 9.3)) 5 1	0 -5 14 4t	0 0 0 2	No Y 4 1 3 2	7ds Avg 81 20.3 4 4.0 34 11.3 28 14.0	Lg 3 49 0 4 3 13 0 20	0 1 4 0 8 0 0 0
9/9 SF 9/13 Chi 9/24 at Sea 9/30 NO 10/7 at Ind 10/14 at Hou 10/21 at StL 10/28 Jax 11/14 Ari 11/18 at Det 11/25 at NYG 12/2 Min	First Ha No Yds 4 3 21	alf Avg Le 7.0 1	0 0 (In: 3 0 t 1	No 2 active) 4 0	Yds 13 21 0	Avg 6.5 5.3	Lg 9	0	Firs <u>No</u> Y 2 4 2 2	t Half /ds Avg 41 20.5 43 10.8 19 9.5 33 16.5	28 21 13 18	0 0 0 0	No Yds 3 23 2 4 0 0 6 60	Avg 7.7 20.5 0.0 10.0	Lg 9 26 0 16	TD No.	First I 2 Yds 0 (1 -5 2 21 3 28	Half Avg 0.0 5 -5.0 1 10.5 8 9.3)) 5 1	0 -5 14 4t	0 0 0 2	No Y 4 1 3 2	7ds Avg 81 20.3 4 4.0 34 11.3 28 14.0	Lg 3 49 0 4 3 13 0 20	0 1 4 0 8 0 0 0
9/9 SF 9/13 Chi 9/24 at Sea 9/30 NO 10/7 at Ind 10/14 at Hou 10/21 at StL 10/28 Jax 11/4 Ari 11/18 at Det 11/25 at NYG	First Ha No Yds 4 3 21	alf Avg Le 7.0 1	0 0 (In: 3 0 t 1	No 2 active) 4 0	Yds 13 21 0	Avg 6.5 5.3	Lg 9	0	Firs <u>No</u> Y 2 4 2 2	t Half /ds Avg 41 20.5 43 10.8 19 9.5 33 16.5	28 21 13 18	0 0 0 0	No Yds 3 23 2 4 0 0 6 60	Avg 7.7 20.5 0.0 10.0	Lg 9 26 0 16	TD No.	First I 2 Yds 0 (1 -5 2 21 3 28	Half Avg 0.0 5 -5.0 1 10.5 8 9.3)) 5 1	0 -5 14 4t	0 0 0 2	No Y 4 1 3 2	7ds Avg 81 20.3 4 4.0 34 11.3 28 14.0	Lg 3 49 0 4 3 13 0 20	0 1 4 0 8 0 0 0
9/9 SF 9/13 Chi 9/24 at Sea 9/30 NO 10/7 at Ind 10/14 at Hou 10/21 at StL 11/28 Jax 11/4 Ari 11/18 at Det 11/25 at NYG 12/2 Min 12/9 Det	First Ha No Yds 4 3 21	alf Avg Le 7.0 1	0 0 (In: 3 0 t 1	No 2 active) 4 0	Yds 13 21 0	Avg 6.5 5.3	Lg 9	0	Firs <u>No</u> Y 2 4 2 2	t Half /ds Avg 41 20.5 43 10.8 19 9.5 33 16.5	28 21 13 18	0 0 0 0	No Yds 3 23 2 4 0 0 6 60	Avg 7.7 20.5 0.0 10.0	Lg 9 26 0 16	F No. 0 0 0 0 1 1 1 1 1 1 1 1 1 1 1 1 1 1 1	First I 2 Yds 0 (1 -5 2 21 3 28	Half Avg 0.0 5 -5.0 1 10.5 8 9.3)) 5 1	0 -5 14 4t	0 0 0 2	No Y 4 1 3 2	7ds Avg 81 20.3 4 4.0 34 11.3 28 14.0	Lg 3 49 0 4 3 13 0 20	0 1 4 0 8 0 0 0
9/9 SF 9/13 Chi 9/24 at Sea 9/30 NO 10/7 at Ind 10/14 at Hou 10/21 at StL 10/28 Ari 11/18 at Det 11/25 at NYG 12/2 Min 12/9 Min 12/16 at Chi 12/23 Ten	First Ha No Yds 4 3 21	alf Avg L 7.0 11 7.0 1: 9.0 9	0 0 (Ina 3 0 t 1 (Ina	No 2 active) 4 0 active)	<u>Yds</u> 13 21 0	Avg 6.5 5.3	Lg 9	0 0 0	Firs No Y 2 4 2 2 2	t Half /ds Avg 41 20.5 43 10.8 19 9.5 33 16.5	28 21 13 18	0 0 0 0	No Yds 3 23 2 4 0 0 6 60	8 Avg 7.7 20.5 0 0.0 0 10.0 0 0.0	Lg 9 26 0 16 0	F No. 0 0 0 0 1 1 1 1 1 1 1 1 1 1 1 1 1 1 1	First I Yds O (1) 1 -52 21 33 28 1 6	Half Avg 0.0 5 -5.0 1 10.5 8 9.3	55	0 -5 14 4t 6t	0 0 0 2 1	No Y 4 1 3 2 3	7ds Avg 81 20.3 4 4.0 34 11.3 28 14.0	Lg 498 499 491 491 491 491 491 491 491 491 491	0 1 4 0 8 0 0 0
9/9 SF 9/13 Chi 9/24 at Sea 9/30 NO 10/7 at Ind 10/14 at Hou 10/21 at StL 10/28 Jax 11/4 Ari 11/18 at Det 11/25 at NYG 12/2 Min 12/9 Det 12/16 at Chi	First Ha No Yds 2 3 21 2 14 1 9	7.3 1:	0 0 (Ina 3 0 t 1 (Ina	No 2 active) 4 0 active)	<u>Yds</u> 13 21 0	Avg 6.5 5.3 0.0	<u>Lg</u> 9 9 0	0 0 0	Firs No Y 2 4 2 2 2 2 2 2	et Half (ds Avg 41 20.5 43 10.8 19 9.5 33 16.5 29 14.5	28 21 13 18 19	0 0 0 0	No Yds 3 23 2 4 0 (6 6 60 0 (8 Avg 7.7 20.5 0 0.0 0 10.0 0 0.0	Lg 9 26 0 16 0	FTD No. 0 0 0 0 0 0 0 0 0 0 0 0 0 0 0 0 0 0 0	First I Yds O (1) 1 -52 21 33 28 1 6	Half 3 Ave 0 0.0 5 -5.0 1 10.5 3 9.3 6 6.0	55	0 -5 14 4t 6t	0 0 0 2 1	No Y 4 1 3 2 3	(ds Ave 81 20.3 4 4.0 34 11.3 28 14.0 40 13.3	Lg 498 499 491 491 491 491 491 491 491 491 491	9 1 4 0 8 0 0 0 4 1
9/9 SF 9/13 Chi 9/24 at Sea 9/30 NO 10/7 at Ind 10/14 at Hou 10/21 at St. 11/4 Ari 11/18 at Det 11/25 at NYG 12/2 Min 12/9 Det 12/16 at Chi 12/23 Ten 12/39 at Min SEASON	First Ha No Yds 4 3 21 2 14 1 9 6 44 G R.Cobb First Ha	7.3 1:	0 0 (Ina 3 0 t 1 (Ina	No 2 active) 4 0 active)	Yds 13 21 0	6.5 5.3 0.0	<u>Lg</u> 9 9 0	0 0	Firs No. 1 2 4 4 2 2 2 2 2 2 3 4 4 5 5 5 5 6 5 6 6 6 6 6 6 6 6 6 6 6 6	et Half (ds Avg 41 20.5 43 10.8 19 9.5 33 16.5 29 14.5 (65 13.8)	28 21 13 18 19	0 0 0 0 0	No Yds 3 23 2 4 0 6 6 6 7 0 7 11 124	Avg 7.7 20.5 0 0.0 0 10.0 0 0.0	Lg 9 26 0 16 0	1	7 50 7 50 7 50 7 50	Half Avg 0.0 5 -5.0 1 10.5 3 9.3 6.0 7.1 /er) 5 7 8 1 1 1	0 -5 14 4t 6t	0 0 0 2 1 1	No Y 4 1 1 3 2 3 3 Sec	(ds Avg 81 20.3 4 4.0 34 11.3 28 14.0 40 13.3	Lg Lg 49 49 44 49 44 49	9 1 4 0 3 0 0 0 4 1
9/9 SF 9/13 Chi 9/24 at Sea 9/30 NO 10/7 at Ind 10/14 at Hou 10/21 at StL 11/28 Jax 11/4 Ari 11/18 at Det 11/25 at NYG 12/2 Min 12/9 Det 12/16 at Chi 12/23 Ten 12/39 at Min SEASON RECEIVING	First Ha No Yds 4 3 21 2 14 1 9 6 44 G R.Cobb First Ha No Yds 4 5 37	7.3 1: 7.4 1: 7.5 1: 7.6 1: 9.0 5	0 0 (Inn.) 3 0 0 1 1 1 1 1 1 1 1 1 1 1 1 1 1 1 1 1	No 2 2 active) 4 0 0 active)	Yds 13 21 0 34	5.7 5.7 4 Hall Avg 10.0	<u>Lg</u> 9 9 0	0 0 0	Firs No 1 2 4 4 2 2 2 2 2 2 2 3 J.Fi Firs No 1 5 5	et Half (ds Avg 41 20.5 43 10.8 19 9.5 33 16.5 29 14.5 (ds Avg 32 6.4	28 21 13 18 19 28	0 0 0 0 0	No Yds 3 23 2 4 0 (6 6 6 0 (7) 11 124 Secon No Yds 2 15	Avg 7.7 20.5 20.5 10.0 10.0 0.0 0.0 0.0 0.0 0.0	Lg 9 26 0 16 0 0 16 16 16 16 16 16 16 16 16 16 16 16 16	1	7 50 7 50 7 50 7 50 7 50 7 50 7 50 7 50	Half Ave 0 0.0 1 10.5 1 10.5 3 9.3 3 6.0 4 rer Half E Ave 0 0.0 0 0.0 0 0.0	1 1 1 L	0 -5 14 4t 6t 4t 6t	0 0 0 2 1	No Y 4 1 3 2 3 3 3 Sec No Y 0	(ds Avg 81 20.3 4 4.6 34 11.3 28 14.1 40 13.3 87 14.4 cond H (ds Avg 0 0.6	Lg	1 1 0 0 0 0 1 1 1 1 1 1 1 1 1 1 1 1 1 1
9/9 SF 9/13 Chi 9/24 at Sea 9/30 NO 10/7 at Ind 10/14 at Hou 10/21 at StL 11/28 Jax 11/4 Ari 11/18 at Det 11/25 at NYG 12/2 Min 12/9 Det 12/16 at Chi 12/23 Ten 12/39 at Min SEASON	First Ha No Yds 4 3 21 2 14 1 9 6 44 G R.Cobb First Ha No Yds 4	7.3 1: 7.3 1: 7.4 1: 7.4 1: 7.4 1: 7.4 1: 7.4 1: 7.4 1: 7.4 1:	0 0 (Inside the content of the conte	No 2 2 2 2 2 2 2 2 2 2 2 2 2 2 2 2 2 2 2	34 econc yds 40 0	5.7 5.4 4 Hall Avg 10.0 0.0	<u>Lg</u> 9 9 0	0 0 0	Firs No 1 2 4 4 2 2 2 2 2 2 2 3 5 Firs No 1 5 5 2	et Half (ds Avg 41 20.5 43 10.8 19 9.5 33 16.5 29 14.5 (ds Avg 32 6.4 17 8.5	28 21 13 18 19	0 0 0 0 0	No Yds 3 23 2 4 0 6 6 66 0 0 Secon No Yds 2 15 2 5	Avg 7.7 20.5 20.5 10.0 10.0 0.0 0.0 0.0 0.0 0.0	Lg 9 26 0 16 0 0 16 Lg Lg Lg	1	7 50 7 50 7 50 7 50 7 50 7 50 7 50 7 50	Half Ave 0 0.0. 0 10.5 0 -5.0 1 10.5 3 9.3 3 6.0 6 6.0 6 6.0 7.1	1 14 L		0 0 0 2 1	No Y 4 1 3 2 3 3 3 Sec No Y 0	(ds Ave 81 20.3 4 4.0 34 11.3 28 14.0 40 13.3 87 14.4	Lg Lg 3 49 4 49 4 49 4 49 5 6 6 6 7 7 7 8 7 9 7 10 7) 1 4 0 3 0 3 0 0 0 4 1
9/9 SF 9/13 Chi 9/24 at Sea 9/30 NO 10/7 at Ind 10/14 at Hou 10/21 at StL 11/28 Jax 11/4 Ari 11/18 at Det 11/25 at NYG 12/2 Min 12/9 Det 12/16 at Chi 12/23 Ten 12/39 at Min SEASON RECEIVING 9/9 SF 9/13 Chi 9/24 at Sea 9/30 NO	6 44 G R.Cobb First Ha No Yds 4 1 9 6 44 G R.Cobb First Ha No Yds 4 1 20 1 -1 4 34	7.3 1: 7.3 1: 7.4 1: 7.4 1: 7.4 1: 7.4 1: 7.4 1: 7.4 1: 7.4 1: 7.5 1:	0 0 (Inxi	No 2 2 2 2 2 2 2 2 2	34 econo Yds 40 0 32	5.7 5.3 0.0 5.7 1 Hail Avg 10.0 0.0 0.0 10.7	9 9 0 9 0 1 1 6 0 0 17	0 0 0 0	Firs No 1 2 4 4 2 2 2 2 2 2 2 3 5 5 5 2 1 3 3	et Half (ds Avg 41 20.5 43 10.8 43 33 16.5 29 14.5 (ds Avg 32 6.4 17 8.5 5 5.0 40 13.3	28 21 13 18 19 28 28 28 16 16 16 5 20	0 0 0 0 0 0	No Yds 3 23 2 4 0 6 6 6 0 0 0 Secon No Yds 2 15 2 5 3 55 1 15	Avg 7.7 20.5 0 0.0 0 10.0 0 0.0 0 0.0 1 11.3 Avg 7.5 1 4.5 1 4.5 1 4.5 1 4.0	26 26 26 26	1	7 50 7 50	Half Ave 10.5 Ave 10.	1 14 L	0 -5 14 4t 6t 4t 0 0 0 3	0 0 0 2 1 1	No Y 4 1 3 2 3 3 Sec No Y 0 1 0 0 0	87 14.4 87 14.4 97 97 97 97 97 97 97 97 97 97 97 97 97 9	Lg Lg 3 49 49 40 40 40 40 50 60 70	9 1 4 0 3 0 9 0 4 1 1 <u>TD</u> 0 0 1 t 1 0 0 0
9/9 SF 9/13 Chi 9/24 at Sea 9/30 NO 10/7 at Ind 10/14 at Hou 10/21 at Sta 11//4 Ari 11/18 at Det 11/25 at NYG 12/2 Min 12/9 Det 12/16 at Chi 12/23 Ten 12/39 at Min SEASON RECEIVING 9/9 SF 9/13 Chi 9/24 at Sea 9/30 10/7 at Ind 10/14 at Hou	6 44 G R.Cobb First Ha No Yds 4 1 9	7.3 1: 7.3 1: 7.4 1: 7.4 1: 7.4 1: 7.4 1: 7.4 1: 7.4 1: 7.4 1: 7.5 1:	0 0 (Inxi	No 2 2 2 2 2 2 2 2 2	34 econo Yds 40 0 32	5.7 5.7 5.7 5.7	9 9 0 f Lg 16 0 0	0 0 0 1 0 0 0 0	Firs No 1 2 4 4 2 2 2 2 2 2 2 3 5 5 5 2 1 3 3	et Half (ds Avg 41 20.5 43 10.8 19 9.5 33 16.5 29 14.5 (65 13.8 nley et Half (ds Avg 32 6.4 17 8.5 5 5.0	28 21 13 18 19 28 28	0 0 0 0 0	No Yds 3 23 2 4 0 6 6 6 0 0 0 Secon No Yds 2 15 2 15 2 3 55	Avg 7.7 20.5 0 0.0 0 10.0 0 0.0 0 0.0 1 11.3 Avg 7.5 1 4.5 1 4.5 1 4.5 1 4.0	26 26 26 26	1	7 50 5 Yds 6 7 50 7 50 7 50 7 50 7 50 7 50 7 50 7 50	Half Ave 10.5 Ave 10.	1 14 L	0 -5 14 4t 4t 6t 4t 4t 6t 90 0 0 0	3 3 0 0 0 2 1	No Y 4 1 3 2 3 3 Sec No Y 0 1 0 0 0	81 20.3 4 4.0 34 11.3 28 14.0 40 13.3 87 14.4 0 0.0 26 26.0 0 0.0	Lg Lg 3 49 49 40 40 40 40 50 60 70	9 1 4 0 3 0 9 0 4 1 1 <u>TD</u> 0 0 1 t 1 0 0 0
9/9 SF 9/13 Chi 9/24 at Sea 9/30 NO 10/7 at Ind 10/14 at Hou 10/21 at StL 10/28 Ari 11/18 at Det 11/25 at NYG 12/2 Min 12/9 Det 12/16 at Chi 12/23 Ten 12/39 at Min SEASON RECEIVING 9/9 SF 9/13 Chi 9/24 at Sea 9/30 NO 10/7 at Ind 10/14 at Hou 10/21 at StL	6 44 G R.Cobb First Ha No Yds 4 1 9 6 44 G R.Cobb First Ha No Yds 4 1 20 1 -1 4 34	7.3 1: 7.3 1: 7.4 1: 7.4 1: 7.4 1: 7.4 1: 7.4 1: 7.4 1: 7.4 1: 7.5 1:	0 0 (Inxi	No 2 2 2 2 2 2 2 2 2	34 econo Yds 40 0 32	5.7 5.3 0.0 5.7 1 Hail Avg 10.0 0.0 0.0 10.7	9 9 0 9 0 1 1 6 0 0 17	0 0 0 0	Firs No 1 2 4 4 2 2 2 2 2 2 2 3 5 5 5 2 1 3 3	et Half (ds Avg 41 20.5 43 10.8 43 33 16.5 29 14.5 (ds Avg 32 6.4 17 8.5 5 5.0 40 13.3	28 21 13 18 19 28 28 28 16 16 16 5 20	0 0 0 0 0 0	No Yds 3 23 2 4 0 6 6 6 0 0 Secon No Yds 2 15 2 5 3 55 1 15	Avg 7.7 20.5 0 0.0 0 10.0 0 0.0 0 0.0 0 7.5 4 11.3 1 4.5 1 4.5 1 4.5 1 4.5	26 26 26 26	1	7 50 7 50	Half Ave 10.5 Ave 10.	1 14 L	0 -5 14 4t 6t 4t 0 0 0 3	0 0 0 2 1 1	No Y 4 1 3 2 3 3 Sec No Y 0 1 0 0 0	87 14.4 87 14.4 97 97 97 97 97 97 97 97 97 97 97 97 97 9	Lg Lg 3 49 49 40 40 40 40 50 60 70	9 1 4 0 3 0 9 0 4 1 1 <u>TD</u> 0 0 1 t 1 0 0 0
9/9 SF 9/13 Chi 9/24 at Sea 9/30 NO 10/7 at Ind 10/14 at Hou 10/21 at StL 11/28 Jax 11/4 Ari 11/18 at Det 11/25 at NYG 12/2 Min 12/9 Det 12/16 at Chi 12/23 Ten 12/39 at Min SEASON RECEIVING 9/9 SF 9/13 Chi 9/24 at Sea 9/30 NO 10/7 at Ind 10/14 at Hou 10/21 at StL 10/28 Jax 11/4 Ari	6 44 G R.Cobb First Ha No Yds 4 1 9 6 44 G R.Cobb First Ha No Yds 4 1 20 1 -1 4 34	7.3 1: 7.3 1: 7.4 1: 7.4 1: 7.4 1: 7.4 1: 7.4 1: 7.4 1: 7.4 1: 7.5 1:	0 0 (Inxi	No 2 2 2 2 2 2 2 2 2	34 econo Yds 40 0 32	5.7 5.3 0.0 5.7 1 Hail Avg 10.0 0.0 0.0 10.7	9 9 0 9 0 1 1 6 0 0 17	0 0 0 0	Firs No 1 2 4 4 2 2 2 2 2 2 2 3 5 5 5 2 1 3 3	et Half (ds Avg 41 20.5 43 10.8 43 33 16.5 29 14.5 (ds Avg 32 6.4 17 8.5 5 5.0 40 13.3	28 21 13 18 19 28 28 28 16 16 16 5 20	0 0 0 0 0 0	No Yds 3 23 2 4 0 6 6 6 0 0 Secon No Yds 2 15 2 5 3 55 1 15	Avg 7.7 20.5 0 0.0 0 10.0 0 0.0 0 0.0 0 7.5 4 11.3 1 4.5 1 4.5 1 4.5 1 4.5	26 26 26 26	1	7 50 7 50	Half Ave 10.5 Ave 10.	1 14 L	0 -5 14 4t 6t 4t 0 0 0 3	0 0 0 2 1 1	No Y 4 1 3 2 3 3 Sec No Y 0 1 0 0 0	87 14.4 87 14.4 97 97 97 97 97 97 97 97 97 97 97 97 97 9	Lg Lg 3 49 49 40 40 40 40 50 60 70	9 1 4 0 3 0 9 0 4 1 1 <u>TD</u> 0 0 1 t 1 0 0 0
9/9 SF 9/13 Chi 9/24 at Sea 9/30 NO 10/7 at Ind 10/14 at Hou 10/21 at StL 11/25 at NYG 12/2 Min 12/9 Det 12/16 at Chi 12/23 Ten 12/39 at Min SEASON RECEIVING 9/9 SF 9/13 Chi 9/24 at Sea 9/30 10/7 at Ind 10/14 at Hou 10/21 at StL 10/28 Jax 11/18 at Det 11/18 at Det 11/18 at Det 11/25 at NYG 12/20 Det 12/16 at Chi 12/23 Ten 12/39 at Min SEASON	6 44 G R.Cobb First Ha No Yds 4 1 9 6 44 G R.Cobb First Ha No Yds 4 1 20 1 -1 4 34	7.3 1: 7.3 1: 7.4 1: 7.4 1: 7.4 1: 7.4 1: 7.4 1: 7.4 1: 7.4 1: 7.5 1:	0 0 (Inxi	No 2 2 2 2 2 2 2 2 2	34 econo Yds 40 0 32	5.7 5.3 0.0 5.7 1 Hail Avg 10.0 0.0 0.0 10.7	9 9 0 9 0 1 1 6 0 0 17	0 0 0 0	Firs No 1 2 4 4 2 2 2 2 2 2 2 3 5 5 5 2 1 3 3	et Half (ds Avg 41 20.5 43 10.8 43 33 16.5 29 14.5 (ds Avg 32 6.4 17 8.5 5 5.0 40 13.3	28 21 13 18 19 28 28 28 16 16 16 5 20	0 0 0 0 0 0	No Yds 3 23 2 4 0 6 6 6 0 0 Secon No Yds 2 15 2 5 3 55 1 15	Avg 7.7 20.5 0 0.0 0 10.0 0 0.0 0 0.0 0 7.5 4 11.3 1 4.5 1 4.5 1 4.5 1 4.5	26 26 26 26	1	7 50 7 50	Half Ave 10.5 Ave 10.	1 14 L	0 -5 14 4t 6t 4t 0 0 0 3	0 0 0 2 1 1	No Y 4 1 3 2 3 3 Sec No Y 0 1 0 0 0	87 14.4 87 14.4 97 97 97 97 97 97 97 97 97 97 97 97 97 9	Lg Lg 3 49 49 40 40 40 40 50 60 70	9 1 4 0 3 0 9 0 4 1 1 <u>TD</u> 0 0 1 t 1 0 0 0
9/9 SF 9/13 Chi 9/24 at Sea 9/30 NO 10/7 at Ind 10/14 at Hou 10/21 at StL 11/25 at NYG 12/2 Min 12/39 at Min SEASON RECEIVING 9/9 SF 9/13 Chi 9/24 at Sea 9/30 NO 10/7 at Ind 10/14 at Sea 11/4 Ari 11/18 at Chi 12/23 Ten 12/39 at Min SEASON RECEIVING	6 44 G R.Cobb First Ha No Yds 4 1 9 6 44 G R.Cobb First Ha No Yds 4 1 20 1 -1 4 34	7.3 1: 7.3 1: 7.4 1: 7.4 1: 7.4 1: 7.4 1: 7.4 1: 7.4 1: 7.4 1: 7.5 1:	0 0 (Inxi	No 2 2 2 2 2 2 2 2 2	34 econo Yds 40 0 32	5.7 5.3 0.0 5.7 1 Hail Avg 10.0 0.0 0.0 10.7	9 9 0 9 0 1 1 6 0 0 17	0 0 0 0	Firs No 1 2 4 4 2 2 2 2 2 2 2 3 5 5 5 2 1 3 3	et Half (ds Avg 41 20.5 43 10.8 43 33 16.5 29 14.5 29 14.5 (ds Avg 32 6.4 17 8.5 5 5.0 40 13.3	28 21 13 18 19 28 28 28 16 16 16 5 20	0 0 0 0 0 0	No Yds 3 23 2 4 0 6 6 6 0 0 Secon No Yds 2 15 2 5 3 55 1 15	Avg 7.7 20.5 0 0.0 0 10.0 0 0.0 0 0.0 0 7.5 4 11.3 1 4.5 1 4.5 1 4.5 1 4.5	26 26 26 26	1	7 50 7 50	Half Ave 10.5 Ave 10.	1 14 L	0 -5 14 4t 6t 4t 0 0 0 3	0 0 0 2 1 1	No Y 4 1 3 2 3 3 Sec No Y 0 1 0 0 0	87 14.4 87 14.4 97 97 97 97 97 97 97 97 97 97 97 97 97 9	Lg Lg 3 49 49 40 40 40 40 50 60 70	9 1 4 0 3 0 9 0 4 1 1 <u>TD</u> 0 0 1 t 1 0 0 0
9/9 SF 9/13 Chi 9/24 at Sea 9/30 NO 10/7 at Ind 10/14 at Hou 10/21 at StL 11/25 at NYG 12/2 Det 12/16 at Chi 12/23 Ten 12/39 at Min SEASON RECEIVING 9/9 SF 9/13 Chi 9/24 at Sea 9/30 NO 10/7 at Ind 10/14 at Hou 10/21 at StL 10/28 Jax 11/4 Ari 11/18 at Det 11/25 at NYG 12/2 Min 12/20 NO 10/7 at Ind 10/14 at Hou 10/21 at StL 11/25 at NYG 12/2 Min 11/18 at Det 11/25 at NYG 12/2 Min 12/9 Det 12/16 at Chi	6 44 G R.Cobb First Ha No Yds 4 1 9 6 44 G R.Cobb First Ha No Yds 4 1 20 1 -1 4 34	7.3 1: 7.3 1: 7.4 1: 7.4 1: 7.4 1: 7.4 1: 7.4 1: 7.4 1: 7.4 1: 7.5 1:	0 0 (Inxi	No 2 2 2 2 2 2 2 2 2	34 econo Yds 40 0 32	5.7 5.3 0.0 5.7 1 Hail Avg 10.0 0.0 0.0 10.7	9 9 0 9 0 1 1 6 0 0 17	0 0 0 0	Firs No 1 2 4 4 2 2 2 2 2 2 2 3 5 5 5 2 1 3 3	et Half (ds Avg 41 20.5 43 10.8 43 33 16.5 29 14.5 29 14.5 (ds Avg 32 6.4 17 8.5 5 5.0 40 13.3	28 21 13 18 19 28 28 28 16 16 16 5 20	0 0 0 0 0 0	No Yds 3 23 2 4 0 6 6 6 0 0 Secon No Yds 2 15 2 5 3 55 1 15	Avg 7.7 20.5 0 0.0 0 10.0 0 0.0 0 0.0 0 7.5 4 11.3 1 4.5 1 4.5 1 4.5 1 4.5	26 26 26 26	1	7 50 7 50	Half Ave 10.5 Ave 10.	1 14 L	0 -5 14 4t 6t 4t 0 0 0 3	0 0 0 2 1 1	No Y 4 1 3 2 3 3 Sec No Y 0 1 0 0 0	87 14.4 87 14.4 97 97 97 97 97 97 97 97 97 97 97 97 97 9	Lg Lg 3 49 49 40 40 40 40 50 60 70	9 1 4 0 3 0 9 0 4 1 1 <u>TD</u> 0 0 1 t 1 0 0 0
9/9 SF 9/13 Chi 9/24 at Sea 9/30 NO 10/7 at Ind 10/14 at Hou 10/21 at StL 11/28 Jax 11/4 Ari 11/18 at Det 11/25 at NYG 12/2 Min 12/9 Det 12/16 at Chi 12/23 Ten 12/39 at Min SEASON RECEIVING 9/9 SF 9/13 Chi 9/24 at Sea 9/30 NO 10/7 at Ind 10/14 at Hou 10/21 at StL 11/25 Jax 11/4 Ari 11/18 at Det 11/25 at NYG 10/14 at Hou 10/21 at StL 11/25 at NYG 11/18 at Det 11/25 at NYG 12/2 Min 11/18 at Det 11/25 at NYG 12/2 Min 12/9 Det	6 44 G R.Cobb First Ha No Yds 4 1 9 6 44 G R.Cobb First Ha No Yds 4 1 20 1 -1 4 34	7.3 1: 7.0 1: 9.0 9: 7.3 1: 0 alf Avg L. 7.4 1: 20.0 2: 8.5 1 24.5 31	0 0 (In:	No 2 2 2 2 2 2 2 2 2	34 econo Yds 40 0 32	5.7 5.7 1 Hai Avg 10.0 0.0 10.7 16.5	9 9 0 9 0 1 1 6 0 0 17	0 0 0 0	Firs No 1 2 4 4 2 2 2 2 2 2 2 2 3 4 5 5 5 5 2 1 1 3 3 2 2 5 5 5 5 5 5 5 5 5 5 5 5 5 5 5 5	et Half (ds Avg 41 20.5 43 10.8 43 33 16.5 29 14.5 29 14.5 (ds Avg 32 6.4 17 8.5 5 5.0 40 13.3	28 21 13 18 19 28 28 28 16 16 16 5 20	0 0 0 0 0 0	No Yds 3 23 2 4 0 6 6 0 0 0 No Yds 2 15 2 15 2 3 55 1 14 1 6	Avg 7.7 20.5 0 0.0 0 10.0 0 0.0 0 0.0 0 7.5 4 11.3 1 4.5 1 4.5 1 4.5 1 4.5	26 26 26 26	1	7 50 D.Driv iirst I 6 7 50 D.Driv iirst I 6 1 6 1 6 1 6 1 7 1 7 1 7 1 7 1 7 1 7 1 7 1 7 1 7 1 7	Half Ave 10.5 Ave 10.	1 1 L	0 -5 14 4t 6t 4t 0 0 0 3	0 0 0 2 1 1	No Y 4 1 3 2 3 3 Sec Y 0 1 0 0 1 1	87 14.4 87 14.4 97 97 97 97 97 97 97 97 97 97 97 97 97 9	Lg	1 TD 1 0 0 1 0 0 1 1 TD 1 0 0 1 1 1 0 1 0

	INDIVIDUAL STATIST	ICS, DEFENSE
M.Burnett M.Burnett	J.Bush	R.Francois
11/25 at NYG 12/2 Min 12/9 Det 12/16 at Chi 12/23 Ten 12/30 at Min SEASON 22 18 0-0 0-0 4 CAREER 117 45 1-3 4-0 19 D.House UT A Sk Int PD 9/9 SF 9/13 Chi (Inactive)	### 1 0-0 0-0 0 1 1 1-1 0-0 0 0 0 0 0 0 0 0	0 0 0-0 0-0 0 34 9 0-0 0-0 0 12 2 0-0 1-0
9/24 at Sea (Inactive) 9/30 NO (Inactive) 10/7 at Ind (Inactive) 10/21 at StL 10/28 Jax 11/4 At Ind 11/18 at Det 11/25 at NYG 12/2 Min 12/9 Det 12/16 at Chi 12/23 Ten 12/30 at Min SEASON 0 0 0-0 0-0 0		(Inactive) (Inactive) 4 2 0-0 0-0 (Inactive) 5 2 1-10 0-0 (Inactive) 2 1 1-0 0-0 (Inactive) 6 2 1 1-0 0-0 (Inactive) 7 1 1-0 0-0 (Inactive) 7 1 1-0 0-0 (Inactive) 8 1 1-0 0-0 (Inactiv
J.McWillian	P.Merling D.Moses UT A Sk Int PD UT A Sk Int PD 1 1 0-0 0-0 0 0 0 1 0-0 0-0 0 1 1 0-0 0-0 0 0 0 1 0-0 0-0 0 1 0 0 0-0 0-0 0 0 0 0 0 0-0 0-0 0 (Inactive) 0 0 0 0 0-0 0-0 0 (Not With Team) 0 1 0-0 0-0 0	M.Neal N.Perry R.Pickett T A Sk Int PD (Reserve/Suspended) Q 6 1-19 Q 10 0 0 0 0 0 0 0 0 0 0 0 0 0 0 0 0 0
12/9 Det 12/16 at Chi 12/23 Ten 12/30 at Min SEASON 5 5 0-0 1-0 5 : CAREER 5 5 0-0 1-0 5 :	2 4 0-0 0-0 0 0 3 0-0 0-0 0 52 20 35-245 1-25 8 0 3 0-0 0-0 0	
B.Raji "UT A Sk Int PD 9/9 SF 1 1 0-0 0-0 0 9/13 Chi 2 3 0-0 0-0 0 9/24 at Sea 2 4 0-0 0-0 0 10/7 at Ind 1 0 0-0 0-0 0 10/14 at Hou 10/21 at StL 10/28 Jax 11/14 Ari 11/18 at Det 11/25 at NYG 12/2 Min 12/9 Det 12/16 at Chi 12/23 Ten	S.Richardson UT A Sk Int (Inactive) (Inacti	UT A Sk Int PD 6 4 1-13 0-0 0 3 2 0.5-5 0-0 0 4 0 0-0 2-38 1 5 1 0-0 0-0 0 4 3 0-0 0-0 0 1 1 0-0 0-0 0 0 4 2 0-0 0-0 3 2 0 0-0 0-0 0 1 1 0-0 0-0 0 8 0 1-0 0-0 1 2 1 0-0 0-0 3 6 0 0-0 0-0 0
12/30 at Min SEASON 7 9 0-0 0-0 0 CAREER 86 75 10.565.5 0-0 6	0 0 0-0 0-0 0 14 4 0-0 0-0 6 0 0 0-0 0-0 0 68 13 0-0 6-68 28	32 7 2-13 0-0 4 11 6 0.5-5 0-0 3 22 3 0-0 2-38 10 60 19 2-13 1-11 6 80 54 6.5-50 0-0 6 211 47 2-13 22-411 9

INDIVIDUAL STATISTICS, DEFENSE

C.Wilson	C.Woodsor	J.Worthy	:	:
<u>ut a si</u>	Int PD UT A Sk	Int PD UT A Sk In	t PD UT A Sk Int PD	UT A Sk Int PD UT A Sk Int PD
9/9 SF 3 1 0-0	0-0 0 3 0 1.5-5.5			<u> </u>
9/13 Chi (Inactiv	· · · · · · · · · · · · · · · · · · ·	1-0 1 : 3 2 1-4 0-	· · ·	
9/24 at Sea 2 2 0-0	•	0-0 2 : 0 1 0-0 0-		.
9/30 NO 1 2 1-7	· · · · · · · · · · · · · · · · · · ·	0-0 1 : 2 0 0-0 0-	· · · · · · · · · · · · · · · · · · ·	
10/7 at Ind 2 3 0-0		•	•	•
10/1 at Hou	. 0-0 0 . 0 2 0-0	0-0 1 1 0 0-0 0-		•
	:	:		
10/21 at StL	:	:	:	:
10/28 Jax	:	:	:	
11/4 Ari	:	:	:	• •
11/18 at Det	<u>:</u>	<u>:</u>	<u>:</u>	<u>:</u>
11/25 at NYG	:	:		
12/2 Min	:	:	:	
12/9 Det	:	:		
12/16 at Chi	:	:	:	
12/23 Ten	:	:	<u>:</u>	
12/30 at Min	:	<u>:</u>	:	<u>.</u>
SEASON 8 8 1-7	0-0 0 28 7 1.5-5.5	1-0 5 : 6 4 1-4 0-	0 0	:
CAREER 41 31 2-8	0-0 0 806 174 17-112.5	55-896 201 : 6 4 1-4 0-	0 0	<u>. </u>

QUARTERBACK SACKS (18-125)

				\ ,
9/9		San Francisco:	(4-20)	C.Matthews 2.5-14.5, C.Woodson 1.5-5.5
9/13		Chicago:	(7-52)	C.Matthews 3.5-29, M.Daniels 1-1, D.Smith 1-13, J.Worthy 1-4, E.Walden 0.5-5
9/24	at	Seattle:	(1-19)	N.Perry 1-19
9/30		New Orleans:	(2-17)	C.Matthews 1-10, C.Wilson 1-7
10/7	at	Indianapolis:	(4-17)	C.Matthews 1-0, M.Neal 1-9, N.Perry 1-8, D.Smith 1-0
10/14	at	Houston:	,	
10/21	at	St. Louis:		
10/28		Jacksonville:		
11/4		Arizona:		
11/18	at	Detroit:		
11/25	at	N.Y. Giants:		

DEFENSIVE FUMBLE STATISTICS

FORCED FUMBLES (2)

C.Woodson — (1) vs. San Francisco, Sept. 9 (M.Manningham) C.Matthews — (1) at Indianapolis, Oct. 7 (A.Luck)

FUMBLE RECOVERIES (0)

12/30 at Minnesota: <u>SEASON TOTALS</u>: (18-125) C.Matthews 8-53.5, N.Perry 2-27, D.Smith 2-13, C.Woodson 1.5-5.5, M.Daniels 1-1, M.Neal 1-9, C.Wilson 1-7, J.Worthy 1-4, E.Walden 0.5-5

QUARTERBACK HITS (54)

Minnesota:

Tennessee:

Detroit:

Chicago:

12/2

12/9

12/23

12/16 at

```
C.Matthews 5, N.Perry, 2, C.Woodson 2, J.Bush 1
9/9
               San Francisco:
9/13
                     Chicago:
                                 (15)
                                            C.Matthews 5, M.Daniels 2, E.Walden 2, M.Burnett 1, A.Hawk 1, D.Moses 1, D.Smith 1, R.Pickett 1, J.Worthy 1
9/24
       at
                      Seattle:
                                 (8)
                                            C.Matthews 3, E.Walden 3, N.Perry 1, R.Pickett 1
9/30
                New Orleans:
                                            C.Matthews 4, C.Wilson 1
                                 (5)
10/7
        at
                 Indianapolis:
                                 (16)
                                            C.Matthews 5, E.Walden 4, M.Neal 3, N.Perry 1, B.Raji 1, S.Shields 1, D.Smith 1
10/14
       at
                     Houston:
10/21
                    St. Louis:
       at
                 Jacksonville:
10/28
11/4
                     Arizona:
11/18
                      Detroit:
11/25 at
                  N.Y. Giants:
12/2
                  Minnesota:
                      Detroit:
12/9
12/16
       at
                     Chicago:
12/23
                  Tennessee:
                  Minnesota:
```

SEASON TOTALS: (54) C.Matthews 22, E.Walden 9, N.Perry 4, M.Neal 3, M.Daniels 2, R.Pickett 2, D.Smith 2, C.Woodson 2, M.Burnett 1, J.Bush 1, A.Hawk 1, D.Moses 1, B.Raji 1, S.Shields 1, C.Wilson 1, J.Worthy 1

PASSES DEFENSED (41)

9/9		San Francisco:	(0)	None
9/13		Chicago:	(9)	M.Burnett 2, J.McMillian 2, T.Williams 2, C.Matthews 1, S.Shields 1, C.Woodson 1
9/24	at	Seattle:	(6)	S.Shields 2, C.Woodson 2, C.Hayward 1, J.McMillian 1
9/30		New Orleans:	(11)	D.Smith 3, T.Williams 3, M.Burnett 1, C.Hayward 1, J.McMillian 1, S.Shields 1, C.Woodson 1
10/7	at	Indianapolis:	(15)	T.Williams 5, E.Walden 3, S.Shields 2, M.Burnett 1, C.Hayward 1, J.McMillian 1, D.Smith 1, C.Woodson 1
10/14	at	Houston:	, ,	
10/21	at	St. Louis:		
10/28		Jacksonville:		
11/4		Arizona:		
11/18	at	Detroit:		
11/25	at	N.Y. Giants:		
12/2		Minnesota:		
12/9		Detroit:		
12/16	at	Chicago:		
12/23		Tennessee:		
12/30	at	Minnesota:		
SEAS	ON T	OTAL S. (41) T W	/illiame 1	0. Schields 6. I McMillian 5. C. Woodson 5. M. Rurnett 4. D. Smith 4. C. Hayward 3. F. Walden 1

SEASON TOTALS: (41) T.Williams 10, S.Shields 6, J.McMillian 5, C.Woodson 5, M.Burnett 4, D.Smith 4, C.Hayward 3, E.Walden 3, C.Matthews 1

INDIVIDUAL STATISTICS, SPECIAL TEAMS

PUN	ΤI	NG	T.N	/lastha	ay					
			No	Yds	Avg	TB	<u>In20</u>	Lg	Bk	Net
9/9		SF	6	289	48.2	1	4	60	0	41.5
9/13		Chi	5	238	47.6	1	3	57	0	42.0
9/24	at	Sea	6	267	44.5	0	3	55	0	43.7
9/30		NO	2	82	39.0	0	1	47	0	39.0
10/7	at	Ind	7	316	45.1	0	4	58	0	45.1
10/14	at	Hou								
10/21	at	StL								
10/28		Jax								
11/4		Ari								
11/18	at	Det								
11/25	at	NYG								
12/2		Min								
12/9		Det								
12/16	at	Chi								
12/23		Ten								
12/30	at	Min								
SEASO	NC		26	1192	45.8	2	15	60	0	42.4
CARE	ER		152	6812	44.8	11	63	71	0	38.8

KICKING	M.C	rosby				
		•			ickof	
	FG	PAT	<u>Pts</u>	No. Ret	TB	TB <u>Pct</u>
9/9 SF	0/0	2/2	2	1	3	75.0
9/13 Chi	3/3	2/2	11	2	3	60.0
9/24 at Sea	2/2	0/0	6	2	2	50.0
9/30 NO	0/0	4/4	4	3	2	40.0
10/7 at Ind	0/2	3/3	3	0	5	100.0
10/14 at Hou						
10/21 at StL						
10/28 Jax						
11/4 Ari						
11/18 at Det						
11/25 at NYG						
12/2 Min						
12/9 Det						
12/16 at Chi						
12/23 Ten						
12/30 at Min						
SEASON	5/7	11/11	26	8	15	65.2
CAREER	136/172	267/269	675	363	111	23.4

ONSIDE KICK RECOVERIES

OWN KICKS (0/0)

OPPONENT KICKS (0/0)

KICKOFF	R.C	obb				:				
RETURNS	No	Yds	Avg	Lg	TD	No	Yds	Avg	Lg	<u>TD</u>
9/9 SF	3	73	24.3	28	0	:			_	
9/13 Chi	1	21	21.0	21	0	:				
9/24 at Sea	1	23	23.0	23	0	:				
9/30 NO	3	88	29.3	34	0	:				
10/7 at Ind	3	95	31.7	35	0	:				
10/14 at Hou						:				
10/21 at StL						:				
10/28 Jax						:				
11/4 Ari						:				
11/18 at Det						:				
11/25 at NYG						:				
12/2 Min						:				
12/9 Det										
12/16 at Chi						:				
12/23 Ten						:				
12/30 at Min						:				
SEASON	11	300	27.3	35	0	:				
CAREER	45	1241	27.6	108t	1_	<u> </u>				

ADDITIONAL KICKOFF RETURNS:

PUNT		R.C	obb				:					
RETUR	<u> </u>	No	<u>Yds</u>	Avg	FC	Lg	<u>TD</u> : <u>No</u>	Yds	Avg	FC	Lg	TD
9/9	SF	3	80	26.7	2	75t	1 :					
9/13	Chi	1	16	16.0	3	16	0 :					
9/24 at	Sea	3	12	4.0	2	6	0 :					
9/30	NO	0	0	0.0	1	0	0 :					
10/7 at	Ind	4	19	4.8	1	9	0 :					
10/14 at	Hou						:					
10/21 at	StL						:					
10/28	Jax						:					
11/4	Ari						:					
11/18 at	Det						:					
11/25 at	NYG						:					
12/2	Min						:					
12/9	Det						:					
12/16 at	Chi						:					
12/23	Ten						:					
12/30 at	Min						:					
SEASON		11	127	11.5	9	75t	1 :					
CAREER		37	422	11.4	27	80t	2 :					

ADDITIONAL PUNT RETURNS: S.Shields 1-0 vs. Chi (Sept. 13)

SPECIAL TEAMS FUMBLE STATISTICS FORCED FUMBLES (0) FUMBLE

FUMBLE RECOVERIES (0)

BLOCKED KICKS

BLOCKED PUNTS PACKERS (0)

BLOCKED FIELD GOALS

BLOCKED PATs

OPPONENTS (0)

DRIVE STATISTICS

PACKERS SCORING DRIVES (game-by-game)

<u>Date</u>	Opponent	<u>Plays</u>	<u>Yards</u>	Time	Result	Qtr ´	Scoring Play	Quarterback
9/9	San Francisco	10	80	6:30	TD	2	A.Rodgers 1 pass to J.Finley	A.Rodgers
9/9	San Francisco	5	76	2:36	TD	4	A.Rodgers 10 pass to J.Jones	A.Rodgers
9/13	Chicago	10	50	4:39	FG	2	M.Crosby 48 field goal	A.Rodgers
9/13	Chicago	12	80	6:04	TD	2	T.Masthay 27 pass to T.Crabtree	A.Rodgers
9/13	Chicago	6	31	1:07	FG	2	M.Crosby 35 field goal	A.Rodgers
9/13	Chicago	6	21	3:22	FG	4	M.Crosby 54 field goal	A.Rodgers
9/13	Chicago	1	26	0:05	TD	4	A.Rodgers 26 pass to D.Driver	A.Rodgers
9/24	at Seattle	13	70	6:53	FG	3	M.Crosby 29 field goal	A.Rodgers
9/24	at Seattle	11	66	4:36	FG	3	M.Crosby 40 field goal	A.Rodgers
9/24	at Seattle	16	81	6:02	TD	4	C.Benson 1 run	A.Rodgers
9/30	New Orleans	7	62	2:04	TD	1	A.Rodgers 12 pass to J.Jones	A.Rodgers
9/30	New Orleans	11	80	4:18	TD	2	A.Rodgers 9 pass to G.Jennings	A.Rodgers
9/30	New Orleans	13	92	6:08	TD	2	A.Rodgers 14 pass to J.Jones	A.Rodgers
9/30	New Orleans	7	57	3:25	TD	4	A.Rodgers 11 pass to J.Nelson	A.Rodgers
10/7	at Indianapolis	6	56	2:33	TD	1	J.Kuhn 2 run	A.Rodgers
10/7	at Indianapolis	8	65	2:46	TD	2	A.Rodgers 6 pass to J.Jones	A.Rodgers
10/7	at Indianapolis	3	66	2:00	TD	2	A.Rodgers 31 pass to R.Cobb	A.Rodgers
10/7	at Indianapolis	2	49	0:14	TD	4	A.Rodgers 8 pass to J.Jones	A.Rodgers

Scoring-Drive Length									
•	Pacl	kers	Oppo	onent					
<u>Length</u>	<u>TD</u>	FG	TD	FG					
(minus)	0	0	0	0					
0—9	0	0	0	0					
10—19	0	0	0	1					
20—29	1	1	2	0					
30—39	0	1	1	1					
40—49	1	0	1	0					
50-59	2	1	1	4					
60-69	3	1	0	1					
70—79	1	1	1	2					
80—89	4	0	4	0					
90—99	1	0	2	0					
SEASON	13	5	12	9					

Possessions at a glance

		Avg.	*3-Plays	Snaps/
Reg. Season	No.	Snaps	& Out	TD
Packers	57	5.6	10	24.8
Opponent	58	5.8	15	27.8
*—less if turnove	er, no firs	st downs or so	ore	

Game-Opening Drives

0.0		- p	9			0		
			Pac	kers			onen	τ
Game	<u> </u>		<u>Pts</u>	<u>FD</u>	<u>Yds</u>	<u>Pts</u>	<u>FD</u>	<u>Yds</u>
9/9		SF	0	3	16	0	0	4
9/13		Chi	0	0	9	0	0	-1
9/24	at	Sea	0	1	13	0	0	3
9/30		NO	0	0	9	0	0	9
10/7	at	Ind	0	1	24	0	1	29
10/14	at	Hou						
10/21	at	StL						
10/28		Jax						
11/4		Ari						
11/18	at	Det						
11/25	at	NYG						
12/2		Min						
12/9		Det						
12/16	at	Chi						
12/23		Ten						
12/30	at	Min						
SEAS	ON		0	5	71	0	1	44

Second-Half Opening Drives

			Pac	kers	Opponent			
Game	!		Pts Pts	FD	<u>Yds</u>	<u>Pts</u>	FD	Yds
9/9		SF	0	0	9	7	4	84
9/13		Chi	0	0	9	3	3	53
9/24	at	Sea	3	5	70	0	0	-16
9/30		NO	0	6	72	3	4	72
10/7	at	Ind	0	0	8	7	3	39
10/14	at	Hou						
10/21	at	StL						
10/28		Jax						
11/4		Ari						
11/18	at	Det						
11/25	at	NYG						
12/2		Min						
12/9		Det						
12/16	at	Chi						
12/23		Ten						
12/30	at	Min						
SEASO	NC		3	11	168	20	14	232

DRIVE STATISTICS

YARDS-GAINED ANALYSIS

	1st Down		1st Down		1st Down 2nd Down 3rd Down 4tl		4th D	1th Down Season			By Quarter			By Half								
	Att	<u>Yds</u>	Avg	Att	<u>Yds</u>	Avg	<u>Att</u>	<u>Yds</u>	Avg	Att	<u>Yds</u>	Avg	<u>Att</u>	<u>Yds</u>	Avg	<u>1st</u>	2nd	3rd	<u>4th</u>	<u>1st</u>	2nd	OT
Packers	147	738	5.0	109	531	4.9	63	389	6.2	3	32	10.7	322	1690	5.2	385	448	370	487	833	857	-
Opponents	143	775	5.4	112	527	4.7	72	365	5.1	7	54	7.7	334	1721	5.2	304	508	481	428	812	909	-

DRIVE ENGINEERING

	Drives	Drives e	ended by								Points
<u>QB</u>	Started	<u>TD</u>	FG	MFG	<u>PUNT</u>	BLK	DOWN	TO	SAF	CLK	<u>Yielded</u>
A.Rodgers	57	13	5	2	26	0	1	6	0	4	105
Packers	57	13	5	2	26	0	1	6	0	4	105
Opponents	58	12	9	2	25	0	2	5	0	3	111

RED-ZONE EFFICIENCY

	Packers	Opponent
Times Penetrated Opponent 20	15	12
Total Scores	13	11
Touchdowns	11	7
Field Goals-Attempts	2-2	4-4
Touchdown Percentage	733	.583
Scoring Percentage	867	.917
Turnovers	1	0
Downs	0	1
Missed Field Goals	0	0
Time Ran Out	0	0
Ended Not Trying To Score	1	0
Scores From Outside 20	5	10
Touchdowns	2	5

AVERAGE FIELD POSITION

	<u>Packers</u>	Opponent
Drives Started	57	58
Average Field Position	GB27	OPP25
Drives Started in Plus Territory	4	4
Scores	3	4
Touchdowns	2	4
Field Goals	1	0
Missed Field Goals	0	0
Punts	0	0
Turnovers	0	0
Turnover on Downs	0	0
Ran Out Clock	1	0
Drives Started Inside/At Own 20	12	17

GOAL-TO-GO SITUATIONS

	Summary			GTG Plays						
	<u>Total</u>	TD	Pct	FG	MFG	TO	CLK	<u>Plays</u>	TD	Pct
Packers	6	5	.833	0	0	1	0	7	5	.714
Opponents	7	5	.714	2	0	0	0	16	5	.313

5

MISCELLANEOUS

WEEKLY INACTIVES

9/9		San Francisco:	J.Boykin, M.Daniels, D.House, J.Lattimore, S.Richardson, B.Ross, J.Starks
9/13		Chicago:	J.Boykin, D.House, G.Jennings, T.Manning, S.Richardson, J.Starks, C.Wilson
9/24	at	Seattle:	J.Boykin, T.Crabtree, D.House, J.Lattimore, T.Manning, S.Richardson, J.Starks
9/30		New Orleans:	J.Boykin, D.House, T.Manning, P.Merling, S.Richardson, J.Starks, D.Williams
10/7	at	Indianapolis:	J.Boykin, M.Daniels, D.House, G.Jennings, T.Manning, S.Richardson, J.Starks
10/14	at	Houston:	
10/21	at	St. Louis:	
10/28		Jacksonville:	
11/4		Arizona:	
11/18	at	Detroit:	
11/25	at	N.Y. Giants:	
12/2		Minnesota:	
12/9		Detroit:	
12/16	at	Chicago:	
12/23		Tennessee:	
12/30	at	Minnesota:	
SEASO	N T	OTALS: J.Boyki	n (5), D.House (5), S.Richardson (5), J.Starks (5), T.Manning (4), M.Daniel

SEASON TOTALS: J.Boykin (5), D.House (5), S.Richardson (5), J.Starks (5), T.Manning (4), M.Daniels (2), G.Jennings (2), J.Lattimore (2), T.Crabtree (1), P.Merling (1), B.Ross (1), D.Williams (1), C.Wilson (1)

TIN	<u> 1E SPENT</u>	IN TH	E LEAD
		Packers	Packers
Opp	<u>onent</u>	. In Lead	Trailing
9/9	SF	0:00	49:53
	_		

ı	9/13	Chi 42:56	0:00
ı	9/24	at Sea 8:44	27:38
ı	9/30	NO30:54	11:49
ı	10/7	at Ind42:58	4:09
ı	10/14	at Hou	
ı	10/21	at StL	
ı	10/28	Jax	
ı	11/4	Ari	
ı	11/18	at Det	
ı	11/25	at NYG	
ı	12/2	Min	
ı	12/9	Det	
ı	12/16	at Chi	
ı	12/23	Ten	
ı	12/30	at Min	
ı	SEAS	SON 125:32	93:29
1	SEAS	SON AVG 25:06	18-42

NON-OFFENSIVE SCORES

Packers (2): R.Cobb 75-yard punt return vs. SF, Sept. 9; T.Masthay 27-yard pass to T.Crabtree vs. Chi, Sept. 13 (fake field goal)

Opponent (0): None

TWO-POINT CONVERSIONS

Packers (1-3): A.Rodgers-J.Nelson pass vs. SF (Sept. 9)
Opponent (1-2): D.Brown run at Ind (Oct. 7)

PENALTIES AND REPLAY CHALLENGES

PENALTY STATISTICS

	Packers Packers	Opponent
Times Penalized after Offensive Gain	7	4
Gains Wiped Out, Offensive Penalties	82	23
Touchdowns Cost	0	0
Field Goals Cost	0	1
First Downs Lost	3	1
Intentional Grounding Penalties	0	0
Defensive Pass Interference, Times Flagged	4	4
Yards Given Up	88	57
Defensive 3rd/4th Down Flags (kept drive alive)	5	5
Kick/Punt Return Penalties	1	0
Return Yards Wiped Out	0	0

Touchdowns nullified — GREEN BAY (0): None — OPPONENTS (0): None

2012 REPLAY CHALLENGES

PACKERS (2/4)

Date	, Opp.	Initial Ruling Ruling
9/13	vs. Chi	Bears had legal number of players Reversed, 12 men on the field
9/24	at Sea	A.Rodgers 0 sack, fourth down Reversed, A.Rodgers 1 rush, first down
9/30	vs. NO	A.Rodgers incomplete pass to J.Nelson
9/30	vs. NO	D.Brees 8 pass to J.Graham, complete Upheld

OPPONENTS (0/2)

Date	, Opp.	Initial Ruling	Ruling
9/9	vs. SF	A.Rodgers 4 pass to J.Finley	Upheld, complete
9/9	vs. SF	A.Smith 1 pass to F.Gore	Upheld, short of line to gain

REPLAY ASSISTANT (4/9)

Last two minutes of the half, overtime, turnovers and scoring plays

Date.	<u>, Opp.</u>	Initial Ruling Ruling
9/9	vs. SF	K.Hunter 9 rush TD Reversed, down at Green Bay 1
9/9	vs. SF	R.Cobb 75 punt return TD Upheld, stayed inbounds
9/13	vs. Chi	J.Cutler pass intercepted by T.Williams
9/13	vs. Chi	J.Kuhn 1 rush, first down Upheld
9/13	vs. Chi	C.Woodson 6 INT return Reversed, down by contact at CHI 47 (0 return)
9/24	at Sea	A.Rodgers 11 pass to G.Jennings TD Reversed, out of bounds at Seattle 2
9/24	at Sea	R.Wilson 24 pass to G.Tate TD Upheld
10/7	at Ind	A.Luck pass intercepted by T.Williams Reversed, incomplete
10/7	at Ind	A.Luck 7 rush, first down Upheld

2012 PENALTIES ACCEPTED (40)

OFFENSE (14)
Holding (5) — B.Bulaga vs. SF (Sept. 9);
T.Lang vs. Chi (Sept. 13); J.Saturday at Sea (Sept. 24); T.Crabtree vs. NO (Sept. 30), at Ind (Oct. 7)

Illegal Use of Hands (3) — T.Lang vs. SF (Sept. 9); J.Sitton at Sea (Sept. 24), vs. NO (Sept. 30)

False Start (2) — M.Newhouse vs. SF (Sept. 9); B.Bulaga vs. SF (Sept. 9)

Delay of Game (1) — A.Rodgers vs. SF (Sept. 9)

Pass Interference (1) — J.Jones vs. SF (Sept. 9)

Illegal Motion (1) — J.Finley at Ind. (Oct. 7)

Illegal Forward Pass (1) — A.Rodgers at Ind. (Oct. 7)

DEFENSE (19)

Pass Interference (4) — J.Bush vs. SF (Sept. 9); D.Smith vs. Chi (Sept. 13); S.Shields at Sea (Sept. 24), at Ind (Oct. 7)

Holding (3) — C.Woodson vs. SF (Sept. 9), at Sea (Sept. 24), at Ind (Oct. 7)

Offsides (3) — J.Worthy at Sea (Sept. 24); B.Raji vs. NO (Sept. 30); C.Matthews at Ind (Oct. 7)

Unnecessary Roughness (3) -D.Smith at Sea (Sept. 24); B.Raji vs. NO (Sept. 30); N.Perry (Oct. 7) at Ind

Roughing the Passer (2) — C.Matthews vs. SF (Sept. 9); E.Walden at Sea (Sept. 24)

Encroachment (2) — J.Worthy vs. NO (Sept. 30), at Ind (Oct. 7)

12 Men On The Field (1) — Team vs. Chi (Sept. 13)

Face Mask (1) — S.Shields at Ind (Oct. 7)

SPECIAL TEAMS (7)

Unnecessary Roughness (3) -D.Moses vs. Chi (Sept. 13); R.Francois at Sea (Sept. 24); J.Bush at Sea (Sept. 24)

False Start (1) - S.Shields vs. SF (Sept. 9)

Ineligible Man Downfield (1) — B.Saine at Sea (Sept. 24)

Holding (1) — B.Bulaga vs. NO (Sept. 30)

Encroachment (1) — M.Daniels vs. NO (Sept. 30)

2012 SUPERLATIVES

LONGEST RETURNS

Packers

Type	<u>Yards</u>	Opp, Date	<u>Player</u>
Punt	75t	vs. SF, Sept. 9	R.Cobb
Interception	38	vs. Chi, Sept. 13	T.Williams
Kickoff	35	at Ind, Oct. 7	R.Cobb
Kickoff	34	at Ind, Oct. 7	R.Cobb
Kickoff	34	vs. NO, Sept. 30	R.Cobb

No. of returns 20-plus yards in length: 13 (11 kickoffs, 1 interception, 1 punt) No. of returns 40-plus yards in length: 1 (1 punt)

Opponent

Type	<u>Yards</u>	Opp, Date	<u>Player</u>
Kickoff	38	vs. Chi, Sept. 13	D.Hester
Kickoff	35	vs. NO, Sept. 30	D.Sproles
Kickoff	32	vs. NO, Sept. 30	D.Sproles
Kickoff	31	vs. SF, Sept. 9	K.Hunter
Kickoff	24	vs. NO. Sept. 30	D.Sproles

No. of returns 20-plus yards in length: 9 (7 kickoffs, 1 interception, 1 punt) No. of returns 40-plus yards in length: 0

LONGEST PLAYS FROM SCRIMMAGE

Packe	rs		Opponer	nt	
Yards	Opp.	Play	Yards	Opp.	Play
49	vs. SF	A.Rodgers to J.Jones	80t	vs. NO	D.Brees to J.Morgan
31t	at Ind	A.Rodgers to R.Cobb	41t	at Sea	R.Wilson to G.Tate
31	at Sea	A.Rodgers to J.Finley	30	at Ind	A.Luck to R.Wayne
28	vs. SF	A.Rodgers to J.Nelson	29	at Ind	A.Luck to R.Wayne
27t	vs. Chi	T.Masthay to T.Crabtree	29	vs. SF	A.Smith to V.Davis
Long	run:		Long rur		
41	at Ind	A.Green	23t	vs. SF	F.Gore
28	vs. Chi	R.Cobb	21	vs. SF	F.Gore
20	at Sea	R.Cobb			
, ,		yards: 16 (13 pass, 3 run)	, ,	. ,	21 (19 pass, 2 run)

Desciving

WEEKLY INDIVIDUAL STATISTICAL LEADERS

PACKERS WEEKLY LEADERS

				Rush					Receiving									
			Scoring	:	Passing	l	Carries		: Yards		Receptio	ns:	Yards	:	Tackles	(Solo)	Sacks	
9/9		San Francisco:	3 tied with	6	A.Rodgers	303	C.Benson	9	: A.Rodgers	27	R.Cobb	9 :	J.Jones	81 :	A.Hawk	17 (12)	: C.Matthews	2.5
9/13		Chicago:	M.Crosby 1	1	A.Rodgers	219	: C.Benson	20	: C.Benson	81	J.Nelson	6:	J.Nelson	84 :	D.Smith	10 (6)	: C.Matthews	3.5
9/24	at	Seattle:	2 tied with	6	A.Rodgers	223	C.Benson	17	: C.Benson	45	G.Jennings	6 :	J.Finley	60 :	R.Pickett	10 (4)	: N.Perry	1
9/30		New Orleans:	J.Jones 1	2	A.Rodgers	319	C.Benson	18	: C.Benson	84	J.Nelson	8 :	J.Nelson	93 :	M.Burnett	13 (6)	2 tied with	1
10/7	at	Indianapolis:	J.Jones 1	2	A.Rodgers	243	A.Green	9	: A.Rodgers	57	2 tied with	4 :	R.Cobb	82 :	M.Burnett	11 (8)	4 tied with	1
10/14	at	Houston:		:			:		:			:		:			:	
10/21	at	St. Louis:		:			:		:			:		:			:	
10/28		Jacksonville:		:			:		:			:		:			:	
11/4		Arizona:					:		:			:		:			:	
11/18	at	Detroit:		:					:			:		:			:	
11/25	at	N.Y. Giants:		:			:		:			:		:			:	
12/2		Minnesota:		:			:		:			:		:			:	
12/9		Detroit:		:			:		:			:		:			:	
12/16	at	Chicago:		:			:		:			:		:			:	
12/23		Tennessee:		:			:		:			:		:			:	
12/30	at	Minnesota:		:			:		:			:		:			:	

OPPONENTS WEEKLY LEADERS

																			
	Rush				Receiving														
			Scoring	1	Passing	1	Carries		: Yards	:	Reception	ons:	Yards	:	Tackles (Solo)	Sacks	
9/9		San Francisco:	D.Akers	12	Ale.Smith	211	F.Gore	16	F.Gore	112	M.Crabtree	7:	M.Crabtree	76:	N.Bowman	11	(8)	3 tied with	1
9/13		Chicago:	K.Davis	6	J.Cutler	126	M.Bush	14	: M.Bush	54:	M.Forté	4:	M.Forté	49 :	L.Briggs	10	(7)	: J.Peppers	2
9/24	at	Seattle:	G.Tate	12	R.Wilson	130	M.Lynch	25	M.Lynch	98 :	G.Tate	3 :	G.Tate	68:	K.Wright	11	(4)	: C.Clemons	4
9/30		New Orleans:	G.Hartley	9	D.Brees	446	P.Thomas	9	D.Sproles	20 :	M.Colston	9 :	M.Colston	153 :	C.Lofton	12	(9)	None	
10/7	at	Indianapolis:	A.Vinatieri	10	A.Luck	362	D.Brown	17	D.Brown	84 :	R.Wayne	13 :	R.Wayne	212:	J.Freeman	8	(4)	: C.Redding	2
10/14	at	Houston:		:		:			:	:		:		:				:	
10/21	at	St. Louis:		:		:			:	:		:		:				:	
10/28		Jacksonville:				:			:	:		:		:				:	
11/4		Arizona:				:				:								:	
11/18	at	Detroit:								:		:						:	
11/25	at	N.Y. Giants:																:	
12/2		Minnesota:							:			:		:					
12/9		Detroit:							:	:		:		:				:	
12/16	at	Chicago:							:	:		:		:				:	
12/23		Tennessee:							:	:		:		:				:	
12/30	at	Minnesota:		:		:			:	:		:		:				:	
														•					

TURNOVER STATISTICS AND NOTES

TAKEAWAY ANALYSIS											
		acker	s	P	acker	s					
		Take			Give						
		ways			A <u>w</u> ays			_	NFC	NFL.	
		<u>Fum</u>			<u>Fum</u>			Cum	Rank	Rank	
SF	0	0	0	1	0	1	-1	-1	12t	21t	
CHI	4	0	4	1	1	2	+2	+1	6t	10t	
Sea	0	0	0	0	0	0	0	+1	8	12t	
NO	Ō	0	Ō	1	1	2	-2	-1	12	19t	
Ind	1	0	1	1	0	1	0	-1	11t	17t	
Hou											
StL											
JAX Ari											
BYE											
Det											
NYG											
MIN											
DET											
Chi											
TEN											
Min											
Total	5	0	5	4	2	6	-1	-1	11t	17t	
ном	HOME GAMES UPPERCASED IN BOLD										

Takeaway Breakdown	s Opponent 6 4 2 31 4 1 0
TOUCHDOWN RETURNS Packers (0): None	
Opponent (0): None	

2012 RECOR	D WHEN
When	Record
+4 turnover margin	0-0
+3 turnover margin	0-0
+2 turnover margin	1-0
+1 turnover margin	0-0
even turnover margin .	0-2
-1 turnover margin	0-1
-2 turnover margin	1-0
-3 turnover margin	0-0
-4 turnover margin	0-0
recording 0 takeaways	
recording 1 takeaway .	
recording 2 takeaways	0-0
recording 3 takeaways	
recording 4 takeaways	
recording 5 takeaways	
recording 0 giveaways	
recording 1 giveaway .	0-2
recording 2 giveaways	
recording 3 giveaways	
recording 4 giveaways	
recording 5 giveaways	
recording 0 interception	
recording 1 interception	
recording 2 interception	
recording 3 interception	
recording 4 interception	
surrendering 0 intercep	
surrendering 1 intercep	
surrendering 2 intercep	
surrendering 3 intercep	
recovering 0 fumbles .	
recovering 1 fumble	
recovering 2 fumbles .	0-0
recovering 3 fumbles .	0-0
losing 0 fumbles	
losing 1 fumble	
losing 2 fumbles	
losing 3 fumbles	0-0

TAKEAWAY SUMMARY (5)

			
9/9		San Francisco:	None
9/13		Chicago:	T.Williams 2 (two interceptions), J.McMillian (interception), C.Woodson (interception)
9/24	at	Seattle:	None
9/30		New Orleans:	None
10/7	at	Indianapolis:	C.Hayward (interception)
10/14	at	Houston:	
10/21	at	St. Louis:	
10/28		Jacksonville:	
11/4		Arizona:	
11/18	at	Detroit:	
11/25	at	N.Y. Giants:	
12/2		Minnesota:	
12/9		Detroit:	
12/16	at	Chicago:	
12/23		Tennessee:	
12/30	at	Minnesota:	
0=46			

SEASON TOTALS: T.Williams 2 (two interceptions), C.Hayward 1 (interception), J.McMillian 1 (interception), C.Woodson 1 (interception)

Note: Only fumbles lost are credited. Fumbles in which the team maintained possession are not included.

TAKEAWAY POINTS Packers (10)

Date	Opp.	<u>Turnover</u>	Result	Points
9/13	vs. Chi	Interception	FG	3
9/13	vs. Chi	Interception	TD	7

Opponent (31)

Date	Opp.	<u>Turnover</u>	Result	Points
9/9	vs. SF	Interception	TD	7
9/13	vs. Chi	Interception	TD	7
9/30	vs. NO	Fumble	TD	7
9/30	vs. NO	Interception	FG	3
10/7	at Ind	Interception	TD	7

GIVEAWAY SUMMARY (6)

			······································
9/9		San Francisco:	A.Rodgers (interception)
9/13		Chicago:	J.Finley (fumble), A.Rodgers (interception)
9/24	at	Seattle:	None
9/30		New Orleans:	G.Harrell (fumble), A.Rodgers (interception)
10/7	at	Indianapolis:	A.Rodgers (interception)
10/14	at	Houston:	
10/21	at	St. Louis:	
10/28		Jacksonville:	
11/4		Arizona:	
11/18	at	Detroit:	
11/25	at	N.Y. Giants:	
12/2		Minnesota:	
12/9		Detroit:	
12/16	at	Chicago:	
12/23		Tennessee:	
12/30	at	Minnesota:	

SEASON TOTALS: A.Rodgers 4 (four interceptions), J.Finley 1 (fumble), G.Harrell 1 (fumble)

Note: Only fumbles lost are credited. Fumbles in which the team maintained possession are not included.

PLAYER PARTICIPATION

NFL NFL	DNP II 0 0 0 0 0 0 - 0 0 0 0 0 0 0 0 0 0	
Barclay, Don	0 0 0 0 0 0 0 0 0 0 0 0 0 0 0 0 0 0 0	0 0 - - 5 0 0 0 0 - 1 1 0 2 - 0 0 0
Benson, Cedric RB RB RB RB RB RB RB RB RB RB	0 	0 - - 5 0 0 0 0 - 1 0 2 - 0 0 0 0
Bishop, Desmond	- - 0 0 0 0 0 0 0 0 0 0 0 0 0 0 0 0 0 0	5 0 0 0 0 - 1 0 2 - 0 0
Borel, Diondre	0 0 0 0 0 0 0 0 0 0 0 0 0 0 0 2 4 0 0	0 0 0 0 - 1 0 2 - 0 0 0
Bostick, Brandon	0 0 0 0 0 0 0 0 0 0 0 0 0 0 0 2 4 0 0	0 0 0 0 - 1 0 2 - 0 0 0
Bostick, Brandon	0 0 0 0 0 0 0 0 0 0 0 0 0 0 0 2 4 0 0	0 0 0 0 - 1 0 2 - 0 0 0
Boykin, Jarrett INA	0 0 0 0 0 0 0 0 0 0 0 0 0 0 0 2 4 0 0	0 0 0 0 - 1 0 2 - 0 0 0
Bulaga, Bryan	0 0 0 0 0 0 0 0 0 0 0 0 0 0 0 2 4 0 0	0 0 0 0 - 1 0 2 - 0 0 0
Burnett, Morgan FS FS FS FS SS SS SUB SUB	0 0 0 0 0 0 0 0 0 0 0 0 0 0 2 4 0	0 0 0 - 1 0 2 - 0 0 0
Bush, Jarrett RCB	0 0 0 0 0 0 0 0 0 0 0 0 0 2 - 4 0	0 0 - 1 0 2 - 0 0 0 0
Cobb, Randall SUB SUB SUB SUB SUB SUB CODMPA Coleman, B.J. PS PS PS PS PS -	0 0 0 0 0 0 0 0 0 0 0 2 - 4 0	0 - 1 0 2 - 0 0 0 0
Coleman, B.J.	0 0 0 0 0 0 0 0 0 0 0 2 - 4 0	1 0 2 - 0 0 0 0
Crabtree, Tom SUB 2TE INA 2TE 2TE 2TE 4 3 Crosby, Mason SUB	0 0 0 0 0 0 0 0 2 - 4 0	1 0 2 - 0 0 0 0
Crosby, Mason SUB <	0 0 0 0 0 0 0 0 2 - 4 0	0 2 - 0 0 0 0
Daniels, Mike INA SUB SUB SUB INA Datko, Andrew PS PS PS PS PS Dietrich-Smith, Evan SUB SUB SUB SUB SUB SUB Driver, Donald SUB SUB SUB SUB SUB SUB Finley, Jermichael TE TE TE TE TE TE Francois, Robert SUB SUB SUB SUB SUB SUB Goode, Brett SUB SUB SUB SUB SUB SUB Green, Alex DNP SUB SUB SUB SUB SUB Guy, Lawrence PS PS PS PS PS PS Harrell, Graham DNP DNP SUB DNP SUB SUB Hawk, A.J. BLB BLB BLB BLB BLB BLB Hayward, Casey SUB SUB SUB SUB SUB <	0 - 0 0 0 0 0 0 2 - 4 0	2 0 0 0 0
Datko, Andrew PS PS PS PS PS PS Description of the property of t	0 0 0 0 0 0 2 - 4 0	0 0 0 0 0
Dietrich-Smith, Evan SUB SUB	0 0 0 0 2 - 4 0	0 0 0 0
Driver, Donald SUB SUB	0 0 0 0 2 - 4 0	0 0 0 0
Finley, Jermichael TE TC	0 0 0 2 - 4 0	0 0 0
Francois, Robert SUB	0 0 2 - 4 0	0
Goode, Brett SUB PS BLB BLB BLB <td>0 2 - 4 0 0</td> <td>0</td>	0 2 - 4 0 0	0
Green, Alex DNP SUB DNP SUB SUB SUB SUB 3 0 Guy, Lawrence PS PS PS PS PS -	2 - 4 0 0	
Guy, Lawrence PS BB BB BB	4 0 0	0
Harrell, Graham DNP DNP DNP SUB	0	
Hawk, A.J. BLB BLB BLB BLB BLB BLB SUB	0	-
Hayward, Casey SUB	0	0
House, Davon INA 3 2 Jennings, M.D. SUB		0
Jennings, Greg WR INA WR SUB INA 3 2 Jennings, M.D. SUB	Ω	0
Jennings, M.D. SUB		5
Jones, Brad SUB SUB SUB SUB SUB 5 0	0	2
	0	0
	0	0
Jones, James 3WR WR 3WR WR WR 5 5		0
Jones, Johnny IR IR IR IR IR	-	_
Kuhn, John SUB SUB SUB FB SUB 5 1	0	0
Lang, T.J. LG LG LG LG LG S 5 5		0
Lattimore, Jamari INA SUB INA SUB SUB 3 0		2
Manning, Terrell SUB INA INA INA INA 1NA 1 10		4
Masthay, Tim SUB SUB SUB SUB SUB SUB SUB SUB 5 0		0
Matthews, Clay ROLB ROLB ROLB ROLB ROLB S 5 5		0
McCabe, Mike IR	-	-
McMillian, Jerron SUB SUB SUB SUB SUB SUB SUB SUB 5 0	0	0
Merling, Phillip SUB SUB SUB INA - 3 0		1
Moses, Dezman SUB SUB SUB SUB SUB SUB SUB SUB		0
Neal, Mike SUS SUS SUS SUS SUB 1 0		0
Nelson, Jordy WR WR SUB SUB 5 3		0
	0	0
10 10 10	-	-
Perry, Nick LOLB LOLB LOLB SUB		0
Pickett, Ryan LDE LDE LDE LDE LDE S 5 5 Quarless. Andrew PUP PUP PUP PUP PUP PUP	0	0
	-	-
Raji, B.J. NT NT NT NT NT S 5 5 5		0
Richardson, Sean INA INA INA INA INA O O O		5
Rodgers, Aaron QB QB QB QB QB QB S 5 5 5 8 8 9 9 9 9 9 9 9 9 9 9 9 9 9 9 9		0
Ross, Brandian INA PS 0 0 0		1
Saine, Brandon SUB SUB SUB SUB SUB 5 0		0
Saturday, Jeff C C C C C S 5 5	0	0
Scott, Chris PS PS PS PS PS PS	-	-
Sherrod, Derek PUP PUP PUP PUP PUP	-	-
Shields, Sam SUB RCB RCB RCB RCB S 5 4		0
Sitton, Josh RG RG RG RG RG S 5 5		0
Smith, D.J. MLB MLB MLB MLB MLB S 5 5	0	0
So'oto, Vic IR	-	-
Starks, James INA INA INA INA INA INA 0 0		5
Taylor, Ryan SUB SUB SUB SUB SUB 5 0	0	0
Tyler, Marc PS	-	-
Van Roten, Greg PS PS PS PS PS	-	-
Walden, Erik SUS SUB SUB SUB LOLB 4 1	0	0
Williams, D.J. SUB SUB SUB INA 3TE 4 1	0	1
Williams, Tramon LCB LCB LCB LCB LCB LCB 5 5	0	0
Wilson, C.J. RDE INA RDE RDE RDE 4 4		1
Woodson, Charles SS		0
Worthy, Jerel SUB RDE SUB SUB SUB SUB SUB 5 1		0
Zombo, Frank PUP PUP PUP PUP PUP PUP		-
STARTERS IN BOLD AT POSITION; DNP — Did not play; INA — Inactive; IR — Injured reserve; PUP — Physically unable to perform; PS — Practice squad; SUB — Sub-	-	-

STARTERS IN BOLD AT POSITION; DNP — Did not play; INA — Inactive; IR — Injured reserve; PUP — Physically unable to perform; PS — Practice squad; SUB — Substitute; SUS — Reserve/Suspended; 2TE — started as second tight end; 3TE — started as third tight end; 3WR — started as third wide receiver

SEASON-HIGHS/W-L BREAKDOWN

INDIVIDUAL

Longest Scoring Run — 2, J.Kuhn, Oct. 7 at Indianapolis
Longest Non-Scoring Run — 41, A.Green, Oct. 7 at Indianapolis
Longest Scoring Pass — 31, A.Rodgers to R.Cobb, Oct. 7 at Indianapolis
Longest Non-Scoring Pass — 49, A.Rodgers to J.Jones, Sept. 9 vs. San Francisco
Longest Kickoff Return — 35, R.Cobb, Oct. 7 at Indianapolis
Longest Funt Return — 75, R.Cobb, Sept. 9 vs. San Francisco
Longest Interception Return — 38, T.Williams, Sept. 13 vs. Chicago
Longest Punt — 60, T.Masthay, Sept. 9 vs. San Francisco
Longest Field Goal — 54, M.Crosby, Sept. 13 vs. Chicago
Most Field Goals Attempted — 3, M.Crosby, Sept. 13 vs. Chicago
Most Field Goals Made — 3, M.Crosby, Sept. 13 vs. Chicago
Most Touchdowns — 2, twice, most recently J.Jones, Oct. 7 at Indianapolis

Most Rushing Attempts — 20, C.Benson, Sept. 13 vs. Chicago Most Rushing Yards — 84, C.Benson, Sept. 30 vs. New Orleans Most Passing Attempts — 44, A.Rodgers, Sept. 9 vs. San Francisco

Most Passing Yards — 319, A.Rodgers, Sept. 30 vs. New Orleans
Most Touchdown Passes — 4, A.Rodgers, Sept. 30 vs. New Orleans
Most Receptions — 9, R.Cobb, Sept. 9 vs. San Francisco
Most Receiving Yards — 93, J.Nelson, Sept. 30 vs. New Orleans
Most Total Yards from Scrimmage — 116, C.Benson, Sept. 13 vs. Chicago

Most Defensive Interceptions — 2, T.Williams, Sept. 13 vs. Chicago Most Tackles — 17, A.Hawk, Sept. 13 vs. Chicago Most Solo Tackles — 12, A.Hawk, Sept. 13 vs. Chicago Most Sacks — 3.5, C.Matthews, Sept. 13 vs. Chicago Most Passes Defensed — 5, T.Williams, Oct. 7 at Indianapolis

TEAM

Offensive Most..

First Downs — 30, Sept. 30 vs. New Orleans
Rushing Attempts — 28, Sept. 13 vs. Chicago
Rushing Yards — 141, Oct. 7 at Indianapolis
Pass Attempts — 44, Sept. 9 vs. San Francisco
Completions — 31, Sept. 30 vs. New Orleans
TDs Thrown — 4, Sept. 30 vs. New Orleans
Ints. Thrown — 1, four times, most recently Oct. 7 at Indianapolis
Net Passing Yards — 319, Sept. 30 vs. New Orleans
Offensive Plays — 68, Sept. 24 at Seattle
Total Offense — 421, Sept. 30 vs. New Orleans
Time of Possession — 33:39, Sept. 24 at Seattle
Turnovers — 2, twice, most recently Sept. 30 vs. New Orleans
Fumbles — 1, three times, most recently Sept. 30 vs. New Orleans
Fumbles Lost — 1, twice, most recently Sept. 30 vs. New Orleans

Longest Scoring Drives

Plays — 16, Sept. 24 at Seattle
Yards — 92, Sept. 30 vs. New Orleans
Time — 6:53, Sept. 24 at Seattle
Shortest Scoring Drives
Plays — 1, Sept. 13 vs. Chicago
Yards — 21, Sept. 13 vs. Chicago
Time — 0:05, Sept. 13 vs. Chicago

Defensive Fewest...

First Downs Allowed — 11, Sept. 13 vs. Chicago
Rushing Att. Allowed — 19, Sept. 30 vs. New Orleans
Rushing Yards Allowed — 45, Sept. 30 vs. New Orleans
Pass Att. Allowed — 21, Sept. 24 at Seattle
Pass Comp. Allowed — 10, Sept. 24 at Seattle
Net Passing Yards Allowed — 74, Sept. 13 vs. Chicago
Total Plays Allowed — 51, Sept. 24 at Seattle
Total Yards Allowed — 168, Sept. 13 vs. Chicago

Defensive Most..

Takeaways — 4, Sept. 13 vs. Chicago
Interceptions — 4, Sept. 13 vs. Chicago
Fumbles Forced — 1, twice, most recently Oct. 7 at Indianapolis
Fumbles Recovered — None
Passes Defensed — 15, Oct. 7 at Indianapolis
Sacks — 7, Sept. 13 vs. Chicago

2012	regular se	ason	2011	regular se	ason	2010 ו	egular sea	son	1992-pr	esent	
Home	Road	Overall :	Home	Road	Overall	: Home	Road	Overall	Home	Road	Overall
Overall2-1	0-2	2-3	8-0	7-1	15-1	7-1	3-5	10-6	124-39	83-81	205-120
On Grass2-1	0-0	2-1	8-0	3-1	11-1	7-1	1-2	8-3	124-39	46-32	170-71
On Artificial Surfaces	0-2	0-2	0-0	4-0	4-0	: 0-0	2-3	2-3	: 0-0	35-49	35-49
In Open-Air Stadiums	0-1	2-2	8-0	3-1	10-1	7-1	2-3	9-4	124-39	51-50	175-89
In Indoor Stadiums0-0	0-1	0-1	0-0	3-0	3-0	0-0	1-2	1-2	0-0	29-30	29-30
vs. Division Opponents	0-0	1-0	3-0	3-0	6-0	3-0	1-2	4-2	57-13	37-33	95-46
vs. NFC	0-1	2-2	6-0	6-0	12-0	: 6-0	2-4	8-4	97-26	62-59	159-85
vs. AFC	0-1	0-1	2-0	1-1	3-1	1-1	1-1	2-2	27-13	19-22	46-35
When scoring first2-0	0-1	2-1	6-0	2-0	8-0	5-1	2-4	7-5	85-15	51-33	136-48
When Opponent scored first0-1	0-1	0-2	2-0	5-1	7-1	2-0	1-1	3-1	38-24	30-48	68-72
In overtime	0-0	0-0	0-0	0-0	0-0	0-1	0-1	0-2	5-3	1-5	6-8
When leading after first quarter	0-1	0-1	8-0	2-0	10-0	3-1	1-2	4-3	70-11	44-21	114-32
When leading at halftime2-0	0-1	2-1	8-0	4-0	12-0	· 5-0	3-3	8-3	97-8	64-25	161-33
When leading after third quarter1-0	0-1	1-1	8-0	7-0	15-0	: 6-0	3-4	9-4	102-5	75-21	177-26
When trailing after first quarter	0-0	0-1	0-0	3-1	3-1	: 1-0	2-0	3-0	24-21	14-37	38-58
When trailing at halftime0-1	0-1	0-2	0-0	3-1	3-1	: 2-0	0-1	2-1	18-26	14-50	32-76
When trailing after third quarter	0-1	1-2	0-0	0-1	0-1	0-1	0-1	0-2	14-31	3-60	17-91
When tied at halftime	0-0	0-0	0-0	0-0	0-0	0-1	0-1	0-2	9-5	3-6	12-11
On Thursday	0-0	1-0	1-0	1-0	2-0	0-0	0-0	0-0	3-0	4-5	7-5
On Friday0-0	0-0	0-0	0-0	0-0	0-0	: 0-0	0-0	0-0	: 0-0	1-0	1-0
On Saturday	0-0	0-0	0-0	0-0	0-0	: 0-0	0-0	0-0	1-0	2-0	3-0
On Sunday/Early Games	0-1	0-1	3-0	1-1	4-1	3-1	2-3	5-4	81-23	36-42	117-65
On Sunday/Late Afternoon Games	0-0	1-1	2-0	4-0	6-0	2-0	1-0	3-0	20-10	18-17	38-26
On Sunday/Night Games0-0	0-0	0-0	1-0	1-0	2-0	2-0	0-1	2-1	10-2	8-2	18-4
On Monday	0-1	0-1	1-0	0-0	0-0	0-0	0-1	0-1	10-5	11-15	21-20
When Packers had 100-yard rusher	0-0	0-0	0-0	0-0	0-0	: 0-0	0-1	0-1	33-8	25-8	58-16
When Packers had 100-yard receiver0-0	0-0	0-0	5-0	4-0	9-0	5-1	1-2	6-3	56-14	32-28	88-42
When Packers had 300-yard passer	0-0	1-1	4-0	5-0	9-0	: 1-1	1-2	2-3	28-12	25-15	53-27
When Opponent had 100-yard rusher	0-0	0-1	3-0	1-0	4-0	1-0	1-1	2-1	121-17	16-23	37-40
When Opponent had 100-yard receiver 1-0	0-1	1-1	4-0	4-0	8-0	2-1	0-1	2-2	37-13	23-29	60-42
When Opponent had 300-yard passer 1-0	0-1	1-1	4-0	4-0	8-0	2-0	0-1	2-1	17-7	13-15	30-22
		:				:			:		

TRANSACTIONS BY DATE

3/23 Signed DT Daniel Muir and C Jeff Re-signed CB Jarrett Bush 3/26 3/30 Signed DE Anthony Hargrove Released T Chad Clifton; Re-signed 4/23 LB Erik Walden 4/26 Released S Nick Collins Signed RB Du'ane Bennett, C/G Tommie Draheim, TE Cameron Ford, T Mike McCabe, WR Dale Moss and CB Dion Turner Signed LB Dezman Moses and WR Marcus Rivers Signed G/T Don Barclay, G Jaymes Brooks, TE Eric Lair and RB Marc Signed FB Nic Cooper and S Sean 5/8 Richardson Signed QB B.J. Coleman and S Jerron McMillian Signed DT Mike Daniels, T Andrew Datko, CB Casey Hayward, LB Terrell Manning and DE Jerel Worthy Signed T Shea Allard, WR Jarrett Boykin, G Grant Cook, WR Curenski Gilleylen, CB Otis Merrill and LB Nick Perry; Waived T Chris Campbell Signed DE Phillip Merling; Waived TE 5/23 Cameron Ford and QB Nick Hill

Signed TE Brandon Bostick

Signed TE DeMarco Cosby

Marcus Rivers

Peprah

Claimed S Micah Pellerin off waivers

Signed G Greg Van Roten; Waived

G Grant Cook; Released S Charlie

from Indianapolis Colts; Waived WR

5/30

6/25

7/30

Allard, Shea - T

- 8/3 Signed P Tim Masthay to contract extension
- 8/8 Signed G/T Reggie Wells; Claimed WR Andrew Brewer off waivers from Philadelphia Eagles; Placed G Jaymes Brooks (hamstring) on reserve/physically unable to perform list; Placed T Mike McCabe (hip) on injured reserve.
- 8/12 Signed RB Cedric Benson; Placed TE Eric Lair (knee) on injured reserve.
- 8/14 Signed G T.J. Lang to contract extension
- 8/24 Waived WR Andrew Brewer, S Micah Pellerin, T Herb Taylor and CB Dion Turner; Released DE Anthony Hargrove
 8/27 Waived FB Jon Hoese and DE Jarius
 - 7 Waived FB Jon Hoese and DE Jarius Wynn; Placed TE Andrew Quarless (knee) and LB Frank Zombo (hamstring) on physically unable to perform; Placed RB Du'ane Bennett (knee), LB Desmond Bishop (hamstring), TE DeMarco Cosby (hamstring), G Ray Dominguez (ankle), DE Johnny Jones (knee) and WR Shaky Smithson (ankle) on injured reserve
- 8/31 Waived T Shea Allard, WR Diondre Borel, TE Brandon Bostick, QB B.J. Coleman, FB Nic Cooper, T Andrew Datko, C/G Tommie Draheim, C/G Sampson Genus, WR Curenski Gilleylen, WR Tori Gurley, DE Lawrence Guy, S Anthony Levine, CB Otis Merrill, WR Dale Moss, RB Marc Tyler and G Greg Van

- Roten; Released DT Daniel Muir and G/T Reggie Wells; Placed T Derek Sherrod (leg) on physically unable to perform; Placed LB Vic So'oto (ankle) on injured reserve
- 9/2 Signed WR Diondre Borel, TE Brandon Bostick, QB B.J. Coleman, T Andrew Datko, DE Lawrence Guy, G Chris Scott, RB Marc Tyler and G Greg Van Roten to practice squad
- 10 Activated LB Erik Walden from reserve/suspended list; Waived CB Brandian Ross
- N/11 Signed CB Brandian Ross to practice squad; Waived RB Marc Tyler from practice squad
- 9/19 CB Brandian Ross signed by Oakland Raiders from practice squad
- 9/20 Signed CB James Nixon to practice squad
- 10/6 Activated DE Mike Neal from exempt status; Released DE Phillip Merling

TRANSACTIONS BY PLAYER

5/14/12	Signed
8/31/12	Waived
Barclay, Do	on - G/T
	Signed
Bennett, Di	
	Signed
8/27/12	Placed on injured reserve (knee)
Benson, Ce	
8/12/12	
Bishop, De	smond - LB
8/27/12	Placed on injured reserve
	(hamstring)
Borel, Dior	
8/31/12	
	Signed to practice squad
Bostick, Br	andon - TE
5/30/12	Signed
8/31/12	Waived
9/2/12	Signed to practice squad
Boykin, Jai	
5/14/12	
Brewer, An	
8/8/12	Claimed off waivers from
	Philadelphia Eagles
8/24/12	Waived
Brooks, Jay	
	Signed
8/8/12	Placed on reserve/physically
	unable to perform (hamstring)
Bush, Jarre	ett - CB
3/26/12	Re-signed
Campbell,	
5/14/12	Waived
Clifton, Cha	
	Released
Coleman, I	
5/10/12	Signed
8/31/12	
9/2/12	Signed to practice squad
Collins, Nic	
	Released
Cook, Gran	
5/14/12	
6/25/12	Waived

Cooper, Nic - FB 5/8/12 8/31/12 Signed Waived Cosby, DeMarco - TE 7/30/12 Signed 8/27/12 Placed on injured reserve (hamstring) Daniels, Mike - DE 5/11/12 Signed Datko, Andrew - T 5/11/12 Signed 8/31/12 Waived 9/2/12 Signed to practice squad Dominguez, Ray - G 8/27/12 Placed on injured reserve (ankle) Draheim, Tommie - C/G 5/3/12 Signed 8/31/12 Waived Ford, Cameron - TE 5/3/12 Signed 5/23/12 Waived Genus, Sampson - C/G 8/31/12 Waived Gilleylen, Curenski - WR 5/14/12 Signed 8/31/12 Waived Gurley, Tori - WR 8/31/12 Waived Guy, Lawrence - DE Waived 9/2/12 Signed to practice squad Hargrove, Anthony - DE 3/30/12 Signed 8/24/12 Released Hayward, Casey - CB 5/11/12 Signed Hill, Nick - QB Waived 5/23/12 Hoese, Jon - FB 8/27/12 Wai Waived Jones, Johnny - DE 8/27/12 Placed on injured reserve (knee) Lair, Eric - TE Signed 8/12/12 Placed on injured reserve (knee) Lang, T.J. - G

Signed contract extension

8/14/12

Levine, Anthony - S 8/31/12 Waived Manning, Terrell - LB 5/11/12 Signed Masthay, Tim - P 8/3/12 Signed contract extension McCabe, Mike - T 5/3/12 Signed 8/8/12 Placed on injured reserve (hip) McMillian, Jerron - S 5/10/12 Signed Merling, Phillip - DE 5/23/12 10/6/12 Signed Released Merrill, Otis - CB Signed 5/14/12 8/31/12 Waived Moses, Dezman - LB 5/4/12 Signed Moss, Dale - WR 5/3/12 8/31/12 Signed Waived Muir, Daniel - DT 3/23/12 8/31/12 Signed Released Neal. Mike - DE 10/6/12 Activated from exempt status Nixon, James - CB Signed to practice squad Pellerin, Micah - S 6/1/12 Claimed off waivers from Indianapolis Colts 8/24/12 Waived Peprah, Charlie - S 6/25/12 Released Perry, Nick - LB 5/14/12 Sign Signed Quarless, Andrew - TE 8/27/12 Placed on reserve/physically unable to perform (knee) Richardson, Sean - S 5/8/12 Signed Rivers, Marcus - WR Signed 6/1/12 Waived

9/19/12 Signed by Oakland Raiders Saturday, Jeff - C 3/23/12 Signed Scott, Chris - G 9/2/12 Signed to practice squad Sherrod, Derek - T 8/31/12 Placed on reserve/physically unable to perform (leg) Smithson, Shaky - WR 8/27/12 Placed on injured reserve (ankle) So'oto, Vic - LB 8/31/12 Placed on injured reserve (ankle) Taylor, Herb - T 8/24/12 Waived Turner, Dion - CB 5/3/12 Signed 8/24/12 Waived Tyler, Marc - RB 5/7/12 Signed 8/31/12 Waived Signed to practice squad 9/2/12 9/11/12 Waived from practice squad Van Roten, Greg - G 6/25/12 Signed Waived 8/31/12 9/2/12 Signed to practice squad Walden, Erik - LB 4/23/12 Re-signed 9/10/12 Activated from reserve/suspended Wells, Reggie - G/T 8/8/12 8/31/12 Sianed 8/31/12 Waived Worthy, Jerel - DE 5/11/12 Signed Wynn, Jarius - DE 8/27/12 Waived Zombo, Frank - LB

Placed on reserve/physically

unable to perform (hamstring)

Ross, Brandian - CB

Waived

9/10/12

THE LAST TIME

Regular-Season Games Only

RUSHING

200 Yards Rushing, Individual

BY PACKERS — Ahman Green, Dec. 28, 2003, vs. Denver (218 yards) BY OPPONENT — Shaun Alexander, Nov. 27, 2006, at Seattle (201 yards)

100 Yards Rushing, Individual
BY PACKERS — Brandon Jackson, Oct. 10, 2010, at Washington (115 yards)
BY OPPONENT — Frank Gore, Sept. 9, 2012, vs. San Francisco (112 yards)

100 Yards Rushing, Individual, One Half
BY PACKERS — Ryan Grant, Oct. 25, 2009, at Cleveland (100 yards in second half)

BY OPPONENT — Adrian Peterson, Oct. 23, 2011, at Minnesota (106 yards in second half)

100 Yards Rushing and Receiving, Individual
BY PACKERS — Never
BY OPPONENT — Darrin Nelson, Nov. 13, 1983, at Minnesota (119 yards rushing, 137 receiving)

Two 100-Yard Rushers
BY PACKERS — Ryan Grant (106 yards) and DeShawn Wynn (106), Dec. 28, 2008, vs. Detroit

BY OPPONENT — Tony Dorsett (149 yards) and Robert Newhouse (101), Nov. 12, 1978, vs. Dallas at Milw.

Two 100-Yard Rushers and Two 100-Yard Receivers
BY PACKERS — Ryan Grant (106 yards) and DeShawn Wynn (106), Dec. 28, 2008, vs. Detroit, Donald Driver (111 yards) and Greg Jennings (101 yards), Dec. 28, 2008, vs. Detroit* BY OPPONENT — Never

*First time in NFL history

Four Touchdowns Rushing, Individual
BY PACKERS — Dorsey Levens, Jan. 2, 2000, vs. Arizona (8, 1, 5, 1 yards)
BY OPPONENT — DeAngelo Williams, Nov. 30, 2008, vs. Carolina (1, 1, 1, 1 yards)

Three Touchdowns Rushing, Individual
BY PACKERS — Ahman Green, Oct. 20, 2002, vs. Washington (24, 2, 8 yards)
BY OPPONENT — DeAngelo Williams, Nov. 30, 2008, vs. Carolina (1, 1, 1, 1 vards)

Two Touchdowns Rushing, Individual
BY PACKERS — Ryan Grant, Dec. 11, 2011, vs. Oakland (47, 6 yards)
BY OPPONENT — DeAngelo Williams, Nov. 30, 2008, vs. Carolina (1, 1, 1, 1 yards)

PASSING

400 Yards Passing, Individual
BY PACKERS — Matt Flynn, Jan. 1, 2012, vs. Detroit (480 yards)
BY OPPONENT — Drew Brees, Sept. 30, 2012 vs. New Orleans (446 yards)

300 Yards Passing, Individual
BY PACKERS — Aaron Rodgers, Sept. 30, 2012, vs. New Orleans (319 yards)
BY OPPONENT — Andrew Luck, Oct. 7, 2012, at Indianapolis (362 yards)

Five Touchdown Passes, Individual
BY PACKERS — Matt Flynn, Jan. 1, 2012, vs. Detroit (7, 80, 36, 58, 35, 4 yards)
BY OPPONENT — Matthew Stafford, Jan. 1, 2012, vs. Detroit (8, 13, 2, 5, 12 yards)

Four Touchdown Passes, Individual BY PACKERS — Aaron Rodgers, Sept. 30, 2012, vs. New Orleans (12, 9, 14, 11

BY OPPONENT — Matthew Stafford, Jan. 1, 2012, vs. Detroit (8, 13, 2, 5, 12 yards)

Three Touchdown Passes, Individual
BY PACKERS — Aaron Rodgers, Oct. 7, 2012, at Indianapolis (6, 31, 8 yards)
BY OPPONENT — Drew Brees, Sept. 30, 2012, vs. New Orleans (20, 6, 80 yards)

Six Interceptions Thrown, Individual
BY PACKERS — Tom O'Malley, Sept. 17, 1950, vs. Detroit
BY OPPONENT — Don Horn, Sept. 26, 1971, vs. Denver at Milw.

Five Interceptions Thrown, Individual
BY PACKERS — Brett Favre, Oct. 30, 2005, at Cincinnati
BY OPPONENT — Rich Gannon, Oct. 28, 1990, vs. Minnesota at Milw.

Four Interceptions Thrown, Individual
BY PACKERS — Brett Favre, Dec. 25, 2005, vs. Chicago
BY OPPONENT — Jay Cutler, Sept. 13, 2012, vs. Chicago

RECEIVING

10 or More Receptions, Individual
BY PACKERS — Donald Driver, Nov. 22, 2007, at Detroit (10 receptions)
BY OPPONENT — Reggie Wayne, Oct. 7, 2012, at Indianapolis (13 receptions)

200 Yards Receiving, IndividualBY PACKERS — Javon Walker, Sept. 26, 2004, at Indianapolis (200 yards)
BY OPPONENT — Reggie Wayne, Oct. 7, 2012, at Indianapolis (212 yards)

100 Yards Receiving, Individual
BY PACKERS — Jordy Nelson, Jan. 1, 2012, vs. Detroit (162 yards)
BY OPPONENT — Reggie Wayne, Oct. 7, 2012, at Indianapolis (212 yards)

<u>100 Yards Receiving, One Half, Individual</u>

BY PACKERS — James Jones, Oct. 9, 2011, at Atlanta (132 yards in second half)

BY OPPONENT — Reggie Wayne, Oct. 7, 2012, at Indianapolis (108 yards in second half)

Two 100-Yard Receivers

BY PACKERS — Greg Jennings (142 yards) and Jordy Nelson (124 yards), Dec. 26, 2010, vs. N.Y. Giants

BY OPPONENT — Calvin Johnson (244 yards) and Brandon Pettigrew (116), Jan. 1, 2012, vs. Detroit

Four Touchdown Receptions, Individual

BY PACKERS — Sterling Sharpe, Nov. 24, 1994, at Dallas (1, 36, 30, 5 yards) BY OPPONENT — Never

Three Touchdown Receptions, Individual
BY PACKERS — Jordy Nelson, Jan. 1, 2012, vs. Detroit (7, 36, 58 yards)
BY OPPONENT — Vincent Jackson, Nov. 6, 2011, at San Diego (23, 5, 29 yards)

Two Touchdown Receptions, Individual
BY PACKERS — James Jones, Oct. 7, 2012, at Indianapolis (6, 8 yards)
BY OPPONENT — Golden Tate, Sept. 24, 2012, at Seattle (41, 24 yards)

INTERCEPTIONS

Four Interceptions, Individual
BY PACKERS — Willie Buchanon, Sept. 24, 1978, at San Diego
BY OPPONENT — Never

<u>Three Interceptions, Individual</u>
BY PACKERS — Tom Flynn, Oct. 28, 1984, vs. Detroit
BY OPPONENT — Vencie Glenn, Dec. 27, 1992, at Minnesota

Two Interceptions, Individual

BY PACKERS — Tramon Williams, Sept. 13, 2012, vs. Chicago BY OPPONENT — Jason David, Nov. 24, 2008, at New Orleans

Interception Returned for Touchdown
BY PACKERS — Clay Matthews, Dec. 4, 2011, at N.Y. Giants (38 yards)
BY OPPONENT — Kyle Arrington, Dec. 19, 2010, at New England (36 yards)

TOUCHDOWNS

Five Touchdowns, Individual

BY PACKERS — Paul Hornung, Dec. 12, 1965, at Baltimore (2-, 9-, 3-yard runs; 50-, 65-yard receptions)
BY OPPONENT — Never

Four Touchdowns, Individual BY PACKERS — Dorsey Levens, Jan. 2, 2000, vs. Arizona (8-, 1-, 5-, 1-yard runs)

BY OPPONENT — DeAngelo Williams, Nov. 30, 2008, vs. Carolina (1-, 1-, 1-, 1-yard runs)

Three Touchdowns, Individual
BY PACKERS —Jordy Nelson, Jan. 1, 2012, vs. Detroit (7-, 36-, 58-yard receptions)

BY OPPONENT — Vincent Jackson, Nov. 6, 2011, at San Diego (23-, 5-, 29-yard receptions)

FIELD GOALS/PATs

Five Field Goals Made, Individual

BY PACKERS — Ryan Longwell, Sept. 24, 2000, at Arizona (38, 47, 48, 37, 22

yards) BY OPPONENT — Jason Hanson, Nov. 27, 2003, at Detroit (42, 28, 49, 46, 32 yards)

Four Field Goals Made, Individual

BY PACKERS — Mason Crosby, Dec. 11, 2011, vs. Oakland (34, 38, 49, 33

BY OPPONENT — Ryan Succop, Dec. 18, 2011, at Kansas City (19, 32, 46, 20 yards)

THE LAST TIME

60-Yard Field Goal

BY PACKERS — Never BY OPPONENT — David Akers, Sept. 9, 2012, vs. San Francisco (63 yards)

50-Yard Field Goal
 BY PACKERS — Mason Crosby, Sept. 13, 2012, vs. Chicago (54 yards)
 BY OPPONENT — Adam Vinatieri, Oct. 7, 2012, at Indianapolis (50 yards)

Blocked Field-Goal Attempt

BY PACKERS — Johnny Jolly, Sept. 27, 2009, at St. Louis (48-yard Josh Brown

BY OPPONENT — Jay Ratliff, Nov. 7, 2010, vs. Dallas (54-yard Mason Crosby attempt)

Two-Point Conversion
BY PACKERS — Jordy Nel – Jordy Nelson, Sept. 9, 2012, vs. San Francisco (pass from Aaron Rodgers)

BY OPPONENT — Donald Brown, Oct. 7, 2012, at Indianapolis (rush)

<u>Point After Touchdown Missed</u> BY PACKERS — Mason Crosby, Dec. 11, 2011, vs. Oakland (blocked, fifth attempt)

BY OPPONENT — John Kasay, Oct. 3, 2005, at Carolina (blocked, second attempt)

Blocked Point After Touchdown

BY PACKERS — Cullen Jenkins, Oct. 3, 2005, at Carolina (John Kasay, second

BY OPPONENT — Desmond Bryant, Dec. 11, 2011, vs. Oakland (Mason Crosby, fifth attempt)

PUNTING

70-Yard Punt
BY PACKERS — Tim Masthay, Dec. 18, 2011, at Kansas City (71 yards)
BY OPPONENT — Jon Ryan, Sept. 24, 2012, at Seattle (73 yards)

BY PACKERS — Tim Masthay, Sept. 9, 2012, vs. San Francisco (60 yards) BY OPPONENT — Jon Ryan, Sept. 24, 2012, at Seattle (66 yards)

Blocked Punt

BY PACKERS — Marcus Wilkins, Sept. 29, 2003, at Chicago (Brad Maynard,

BY OPPONENT — Geno Hayes, Nov. 8, 2009, at Tampa Bay (Jeremy Kapinos, punter)

10 Punts, Individual

BY PACKERS — Jon Ryan, Nov. 19, 2006, vs. New England (10 punts; 459 yards) BY OPPONENT — Chris Kluwe, Dec. 21, 2006, vs. Minnesota (10 punts; 434 yards)

No Punts
BY PACKERS — Dec. 17, 1989, at Chicago
BY OPPONENT — Nov. 22, 1981, at Tampa Bay

OTHER SPECIAL TEAMS

Kickoff Returned for Touchdown
BY PACKERS — Randall Cobb, Sept. 8, 2011, vs. New Orleans (108 yards)
BY OPPONENT — Jerry Azumah, Dec. 7, 2003, vs. Chicago (88 yards)

Punt Returned for Touchdown
BY PACKERS — Randall Cobb, Sept. 9, 2012, vs. San Francisco (75 yards)
BY OPPONENT — Darren Sproles, Sept. 8, 2011, vs. New Orleans (72 yards)

Blocked (Opponent) Field Goal Returned for Touchdown

BY PACKERS — Willie Buchanon, Dec. 17, 1972, at New Orleans (57 yards) BY OPPONENT — Shawn Springs, Nov. 1, 1999, vs. Seattle (61 yards)

Blocked Punt Returned for Touchdown

BY PACKERS — Tiger Greene, Dec. 2, 1990, at Minnesota (36 yards; Harry Newsome, punter)

BY OPPONENT — Ronde Barber, Nov. 8, 2009, at Tampa Bay (31 yards; Jeremy Kapinos, punter)

Recovered Own Onside Kick Attempt
BY PACKERS — Jordy Nelson, Oct. 2, 2011, vs. Denver (Mason Crosby, kicker)
BY OPPONENT — Darrell Stuckey, Nov. 6, 2011, at San Diego (Nick Novak,

OTHER DEFENSE

Shutout Posted
BY PACKERS — Oct. 31, 2010, at N.Y. Jets (9-0)
BY OPPONENT — Nov. 19, 2006, vs. New England (35-0)

Fumble Returned for Touchdown
BY PACKERS — Erik Walden, Dec. 11, 2011, vs. Oakland (5 yards)
BY OPPONENT — Jermaine Phillips, Sept. 28, 2008, at Tampa Bay (38 yards)

Safety Scored

BY PACKERS — Team, Jan. 3, 2010, at Arizona (Reggie Wells penalized for holding in the end zone)

BY OPPONENT — Rolando McClain, Dec. 11, 2011, vs. Oakland (Matt Flynn tackled)

Five Sacks, Individual

BY PACKERS — Vonnie Holliday, Dec. 22, 2002, vs. Buffalo BY OPPONENT — Antwan Odom, Sept. 20, 2009, vs. Cincinnati

Four Sacks, Individual
BY PACKERS — Kabeer Gbaja-Biamila, Jan. 2, 2005, at Chicago
BY OPPONENT — Chris Clemons, Sept. 24, 2012, at Seattle

Three Sacks, Individual
BY PACKERS — Clay Matthews, Sept. 13, 2012, vs. Chicago (3.5 sacks) BY OPPONENT — Chris Clemons, Sept. 24, 2012, at Seattle (4.0 sacks)

MISCELLANEOUS

No Penalties
BY PACKERS — Dec. 25, 2011, vs. Chicago
BY OPPONENT — Dec. 14, 1997, at Carolina

Game Without Touchdown
BY PACKERS — Dec. 12, 2010, at Detroit
BY OPPONENT — Oct. 16, 2011, vs. St. Louis

50 Points, Game
BY PACKERS — 52, Oct. 9, 2005, vs. New Orleans
BY OPPONENT — 51, Nov. 24, 2008, at New Orleans

40 Points, Game
BY PACKERS — 45, Jan. 1, 2012, vs. Detroit
BY OPPONENT — 41, Jan. 1, 2012, vs. Detroit

500 Yards Total Offense
BY PACKERS — 550, Jan. 1, 2012, vs. Detroit
BY OPPONENT — 575, Jan. 1, 2012, vs. Detroit

Green Bay 17, Denver 17, Sept. 20, 1987, at Milwaukee

GREEN BAY, Wis. — With the arrival of Randy Moss and a few other additions in the offseason, quarterback Alex Smith knew the San Francisco 49ers were serious about beefing up their passing game. And while the 49ers aren't going to stray completely from the defense and running game-based formula that got them to the NFC Championship game last season, Smith hoped he gave future opponents a few things to think about with his play in Sunday's 30-22 victory over the Green Bay

Smith was 20 of 26 for 211 yards with two touchdowns and no interceptions, spreading the ball around to six different receivers — including

Moss and fellow offseason addition Mario Manningham.

Smith got Moss involved early on, finding him wide open in the end zone for a 14-yard touchdown in the second quarter.

Things went so well for San Francisco that when David Akers tried a 63-yard field goal at the end of the first half, it bounced off the crossbar and Facing a Packers team that lost only once in the 2011 regular season was a tough opening road test, the 49ers were more than then kept going through the uprights to tie an NFL record.

Still, the most impressive part of Sunday's effort was on defense, where the 49ers smothered quarterback Aaron Rodgers and the Packers offense

The 49ers took a 16-point lead into the fourth quarter, then twice let Rodgers and the Packers cut the lead to 8. But the defense held firm on a for three quarters, then made one last stand to stop a late rally to seal the win.

potential game-tying drive in the final minutes.

get them back to the Super Bowl after coming up short in the playoffs last season.

Rodgers finished 30 of 44 for 303 yards with two touchdowns and an interception, but the Packers couldn't really move the ball before the fourth It was a harsh reality check for the Packers, who came into their opener with hopes that a rebuilt defense and improved running game could help

Rodgers also finished the game as the Packers' leading rusher, with new addition Cedric Benson gaining just 18 yards on nine carries.

OFFICIALS — Referee: David White (128); Umpire: Mike Hannon (44); Head Linesman: Ed Schmid (91); Line Judge: Greg Nowak (137); Side Judge: Barry Wilson (130); Field Judge: Rusty Spindel (105); Back Judge: Peter Shafer (94); Replay Official: Carl Madsen

STARTING LINEUPS

	fense	79 R.Pickett	B.Raji	C.Wilson	N.Perny	A.Hawk	D.Smith	C.Matthews	T.Williams	J.Bush	C.Woodson	M.Burnett
ers	۵	79	8	86	53	20	21	52	38	24	21	42
Green Bay Packers		핌	F	RDE	LOLB	BLB	MLB	ROLB	LCB	RCB	SS	S
Green	Offense	85 G.Jennings	M.Newhouse	T.Lang	J.Saturday	J.Sitton	B.Bulaga	J.Finley	J.Nelson	Ja.Jones	A.Rodgers	C. Benson
		82	75	70	63	71	75	88	87	83	12	33
		WR	L	Pe	ပ	RG	RT	世	WR	3WR	QB	BB
	fense	11 R.McDonald	4 J.Smith	5 A.Brooks	3 N.Bowman	2 P.Willis	9 Ald.Smith	2 C.Rogers	5 T.Brown	1 D.Whitner	8 D.Goldson	9 C.Culliver
Jers	Defense	91 R.McDonald	94 J.Smith	55 A.Brooks	53 N.Bowman	52 P.Willis	99 Ald.Smith	22 C.Rogers	25 T.Brown	31 D.Whitner	38 D.Goldson	29 C.Culliver
isco 49ers	Defense	LDT 91 R.McDonald	RDT 94 J.Smith	OLB 55 A.Brooks	ILB 53 N.Bowman	ILB 52 P.Willis	OLB 99 Ald.Smith	LCB 22 C.Rogers	RCB 25 T.Brown	SS 31 D.Whitner	FS 38 D.Goldson	3CB 29 C.Culliver
San Francisco 49ers	Offense Defense	5 M.Crabtree LDT 91 R.McDonald	74 J.Staley RDT 94 J.Smith	77 M.lupati OLB 55 A.Brooks	39 J.Goodwin ILB 53 N.Bowman	'5 A.Boone ILB 52 P.Willis	'6 A.Davis OLB 99 Ald.Smith	35 V.Davis LCB 22 C.Rogers	0 K.Williams RCB 25 T.Brown	1 A.Smith SS 31 D.Whitner	11 F.Gore FS 38 D.Goldson	9 B.Miller 3CB 29 C.Culliver
San Francisco 49ers	Offense Defense	15 M.Crabtree LDT 91 R.McDonald	74 J.Staley RDT 94 J.Smith	77 M.lupati OLB 55 A.Brooks	59 J.Goodwin ILB 53 N.Bowman	75 A.Boone ILB 52 P.Willis	76 A.Davis OLB 99 Ald.Smith	85 V.Davis LCB 22 C.Rogers	10 K.Williams RCB 25 T.Brown	11 A.Smith SS 31 D.Whitner	21 F.Gore FS 38 D.Goldson	49 B.Miller 3CB 29 C.Culliver

GREEN BAY SUBSTITUTIONS— K 2 M.Crosby, P 8 T.Masthay, WR 18 R.Cobb, S 22 J.McMillian, CB 29 C.Hayward, FB 30 J.Kuhn, RB 33 B.Saine, CB 37 S.Shields, S 43 M.Jennings, LB 49 R.Francois, LB 54 D.Moses, LB 55 T.Manning, LB 59 B.Jones, LS 61 B.Goode, C/G 62 E.Dierich-Smith, G/T 67 D.Bardagy, WR 80 D.Drver, TE 82 R.Taylor, TE 83 T.Crabtree, TE 84 D.Williams, DE 94 P.Merling, DE 99 J.Worthy, <u>DID NOT PLAY</u>— QB 6 G.Harrell, RB 20 A.Green. <u>INACTIVES</u>— WR 11 J.Boykin, S 28 S.Richardson, CB 31 D.House, CB 39 B. Ross, RB 44 J.Slarks, LB 57 J.Lattimore, DE 76 M.Daniels.

600
 Play Description (Extra Point) (Drive Info)
 Visite

 Akrst 40 4/2 Abrist 40 4/2 Ab **4** ≥ 12 FIELD GOALS (made () & missed) -|m0 (40) (43) (63) San Francisco 49ers Green Bay Packers Time 4:53 11:10 11:10 0:55 0:00 8:16 8:41 6:05 <u>*</u>-000000444 Team 49ers 49ers Packers 49ers 49ers Packers 49ers D. Akers

					GR	EEN	I BA	REEN BAY DEFE	EFE	ZS/	/E STATISTICS	(offic	ial)	_						
	5	Ø	틴	티	Sck	QBH	出	H	Int	ő		IJ	ام	티	H	Sck	BHI			II P
A.Hawk	12	2	-	17	1 17 0-0	0	0	0 0 0	0-0	0	C.Woodson	က	0	-	က	1.5-5.5	2	-	0	9-0
D.Smith	6	0	0	6	9	0	0	0	0-0	0	P.Merling	0	က	0	က		0			0-0
N.Perry	7	2	0	6	0-0	2	0	0	0-0	0	B.Raji	-	-	0	2		0			9
M.Burnett	2 4	4	0	9	0-0	0	0	0	0-0	0	R.Pickett	0	7	0	2		0	0	0	9
J.Bush	4	-	0	2	0-0	-	0	0	0-0	0	J.McMillian	-	0	0	-		0	0	0	9
T.Williams	4	0	0	4	0-0	0	0	0	0-0	0	S.Shields	-	0	0	-		0	0	0	9-0
C.Matthews	က	_	က	4	25-145	2	0	0	0-0	0	D.Moses	0	-	0	-		0	0	0	0-0
C.Wilson	က	_	0	4	0-0	0	0	0	0-0	0	J.Worthy	0 1 0	-	0	-	1 0-0	0	0	0	9
											Totals	20	52	2	75		10	_	0	2

<u>a</u>00000000

	Sal	n Franc	San Francisco 49ers	ers					ຮັ້	een Ba	Green Bay Packers	ers			
RUSHING		ATT	YDS	AVG	r P	'n	2	RUSHING	•	ATT	YDS	AVG	១	2	
F.Gore		16	112	7.0	23	Ħ	-	A.Rodgers		2	27	5.4	6	0	
K.Hunter		6	41	4.6		∞	0	C.Benson		6	18	2.0	4	0	
C.Kaepernick		_	17	17.0	-	7	0								
A.Smith		2	13	2.6		2	0								
K.Williams		-	က	3.0	.,	က	0								
Total		32	186	5.8	23t	Ħ	-	Total		4	45	3.2	6	0	
TA SUINCE	MTT CM	SUV PNS	SKVD	£	ď	2		TA	AT C	o v	מאס אמס מאס	F	2	4	
2		3 3			3 8	•				1 2 2 2 2 2 2 2 2 2 2 2 2 2 2 2 2 2 2 2		٠ و	7 9		
=	07			V 0	200		0.0	igers	† :				5 6	5.0 5.0	
l otal	0	70 211		7	52	0	0.021	l Otal	44	30 303	3/24	7	49	93.3	
PASS RECEIVING	(5	٩ ا	YDS	AVG.	25	(5.0	<u>و</u>	PASS RECEIVING		9	YDS	AVG	ŋ;	ር	
R.Moss		- 4	47	- - -	νĸ		o -	L Finley		۸ a	74	9.0	<u> </u>	> -	
M.Manningham		4	59	7.3	-	_	0	J.Nelson		2	64	12.8	28	0	
V.Davis R.Miller		m - -	443 5	14.3 0.5	~ ~	വര		G.Jennings		Z 4	8 8	9.00	0 0	0-	
F.Gore			2-	200	- '	· -	00	da.dolles		+	5	5.03	r t	-	
Total		20	211	10.6	23	59	2	Total		30	303	10.1	49	2	
INTERCEPTIONS N Bowman		8 -	YDS	AVG 11.0	2 =	(5 -	٥	INTERCEPTIONS		9	YDS	AVG	LG	D	
Total		-	-	11.0	=	_	0	Total		0	0	0.0	0	0	
PUNTING	NO Y	YDS A	AVG	NET	€	IN20	re	PUNTING	NO YI	YDS A	AVG	NET TI	TB IN20	ГG	
A.Lee	2	256 5	51.2	35.2	0	က	61	T.Masthay	6 2		48.2	41.5	1	09	
Total				35.2	0	က	61	Total		289 4	8.2	41.5	1	09	
PUNT RETURNS	9	YDS	AVG	ű.		ار ا	2	PUNT RETURNS	9	YDS	AVG	5	LG	Ð	
K.Williams	-	20	20.0	က		20	0	R.Cobb	က	80	26.7		75t	-	
(ont of bounds)		0 0	0.0		_	0	0 (
(Tback)		0 6	0.0	0 0		ې د	0 0	400	c	G	Č		76+	•	
SIIIIN	-	70	70.0		_	20	>	Returns	2	8	7.07	7	16/	-	
KICK RETURNS	9	YDS	AVG	ш	_	ଦ୍ର	₽	ETURNS	9	YDS	AVG	ŭ.	ГG	2	
K.Hunter	-	3	31.0	0	_	<u>ج</u>	0	R.Cobb	က	73	24.3	0	28	0	
(t'back)	က	0	0.0			0	0								
Returns	-	3	31.0			31	0	Returns	က	73	24.3	0	28	0	
		Own		aaO	g		tno		Own	_		O		Ö	
	ımLos	Fum Lost Rec Yds	F	出	Rec Yds			ES .	m Los	Fum Lost Rec Yds	ds TD	FF Rec	Yds	TDBds	
M.Manningham	-	0	0	0	0	0	-	R.Cobb C.Woodson	-0	- 0	00	o -	00	00	
Total	-	0 0	0 0	0	0	0 0	-	Total	-	-	0	-	0	0 0	

Visitor	Home :	Visitor	Home
49ers P	Packers	49ers	Packers
TOTAL FIRST DOWNS22	21	FGs - PATs had blocked	
By Rushing	2	Net Punting Average35.2	2 41.5
By Passing13	16	TOTAL RETURN YARDS (not inc. kickoffs) 31	80
By Penalty 3		No. and Yards Punt Returns1-20	
THIRD-DOWN EFFICIENCY2-9-22% 6-	6-13-46%	No. and Yards Kickoff Returns1-31	3-73
FOURTH-DOWN EFFICIENCY0-0-0-0%	0-1-0%	No. and Yards Interception Returns1-11	
TOTAL NET YARDS377	324	PENALTIES Number and Yards8-66	10-77
Total Offensive Plays62	19	FUMBLES Number and Lost1-0	1-0
Average gain per offensive play6.1	5.3	TOUCHDOWNS	3
NET YARDS RUSHING186	45	Rushing	0
Total Rushing Plays32	14	Passing	2
Average gain per rushing play5.8	3.2	Returns	-
Tackles for a loss-number and yards0-0	0-0	EXTRA POINTS Made-Attempts3-3	3-3
NET YARDS PASSING191	279	Kicking Made-Attempts	3 2-2
Times thrown - yards lost att. to pass 4-20	3-24	Passing Made-Attempts0-0	1-1
Gross yards passing211	303	FIELD GOALS Made-Attempts3-3	0-0
PASS ATT-COMP-INT26-20-0	44-30-1	RED-ZONE EFFICIENCY 2-2-100	2-2-100% 2-2-100%
Average gain per pass play6.4	5.9	GOAL-TO-GO EFFICIENCY1-1-100	. 1-1-100% 1-1-100%
KICKOFFS Number-In EZ-Touchbacks6-5-3	4-4-3	SAFETIES	0
PUNTS Number and Average5-51.2	6-48.2	FINAL SCORE) 22
Had Blocked0	0	TIME OF POSSESSION33:00	27:00

GREEN BAY, Wis. — The Green Bay Packers rattled and robbed Jay Cutler while Aaron Rodgers and Co. sputtered at times against the stout **GREEN BAY 23, CHICAGO 10**

Chicago Bears defense.

So with all those stars on the field for the NFL's most storied rivalry, the biggest play of the day was a gutsy call for a perfectly executed fake field With the Packers facing a 4th and 26 from the Chicago 27 and lined up for a field goal late in the second quarter, punter Tim Masthay flipped the goal in Green Bay's 23-10 victory at Lambeau Field on Thursday.

ball to backup tight end Tom Crabtree, who streaked into the end zone.

The Packers' defense did the rest.

Cutler threw four interceptions, including a pair to Tramon Williams. Facing a fierce pass rush all night, Cutler was sacked seven times, including 3.5 for Clay Matthews. New Bears wide receiver Brandon Marshall was held to two catches for 24 yards.

It was an impressive rebound for the Packers from an unsettling season-opening loss to San Francisco.

Thursday's game was a huge step backward for the Bears, who were filled with confidence after steamrolling Indianapolis in their opener

Rodgers finished the game 22 of 32 for 219 yards with a touchdown and an interception.

The touchdown went to Donald Driver, who barely played in the loss to San Francisco.

He Bears running back Matt Forte provided much of what little offense the Bears could muster before leaving the game in the third quarter. appeared to twist his right ankle while being tackled by Charles Woodson. Matthews and the Packers kept turning up the heat.

Cutter threw a late touchdown to Kellen Davis, cutting the lead to 23-10 with 6:49 remaining. But the Bears couldn't mount a comeback as

Marshall missed a huge opportunity early in the third, when Cutler found him streaking wide open in the end zone -- but the wide receiver couldn't haul it in, and the Bears had to settle for a 45-yard field goal by Robbie Gould that cut the lead to 13-3.

OFFICIALS — Referee: Gerald Wright (133); Umpire: Steve Sadowski (90); Head Linesman: Michael Wilmoth (129); Line Judge: Alvin Thomas (118); Side Judge: Guy Trawick (120); Field Judge: George Trout (122); Back Judge: Aaron Schrein (98); Replay Official: Earnie Frantz

C.Matthews C.Woodson Defense 79 R.Pickett 90 B.Raji 99 J.Worthy 53 N.Perry T.Williams S.Shields M.Burnett A.Hawk D.Smith 79 99 99 99 99 51 51 52 33 42 **Green Bay Packers** J.Jones T.Crabtree M.Newhouse T.Lang J.Saturday J.Sitton J.Finley J.Nelson A.Rodgers Offense B.Bulaga 89 83 74 70 71 75 88 87 32 STARTING LINEUPS Defense
71 I.Idonije
69 H.Melton
7 S.Paea T.Jennings C.Tillman J.Peppers L.Briggs B.Urlacher N.Roach M.Wright C.Conte 71 69 92 92 90 55 53 21 47 Chicago Bears LE DOT NAT RE WALB SLB LCB RCB SS SS Offense
15 B.Marshall
89 M.Spaeth
73 J.Webb
67 C.Spencer
68 R.Garza
60 L.Louis
72 G.Carimi
87 K.Davis
87 K.Davis
83 D.Hesster
6 J.Cuttler
22 M.Forté

GREEN BAY SUBSTITUTIONS — K 2 M.Crosby, P 8 T.Masthay, WR 18 R.Cobb, RB 20 A.Green, S 22 J.McMillian, CB 24 J.Bush, CB 29 C.Hayward, FB 30 J.Kuhn, RB 33 B.Saine, S 43 M.Jennings, LB 49 R.Francois, LB 54 D.Moses, LB 57 J.Lattimore, LB 59 B.Jones, LS 61 B.Goode, Close, S.C. Ebertch-Schmith, Gr7 67 D.Barckay, DE 78 M.Daniels, WR 80 D.Driver, TE 82 R.Taylor, TE 84 D.Williams, LB 93 E.Walden, DE 94 P.Merling, DD NOT PLAY — QB 6 G.Harrell, INACTIVES — WR 11 J.Boykin, S 28 S.Richardson, CB 31 D.House, RB 44 J.Starks, LB 56 T.Manning, WR 85 G.Jennings, DE 98 C.Wilson.

™0 €

⊕|∞○∞∞∞∞∞

	Tota 10 23	Home 3 3 10 10 10 23 23	P	_	.,	0-0	_	_	_		80
	Н	푀			<u>+</u>	9	0	9	9	0-0	4-38
	000	Visitor 0 0 0 0 0 0 0 0 0 0 0 0 0 0 0 0 0 0 0	H		0	0	0	0	0	0	0
(48) (35) (54)		Visitor 0 0 0 0 0 0 0 0 0 0 0 0 0 0 0 0 0 0 0	QBH FF	0	0	0	0	0	0	0	0
18) (3	4 ⊩0			0	0	-	0	2	-	0	15
2)	,-		Sck	0-0	9	0-0	0-0	7	9	0-0	7-52
			Ħ	က	က	က	2	-	-	-	99
	m ∞ O		트	0	0	0	0	0	0	0	6
		cial	V	0	2	က	-	0	-	-	25
	u lo €	(offi	5	က	-	0	_	_	0	0	4
FIELD GOALS (made () & missed) M.Crosby	- 00	Play Description (Extra Point) (Drive Info) M.Crostby 48 yd. Fleid Goal (10-50, 4:39) M.Crostby 59 yd. Fleid Goal (10-50, 4:39) M.Crostby 59 yd. Fleid Goal (15-51, 1:07) M.Crostby 59 yd. Fleid Goal (15-51, 1:07) M.Crostby 59 yd. Fleid Goal (15-52, 51; 1) M.Crostby 59 yd. Fleid Goal (16-21, 3:22) D.Driver 26 yd. Fleid Goal (16-21, 3:22) M.Crostby 64 yd. Fleid M.Crostby 64 yd. Fleid M.Crostby 64 yd. Fleid M.Crostby 64 yd. Fleid M.Crostby 64 yd. Fle		C.Hayward	J.McMillian	R.Pickett	P.Merling	M.Daniels	D.Moses	S.Shields	Totals
n.S.		(Driv 4:39) hay (P :07) :11) :22) :22) :22) :3 (M.	O.	0	-	2	-	0	0	0	0
30AI		Play Description (Extra Point) (Dri M.Crosby 48 yd. Fleld Goal (10-50, 4:39) Crostnee 27 yd. Lass from T. Masthay (10-50, 4:31) M.Crosby 35 yd. Fleld Goal (13-53, 1:10). A. Sould 49, dv. Fleld Goal (13-55, 5:11). M.Crosby 54 yd. Fleld Goal (13-52, 5:11). D. Divier 26 yd. pass from A.Rodgers (M.K. Davis 21 yd. pass from J.Cutler (R. Goal GREEN BAY DEFENSI).	Int PD	0-0	0-0	0-0	1-0	0-0	0-0	0-0	0-0
Ö		tra P Dal (1 Dal (6 Dal (6) Dal (73 Dal (7) Dal (7)	H	0	0	0	0	0	0	0	0
븬		eld Geeld Ge	Ш	0	0	0	0	0	0	0	0
		ption yd. Fi yd. Fiel d. Pas f. pas	QBH	-	2	-	0	-	2	-	0
		escri 3y 48 3y 48 3y 35 145 y 3y 54 21 yc	Sck QBH FF	1-13	3.5-29	0-0	0-0	0-0	5 0.5-5	4	0-0
(45)	kers	ay D Crost Crost Gould Crost Driver Davis	Ħ	10	7	9	2	2	2	2	2
	Chicago Bears Green Bay Packers	☑ ≅≒≅≅≅⊙⊼	틴	-	4	0	0	-	-	-	-
	ago l an Ba	Time 12:56 1:50 0:00 8:49 11:17 6:49	۷	4	-	2	-	2	2	2	က
	Chic	200000444	5	9	9	4	4	က	က	က	2
R.Gould	VISITOR: HOME:	Team Packers Packers Packers Bears Packers Packers Packers Bears		D.Smith	C.Matthews	M.Burnett	C.Woodson	A.Hawk	E.Walden	J.Worthy	B.Raji

1	SHING	Ā Ģ	cago .	Chicago Bears	AVG	_	2	5	RUSHING	g	reen I	Green Bay Packers ATT YDS A	ackers	s AVG	FG		2
Company Comp	i	14		54	0		; «	-	C Benson		20	· «		4	7		· -
1 12 12 12 12 12 12 12				5 25	2.4		0 00	0 0	B Cohh		3 -			28.0	28		0 0
Control of the cont							5		2000		- c	1		0 -	3 c		0 0
ABOUT STATE STATE ABOUT STATE ST				2 0	0.4		2 0	- c	A.Gleell		4 0		V 1	- c	٧ ٦		0
Cart CMP VDS SKYO TD LG IN RT PASSING ATT CMP		_		?	-3.0		5		J.Kunn		7 (0.5	- (0 (
Columb C									A.Rodgers		n	'	٩	-5.0	7-		0
G ATT CMP VDS SKVP TD LG IN HT PASSING ATT CMP VDS SKVP TD LG IN HT CMP VDS AVG LG IN HT CMP VDS		23		94	4.1		12	0	Total		28	10	90	3.8	28		0
The color of the		_		SKYD	-	១	Z	F			MP Y		C/V	<u> </u>	ଦ୍ର	۰ ≥	F.
The color of the	27	÷	126	7/52		22	4	28.2	A.Rodgers	32	55		5/31	-	56t	~	5.3
The color of the									T.Masthay	-			0/0		27t	0 15	8.3
FEPTIONS NO YDS AVG LG TD PASS RECEIVING NO YDS AVG LG TD C Benson A A A A A A A A A	27	=	126	7/52	-	22	4	28.2	Total	33			5/31			_	8.8
1	RECEIVING	Š.		SQ	AVG.	_	១ខ្ល	E,	PASS RECEIVIN	<u>ত</u>	8	ď,	-	AVG.	១		٦ و
The color of the	=	4 c		9 6	22.5		77.	00	J.Nelson		9 4	(4 n	0.4.0	72		0
The color of the	##	10		7.5	10.0		+ -	00	C.Delison		4 4	.) (\	2 %	0 0	- 4		00
1	:	1-		21	21.0		21t		J.Kuhn		က	100		7.7	19		0
1	>	_		7	7.0		7	0	J.Jones		2			-0.5	4		0
11 126 115 22 1 1 126 115 22 1 1 126 115 22 1 1 126 115 22 1 1 126 115 22 1 1 126 115 22 1 1 126 115 22 1 1 126 115 22 1 1 1 1 1 1 1 1	æ	_		4	4.0		4	0	T.Crabtree		-	~ (27.0	271		-
1									D.Driver B.Cohh			.40		20.0	261		
11 126 11.5 22 1 Total									D.Williams			7		0.09	9		00
NO VDS AVG LG TD INTERCEPTIONS NO VDS AVG LG LG TD TWINIBAR 2 38 19.0 39 19.0 39 39 39 39 39 39 39 3		Ξ		126	11.5		22	_	Total		23	24		10.7	27		2
1 20 200 20 1.Williams 2 38 19.0 38 19.0 38 19.0 38 19.0 38 19.0 38 19.0 38 19.0 38 19.0 38 19.0 38 19.0 39 39 39 39 39 39 39 3	CEPTIONS	9		'DS	AVG	_	ار ار	Ð	INTERCEPTION	s	9	2		AVG	5		2
Company Comp	sbı	_		20	20.0		50	0	T.Williams		2	(.,		19.0	38		0
Mo VDS AVG NET TB IN20 LG									C.Woodson		-		0	0.0	0		0
1 20 20.0 20 0 10tal 4 38 9.5 38 10tal 20 20 0 20 20 30 30 30									J.McMillian		-		0	0.0	0		0
NO VDS AVG NET TB IN20 LG FUNTING NO VDS AVG NET TB IN20 LG E81 468 40.8 1 54 TMasthay 5 238 47.6 42.0 1 3 3		_		20	20.0		20	0	Total		4	ر.,	38	9.2	38		0
Column C	(5			_	<u>u</u>	В	N20	PC		-	'DS	AVG	_	⊢	B N2	0	re Pe
Color Colo					10.8	-	-	54	T.Masthay		238	47.6		0.	_	က	22
Column C			46		40.8	-	-	54	Total	2	238	47.6	45	0.	_	က	22
Comparison	ETURNS		S	AVG	ĭ		Ľ	2	PUNT RETURNS	9	Ž		١٧G	ပ္	S	, R	욘
Schieds	10	2	œ	4.0		_	7	0	R.Cobb	-	_	. 9	16.0	က	16		0
1	(spunoq	-	0	0.0	_	0	0	0	S.Shields	-		0	0.0	0	_	_	0
URNS NO VDS AVG FC LG TD KICK RETURNS NO VDS AVG FC LG TD CLG TD CLG TD CLG TD CLG TD AVG FC LG		-	0	0.0	_	0	0	0	(ťback)	-		0	0.0	0	_	_	0
NO VDS AVG FC LG TD KICK RETURNS NO VDS AVG FC LG LG		2	œ	4.0	•	_	7	0	Returns	2	_	9	8.0	က	16	.0	0
2 57 28.5 0 38 0 R.Cobb 1 21 21.0 0 21 3 0 0.0 0 0 0 Returns 1 21 21.0 0 21 2 57 28.5 0 38 0 Returns 1 21 21.0 0 0			SQ	AVG	_		Ę	2	KICK RETURNS		Ϋ́		NG.	5	2	(5	٩
3 0 0.0 0 0 0 0 0 0 0	J.	2	22	28.5		0	38	0	R.Cobb		2		21.0	0	2	_	0
Own Opp Out Februral Fumbles Fum Lost Rec Yds TD FRec Yds TD Bds FUMBLES Fum Lost Rec Yds TD FRec YD FREC		33	С	0.0			С	0	(t'hack)	0			0 0	C	_		C
Own Opp Own Opp FumLost Rec Yds TD Bds FUMBLES FumLost Rec Yds TD FF		2	57	28.5			38	0	Returns	ı —	2		21.0	0	5	. –	0
FumLost Rec Yds TD FF Rec Yds TD Bds FUMBLES FumLost Rec Yds TD FF Rec Yds TO FF Rec		б	u w		ō	d		Ont			ŏ	_		ō		Ī	ort
	_	Lost R	ود ر		ዙ -	-	_	D Bds	S		st Re(Yds	<u> </u> 으	₽ Ş	SbY o	בַ כ	sds C
0 0 0 1 1 1 0 0 0	5	•	>	•	-	-	-		J. Finley		- -		0	o		0 0	0 0
	0	0	0	0 0	-	_	-	0 0	Total	. 2		0	0	0	0	0	0

Visitor Home	Visitor	Home
Bears Packers	Bears	Packers
TOTAL FIRST DOWNS11 19	FGs - PATs had blocked0-0	0-0
By Rushing	S : Net Punting Average40.8	42.0
By Passing7 11	1 : TOTAL RETURN YARDS (not inc. kickoffs) 28	54
By Penalty 1 2	2 No. and Yards Punt Returns	2-16
THIRD-DOWN EFFICIENCY 5-15-33% 4-14-29%	No. and Yards Kickoff Returns2-57	1-21
FOURTH-DOWN EFFICIENCY	No. and Yards Interception Returns1-20	4-38
TOTAL NET YARDS168 321	PENALTIES Number and Yards	4-54
Total Offensive Plays57 66	5 : FUMBLES Number and Lost	2-1
Average gain per offensive play2.9	TOUCHDOWNS	2
NET YARDS RUSHING 94 106	3 : Rushing0	0
Total Rushing Plays23	3 : Passing1	2
Average gain per rushing play4.1		0
Tackles for a loss-number and yards3-6	EXTRA POINTS Made-Attempts1-1	2-5
NET YARDS PASSING74 215	5 Kicking Made-Attempts1-1	2-2
Times thrown - yards lost att. to pass 7-52 5-31	: FIELD GOALS Made-Attempts1-1	3-3
Gross yards passing126	S RED-ZONE EFFICIENCY	1-3-33%
PASS ATT-COMP-INT	GOAL-TO-GO EFFICIENCY0-0-0%	%0-0-0
Average gain per pass play2.2 5.7	7 SAFETIES 0	0
KICKOFFS Number-In EZ-Touchbacks 3-3-2 5-4-3	3 FINAL SCORE	23
PUNTS Number and Average6-46.8 5-47.6	: TIME OF POSSESSION	32:11
Had Blocked0		

000000

2

2-38

0

0

0 9

4

0 0

4

T.Williams

SEATTLE — M.D. Jennings was convinced he had the ball pinned to his chest the entire time and would be awarded an interception to cap Green Bay's comeback victory.

SEATTLE 14, GREEN BAY 12

A crew of replacement officials had other views — the ones that counted

The result is a bizarre ending that gave the Seattle Seahawks a 14-12 victory Monday night that capped a tough weekend for the replacement refs. Russell Wilson threw a disputed 24-yard touchdown pass to Golden Tate on the final play of the game, a game that finally ended 10 minutes later when both teams were brought back on the field for the extra point. Wilson scrambled from the pocket and threw to the corner of the end zone as the clock expired. Tate shoved Green Bay's Sam Shields out of the way, then wrestled with Jennings for possession. It was ruled on the field as a touchdown and after a lengthy review, referee Wayne Elliott came out from under the hood and announced "the ruling on the field stands" and CenturyLink Field erupted in celebration.

The Packers shook off a disastrous first half when Aaron Rodgers was sacked eight times and completely controlled possession in the final 30 minutes. Green Bay ran 41 offensive plays in the second half, got field goals of 29 and 40 yards from Mason Crosby and Cedric Benson's 1-yard TD run with 8:44 left to take a 12-7 lead.

Rodgers converted three third-down conversions on the Packers' touchdown drive to take the lead. He hit Jermichael Finley for 14 yards on third-and-10 at the start of the drive deep in the Packers end. He followed with a third-and-10 completion to James Jones for 13 yards, getting rid Rodgers finished 26 of 39 for 223 yards and no turnovers.

first down. On third down, Rodgers rolled out and attempted to run, but was stopped short by inches. McCarthy challenged the spot and the call was reversed on the challenge with Rodgers given the first lead with 8:44 left. Green Bay appeared to take the lead on an 11-yard TD pass to Greg Jennings, but he stepped out before reaching the end zone and was short of the of the ball before the blitz arrived.

Seattle (2-1) won its second straight, while Green Bay (1-2) and saw its streak of wins in six straight road openers snapped.

OFFICIALS — Referee: Wayne Elliott (28); Umpire: Marc Harrod (46); Head Linesman: Mike Peek (77); Line Judge: Tommy Keeling (59); Side Judge: Lance Easley (26); Field Judge: Richard Simmons (102); Back Judge: Derrick Rhone-Dunn (84); Replay Official: Howard Slavin

STARTING LINEUPS

Seattle Seahawks		EDT (RDT (M.Unger RDE (J.Moffitt 0LB	OLB (Z.Miller 3CB 2	G.Tate LCB 2	RCB	SS	٢
			97								
ckers	LDE 79 R.Pickett										
Green Bay Pac	85 G.Jennings LD										
	WR	L	FG	ပ	<u>R</u>	FT	世	WR	3WR	OB B	OO

GREEN BAY SUBSTITUTIONS — K 2 M.Crosby, P 8 T.Masthay, WR 18 R.Cobb, S 22 J.McMillan, CB 24 J.Bush, CB 29 C.Hayward, FB 30 J.Kuhn, RB 33 B.Saine, S 43 M.Jennings, LB 49 R.Francois, LB 54 D.Moses, LB 59 B.Jones, LS 61 B.Goode, C/G 62 E.Dietrich-Smith, G/T 67 D.Bardes, DF 78 M.Daniels, WR 80 D.Driver, TE 82 R.Taylor, TE 84 D.Willams, LB 93 E.Walden, DE 94 P.Merling, DE 99 J.Worthy. DDD NOT PLAY — OB 66 J.Harrell, RB 20 A.Green. INACTIVES — WR 11 J.Boykin, S 28 S.Richardson, CB 31 D.House, RB 44 J.Starks, LB 56 T.Manning, LB 57 J.Lattimore, TE 83 T.Crabtree.

		Total 12 14	Home 7 7 7 7 14
		L 000	Visitor 0 0 0 0 0 0 0 0 0 0 0 0 0 0 0 0 0 0 0
		4 6	
		m 100	Visitor Info) 1auschka kick, (5-73, 3:02). 56 66 1 6.02). 1 6.02 1 auschka kick) (6-46, 0:46).
_	•	⊘ 0 ≻	.02)
& missed		- 00	ck) (5-73, 3:
FIELD GOALS (made () & missed)			Visitorine Info) Visitorine Info) Visitorine Kick (5-73, 3:02) 0 0 0 4:36) 4:36) 6-81, 60(2) 12 S. Hausshika kick (6-46, 0.46)
D GOALS			(a Point) (Driving (b) (b) (a) (b) (c) (c) (c) (c) (c) (c) (c) (c) (c) (c
			cription (Extra P. Will 29 yd. pass from R. Will 29 yd. Field Goal (1 40 yd. Field Goal (1) yd. run (pass falle yd. pass from R. Will yd. pass from R. Will
	(29) (40)	Packers ahawks	Play Description (Extra Point) (Drive Info) G Tale 41 Vd. pass from R Wilson (S. Hauschka ki M. Crosby 29 Vd. Field Goal (13-70, 65.2) C. Benson 40 Vd. Field Goal (14-66, 436) C. Benson 1 Vd. run (pass Raled) (16-81, 60.2) i.e. 71 pass from R. Wilson (S. Hauschka ki) Co. 20 Pass from R. Wilson (S. Hauschka ki)
		Green Bay Packers Seattle Seahawks	Otr Time 2 6:22 3 8:07 3 1:14 4 8:44 4 0:00
	M.Crosby	VISITOR: HOME:	Team Seahawks Packers Packers Packers Seahawks

					GR	EEN	BA	ΛD	EFE	NSIN	GREEN BAY DEFENSIVE STATISTICS (official)	S (offic	<u>ia</u>								
	5	۷	Ē	빍	쑹	QBH	出	Æ	ī	인		UT A TFLTT Sck G	⋖	딘		Sck	QBH	出	뜐	ᆵ	6
R.Pickett	4 6 0 10 (9	0	10	2	1	0	0	0-0	0	S.Shields	4	0	0	4	0-0	0 0	0	0	5	- 2
A.Hawk	00	0	0	00	2	0	0	0		0	C.Wilson	2	2	0	4	0-0	0	0	0	5	0
N.Perry	2	9	-	00	19	-	0	0		0	M.Burnett	0	4	0	4	0-0	0	0	0	5	0
E.Walden	4	က	0	7	2	က	0	0		0	J.McMillian	2	0	0	2	0-0	0	0	0	9	-
D.Smith	2	-	-	9	2	0	0	0		0	T.Williams	-	-	0	2	0-0	0	0	0	9	0
C.Matthews	4	2	0	9	2	က	0	0		0	C.Hayward	-	0	0	_	0-0	0	0	0	5	-
B.Raji	2	4	0	9	2	0	0	0		0	P.Merling	-	0	0	_	0-0	0	0	0	5	0
C.Woodson	2	က	0	2	2	0	0	0	0-0	2	J.Worthy	0	-	0	_	0-0	0	0	0	5	0
											Totals	42	33	7	75 1	-19	œ	0	0	9	9

	g.	Green Bay Packers	y Pac	kers						Seattle Seahawks	Seah	awks				
RUSHING	⋖	T !	YDS	⋖	_	ت ت	2	RUSHING		AT	YDS		AVG	Ĺ	ن ق	2
C.Benson P.Cobb		17	45	20.0		ත ද		M.Lynch		52	σ ÷	8 °	ල ල ල	•	တင္	0 0
A.Rodgers		- 6	17	8.5		16	00	L.Washington		o —	2 ₩		11.0		- 1 -	00
J.Kuhn Total		7	84 2	4.0		5 S	0 -	Total		59	127	7	4.4	-	12	0
PASSING ATT A.Rodgers 39 Total 39	-	CMP YDS 26 223 26 223	SK/YD 8/39 8/39	75 TD	ع ع 2 ع ع 2	≧ ° °	RT 81.5 81.5	PASSING P R.Wilson Total	ATT C	CMP YDS 10 130 10 130		SKYD 1/19	2 2	LG	Z 0 0	RT 99.3 99.3
PASS RECEIVING GJennings JJones JFinley CBenson JKulm JNelson D.Williams F.Oobb	_	N O 000448010	708 35 35 55 60 19 11 223	A 8.7.1.0.0.0.1.0.0.0.0.0.0.0.0.0.0.0.0.0.0		2 £4£80££±£	P	PASS RECEIVING GTate GTAN STRUCE CMARTIN AMCON B Obomanu M.Lynch Total	ā	S ∞ ∨ − − − − − 0 −	VDS 688 688 172 222 170 99 88 8 8 8 1730 130		AVG 222.7 222.0 10.0 10.0 8.0 1.0 13.0	1 4 64 4	77.7 41.7 10.8 10.8 1.7 1.8 1.8 1.8 1.8 1.8 1.8 1.8 1.8 1.8 1.8	E 20000000 2
INTERCEPTIONS Total	_	Q °	YDS 0	AVG 0.0		0 <mark>د</mark>	D 0	INTERCEPTIONS Total	S	9 °	YDS 0		AVG 0.0	٦	5 0	₽°
PUNTING NO T.Masthay 6 Total 6		YDS A 267 4 267 4	AVG 44.5 44.5	NET 43.7 43.7	8 000	33 33	LG 55	PUNTING J.Ryan Total	9 9 9	309 309 309	AVG 51.5 51.5	NET 49.5 49.5		≗ •	3 3 3 3 3 3 3 3 3 3 3 3 3 3 3 3 3 3 3	LG 73
PUNT RETURNS N R.Cobb (downed) Returns	8 ~ - ~	YDS 12 0 12	A 2 2 4	AVG 4.0 0.0 4.0	2002	5 000	£ ° ° °	PUNT RETURNS L.Washington (downed) Returns	8 2 2 2 2 2 2 3 4 4 4 4 4 4 4 4 4 4 4 4 4	Ϋ́		AVG 2.5 0.0 2.5	5 0 0 2	_	5 909	P 0 0 0
KICK RETURNS N R.Cobb (t'back) Returns	<u> </u>	YDS 23 0 23 23	•	AVG F 23.0 0.0 23.0	<u>0</u> 000	23 0 23 23 23 23 23 23 23 23 23 23 23 23 23	£ 000	KICK RETURNS L.Washington (t'back) Returns	8 2 2 2 8	YDS 42 0	,	AVG 21.0 0.0 21.0	D 000		27 0 27 27 0 12	₽°°°
FUMBLES Fum R.Cobb 1 C.Benson 1 J.Saturday 0 Total 2	Lost 0 0 0 0 0 0 0 0 0 0 0 0 0 0 0 0 0 0 0	Own Fum Lost Rec Yds 1 0 1 0 1 0 0 0 2 0 2 0		E 0000	Opp Rec 0	F 8b 7	Out 0 0 0 0 0 0 0 0 0 0 0 0 0 0 0 0 0 0 0	FUMBLES F E.Thomas Total	um Lo	Own Fum Lost Rec Yds 0 0 0 0 0 0 0 0 0 0 0	xds 0	5 0	Opp FF Rec		Vds TD 0 0	Out 1D Bds 0 0

Visitor Home	: Visitor	Home
Packers Seahawks	Packers Seahawks	eahawks
TOTAL FIRST DOWNS	: FGs - PATs had blocked0-0	0-0
By Rushing 6	Net Punting Average43.7	49.5
By Passing	: TOTAL RETURN YARDS (not inc. kickoffs) 12	2
By Penalty 5 4	No. and Yards Punt Returns	2-2
THIRD-DOWN EFFICIENCY 7-15-47% 2-11-18%	No. and Yards Kickoff Returns1-23	2-42
FOURTH-DOWN EFFICIENCY0-0-0% 2-3-67%	. No. and Yards Interception Returns0-0	0-0
TOTAL NET YARDS	PENALTIES Number and Yards10-127	14-118
Total Offensive Plays 68 51	: FUMBLES Number and Lost2-0	0-0
Average gain per offensive play 3.9 4.7	TOUCHDOWNS	2
NET YARDS RUSHING 84 127	. Rushing1	0
Total Rushing Plays	. Passing	2
Average gain per rushing play4.0	: Returns 0	0
Tackles for a loss-number and yards3-9	: EXTRA POINTS Made-Attempts0-1	2-5
NET YARDS PASSING184 111	Kicking Made-Attempts0-0	2-5
Times thrown - yards lost att. to pass	: Passing Made-Attempts0-1	0-0
Gross yards passing	FIELD GOALS Made-Attempts	0-0
PASS ATT-COMP-INT39-26-0 21-10-0	: RED-ZONE EFFICIENCY1-2-50%	0-1-0%
Average gain per pass play3.9 5.0	GOAL-TO-GO EFFICIENCY 1-1-100%	%0-0-0
KICKOFFS Number-In EZ-Touchbacks 4-3-2 2-1-1	SAFETIES	0
PUNTS Number and Average6-44.5 6-51.5	: FINAL SCORE12	14
Had Blocked0 0	TIME OF POSSESSION33:39	26:21

GREEN BAY, Wis. — Garrett Hartley missed a field goal in a wild ending at Lambeau Field, where the New Orleans Saints (0-4) blew a fourthquarter lead and lost to the Green Bay Packers 28-27 on Sunday

Aaron Rodgers threw a go-ahead touchdown to Jordy Nelson in the fourth quarter.

Darren Sproles appeared to fumble the ensuing kickoff but officials ruled that he was down by contact. Replays showed that the ball clearly came Soon after, Packers fans were howling about what appeared to be yet another bad call — this time by the regular officials, not the replacements. out but the Packers were out of replay challenges, leaving Packers fans screaming at the officials for the second week in a row. Drew Brees then led the Saints into field goal range, and Hartley hit a 43-yard attempt — but the Saints were called for holding, forcing Hartley to line up a 53-yarder. The Packers then were called for encroachment, leaving Hartley to try a 48-yarder and he missed it wide left.

Rodgers threw for 319 yards with four touchdowns and an interception for the Packers (2-2).

With the Packers leading 21-14 in the third quarter, fans — and head coach Mike McCarthy — were on the officials again when McCarthy challenged a catch by Jimmy Graham but it wasn't overturned.

The Packers committed a personal foul on a Saints field goal attempt later in the drive, giving New Orleans first-and-goal on the 1. But the defense held, forcing a 20-yard field goal by Hartley to cut the lead to 21-17 with 9:41 left in the third quarter.

Rodgers marched the Packers down the field again but needed attention from the team's training staff after a face mask by New Orleans' Malcolm Jenkins. Rodgers came out of the game for one play and backup quarterback Graham Harrell came in — then tripped and fumbled as he tried to hand it off, allowing the Saints to get the ball back in the middle of a scrum.

Brees then found Joseph Morgan wide open behind the defense, and Morgan shed tackling attempts from the Packers' Sam Shields and Tramon Williams on his way to an 80-yard touchdown and a 24-21 lead with 3:49 left in the third quarter.

Things then got even worse for the Packers, as Rodgers then threw an interception to Patrick Robinson on a deep throw intended for Nelson. Brees then completed a pair of third-and-long situations, and the Saints drove for a 27-yard field goal by Hartley to take a 27-21 lead with 13:04 remaining. With the Packers trailing by 6, Rodgers threw an 11-yard strike to Nelson as the Saints' Corey White tried to wrap his arms around the ball at the same time as Nelson — briefly re-creating a scene eerily similar to the controversial game-ender in Seattle on Monday. This time, though, Nelson

OFFICIALS — Referee: Jeff Triplette (42); Umpire: Jeff Rice (44); Head Linesman: Phil McKinnely (110); Line Judge: Jeff Bergman (32); Side Judge: Dave Wyant (16); Field Judge: Barry Anderson (20); Back Judge: Steve Freeman (133); Replay Official: Jim Lapetina

clearly came away with the ball and spiked it emphatically.

STARTING LINEUPS

Green Bay Packers	ă	LDE 79	NT 90	RDE 98	LOLB 53	BLB 50	MLB 51	ROLB 52	LCB 38	RCB 37	SS 21	FS
Ŭ	Offense	J.Jones	M.Newhouse	T.Lang	J.Saturda	J.Sitton	B.Bulaga	J.Finley	T.Crabtre	A.Rodger	C.Benson	J.Kuhn
		83	74	20	63	7	75	88	83	12	32	30
		WR	L	PT	O	RG	RT	里	11	QB	RB	E E
	se	3.Jordan	3.Bunkley	S.Ellis	N.Smith	S.Shanle	3.Lofton	W.Herring	l.Greer	P.Robinson	3.Harper	M.Jenkins
	efen	94	77 E	86	91	28	20	54	33	21 F	4 F	27 N
ins Saints		쁘								RCB	SS	S
New Orleans Saints	Offense	12 M.Colston	74 J.Bushrod	66 B.Grubbs	60 B.de la Puente	73 J.Evans	64 Z.Strief	80 J.Graham	85 D.Thomas	9 D.Brees	45 J.Collins	43 D.Sproles
		WR	L	P	ပ	BG	RT	出	ш	OB OB	2	æ

GREEN BAY SUBSTITUTIONS — K 2 M.Crosby, OB 6 G.Harrell, P 8 T.Masthay, WR 18 R.Cobb, RB 20 A.Green, S 22 J.McMillian, CB 24 J.Bush, CB 29 C.Hayward, RB 33 B.Saine, S 43 M.Jennings, LB 49 F.Francois, LB 54 D.Moses, LB 67 J.Lattimore, LB 59 B.Jones, LS 6f B.Goode, C/G 62 C.Detrich-Smith, G/T 67 D.Barcley, DE 76 M.Daniels, WR 80 D.Driver, TE 82 R.Taylor, WR 85 G.Jennings, WR 87 J.Nelson, LB 93 E.Walden, DE 99 J.Worthy.

INACTIVES — WR 11 J.Boykin, S 28 S.Richardson, CB 31 D.House, RB 44 J.Starks, LB 56 T.Manning, TE 84 D.Williams, DE 94 P.Merling.

		Tots	22	7	Hom		+	2	2	20 0	NC	10	1		Int P	0-0	0-0	0-0	0-0	0-0	0-0	0-0	0-0	2
		占	0	0	호	٥٢		7	4	_ 2	27	27	i		띮	0	0	0	0	0	0	0	0	0
		_			Visito	-			-	-					出	0	0	0	0	0	0	0	0	0
		4	100			:			:	-	-				QBH FF	0	-	0	0	0	0	0	0	2
						:			:	-	-				Sck	0-0	1-7	0-0	0-0	0-0	0-0	0-0	0-0	2-17
						-			:	1					H	က	က	က	2	2	2	2	-	87
		က	9	>		:			:	:	:			_	턴	0	-	0	0	0	0	0	0	4
						:			:	:	:			cial	A	2	2	က	0	0	0	-	-	56
		7	<u>_</u>	+		(26)	4:18	.08)	 (E)	:	:			iii O	5	-	-	0	2	2	2	-	0	61
FIELD GOALS (made () & missed)		-	<u> </u>		Play Description (Extra Point) (Drive Info)		VI.Colston 20 ya. pass from D.Brees (G.Harney Rick) (10-80, 3.23)	J.Jones 14 vd. pass from A.Rodgers (M.Crosby kick) (13-92, 6:08)	D.Sproles 6 yd. pass from D.Brees (G.Hartley kick) (12-80, 4:23)	00 87	J.Morgan 80 yd. pass from D.Brees (G.Hartley Kick) (4-92, 1:21)	i. Harriey 27 yd. Fleid Goal (11-57, 4:31) Nelson 11 vd. pass from A. Rodgers (M. Crosby kick) (7-57, 3:25)	o to a long face o	GREEN BAY DEFENSIVE STATISTICS (official)		J.McMillian	C.Wilson	R.Pickett	M.Jennings	E.Walden	J.Worthy	B.Raji	M.Daniels	Totals
LS (n					ě	S (S	S (G.)	.s (M	(G.H ₂	5:19)	(G.H	4.31) ers (M		SN	В	-	-	က	-	0	က	0	-	0
GOA					oint	odger	Pode Rode	odgei	3rees	5-72,	Brees 7	1-57, 30da6	600	Ш	Ħ	0-0	0-0	0-0	0-0	0-0	0-0	0-0	0-0	0-0
٥					tra P	n A.R	O E O	n A.R	m D.E	E E	mo F	m A		_ ∠	딾	0	0	0	0	0	0	0	0	0
Ë					ě	s fron	ass II	s fron	ss fro	g g	SS T	ss fro	2	BA	出	0	0	0	0	0	0	0	0	0
					ptior	l pas	, ya.	pas:	d. pas	À.	yd. 19	7a. r.e	. pa		QBH	0	0	0	0	4	0	0	0	0
	3WL				escri	12 yd	07.00	14 V	3s 6 y	y 20 y	m 80		-	g	Sck	0 0 0-0	0-0	9	9	1-10	0-0	0-0	0-0	0-0
	27) 48		aints	NGI S	ay D	lones	Colst	ones	Sprol	뮕.	Norga	Jelso			Ħ	13	12	6	œ	7	9	2	2	4
	(20) (27) 48WL		New Orleans Saints	y rac		–; ≥	<u></u>	; -:	<u> </u>	<u>ن</u> :	<u> </u>		5		턴	0	0	0	0	2	-	0	0	0
	٠		Orle	E Da	Time	22	35.	20.0	27	4:	9	7:04	3		A	7	-	2	2	2	2	0	-	0
			New	alee	į			12					-		5	9	Ξ	7	9	2	4	2	4	4
	G.Hartley		VISITOR:	HOIME.	Team	Packers	Saints Packers	Packers	Saints	Saints	Saints	Saints Packers	- achers			M.Burnett	C.Woodson	T.Williams	C.Hayward	C.Matthews	D.Smith	A.Hawk	S.Shields	N.Perny

_ - 0 0 0 0 0 0 0

	New C	rleans	aiu	, i		-		Green	Green Bay Packers	kers			
RUSHING	ΑŢ,			AVG.	ت ا	요 역	RUSHING	ΑŢ	YDS	AVG	۳ ا	₽`	_
D.sproies	c o		02:	0.4	D (0 (C.Benson	2	84	4.7	ָ ת		_
P.Thomas	6		4	9.	9	0	A.Rodgers	2	13	5.6	10	_	0
M.Ingram	2		=	2.2	က	0	J.Kuhn		ഹ വ	2.0	വ		0 0
Total	19		45	2.4	6	0	Total	25	102	4.1	9 0		0 0
PASSING ATT D.Brees 54 Total 54	CMP 35 35	YDS S 446 446	SK/YD 1 2/17 2/17	5 ∞ ∞	LG IN 80t 0 80t 0	RT 109.0 109.0	PASSING ATT A.Rodgers 41 Total 41	CMP 31 31	YDS SK/YD 319 0/0 319 0/0	6 4 4	- 5000	IN RT 1 119.9 1 119.9	
PASS RECEIVING M. Colston M. Colston L. Moore L. Moore D. Sproles P. Thomas J. Mongan J. Collins D. Henderson M. Thomas M. Mingam	Z 000773211111			A A A A A A A A A A	27 27 27 27 27 27 27 27 27 27 27 27 27 2	A -00-0-0000	PASS RECEIVING JAIGSON JAINELY JAINELY C.BERSON T.Crattree C.Jennings D.Driver	S O ∞ <i>C</i> 0 4 4 + − − −	VDS 93 3 3 3 3 5 5 5 5 5 5 5 5 5 5 5 5 5 5	AVG 2.6.6.6.6.6.6.6.6.6.6.6.6.6.6.6.6.6.6.6		F	0 -00000-0
Total	35		446	12.7	80	က	Total	31	319	10.3	20	,	4
INTERCEPTIONS P Robinson	N P		YDS A	AVG 00	_	P °	INTERCEPTIONS	8	YDS	AVG	LG	Ð	0
Total			0	0.0	0	0	Total	0	0	0.0	0		0
PUNTING NO T.Morstead 3 Total 3	YDS 108	AVG 36.0 36.0	36.0 36.0	F	8 IN20 0 1	LG 48 48	PUNTING NO T.Masthay 2 Total 2	YDS 82 82	AVG 41.0 41.0	39.0 39.0	TB IN20	LG 47	
PUNT RETURNS N D.Sproles (out of bounds) Returns	8	YDS 4 0 4	AVG 4.0 0.0 4.0	Ö 000	2	6 000	PUNT RETURNS N R.Cobb (out of bounds) Returns	NO YDS 0 0 0 2 0 0	∢	5 0.0 0.0 0.0	D 000	E 000	• • • • •
KICK RETURNS N D.Sproles (t'back) Returns	NO 82 8	708 91 91	AVG 30.3 0.0 30.3	5000	35 35 35	P 0 0 0	KICK RETURNS N R.Cobb (t'back) Returns	NO YDS	4 · · · ·	Ĭ.	C LG 34	F	0000
FUMBLES Fum M.Jenkins 0 Total 0	Lost 0 0	Own Rec Yds	6 0 0	Opp FF Rec 0 1	Yds 0	Out 10 Bds 0 0	FUMBLES Fum G.Harrell 1 Total 1	Own Fum Lost Rec Yds 1 1 0 -6 1 1 0 -6		O O O O O O O O O O	Opp Rec Yds 0 0 0 0	Out TDBds 0 0	+ # 0 0

Visitor	Home	Visitor	Home
Saints	Packers	Saints	Packers
TOTAL FIRST DOWNS25	30	FGs - PATs had blocked0-0	0-0
By Rushing 1	2	Net Punting Average36.0	39.0
By Passing23	21	TOTAL RETURN YARDS (not inc. kickoffs)4	0
By Penalty	4	No. and Yards Punt Returns1-4	0-0
THIRD-DOWN EFFICIENCY 9-17-53%	4-8-50%	No. and Yards Kickoff Returns3-91	3-88
FOURTH-DOWN EFFICIENCY 1-1-100% 1-1-100%	1-1-100%	No. and Yards Interception Returns1-0	0-0
TOTAL NET YARDS474	421	PENALTIES Number and Yards10-72	7-43
Total Offensive Plays75	99	FUMBLES Number and Lost0-0	+
Average gain per offensive play6.3	6.4	TOUCHDOWNS3	4
NET YARDS RUSHING 45	102	Rushing0	0
Total Rushing Plays	52	Passing	4
Average gain per rushing play2.4	4.1	Returns 0	0
Tackles for a loss-number and yards1-1	0-0	EXTRA POINTS Made-Attempts3-3	4-4
NET YARDS PASSING429	319	Kicking Made-Attempts3-3	4-4
Times thrown - yards lost att. to pass 2-17	0-0	FIELD GOALS Made-Attempts2-3	0-0
Gross yards passing 446	319	RED-ZONE EFFICIENCY 2-4-50%	4-5-80%
PASS ATT-COMP-INT54-35-0	41-31-1	GOAL-TO-GO EFFICIENCY 1-2-50%	1-2-50%
Average gain per pass play	7.8	SAFETIES	0
KICKOFFS Number-In EZ-Touchbacks6-6-3	5-4-2	FINAL SCORE	28
PUNTS Number and Average3-36.0	2-41.0	TIME OF POSSESSION30:28	29:32
Had Blocked0	0		

Green Bay Packers

YDS

RUSHING A.Rodgers A.Green

Indianapolis Colts

RUSHING

9

A.Luck V.Ballard T.Hilton

2000-

2 6 4 6 6 7 4

57 55 20 9 9

5 23 23

C.Benson J.Kuhn

R 0.18 <u>z</u> -ဌ ဗ္ဂ 2 م

CMP YDS SK/YD 31 362 4/17

ATT 55

PASSING A.Luck

N RT 1 103.5

₽ ∞

YDS SK/YD 1 243 5/28

CMP V

PASSING

A.Rodgers

INDIANAPOLIS -- Mike McCarthy and Aaron Rodgers never saw this one coming.

Green Bay had an 18-point halftime lead and seemed to be in control Sunday afternoon.

Then, suddenly, Andrew Luck, Reggie Wayne and the rest of the emotionally charged Colts turned things around on one of the league's marquee

Playing for an ailing coach Chuck Pagano, Luck rallied the Colts in the second half, throwing for a career-high 362 yards and a 4-yard TD pass to

Wayne with 35 seconds to go, giving Indy a stunning 30-27 victory.

Green Bay (2-3) faces an uphill climb in the NFC North.

They're still struggling to find an offensive rhythm, though it looked as if they might break out of their funk in the first half when Rodgers was 11 of 17 for 122 yards with two touchdown passes to take a 21-3 lead.

But nothing worked in the second half.

Mason Crosby missed a 52-yard field goal in the third quarter and a 51-yarder to the left with 3 seconds left in the game -- a kick that could have

Rodgers finished 21 of 33 for 243 yards with three touchdowns, an interception and a big dose of frustration

The Colts dominated the second half.

Luck threw an 8-yard TD pass to Dwayne Allen and set up Adam Vinatieri for a 50-yard field goal to make it 21-13 midway through the third quarter. He then ran it in from 3 yards with 18 seconds left to go in the quarter to get the Colts within 21-19.

A few minutes later, Vinatieri hit a 28-yard field goal to give Indy its first lead, 22-21.

But Rodgers got Green Bay's offense back in sync in a hurry.

Alex Green ran 41 yards on the Packers' first play, and Rodgers threw an 8-yard TD pass to James Jones on the next one to give the Packers a 27-20 lead with 4:30 to go.

All the Packers had to do was stop Luck one more time to clinch it.

Luck and Wayne wouldn't allow it.

OFFICIALS — Referee: Walt Anderson (66); Umpire: Butch Hannah (40); Head Linesman: Steve Stelljes (22); Line Judge: Byron Boston (18); Side Judge: Michael Banks (72); Field Judge: David Meslow (118); Back Judge: Billy Smith (2); Replay Official: Tom Sifferman

STARTING LINEUPS

989 77 77 75 75 75 75 75 75 75 75 75 75 75	Green Bay Packers Titense 9 Julones LE 9 Julones LE 3 Julones NT 0 Titang 1 Titang 1 July BBB 8 Jifinley 8 Jifinley 8 Jifinley 8 Abdoners RCB 8 Abdoners RCB 8 Abdoners RCB 8 Abdoners RCB	Packers D LE NT RDE LOLB BLB RNLB ROLB ROLB LCB ROLB ROLB ROLB	efer 79 79 98 93 93 51 51 38 38	befense Defense OR Pickett 90 B.Raji 98 C.Wilson 98 E.Walden 50 A.Hawk 51 D.Smith 52 C.Matthews 38 T.Williams 37 S.Shields	WR LG C C RG RT TE WR WR	87 772 772 662 111	Indianal Offense R. Wayne A. Castonzo J. Linkenbach A. Shipley M. McGynn W. Justice C. Fleener C. Fleener A. Huck	indianapolis Colts Col	Lts Defe 0 99 A 99 B B B B B B B B B B B B B B B B	Defense Defense O C. Redding 9 A.Johnson 5 F. Moala 8 R. Mathis 3 K. Conner 0 J. Freeney 2 C. Vaughn 5 J. Powers	
32	C.Benson		2	C.Woodson	RB	3 .	D.Brown		28	T.Zbikowski	
84	D.Williams		42	M.Burnett	旦	83	D.Allen		4	A.Bethea	

GREEN BAY SUBSTITUTIONS — K 2 M.Crosby, P 8 T.Masthay, WR 18 R.Cobb, RB 20 A.Green, S 22 J.McMillian, CB 24 J.Bush, CB 29 C.Hayward, FB 30 J.Kuhn, RB 33 B.Saine, S 43 M.Jennings, LB 49 R.Francois, LB 53 M.Perry, LB 54 D.Moses, LB 57 J.Lattimore, LB 59 B.Jones, LS 61 B.Soode, CG &E. Diefrich-Smith, G/T 67 D.Barclay, WR 80 D.Driver, TF 82 R.Taylor, WR 87 J.Melson, DE 96 M.Neal, DE 99 J.Worthy.

DID NOT PLAY — QB 6 G.Harrell. INACTIVES. — WR 11 J.Boykin, S 28 S.Richardson, CB 31 D.House, RB 44 J.Starks, LB 56 T.Manning, DE 76 M.Daniels, WR 86 G.Jennings.

(24) 53WL (50) (28) Play Description (Extra Point) (Drive Info)

Julian 2yd. Irm (M.Crosby kidk) (19-56, 234)

A.Minatieri 24 yd. Jass from A. Rodgers (M.Crosby kick) (3-56, 2-46)

A.Minatieri 24 yd. Field Gaal (8-33, 3-09)

D.Allen 8 yd. Jass from A. Luck (A.Vinatieri kick) (3-96, 2-13)

A.Minatieri 50 yd. Fass from A. Luck (A.Vinatieri kick) (5-39, 2-13)

A.Luck 3yd. Irm (pass failed) (6-58, 2-59)

A.Minatieri 38 yd. Field Gaal (8-75, 3-23)

A.Luck 3yd. Vd. pass from A. Luck (D. Brown run) (13-90, 3-55) FIELD GOALS (made () & missed) 52WR 51WL Green Bay Packers Indianapolis Colts **9**-0000000444 M.Crosby Team
Packers
Packers
Colts

					GR		BA	ΥD	EFE	S	GREEN BAY DEFENSIVE STATISTICS (official)	(offic	ial)	_						
	5	A	Ē	팃	Sck	QBF	H	띮	Ħ	ő		5	A	且	H	Sck	ABH	出	Щ	Int
M.Burnett	10	-	0	Ξ	0-0	0	0	0	0-0	-	C.Matthews	2	-	-	က	9	2	_	0	0-0
C.Woodson	8 2	2	0	10	0 10 0-0	0	0	0	0-0	-	E.Walden	2	-	0	က	9	4	0	0	0-0
D.Smith	∞	0	2	∞	9	-	0	0	0-0	-	C.Hayward	2	0	0	2	9	0	0	0	9
A.Hawk	9	2	_	00	0-0	0	0	0	0-0	0	M.Neal	-	0	-	-	1-9	က	0	0	0-0
S.Shields	2	2	-	7	0-0	-	0	0	0-0	2	B.Raji	-	0	0	-	0-0	-	0	0	0-0
N.Perry	4	က	2	7	4	-	0	0	0-0	0	J.Worthy	-	0	0	-	9	0	0	0	0-0
T.Williams	9	0	-	9	0-0	0	0	0	0-0	2	J.McMillian	0	-	0	-	9	0	0	0	0-0
C.Wilson	2	က	0	2	0-0	0	0	0	0-0	0	D.Moses	0	-	0	-	9	0	0	0	0-0
B Dickett	_	R	_	R	0-0	_	0	_	0-0	_	Totale	ď	ç	٥	ď	71-17	9			5

000-000-

81.0	D -0-0000	2	£ ° °	LG 47 47	6 0 0	6 °°°	Out 0 1 0 1
-	20 30 11 10 10 10 10 10	30	5 00	IN20 2 2	LG /	LG 0	L sp
2 30	AV 0.0 0.0 0.0 0.0 0.0 0.0	11.7	AVG 0.0	NET TB 40.8 0 40.8 0	5 5 5	<u>ნ</u> ი	Opp FF Rec 0 0 0 0
2 4/17	VDS 212 4112 333 337 4	362	XDX	AVG NET 44.6 40.8 44.6 40.8	AVG 6.5 6.5	AVG 0.0	ds TD 0 0 0 0
31 362	Σ . Θώπ4ωωσ-	31	Ŏ	YDS A 223 4 223 4	YDS 13 13	YDS	Own Fum Lost Rec Yds 1 0 0 0
22	VING		SNC	S ro ro	INS NO	NS NO	Fum Lo
Total	PASS RECEIVING R.Wayne R.Wayne C.Fleener D.Allen T.Hitton D.Brown V.Ballard	Total	INTERCEPTIONS J.Powers Total	PUNTING P.McAfee Total	PUNT RETURNS T.Hilton Returns	KICK RETURNS (t'back) Retums	FUMBLES A.Luck Total
103.5	2 -~0000000	၁က	6 00	5 8 58 58	6 00	6 000	Out Bds 0
			_	_	•		
-	2 15 4 9 6 5 5 5 5 6 6 6 6 6 6 6 6 6 6 6 6 6 6	31t	5 00	N20 4 4	5000	35 0 35	Yds TD B
3 31t 1	AVG LG 311 24 3.7 6 6.0 6.0 6.0		•	7 TB IN20 3 0 4 3 0 4		FC LG 35 0 0 0 0 35 0 0 0 0 0 0 0 0 0 0 0 0 0	₽°°
5/28 3 31t 1				NET TB IN20 43.3 0 4 43.3 0 4	AVG FC LG 4.8 1 9 9 9 9 9 9 9 9 9 9 9 9 9 9 9 9 9 9	AVG FC 31.7 0 0.0 0 31.7 0	Opp TD FF Rec Yds TD 0 1 0 0 0 1 0 0
3 31t 1	A 2011 8.4004 8.00 0.00 0.00 0.00 0.00 0.00 0.	11.6	AVG LG 0.0 0.0 0.0 0.0 0.0 0.0 0.0 0.0 0.0 0.	7 TB IN20 3 0 4 3 0 4	YDS AVG FC LG 19 4.8 1 9 19 4.8 1 9	YDS AVG FC 95 31.7 0 0 0.0 0	Opp TD FF Rec Yds TD 0 1 0 0 0 1 0 0
243 5/28 3 31t 1	ACC	6 6.0 243 11.6	YDS AVG LG 0 0 0 0 0 0 0 0 0 0 0 0 0 0 0 0 0 0	AVG NET TB IN20 45.1 43.3 0 4 45.1 43.3 0 4	AVG FC LG 4.8 1 9 9 9 9 9 9 9 9 9 9 9 9 9 9 9 9 9 9	AVG FC 31.7 0 0.0 0 31.7 0	Own Opp Rec Yds TD FF Rec Yds TD 0 0 1 0 0 0 0 0 1 0 0 0

Visitor	Home	Visitor	Home
TOTAL FIRST DOWNS	28	FGs - PATs had blocked0-0	0-0
By Rushing 5	∞	Net Punting Average43.3	40.8
By Passing	16	TOTAL RETURN YARDS (not inc. kickoffs) 19	13
By Penalty	4	No. and Yards Punt Returns	2-13
THIRD-DOWN EFFICIENCY	-20-40%	No. and Yards Kickoff Returns3-95	0-0
FOURTH-DOWN EFFICIENCY 0-0-0%	0-1-0%	No. and Yards Interception Returns1-0	1-0
TOTAL NET YARDS356	464	PENALTIES Number and Yards9-89	9-100
Total Offensive Plays61	88	FUMBLES Number and Lost0-0	1-0
Average gain per offensive play 5.8	5.2	TOUCHDOWNS4	က
NET YARDS RUSHING141	119	Rushing1	-
Total Rushing Plays	30	Passing 3	2
Average gain per rushing play6.1	4.0	EXTRA POINTS Made-Attempts3-4	2-3
Tackles for a loss-number and yards2-6	3-6	Kicking Made-Attempts3-3	Ξ
NET YARDS PASSING215	345	Passing Made-Attempts0-1	0-1
Times thrown - yards lost att. to pass 5-28	4-17	Rushing Made-Attempts0-0	Ţ
Gross yards passing 243	362	FIELD GOALS Made-Attempts0-2	3-4
PASS ATT-COMP-INT33-21-1	55-31-1	RED-ZONE EFFICIENCY 3-3-100%	3-2-60%
Average gain per pass play5.7	5.8	GOAL-TO-GO EFFICIENCY2-2-100%	3-4-75%
KICKOFFS Number-In EZ-Touchbacks 5-5-5	7-7-4	SAFETIES	0
PUNTS Number and Average7-45.1	5-44.6	: FINAL SCORE	30
Had Blocked0	0	TIME OF POSSESSION24:44	35:16

National Football League Game Summary

NFL Copyright © 2012 by The National Football League. All rights reserved. This summary and play-by-play is for the express purpose of assisting media in their coverage of the game; any other use of this material is prohibited without the written permission of the National Football League.

Updated: 10/8/2012

Date: Sunday, 10/7/2012 Green Bay Packers at Indianapolis Colts Start Time: 1:03 PM EDT

at Lucas Oil Stadium, Indianapolis, IN

— Game Day Weather –

Game Weather: Cloudy

Temp: 48° F (8.9° C) Humidity: 56%, Wind: W 8 mph

Outdoor Weather: Cloudy, 48 degr. Wind W at 4 mph, Wind Chill: 44

- Officials -

Referee: Anderson, Walt (66) Line Judge: Boston, Byron (18)

Played Retr. Roof-Closed on Turf: Artificial

Back Judge: Smith, Billy (2)

Umpire: Hannah, Butch (40) Side Judge: Banks, Michael (72) Replay Official: Sifferman, Tom Head Linesman: Stelljes, Steve (22)

Field Judge: Meslow, David (118)

- Lineups

		Green Bay Packers				Indianapolis Colts						
	Offense			Defense			Offense			Defense		
WR	89 Ja.Jones	LDE	79	R.Pickett	WR	87	R.Wayne	DE	90	C.Redding		
LT	74 M.Newhouse	NT	90	B.Raji	LT	74	A.Castonzo	NT	99	A.Johnson		
LG	70 T.Lang	RDE	98	C.Wilson	LG	72	J.Linkenbach	DT	95	F.Moala		
С	63 J.Saturday	LOLB	93	E.Walden	С	62	A.Shipley	SLB	98	R.Mathis		
RG	71 J.Sitton	BLB	50	A.Hawk	RG	75	M.McGlynn	MIKE	53	K.Conner		
RT	75 B.Bulaga	MLB	51	D.Smith	RT	69	W.Justice	WILL	50	J.Freeman		
TE	88 J.Finley	ROLB	52	C.Matthews	TE	80	C.Fleener	RUSH	93	D.Freeney		
TE	84 D.Williams	LCB	38	T.Williams	WR	11	D.Avery	LCB	32	C.Vaughn		
QB	12 A.Rodgers	RCB	37	S.Shields	QB	12	A.Luck	SS	28	T.Zbikowski		
RB	32 C.Benson	SS	21	C.Woodson	TE	83	D.Allen	FS	41	A.Bethea		
TE	83 T.Crabtree	FS	42	M.Burnett	RB	31	D.Brown	RCB	25	J.Powers		

Substitutions — Substitutions –

K 2 M.Crosby, P 8 T.Masthay, WR 18 R.Cobb, RB 20 A.Green, S 22 J.McMillian, CB 24 J.Bush, CB 29 C.Hayward, FB 30 J.Kuhn, RB 33 B.Saine, S 43 M.Jennings, LB 49 R.Francois, LB 53 N.Perry, LB 54 D.Moses, LB 57 J.Lattimore, LB 59 B.Jones, LS 61 B.Goode, C/G 62 E.Dietrich-Smith, G/T 67 D.Barclay, WR 80 D.Driver, TE 82 R.Taylor, WR 87 J.Nelson, DE 96 M.Neal, DE 99 J.Worthy

P 1 P.McAfee, K 4 A.Vinatieri, WR 10 N.Palmer, WR 13 T.Hilton, WR 15 L.Brazill, CB 20 D.Butler, CB 27 J.Gordy, RB 33 V.Ballard, RB 34 D.Carter, S 35 J.Lefeged, S 38 S.Brown, LS 45 M.Overton, TE 46 D.Jones, ILB 54 M.Harvey, OLB 55 J.Hickman, ILB 58 M.Fokou, T 60 B.Sowell, NT 68 M.Tevaseu, T 78 T.Hills, DT 91 R.Mathews, OLB 92 J.Hughes, DT 94 D.Nevis

Did Not Play — Did Not Play — Did Not Play —

QB 6 G.Harrell

QB 5 D.Stanton, C 64 S.Satele

----- Not Active

Not Active

WR 11 J.Boykin, S 28 S.Richardson, CB 31 D.House, RB 44 J.Starks, LB 56 T.Manning, DE 76 M.Daniels, WR 85 G.Jennings

QB 8 C.Harnish, CB 21 J.King, CB 23 V.Davis, RB 26 M.Moore, ILB 51 P.Angerer, G 73 S.Olsen, G 76 J.Reitz

Field Goals	(made () & missed) -
-------------	---------	---------------

M.Crosby	52WR 51WR	A.Vinatieri		(24) 53WL (50) (28)						
		1	2	3	4	ОТ	Total			
VISITOR:	Green Bay Packers	7	14	0	6	0	27			
HOME:	Indianapolis Colts	0	3	16	11	0	30			

Scoring Plays -

Team	Qtr	Time	Play Description (Extra Point) (Drive Info)	Visitor	Home
Packers	1	2:07	J.Kuhn 2 yd. run (M.Crosby kick) (6-56, 2:33)	7	0
Packers	2	12:25	Ja.Jones 6 yd. pass from A.Rodgers (M.Crosby kick) (8-65, 2:46)	14	0
Colts	2	6:21	A.Vinatieri 24 yd. Field Goal (8-63, 3:09)	14	3
Packers	2	4:21	R.Cobb 31 yd. pass from A.Rodgers (M.Crosby kick) (3-66, 2:00)	21	3
Colts	3	11:06	D.Allen 8 yd. pass from A.Luck (A.Vinatieri kick) (5-39, 2:13)	21	10
Colts	3	7:42	A.Vinatieri 50 yd. Field Goal (8-38, 2:26)	21	13
Colts	3	0:18	A.Luck 3 yd. run (pass failed) (6-58, 2:59)	21	19
Colts	4	8:04	A.Vinatieri 28 yd. Field Goal (8-75, 3:23)	21	22
Packers	4	4:30	Ja.Jones 8 yd. pass from A.Rodgers (pass failed) (2-49, 0:14)	27	22

National Football League Game Summary

NFL Copyright © 2012 by The National Football League. All rights reserved. This summary and play-by-play is for the express purpose of assisting media in their coverage of the game; any other use of this material is prohibited without the written permission of the National Football League.

Updated: 10/8/2012

Colts 0:35 R.Wayne 4 yd. pass from A.Luck (D.Brown run) (13-80, 3:55) Paid Attendance: 67,020

Time: 3:38

30

Green Bay Packers vs Indianapolis Colts 10/7/2012 at Lucas Oil Stadium

Final Individual Statistics

Green		en Bay	/ Pacl	kers							Ind	ianap	olis (Colts			
RUSHING			ATT	YDS	AVG	LO	G TD	RUS	HING			_	ATT	YDS	AVG	LG	TD
A.Rodgers			5	57	11.4	1	9 0	D.Bro	own				17	84	4.9	14	0
A.Green			9	55	6.1	4	1 0	A.Luc	ck				6	24	4.0	9	1
C.Benson			7	20	2.9		9 0	V.Bal	lard				6	11	1.8	7	0
J.Kuhn			2	9	4.5		7 1	T.Hilt	on				1	0	0.0	0	0
Total			23	141	6.1	4	1 1	Total					30	119	4.0	14	1
PASSING	ATT	СМР	YDS	SK/YD	TD	LG IN	RT	PASS	SING		ATT	СМР	YDS	SK/YD	TD	LG IN	RT
A.Rodgers	33	21	243	5/28	3	31 1	103.5	A.Luc	k		55	31	362	4/17	2	30 1	81.0
Total	33	21	243	5/28	3	31 1	103.5	Total			55	31	362	4/17	2	30 1	81.0
PASS RECEIVING		TAR	REC	YDS	AVG	LO	G TD	PASS	S RECI	EIVING		TAR	REC	YDS	AVG	LG	TD
R.Cobb		4	4	82	20.5	3:	1 1	R.Wa	yne			20	13	212	16.3	30	1
Ja.Jones		7	4	46	11.5	2		C.Fle	•			9	5	41	8.2	18	0
J.Finley		5	3	11	3.7		6 0	D.Alle	en			5	4	38	9.5	11	1
J.Nelson		5	2	29	14.5	1	9 0	T.Hilt	on			9	3	37	12.3	26	0
C.Benson		2	2	21	10.5	1	8 0	D.Ave	ery			8	3	22	7.3	10	0
D.Williams		4	2	20	10.0	1	2 0	D.Bro	own			2	2	8	4.0	5	0
D.Driver		2	1	14	14.0	1	4 0	V.Bal	lard			1	1	4	4.0	4	0
A.Green		1	1	8	8.0		8 0	N.Pal	mer			1	0	0	0.0	0	0
T.Crabtree		1	1	6	6.0	(6 0										
J.Kuhn		1	1	6	6.0	(6 0										
Total		32	21	243	11.6	3	1 3	Total				55	31	362	11.7	30	2
INTERCEPTIONS			NO	YDS	AVG	LC	TD	INTE	RCEP	TIONS			NO	YDS	AVG	LG	TD
C.Hayward			1	0	0.0	(0 0	J.Pov	vers				1	0	0.0	0	0
Total			1	0	0.0	(0	Total					1	0	0.0	0	0
PUNTING	NO	YDS	AVG	NET	ТВ	IN20) LG	PUN	TING		NO	YDS	AVG	NET	ТВ	IN20	LG
T.Masthay	7	316	45.1	43.3	0	4	4 58	P.Mc/	Afee		5	223	44.6	40.8	0	2	47
Total	7	316	45.1	43.3	0	4	4 58	Total			5	223	44.6	40.8	0	2	47
PUNT RETURNS		NO	YDS	AVG	FC	LC	G TD	PUN	T RET	URNS		NO	YDS	AVG	FC	LG	TD
R.Cobb		4	19	4.8	1	9	9 0	T.Hilt	on			2	13	6.5	5	7	0
Total		4	19	4.8	1	9	9 0	Total				2	13	6.5	5	7	0
KICKOFF RETURNS		NO	YDS	AVG	FC	LC	TD	KICH	OFF F	RETURNS		NO	YDS	AVG	FC	LG	TD
R.Cobb		3	95	31.7	0	3!	5 0	[TOU	CHBAC	CK]		5	0	0.0	0	0	0
[TOUCHBACK]		4	0	0.0	0		0						_		_	_	_
Total		3	95	31.7	0	3!	5 0	Total				0	0	0.0	0	0	0
Green Bay F	Packers									5000ED	-		VDC			DD 6	
FUMBLES					LOS		WN-REC				OPP	-REC	YDS	TD	OUT-		
C.Matthews				0		0) (0	0	0		0	
Total				0		0	() (0	1		0	0	0		0	
Indianapoli FUMBLES	s Colts			FUM	LOS	т с	WN-REG	YDS	TD	FORCED	OPP	-REC	YDS	TD	OUT-	BDS	
A.Luck				1		0	() () 0	0		0	0	0			
Total				1		0) (0	0	0		1	
. 0001						•	,		. 0	U		U	J	J		_	

Green Bay Packers vs Indianapolis Colts 10/7/2012 at Lucas Oil Stadium

Final Team Statistics

	Visitor	Home
TOTAL FIRST DOWNS	Packers 21	Colts
	5	28 8
By Rushing		_
By Passing	12	16
By Penalty	4	4
THIRD DOWN EFFICIENCY	4-13-31%	8-20-40%
FOURTH DOWN EFFICIENCY	0-0-0%	0-1-0%
TOTAL NET YARDS	356	464
Total Offensive Plays (inc. times thrown passing)	61	89
Average gain per offensive play	5.8	5.2
NET YARDS RUSHING	141	119
Total Rushing Plays	23	30
Average gain per rushing play	6.1	4.0
Tackles for a loss-number and yards	2-6	3-6
NET YARDS PASSING	215	345
Times thrown - yards lost attempting to pass	5-28	4-17
Gross yards passing	243	362
PASS ATTEMPTS-COMPLETIONS-HAD INTERCEPTED	33-21-1	55-31-1
Avg gain per pass play (inc.# thrown passing)	5.7	5.8
KICKOFFS Number-In End Zone-Touchbacks	5-5-5	7-7-4
PUNTS Number and Average	7-45.1	5-44.6
Had Blocked	0	0
FGs - PATs Had Blocked	0-0	0-0
Net Punting Average	43.3	40.8
TOTAL RETURN YARDAGE (Not Including Kickoffs)	19	13
No. and Yards Punt Returns	4-19	2-13
No. and Yards Kickoff Returns	3-95	0-0
No. and Yards Interception Returns	1-0	1-0
PENALTIES Number and Yards	9-89	9-100
FUMBLES Number and Lost	0-0	1-0
TOUCHDOWNS	4	3
Rushing	1	1
Passing	3	2
EXTRA POINTS Made-Attempts	3-4	2-3
Kicking Made-Attempts	3-3	1-1
Passing Made-Attempts	0-1	0-1
Rushing Made-Attempts	0-0	1-1
FIELD GOALS Made-Attempts	0-2	3-4
RED ZONE EFFICIENCY	3-3-100%	3-5-60%
GOAL TO GO EFFICIENCY	2-2-100%	3-4-75%
SAFETIES	0	0
FINAL SCORE	27	30
TIME OF POSSESSION	24:44	35:16
		· ·

Green Bay Packers vs Indianapolis Colts 10/7/2012 at Lucas Oil Stadium

Ball Possession And Drive Chart

Green Bay Packers

#	Time Recd	Time Lost	_	How Ball Obtained	Drive Began	# Play	Yds Gain	Yds Pen	Net Yds	1st Down	Last Scrm	How Given Up
1	12:26	9:08	3:18	Punt	GB 9	6	24	0	24	1	GB 33	Punt
2	4:40	2:07	2:33	Downs	GB 44	6	51	5	56	4	* IND 2	Touchdown
3	0:11	12:25	2:46	Punt	GB 35	8	50	15	65	4	* IND 6	Touchdown
4	10:20	9:30	0:50	Punt	GB 32	3	1	0	1	0	GB 33	Punt
5	6:21	4:21	2:00	Kickoff	GB 34	3	40	26	66	2	IND 31	Touchdown
6	1:17	0:56	0:21	Missed FG	GB 43	3	6	0	6	0	GB 49	Punt
7	0:16	0:00	0:16	Punt	GB 17	1	7	0	7	0	GB 17	End of Half
8	15:00	13:19	1:41	Kickoff	GB 20	3	18	-10	8	0	GB 28	Interception
9	11:06	10:08	0:58	Kickoff	GB 20	3	-3	-5	-8	0	GB 12	Punt
10	7:42	3:17	4:25	Kickoff	GB 17	9	34	15	49	3	IND 34	Missed FG
11	0:18	14:26	0:52	Kickoff	GB 20	3	-6	5	-1	1	GB 19	Punt
12	13:08	11:27	1:41	Interception	GB 29	4	22	0	22	1	IND 49	Punt
13	8:04	5:47	2:17	Kickoff	GB 26	4	16	0	16	1	GB 42	Punt
14	4:44	4:30	0:14	Punt	IND 49	2	49	0	49	2	* IND 8	Touchdown
15	0:35	0:03	0:32	Kickoff	GB 20	5	47	0	47	2	IND 33	Missed FG

(417) Average GB 28

In	dia	nai	oolis	Γ	Itc
411	ula	ııaı	JUIIS	CU	ı

#	Time Recd	Time Lost		How Ball Obtained	Drive Began	# Play	Yds Gain	Yds Pen	Net Yds	1st Down	Last Scrm	How Given Up
1	15:00	12:26	2:34	Kickoff	IND 20	6	29	0	29	1	IND 49	Punt
2	9:08	4:40	4:28	Punt	IND 16	7	40	0	40	2	GB 44	Downs
3	2:07	0:11	1:56	Kickoff	IND 20	3	9	0	9	0	IND 29	Punt
4	12:25	10:20	2:05	Kickoff	IND 20	6	0	10	10	1	IND 30	Punt
5	9:30	6:21	3:09	Punt	IND 31	8	63	0	63	2	* GB 6	Field Goal
6	4:21	1:17	3:04	Kickoff	IND 20	11	45	0	45	3	GB 35	Missed FG
7	0:56	0:16	0:40	Punt	IND 15	5	17	5	22	1	IND 37	Punt
8	13:19	11:06	2:13	Interception	GB 39	5	39	0	39	3	* GB 8	Touchdown
9	10:08	7:42	2:26	Punt	IND 30	8	38	0	38	2	GB 32	Field Goal
10	3:17	0:18	2:59	Missed FG	IND 42	6	28	30	58	4	* GB 3	Touchdown
11	14:26	13:08	1:18	Punt	IND 45	3	6	0	6	0	GB 49	Interception
12	11:27	8:04	3:23	Punt	IND 15	8	60	15	75	3	* GB 10	Field Goal
13	5:47	4:44	1:03	Punt	IND 6	3	1	0	1	0	IND 7	Punt
14	4:30	0:35	3:55	Kickoff	IND 20	13	85	-5	80	6	* GB 4	Touchdown
15	0:03	0:00	0:03	Missed FG	IND 41	1	-1	0	-1	0	IND 41	End of Game

(402) Average IND 27

^{*} inside opponent's 20

Time of	Possession by Quarter	1st	2nd	3rd	4th	ОТ	Total
Visitor	Green Bay Packers	6:02	6:02	7:22	5:18		24:44
Home	Indianapolis Colts	8:58	8:58	7:38	9:42		35:16

Kickoff Drive No.-Start Average Packers: 7 - GB 22 Colts: 5 - IND 20

Green Bay Packers vs Indianapolis Colts 10/7/2012 at Lucas Oil Stadium

Final Defensive Statistics

Green Bay Packers		Regular Defensive Plays										S		Misc						
	TKL	AST	СОМВ	SK	/ YDS	TFL	Q	IN	PD	FF	FR	TKL	AST	FF	FR	BL	TKL	AST	FF	FR
M.Burnett	9	0	9	0	0	0	0	0	0	0	0	0	0	0	0	0	0	0	0	0
D.Smith	7	2	9	1	0	1	2	0	1	0	0	0	0	0	0	0	0	0	0	0
C.Woodson	7	1	8	0	0	0	0	0	2	0	0	0	0	0	0	0	0	0	0	0
A.Hawk	5	3	8	0	0	1	0	0	0	0	0	0	0	0	0	0	0	0	0	0
T.Williams	7	0	7	0	0	1	0	0	3	0	0	0	0	0	0	0	0	0	0	0
S.Shields	5	0	5	0	0	0	0	0	1	0	0	0	0	0	0	0	0	0	0	0
N.Perry	3	0	3	1	8	0	1	0	1	0	0	0	0	0	0	0	0	0	0	0
E.Walden	2	1	3	0	0	0	2	0	2	0	0	0	0	0	0	0	0	0	0	0
C.Matthews	2	0	2	1	0	0	1	0	0	1	0	0	0	0	0	0	0	0	0	0
C.Wilson	2	0	2	0	0	0	1	0	0	0	0	0	0	0	0	0	0	0	0	0
C.Hayward	1	1	2	0	0	0	0	1	1	0	0	0	0	0	0	0	0	0	0	0
M.Neal	1	0	1	1	9	1	2	0	0	0	0	0	0	0	0	0	0	0	0	0
J.Worthy	1	0	1	0	0	0	1	0	0	0	0	0	0	0	0	0	0	0	0	0
R.Pickett	1	0	1	0	0	0	0	0	0	0	0	0	0	0	0	0	0	0	0	0
J.Bush	0	0	0	0	0	0	0	0	0	0	0	1	0	0	0	0	0	0	0	0
R.Francois	0	0	0	0	0	0	0	0	0	0	0	1	0	0	0	0	0	0	0	0
Ja.Jones	0	0	0	0	0	0	0	0	0	0	0	0	0	0	0	0	1	0	0	0
Total	53	8	61	4	17	4	10	1	11	1	0	2	0	0	0	0	1	0	0	0

TKL = Tackle AST = Assist COMB = Combined QH=QB Hit IN = Interception PD = Pass Defense FF = Forced Fumble FR = Fumble Recovery

Indianapolis Colts			R	egular	Defensi	ive Pl	ays					Special Teams						Misc				
	TKL	AST	СОМВ	SK	/ YDS	TFL	QH	IN	PD	FF	FR	TKL	AST	FF	FR	BL	TKL	AST	FF	FR		
J.Freeman	4	4	8	0	0	0	0	0	0	0	0	0	0	0	0	0	0	0	0	0		
A.Bethea	4	2	6	0	0	0	0	0	0	0	0	0	0	0	0	0	0	0	0	0		
M.Fokou	4	1	5	1	6	1	1	0	0	0	0	1	0	0	0	0	0	0	0	0		
C.Redding	3	2	5	2	12	2	2	0	0	0	0	0	0	0	0	0	0	0	0	0		
K.Conner	3	2	5	0	0	1	0	0	0	0	0	0	0	0	0	0	0	0	0	0		
J.Powers	4	0	4	0	0	0	0	1	1	0	0	0	0	0	0	0	0	0	0	0		
C.Vaughn	3	1	4	0	0	0	0	0	0	0	0	0	0	0	0	0	0	0	0	0		
T.Zbikowski	2	1	3	0	0	0	0	0	1	0	0	0	0	0	0	0	0	0	0	0		
J.Gordy	2	1	3	0	0	0	0	0	0	0	0	0	0	0	0	0	0	0	0	0		
D.Nevis	1	2	3	0	0	0	0	0	0	0	0	0	0	0	0	0	0	0	0	0		
D.Freeney	2	0	2	1	4	1	1	0	0	0	0	0	0	0	0	0	0	0	0	0		
R.Mathis	1	0	1	1	6	1	2	0	0	0	0	0	0	0	0	0	0	0	0	0		
S.Brown	1	0	1	0	0	0	0	0	1	0	0	1	1	0	0	0	0	0	0	0		
J.Hickman	1	0	1	0	0	1	0	0	0	0	0	0	0	0	0	0	0	0	0	0		
J.Hughes	0	0	0	0	0	0	0	0	0	0	0	2	1	0	0	0	0	0	0	0		
M.Overton	0	0	0	0	0	0	0	0	0	0	0	1	0	0	0	0	0	0	0	0		
M.Harvey	0	0	0	0	0	0	0	0	0	0	0	1	0	0	0	0	0	0	0	0		
R.Wayne	0	0	0	0	0	0	0	0	0	0	0	0	0	0	0	0	1	0	0	0		
Total	35	16	51	5	28	7	6	1	3	0	0	6	2	0	0	0	1	0	0	0		

Green Bay Packers vs Indianapolis Colts 10/7/2012 at Lucas Oil Stadium

First Half Summary

PERIOD SCORES

TIME OF POSSESSION

Packers	7 14 = 21	Packers	12:04
Colts	0 3 = 3	Colts	17:56

——————————————————————————————————————									
Team	Qtr	Time	Play Description (Extra Point) (Drive Info)	Visitor	Home				
Packers	1	2:07	J.Kuhn 2 yd. run (M.Crosby kick) (6-56, 2:33)	7	0				
Packers	2	12:25	Ja.Jones 6 yd. pass from A.Rodgers (M.Crosby kick) (8-65, 2:46)	14	0				
Colts	2	6:21	A.Vinatieri 24 yd. Field Goal (8-63, 3:09)	14	3				
Packers	2	4:21	R.Cobb 31 yd. pass from A.Rodgers (M.Crosby kick) (3-66, 2:00)	21	3				

	Green Bay Packers	Indianapolis Colts
TOTAL FIRST DOWNS	11	10
First Downs Rushing-Passing-by Penalty	3 - 6 - 2	3 - 5 - 2
THIRD DOWN EFFICIENCY	3-6-50%	3-11-27%
TOTAL NET YARDS	179	208
Total Offensive Plays	30	44
NET YARDS RUSHING	57	51
NET YARDS PASSING	122	157
Gross Yards Passing	122	174
Times thrown-yards lost attempting to pass	0-0	4-17
Pass Attempts-Completions-Had Intercepted	17 - 11 - 0	26 - 16 - 0
Punts-Number and Average	3 - 43	4 - 44.5
Penalties-Number and Yards	4 - 29	6 - 75
Fumbles-Number and Lost	0 - 0	1 - 0
Red Zone Efficiency	2-2-100%	0-1-0%
Average Drive Start	GB 31	IND 20

	Gr	een Ba	y Pack	ers			Indianapolis Colts										
RUSHING			ATT	YDS	AVO	G	LG	TD	RUSHING			ATT	YDS	AVC	3	LG	TD
C.Benson			7	20	2.	9	9	0	D.Brown			8	41	5.:	1	14	0
A.Rodgers			1	15	15.	0	15	0	A.Luck			2	9	4.	5	9	0
A.Green			3	13	4.	3	9	0	V.Ballard			3	1	0.3	3	3	0
J.Kuhn			2	9	4.	5	7	1	T.Hilton			1	0	0.0)	0	0
Total			13	57	4.	4	15	1	Total			14	51	3.0	5	14	0
PASSING	ATT	СМР	YDS	SK/YD	TD	LG	IN	RT	PASSING	ATT	СМР	YDS	SK/YD	TD	LG	IN	RT
A.Rodgers	17	11	122	0/0	2	31	0	125.1	A.Luck	26	16	174	4/17	0	30	0	81.2
Total	17	11	122	0/0	2	31	0	125.1	Total	26	16	174	4/17	0	30	0	81.3
PASS RECEIVING		TAR	REC	YDS	AVO	G	LG	TD	PASS RECEIVING		TAR	REC	YDS	AVC	3	LG	TD
R.Cobb		2	2	49	24.	5	31	1	R.Wayne		9	6	104	17.3	3	30	0
J.Nelson		5	2	29	14.	5	19	0	C.Fleener		4	3	28	9.3	3	18	0
C.Benson		2	2	21	10.	5	18	0	D.Avery		6	3	22	7.3	3	10	0
J.Finley		4	2	5	2.	5	3	0	T.Hilton		4	2	11	5.5	5	9	0
Ja.Jones		1	1	6	6.0	0	6	1	D.Brown		1	1	5	5.0	0	5	0
T.Crabtree		1	1	6	6.0	0	6	0	V.Ballard		1	1	4	4.0)	4	0
J.Kuhn		1	1	6	6.0	0	6	0	N.Palmer		1	0	0	0.0	0	0	0
D.Driver		1	0	0	0.0	0	0	0									
Total		17	11	122	11.	1	31	2	Total		26	16	174	10.9	9	30	0

Green Bay Packers		Regular Defensive Plays										Spe	ecial Te	Misc						
	TKL	AST	СОМВ	SK	/ YDS	TFL	Q	IN	PD	FF	FR	TKL	AST	FF	FR	BL	TKL	AST	FF	FR
M.Burnett	5	0	5	0	0	0	0	0	0	0	0	0	0	0	0	0	0	0	0	0
S.Shields	5	0	5	0	0	0	0	0	1	0	0	0	0	0	0	0	0	0	0	0
A.Hawk	3	2	5	0	0	1	. 0	0	0	0	0	0	0	0	0	0	0	0	0	0
D.Smith	3	1	4	1	0	0	2	0	0	0	0	0	0	0	0	0	0	0	0	0
Total	16	3	19	1	0	1	. 2	0	1	0	0	0	0	0	0	0	0	0	0	0

Green Bay Packers vs Indianapolis Colts 10/7/2012 at Lucas Oil Stadium

First Half Summary

Indianapolis Colts		Regular Defensive Plays										9	Misc							
	TKL	AST	СОМВ	SK	/ YDS	TFL	QH	IN	PD	FF	FR	TKL	AST	FF	FR	BL	TKL	AST	FF	FR
M.Fokou	3	1	4	0	0	0	0	0	0	0	0	1	0	0	0	0	0	0	0	0
J.Freeman	3	1	4	0	0	0	0	0	0	0	0	0	0	0	0	0	0	0	0	0
J.Gordy	2	1	3	0	0	0	0	0	0	0	0	0	0	0	0	0	0	0	0	0
A.Bethea	1	2	3	0	0	0	0	0	0	0	0	0	0	0	0	0	0	0	0	0
Total	9	5	14	0	0	0	0	0	0	0	0	1	0	0	0	0	0	0	0	0

First Quarter **Play By Play** 10/7/2012

IND wins toss, elects to Receive, and GB elects to defend the North goal.

M.Crosby kicks 74 yards from GB 35 to IND -9. C.Vaughn, Touchback.

Indianapolis	Colts	at	15:00
--------------	-------	----	-------

Green Bay Packers at 12:26

1-10-IND 20	(15:00) A.Luck pass short right to R.Wayne to IND 26 for 6 yards (C.Woodson).	
2-4-IND 26	(14:28) (Shotgun) A.Luck pass incomplete short right to D.Avery.	
3-4-IND 26	(14:23) A.Luck pass short left to R.Wayne to IND 45 for 19 yards (M.Burnett).	P1
<u>1-10-IND 45</u>	(13:50) (Run formation) D.Brown right end to IND 48 for 3 yards (J.Worthy).	
2-7-IND 48	(13:11) (Run formation) D.Brown up the middle to IND 49 for 1 yard (E.Walden; A.Hawk).	
3-6-IND 49	(12:37) (Shotgun) A.Luck pass incomplete short left to D.Avery (E.Walden).	

R1

R3

P4

R5

4-6-IND 49 (12:33) P.McAfee punts 42 yards to GB 9, Center-M.Overton, fair catch by R.Cobb.

1-10-GB 9	(12:26) (Run formation) A.Rodgers pass short left to J.Finley to GB 11 for 2 yards (C.Vaughn).
2-8-GB 11	(11:56) (Shotgun) A.Rodgers pass short left to J.Finley to GB 14 for 3 yards (J.Freeman).
3-5-GB 14	(11:19) (Shotgun) A.Rodgers scrambles left guard to GB 29 for 15 yards (J.Gordy).

1-10-GB 29 (10:43) (Run formation) C.Benson left tackle to GB 33 for 4 yards (A.Bethea; D.Nevis).

2-6-GB 33 (10:09) (Run formation) C.Benson left end pushed ob at GB 33 for no gain (K.Conner; C.Redding).

3-6-GB 33 (9:24) (Shotgun) A.Rodgers pass incomplete deep right to J.Nelson.

4-6-GB 33 (9:15) T.Masthay punts 57 yards to IND 10, Center-B.Goode. T.Hilton to IND 16 for 6 yards (J.Bush).

Indianapolis Colts at 9:08

1-10-IND 16

	Penalty on GB-C.Matthews, Defensive Offside, offsetting, enforced at IND 16 - No Play.	
	Penalty on IND-A.Castonzo, Illegal Use of Hands, offsetting.	
1-10-IND 16	(9:00) D.Brown right end pushed ob at IND 30 for 14 yards (S.Shields).	R2
1-10-IND 30	(8:26) A.Luck pass short right to T.Hilton to IND 39 for 9 yards (D.Smith).	

(9:08) A.Luck pass incomplete deep right to T.Hilton.

2-1-IND 39 (7:55) (Run formation) D.Brown up the middle to IND 47 for 8 yards (C.Woodson). **R**3

1-10-IND 47 (7:22) D.Brown right tackle to IND 48 for 1 yard (B.Raji).

PENALTY on GB-C.Matthews, Defensive Offside, 5 yards, enforced at IND 47 - No Play.

1-5-GB 48 (6:56) PENALTY on IND-W.Justice, False Start, 5 yards, enforced at GB 48 - No Play.

1-10-IND 47 (6:30) V.Ballard up the middle to IND 45 for -2 yards (A.Hawk).

2-12-IND 45 (5:50) (Shotgun) A.Luck pass short left to R.Wayne to GB 46 for 9 yards (T.Williams).

3-3-GB 46 (5:07) (Shotgun) A.Luck pass short right to C.Fleener to GB 44 for 2 yards (C.Woodson).

4-1-GB 44 (4:43) A.Luck right guard to GB 44 for no gain (A.Hawk).

Penalty on IND-D.Avery, Illegal Shift, declined.

Green Bay Packers at 4:40

1-10-GB 44	(4:40) (Run formation) C.Benson up the middle to GB 46 for 2 yards (D.Nevis).	
2-8-GB 46	(3:58) (Run formation) A.Rodgers pass short right to J.Nelson pushed ob at IND 35 for 19 yards (A.Bethea).	P2
<u>1-10-IND 35</u>	(3:51) C.Benson up the middle to IND 26 for 9 yards (K.Conner). IND-F.Moala was injured during the play. His return is Questionable.	

2-1-IND 26 (3:15) (Shotgun) C.Benson up the middle to IND 25 for 1 yard (J.Gordy).

1-10-IND 25 (2:56) (No Huddle) A.Rodgers pass incomplete deep left to J.Nelson (C.Vaughn).

PENALTY on IND-D.Nevis, Defensive Offside, 5 yards, enforced at IND 25 - No Play.

Penalty on IND-D.Nevis, Defensive 12 On-field, declined.

1-5-IND 20 (2:49) (Shotgun) A.Rodgers pass short right to C.Benson to IND 2 for 18 yards (C.Redding).

1-2-IND 2 (2:10) (Run formation) J.Kuhn up the middle for 2 yards, TOUCHDOWN.

M.Crosby extra point is GOOD, Center-B.Goode, Holder-T.Masthay.

GB 7 IND 0, 6 plays, 56 yards, 1 penalty, 2:33 drive, 12:53 elapsed

M.Crosby kicks 74 yards from GB 35 to IND -9. C. Vaughn, Touchback.

Indianapolis Colts at 2:07

1-10-IND 20	(2:07) (Shotgun) A.Luck pass short right to T.Hilton to IND 22 for 2 yards (E.Walden).
2-8-IND 22	(1:35) (Run formation) V.Ballard up the middle to IND 25 for 3 yards (D.Smith; A.Hawk).
3-5-IND 25	(:53) (Shotgun) A.Luck pass short right to D.Avery to IND 29 for 4 yards (S.Shields).
4-1-IND 29	(:22) P.McAfee punts 44 yards to GB 27, Center-M.Overton. R.Cobb to GB 35 for 8 yards (M.Overton).

Green Bay Packers at 0:11

Green Bay Packers vs Indianapolis Colts at Lucas Oil Stadium

1-10-GB 35 (:11) (Shotgun) A.Rodgers pass short right to J.Nelson to GB 45 for 10 yards (J.Powers).

END OF QUARTER		Time	First Downs				Efficiencies	
	Score	Poss	R	P	\mathbf{X}	T	3 Down	4 Down
Green Bay Packers	7	6:02	3	3	0	6	1/2	0/0
Indianapolis Colts	0	8:58	2	1	0	3	1/4	0/1

P6

Second Quarter Play By Play 10/7/2012 Green Bay Packers continued.

GB 14 IND 0, 8 plays, 65 yards, 1 penalty, 2:46 drive, 2:35 elapsed				
	M.Crosby extra point is GOOD, Center-B.Goode, Holder-T.Masthay.			
	PENALTY on IND, Unsportsmanlike Conduct, 15 yards, enforced between downs. Penalty on IND head coach.			
3-1-IND 6	(12:31) (Shotgun) A.Rodgers pass short right to Ja.Jones for 6 yards, TOUCHDOWN.	P9		
2-10-IND 15	(13:04) (Shotgun) A.Green up the middle to IND 6 for 9 yards (T.Zbikowski).			
	Timeout #1 by IND at 13:04.			
1-10-IND 15	PENALTY on IND-C.Redding, Unnecessary Roughness, 15 yards, enforced at IND 30. Penalty on IND-J.Hickman, Illegal Use of Hands, declined. (13:09) (Shotgun) A.Rodgers pass incomplete short middle to J.Finley (T.Zbikowski) [R.Mathis].	X8		
2-7-IND 33	(13:34) (No Huddle, Shotgun) A.Rodgers pass short middle to C.Benson to IND 30 for 3 yards (M.Fokou). GB-C.Benson was injured during the play. His return is Questionable.			
1-10-IND 36	(14:02) (Shotgun) C.Benson up the middle to IND 33 for 3 yards (J.Freeman).			
2-9-GB 46	(14:32) (Shotgun) A.Rodgers pass short middle to R.Cobb to IND 36 for 18 yards (A.Bethea; J.Gordy).	P7		
<u>1-10-GB 45</u>	(15:00) C.Benson left end to GB 46 for 1 yard (C.Vaughn).			

M.Crosby kicks 50 yards from 50 to end zone, Touchback.

1	-10-IND 20	(12:25) (Run formation) PENALTY on IND-W.Justice, False Start, 5 yards, enforced at IND 20 - No Play.	
1	-15-IND 15	(12:25) (Shotgun) A.Luck pass short left to D.Avery to IND 25 for 10 yards (S.Shields).	
2	-5-IND 25	(11:54) D.Brown right end to IND 25 for no gain (S.Shields). GB-B.Raji was injured during the play.	
3	-5-IND 25	(11:31) (Shotgun) A.Luck sacked at IND 17 for -8 yards (N.Perry).	
	10 PVD 22	D.Smith.	X4
1	-10-IND 32	(11:23) D.Brown up the middle to IND 35 for 3 yards (R.Pickett).	
2	-7-IND 35	(10:50) A.Luck sacked at IND 27 for -8 yards (C.Matthews). FUMBLES (C.Matthews), touched at IND 38, ball out of bounds at IND 30.	
3	-12-IND 30	(10:41) (Shotgun) A.Luck pass incomplete deep left to R.Wayne (C.Woodson).	
4	-12-IND 30	(10:37) P.McAfee punts 47 yards to GB 23, Center-M.Overton. R.Cobb to GB 32 for 9 yards (M.Fokou).	
Gre	en Bay Packers a	t 10:20	
1	-10-GB 32	(10:20) (Shotgun) A.Green left tackle to GB 33 for 1 yard (D.Freeney).	

1-10-GB 32	(10:20) (Shotgun) A.Green left tackle to GB 33 for 1 yard (D.Freeney).
2-9-GB 33	(9:49) (Shotgun) A.Rodgers pass incomplete short right to D.Driver.
3-9-GB 33	(9:42) (Shotgun) A.Rodgers pass incomplete short left to J.Nelson.
4-9-GB 33	(9:38) T.Masthay punts 36 yards to IND 31, Center-B.Goode, fair catch by T.Hilton.

Indianapolis Colts at 9:30

	·····	
1-10-IND 31	(9:30) (Shotgun) A.Luck pass deep right to R.Wayne to GB 40 for 29 yards (M.Burnett).	P5
<u>1-10-GB 40</u>	(9:00) (Run formation) V.Ballard up the middle to GB 40 for no gain (A.Hawk).	
2-10-GB 40	(8:23) (Shotgun) A.Luck pass short left to V.Ballard to GB 36 for 4 yards (M.Burnett).	
3-6-GB 36	(7:40) (Shotgun) A.Luck pass deep left to R.Wayne to GB 6 for 30 yards (M.Burnett) [J.Worthy].	P6
	Penalty on GB-C. Woodson, Defensive Pass Interference, declined.	
<u>1-6-GB 6</u>	(7:15) A.Luck pass incomplete short right to R.Wayne.	
2-6-GB 6	(7:11) (Shotgun) T.Hilton left end pushed ob at GB 6 for no gain (M.Burnett).	
3-6-GB 6	(6:30) (Shotgun) A.Luck pass incomplete short middle to N.Palmer (E.Walden).	

GB 14 IND 3, 8 plays, 63 yards, 3:09 drive, 8:39 elapsed

4-6-GB 6 (6:25) A.Vinatieri 24 yard field goal is GOOD, Center-M.Overton, Holder-P.McAfee.

 $P.McA fee\ kicks\ 66\ yards\ from\ IND\ 35\ to\ GB\ -1.\ R.Cobb\ pushed\ ob\ at\ GB\ 34\ for\ 35\ yards\ (M.Harvey).$

Green Bay Packers at 6:21, (1st play from scrimmage 6:15)

٠.	reen buy 1 uchers at 0.21, (1st pluy from serimmage 0.16)					
	1-10-GB 34	(6:15) (Run formation) A.Rodgers pass incomplete deep left to J.Nelson (C.Vaughn).				
		PENALTY on IND-C. Vaughn, Defensive Pass Interference, 30 yards, enforced at GB 34 - No Play.	X10			
	<u>1-10-IND 36</u>	(6:07) (Shotgun) A.Rodgers pass short right to T.Crabtree to IND 30 for 6 yards (M.Fokou).				
	2-4-IND 30	(5:39) (Shotgun) A.Green up the middle to IND 27 for 3 yards (M.Fokou).				
	3-1-IND 27	(4:54) (Shotgun) A.Rodgers pass short right to J.Nelson pushed ob at IND 11 for 16 yards (A.Bethea).				
		PENALTY on GB-J.Finley, Illegal Motion, 4 yards, enforced at IND 27 - No Play.				
	3-5-IND 31	(4:27) (Shotgun) A.Rodgers pass short middle to R.Cobb for 31 yards, TOUCHDOWN.	P11			

Green Bay Packers vs Indianapolis Colts at Lucas Oil Stadium

M.Crosby extra point is GOOD, Center-B.Goode, Holder-T.Masthay.

GB 21 IND 3, 3 plays, 66 yards, 1 penalty, 2:00 drive, 10:39 elapsed

M.Crosby kicks 74 yards from GB 35 to IND -9. C.Vaughn, Touchback.

Indianapolis	Colts	at	4:21
--------------	-------	----	------

	1-10-IND 20	(4:21) D.Brown left end to IND 29 for 9 yards (N.Perry).	
	2-1-IND 29	(3:57) (Run formation) D.Brown right end to IND 32 for 3 yards (C.Hayward; C.Woodson).	R7
	<u>1-10-IND 32</u>	(3:28) (Shotgun) A.Luck sacked at IND 32 for 0 yards (D.Smith).	
	2-10-IND 32	(2:49) (Shotgun) A.Luck pass short right to D.Avery to IND 40 for 8 yards (S.Shields).	
	3-2-IND 40	(2:08) (Shotgun) A.Luck pass short right to C.Fleener pushed ob at GB 42 for 18 yards (T.Williams).	P8
Tv	vo-Minute Warning		
	1-10-GB 42	(2:00) (Shotgun) A.Luck pass short left to D.Brown to GB 37 for 5 yards (D.Smith).	
	2-5-GB 37	(1:40) (No Huddle, Shotgun) A.Luck pass short left to R.Wayne ran ob at GB 26 for 11 yards.	P9
	<u>1-10-GB 26</u>	(1:35) (Shotgun) A.Luck pass incomplete short middle to C.Fleener [E.Walden].	
	2-10-GB 26	(1:32) (Shotgun) A.Luck sacked at GB 35 for -9 yards (M.Neal).	
		Timeout #1 by GB at 01:26.	
	3-19-GB 35	(1:26) (Shotgun) A.Luck pass incomplete short left to D.Avery (S.Shields).	
	4-19-GB 35	(1:22) A. Vinatieri 53 yard field goal is No Good, Wide Left, Center-M.Overton, Holder-P.McAfee.	
Gı	een Bay Packers a	t 1:17	
	1-10-GB 43	(1:17) (Shotgun) A.Rodgers pass short right to J.Kuhn pushed ob at GB 49 for 6 yards (J.Freeman).	

4-4-GB 49 (1:04) T.Masthay punts 36 yards to IND 15, Center-B.Goode, fair catch by T.Hilton.

2-4-GB 49

3-4-GB 49

Indianapolis Colts a	Indianapolis Colts at 0:56					
1-10-IND 15	(:56) (Shotgun) A.Luck pass short left to C.Fleener pushed ob at IND 23 for 8 yards (T.Williams).					
2-2-IND 23	(:50) (Shotgun) A.Luck pass incomplete deep right to R.Wayne [D.Smith].					
3-2-IND 23	3-2-IND 23 (:46) (Shotgun) A.Luck pass incomplete short left to C.Fleener (C.Woodson).					
	PENALTY on GB-C. Woodson, Defensive Holding, 5 yards, enforced at IND 23 - No Play.	X10				
1-10-IND 28	(:42) (Shotgun) A.Luck pass incomplete deep right to T.Hilton.					
2-10-IND 28	(:36) (Shotgun) A.Luck scrambles left end ran ob at IND 37 for 9 yards.					
3-1-IND 37	(:29) (Shotgun) A.Luck pass incomplete short right to T.Hilton (T.Williams).					
4-1-IND 37	(:25) P.McAfee punts 45 yards to GB 18, Center-M.Overton. R.Cobb to GB 17 for -1 yards (S.Brown).					

Green Bay Packers at 0:16

1-10-GB 17 (:16) (Shotgun) J.Kuhn up the middle to GB 24 for 7 yards (M.Fokou; J.Freeman).

(1:12) (Shotgun) A.Rodgers pass incomplete short right to J.Nelson.

(1:07) (Shotgun) A.Rodgers pass incomplete short right to J.Finley (S.Brown).

END OF QUARTER	Time			irst D	owns		Efficiencies		
	Score Pos	Poss	R	P	X	T	3 Down	4 Down	
Green Bay Packers	21	6:02	0	3	2	5	2/4	0/0	
Indianapolis Colts	3	8:58	1	4	2	7	2/7	0/0	

Play By Play Third Quarter 10/7/2012

GB elects to Receive, and IND elects to defend the South goal.

P.McAfee kicks 74 yards from IND 35 to GB -9. R.Cobb, Touchback.

(15:00) (Shotgun) A.Rodgers pass incomplete short left.

Green Bay Packers at 15:00

1-10-GB 20

	PENALTY on GB-T. Crabtree, Offensive Holding, 10 yards, enforced at GB 20 - No Play.
1-20-GB 10	(14:51) (Shotgun) A.Rodgers scrambles up the middle to GB 22 for 12 yards (T.Zbikowski).
2-8-GB 22	(14:11) (Shotgun) A.Rodgers pass short right to J.Finley to GB 28 for 6 yards (J.Powers).
3-2-GB 28	(13:24) (Shotgun) A.Rodgers pass short right intended for Ja.Jones INTERCEPTED by J.Powers at GB 39. J.Powers pushed ob at GB 39 for no gain (Ja.Jones).

Indianapolis Colts at 13:19

<u>1-8-GB 8</u>	(11:11) (Run formation) A.Luck pass short right to D.Allen for 8 yards, TOUCHDOWN.	P13
3-3-GB 14	(11:52) (Shotgun) A.Luck scrambles right end ran ob at GB 8 for 6 yards.	R12
2-10-GB 21	(12:37) V.Ballard left end to GB 14 for 7 yards (C.Wilson).	
<u>1-10-GB 21</u>	(12:43) (Run formation) A.Luck pass incomplete deep right to D.Avery.	
1-10-GB 39	(13:19) (Shotgun) A.Luck pass deep left to R.Wayne to GB 21 for 18 yards (T.Williams).	P11

GB 21 IND 10, 5 plays, 39 yards, 2:13 drive, 3:54 elapsed

P.McAfee kicks 74 yards from IND 35 to GB -9. R.Cobb, Touchback.

Green Bay Packers at 11:06

1-10-GB 20	(11:06) A.Rodgers pass incomplete short left to Ja.Jones.
2-10-GB 20	(11:03) (Shotgun) A.Rodgers sacked at GB 15 for -5 yards (C.Redding).
3-15-GB 15	(10:28) (Shotgun) A.Rodgers scrambles left end to GB 17 for 2 yards. A.Rodgers pass incomplete short left to J.Finley.
	PENALTY on GB-A.Rodgers, Illegal Forward Pass, 5 yards, enforced at GB 17.
4-18-GB 12	(10:16) T.Masthay punts 58 yards to IND 30, Center-B.Goode, fair catch by T.Hilton.

A. Vinatieri extra point is GOOD, Center-M.Overton, Holder-P.McAfee.

(10:08) D.Brown right tackle to IND 39 for 9 yards (D.Smith; A.Hawk).

Indianapolis Colts at 10:08

1-10-IND 30

2-1-IND 39	(9:47) D.Brown right tackle pushed ob at 50 for 11 yards (M.Burnett).	R14
<u>1-10-50</u>	(9:13) (Run formation) A.Luck pass short right to D.Allen to GB 42 for 8 yards (C.Matthews). IND-M.McGlynn was injured during the play.	
2-2-GB 42	(8:38) D.Brown right end ran ob at GB 32 for 10 yards.	R15
<u>1-10-GB 32</u>	(8:01) (Shotgun) A.Luck pass incomplete deep left to R.Wayne.	
2-10-GB 32	(7:56) (Shotgun) A.Luck pass short left intended for T.Hilton INTERCEPTED by T.Williams at GB 20. T.Williams to GB 20 for no gain (T.Hilton). The Replay Assistant challenged the pass completion ruling, and the play was REVERSED. (Shotgun) A.Luck pass incomplete short left to T.Hilton (T.Williams).	
3-10-GB 32	(7:50) (Shotgun) A.Luck pass incomplete short middle to R.Wayne (D.Smith) [E.Walden].	
4-10-GB 32	(7:45) A.Vinatieri 50 yard field goal is GOOD, Center-M.Overton, Holder-P.McAfee.	
	Penalty on GB-J.McMillian, Defensive Offside, declined.	

GB 21 IND 13, 8 plays, 38 yards, 2:26 drive, 7:18 elapsed

P.McAfee kicks 74 yards from IND 35 to GB -9. R.Cobb to GB 17 for 26 yards (J.Hughes).

Green Bay Packers at 7:42, (1st play from scrimmage 7:37)

1-10-GB 17	(7:37) (Run formation) A.Green left end to GB 18 for 1 yard (T.Zbikowski; J.Freeman).	
2-9-GB 18	(6:59) (Shotgun) A.Rodgers pass short left to D.Williams pushed ob at GB 26 for 8 yards (C.Vaughn; J.Freeman).	
3-1-GB 26	(6:26) (Run formation) A.Rodgers pass short right to A.Green pushed ob at GB 34 for 8 yards (A.Bethea).	P12
	PENALTY on IND-A.Bethea, Horse Collar Tackle, 15 yards, enforced at GB 34.	X13
<u>1-10-GB 49</u>	(5:59) (Run formation) A.Green left tackle to 50 for 1 yard (D.Nevis; K.Conner).	
2-9-50	(5:22) (Shotgun) A.Rodgers pass short left to D.Williams to IND 38 for 12 yards (S.Brown).	P14
1-10-IND 38	(4:46) (Shotgun) A.Rodgers pass incomplete short left to Ja.Jones.	
2-10-IND 38	(4:41) A.Green left end to IND 42 for -4 yards (K.Conner).	
	Timeout #1 by GB at 03:57.	
3-14-IND 42	(3:57) (Shotgun) A.Rodgers pass short left to Ja.Jones to IND 34 for 8 yards (C.Vaughn).	
4-6-IND 34	(3:22) M.Crosby 52 yard field goal is No Good, Wide Right, Center-B.Goode, Holder-T.Masthay.	

Green Bay Packers vs Indianapolis Colts at Lucas Oil Stadium

1-10-IND 42	(3:17) (Run formation) PENALTY on GB-J.Worthy, Encroachment, 5 yards, enforced at IND 42 - No Play.	
1-5-IND 47	(3:17) (Run formation) V.Ballard right end to IND 47 for no gain (C.Woodson).	
2-5-IND 47	(2:39) A.Luck pass short right to D.Allen to GB 42 for 11 yards (M.Burnett).	P16
<u>1-10-GB 42</u>	(1:59) A.Luck pass incomplete deep right to D.Avery.	
	PENALTY on GB-S.Shields, Defensive Pass Interference, 25 yards, enforced at GB 42 - No Play.	X17
<u>1-10-GB 17</u>	(1:53) (Run formation) A.Luck pass short left to D.Allen to GB 6 for 11 yards (D.Smith).	P18
<u>1-6-GB 6</u>	(1:14) (Run formation) V.Ballard up the middle to GB 3 for 3 yards (N.Perry).	
2-3-GB 3	(:28) (Run formation) M.Harvey reported in as eligible. A.Luck pass incomplete short middle to D.Allen.	
3-3-GB 3	(:23) (Shotgun) A.Luck up the middle for 3 yards, TOUCHDOWN.	R19
	TWO-POINT CONVERSION ATTEMPT. A.Luck pass to R.Wayne is incomplete. ATTEMPT FAILS.	

GB 21 IND 19, 6 plays, 58 yards, 2 penalties, 2:59 drive, 14:42 elapsed

X15

P.McAfee kicks 74 yards from IND 35 to GB -9. R.Cobb, Touchback.

Green Bay Packers at 0:18

1-10-GB 20 (:18) (Shotgun) A.Rodgers pass incomplete short left to R.Cobb.

 $PENALTY\ on\ IND-C. Vaughn,\ Defensive\ Holding,\ 5\ yards,\ enforced\ at\ GB\ 20\ -\ No\ Play.$

1-10-GB 25 (:15) (Shotgun) A.Green up the middle to GB 23 for -2 yards (J.Hickman).

END OF QUARTER		First Downs				Efficiencies		
	Score	Poss	R	P	X	T	3 Down	4 Down
Green Bay Packers	21	7:22	0	2	2	4	1/4	0/0
Indianapolis Colts	19	7:38	4	4	1	9	2/3	0/0

Fourth Quarter Play By Play 10/7/2012 Green Bay Packers continued. 2-12-GB 23 (15:00) (Shotgun) A.Rodgers pass incomplete deep middle to D.Williams. 3-12-GB 23 (14:57) (Shotgun) A.Rodgers sacked at GB 19 for -4 yards (D.Freeney). 4-16-GB 19 (14:37) T.Masthay punts 43 yards to IND 38, Center-B.Goode. T.Hilton to IND 45 for 7 yards (R.Francois). Indianapolis Colts at 14:26 1-10-IND 45 (14:26) (Run formation) D.Brown left tackle to GB 49 for 6 yards (C.Wilson). 2-4-GB 49 (13:47) (Run formation) A.Luck pass incomplete deep left to D.Avery. Timeout #1 by IND at 13:40. 3-4-GB 49 (13:40) (Shotgun) A.Luck pass short right to T.Hilton to GB 41 for 8 yards (J.McMillian). Penalty on GB-J.Worthy, Defensive Offside, offsetting, enforced at GB 49 - No Play. Penalty on IND-T.Hilton, Illegal Touch Pass, offsetting. (13:15) (Shotgun) A.Luck pass deep left intended for R.Wayne INTERCEPTED by C.Hayward at GB 29. C.Hayward to GB 29 for no gain 3-4-GB 49 (R.Wavne). Green Bay Packers at 13:08 1-10-GB 29 (13:08) (Shotgun) A.Rodgers scrambles up the middle pushed ob at GB 48 for 19 yards (A.Bethea). R16 1-10-GB 48 (12:32) (Run formation) A.Rodgers sacked at GB 42 for -6 yards (R.Mathis). IND-R.Mathis was injured during the play. His return is Questionable. 2-16-GB 42 (12:13) (Shotgun) A.Rodgers pass incomplete short left to D.Williams. 3-16-GB 42 (12:09) (Shotgun) A.Rodgers scrambles right end to IND 49 for 9 yards (J.Powers). 4-7-IND 49 (11:36) T.Masthay punts 34 yards to IND 15, Center-B.Goode, fair catch by T.Hilton. Indianapolis Colts at 11:27 1-10-IND 15 (11:27) (Run formation) A.Luck pass deep middle to R.Wayne to IND 41 for 26 yards (T.Williams). P20 1-10-IND 41 (10:49) (Run formation) D.Brown left end pushed ob at 50 for 9 yards (A.Hawk). PENALTY on GB-S.Shields, Face Mask (15 Yards), 15 yards, enforced at 50. X2.1 (10:24) (Run formation) D.Brown right end pushed ob at GB 37 for -2 yards (T.Williams). 1-10-GB 35 2-12-GB 37 (9:54) A.Luck pass deep left to T.Hilton to GB 11 for 26 yards (C.Woodson). P22 1-10-GB 11 (9:02) (Run formation) D.Brown up the middle to GB 10 for 1 yard (E.Walden). 2-9-GB 10 (8:16) (Shotgun) A.Luck pass incomplete short middle to T.Hilton [M.Neal]. 3-9-GB 10 (8:12) (Shotgun) A.Luck pass incomplete short middle to C.Fleener. 4-9-GB 10 (8:08) A. Vinatieri 28 yard field goal is GOOD, Center-M.Overton, Holder-P.McAfee. GB 21 IND 22, 8 plays, 75 yards, 1 penalty, 3:23 drive, 6:56 elapsed P.McAfee kicks 73 yards from IND 35 to GB -8. R.Cobb to GB 26 for 34 yards (J.Hughes). Green Bay Packers at 8:04, (1st play from scrimmage 7:58) 1-10-GB 26 (7:58) (Shotgun) A.Rodgers pass short right to Ja.Jones to 50 for 24 yards (K.Conner). P17 1-10-50 (7:28) (Run formation) A.Green right end to IND 45 for 5 yards (A.Bethea). 2-5-IND 45 (6:53) (Shotgun) A.Rodgers sacked at GB 49 for -6 yards (M.Fokou). 3-11-GB 49 (6:22) (Shotgun) A.Rodgers sacked at GB 42 for -7 yards (C.Redding). 4-18-GB 42 (5:56) T.Masthay punts 52 yards to IND 6, Center-B.Goode, fair catch by T.Hilton. Indianapolis Colts at 5:47 1-10-IND 6 (5:47) (Run formation) A.Luck pass incomplete short right to C.Fleener. 2-10-IND 6 (5:42) (Run formation) D.Brown up the middle to IND 7 for 1 yard (A.Hawk). 3-9-IND 7 (5:03) (Shotgun) A.Luck pass incomplete short left to T.Hilton. 4-9-IND 7 (4:58) P.McAfee punts 45 yards to GB 48, Center-M.Overton. R.Cobb to IND 49 for 3 yards (S.Brown; J.Hughes). Green Bay Packers at 4:44 1-10-IND 49 (4:44) (Run formation) A.Green up the middle pushed ob at IND 8 for 41 yards (J.Powers). R18 P19 1-8-IND 8 (4:34) (Run formation) A.Rodgers pass short middle to Ja.Jones for 8 yards, TOUCHDOWN. TWO-POINT CONVERSION ATTEMPT. A.Rodgers pass to Ja.Jones is incomplete. ATTEMPT FAILS. GB 27 IND 22, 2 plays, 49 yards, 0:14 drive, 10:30 elapsed

M.Crosby kicks 74 yards from GB 35 to IND -9. C. Vaughn, Touchback.

Indianapolis Colts at 4:30

1-10-IND 20	(4:30) (Shotgun) A.Luck	pass short right to C.Fleener to	IND 26 for 6 yards (D.Smith).

2-4-IND 26 (4:30) (No Huddle, Shotgun) PENALTY on IND-W. Justice, False Start, 5 yards, enforced at IND 26 - No Play.

	Green Bay Packers vs Indianapolis Colts at Lucas Oil Stadium	
2-9-IND 21	(4:06) (Shotgun) A.Luck pass incomplete short middle to R.Wayne (C.Woodson).	
3-9-IND 21	(4:03) (Shotgun) A.Luck pass short middle to R.Wayne to IND 36 for 15 yards (M.Burnett).	P23
1-10-IND 36	(3:33) (No Huddle, Shotgun) A.Luck pass short left to C.Fleener to IND 43 for 7 yards (C.Woodson).	
2-3-IND 43	(3:08) (No Huddle, Shotgun) A.Luck pass short right to R.Wayne to GB 45 for 12 yards (T.Williams).	P24
<u>1-10-GB 45</u>	(2:31) (No Huddle, Shotgun) A.Luck pass incomplete short left to T.Hilton (T.Williams) [C.Wilson].	
2-10-GB 45	(2:25) (Shotgun) D.Brown up the middle to GB 47 for -2 yards (D.Smith).	
Two-Minute Warning		
3-12-GB 47	(2:00) (Shotgun) A.Luck pass short right to R.Wayne to GB 32 for 15 yards (C.Woodson) [C.Matthews].	P25
	Timeout #2 by IND at 01:48.	
<u>1-10-GB 32</u>	(1:48) (Shotgun) A.Luck pass deep middle to R.Wayne to GB 14 for 18 yards (M.Burnett).	P26
<u>1-10-GB 14</u>	(1:26) (No Huddle) A.Luck pass incomplete short right to C.Fleener (N.Perry).	
2-10-GB 14	(1:22) (Shotgun) A.Luck pass short right to D.Brown to GB 11 for 3 yards (C.Hayward).	
3-7-GB 11	(:47) (Shotgun) A.Luck scrambles up the middle to GB 4 for 7 yards (D.Smith). The Replay Assistant challenged the first down ruling, and the play was Upheld. Timeout #3 by IND at 00:39.	R27

GB 27 IND 30, 13 plays, 80 yards, 3:55 drive, 14:25 elapsed

P28

 $(:39) \ (Shotgun) \ A.Luck \ pass \ short \ left \ to \ R. Wayne \ for \ 4 \ yards, \ TOUCHDOWN.$

TWO-POINT CONVERSION ATTEMPT. D.Brown rushes left guard. ATTEMPT SUCCEEDS.

P.McAfee kicks 74 yards from IND 35 to GB -9. R.Cobb, Touchback.

Green Bay Packers at 0:35

1-4-GB 4

In	dianapolis Colts at	0:03	
	2-10-IND 33	(:08) M.Crosby 51 yard field goal is No Good, Wide Right, Center-B.Goode, Holder-T.Masthay.	
		Timeout #3 by GB at 00:08.	
	<u>1-10-IND 33</u>	(:09) A.Rodgers spiked the ball to stop the clock.	
	<u>1-10-IND 47</u>	(:25) (Shotgun) A.Rodgers pass short right to D.Driver to IND 33 for 14 yards (J.Freeman).	P21
	2-3-GB 27	(:30) (Shotgun) A.Rodgers pass deep right to R.Cobb ran ob at IND 47 for 26 yards.	P20
		Timeout #2 by GB at 00:30.	
	1-10-GB 20	(:35) (Shotgun) A.Rodgers pass short middle to R.Cobb to GB 27 for 7 yards (J.Freeman; C.Redding).	

In

1-10-IND 41 (:03) A.Luck kneels to IND 40 for -1 yards.

END OF QUARTER		First Downs				Efficiencies		
	Score	Poss	R	P	X	T	3 Down	4 Down
Green Bay Packers	27	5:18	2	4	0	6	0/3	0/0
Indianapolis Colts	30	9:42	1	7	1	9	3/6	0/0

Miscellaneous Statistics Report

Green Bay Packers vs Indianapolis Colts 10/7/2012 at Lucas Oil Stadium

Ten Longest Plays for Green Bay Packers

Yards	Qtr	Play Start	Play Description
41	4	1-10-IND 49	(4:44) (Run formation) A.Green up the middle pushed ob at IND 8 for 41 yards (J.Powers).
31	2	3-5-IND 31	(4:27) (Shotgun) A.Rodgers pass short middle to R.Cobb for 31 yards, TOUCHDOWN.
26	4	2-3-GB 27	(:30) (Shotgun) A.Rodgers pass deep right to R.Cobb ran ob at IND 47 for 26 yards.
24	4	1-10-GB 26	(7:58) (Shotgun) A.Rodgers pass short right to Ja.Jones to 50 for 24 yards (K.Conner).
23	3	3-1-GB 26	(6:26) (Run formation) A.Rodgers pass short right to A.Green pushed ob at GB 34 for 8 yards (A.Bethea). PENALTY on IND-A.Bethea, Horse Collar Tackle, 15 yards, enforced at GB 34.
19	1	2-8-GB 46	(3:58) (Run formation) A.Rodgers pass short right to J.Nelson pushed ob at IND 35 for 19 yards (A.Bethea).
19	4	1-10-GB 29	(13:08) (Shotgun) A.Rodgers scrambles up the middle pushed ob at GB 48 for 19 yards (A.Bethea).
18	1	1-5-IND 20	(2:49) (Shotgun) A.Rodgers pass short right to C.Benson to IND 2 for 18 yards (C.Redding).
18	2	2-9-GB 46	(14:32) (Shotgun) A.Rodgers pass short middle to R.Cobb to IND 36 for 18 yards (A.Bethea; J.Gordy).
18	2	2-7-IND 33	(13:34) (No Huddle, Shotgun) A.Rodgers pass short middle to C.Benson to IND 30 for 3 yards (M.Fokou). GB-C.Benson was injured during the play. His return is Questionable. PENALTY on IND-C.Redding, Unnecessary Roughness, 15 yards, enforced at IND 30. Penalty on IND-J.Hickman, Illegal Use of Hands, declined.

Ten Longest Plays for Indianapolis Colts

Yards	Qtr	Play Start	Play Description
30	2	3-6-GB 36	(7:40) (Shotgun) A.Luck pass deep left to R.Wayne to GB 6 for 30 yards (M.Burnett) [J.Worthy].
29	2	1-10-IND 31	(9:30) (Shotgun) A.Luck pass deep right to R.Wayne to GB 40 for 29 yards (M.Burnett).
26	4	1-10-IND 15	(11:27) (Run formation) A.Luck pass deep middle to R.Wayne to IND 41 for 26 yards (T.Williams).
26	4	2-12-GB 37	(9:54) A.Luck pass deep left to T.Hilton to GB 11 for 26 yards (C.Woodson).
24	4	1-10-IND 41	(10:49) (Run formation) D.Brown left end pushed ob at 50 for 9 yards (A.Hawk).
19	1	3-4-IND 26	(14:23) A.Luck pass short left to R.Wayne to IND 45 for 19 yards (M.Burnett).
18	2	3-2-IND 40	(2:08) (Shotgun) A.Luck pass short right to C.Fleener pushed ob at GB 42 for 18 yards (T.Williams).
18	3	1-10-GB 39	(13:19) (Shotgun) A.Luck pass deep left to R.Wayne to GB 21 for 18 yards (T.Williams).
18	4	1-10-GB 32	(1:48) (Shotgun) A.Luck pass deep middle to R.Wayne to GB 14 for 18 yards (M.Burnett).
15	4	3-9-IND 21	(4:03) (Shotgun) A.Luck pass short middle to R.Wayne to IND 36 for 15 yards (M.Burnett).

Touchdown Sco	oring Information	Offense	Defense	Special Teams	
VISITOR	Green Bay Packers	4	0	0	
HOME	Indianapolis Colts	3	0	0	

Player Scoring Information

Club	Player	TD	Rush TD	Rec K TD	O TD	Punt In TD	t TD	Fum TD	Misc TD	FG	ХP	2Pt Rush	2Pt Rec	Sfty	Points
GB	Ja.Jones	0	0	2	0	0	0	0	0	0	0	0	0	0	12
GB	J.Kuhn	0	1	0	0	0	0	0	0	0	0	0	0	0	6
GB	R.Cobb	0	0	1	0	0	0	0	0	0	0	0	0	0	6
GB	M.Crosby	0	0	0	0	0	0	0	0	0	3	0	0	0	3
IND	A.Vinatieri	0	0	0	0	0	0	0	0	3	1	0	0	0	10
IND	A.Luck	0	1	0	0	0	0	0	0	0	0	0	0	0	6
IND	R.Wayne	0	0	1	0	0	0	0	0	0	0	0	0	0	6
IND	D.Allen	0	0	1	0	0	0	0	0	0	0	0	0	0	6
IND	D.Brown	0	0	0	0	0	0	0	0	0	0	1	0	0	2

Possession Detail	First Ha	alf	Second I	Half	Game		
	Visitor	Home	Visitor	Home	Visitor	Home	
Largest Lead	18	0	11	3	18	3	
Drives Leading	5	0	5	2	10	2	
Time of Possession Leading	6:13	0:00	9:37	1:06	15:50	1:06	
Largest Deficit	0	-18	-3	-11	-3	-18	
Drives Trailing	0	5	3	6	3	11	
Time of Possession Trailing	0:00	10:54	3:03	16:14	3:03	27:08	
Times Score Tied Up		0		0		0	
Lead Changes		1		3		4	

Playtime Percentage

Percent of playtime per player on offense, defense and special teams

Percent of playtime per player on offense, defense and special teams Green Bay Packers Indianapolis Colts													
	Offense		Defense	Special Teams		Offense			Defense		Special	Teams	
J Sitton	G	67 100%		5		W Justice	Т	96	100%			5	14%
T Lang	G	67 100%		5		A Shipley	С		100%			5	14%
B Bulaga	Т	67 100%		5		J Linkenbach	Т		100%			5	14%
M Newhouse	Т	67 100%		5	14%	A Castonzo	Т	96	100%			5	14%
J Saturday	С	67 100%				A Luck	QB		100%				
A Rodgers	QB	67 100%				M McGlynn	G	95	99%			5	14%
J Jones	WR	64 96%				D Avery	WR	94	98%				
J Nelson	WR	62 93%				R Wayne	WR	90	94%				
R Cobb	WR	44 66%		12	34%	T Hilton	WR	73	76%			7	20%
J Finley	TE	33 49%				D Brown	RB	68	71%				
T Crabtree	TE	30 45%				D Allen	TE	57	59%			15	43%
A Green	RB	27 40%		5	14%	C Fleener	TE	53	55%			5	14%
D Williams	TE	22 33%		16	46%	V Ballard	RB	22	23%			7	20%
J Kuhn	FB	21 31%		14	40%	L Brazill	WR	12	12%			19	54%
C Benson	RB	16 24%				D Jones	TE	7	7%			17	49%
R Taylor	TE	8 12%		29	83%	N Palmer	WR	2	2%			12	34%
D Driver	WR	8 12%				M Harvey	LB	1	1%	1	1%	26	74%
M Burnett	FS		96 100%	5	14%	D Carter	RB	1	1%			2	6%
C Matthews	LB		96 100%	1	3%	T Hills	Т	1	1%				
C Woodson	SS		96 100%			T Zbikowski	SS			67	100%	10	29%
T Williams	CB		96 100%			A Bethea	FS			67	100%		
S Shields	CB		95 99%	15	43%	J Powers	СВ			67	100%		
D Smith	LB		94 98%			C Vaughn	СВ			66	99%	5	14%
J McMillian	FS		80 83%	11	31%	J Freeman	LB			66	99%		
C Wilson	DE		56 58%	10	29%	D Freeney	LB			61	91%		
J Worthy	DE		54 56%	12	34%	J Gordy	СВ			47	70%	14	40%
A Hawk	LB		53 55%			C Redding	DE			46	69%		
N Perry	LB		49 51%			D Nevis	DT			42	63%	5	14%
E Walden	LB		46 48%	5	14%	R Mathis	LB			36	54%		
R Pickett	DT		45 47%	6	17%	M Fokou	LB			35	52%	12	34%
C Hayward	СВ		42 44%	11	31%	R Mathews	DE			28	42%	6	17%
M Neal	DE		33 34%	5	14%	A Johnson	NT			25	37%	5	14%
B Raji	NT		15 16%	40	2.40/	J Hickman	LB			23	34%	27	77%
D Moses	LB		6 6%	12	34%	K Conner	LB			19	28%	5	14%
M Jennings	SS		2 2%	11	31%	J Hughes	LB			15	22%	29	83%
B Jones	LB			29	83%	S Brown	SS				15%	29	83%
R Francois	LB			28	80%	F Moala	DT			7	10%		
J Lattimore	LB			23	66% 63%	M Tevaseu	NT			5	7%	7	20%
J Bush	СВ			22		D Butler	СВ			3	4%	19	54%
B Saine	RB LS			21 12	60% 34%	J Lefeged	FS			-		29	83%
B Goode	LS P			12	34% 34%		P					17	49%
T Masthay D Barclay	P G			12	34%	M Overton	LS					10	29%
M Crosby	K			10		A Vinatieri	K					5	14%
E Dietrich-Smith	G			5		B Sowell	T					5	14%
L DICHICI-SHIIIII	G			5	1470	_ 555	•					3	1170



67 Don Barclay, G/T, Rookie, West Virginia

- One of four non-drafted rookie free agents to make the club's openingday roster in 2012. Made the team on the strength of a preseason that saw saw him display versatility at both the guard and tackle positions.
- Was a three-year starter at LT in college, tying the school record by playing in 52 games with 39 starts, and twice being named an All-Big East Conference selection.
- ▶vs. San Francisco 49ers (9/9): Made his NFL debut, appearing on special teams as a member of the kickoff return unit.
- ▶vs. Chicago Bears (9/13): Played in the game on special teams, appearing on both the kickoff return unit and as part of the placement protection... Had a role in the game's most memorable play, a fake FG attempt late in the second quarter...On the play, he pulled from the left side of the line of scrimmage, serving as a lead blocker for TE Tom Crabtree who was on the receiving end of a shovel pass from P Tim Masthay...Led Crabtree through the hole before helping C/G Evan Dietrich-Smith drive S Chris Conte well away from the play and allowing Crabtree a clear path to the end zone for a 27-yard TD that put Green Bay ahead 10-0.
- ►at Seattle Seahawks (9/24) at Indianapolis Colts (10/7): Played in each game on special teams.

32 Cedric Benson, RB, 8th Year, Texas

- Veteran runner who was signed Aug. 12 and has emerged from training camp as the lead back in the Green Bay offense.
- Joined the Packers following a productive four-year stint with the Cincinnati Bengals that saw him lead the team in rushing each year, and post three consecutive 1,000-yard seasons from 2009-11.
- Was one of only five running backs in the NFL to run for 1,000 yards or more each of the last three seasons and his three-year rushing total of 3,429 yards ranked No. 7 in the league from 2009-11.
- ▶vs. San Francisco 49ers (9/9): Made his Packers debut, getting the start on offense and finishing the game with 18 yards on nine carries (2.0 avg.)
- ▶vs. Chicago Bears (9/13): Had a productive day against his original team, carrying 20 times for 81 yards (4.1 avg.) and adding four receptions for 35 yards (8.8 avg.)...Became the first Packers RB to exceed the 20-carry mark in a game since Brandon Jackson (22) did so at New England on Dec. 19, 2010.
- ►at Seattle Seahawks (9/24): Carried 17 times for 45 yards (2.6 avg.) and a TD...Scored the offense's lone TD, his first as a Packer, on a 1-yard plunge in the fourth quarter...Also caught four passes for 19 yards (4.8 avg.).
- ▶vs. New Orleans Saints (9/30): Provided an excellent balance for what was an especially productive day on offense, carrying 18 times for a season-high 84 yards (4.7 avg.)...Also made four catches out of the backfield for 22 yards (5.5 avg.).
- ▶at Indianapolis Colts (10/7): Started the game at RB but suffered an injury early in the second quarter when his foot got caught under LB Moise Fokou on a tackle following a 3-yard carry...Did not return following the injury, but carried seven times for 20 yards (2.9 avg.) and caught two passes for 21 yards (10.5 avg.) prior to going down...Accounted for 30 of 56 yards on the Packers first scoring drive late in the first quarter, one that culminated with a 2-yard TD plunge by FB John Kuhn.

11 Jarrett Boykin, WR, Rookie, Virginia Tech

- Non-drafted rookie free agent who earned a contract offer after first appearing as a tryout player at the team's rookie orientation camp May 11-13. One of four non-drafted rookies to make the team's opening-day roster joining G/T Don Barclay, LB Dezman Moses and S Sean Richardson.
- Went through the remainder of the offseason program with the club and was kept as the No. 6 WR after playing in all four of the team's preseason contests and finishing with a team-high 13 catches for 166 yards (12.8 avg.) and a TD.
- Finished his collegiate career at Virginia Tech as the school's all-time leader in both receptions (184) and receiving yards (2,884), while also adding 18 TDs.
- ▶vs. San Francisco 49ers (9/9): Listed as a gameday inactive for his first

professional game.

▶vs. Chicago Bears (9/13) - at Indianapolis Colts (10/7): Inactive.

75 Bryan Bulaga, T, 3rd Year, Iowa

- Has started 12 games at RT in each of his first two seasons as a pro and opens the 2012 season entrenched as the starter at RT as one of the emerging young players on offense for the Packers.
- Allowed just one sack in 2011, according to STATS LLC.
- ▶vs. San Francisco 49ers (9/9): Started at RT against the talented 49ers front seven and was part of a line that allowed QB Aaron Rodgers time to complete 30-of-44 attempts for 303 yards and two TDs, while being sacked three times during the game.
- ▶vs. Chicago Bears (9/13): Started at RT and appeared on all 68 offensive plays, also appearing on special teams...Had a hand in the game's most memorable play, a 27-yard TD pass from P Tim Masthay to TE Tom Crabtree on a fake field goal attempt in the second quarter...On the play, blocked out on the wing against WR Eric Weems, helping to create the large lane used by Crabtree on his way to the end zone.
- ►at Seattle Seahawks (9/24): Overcame what was a challenging first half for the offense as part of a line that helped produce three scoring drives and did not yield a sack in the second half.
- ▶vs. New Orleans Saints (9/30): Turned in a solid bounce-back performance as part of an offensive line that helped produce 421 yards of total offense, 30 first downs and four TD drives during the game...Protection unit was particularly proficient, allowing Rodgers to complete 31-of-41 passes for 319 yards and four TD passes, while pitching a shutout in the sack department.
- ▶at Indianapolis Colts (10/7): Started at RT on what was an uneven day for the offense...Helped produce three TD drives and 179 yards of offense before halftime, staking the team to a 21-3 lead.

42 Morgan Burnett, S, 3rd Year, Georgia Tech

- Started each of the team's 16 regular-season games in 2011, the first two at strong safety and the final 14 at free safety in place of an injured Nick Collins (neck), one of only two Green Bay defenders to start all 16 games (NT B.J. Raji).
- Despite a hand injury that required him to play with a cast for a portion of the season, he continued to fill in the statistics sheet in first full season of action, establishing new career bests with a secondary-high 107 tackles (83 solo), 14 passes defensed, three interceptions, two forced fumbles, two fumble recoveries and a sack.
- ▶vs. San Francisco 49ers (9/9): Started at FS and finished with six tackles (two solo).
- ▶vs. Chicago Bears (9/13): Posted six tackles (four solo) for the second consecutive week, also adding his first two passes defensed of the young season...Part of a secondary that collected four INTs and helped limit Chicago to just 74 net passing yards during the game.
- ▶at Seattle Seahawks (9/24): Finished with four assisted tackles.
- ▶vs. New Orleans Saints (9/30): Finished as the team's leading tackler with 13 stops (six solo) and a pass defensed during the game...Made a key tackle for loss on a short pass from QB Drew Brees to RB Mark Ingram on a first-down play from the Green Bay 1-yard line in the third quarter... The subsequent two plays were incomplete passes and New Orleans was forced to attempt a FG on fourth down.
- ▶at Indianapolis Colts (10/7): Led the defense with 11 tackles (10 solo) and added a pass defensed.

24 Jarrett Bush, CB, 7th Year, Utah State

- Has played in all 16 games for four straight seasons.
- Served as both the dime and nickel CB at times during the 2011 season, making 21 tackles (14 solo), while posting a career-high two interceptions and his first career sack.
- Tied for the team lead with 12 special teams tackles in 2011, his sixth straight season with a double-digit tackle total on special teams, becoming the first Packer to accomplish the feat since the statistic began being

recorded in 1976.

- Current streak of 78 consecutive games played (including postseason) ranks No. 2 on the team behind K Mason Crosby (93).
- ▶vs. San Francisco 49ers (9/9): Started at CB and finished with five tackles (four solo), also recording a tackle on in kickoff coverage on special teams. ▶vs. Chicago Bears (9/13): Returned to his role on special teams, where he tallied another tackle on the kickoff team...Also helped limit WR Devin Hester to just two punt returns for 8 yards (4.0 avg.), as a member of the coverage unit that landed three kicks inside the 20-yard line.
- ▶at Seattle Seahawks (9/24): Appeared in the game, mostly on special teams, finishing with one coverage tackle...Also downed a second-quarter punt by P Tim Masthay at Seattle's 1-yard line.
- ▶vs. New Orleans Saints (9/30): Played on special teams and was credited with a tackle in kickoff coverage...Helped contain dangerous returner RB Darren Sproles to just one punt return for 4 yards and three kickoff returns for 91 yards (30.3 avg.).
- ▶at Indianapolis Colts (10/7): Played on special teams, recording a tackle in punt coverage where he helped limit the Colts to just two returns for 13 yards (6.5 avg.) on seven punts, four of them secured inside the Indianapolis 20-yard line.

18 Randall Cobb, WR, 2nd Year, Kentucky

- Second-year man who continues to see an increased role as both a runner and receiver on offense, while also serving at the team's primary kick returner
- Ranked No. 2 in the NFL in kickoff return average (27.7) and No. 7 in the league in punt return average (11.3) in 2011. Checked in at No. 1 and No. 2 in those respective categories among rookies on his way to earning All-Rookie honors from *Pro Football Weekly/PFWA* as a kickoff returner.
- As a receiver, netted 25 catches for 375 yards (15.0 avg.) and also carried the ball twice for 5 yards (2.5 avg.) in 2011.
- ▶vs. San Francisco 49ers (9/9): Opened the season with a bang for the second consecutive year with a leading performance on both offense and special teams...Followed his NFL-record 108-yard kickoff return for a TD in last season's opener vs. New Orleans with a fourth-quarter punt return that he took 75 yards for a TD, his third return in just his 17th career regular-season game...Is now tied for second in team history for career kick return TDs (Travis Williams, six), having taken two punts and one kickoff back for scores...According to the Elias Sports Bureau, he became the first player in NFL history to score on a kick return (punt or kickoff) in Week 1 each of his first two seasons in the league. On the play, eluded defenders to the outside and then raced up the right sideline past P Andy Lee on his way to the end zone...Offensively, posted career highs with both his nine catches and 77 yards.
- ▶vs. Chicago Bears (9/13): Finished with one catch for 20 yards to go with one carry for 28 yards, the longest rush of his career...Also had a 16-yard punt return.
- ▶at Seattle Seahawks (9/24): Made one catch for a loss of 1 yard and carried once for 20 yards, his second 20-plus-yard rush in as many weeks...Was limited in the return game, having his three punt returns go for just 12 yards (4.0 avg.) and his only returnable kickoff netting 23 yards.
- ▶vs. New Orleans Saints (9/30): Finished second on offense with both his seven catches and 66 yards (9.4 avg.), seeing extended action in the second half after WR Greg Jennings left the game with a groin injury.
- ▶at Indianapolis Colts (10/7): Again saw increased action with Jennings sidelined due to injury and finished with four catches for a team-leading and career-high 82 yards (20.5 avg.) and a TD, his first receiving score of the season...Scored on a 31-yard play in the second quarter that extended the Green Bay lead to 21-3 (following PAT), after running a slant in front of CB Jerraud Powers out of the right slot, catching a bullet from Rodgers and cruising untouched into the end zone...Also had four punt returns for 19 yards (4.8 avg.) and three kickoff returns for 95 yards (31.7 avg.), including a season-long 35 yarder.

83 Tom Crabtree, TE, 3rd Year, Miami (Ohio)

- Started a career-high nine contests in 2011 and recorded a career-best six catches for 38 yards and a TD.
- Ranked No. 3 on the team with the 18 special teams tackles from 2010-11, trailing only CBs Jarrett Bush (24) and Pat Lee (19).
- ▶vs. San Francisco 49ers (9/9): Appeared in the game on special teams and on offense, but did not record any statistics.
- ▶vs. Chicago Bears (9/13): Had the leading role in the game's most memorable play, a 27-yard TD off of a shovel pass on a fake field goal late in the second quarter...On the play, lined up at his normal position on the left end of the line of scrimmage...At the snap, turned to the inside of the formation to collect the pass from P Tim Masthay, before cutting up the field through the right side of the line behind a series of blocks from C/G Evan Dietrich-Smith, G/T Don Barclay and T Bryan Bulaga and racing untouched into the end zone...The play converted a fourth-and-26 from the 27-yard line and marked the second regular-season TD reception of his career.
- ▶at Seattle Seahawks (9/24): Was limited during the practice week with a lingering shoulder injury and was listed as a gameday inactive for the first time in his career, breaking a streak of 39 consecutive games played dating back to the 2010 season opener.
- ▶vs. New Orleans Saints (9/30): Returned to action and got the start as part of a two-tight end set...Finished with one catch for 16 yards.
- ▶at Indianapolis Colts (10/7): Started as part of a three-TE set and finished with one catch for 6 yards.

2 Mason Crosby, K, 6th Year, Colorado

- In 2011, set an NFL record for the most points scored by a player in his first five seasons with 649, besting the previous mark held by Washington K Chip Lohmiller (625, 1988-92).
- Converted a career-best 85.7 percent of the field goals he attempted in 2011 (24-of-28), ranking No. 3 in the NFL with 140 points and becoming only the sixth player in the history of the league to register two 140-point seasons (141 in 2007).
- Has not missed a game in his career, playing in 93 straight games (including postseason), the longest current streak on the team.
- ▶vs. San Francisco 49ers (9/9): Did not attempt a FG, but did make both of his PAT tries and boomed three touchbacks on his four kickoffs.
- ▶vs. Chicago Bears (9/13): Converted each of his first three FG attempts on the young season, boasting makes of 48, 35 and 54 yards during the game...The 54-yarder came early in the fourth quarter and marked the longest FG by a Packer in Lambeau Field history, besting the previous record of 53 yards...Also had a hand in the game's most memorable play, a fake FG late in the second quarter that resulted in a 27-yard TD pass from P Tim Masthay to TE Tom Crabtree...On the fake, released out to the left side of the field mocking a potential pass pattern...Drew CB Charles Tillman away from the shovel pass inside to Crabtree, thus creating one less defender in the pursuit of the ball...Also hit three of his five kickoffs for touchbacks and was successful on all three PAT attempts.
- ▶at Seattle Seahawks (9/24): Converted both of his FG tries during the game, htiting from both 29 and 40 yards in the third quarter to pull the Packers to within a point at 7-6 after being shut out in the first half...Also kicked two of his four kickoffs for touchbacks.
- ▶vs. New Orleans Saints (9/30): Did not attempt a FG, but was good on all four of his PATs...Was efficient in the kickoff game, helping to limit explosive return man Darren Sproles to just 91 yards on three returns (30.3 avg.), also hitting two touchbacks.
- ▶at Indianapolis Colts (10/7): Had his most challenging day as a professional, missing both FG attempts on the afternoon, including a 51-yarder he pulled wide left that would have tied the score 30-30 with :03 remaining in regulation...First miss was a 52-yarder he pushed wide to the right late in the third quarter...Did have a productive day on kickoffs, hitting five touchbacks without allowing a return.

Streaks & Milestones

- Has 13 FGs of 50 yards or more in his career, and 18 games with three or more FGs.
- Reached 600 points after 74 career games, the second-fastest player to hit the 600-mark in club history behind only RB Paul Hornung (71

contests).

• In his career, is 136-of-172 (79.1) on FGs, and 267-of-269 on PATs (99.3).

76 Mike Daniels, DE, Rookie, Iowa

- Young defender who will look to contribute as an interior pass rusher in the team's various sub-packages as a rookie.
- Selected by the Packers at the end of the fourth round (No. 132 overall) with the first of four free-agent compensatory draft choices received following the 2011 season.
- Appeared in 47 games with 21 starts during his four-year career, tallying 123 tackles (54 solo), including 27 for loss and 15½ sacks for lowa teams that played in four bowl games (with three wins) over that span.
- Had his best season as a senior in 2011, starting all 13 games and earning second-team All-Big Ten distinction from the league's coaches after setting new career highs with 67 tackles (32 solo), 13½ for loss, a teamhigh nine sacks and a pass defensed.
- ▶vs. San Francisco 49ers (9/9): Listed as a gameday inactive for his first NFL game.
- ▶vs. Chicago Bears (9/13): Made his NFL debut against the division-rival Bears, appearing on 14 plays and finishing with one solo tackle that was also his first career sack...Play came in the fourth quarter when he fought off a block from veteran C Roberto Garza and wrapped up QB Jay Cutler as he stepped forward in the pocket for a 1-yard loss.
- ►at Seattle Seahawks (9/24): Appeared in the game on defense, but did not record any statistics.
- ▶vs. New Orleans Saints (9/30): Appeared on both defense and special teams, recording an assisted tackle on defense.
- ▶at Indianapolis Colts (10/7): Returned to the inactive list following the activation of DE Mike Neal from reserve/suspended.

62 Evan Dietrich-Smith, C/G, 3rd Year, Idaho State

- The primary reserve at each of the three interior OL positions and also a contributor on special teams.
- In 2011, played in all 16 regular-season games for the first time in his career and made three starts, two at RG and one at LG.
- Entered the NFL with Green Bay in 2009 as a non-drafted free agent and was the lone non-drafted rookie to make the Packers' opening-day roster that season.
- ▶vs. San Francisco 49ers (9/9): Appeared in the game exclusively on special teams.
- ▶vs. Chicago Bears (9/13): Participated on special teams, playing an integral role in the game's most memorable play, a 27-yard TD pass on a fake field goal attempt late in the second quarter...As part of the protection unit on the play, blocked out on S Chris Conte, driving the DB away from the line of scrimmage and helping to create the wide lane used by TE Tom Crabtree as he raced into the end zone to give the Packers a 10-0 lead (following PAT).
- ►at Seattle Seahawks (9/24) at Indianapolis Colts (10/7): Played on special teams.

80 Donald Driver, WR, 14th Year, Alcorn State

- Sits atop the franchise record book for the most receptions (738) and the most receiving yards (10,103) in team history. Also ranks No. 1 in franchise history for the most 1,000-yard seasons with seven, highlighted by six straight from 2004-09, also a team record.
- Has caught 50-plus passes in a season a franchise-record nine times in his career (2002-10), topping WRs James Lofton and Sterling Sharpe (seven each).
- Surpassed QB Bart Starr for No. 2 in team history for most games played with 197, now trailing only QB Brett Favre (255).
- With 60 career TD receptions, ranks No. 3 in franchise annals behind only Don Hutson (99) and Sharpe (65).
- Has played in all 16 games in eight of his 13 seasons in the NFL.
- ►vs. San Francisco 49ers (9/9): Appeared in the game on offense, but did not record any statistics.
- ▶vs. Chicago Bears (9/13): Played in the game on offense and caught a 26-yard TD from QB Aaron Rodgers in the fourth quarter that extended

the Green Bay lead to 23-3...The scoring play was his lone reception of the game and marked the 60th receiving TD of his career.

- ►at Seattle Seahawks (9/24): Appeared in the game on offense, but did not record any statistics.
- ▶vs. New Orleans Saints (9/30): Finished with one catch for 3 yards.
- ▶at Indianapolis Colts (10/7): Game marked his 197th in a Green Bay uniform, moving him past QB Bart Starr for No. 2 all-time in team history behind QB Brett Favre...Made one catch for 14 yards, a key play that came with :25 remaining in the fourth quarter...The catched moved the Packers to the Indianapolis 33-yard line for a 51-yard FG attempt to tie the game near the end of regulation.

Streaks & Milestones

- Is tied for fourth in club history with 22 career 100-yard receiving games.
- Reached 50 catches for nine consecutive seasons (2002-10) a team record and had over 1,000 yards receiving in six straight seasons (2004-09).
- Ranks first in receptions (360) and yards (4,980) at Lambeau Field.
- Ranks No. 2 all-time in team history for total yards from scrimmage (10,320; 217 rush, 10,103 rec.), trailing only RB Ahman Green (11,048; 8,322 rush, 2,726 rec.).

88 Jermichael Finley, TE, 5th Year, Texas

- Is tied for No. 2 in the franchise single-season record books for most receptions by a tight end in a season (55 in 2009 and 2011) and ranks No. 2 in receiving yards (767 in 2011), trailing only Paul Coffman in both categories (56 catches in '79, 814 yards in '83).
- The lone tight end in team history to register two 55-catch seasons and is one of only two tight ends (Coffman) to record two 600-yard campaigns.
- ▶vs. San Francisco 49ers (9/9): Started at TE and finished with seven catches for 47 yards (6.7 avg.) and a TD...Capped 10-play, 80-yard drive to score the team's first TD of the young season, catching a 1-yard slant between two defenders in the end zone in the second quarter.
- ▶vs. Chicago Bears (9/13): Collected four catches for 26 yards (6.5 avg.).
- ▶at Seattle Seahawks (9/24): Finished with four catches for a team-high 60 yards (15.0 avg.)...Two of his catches converted key third downs on a pair of second-half scoring drives, including his game-long 31-yarder that continued a march toward the offense's first FG in the third quarter.
- ▶vs. New Orleans Saints (9/30): Was particularly productive with his limited opportunities, finishing with 54 yards on four catches (13.5 avg.), seeing each of his receptions move the chains for first downs.
- ▶at Indianapolis Colts (10/7): Finished with three catches for 11 yards (3.7 average)...Suffered a shoulder injury diving for a deep throw near the sideline in the third quarter and did not return.

49 Robert Francois, LB, 3rd Year, Boston College

- Versatile backup linebacker and special teams performer who spent the entire season on the active roster for the first time in 2011 and saw the most extensive playing time of his career late in the year.
- Played in 11 games with two starts, tallying 21 tackles (15 solo), two interceptions, three passes defensed and a forced fumble as an injury replacement for LB A.J. Hawk (calf) in 2011.
- ▶vs. San Francisco 49ers (9/9): Appeared in the game on special teams and was credited with a tackle on the punt coverage team.
- ▶vs. Chicago Bears (9/13): Appeared in the game on special teams and recorded a tackle on the punt team when he wrapped up and carried the dangerous WR Devin Hester out of bounds on a fourth-quarter punt return that went for only 1 yard.
- ►at Seattle Seahawks (9/24): Played in the game on special teams and was credited with one coverage tackle.
- ►vs. New Orleans Saints (9/30): Appeared in the game on special teams, but did not record any statistics.
- ▶at Indianapolis Colts (10/7): Helped lead the coverage units, notching a tackle on the punt team as part of a unit that limited Indianapolis to just two returns for 13 yards (6.5 avg.) on seven kicks.

61 Brett Goode, LS, 5th Year, Arkansas

- Reliable long snapper who has performed the job for the past four-plus seasons, having appeared in all 69 regular-season games and six playoff contests since joining the club.
- Helped key an all-around improvement for the special teams in 2011, one that saw the units climb to No. 13 overall in the annual *Dallas Morning News* rankings, the team's highest finish since 2007.
- Played a critical role in P Tim Masthay posting 45.6-yard gross and 38.6-yard net punting averages in 2011, each of which set new franchise records. Also centered a placement operation that saw K Mason Crosby produce a career season, one that resulted in his being named a first alternate for the Pro Bowl.
- ►vs. San Francisco 49ers (9/9): Snapped for each of Masthay's six punts, four of which were down inside the 20-yard line.
- ▶vs. Chicago Bears (9/13): Snapped for all three of Crosby's successful FG attempts, including his 54-yarder in the fourth quarter that set a new team record for a FG by a Packers kicker at Lambeau Field...Also centered the game's highlight play, a fake field goal attempt in the second quarter that resulted in a 27-yard TD pass from Masthay to TE Tom Crabtree...On the play, snapped the ball to the holder Masthay and then threw a cut-block that wiped out DE Israel Idonije, allowing a clear path for Crabtree to take the shovel pass from Masthay and dart up the field for the score.
- ►at Seattle Seahawks (9/24): Centered both of Crosby's successful thirdquarter FGs and all six of Masthay's punts, three of which were downed inside the 20-yard line.
- ▶vs. New Orleans Saints (9/30): Snapped for all four PATs and both punts during the game...Was on the front end of a successfully executed trick play for the second time in three weeks when his direct snap to FB John Kuhn on a second-quarter fake punt on a fourth-and-1 resulted in a 5-yard gain that extended an eventual TD drive.
- ▶at Indianapolis Colts (10/7): Delievered snaps for each of Crosby's unsuccessful second-half FG tries and also all seven of Masthay's punts.

20 Alex Green, RB, 2nd Year, Hawaii

- Young runner who has come back from the knee injury that prematurely ended his rookie season in 2011.
- Played in four contests as a rookie in 2011, primarily on special teams but also as the No. 3 running back, before seeing his debut season cut short by a knee injury sustained at Minnesota in Week 7.
- ▶vs. San Francisco 49ers (9/9): Dressed for the game, but did not play.
- ▶vs. Chicago Bears (9/13): Made his season debut, his first regular-season action since Week 7 of 2011, and carried twice for 2 yards (1.0 avg.).
- ▶at Seattle Seahawks (9/24): Dressed for the game, but did not play.
- ▶vs. New Orleans Saints (9/30): Played on special teams, but did not record any statistics.
- ▶at Indianapolis Colts (10/7): Saw extended action after starter Cedric Benson suffered a foot injury in the second quarter...Finished with career highs in carries (nine) and yards (55), and ripped off his career-long 41-yard run to set up a go-ahead TD late in the fourth quarter...On the play, took a hand-off from QB Aaron Rodgers on the first play of the drive...Followed a lead block from TE Ryan Taylor through the hole off LG and then put a move on S Tom Zbikowski in the open field before cutting back to the right past S Antoine Bethea and racing up the sideline where he was pushed out of bounds at the Indianapolis 8-yard line...Set up a TD pass from Rodgers to James Jones on the next play that gave Green Bay a 27-22 lead with 4:34 remaining...Marked the longest run by a Packer since RB Ryan Grant's 80-yarder vs. Oakland on Dec. 11, 2011.

6 Graham Harrell, QB, 1st Year, Texas Tech

- •The team's primary backup behind reigning league MVP QB Aaron Rodgers. Played extensively in all four of the team's exhibition contests, completing 45-of-78 attempts for 484 yards with three TDs and two INTs.
- Finished the preseason with an exclamation point, throwing for 223 yards and two TDs on 13-of-15 passing, posting a perfect QB rating of 158.3 in the finale vs. Kansas City (Aug. 30).
- ▶vs. San Francisco 49ers (9/9): Dressed for the game, but did not play, serv-

ing as the No. 2 QB behind Rodgers.

- ▶vs. Chicago Bears (9/13): Dressed, but did not see any action.
- ▶at Seattle Seahawks (9/24): Dressed for the game, but did not play.
- ▶vs. New Orleans Saints (9/30): Made his regular-season NFL debut in the third quarter when Rodgers was forced to leave the game after being poked in the eye...Inherited a first-and-goal at the New Orleans 2-yard line, but on his first snap, got stepped on by C Jeff Saturday while retreating to hand off to RB Cedric Benson...Tried to complete the exchange, but fumbled and surrendered possession to the Saints.
- ▶at Indianapolis Colts (10/7): Did not play.

50 A.J. Hawk, LB, 7th Year, Ohio State

- Productive, assignment-sure defender entering his seventh season, having played in 99 of a possible 101 regular-season games with 96 starts in his six-plus years.
- Started all 14 games in which he appeared in 2011, missing the first two contests of his career following a calf injury.
- When healthy, maintained his role as the lead defensive communicator and finished third on the team with 104 tackles (73 solo), in addition to posting 1½ sacks and five passes defensed. Was also voted by teammates to serve as a playoff captain for the second consecutive season.
- ▶vs. San Francisco 49ers (9/9): Led the defense with a team-high 17 tack-les (12 solo)...One of his stops came when he teamed with DB Charles Woodson to stop RB Frank Gore on a third-and-1 at the Green Bay 25-yard line late int he first half to force a FG.
- ▶vs. Chicago Bears (9/13): Finished with five tackles (three solo)...Stuffed a screen pass to RB Matt Forté in the first quarter, beating a block by C Roberto Garza to drop Forté for a 1-yard loss.
- ►at Seattle Seahawks (9/24): Tied for the lead among LBs with eight tackles (all solo), helping to hold Seattle to just 14 first downs and 238 total yards during the game.
- ►vs. New Orleans Saints (9/30): Started on defense, but was featured in a more limited role with the defense in DB-heavy personnel groupings to match the Saints' spread attack...Finished with five tackles (all solo).
- ▶at Indianapolis Colts (10/7): Appeared on 50 plays, finishing with eight tackles (six solo)...Made a tackle for loss when he shot through the line on the Colts' second drive and dropped RB Vick Ballard for a 2-yard loss... Also thwarted a sneak by QB Andrew Luck on a fourth-and-1 play in the first quarter to force a turnover on downs.

29 Casey Hayward, CB, Rookie, Vanderbilt

- Drafted by the Packers with the second of two second-round selections (No. 62 overall). Became the highest-drafted defensive back out of Vanderbilt since CB Fred Vinson in 1999, who was selected by the Packers in the second round (No. 47 overall).
- Played in 50 games with 37 starts during his career and posted 199 tackles (146 solo), 15 interceptions, 46 passes defensed and three forced fumbles. Finished his career tied for No. 1 in school history with the 15 career interceptions, matching the mark posted by Leonard Coleman (1980-83).
- ▶vs. San Francisco 49ers (9/9): Made his NFL debut on special teams, recording a tackle in kickoff coverage when he brought down RB Kendall Hunter after a 31-yard return in the fourth quarter.
- ▶vs. Chicago Bears (9/13): Saw extended action on defense as part of the various sub-packages, primarily as the team's fourth CB in the dime personnel grouping...Finished with three tackles (all solo), as part of a defense that helped hold the Bears to just 74 net passing yards during the game.
- ▶at Seattle Seahawks (9/24): Saw playing time on defense as part of the team's DB-heavy subpackages, finishing with one solo tackle and his first career pass defensed...Broke up a pass from QB Russell Wilson to WR Golden Tate on a third-down play that forced a punt in the second quarter... Also recorded a tackle on special teams.
- ▶vs. New Orleans Saints (9/30): Saw extended scrimmage action against the Saints spread attack, finishing with a season-high eight tackles (six solo) and a pass defensed...Broke up a third-down pass from QB Drew Brees intended for WR Margues Colston in the second quarter to force a punt.
- ▶at Indianapolis Colts (10/7): Appeared on 43 plays and finished with two

tackles (both solo) and his first career INT...Recorded the INT early in the fourth quarter when he was matched in coverage with veteran WR Reggie Wayne...Mirrored Wayne on an out-and-up route down the sideline and got his head around in time to pick off QB Andrew Luck's throw.

31 Davon House, CB, 2nd Year, New Mexico State

- Carried the momentum of a strong offseason into the 2012 training camp where he was vying for the No. 2 CB position on defense. Suffered a shoulder injury in the exhibiton opener at San Diego (Aug. 9) and was sidelined for the remainder of the preseason.
- Appeared in just two games as a rookie, playing only on special teams, where he was credited with one tackle.
- ▶vs. San Francisco 49ers (9/9): Practiced during the week with a protective harness on his shoulder but was listed as a gameday inactive.
- ▶vs. Chicago Bears (9/13) at Indianapolis Colts (10/7): Inactive.

85 Greg Jennings, WR, 7th Year, Western Michigan

- Ranks in the top 10 in franchise history in receptions (7th, 401), receiving yards (8th, 6,249) and touchdown catches (t-5th-50).
- · Earned Pro Bowl recognition each of the past two seasons.
- One of just five receivers in team history to post three consecutive 1,000yard seasons (2008-10), joining James Lofton, Sterling Sharpe, Antonio Freeman and Donald Driver.
- ▶vs. San Francisco 49ers (9/9): Finished with five catches for 34 yards (6.8 avg.).
- ▶vs. Chicago Bears (9/13): Missed the practice week following a groin injury suffered in the fourth quarter of the season opener vs. San Francisco...Was challenged by the short turnaround for the Thursday night game was listed as a gameday inactive.
- ►at Seattle Seahawks (9/24): Returned to the lineup and got the start, finishing with a team-high six catches for 35 yards (5.8 avg.).
- ▶vs. New Orleans Saints (9/30): Played in the game in the first half, making one catch, a 9-yard TD that put the Packers ahead 14-7 (following PAT) early in the second quarter...Aggravated his groin injury later in the quarter and did not return for the second half...TD was the 50th of his career, moving him past Lofton and into a tie for No. 5 in team history with Max McGee.
- ▶at Indianapolis Colts (10/7): Was ruled out of the game early in the week after being shut down by the coaching and training staffs, in an attempt to allow him to fully rehabilitate the nagging groin injury.

Streaks & Milestones

- His total of 1,265 receiving yards in 2010 was the 12th highest in club history...Is now also tied for fourth in franchise annals with 22 100-yard receiving games.
- Of his 50 career TD catches, 18 have been at least 40 yards in length.

43 M.D. Jennings, S., 2nd Year, Arkansas State

- Originally signed by Green Bay on July 28, 2011, ultimately becoming one of 10 rookies and three non-drafted free agents to make the club's opening-day roster a season ago.
- Played in 15 regular-season games last year, becoming the team's No.
 3 safety after veteran Nick Collins suffered a season-ending neck injury in
 Week 2.
- Placed sixth on the team and third among rookies with nine special teams tackles in 2011, seeing eight of them come on the kickoff coverage team.
- ▶vs. San Francisco 49ers (9/9): Appeared in the game on both defense and special teams, but did not record any statistics.
- ▶vs. Chicago Bears (9/13): Played on special teams, but did not record any statistics.
- ▶at Seattle Seahawks (9/24): Appeared in the game on both defense and special teams, but did not record any statistics...Was at the center of the controversial play that decided the game in Seattle's favor when he jumped to intercept a ball in the end zone as time expired...Despite what was ultimately determined to be simultaneous possession, an official review determined that the ball changed hands and was in fact wrestled away by WR Golden Tate, giving the Seahawks a 14-12 victory (following PAT).
- ▶vs. New Orleans Saints (9/30): Appeared in the game on defense and special

teams in the first half, but suffered a shoulder injury and did not return... Was credited with two solo tackles on defense before leaving the game.

▶at Indianapolis Colts (10/7): Played on special teams and also briefly on defense...Tallied a tackle in punt coverage, his first special teams stop of the season.

59 Brad Jones, LB, 4th Year, Colorado

- Productive outside linebacker who has contributed both on defense and special teams during his career in Green Bay. Possesses the ability to play both the inside and outside LB positions in the defense and has worked at each at different times during his career.
- Played extensively as one of the club's top contributors on special teams in 2011, and tied for third on the team with a career-high 11 coverage tackles on the season.
- Posted the team's lone sack in the Divisional playoff contest vs. the N.Y. Giants, and also became the first Packer since Cletidus Hunt in 2002 to block a FG attempt in a postseason game.
- ▶vs. San Francisco 49ers (9/9): Appeared in the game on special teams...Did not record any statistics, but made a key block on a fourth-quarter punt return that allowed WR Randall Cobb to turn the corner and race down the sideline for a 75-yard TD.
- ▶vs. Chicago Bears (9/13): Played on special teams but did not record any statistics.
- ►at Seattle Seahawks (9/24): Appeared in the game on special teams, and was credited with a tackle in kickoff coverage.
- ►vs. New Orleans Saints (9/30): Played in the game on special teams, and although he did not record any statistics, he led the charge in helping to contain dangerous return man Darren Sproles to just one punt return for 4 yards and three kickoff returns for 91 yards (30.3 avg.).
- ▶at Indianapolis Colts (10/7): Played on special teams and finished with a tackle on the punt coverage unit, helping to limit the Colts to just two returns for 13 yards (6.5 avg.) on seven punts.

89 James Jones, WR, 6th Year, San Jose State

- Played in all 16 games each season from 2009-11 and in four of his five vears in the NFL.
- Posted career highs in TD catches (seven) and receiving average (16.7) in 2011, catching 38 passes for 635 yards.
- Has posted at least one 100-yard receiving game in each of his first five seasons in the league (2007-11), joining WR Greg Jennings as the only Packer to do so over that span.
- ▶vs. San Francisco 49ers (9/9): Started the game as part of a three-WR set and finished with four catches for a game-high 81 yards (20.3 avg.) and a TD...Scored on a 10-yard TD pass from QB Aaron Rodgers with 6:05 remaining to pull the Packers to within one score at 30-22.
- ▶vs. Chicago Bears (9/13): Finished the game with two receptions for -1 yards (-0.5 avg.).
- ▶at Seattle Seahawks (9/24): Placed second on the team with both five catches and 55 yards (11.0 avg.)...Three of his five grabs moved the chains on key third downs.
- ▶vs. New Orleans Saints (9/30): Started and posted the second multi-TD game of his career (also vs. Chicago, Dec. 25, 2011), finishing with five catches for 56 yards (11.2 avg.) and two scores during the game...First TD came in the first quarter on a second reaction that saw Rodgers roll to his left and fire a pass for TE Jermichael Finley in the end zone that Jones stepped in front of and plucked for a 12-yard TD to open the game's scoring...Second TD came in the second quarter when he beat CB Jabari Greer to the inside and hauled in a 14-yard TD from Rodgers to put Green Bay ahead 21-7 (following PAT)...Later sealed the game with an excellent catch on a critical third-and-3 with under two minutes remaining...On the play, caught a stop-fade from Rodgers despite a pass interference on Greer allowing the Packers to run out the remaining time and secure a 28-27 win.
- ▶at Indianapolis Colts (10/7): Finished with his second multi-TD outing in as many weeks, tying for a team-high four catches for 46 yards (11.5 avg.) and two TDs against the Colts...First TD came on a third down from the Indianapolis 6-yard line when he caught a short pass from Rodgers and battled his way to the pylon to extend the Green Bay lead to 14-0 in the

second quarter...Later helped reclaim the lead for the Packers when he caught a bullet from Rodgers between defenders in the end zone for an 8-yard score that put the team in front 27-22...With the catch, became the second Packer in as many years to post back-to-back multi-TD games, joining Jordy Nelson (Weeks 10-11, 16-17, 2011), and has now scored five or more TDs in four consecutive seasons.

30 John Kuhn, FB, 7th Year, Shippensburg

- Has played in 83 of 85 games (90 of 92 including playoffs) during his five-plus seasons in Green Bay, appearing in all 16 regular-season contests in four of those seasons.
- Was the only player on the team to score on a rushing and receiving TD each of the past four seasons (2008-11), the first Packer to accomplish that feat since RB Ahman Green (2001-04).
- Selected as a Pro Bowl starter in 2011, the first Green Bay fullback to earn Pro Bowl recognition since William Henderson in 2004. Also earned second-team All-Pro honors from *The Associated Press* in 2011.
- ▶vs. San Francisco 49ers (9/9): Appeared in the game on both offense and special teams, but did not record any statistics.
- ▶vs. Chicago Bears (9/13): Carried the ball twice for 1 yard on offense (0.5 avg.) and had three receptions for 23 yards (7.7 avg.)...Also notched a tackle on special teams when he took down WR Devin Hester in the open field following a 7-yard punt return in the third quarter.
- ▶at Seattle Seahawks (9/24): Played on both offense and special teams, collecting three catches for 25 yards (8.3 avg.), and also carrying once for 2 yards.
- ►vs. New Orleans Saints (9/30): Lone carry was a meaningful one as he took a direct snap from the punt protector position on a second-quarter fourth-and-1 play, burrowing forward for a 5-yard gain...Successful fa
- ke punt resulted in a first down and the offense would score a TD nine plays later to extend Green Bay's lead to 21-7 (following PAT)...Also had a productive blocking day in front of RB Cedric Benson, who ran for a season-high 84 yards on 18 carries (4.7 avg.)...Added a tackle in punt coverage.
- ▶at Indianapolis Colts (10/7): Had one catch for 6 yards and also carried twice for 9 yards (4.5 avg.), the first of which resulted in his first rushing TD of the season...Found the end zone on a 2-yard burst off of LG to open the scoring with 2:07 remaining in the first quarter.

70 T.J. Lang, G. 4th Year, Eastern Michigan

- Ascending member of the team's core who was signed to a contract extension during the 2012 preseason.
- Has started games at three different positions (LT, LG, RT) in three-plus seasons as a pro and in his first year as a full-time starter in 2011, opened all 16 games (15 at LG, one at RT), one of only two Green Bay offensive linemen (C Scott Wells) to start every regular-season game.
- ▶vs. San Francisco 49ers (9/9): Opened the game at LG and was faced with the task of blocking standout DE Justin Smith for the balance of the game...Helped limit Smith to what was ultimately one tackle in the official game statistics and was part of a line that allowed QB Aaron Rodgers time to complete 30-of-44 attempts for 303 yards and two TDs.
- ▶vs. Chicago Bears (9/13): Started at LG...Contributed in his role on special teams where as a member of the placement protection unit, he helped block for a 27-yard TD pass from P Tim Masthay to TE Tom Crabtree on a successfully executed fake FG...On the play, teamed with G Josh Sitton to combination-block DT Henry Melton, before releasing to the next level and leading the way for Crabtree to get into the open and race into the end zone.
- ▶at Seattle Seahawks (9/24): Part of a protection unit that recovered from a difficult first half to help put together three second-half scoring drives without allowing a sack over the final two quarters.
- ▶vs. New Orleans Saints (9/30): Played a key role in an impressive bounce-back performance by the offensive line that saw the team produce 421 yards of offense and four TD drives during the game...Also kept Rodgers upright to complete 31-of-41 passes for 319 yards and four TD passes, without being sacked during the game...Offense produced 30 first downs, the most by the team since they had 31 at Detroit on Nov. 12, 1989.

▶at Indianapolis Colts (10/7): Started at LG during what was an up-and-down offensive effort...Helped the offense produce 179 yards and three TD drives in the first half...Released cleanly from the line and made a good openfield block on LB Jerrell Freeman on an 18-yard screen pass to RB Cedric Benson that set up the Packers first TD in the opening quarter...Also helped engage DT Drake Nevis to the inside on a run play in the fourth quarter that resulted in RB Alex Green's 41-yard carry, the team's longest of the season through five games.

57 Jamari Lattimore, LB, 2nd Year, Middle Tennessee State

- Practiced and played exclusively as an OLB in 2011, but made the switch to ILB during the offseason program and was repped there throughout training camp and the preseason. Finished the exhibition season with three tackles (all solo) and an INT he returned 27 yards for a TD at Cincinnati (Aug. 23).
- Appeared in nine games as a rookie in 2011, seeing almost all of his playing time come on special teams, where he collected four coverage tackles during the season.
- ▶vs. San Francisco 49ers (9/9): Listed as a gameday inactive due to an ankle injury suffered late in the preseason that limited him in practice during the week leading up to the game.
- ▶vs. Chicago Bears (9/13): Made his season debut on special teams but did not record any statistics.
- ▶at Seattle Seahawks (9/24): Inactive.
- ▶vs. New Orleans Saints (9/30): Returned to the lineup, appearing on special teams, but did not record any statistics.
- ▶at Indianapolis Colts (10/7): Played on special teams but did not record any statistics.

56 Terrell Manning, LB, Rookie, North Carolina State

- Selected with the 163rd overall pick in the fifth round of the 2012 NFL Draft (23rd linebacker taken), the last of six consecutive defenders chosen by the Packers to open the draft in 2012.
- Appeared in all four of the team's preseason games, finishing with 10 tackles (eight solo) and a sack. Will compete for playing time at the 'Buck' inside LB position and also on special teams as a rookie.
- A two-year starter and three-year letterwinner at North Carolina State who elected to forego his final season at the collegiate level, he appeared in 36 games with 26 starts during his career, finishing with 207 tackles (128 solo), including 26 for loss, 10½ sacks, five interceptions, five forced fumbles and five fumble recoveries.
- ►vs. San Francisco 49ers (9/9): Made his NFL debut on special teams, but did not record any statistics.
- ►vs. Chicago Bears (9/13): Missed the practice week with symptoms of a concussion suffered in the season opener and was listed as an inactive on gameday.
- ►at Seattle Seahawks (9/24): Returned to practice after being cleared during the week, but was an inactive on gameday.
- ▶vs. New Orleans Saints (9/30): Inactive.
- ►at Indianapolis Colts (10/7): Inactive.

8 Tim Masthay, P, 3rd Year, Kentucky

- Established specialist whose marked consistency and improvement was rewarded with a contract extension during the 2012 training camp.
- Improved upon what was a promising first-year campaign by delivering franchise records for gross (45.6 avg.) and net (38.6 avg.) punting averages in 2011.
- Finished 2011 in a similar fashion to his run at the end of 2010, posting a gross average of 48.1 yards and a net average of 43.6, while dropping 19 punts inside the 20-yard line over the final 10 games of the season.
- Has also served as the team's holder on placements over the past two seasons, helping K Mason Crosby to a career-high 85.7 field goal percentage in 2011 and an NFL-best three FGs of 56-plus yards since 2010.
- ▶vs. San Francisco 49ers (9/9): Opened the season with a difference-making performance against the 49ers...Punted six times for 289 yards (48.6 avg., 41.5 net), landing four of them inside the 20-yard line and three of them inside the 10...Limited San Francisco to just one return and left them with

an average starting position at their own 16-yard line following his six attempts.

▶vs. Chicago Bears (9/13): Followed up his solid opener with another memorable performance...Punted five times for 238 yards (47.6 avg., 42.0 net), landing three inside the 20-yard line and limiting WR Devin Hester to just 8 yards on two returns (4.0 avg.)...Highlight play of his night came from his role as the team's holder for placements...Flipped a shovel pass to TE Tom Crabtree on a fake FG attempt late in the second quarter that went for a 27-yard TD to convert a fourth-and-26...Was credited with his first career TD pass, becoming the first Green Bay punter to throw one since Ron Widby threw a 68-yarder to WR Dave Davis at Houston on Nov. 19, 1972. ▶at Seattle Seahawks (9/24): Punted six times for 267 yards (44.5 avg, 43.7 net), downing three of his kicks inside the 20-yard line, including one at the Seattle 1 late in the second quarter.

▶vs. New Orleans Saints (9/30): Was limited to just two punts for 82 yards (41.0 avg., 39.0 net), limiting the dangerous returner RB Darren Sproles to just one return for 4 yards and placing his other attempt out of bounds at the New Orleans 9-yard line.

▶at Indianapolis Colts (10/7): Delivered another consistent performance, punting seven times for 316 yards (45.1 avg., 43.3 net), with a long of 58 against his initial NFL team...Landed four inside the 20-yard line for the second time in 2012, and limited the Colts to just two returns for 13 yards (6.5 avg.)...Marked the sixth time in his career that he has landed four-plus kicks inside the 20.

52 Clay Matthews, LB, 4th Year, Southern California

- Enjoyed the healthiest training camp and preseason of his career, participating in every practice and starting each of the team's four exhibition games. Opens 2012 by returning to the ROLB position after spending the 2010-11 seasons at LOLB.
- In 2011, became the first Packer since RB John Brockington (1971-73) to earn Pro Bowl recognition in each of his first three seasons in the NFL, and has been voted a starter each of the last two years.
- Started all 15 games in which he played for the second consecutive season in 2011, finishing with 69 tackles (49 solo), six sacks and three forced fumbles.
- Also showed the diversity of his skill set in his third season, setting new career highs with three interceptions and nine passes defensed. The INT total tied for the most by a Green Bay LB since 1984.
- ▶vs. San Francisco 49ers (9/9): Made a welcomed return to the ROLB position he last played in 2009, finishing the season opener with four tackles (three solo) and 2½ sacks...Beat LT Joe Staley twice for sacks of QB Alex Smith during the game, the seventh multi-sack outing of his career and his most in a game since the three he had vs. Buffalo on Sept. 19, 2010.
- ▶vs. Chicago Bears (9/13): Had one of the most dominant outings of his career, finishing with seven tackles (six solo) and a career-high 3½ sacks and a pass defensed against the rival Bears...Combined with his efforts in Week 1, the six sacks matched his personal best for the most sacks in a two-game span in his career (also had six in Weeks 1-2 of 2010)...The 3½ sacks were the most in a game by a Green Bay defender since DE Kabeer Gbaja-Biamila had four at Chicago on Jan. 2, 2005, and the yardage total (29) was the second-highest of his career and helped result in a net passing total of 74 yards...Contributions led a defense that limited the Bears to just 168 total yards during the game, the fewest surrendered by the Packers in the rivalry game since Nov. 30, 1975.
- ▶at Seattle Seahawks (9/24): Had an active game, finishing with six tackles (four solo)...Played the role of a spy on QB Russell Wilson at various times, including a third-down play in the fourth quarter where he pressured the rookie QB into a throw-away that led to a punt...Also drew a hold on LT Russell Okung on another drive in the fourth quarter.
- ▶vs. New Orleans Saints (9/30): Finished with seven tackles (five solo) and a sack...Started the game with a bang, chasing down a handoff to RB Pierre Thomas on third-and-1 on the Saints' first possession, stopping the RB for no gain to force a punt...The ensuing possession led to Green Bay's first TD of the game...Lined up in various positions during the game and surged through the middle of the line of scrimmage in the third quarter to drop QB Drew Brees for a 10-yard loss, his seventh sack of the season...The sack

gave him 36½ for his career, moving him past Tony Bennett and into the No. 6 spot in franchise history in his fourth season.

▶at Indianapolis Colts (10/7): Appeared on an exhausting 96 plays, finishing with three tackles (two solo), a sack that included a forced fumble and five QB hits...Sack came in the second quarter when he beat LT Anthony Costanzo around the edge and hit QB Andrew Luck before he released the ball, forcing a fumble that carromed all the way out of bounds, resulting in a third-and-12 and a subsequent punt...Later ran a stunt with DE Mike Neal, tying up both LG Jeff Linkenbach and Costanzo, allowing Neal to turn the corner on the outside to drop Luck for a 9-yard loss.

22 Jerron McMillian, S, Rookie, Maine

- Drafted by the Packers with the second of two fourth-round selections (No. 133 overall), the second of four compensatory picks awarded to the team in 2012. Figures in the rotation at strong safety in the defense's subpackages and also as a slot CB at dimes in the dime alignment.
- Started 36 of 46 career games played at Maine, including 35 straight starts to end his career, and recorded 231 tackles (151 solo), 6½ sacks, nine interceptions, 22 passes defensed, four forced fumbles and a fumble recovery.
- ▶vs. San Francisco 49ers (9/9): Made his NFL debut, appearing on both defense and special teams in the season opener...Finished with one solo tackle on defense.
- ▶vs. Chicago Bears (9/13): Saw his role increase significantly after becoming the No. 1 SS in the nickel defense when veteran DB Charles Woodson moved down into the slot CB...Appeared on 44 plays and finished with three tackles (one solo), two passes defensed and the first INT of his career in the fourth quarter.
- ▶at Seattle Seahawks (9/24): Played extensively as the SS in the team's nickel and dime subpackages, finishing with two solo tackles and a pass defensed...Broke up a third-down pass from QB Russell Wilson intended for WR Ben Obamanu in the first quarter to force a punt...Also had what appeared to be his second INT in as many weeks negated by a roughing-the-passer penalty in the fourth quarter.
- ►vs. New Orleans Saints (9/30): Again saw extended action with the defense employing several DB-heavy personnel groupings to match New Orleans' spread attack...Finished with three tackles (one solo).
- ▶at Indianapolis Colts (10/7): Saw action on 81 plays and finished with an assisted tackle and a pass defensed.

54 Dezman Moses, LB, Rookie, Tulane

- One of four non-drafted free agent rookies to make the opening-day roster in 2012, following an offseason program and training camp that saw him make the transition from collegiate DE to a stand-up OLB at the pro level.
- Appeared in all four of the team's preseason games and finished with 12 tackles (seven solo) and a pass defensed, while consistently applying pressure as a pass rusher off the edge.
- Started his collegiate career at the University of Iowa where he was a member of the same recruiting class as current Packers teammates T Bryan Bulaga and DE Mike Daniels. Transferred to Tulane, where he played out the remaining two years of his eligibility for the Green Wave, finishing with 114 tackles (including 24½ for loss) 15½ sacks and six forced fumbles, twice earning All-Conference USA honors.
- ▶vs. San Francisco 49ers (9/9): Made his NFL debut on special teams and appeared briefly on defense, where he was credited with one assisted tackle.
- ▶vs. Chicago Bears (9/13): Appeared on 18 defensive plays as part of various sub-packages and finished with one assisted tackle... Was also credited with a QB hit and a pressure by the coaching staff.
- ►at Seattle Seahawks (9/24): Appeared in the game on defense and special teams, and tied for the team lead with two coverage tackles, both coming in punt coverage.
- ▶vs. New Orleans Saints (9/30): Played on both defense and special teams, and was credited with one tackle on the coverage units...Tackle came on a controversial fourth-quarter kickoff return by RB Darren Sproles...It appeared Moses jarred the ball loose and recovered the fumble on the play,

but the ruling on the field was that the runner was down and the Saints retained possession.

▶at Indianapolis Colts (10/7): Saw five plays on defense and finished with an assisted tackle...Also played on special teams but did not record any statistics.

96 Mike Neal, DE, 3rd Year, Purdue

- Powerful, strong defensive end and inside pass rusher who will look to bounce back from a series of injuries that have plagued him throughout his first two professional seasons.
- Missed the first four games of the 2012 season serving a suspension for violation of the NFL's performance enhancing drugs policy.
- Has been limited to just nine games over the course of 2010-11, missing all but two games of his rookie campaign with abdominal/shoulder injuries and then suffering a knee sprain in training camp that sidelined him until midseason in 2011.
- ▶at Indianapolis Colts (10/7): Made his awaited 2012 debut in his home state after going through a week of practice and being activated the day before the game...Flashed the play-making ability that made him a promising prospect when healthy his rookie season, appearing on 32 plays and recording a sack and three QB hits during the game...The sack came on a stunt with LB Clay Matthews in the second quarter, when he went around the outside and corraled QB Andrew Luck for a 9-yard loss, moving Indianapolis from Green Bay's 26-yard line back to the 35 where an ultimate 53-yard FG attempt was unsuccessful...Sack was the second of his career and first since Oct. 10, 2010 at Washington.

87 Jordy Nelson, WR, 5th Year, Kansas State

- Fifth-year wideout who ascended to the forefront of the team's arsenal in 2011, posting career highs in every receiving category by catching 68 passes for 1,263 yards (18.6 avg.) and 15 TDs on his way to being named a Pro Bowl alternate.
- Became only the third player in franchise history to catch 15 or more TDs in a season, joining WRs Sterling Sharpe (18 in 1994) and Don Hutson (17 in 1942).
- Ranks No. 3 among active NFL players (min. 20 TD catches) with a 31.1-yard average on his 22 career TD receptions.
- For his career, has now played in 65 games with 18 starts and totaled 189 catches for 2,791 yards and 22 touchdowns.
- ▶vs. San Francisco 49ers (9/9): Started and finished with five catches for 64 yards (12.8 avg.)...Was also on the receiving end of a two-point conversion pass from QB Aaron Rodgers in the fourth quarter to pull Green Bay to within eight points at 23-15.
- ▶vs. Chicago Bears (9/13): Led the team with both six catches and 84 yards (14.0 avg.) during the game.
- ►at Seattle Seahawks (9/24): Finished with two catches for 19 yards (9.5 avg.).
- ▶vs. New Orleans Saints (9/30): Rediscovered the chemistry with Rodgers that made the duo so prolific in 2011, leading the team with both his season-high eight catches and 93 yards receiving (11.6 avg), along with his first TD of the young season...TD came in the fourth quarter when he beat a jam from CB Patrick Robinson at the line, catching a slant from Rodgers and fighting his way past both Robinson and CB Corey White to get into the end zone.
- ▶at Indianapolis Colts (10/7): Recorded two catches for 29 yards (14.5 avg.).

74 Marshall Newhouse, T, 3rd Year, Texas Christian

- Saw his first action as a pro in 2011, playing in all 16 contests with 13 starts, opening 10 games at LT and three at RT with regular starters Chad Clifton and Bryan Bulaga missing time due to injuries.
- His 13 starts in 2011 were the most by a Packers offensive tackle.
- ▶vs. San Francisco 49ers (9/9): Opened the season as a starter for the first time in his career and afforded himself well at LT against a formidable right side of the San Francisco front seven...Matched against the standout LB/DE tandem of Aldon Smith and Justin Smith for much of the game, helping to limit the duo to four tackles and a sack (that came on a rollout outside the pocket) on 61 offensive plays.

- ▶vs. Chicago Bears (9/13): Started and appeared on all 68 plays at LT...Also saw six snaps as part of the placement protection unit including the team's second-quarter fake FG attempt that resulted in a 27-yard TD pass from P Tim Masthay to TE Tom Crabtree...On the play, went low off the snap and provided obstruction to both DE Julius Peppers and DE Corey Wootton, who were both unable to get to Crabtree as he crossed the formation to catch the shovel pass.
- ▶at Seattle Seahawks (9/24): Overcame what was a rocky start for the offense with a bounce-back effort in the second half...Part of a line that helped produce three scoring drives after halftime and did not allow a sack over the final two quarters.
- ▶vs. New Orleans Saints (9/30): Fared well in protection despite drawing the assignment of talented RDE Will Smith for the majority of the game...Part of a protection unit that did not allow a sack during the game and allowed Rodgers to complete 31-of-41 for 319 yards and four TDs...Offense accounted for 421 total yards and 30 first downs, the most by the Packers since 31 at Detroit on Nov. 12, 1989.
- ▶at Indianapolis Colts (10/7): Part of an uneven performance by the offense that produced three TD drives in the first half, but stagnated after halftime and didn't score again until there was 4:30 remaining in the fourth quarter...Made a good block at the line of scrimmage on OLB Dwight Freeney on RB Alex Green's 41-yard run in the fourth quarter, helping to create the wide lane used by Green to emerge into the second level.

53 Nick Perry, LB, Rookie, Southern California

- Drafted by the Packers with the No. 28 overall selection in the first round and continues to make the transition from collegiate DE to professional OLB.
- Became the fifth first-round pick out of the University of Southern California in team history, joining Al Carmichael (1953), Ken Reuttgers (1985), John Michels (1996) and Clay Matthews (2009).
- ▶vs. San Francisco 49ers (9/9): Made his NFL debut as the starter at LOLB, and finished tied for second on the defense with a season-high nine tackles (seven solo).
- ▶vs. Chicago Bears (9/13): Rotated with Erik Walden at LOLB, seeing action on 20 plays, but did not record any statistics.
- ▶at Seattle Seahawks (9/24): Started at LOLB and tallied eight tackles (two solo) and his first career sack...Sack came in the third quarter when he fought past RT Breno Giacomini and chased down QB Russell Wilson for a 19-yard loss...Forced a third-and-32 on a drive that ultimately ended with a punt.
- ightharpoonup vs. New Orleans Saints (9/30): Started and played as part of a rotation with Walden, netting four tackles (all solo).
- ▶at Indianapolis Colts (10/7): Did not start, but saw his snaps split almost evenly with Walden and finished with seven tackles (four solo) and a sack on the afternoon...Sack was bittersweet as he came free off the left side and delivered a jarring hit to QB Andrew Luck, knocking the ball loose on what was initially an 8-yard loss...The play was flagged as officials ruled that he led with the crown of his helmet on the hit and a 15-yard unneccessary roughness penalty was enforced, nullifying the fumble and lost yardage.

79 Ryan Pickett, DT, 12th Year, Ohio State

- Begins his 12th NFL season and seventh in Green Bay as a primary runstuffer and unsung veteran leader on the defensive line.
- Has unselfishly rotated between both nose tackle and left defensive end since the Packers' implementation of the 3-4 alignment in 2009.
- Played more predominantly over the center in 2011, starting all 14 games in which he appeared, and leading the defensive line with 54 tackles (24 solo) and adding two passes defensed.
- ▶vs. San Francisco 49ers (9/9): Started at LDE and finished with two assisted tackles.
- ▶vs. Chicago Bears (9/13): Started and appeared on 30 plays, finishing with three assisted tackles...Part of a defensive effort that limited the Bears to just 168 total yards during the game, the fewest surrendered by the Packers in the rivalry game since Nov. 30, 1975.
- ▶at Seattle Seahawks (9/24): Turned in an excellent performance, finishing

with 10 tackles (four solo) and helping to spearhead a defense that allowed just 91 yards in the second half and only 238 total yards during the game. ►vs. New Orleans Saints (9/30): Started at LDE and posted three assisted tackles...Suffered a shoulder injury that limited him during the game... Helped limit New Orleans to just 45 rushing yards on 19 carries (2.4 avg.). ►at Indianapolis Colts (10/7): Appeared on 43 plays with the team mostly employing its sub-defenses and recorded five assisted tackles.

81 Andrew Quarless, TE, 3rd Year, Penn State

- Opens the season on the reserve/physically unable to perform list after missing the entire offseason program and training camp while rehabilitiating a severe knee injury he suffered in Week 13 of 2011.
- Has played in 23 games with five starts in his first two seasons, catching 24 passes for 274 yards (11.4 avg.) and one TD.
- Appeared in 10 contests with two starts in 2011, but saw his season cut short in Week 13 at the N.Y. Giants when he sustained a significant knee injury covering a kickoff in the fourth quarter.
- Made noticeable strides as a blocker in '11, playing regularly as part of two-TE sets and out of the backfield in a FB role. Caught three passes for 36 vards (12.0 avg.) on the season.

90 B.J. Raji, DT, 4th Year, Boston College

- Has emerged as one of the top players in the league at his position over the past three seasons, and earned his first trip to the Pro Bowl in 2011, the first Packers defensive tackle since Bob Brown in 1972 to receive the honor.
- Started all 16 games for the second consecutive year in 2011 (joining S Morgan Burnett as the only two defensive players to do so last season) and registered 43 tackles (19 solo), three sacks, three passes defensed and a fumble recovery.
- His 40 games played over the last three seasons (including playoffs) rank No. 1 in the NFL among defensive linemen during that span.
- ▶vs. San Francisco 49ers (9/9): Started and posted two tackles (one solo).
- ▶vs. Chicago Bears (9/13): Led the defensive line by seeing time on 47 plays and finishing with five tackles (two solo, one for loss)...Marked his first five-tackle game since Week 7 of 2011.
- ►at Seattle Seahawks (9/24): Finished with six tackles (two solo), helping to key a run defense that limited standout RB Marshawn Lynch to a 3.9-yard average on 25 carries during the game.
- ▶vs. New Orleans Saints (9/30): Was credited with two tackles (one solo) and was part of a stingy run defense that limited the Saints to just 45 yards on 19 carries (2.4 avg.).
- ▶at Indianapolis Colts (10/7): Started and appeared on the first 15 defensive snaps before rolling his ankle while engaged in a block in the second quarter...Did not return to the game following the injury and finished with one solo tackle.

28 Sean Richardson, S, Rookie, Vanderbilt

- One of four non-drafted rookie free agents to make the team's roster out of training camp on the strength of a solid preseason that saw him lead the defense with 16 tackles (12 solo) and a fumble recovery.
- A four-year letterman who started 31 consecutive games at Vanderbilt, finishing with 256 tackles (including 18 for loss), three sacks and an interception for his career.
- A teammate of fellow Packers rookie, CB Casey Hayward and also QB Aaron Rodgers' younger brother, Jordan, while in college.
- ►vs. San Francisco 49ers (9/9): Listed as a gameday inactive for the season opener.
- ▶vs. Chicago Bears (9/13): Inactive.
- ▶at Seattle Seahawks (9/24): Inactive.
- ▶vs. New Orleans Saints (9/30): Inactive.
- ▶at Indianapolis Colts (10/7): Inactive.

12 Aaron Rodgers, QB, 8th Year, California

• In 2011, set an NFL record with a 122.5 passer rating and set franchise records for TD passes (45), passing yards (4,643), completion percentage (68.3), yards per attempt (9.25), TD/INT ratio (7.50) and 300-yard games

- (eight) on his way to earning NFL Most Valuable Player honors from *The Associated Press*.
- His career passer rating of 103.5 ranks No. 1 in NFL history (min. 1,500 attempts).
- Posted 17,037 passing yards from 2008-11, which ranks No. 1 in league history for the most passing yards by a QB in his first four seasons as a starter
- In 67 regular-season starts, has posted 24 games with 300-plus passing yards, 36 without an interception and 40 with a 100-plus passer rating.
- ▶vs. San Francisco 49ers (9/9): Opened the season by completing 30-of-44 attempts for 303 yards and two TDs with one INT...Has now posted 300-yard games in back-to-back season openers and did so against a 49ers defense that allowed just four 300-yard passing games in all of 2011... Marked the 23rd 300-yard outing of his career and the 30th consecutive home game with a TD pass, a franchise record.
- ▶vs. Chicago Bears (9/13): Completed 22-of-32 attempts for 219 yards and a TD to go along with one INT...Led four scoring drives (three FGs, one TD) and extended his team-record home-game TD pass streak to 31 games.
- ▶at Seattle Seahawks (9/24): Finished the game 26-of-39 passing for 223 yards...Overcame a difficult first half that saw the pocket regularly collapsed by the Seahawks' front seven to the tune of eight sacks... Rebounded in the second half to complete 13-of-24 for 137 yards with no sacks as he led three scoring drives (two FG, one TD) to give the Packers a 12-7 advantage late in the fourth quarter.
- ▶vs. New Orleans Saints (9/30): Earned NFC Offensive Player of the Week honors after guiding the offense to its most prolific outing to this point in the young season, a 421-yard output that resulted in four TD drives and a 28-27 win...Completed 31-of-41 for 319 yards and four TD passes for a unit that produced 30 first downs, the most by the Packers since they had 31 at Detroit on Nov. 12, 1989...Threw TD passes to James Jones (2), Jordy Nelson and Greg Jennings, the last one an 11-yard bullet to Nelson on a slant to cap a 7-play, 57-yard drive to put Green Bay ahead for good... Drew a facemask penalty on S Malcolm Jenkins when the defender got his hand inside the QB's helmet on a third-quarter scramble, poking him in the eye...Forced him to miss the following play, a first-and-goal from the Saints' 2-yard line that saw backup QB Graham Harrell fumble a handoff exchange and give possession to New Orleans.
- ▶at Indianapolis Colts (10/7): Finished what was an up-and-down day having completed 21-of-33 attempts for 243 yards and three TDs with one INT... Was also the team's leading rusher during the game, carrying five times for 57 yards (11.4 avg.), a regular-season career-high total on the ground... Started the game fast, leading the offense to the first of its three first-half TDs on the second possession of the first quarter...Threw TD passes to both Jones and WR Randall Cobb in the second quarter, staking Green Bay to a 21-3 halftime lead...Opened the second half with an INT to CB Jerraud Powers on a throw that was tipped at the line, the beginning of a challenging two quarters for the offense...Rebounded late in the fourth quarter to hit Jones for another TD, an 8-yarder that gave Green Bay a 27-22 lead with 4:30 remaining...Following a go-ahead scoring drive by the Colts, moved the offense 47 yards in four plays, setting up a game-tying 51-yard FG try by K Mason Crosby.

33 Brandon Saine, RB, 2nd Year, Ohio State

- Reserve RB who could figure in as a third-down back and special teams player. Suffered a hamstring injury during the 2012 training camp and did not appear in any of the four preseason games.
- Played in eight games as a rookie in 2011, rushing for 69 yards on 18 carries (3.8 avg.) and catching 10 passes for 69 yards (6.9 avg.).
- Spent the first seven games on the team's practice squad before being signed to the active roster following the season-ending knee injury suffered by fellow rookie RB Alex Green at Minnesota in Week 7.
- ▶vs. San Francisco 49ers (9/9) at Indianapolis Colts (10/7): Appeared in each game on special teams, but did not record any statistics.

63 Jeff Saturday, C, 14th Year, North Carolina

 Veteran stalwart up front, signed with the Packers as an unrestricted free agent on March 13, 2012, after playing for 13 seasons with the Indianapolis Colts.

- Has been selected to the Pro Bowl five times during his career and twice earned first-team All-Pro honors from *The Associated Press*.
- Was named to the NFL All-Decade Team by Sporting News for 2000-09.
- Played in 197 games with 188 starts with the Colts, which is tied for No. 4 in franchise history for the most games played.
- ►vs. San Francisco 49ers (9/9): Made his Packers debut in the season opener, as part of a protection unit that allowed QB Aaron Rodgers time to complete 30-of-44 attempts for 303 yards and two TDs.
- ▶vs. Chicago Bears (9/13): Appeared on all 68 offensive plays...Helped block for a ground game that netted 112 yards on 25 running plays (4.5 avg.).
- ▶at Seattle Seahawks (9/24): Helped the offense bounce back from a difficult first half, centering a unit that produced three second-half scoring drives and did not allow a sack over the final two quarters...Also had a key fumble recovery inside the Green Bay 5-yard line late in the fourth quarter after RB Cedric Benson was stripped behind the line of scrimmage.
- ▶vs. New Orleans Saints (9/30): Led an offensive line that helped produce 421 yards of total offense and four TD drives during the game...Allowed Rodgers to complete 31-of-41 for 319 yards and four TD passes, without being sacked...Finished the game with a six-quarter sackless streak for the OL going back to the second half at Seattle...Also helped clear the way for Benson to rush for 84 yards on 18 carries, a healthy 4.7-yard average that provided great balance for the offense.
- ▶at Indianapolis Colts (10/7): Returned to Indianapolis to face the franchise he spent the first 13 years of his NFL career playing for...Helped the offense to a fast start that saw 179 yards and three first-half TD drives.

78 Derek Sherrod, T, 2nd Year, Mississippi State

- Opens the 2012 season on the reserve/physically unable to perform list after missing the entire offseason program and training camp while rehabilitating a broken leg suffered in Week 15 of 2011.
- Appeared in five games as a rookie in 2011, seeing time at tackle with injuries to veteran LT Chad Clifton and second-year RT Bryan Bulaga.
- Saw his most significant action in Week 5 at Atlanta when he played RT for most of the game with Bulaga sidelined and Clifton exiting on the second series.
- Was a first-team All-America selection by CBSSports.com and Rivals. com in 2010 and earned first-team All-SEC honors from the coaches and the media.

37 Sam Shields, CB, 3rd Year, Miami

- Maturing defender who has moved into a starting role at RCB in the team's base defense opposite opposite Tramon Williams.
- Set career highs in every major statistical category in what was his second season as the team's third corner in 2011. Appeared in 15 games with seven starts, collecting 36 tackles (32 solo), four interceptions, 14 passes defensed and a forced fumble.
- Made a major impact as a non-drafted rookie in 2010, earning the nickel CB job despite playing the position only one year in college. Finished his first season with 27 tackles (22 solo), two INTs and nine passes defensed.
- ▶vs. San Francisco 49ers (9/9): Appeared on defense and special teams... Finished with one solo tackle on defense, including a key third-down stop of RB Frank Gore after a 1-yard completion on a swing pass to force a punt in the fourth quarter.
- ▶vs. Chicago Bears (9/13): Had another solid performance after reclaiming starting duties at CB on the strength of his outing in the season opener... Opened the game at RCB and appeared on 60 defensive plays, finishing with an assisted tackle and a pass defensed...Played a key role in helping to limit Chicago to just 74 net passing yards and spent much of the game matched against Bears rookie WR Alshon Jeffery, whom he helped hold to just one catch for 7 yards.
- ▶at Seattle Seahawks (9/24): Started at RCB and appeared on all but one defensive play (55), finishing with four solo tackles and two passes defensed...One pass defensed came on the game's final drive when he broke up a deep throw along the left sideline from QB Russell Wilson intended for WR Golden Tate.
- ▶vs. New Orleans Saints (9/30): Had an up-and-down day in coverage against

the Saints' spread attack, finishing with five tackles (four solo) and a pass defensed...Also was credited with a tackle on special teams.

▶at Indianapolis Colts (10/7): Started at RCB and finished with a career-high seven tackles (five solo) and two passes defensed...One of his passes defensed came when he dislodged a throw from QB Andrew Luck to WR Donnie Avery on a third-and-long in the second quarter to force a FG attempt that was ultimately missed...Also made a third-down stop by closing fast on a shallow crossing route by Avery in the first quarter, stopping the WR after a 4-yard gain to force a punt.

71 Josh Sitton, G, 5th Year, Central Florida

- Has been selected as a Pro Bowl alternate each of the past two seasons (2010-11) and was named the Offensive Lineman of the Year by the NFL Alumni Association in 2010.
- According to STATS LLC, has given up just six sacks in his three-plus seasons (2009-12) as a starter.
- ▶vs. San Francisco 49ers (9/9): Started at RG and helped control an active 49ers front in pass protection, allowing QB Aaron Rodgers time to complete 30-of-44 attempts for 303 yards and two TDs.
- ▶vs. Chicago Bears (9/13): Played all 68 offensive snaps...Also had six plays on special teams in placement protection including the fake FG attempt late in the second quarter that resulted in a 27-yard TD pass from P Tim Masthay to TE Tom Crabtree...Teamed with G T.J. Lang to combination-block DT Henry Melton at the snap and finished the play by pinning the defender to the inside, also walling off the wide lane used by Crabtree to race into the end zone for the score.
- ▶at Seattle Seahawks (9/24): Part of a protection unit that recovered from a challenging first half to produce three scoring drives in the second half (two FG, one TD) that staked Green Bay to a 12-7 lead in the fourth quarter...Line allowed Rodgers to complete 13-of-24 for 137 yards without being sacked in the second half.
- ▶vs. New Orleans Saints (9/30): Helped the offense have its best performance in the season's first quarter...Blocked for a unit that generated a 421 yards and four TD drives, allowing Rodgers to complete 31-of-41 for 319 yards without being sacked...The 30 first downs produced by the offense were the most by the Packers since they posted 31 at Detroit on Nov. 12, 1989.
- ▶at Indianapolis Colts (10/7): Helped extend the unit's streak to eight quarters without allowing a sack with a clean first half that included 179 total yards of offense and three TD drives...Made a good block when he released on a first-quarter screen pass to RB Cedric Benson, shoving LB Moise Fokou in the open field on what was an 18-yard gain.

51 D.J. Smith, LB, 2nd Year, Appalachian State

- Young defender who will assume starting duty at the 'Mack' LB position in 2012 following a season-ending injury suffered by Desmond Bishop (hamstring) in the team's exhibition opener at San Diego (Aug. 9).
- Was the lone Packers rookie to appear in all 16 games in 2011, also leading the group with three starts.
- Played primarily on special teams, where he tied for third on the club with 11 coverage tackles, but also started three games as an injury replacement at ILB.
- During his extended time on defense, led the team with 30 tackles (21 solo) over a three-game span between Weeks 13-15.
- ▶vs. San Francisco 49ers (9/9): Started at LB and finished tied for second on the defense with nine tackles (all solo, a career high in that respect).
- ▶vs. Chicago Bears (9/13): Led the way with 10 tackles (six solo) and notched his first career sack on the first play from scrimmage...On the sack, blitzed through the left side of the offensive line and fought past RB Matt Forté to drop QB Jay Cutler for a 13-yard loss.
- ►at Seattle Seahawks (9/24): Started and appeared on 54 defensive plays, recording six tackles (five solo).
- ▶vs. New Orleans Saints (9/30): Finished with six tackles (four solo) and a career-high three passes defensed...On several plays, drew the difficult coverage assignment of RB Darren Sproles, who he helped limit to five catches for 44 yards and a long reception of 20.
- ▶at Indianapolis Colts (10/7): Posted eight tackles (all solo), a sack and a pass defensed...Sack came in the second quarter when he blitzed from

the right edge of the defense and chased down QB Andrew Luck for no gain, his second sack of the season...Pass defensed came when he batted down a Luck pass at the line of scrimmage in the third quarter to force a FG attempt.

44 James Starks, RB, 3rd Year, Buffalo

- Third-year ball-carrier who has battled injuries early in his career, but also flashed exciting potential when healthy. Opened training camp as the starter in the backfield, but suffered a turf toe injury in the preseason opener at San Diego (Aug. 9) and did not practice for the remainder of the summer.
- Led the team with 578 rushing yards on 133 carries (4.3 avg.) in 2011, while also leading the running backs with 29 receptions for 216 yards (7.4 avg.).
- Limited to just three games as a rookie in 2010 as he worked his way back from a hamstring injury, but burst onto the scene with a league-leading 315 rushing yards in the 2010 postseason.
- ▶vs. San Francisco 49ers (9/9): Inactive (toe).
- ▶vs. Chicago Bears (9/13): Returned to practice on a limited basis late in the week, but remained inactive on gameday.
- ▶at Seattle Seahawks (9/24) at Indianapolis Colts (10/7): Inactive.

82 Ryan Taylor, TE, 2nd Year, North Carolina

- A core special teams player and developing contributor on offense, he appeared in the final three exhibition games and netted three catches for 16 yards (5.3 avg.).
- Appeared in 15 games in 2011, second most among Packers rookies behind only LB D.J. Smith. He finished fifth on the team with 10 special teams tackles, which was also second among Green Bay rookies behind only Smith (11).
- Saw his first action on offense vs. Oakland in Week 14 following the season-ending knee injury sustained by TE Andrew Quarless the previous week at the N.Y. Giants. Scored a TD on his first offensive snap of the season, a 4-yard grab from QB Aaron Rodgers against the Raiders.
- ►vs. San Francisco 49ers (9/9): Appeared on both offense and special teams, but did not record any statistics.
- ▶vs. Chicago Bears (9/13): Again played on both offense and special teams, but did not record any statistics.
- ▶at Seattle Seahawks (9/24): Saw 19 snaps on offense, many of which came in the second half as part of multiple-TE formations, including lining up in the backfield alongside TE D.J. Williams in a lead-blocking FB role...Also added first two tackles of the season on special teams.
- ▶vs. New Orleans Saints (9/30): Played extensively on offense with Williams inactive...Also factored on special teams, where he was credited with a tackle after bringing down RB Darren Sproles following a 4-yard punt return in the first quarter.
- ▶at Indianapolis Colts (10/7): Appeared on both offense and special teams... Had a hand in the team's longest offensive play, a 41-yard run by RB Alex Green in the fourth quarter...Lined up in the backfield as part of an inverted wishbone formation and served as a lead blocker through the line of scrimmage...Threw a good block on LB Jerrell Freeman, allowing Green entry to the second level where he made a pair of defenders miss...Green sprinted all the way to the Indianapolis 8-yard line, where QB Aaron Rodgers would find WR James Jones for a TD on the following play.

93 Erik Walden, LB, 5th Year, Middle Tennessee State

- Enjoyed a strong training camp that saw him appear in all four preseason games and finish with five tackles (four solo) and a team-leading two sacks. Opened the season on the reserve/suspended list that forced him to miss the season opener before returning in Week 2.
- Became a full-time starter for the first time in his career in 2011, opening the first 15 games at ROLB and setting or tying his career highs in every major statistical category.
- Recovered his first career fumble and returned it 5 yards for his first career TD against the Oakland Raiders on Dec. 11, 2011.
- Signed by the Packers as a free agent on Oct. 27, 2010, and went on to appear in nine games with two starts, along with another three starts in the postseason.

- ▶vs. Chicago Bears (9/13): Made his season debut in Week 2 after serving a one-game suspension the week of the season opener...Was featured prominently in a rotation with Nick Perry at the LOLB position, seeing action on 36 plays and finishing with five tackles (three solo) and a half-sack.
- ▶at Seattle Seahawks (9/24): Appeared on 30 defensive plays, both in a rotation with Perry and also part of various subpackages that featured multiple LBs...Finished with seven tackles (four solo)...Pressured QB Russell Wilson into an errant throw that appeared to be intercepted by S Jerron McMillian in the fourth quarter, but finished the play by tackling Wilson and was called for a controversial roughing-the-passer penalty that instead gave the Seahawks a first down.
- ►vs. New Orleans Saints (9/30): Rotated with Perry throughout the game, finishing with two solo tackles.
- ▶at Indianapolis Colts (10/7): Received his first start of the season at LOLB and split snaps with Perry, finishing with three tackles (two solo) and a career-high three passes defensed...All three of his pass break-ups came on third-down plays...First pass defensed came on a third-down play on the Colts' opening drive of the game to force a punt...Later delivered a crushing hit on WR Nathan Palmer as the ball arrived on a third-and-goal play from the Green Bay 6-yard line to force a FG in the second quarter... Last one came in the fourth quarter when he dropped into a zone in the middle of the field and deflected a pass intended for TE Coby Fleener near the end zone, forcing another FG attempt.

84 D.J. Williams, TE, 2nd Year, Arkansas

- Showed significant strides throughout the 2012 offseason program and early in training camp where he displayed the skills that made him a dangerous receiving threat in college.
- Battled back and foot injuries during training camp, but started the first two preseason contests and finished with five catches for 40 yards (8.0 avg.)
- Appeared in 13 games as a rookie in 2011, posting two receptions for 13 yards (6.5 avg.) and three tackles on special teams.
- In 2010, became the first Arkansas TE to win the John Mackey Award, an honor given to the nation's top tight end.
- ▶vs. San Francisco 49ers (9/9): Appeared on both offense and special teams, but did not record any statistics.
- ▶vs. Chicago Bears (9/13): Participated on both offense and special teams and made his first reception of the season, a 6-yard catch in the second half
- ▶at Seattle Seahawks (9/24): Finished with one catch for 11 yards, a play that moved Green Bay off of its own 1-yard line on a drive in the first quarter... Appeared on 37 plays during the game, seeing time in various multiple-TE sets and also lining up in the backfield and serving as a lead blocker on various running plays...Also recorded a tackle on special teams.
- ▶vs. New Orleans Saints (9/30): Inactive.
- ▶at Indianapolis Colts (10/7): Returned to action and received his first career start as part of a three-TE formation...Appeared on 22 offensive plays and finished with two catches for 20 yards (10.0 avg.), the first multi-catch outing of his career.

38 Tramon Williams, CB, 6th Year, Louisiana Tech

- Former non-drafted free agent and practice-squad player has developed into one of the top players at his position in the league.
- Appears to have regained the form that made him one of the most formidable cover men in the game in 2010 after suffering a shoulder injury in the 2011 season opener that nagged him throughout the season.
- Despite the injury, managed to still start 15 games and post career highs for tackles (65) and passes defensed (24) in 2011. Also added four interceptions, including the first TD return of his career in Week 9 at San Diego.
- ▶vs. San Francisco 49ers (9/9): Started at LCB and finished with four tackles (all solo).
- ▶vs. Chicago Bears (9/13): Delivered an excellent performance against the rival Bears, finishing with four tackles (all solo), two INTs and two passes defensed...Found himself matched against standout WR Brandon Marshall for much of the game and was part of an effort that helped limit him to just two catches for 24 yards (12.0 avg.)...Game marked the second

regular-season multi-INT game of his career (also Week 11 of 2011 vs. Tampa Bay)...First INT came late in the first half when he undercut a crossing route intended for WR Earl Bennett, diving to collect QB Jay Cutler's throw and secure the ball...Turnover resulted in a 35-yard Mason Crosby FG before halftime that extended the Green Bay lead to 13-0...Second INT came in the fourth quarter when he leapt to tip a deep Cutler pass intended for Marshall...Tipped the ball to himself before scampering 38 yards down the sideline on the return...The offense wasted little time taking advantage, as QB Aaron Rodgers hit WR Donald Driver for a 26-yard TD on the ensuing play to put the game out of reach at 23-3.

▶at Seattle Seahawks (9/24): Appeared on all 56 defensive plays and finished with two tackles (one solo), a key part of a pass defense that allowed just 111 net passing yards and held Seattle WRs to a mere six catches during the game.

▶vs. New Orleans Saints (9/30): Had a busy day against the Saints' spread attack that attempted 54 passes during the game...Finished with nine tackles (seven solo) and tied for the team lead with three passes defensed. ▶at Indianapolis Colts (10/7): Started and appeared on all 96 defensive plays, posting six tackles (all solo, one for loss) and was credited with a career-high five passes defensed by the coaching staff...Passes defensed were the most by a Packer since Charles Woodson was credited with six at Minnesota on Oct. 23, 2011...Broke up a third-and-1 pass from QB Andrew Luck to WR T.Y. Hilton just before halftime to force a punt...Had what appeared to be his third INT of the season in the third quarter when he dove to snare a pass from Luck intended for Hilton, but replay reviews showed the ball hitting the turf and the play was ruled incomplete...Also had another near-INT go through his hands in the back of the end zone in the fourth quarter...Tackle for loss came when he ran RB Donald Brown out of bounds for a 2-yard loss in the fourth quarter.

98 C.J. Wilson, DE, 3rd Year, East Carolina

- Third-year man who has played in 35 of 37 possible games in his twoplus professional seasons. Opens 2012 as the starter at RDE in the team's base 3-4 defense, where he continues to anchor steadily against opposing rushing attacks.
- Played in all 16 games in 2011, making two starts and setting a career high with 35 tackles (21 solo).
- ▶vs. San Francisco 49ers (9/9): Started at RDE and posted four tackles (three solo) before departing with a groin injury during the game.
- ▶vs. Chicago Bears (9/13): Was limited during the practice week and missed his first game since the 2010 season opener his rookie year, a streak of 37 straight games.
- ▶at Seattle Seahawks (9/24): Posted four tackles (two solo) on 15 defensive snaps.
- ▶vs. New Orleans Saints (9/30): Started at RDE and finished with three tackles (one solo) and his second career sack... Sack came in the fourth quarter when he fought his way past G Ben Grubbs and dropped QB Drew Brees for a 7-yard loss, his first sack since Week 9 of 2010.
- ▶at Indianapolis Colts (10/7): Started at RDE and saw extended action on defense after fellow DL B.J. Raji was lost to an ankle injury in the second quarter...Finished with a season-high five tackles (two solo).

21 Charles Woodson, DB, 15th Year, Michigan

- Veteran team leader and playmaker enters the 2012 season amid a transition to playing safety in the team's base defense, while resuming his slot CB role in the various sub-packages.
- Earned his fourth straight and eight career Pro Bowl bid in 2011, two years after his best individual season in 2009, when he won NFL Defensive Player of the Year honors from *The Associated Press*.
- Was named a first-team All-Pro for the third time in his career after starting the first 15 games of 2011 before being rested by the coaching staff in the regular-season finale. Finished with 83 tackles (68 solo), tying for the NFL lead with seven interceptions, while also adding 20 passes defensed, two sacks, a forced fumble and a fumble recovery.
- Now has 11 career interceptions returned for touchdowns, tied for second on the NFL's all-time list with Darren Sharper (11), behind only Rod Woodson (12). Nine of those are with Green Bay, which constitute a

franchise record, as do his 10 defensive touchdowns (one fumble return).

•vs. San Francisco 49ers (9/9): Appeared in his 200th career contest, starting at SS and finishing with three tackles (all solo), 1½ sacks and a forced fumble...Sack total was the second-highest single-game output of his career behind the two sacks he posted vs. Seattle as a member of the Oakland Raiders on Sept. 30, 2001...Forced fumble came when he punched the ball loose from WR Mario Manningham on a tackle near the sideline in the first quarter, but the ball bounced out of bounds.

▶vs. Chicago Bears (9/13): Maintained his productivity with a strong performance against the rival Bears...Posted five tackles (four solo) and his first INT of the season, the 55th of his career, moving him into a tie with Aeneas Williams for 19th all time...INT came on a third-down play in the third quarter when he stepped in front of a QB Jay Cutler throw intended for WR Earl Bennett.

►at Seattle Seahawks (9/24): Part of a pass defense that limited Seattle to just 111 net passing yards, including a mere 42 in the second half... Finished with five tackles (two solo) and two passes defensed.

▶vs. New Orleans Saints (9/30): Placed second on the defense with 12 tackles (11 solo) and a pass defensed.

▶at Indianapolis Colts (10/7): Appeared on all 96 defensive plays, finishing with 10 tackles (eight solo) and a pass defensed...Broke up a QB Andrew Luck pass intended for WR Reggie Wayne in the fourth quarter...Also came up in run support to make a no-gain stop of RB Vick Ballard in the third quarter.

99 Jerel Worthy, DE, Rookie, MIchigan State

- Explosive, powerful big man whom the Packers traded up to select in the second round of the 2012 NFL Draft.
- Enjoyed a first training camp that saw him figure prominently in the rotation up front, appearing in all four exhibition games and finishing with seven tackles (three solo).
- A consensus All-American following his junior season at Michigan State, earning first-team honors from *The Associated Press*, American Football Coaches Association, Walter Camp, Sporting News, CBSSports.com, NBCSports.com and Yahoo! Sports.
- Became the first Spartan defensive tackle to earn first-team All-America honors since Ronald Curl in 1971 and the first to be named to the *AP* first team since Charles "Bubba" Smith in 1966.
- ▶vs. San Francisco 49ers (9/9): Made his NFL debut in the season opener, appearing on both defense and on special teams, but did not record any statistics.
- ▶vs. Chicago Bears (9/13): Made his first career start at RDE in place of the injured C.J. Wilson (groin), and appeared on 37 defensive plays, making five tackles (three solo) and collecting his first career sack...Sack came on Chicago's final drive of the game when he threw QB Jay Cutler for a 4-yard loss...Also participated on special teams where he had a hand in one of the game's most memorable plays as part of the placement protection unit.... Lined up to the left side of the formation on what was a fake FG attempt late in the second quarter...At the snap, threw a block on S Craig Steltz while P Tim Masthay shoveled a pass to TE Tom Crabtree, who took it 27 yards for a TD to give Green Bay a 10-0 lead.
- ►at Seattle Seahawks (9/24): Played on 29 defensive plays and recorded an assisted tackle.
- ▶vs. New Orleans Saints (9/30): Rotated on defense and registered two solo tackles
- ▶at Indianapolis Colts (10/7): Played extensively on defense following the departure of fellow DL B.J. Raji, who exited in the second quarter with an ankle injury and did not return...Appeared on 54 plays and finished with one solo tackle and two pressures.

58 Frank Zombo, LB, 3rd Year, Central Michigan

- Opens the 2012 season on the reserve/physically unable to perform list after missing the entire offseason program and training camp with a hamstring injury suffered in the spring.
- Battled an array of injuries that shelved him for much of 2011, including a fractured shoulder blade in the preseason and later hamstring and knee injuries that limited him to just five games.