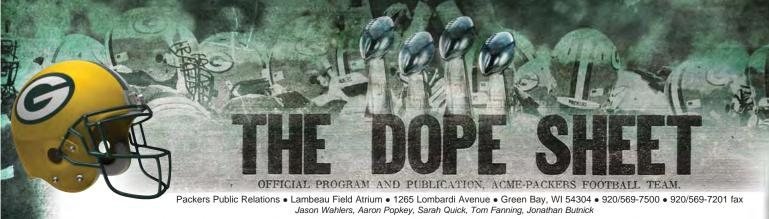


PACKERS WEEKLY MEDIA INFORMATION PACKET

JACKSONVILLE JAGUARS VS GREEN BAY PACKERS SUNDAY, OCTOBER 28, 2012 @ NOON CDT - LAMBEAU FIELD



VOL. XIV; NO. 15

GREEN BAY, OCT. 23, 2012

JACKSONVILLE (1-5) AT GREEN BAY (4-3) Sunday, Oct. 28 • Lambeau Field • Noon CDT

PACKERS RETURN HOME TO HOST JAGUARS

Following three straight games and nearly a month away from Lambeau Field, the Packers return home to host the Jaguars this Sunday for the second time ever, with 2004 being the lone other meeting between the clubs.

- Sunday's contest is Green Bay's first noon kickoff at Lambeau Field this season, one of four noon games at home on the schedule (final two subject to flexible scheduling).
- ▶ The Packers closed out their three-game road trip, the first time they had played three consecutive regular-season contests away from home since 1998, with a 30-20 win over St. Louis on Sunday at the Edward Jones Dome. It was the Rams' first loss at home this season.
- ▶ This will be the fifth meeting all-time between Green Bay and Jacksonville, with the clubs splitting the first four games. The teams last squared off on Dec. 14, 2008, in Jacksonville, a game the Jaguars won, 20-16.
- For the Packers, this is the third game in four weeks against a team from the AFC South (Indianapolis in Week 5 and Houston in Week 6). Green Bay hosts the other AFC South club, Tennessee, in Week 15.
- ► Green Bay enters Sunday's contest having won four of its last six regular-season games against teams from the AFC.
- ► The Packers have won 21 of their last 25 regular-season games overall (.840), the **best record in the league** over that span.
- ▶ It marks the third 21-4 stretch of Head Coach Mike McCarthy's tenure (also Oct. 24, 2010-Dec. 25, 2011; Oct. 31, 2010-Jan. 1, 2012). The Packers' best 25-game stretch prior to McCarthy's hiring in 2006 was a 22-3 mark from Nov. 24, 1996-Sept. 27, 1998.
- ► Green Bay stays home to host the Arizona Cardinals next Sunday. This upComing two-game home stretch marks the Packers' only contests at Lambeau Field over an eight-week period (Weeks 5-12). Green Bay closes out its season with three of five games at home.

HOME COOKING

The Packers enter Sunday's game with the Jaguars having won 15 of their last 16 and 21 of their last 23 games at home in the regular season.

- ► Green Bay's .913 winning percentage (21-2) at home since Week 10 of 2009 ranks No. 2 in the league over that span behind only Baltimore's .917 mark (22-2).
- ▶ With their loss to San Francisco in the 2012 season opener, the Packers' 13-game regular-season home winning streak came to an end. It is tied for the fourth-longest streak in franchise history (25 games, 1995-98; 20 games, 1929-32; 14 games, 1923-26).
- ► Green Bay's 21-3 mark at home from 2009-11 was the best by the club over a three-year span since it posted the same mark from 2000-02.
- The Packers have averaged 31.7 points per game at home since 2009, No. 1 in the league over that span. Green Bay has posted 30-plus points in 13 of 27 home games since '09 and eight 40-point games.

▶ The defense has done its part as well at home since 2009, generating 69 turnovers at Lambeau Field. With Green Bay's offense posting only 29 giveaways over that span, the Packers have a plus-40 turnover ratio at home, No. 1 in the league since '09.

WITH THE CALL

The Packers make their first of two scheduled appearances this season on CBS. The network will air the contest to a regional audience.

- ▶ Play-by-play man **Greg Gumbel** and color analyst **Dan Dierdorf** will have the call from the broadcast booth.
- ► Milwaukee's WTMJ (620 AM), airing Green Bay games since 1929, heads up the 53-station Packers Radio Network, with Wayne Larrivee (play-by-play) and twotime Packers Pro Bowler Larry McCarren (color) calling the action. The duo enters its 14th season of broadcasts together across the Packers Radio Network, which covers 44 markets in six states.
- ▶ The broadcast is also available on Sirius Satellite Radio (Channel 92) as part of the network's NFL Sunday Drive.
- ▶ DIRECTV subscribers can watch the game in HD on Channel 709.

REGULAR SEASON

Date	Opponent	Time (CT)	<u> </u>
Sun., Sept. 9	SAN FRANCISCO 49ERS	L, 22-30	(70,523)
Thu., Sept. 13	CHICAGO BEARS (Gold Pkg.)	W, 23-10	(70,543)
Mon., Sept. 24	at Seattle Seahawks	L, 12-14	(68,218)
Sun., Sept. 30	NEW ORLEANS SAINTS	W, 28-27	(70,571)
Sun., Oct. 7	at Indianapolis Colts	L, 27-30	(67,020)
Sun., Oct. 14	at Houston Texans	W, 42-24	(71,702)
Sun., Oct. 21	at St. Louis Rams	W, 30-20	(64,359)
Sun., Oct. 28	JACKSONVILLE JAGUARS	12 p.m.	CBS
Sun., Nov. 4	ARIZONA CARDINALS (Gold Pkg.) .	12 p.m.	FOX
Sun., Nov. 11	Open Date		
Sun., Nov. 18	at Detroit Lions	*12 p.m.	FOX
Sun., Nov. 25	at New York Giants	*7:20 p.m.	NBC
Sun., Dec. 2	MINNESOTA VIKINGS	*12 p.m.	FOX
Sun., Dec. 9	DETROIT LIONS	*7:20 p.m.	NBC
Sun., Dec. 16	at Chicago Bears	*12 p.m.	FOX
Sun., Dec. 23	TENNESSEE TITANS	*12 p.m.	CBS
Sun., Dec. 30	at Minnesota Vikings	*12 p.m.	FOX

*—Start time and broadcast may shift due to NFL flexible scheduling **NFL POSTSEASON**

Jan. 5-6	AFC and NFC Wild Card Playoffs
Jan. 12-13	AFC and NFC Divisional Playoffs
Jan. 20	AFC and NFC Championship Games
Jan. 27	AFC-NFC Pro Bowl at Aloha Stadium, Honolulu
Feb. 3 Super Bowl X	LVII, Mercedes-Benz Superdome, New Orleans, La.



JAGUARS AT PACKERS - WEEK 8

RED HOT INSIDE THE RED ZONE

The Packers are off to another fast start when it comes to productivity in the red zone, converting 16 of 21 opportunities this season.

► Green Bay's 76.2 conversion percentage inside the 20 through Week 6 ranks No. 1 in the NFL:

<u>Team</u> 1. Green Bay 2. New Orleans	Red-Zone TD Efficiency 76.2 (16-21)
3. Denver	71.4 (15-21) 68.4 (13-19)
 4. Atlanta 5. Carolina 	64.0 (16-25) 62.5 (10-16)

- ▶ Over their past four games, the Packers have scored touchdowns on 12 of 14 red-zone opportunities (85.7 percent). Their opponent this Sunday, Jacksonville, ranks No. 10 in the NFL in red-zone defense (42.9).
- ▶ Dating back even further, Green Bay has a 72.9 touchdown percentage in the red zone (43 of 59) over its past 16 regular-season games.
- ► A look at the top red-zone percentages in the league since Week 9 of last season:

<u>Team</u>	Red-Zone TD Efficiency
1. Green Bay	72.9 (43-59)
2. Carolina	65.1 (28-43)
3. Tampa Bay	63.9 (23-36)

►In 2011, the Packers ranked **No. 1 in the NFC** and **No. 3 in the NFL** in red-zone efficiency:

<u>Team</u>	Red-Zone TD Efficiency
1. N.Y. Jets	65.5 (36-55)
2. New England	65.3 (47-72)
3. Green Bay	65.2 (43-66)

- ► Last season marked the fourth straight top-10 finish in the category for the Packers. In 2010, Green Bay checked in at No. 6 in the NFL at 60.4. The team finished No. 9 in 2009 (54.8) and No. 6 in 2008 (60.4).
- ► Green Bay was one of only two teams in the NFL (Tennessee) to finish in the top 10 in red-zone efficiency each year from 2008-11.
- ► A look at the top red-zone percentages in the league since 2008:

<u>Team</u>	Red-Zone TD Efficiency
1. Green Bay	61.6 (154-250)
2. Indianapolis	60.8 (132-217)
3. Tennessee	58.7 (107-182)

► Of the Packers' five best TD-efficiency marks in the red zone since 1995, three have come under Head Coach **Mike McCarthy**:

<u>Season</u>	Red-Zone TD Efficiency
1. 1995	66.67 (40-60)
2. 2004	65.38 (34-52)
3. 2011	65.15 (43-66)
4. 2008	60.42 (29-48)
5. 2010	60.38 (32-53)

PICKING UP THE PACE

After getting off to a slow start this season with 57 points in the first three games, an average of 19.0 points per contest, the Packers have come on strong of late when it comes to putting points on the board.

►In its last four games, Green Bay has scored 127 points, an average of 31.8 points per game that ranks **No. 3 in the league** over that span:

<u>Team</u>	Points Per Game (Weeks 4-7)
1. New England	33.8
2. Houston	32.0
3. Green Bay	31.8
4t. Denver	31.0
4t. New Orleans	31.0

- ► Through Week 3, the Packers were tied for No. 26 in the league with their average of 19.0 points per game.
- ► Green Bay has shot up to No. 9 in the league rankings with its scoring average of 26.3 points per game this season:

<u>Team</u>	Points Per Game (2012)
1. New England	31.0
2. Houston	30.9
3. New Orleans	29.3
4. N.Y. Giants	29.3
5. Washington	28.7
6. Atlanta	28.5
7. Denver	28.3
8. Chicago	27.0
9. Green Bay	26.3

► The Packers have finished in the top 10 in scoring each of the last five seasons (2007-11), highlighted by a franchise-record 560 points in 2011 that also ranked No. 2 in NFL history (New England, 589, 2007).

STAT OF THE WEEK

- ►When QB Aaron Rodgers found WR Randall Cobb on a 5-yard scoring strike in the third quarter at St. Louis on Sunday, it marked the 150th career TD pass of Rodgers' career.
- ► With just 42 career interceptions, Rodgers set an NFL record for the fewest interceptions by a quarterback at the time of his 150th career TD pass, easily besting the previous mark set by Dolphins QB Dan Marino (69 INTs at the time of his 150th career TD pass).
- ▶Rodgers' 150th career TD pass came in his 76th NFL game as he became only the **second QB in NFL history** (Marino, 62 games), to throw 150 TD passes in 80 games or less, according to the Elias Sports Bureau.
- ▶ Rodgers' three TD passes against the Rams on Sunday gave him 16 over his last four games, the **most over a four-game span in franchise history**. The previous mark of 14 was held by Rodgers (twice in 2011) and QB Brett Favre (1995).
- ► Rodgers' three-TD/zero-INT effort on Sunday gave him nine TD passes and no INTs over the last two games (six TDs at Houston in Week 6). He is the first NFL signal-caller to throw for nine or more TDs with zero INTs over a two-game span since Patriots QB Tom Brady did so in 2007.
- ► Rodgers connected on 30 of 37 passes at St. Louis, an 81.8 completion percentage that **set a single-game franchise record** among quarterbacks with 35-plus attempts.

THE DOPE SHEET

THE DOPE ON THIS WEEK'S OPPONENT:

Packers vs. Jaguars:

All-time regular season:

All-time, in Green Bay: 0-1 Streaks: The Jaguars have won

two straight.

Last meeting, regular season:

Dec. 14, 2008, at Jacksonville Municipal Stadium, Jaguars won, 20-16.

Last meeting, regular season, in Green Bay: Dec. 19, 2004, at Lambeau Field, Jaguars won, 28-25.

COACHES CAPSULES

Mike McCarthy: 72-39-0, .649, (incl. 5-3 postseason); 7th NFL season

Mike Mularkey: 15-23-0, .395; 3rd NFL season

Head to Head: Never met

vs. Opponent: McCarthy 0-1 vs. Jaguars; Mularkey 0-0 vs. Packers

MIKE McCarthy...Is in seventh year as the Packers' 14th head coach.

- ▶ Joined Vince Lombardi and Mike Holmgren as the only coaches to guide the Packers to a Super Bowl title with a win over Pittsburgh in Super Bowl XLV.
- ► Has led the Packers to playoff appearances in four of his six seasons as the helm, and the team's four postseason berths over the past five seasons are the most by an NFC team.
- ► His .649 winning percentage (including playoffs) ranks No. 4 among active NFL coaches (min. 50 games).
- ▶ One of only two coaches, along with New Orleans' Sean Payton, to have his offense ranked in the top 10 in total yardage each season from 2006-11.
- ► Was named Packers head coach on Jan. 12, 2006, his first headcoaching job after 13 years as an NFL assistant.
- ▶ Became the first Packers coach since Lombardi to lead the team to a championship game in his second season (2007).

MIKE MULARKEY...Is in first year as the Jaguars' fourth head coach.

- ► Is in his 28th season in the NFL, having played nine seasons as a tight end (Minnesota, 1983-88; Pittsburgh, 1989-91).
- ► Served as the offensive coordinator for the Atlanta Falcons from 2008-11. Was named 2010 Coordinator of the Year by *Sporting News*.
- ► Posted a record of 14-18 in two seasons as head coach of the Buffalo Bills (2004-05), including a 9-7 mark in 2004.
- ▶ Before being named head coach in Buffalo, spent eight seasons with the Steelers as tight ends coach (1996-2000) and offensive coordinator (2001-03).
- ▶ Began his coaching career at Concordia University (St. Paul, Minn.) in 1993 before entering the NFL as quality control coach and then tight ends coach for Tampa Bay (1994-95).

THE PACKERS-JAGUARS SERIES

This will be the fifth meeting between the teams, with three of the four prior games in Jacksonville. The last three meetings between the clubs came in the month of December.

- ► Green Bay won the first two meetings (1995, 2001), both in Jacksonville, with the Jaguars winning the last two.
- ► In the only prior meeting in Green Bay (2004), the Packers lost their home finale to the Jaguars but went on to win their final two games to win the NFC North title.

NOTABLE CONNECTIONS

Packers LS Brett Goode entered the NFL as a non-drafted free agent with the Jaguars in 2007 and spent the '07 training camp and 2008 offseason with Jacksonville...Packers G Josh Sitton was born in Jacksonville... Packers defensive coordinator Dom Capers held the same position with the Jaguars from 1999-2000...Packers wide receivers coach Edgar Bennett is a Jacksonville native and was a first-team all-state running back at Robert E. Lee High in Jacksonville...Packers vice president of sales and marketing Tim Connolly spent seven years with the Jaguars (2003-10), serving the final six years as senior vice president for business development...Packers offensive coordinator Tom Clements held the same position with the Bills from 2004-05 when Jaguars head coach Mike Mularkey was Buffalo's head coach...Clements and Mularkey also coached on the Steelers' staff together prior to that...Capers and Mularkey coached together on the Dolphins' staff from 2006-07... Packers area scout Jon-Eric Sullivan's father, Jerry, is Jacksonville's wide receivers coach...Sullivan coached on the San Francisco staff in 2005 with Packers head coach Mike McCarthy and quarterbacks coach Ben McAdoo...Jaguars T Herb Taylor was with the Packers at the end of the 2011 season and during the 2012 offseason...Jaguars G/C Jason Spitz, who is on injured reserve, was drafted by the Packers in the third round in 2006 and played five seasons (2006-10) in Green Bay...Jaguars G Drew Nowak, also on injured reserve, attended De Pere (Wis.) High... Jaguars special teams coordinator John Bonamego held the same position with the Packers from 2003-05...Jaguars offensive coordinator Bob Bratkowski's father, Zeke, played quarterback for the Packers for seven seasons (1963-68, 1971) and coached on the staff in Green Bay for nine seasons (1969-70, 1975-81)...Bratkowski coached on the staff in Cincinnati with Packers secondary-safeties coach Darren Perry and when Packers tight ends coach Jerry Fontenot played for the Bengals... Fontenot was a teammate of Jaguars offensive line coach Andy Heck and strength and conditioning coach Tom Myslinski with the Chicago Bears...Jaguars running backs coach Sylvester Croom held the same position with the Packers from 2001-03...Jaguars linebackers coach Mark Duffner coached linebackers in Green Bay from 2003-05...Jaguars assistant head coach/defensive coordinator Mel Tucker played defensive back at the University of Wisconsin from 1992-95...Packers coaching administrator Jason Simmons played in the defensive backfield for the Houston Texans with Jaguars assistant secondary coach Marlon McCree from 2003-04; Capers was Houston's head coach at that time...Jaguars secondary coach Tony Oden coached on Capers' staff in Houston from 2004-05...Jaguars assistant defensive line coach Paul Spicer played for the Jaguars in 2000 when Capers was the team's defensive coordinator...Jaguars assistant offensive line coach Ron Prince was the head coach at Kansas State for Packers WR Jordy Nelson's final two seasons at the school...Former college teammates include Packers WR James Jones and Jaguars DB Dwight Lowery (San Jose State), Packers TE Jermichael Finley and Jaguars CB Aaron Ross (Texas), and Packers CB Tramon Williams and Jaguars K Josh Scobee (Louisiana Tech).

LAST MEETING, REGULAR SEASON

Dec. 14, 2008, at Jacksonville Municipal Stadium; Jaguars won, 20-16.

- ►WR James Jones led the Packers with four catches for 132 yards (33.0 avg.), the second-best yardage output in his career.
- ▶QB Aaron Rodgers threw for 278 yards and a TD on 20-of-32 passing.
- ► Jaguars RB Maurice Jones-Drew scored on a 2-yard run with just under two minutes remaining to give Jacksonville the victory.



BREAKING DOWN THE ROSTER

The Packers' current roster is composed of 24 offensive players, 25 defensive players and three specialists. Of the 52 players on Green Bay's roster, 30 of them (57.7 percent) were drafted by the Packers.

- ► With 10 non-drafted free agents on the roster having started their NFL careers with Green Bay, 40 of the 52 players (76.9 percent) began their pro careers with the Packers.
- ▶ Nearly half of the players (25 of 52, 48.1 percent) on Green Bay's roster entered the league as a sixth-round or seventh-round pick or as an undrafted player. More than a third of the players (18, 34.6 percent) on the roster were not drafted.
- ► The Packers had four rookie free agents make the opening-day roster (G/T Don Barclay, WR Jarrett Boykin, LB Dezman Moses, S Sean Richardson), a roster that currently features 11 rookies overall.
- ► Of the 52 players on the roster, 45 of them (86.5 percent) are 28 years old or younger.

GREEN BAY'S ROSTER			
BY AGE (as of Oct. 28)			
21-24	23 players	29-32	4 players
25-28	22 players	33-plus	3 players
BY EXPER	BY EXPERIENCE		
R-1	12 players	6-9	8 players
2-3	19 players	10-plus	4 players
4-5	9 players		
BY DRAFT	BY DRAFT ROUND		
1st	8 players	6th/7th	7 players
2nd/3rd	10 players	Undrafted	18 players
4th/5th	9 players		

SACKING PACK

Through Week 7, the Packers rank No. 1 in the NFL in sacks and tied for No. 1 in sack yardage:

<u>Team</u>	Sacks (2012)
1. Green Bay	24
2. Cincinnati	23
3t. Arizona, Minnesota	22

<u>Team</u>	Sack Yardage (2012)	
1t. Green Bay	158	
1t. Cincinnati	158	
Minnesota	149	

- ► Of Green Bay's 24 sacks, nine have come on first down (tied for No. 2 in the NFL) and 11 on second down (No. 1).
- ►The Packers have had 11 different players register at least one half-sack this season, including rookies Nick Perry (two sacks), Jerel Worthy (two), Mike Daniels (one) and Dezman Moses (one).
- ► Since 2010, the Packers have registered 100 sacks as a team, which ranks **No. 5 in the league** over that span:

<u>Team</u>	Sacks (Since 2010)
1. N.Y. Giants	111
2t. Minnesota, St. Louis	103
4. Detroit	102
5. Green Bay	100

AT THE HELM

Having led Green Bay to the playoffs in four of his six seasons as head coach, **Mike McCarthy** is joined by Vince Lombardi and Mike Holmgren as the only coaches to guide the Packers to a Super Bowl win with a victory over Pittsburgh in Super Bowl XLV.

- ► McCarthy led the Packers to a Super Bowl win in his fifth season in Green Bay (2010), the same point that Holmgren led the Packers for the first time to the NFL title game in 1996.
- ► McCarthy joined Pittsburgh's Bill Cowher (2005) as the only Super Bowlwinning coaches to lead their respective teams to three road wins as the No. 6 seed in the postseason en route to a world title.
- ► The Packers' 21-14 win at Chicago in the 2010 season was their second NFC Championship Game appearance in four seasons, the only team in the conference to do so over that span.
- ►Including playoffs, McCarthy has a 72-39 record since taking over as head coach in 2006, a .649 winning percentage that ranks No. 4 among current NFL head coaches (minimum 50 games):

<u>Coach</u>	Winning Pct.
1. Mike Smith, ATL	.671 (49-24)
2. John Harbaugh, BAL	.671 (53-26)
3. Mike Tomlin, PIT	.670 (63-31)
4. Mike McCarthy, GB	.649 (72-39)
5. Bill Belichick, CLE/NE	.647 (196-107)

- ► Since taking over in 2006, McCarthy has a 67-36 regular-season record (.650) and a 5-3 mark (.625) in the postseason.
- ► McCarthy's .625 winning percentage in the playoffs ranks No. 3 in franchise history behind only the legendary Lombardi (9-1, .900) and Holmgren (9-5, .643). With the five postseason wins, McCarthy trails only Lombardi and Holmgren (nine each) for the most in Packers annals.
- ► With 72 overall wins, McCarthy ranks No. 4 in team history:

Coach	Overall Wins
1. Curly Lambeau, 1921-49	212
2. Vince Lombardi, 1959-67	98
3. Mike Holmgren, 1992-98	84
4. Mike McCarthy, 2006-12	72
5. Mike Sherman, 2000-05	59

► A look at where the Packers rank in the NFL in winning percentage and victories since 2009 (including postseason):

<u>Team</u> 1. Green Bay	Winning Pct. .721 (44-17)
2t. New England	.717 (43-17)
2t. New Orleans	.717 (43-17)

<u>Team</u> 1. Green Bay	<u>Overall Wins</u> 44
2t. New England	43
2t. New Orleans	43
4. Baltimore	41
5t. Atlanta, Pittsburgh	38

THE DOPE SHEET (1941)

JAGUARS AT PACKERS - WEEK 8

PROLIFIC PACKERS

Over the past two-plus seasons, Green Bay has been one of the most productive offenses in the NFL.

► A glance at where the Packers rank in several offensive categories since 2010:

<u>Team</u>	Points Per Game
1. New England	32.0
2. New Orleans	29.1
3. Green Bay	29.0

<u>Team</u>	30-Point Games
1. New England	27
2. New Orleans	19
3. Green Bay	18

<u>Team</u>	40-Point Games
1. Green Bay	9
2t. Detroit, New England, New Orlean	ns 6

<u>Team</u>	Total Touchdowns
1. New England	150
2. Green Bay	139
3. New Orleans	132

Passing Touchdowns
102
97
88

<u>Team</u>	Net Yards Per Game
1. New Orleans	418.5
2. New England	403.1
3. Philadelphia	391.8
4. N.Y. Giants	387.9
5. San Diego	384.2
6. Houston	377.9
7. Green Bay	377.7

<u>Team</u>	Net Passing Yards/Game
1. New Orleans	310.5
2. New England	280.5
3. Green Bay	279.8

► A look at Green Bay's regular-season record **since 2006** by point total:

Points Scored	GB Record Since 2006
30-plus	41-2 (.953)
21-29	18-15 (.545)
11-20	5-12 (.294)
10 or less	3-7 (.300)

KEEPING THEM OUT

Since defensive coordinator **Dom Capers** joined the staff in 2009, the Packers have been one of the best defenses in the league when it comes to points and touchdowns allowed.

► The Packers rank No. 4 in the league in scoring defense and overall touchdowns allowed since 2009:

<u>Team</u>	Points Allowed Per Game
1. Pittsburgh	16.9
2. San Francisco	17.4
3. Baltimore	17.4
4. Green Bay	19.1
5. N.Y Jets	19.5

<u>Team</u>	Overall TDs Allowed
1. Baltimore	96
2t. Pittsburgh	97
2t. San Francisco	97
4. Green Bay	118
5t. Chicago, N.Y. Jets	119

► Green Bay's defense has been particularly stingy when it comes to rushing TDs given up, tied for No. 2 in the NFL in that category since '09:

Team 1. Pittsburgh 2t. Green Bay	Rushing TDs Allowed 23 26
2t. San Francisco	26
4. Minnesota	30
5t. Baltimore, New England	32

- ► Through Week 7 this season, the Packers have allowed an average of 22.1 points per game, which ranks No. 13 in the league.
- ► The Packers allowed 101 touchdowns from 2009-11, the **fewest** allowed by the team over a three-year span since Green Bay gave up 99 touchdowns from 2001-03.
- ► Last season, the Packers ranked No. 19 in the league in scoring defense at 22.4 points per game.
- ► That came on the heels of a 2010 Super Bowl campaign that saw Green Bay finish No. 2 in the NFL at 15.0 points per game, the team's best scoring-defense mark since its Super Bowl title team of 1996 (13.1 ppg.).
- ► It was the second consecutive top-10 finish in scoring defense for the Packers after they ranked No. 7 in the league in 2009 at 18.6 ppg.
- ► Green Bay is 46-9 (.836) under Head Coach **Mike McCarthy** when it allows 20 or fewer points. A look at the Packers' regular-season record **since 2006** by points allowed:

Points Allowed	GB Record Since 2006
10 or less	19-1 (.950)
11-20	27-8 (.771)
21-29	17-9 (.654)
30-plus	4-18 (.181)



BIG-PLAY WAYS

WR **Jordy Nelson** has posted five TD catches (tied for No. 4 in the NFL), 40 catches (tied for No. 8) and 532 receiving yards (No. 11) this season, carrying over his production from a career-best campaign in 2011.

- ▶ Nelson led the team with 15 TD receptions in 2011, a total that also ranked No. 3 in the NFL. His TD total ranked No. 3 in franchise history behind only Sterling Sharpe (18 in 1994) and Don Hutson (17 in 1942).
- ► A look at where Nelson ranks in the NFL in touchdown catches and receiving yards **since 2011**:

<u>Player</u>	Receiving TDs
1. Rob Gronkowski, NE	22
2. Jordy Nelson, GB	20
3. Calvin Johnson, DET	17

<u>Player</u>	Receiving Yards
1. Calvin Johnson, DET	2,273
2. Wes Welker, NE	2,257
3. Victor Cruz, NYG	2,163
4. Larry Fitzgerald, ARI	1,870
5. Steve Smith, CAR	1,865
6. Roddy White, ATL	1,849
7. Jordy Nelson, GB	1,795

- Nelson matched his career high with three TD catches at Houston in Week 6, his second three-TD catch game over a span of seven-regularseason games (also Week 17 in 2011).
- ► Nelson became the first NFL player to register two three-TD grab games over a seven-game span since Washington WR Santana Moss (2005-06). The last Packer to accomplish the feat was WR Sterling Sharpe in 1994.
- ► Since Week 16 last season, Nelson has caught 10 TD passes, **No. 1 in the league** over that span:

<u>Player</u>	Receiving TDs
1. Jordy Nelson, GB	10
2t. James Jones, GB	9
2t. Victor Cruz, NYG	9
4. Marques Colston, NO	8
5t. Three players	7

- ▶ Nelson caught at least one TD pass in every home game in 2011, becoming the **first NFL player** to catch at least one TD pass in all eight home games in a season.
- ► Nelson **leads the league** in TD catches and ranks **No. 2** in receiving yards at home since 2011:

<u>Player</u>	Receiving TDs (Home)
1. Jordy Nelson, GB	14
2. Rob Gronkowski, NE	12
3t. Three players	9

<u>Player</u>	Receiving Yards (Home)
1. Victor Cruz, NYG	1,176
2. Jordy Nelson, GB	1,057
3. Larry Fitzgerald, ARI	1,037

- ▶In Week 6 of 2011 vs. St. Louis, Nelson moved into a tie for the No. 2 spot in team history for the most 80-yard TD catches with the third of his career. WR **Greg Jennings** holds the career franchise mark with four.
- ▶ All three of those touchdown catches came over an eight-game span in the regular season (Week 16, 2010-Week 6, 2011). According to the Elias Sports Bureau, Nelson was the **first NFL player since the 1970 AFL-NFL merger** to have three 80-yard TD catches over an eight-game span in the regular season.
- ►With three TD grabs of 80-plus yards during his career, Nelson is tied for No. 2 among active NFL players, a list that includes two of his teammates:

80-Yard TD Catches
4
3
3
3

► Nelson ranks **No. 4 in the league** in receiving average **since 2011** among players with 80 or more receptions:

Receiving Avg.
19.4
17.4
17.1
16.6

SPREADING THE WEALTH

Through seven games this season, Green Bay's air attack has been a balanced one, with four players posting 26-plus receptions.

- ▶ The Packers are the only team in the league to have four different players each catch 26 or more passes this season, with WR Jordy Nelson (40), WR Randall Cobb (37), WR James Jones (29) and TE Jermichael Finley (26) all hitting the 26-catch mark.
- ► Last year's record-setting Green Bay offense also featured a distributed attack, with the Packers having **five WRs** each catch 25-plus passes for the first time in franchise history. Nelson (68) led the way with Nelson (67), Jones (38), WR **Donald Driver** (37) and Cobb (25) coming in behind him. Finley had 55 receptions on the season.
- ►The Packers set single-season franchise records in 2011 with 3,667 yards receiving and 38 receiving TDs coming from their wide receivers, easily eclipsing the previous marks of 3,215 yards in 2004 and 26 TDs in 1994.
- ► A look at where Green Bay's production from the wide receiver position ranks since 2011:

<u>Team</u>	Rec. Yards from WRs
1. Green Bay	5,080
2. N.Y. Giants	5,036
3. Pittsburgh	4,314

<u>Team</u>	Rec. TDs from WRs
1. Green Bay	55
2. Dallas	35
3. New Orleans	34

THE DOPE SHEET (1941)

JAGUARS AT PACKERS - WEEK 8

AMONG THE LEADERS ONCE AGAIN

Coming off one of the finest seasons by a quarterback in NFL history, QB **Aaron Rodgers** once again finds himself leading the league or near the top in several categories this season through Week 7:

<u>Quarterback</u>	Passer Rating
1. Aaron Rodgers, GB	109.6
2. Peyton Manning, DEN	105.0
3. Robert Griffin III, WAS	101.8

<u>Quarterback</u>	Passing TDs
1. Aaron Rodgers, GB	19
2. Drew Brees, NO	18
3. Ryan Fitzpatrick, BUF	15

<u>Quarterback</u>	TD/INT Ratio
1. Aaron Rodgers, GB	4.75 (19/4)
2. Tom Brady, NE	4.00 (12/3)
3. Ben Roethlisberger, PIT	3.67 (11/3)

<u>Quarterback</u>	Touchdown Pct.
1. Aaron Rodgers, GB	7.3
2. Ryan Fitzpatrick, BUF	6.9
3. Drew Brees, NO	6.6

<u>Quarterback</u>	Completion Pct.
1. Robert Griffin III, WAS	70.4
2. Aaron Rodgers, GB	69.8
3. Tony Romo, DAL	67.9

<u>Quarterback</u>	Interception Pct.
1. Tom Brady, NE	1.1 (285/3)
2. Ben Roethlisberger, PIT	1.3 (235/3)
3. Aaron Rodgers, GB	1.5 (262/4)

- ► In 2011, Rodgers connected on 343 of 502 passes (68.3 percent) for 4,643 yards and a career-high 45 TDs with six INTs in 2011 on his way to earning NFL Most Valuable Player honors from *The Associated Press*.
- ► Rodgers' 122.5 passer rating in 2011 set an NFL single-season record:

Quarterback 1. Aaron Rodgers, GB, 2011	Passer Rating 122.5
2. Peyton Manning, IND, 2004	121.1
3. Tom Brady, NE, 2007	117.2

► With the 45 TD passes, Rodgers set the **single-season franchise record** (Brett Favre, 39, 1996). The total ranked No. 5 in NFL annals:

<u>Quarterback</u>	TD Passes
1. Tom Brady, NE, 2007	50
2. Peyton Manning, IND, 2004	49
3. Dan Marino, MIA, 1984	48
4. Drew Brees, NO, 2011	46
5. Aaron Rodgers, GB, 2011	45

- ► Rodgers' 4,643 passing yards in 2011 were a **franchise record** (Lynn Dickey, 4,458 in 1983). Rodgers now has two of the top three single-season passing yardage marks in franchise history (4,434 in 2009).
- ► With eight 300-yard passing games last season, Rodgers set the singleseason franchise record, topping Favre's mark of seven (1995, 2007).
- ▶ Rodgers became the first 4,000-yard passer in NFL history to throw six or fewer INTs in that season.
- ► It was also his second season with at least 500 attempts and seven or fewer INTs. He was the only QB in league history to accomplish that feat in two seasons (Jason Campbell, 2008; Brett Favre, 2009).
- ► The Packers have averaged 28.1 points per game in Rodgers' 69 career regular-season starts, **No. 1 among NFL QBs** since 1950 (min. 50 starts):

Quarterback 1. Aaron Rodgers, GB	Points Per Game 28.1
2. Tom Brady, NE	27.5
3. Philip Rivers, SD	27.4
4. Norm Van Brocklin, LA/PHI	27.1

► A look at where Rodgers ranks in several categories since 2011:

<u>Quarterback</u>	Passer Rating
1. Aaron Rodgers, GB	118.0
2. Drew Brees, NO	106.4
3. Tom Brady, NE	102.8

<u>Quarterback</u>	Touchdowns
1t. Aaron Rodgers, GB	64
1t. Drew Brees, NO	64
3. Tom Brady, NE	51

<u>Quarterback</u> 1. Aaron Rodgers, GB	Yards/Attempt 8.67
2. Eli Manning, NYG	8.25
3. Tom Brady, NE	8.19

<u>Quarterback</u> 1. Aaron Rodgers, GB	Completion Pct. 68.8
2. Drew Brees, NO	68.2
3. Tony Romo, DAL	66.8

<u>Quarterback</u>	Yards Per Game
1. Drew Brees, NO	344.2
2. Tom Brady, NE	319.1
3. Matthew Stafford, DET	308.7
4. Eli Manning, NYG	306.2
5. Aaron Rodgers, GB	301.0

Quarterback	TD/INT Ratio
1. Aaron Rodgers, GB	6.40 (64/10)
2. Tom Brady, NE	3.40 (51/15)
3. Drew Brees, NO	3.05 (64/21)





A RATINGS SUCCESS

Since taking over as the starter in 2008 (69 starts), **QB Aaron Rodgers** has posted more 100-plus passer rating games (min. 15 attempts) than any other quarterback in the league:

<u>Quarterback</u> 1. Aaron Rodgers, GB	100-rating games (Since '08)
2. Drew Brees, NO	38
· ·	35
3. Philip Rivers, SD	**
4. Tom Brady, NE	34
5. Tony Romo, DAL	27

- ▶ In 2011, Rodgers became the **first NFL quarterback** to start a season with 11 straight 110-rating games since the AFL-NFL merger in 1970. No other QB has done it in more than five games to begin a season.
- ► Rodgers' 11 consecutive 110-rating games were also a single-season NFL record, topping 49ers QB Steve Young's mark of seven straight in 1994.
- ► No quarterback in team history had posted more than five straight 110-rating games in a season, and Rodgers' 12 total games with a 110-plus rating is a single-season team record, topping the previous mark of eight by Brett Favre in 2007.
- ► Rodgers posted a 100-plus passer rating in each of the first 12 games in 2011, a streak that **topped the NFL single-season mark** of nine set by Colts QB Peyton Manning in 2004.
- ▶ Rodgers was the **first NFL quarterback** to record a stretch of four (or more) straight 110-rating games in three straight seasons since the AFL-NFL merger in 1970. No other NFL signal-caller over the past 42 seasons has ever posted four straight 110-rating games in back-to-back seasons, let alone three straight like Rodgers has registered.
- ▶ By posting at least six games with a 110-plus passer rating in each of the last three seasons (2009-11), Rodgers joined Young (1992-94) as the **only quarterbacks since the 1970 merger** with at least six 110-rating games in three consecutive seasons.
- ► Including the postseason, Rodgers has recorded a 110-plus passer rating in 23 of his last 34 starts (22-1 record in those games).
- ► With a 140.3 rating in Week 10 vs. Minnesota last season, Rodgers became just the **second QB in NFL history** to post three consecutive 140-plus rating games (min. 15 attempts) in a season. Rams QB Kurt Warner (1999) is the only other signal-caller to accomplish the feat.
- ► A look at where Rodgers' **2011 season** ranked in league history for 100-plus passer rating games, 110-plus games and 140-plus games:

<u>Quarterback</u>	100-rating games
1. Aaron Rodgers, GB, 2011	13
2t. Steve Young, SF, 1994	12
2t. Tom Brady, NE, 2010	12

Quarterback	110-rating games
1. Aaron Rodgers, GB, 2011	12
2. Steve Young, SF, 1994	11
3. Tom Brady, NE, 2007	10

<u>Quarterback</u>	140-rating games
1t. Aaron Rodgers, GB, 2011	4
1t. Tom Brady, NE, 2007, 2010	4
1t. Roger Staubach, DAL, 1973	4

TAKING HIS PLACE AMONG THE GAME'S BEST

Rodgers surpassed the 1,500-attempt plateau for his career in 2010, the benchmark to qualify for passer rating in the NFL record book.

► Rodgers has completed 1,564 of 2,375 passes (65.9 percent) in his career for 19,345 yards and 151 touchdowns with 42 interceptions for a 104.7 passer rating in the regular season, **No. 1 in NFL history**:

<u>Quarterback</u> 1. Aaron Rodgers, GB	Career Passer Rating 104.7
2. Steve Young, TB/SF	96.8
3. Tom Brady, NE	96.4
4. Tony Romo, DAL	95.9
5. Peyton Manning, IND/DEN	95.2

- ►In 2011, Rodgers became only the fourth quarterback in NFL history to register three straight 100-plus passer rating seasons. He joined Peyton Manning (2004-06), Young (1991-94) and Philip Rivers (2008-10).
- ► With 4,643 passing yards in 2011, Rodgers brought his total in four seasons as a starter to 17,037. That ranks **No. 1 in NFL history** for the most passing yards by a QB in his first four seasons as a starter, topping the previous mark held by Peyton Manning (16,418, 1998-2001).
- ▶In 69 career regular-season starts, Rodgers has eclipsed the century mark in passer rating 42 times and recorded 26 games of 300-plus yards. His 28 games with a 100-plus passer rating in his first 50 starts set an NFL record among quarterbacks whose careers began since 1970, topping the previous mark of 27 held by Dallas QB Tony Romo.
- ►Where Rodgers ranks among active NFL quarterbacks since he took over as the starter in 2008:

0. do 1.10 otal to: 11. 2000.	
Quarterback 1. Drew Brees, NO 2. Philip Rivers, SD 3. Aaron Rodgers, GB	Passing Yards 21,650 19,089 19,016
Quarterback 1. Drew Brees, NO 2. Aaron Rodgers, GB 3. Philip Rivers, SD	Passing TDs 165 150 129
Quarterback 1. Aaron Rodgers, GB 2. Tom Brady, NE 3. Drew Brees, NO	Passer Rating 105.5 102.8 100.9
Quarterback 1. Philip Rivers, SD 2. Aaron Rodgers, GB 3. Tom Brady, NE	<u>Yards/Attempt</u> 8.31 8.21 8.00
Quarterback 1. Drew Brees, NO 2. Aaron Rodgers, GB 3. Philip Rivers, SD	25-yard passes 165 161 152
Quarterback1. Michael Vick, PHI2. Aaron Rodgers, GB3. Ryan Fitzpatrick, BUF	Rushing Yards 1,565 1,261 1,024

THE DOPE SHEET (1941)

JAGUARS AT PACKERS - WEEK 8

TAKING CARE OF THE BALL

Since taking over as the starter in 2008, QB **Aaron Rodgers** has been the best in the league when it comes to limiting interceptions.

► Rodgers has thrown just 41 interceptions as a starter. His career INT percentage of 1.77 (42 INTs on 2,375 attempts) ranks **No. 1 in NFL history** (min. 1,500 attempts):

Quarterback	Career Int. Pct.
1. Aaron Rodgers, GB	1.77
2. Tom Brady, NE	2.10
3. Neil O'Donnell, PIT/NYJ/CIN/TEN	2.11

▶ Rodgers also ranks **No. 1 in league annals** in career TD/INT ratio:

Quarterback	TD/INT Ratio
1. Aaron Rodgers, GB	3.60 (151/42)
2. Tom Brady, NE	2.64 (312/118)
3. Steve Young, TB/SF	2.17 (232/107)

►With six INTs on 502 passing attempts in 2011, Rodgers tied the top mark in franchise history for the lowest interception percentage (min. 200 attempts) in a season:

<u>Quarterback</u>	Season Int. Pct.
1t. Aaron Rodgers, 2011	1.20 (6 INTs, 502 att.)
1t. Bart Starr, 1966	1.20 (3 INTs, 251 att.)
3. Aaron Rodgers, 2009	1.29 (7 INTs, 541 att.)

▶Rodgers leads the league with 38 zero-interception games since 2008:

Quarterback	Zero-INT Games
1. Aaron Rodgers, GB	38
2t. Tom Brady, NE	34
2t. Joe Flacco, BAL	34

HITTING HIS MARK

Through Week 7, QB **Aaron Rodgers** has completed 183 of 262 passes, a 69.8 completion percentage that ranks **No. 2 in the NFL**:

Quarterback	Completion Pct.
1. Robert Griffin III, WAS	70.4
2. Aaron Rodgers, GB	69.8
3. Tony Romo, DAL	67.9

► Rodgers set a single-season franchise record with his 68.3 completion percentage (343-502) in 2011. He holds three of the top five single-season marks in team annals:

Quarterback 1. Aaron Rodgers, 2011	Completion Pct. 68.3
2. Brett Favre, 2007 3. Aaron Rodgers, 2010	66.5 65.7
4. Brett Favre, 2003 5. Aaron Rodgers, 2009	65.3 64.7

► Rodgers ranks **No. 2 in NFL history** in career completion percentage (min. 1,500 attempts):

Quarterback	Completion Pct.
1. Chad Pennington, NYJ/MIA	66.0
2. Aaron Rodgers, GB	65.9
3. Drew Brees, SD/NO	65.7

THIRD DOWN IS THE CHARM

QB **Aaron Rodgers** has been one of the most effective signal-callers in the league on third down over the past three-plus seasons, and he is off to another prolific start this in 2012.

► A glance at where Rodgers ranks on third down this season:

Quarterback 1. Aaron Rodgers, GB 2. Ben Roethlisberger, PIT 3. Michael Vick, PHI	Passer Rating 117.8 116.0 107.7
Quarterback 1. Aaron Rodgers, GB 2. Ben Roethlisberger, PIT 3. Drew Brees, NO	<u>Passing Yards</u> 633 621 572
Quarterback1. Aaron Rodgers, GB2. Peyton Manning, DEN3. Ben Roethlisberger, PIT	<u>Yards/Attempt</u> 9.59 9.31 8.75

- ► Rodgers has thrown for 633 yards and five TDs with one INT on 46-of-66 passing (68.2 percent) on third down this season.
- ▶Rodgers posted a 142.6 passer rating on third down at St. Louis this past Sunday, completing 11 of 14 passes for 176 yards and a TD. The 176 yards passing was his most on third down since he threw for 217 yards at Pittsburgh in Week 15 of 2009.
- ► He connected on 80 of 122 passes (65.6 percent) for 1,136 yards and nine TDs with two INTs on third down in 2011. His passer rating of 113.3 on third down ranked **No. 2 in the NFL** last season.
- ▶In '09, Rodgers ranked No. 1 in the NFL with a 133.5 rating. No other quarterback in the league threw for as many yards (1,710) or touchdowns (14) on third down as Rodgers, and his passer rating was the best in the NFL since Kurt Warner's 137.3 rating in 1999 with St. Louis.
- ▶In 69 career regular-season starts, Rodgers has posted a 100-plus passer rating on third down in 40 of those contests (28-12 record).
- ► A look at some of Rodgers' numbers on third down since 2009:

Quarterback 1. Aaron Rodgers, GB 2. Drew Brees, NO 3. Tom Brady, NE	Passer Rating 115.5 105.7 105.3
Quarterback 1. Tom Brady, NE 2. Aaron Rodgers, GB 3. Sam Bradford, STL	TD/INT Ratio 7.40 (37/5) 4.88 (39/8) 3.25 (13/4)
Quarterback 1. Aaron Rodgers, GB 2. Philip Rivers, SD 3. Eli Manning, NYG	Yards/Attempt 9.35 8.56 8.50



JAGUARS AT PACKERS – WEEK 8

COOL UNDER FIRE

QB **Aaron Rodgers** has once again been one of most effective passers in the league against the blitz this season.

- ▶In 2012, Rodgers has completed 59 of 85 passes (69.4 percent) for 563 yards and 11 TDs with two INTs against the blitz (when a defender not lined up on the line of scrimmage rushes the QB, or more than four players rush the QB).
- ► A look at where he ranks in three categories against the blitz in 2012:

Quarterback	Passer Rating
1. Robert Griffin III, WAS	152.1
2. Aaron Rodgers, GB	121.3
3. Ryan Fitzpatrick, BUF	119.0
<u>Quarterback</u>	<u>Passing TDs</u>
1. Aaron Rodgers, GB	11
2t. Jay Cutler, CHI	6
2t. Andy Dalton, CIN	6
<u>Quarterback</u>	TD Percentage
 Robert Griffin III, WAS 	13.3
2. Aaron Rodgers, GB	12.9
3. Jay Cutler, CHI	10.0

- ►In 69 career starts, Rodgers has posted a 100-plus passer rating against the blitz 37 times (27-10 record in those games). That includes 20 games with a 125-plus rating.
- ►A glance at where some of Rodgers' numbers against the blitz rank among active quarterbacks **since 2009** (according to STATS LLC, min. 200 attempts):

<u>Quarterback</u>	Passer Rating
1. Aaron Rodgers, GB	116.3
2. Tom Brady, NE	104.5
3. Drew Brees, NO	98.1
<u>Quarterback</u>	Completion Pct.
1. Aaron Rodgers, GB	68.2
2. Drew Brees, NO	66.4
3. Peyton Manning, IND/DEN	64.9
<u>Quarterback</u>	Yards/Attempt
1. Aaron Rodgers, GB	9.60
2. Philip Rivers, SD	8.99
3. Cam Newton, CAR	8.68
<u>Quarterback</u>	25-Yard Passes
1. Aaron Rodgers, GB	57
2. Philip Rivers, SD	53
3. Eli Manning, NYG	51

▶In 2011, Rodgers ranked **No. 1 in the NFL** against the blitz with a 131.4 passer rating (85-of-125, 1,500 yards, 11 TDs, two INTs). He also led the league with an average of 12.0 yards per attempt vs. the blitz.

►The top seasons against the blitz in the NFL since 1993 (according to STATS LLC):

Quarterback 1. Peyton Manning, IND, 2004 2. Aaron Rodgers, GB, 2011 3. Steve Young, SF, 1994	Passer Rating 136.8 131.4 129.2
Quarterback 1. Aaron Rodgers, GB, 2011 2. Kurt Warner, STL, 1999 3. Drew Brees, NO, 2009	Yards/Attempt 12.00 9.83 9.74

PRODUCTION APLENTY INSIDE THE 20

QB **Aaron Rodgers** has been one of the most efficient signal-callers in the league in the red zone since taking over as the starter, and he once again finds himself among the league leaders in several categories in 2012.

► A glance at where some of Rodgers' numbers inside the 20 stack up this season:

<u>Quarterback</u>	Red-Zone Rating
1. Aaron Rodgers, GB	123.7
2. Ryan Fitzpatrick, BUF	114.3
3. Philip Rivers, SD	108.0

Quarterback	Red-Zone TDs
1. Aaron Rodgers, GB	13
2. Matt Ryan, ATL	12
3. Drew Brees, NO	11

<u>Quarterback</u>	Red-Zone Yards
1. Drew Brees, NO	186
2. Aaron Rodgers, GB	170
3. Tom Brady, NE	168

- ► Rodgers led the league in 2011 (min. 60 attempts) with a 107.0 red-zone rating, connecting on 53 of 84 passes (63.1 percent) for 358 yards and 29 TDs with just one INT.
- ► A look at where Rodgers ranks among active quarterbacks (min. 150 attempts) in three red-zone categories **since 2008**:

<u>Quarterback</u> 1. Aaron Rodgers, GB	Red-Zone Rating 108.9
2. Peyton Manning, DEN	105.8
3. Tom Brady, NE	100.6

<u>Quarterback</u>	Red-Zone TDs
1. Drew Brees, NO	107
2. Aaron Rodgers, GB	97
3. Philip Rivers, SD	83

<u>Quarterback</u>	TD/INT Ratio (min. 30 TDs)
1. Aaron Rodgers, GB	48.50 (97/2)
2. Peyton Manning, IND/DEN	37.50 (75/2)
3. Jason Campbell, CHI	20.50 (41/2)

THE DOPE SHEET (1941)

JAGUARS AT PACKERS - WEEK 8

JONES JOINS SELECT COMPANY

In Green Bay's Week 6 victory at Houston, WR **James Jones** caught two TD passes for the third consecutive game.

- ▶ By doing so, Jones joined WR Don Hutson (Nov. 14-Dec. 5, 1943) as the **only two players in franchise history** to catch two TD passes in three straight games, according to the Elias Sports Bureau.
- ► Jones' two-TD game against the Texans brought his season total to seven TD catches, which already matches his career high set last season.
- ▶ Jones is tied for the league lead in TD catches this season:

<u>Player</u> 1t. James Jones, GB	Receiving TDs 7
1t. Victor Cruz, NYG	7
1t. A.J. Green, CIN	7
4t. Seven players	5

► Since Week 16 last season, Jones has caught nine TD passes, tied for the second most in the league over that span behind only teammate Jordy Nelson. A look at the top TD totals **since Week 16 of 2011**:

Player 1. Jordy Nelson, GB 2t. James Jones, GB 2t. Victor Cruz, NYG 4. Marques Colston, NO	Receiving TDs 10 9 9 8
1	8
5t. Three players	7

- ▶ Jones' seven TD catches through the first six games this season were the most by a Packer in the opening six games since WR Billy Howton caught eight TD passes in the first six games in 1956.
- ► A glance at the top receiving TD totals in franchise history through the opening six games of the season:

<u>Player</u>	Receiving TDs
1. Don Hutson, 1942	10
2t. Don Hutson, 1945	8
2t. Billy Howton, 1956	8
4t. James Jones, 2012	7
4t. Don Hutson, 1936	7
4t. Bob Mann, 1951	7
4t. Max McGee, 1954	7

- ▶ Jones has caught five or more TD passes each of the past four seasons (2009-12), the first Packer to do so since WR Antonio Freeman accomplished that feat in six consecutive seasons (1996-2001). He is the **only current player in the NFL** with five-plus TD catches each season from 2009-12.
- ► Since 2009, Jones has caught 24 TD passes, tied with Nelson for No. 2 on the team over that span:

<u>Player</u>	Receiving TDs (Since 2009)
 Greg Jennings 	26
2t. James Jones	24
2t. Jordy Nelson	24

JENNINGS FLASHES HOT HANDS

In 2011, WR **Greg Jennings** was on the way to his fourth consecutive 1,000-yard campaign before his season was cut short by a knee injury sustained in Week 14.

- ▶ Through 13 games last season, Jennings led the team in receptions (67) and ranked No. 2 in receiving yards (949) and TD catches (nine). Despite missing the final three regular-season games in 2011, Jennings was selected to the Pro Bowl for the second straight season.
- ►In Week 12 at Detroit last season, Jennings went over the 6,000-yard receiving mark for his career in his 86th game in a Green Bay uniform, which tied him for the second fewest games needed to reach 6,000 receiving yards in franchise history:

<u>Player</u>	Games To Reach 6,000
1. Sterling Sharpe, 1988-94	84
2t. Greg Jennings, 2006-12	86
2t. James Lofton, 1978-86	86

- ▶ Jennings ranks in the top 10 in franchise history in receptions (7th, 401), receiving yards (8th, 6,249), 100-yard receiving games (t-4th, 22) and touchdown catches (t-5th, 50).
- ▶ Jennings is one of only five receivers in team history to post three consecutive 1,000-yard seasons (2008-10) and one of four to catch 12-plus TD passes in two different seasons (2007, 2010).
- ► A look at where some of Jennings' numbers over the past five-plus seasons stack up against active NFL players:

<u>Player</u>	40-Yard Catches (Since '07)
1. Greg Jennings, GB	30
2t. DeSean Jackson, PHI	26
2t. Calvin Johnson, DET	26
,	
<u>Player</u>	25-Yard Catches (Since '07)
1. Steve Smith, CAR	65
2t. Larry Fitzgerald, ARI	61
2t. Calvin Johnson, DET	61
4t. Greg Jennings, GB	58
4t. Roddy White, ATL	58
<u>Player</u>	TD Catches (Since '07)
1. Randy Moss, SF	53
2. Larry Fitzgerald, ARI	52
3. Calvin Johnson, DET	50
4. Greg Jennings, GB	47
<u>Player</u>	Rec. Yards/Game (Since '07)
1. Andre Johnson, HOU	90.4
2. Roddy White, ATL	81.1
3. Wes Welker, NE	80.9
4. Larry Fitzgerald, ARI	80.7
5. Reggie Wayne, IND	80.2
6. Brandon Marshall, DEN/I	MIA/CHI 79.5
7. Calvin Johnson, DET	78.8
8. Marques Colston, NO	73.3
9. Greg Jennings, GB	72.9



JAGUARS AT PACKERS – WEEK 8

FINDING FINLEY

After matching his career high in receptions last season, TE **Jermichael Finley** is off to another productive start in 2012.

- ► Finley has 26 receptions through Week 7, which is tied for No. 10 in the league among tight ends.
- ▶In 2011, Finley played in every game for the first time in his career, ranking No. 3 on the team with 55 receptions and setting career highs with 767 receiving yards and eight TDs.
- ▶The reception total matched Finley's career high set in 2009, as he became the first TE in franchise history to post two seasons with 55-plus catches:

Tight End	<u>Receptions</u>
1. Paul Coffman, 1979	56
2t. Jermichael Finley, 2009	55
2t. Jermichael Finley, 2011	55

► Finley's yardage total was good for No. 2 in team annals among TEs:

Tight End	Receiving Yards
1. Paul Coffman, 1983	814
2. Jermichael Finley, 2011	767
3. Paul Coffman, 1979	711

► Finley ranks No. 7 in team history for receiving yards and No. 8 in receptions among tight ends (games played in parentheses):

Tight End	Receiving Yards
1. Paul Coffman, 1978-85	4,223 (119)
2. Ron Kramer, 1957-64	2,594 (89)
3. Rich McGeorge, 1970-78	2,370 (116)
4. Ed West, 1984-94	2,321 (167)
5. Bubba Franks, 2000-07	2,300 (114)
6. Mark Chmura, 1993-99	2,253 (89)
7. Jermichael Finley, 2008-12	2,059 (55)

Tight End	Receptions
1. Paul Coffman, 1978-85	322 (119)
2. Bubba Franks, 2000-07	256 (114)
3. Ed West, 1984-94	202 (167)
4. Mark Chmura, 1993-99	188 (89)
5. Donald Lee, 2005-10	178 (92)
6. Rich McGeorge, 1970-78	175 (116)
7. Ron Kramer, 1957-64	170 (89)
8. Jermichael Finley, 2008-12	163 (55)

▶ Finley went over the 2,000-yard receiving mark for his career in Week 4 vs. New Orleans, his 52nd career game. That easily eclipsed the previous franchise record for fastest to 2,000 yards among Green Bay tight ends, eclipsing Coffman's mark of 66 games.

► With the eight TD grabs in 2011, Finley easily topped his career high (five in 2009) and ranked No. 3 among NFL tight ends:

Tight End	TD Catches (2011)
1. Rob Gronkowski, NE	17
2. Jimmy Graham, NO	11
3. Jermichael Finley, GB	8

A WEALTH OF EXPERIENCE

In the first four weeks of the season, the Packers had two players appear in their 200th career regular-season game, with DB **Charles Woodson** reaching the milestone in Week 1 and C Jeff Saturday in Week 3.

- ► The veteran duo could be joined by WR **Donald Driver** (199 games played), in the 200-game club this Sunday.
- ►With a combined 609 games played between them, Green Bay's trio of veterans ranks No. 3 in the NFL for most games played by three current teammates (position players only):

<u>Teammates</u>	Games Played
1. Brooking, Manning, Bailey (Denver)	629
2. Gonzalez, McClure, Peterson (Atlanta)	620
3. Woodson, Saturday, Driver (Green B	ay) 609

► A look at where each player ranks in games played among active players at his position:

Offensive Line	Games Played
1. Jeff Saturday, GB	204
2. Matt Birk, BAL	201
3. Todd McClure, ATL	188

Defensive Backs	Games Played
1. Ronde Barber, TB	231
2. Charles Woodson, GB	206
3. Champ Bailey, DEN	200

Wide Receivers	Games Played
1. Randy Moss, SF	209
2. Donald Driver, GB	199
3. Reggie Wayne, IND	179

2012 HONOR ROLL

P Tim Masthay

NFC Special Teams Player of the Week – Week 2 (vs. Chicago)

QB Aaron Rodgers

NFC Offensive Player of the Week – Week 4 (vs. New Orleans) NFC Offensive Player of the Week – Week 6 (at Houston)

FedEx Air NFL Player of the Week – Week 6 (at Houston)

THE DOPE SHEET (1941)

JAGUARS AT PACKERS - WEEK 8

THE DRIVE CONTINUES

WR **Donald Driver** is in his 14th season with the Packers, a career that has seen him set multiple franchise receiving records.

► A look at where Driver ranks in franchise history in several career receiving categories:

<u>Player</u>	Receptions
1. Donald Driver, 1999-2012	739
2. Sterling Sharpe, 1988-94	595
3. James Lofton, 1978-86	530

<u>Player</u>	Receiving Yards
1. Donald Driver, 1999-2012	10,105
2. James Lofton, 1978-86	9,656
3. Sterling Sharpe, 1988-94	8,134

<u>Player</u>	1,000-Yard Seasons
1. Donald Driver, 1999-2012	7
2t. James Lofton, 1978-86	5
2t. Sterling Sharpe, 1988-94	5

<u>Player</u>	TD Catches
1. Don Hutson, 1935-45	99
2. Sterling Sharpe, 1988-94	65
3. Donald Driver, 1999-2012	60

<u>Player</u>	100-Yard Games
1. James Lofton, 1978-86	32
2. Sterling Sharpe, 1988-94	29
3. Don Hutson, 1935-45	24
4t. Donald Driver, 1999-2012	22
4t. Greg Jennings, 2006-12	22

- ▶ Driver has caught 50-plus passes in a season a franchise-record nine times in his career (2002-10), topping Lofton and Sharpe (seven each) for the team mark.
- ▶ Driver holds Lambeau Field records for receptions (360) and receiving yards (4,980).
- ► He ranks No. 2 in team history in yards from scrimmage with 10,322, trailing only RB Ahman Green (11,048).
- ▶ Driver is one of only 38 players in NFL history with 700-plus career catches and one of only 36 with 10,000 or more receiving yards.
- ►In Week 5 at Indianapolis, Driver moved past Hall of Fame QB Bart Starr for sole possession of the No. 2 spot in franchise history for most games played:

<u>Player</u>	Games Played
1. Brett Favre, 1992-2007	255
2. Donald Driver, 1999-2012	199
3. Bart Starr, 1956-71	196
4. Ray Nitschke, 1958-72	190
5. William Henderson, 1995-2006	188

KEEPING THE CHAINS MOVING

2011 was the fifth straight season that Green Bay's offense finished in the top 10 on third down, one of only three teams in the league to do so over that span (New Orleans, New England).

► The Packers converted at a 48.1-percent clip on third down last season, good for No. 3 in the NFL:

<u>Team</u> 1. New Orleans	<u>Third-Down Conversion Rate</u> 56.7 (118-208)
San DiegoGreen Bay	48.8 (103-211) 48.1 (91-189)
4. Pittsburgh5. New England	45.9 (90-196) 45.9 (89-194)

► Last season's third-down percentage was the second-best mark posted by the Packers since the merger. Two of the top four seasons since 1970 have come under Head Coach **Mike McCarthy**:

<u>Season</u>	Third-Down Conversion Rate
1. 1995	49.1 (108-220)
2. 2011	48.1 (91-189)
3. 2004	47.3 (98-207)
4. 2009	47.0 (103-219)

▶The Packers' 51.6 conversion rate at Lambeau Field was the No. 2 mark at home in the NFL in 2011. Three of the top four percentages at home since the statistic began to be recorded in 1991 have come under McCarthy, according to STATS LLC:

<u>Season</u> 1. 2011	Third-Down Conversion Rate 51.6 (49-95)
2. 1996	49.1 (56-114)
3. 2010	47.4 (46-97)
4. 2009	47.0 (54-115)

- ▶ Over the past 31 regular-season games, the Packers have converted at a 50-percent-or-better clip on third down in 15 of those contests (14-1 in those games).
- ► Through Week 7 this season, the Packers rank No. 11 in the league with a 42.4 percentage (39 of 92) on third down.
- ▶ The Packers posted a season-high 60.0 conversion percentage (9 of 15) at St. Louis this past Sunday. It was their best performance on third down since converting 60 percent (6 of 10) of third-down chances at the N.Y. Giants last season in Week 13.
- ►A look at where Green Bay's offense ranks on third down in the NFL since 2009:

<u>Team</u>	Third-Down Conversion Rate
1. New Orleans	49.9 (353-707)
2. New England	46.2 (324-702)
3. San Diego	45.5 (311-683)
4. Green Bay	45.1 (318-705)
5. Atlanta	44.5 (336-755)



DOWN THE MIDDLE

In 2011, his fifth year in the NFL, K **Mason Crosby** registered the finest season of his career.

- ► Crosby ranked No. 4 among kickers last season with 140 points and No. 3 in the league with 49 touchbacks. His 85.7 field goal percentage (24-of-28), a career-high, ranked No. 10 in the league.
- ► Crosby became only the **second player in franchise history** (Paul Hornung) and the **sixth player in NFL history** to register two or more seasons with 140-plus points:

Player 1. David Akers 2t. Mason Crosby 2t. Gino Cappelletti 2t. Priest Holmes 2t. Paul Hornung	140-Point Seasons 3 2 2 2 2 2
	-
2t. Mike Vanderjagt	2

► Crosby holds the top two scoring marks (no TDs) in team history:

<u>Player</u>	Most Points (No TDs)
1. Mason Crosby, 2007	141
2t. Mason Crosby, 2011	140
2t. Ryan Longwell, 2000	131

▶In 2011, Crosby broke Chris Jacke's franchise record for the most consecutive field goals made in the regular season. Dating back to Week 13 of 2010, Crosby made 23 consecutive FGs before his 29-yard attempt in Week 12 vs. Tampa Bay last season hit the right upright:

<u>Kicker</u>	Consecutive FGs Made
1. Mason Crosby, 2010-11	23
2. Chris Jacke, 1993	17
3. Chris Jacke, 1989-90	15

- ► Crosby's 58-yard FG at Minnesota in Week 7 of 2011 topped the previous franchise mark of 56 yards he set at Philadelphia in 2010 and earlier this season in Atlanta in Week 5. Crosby is the **only kicker in the NFL** with three field goals of 56-plus yards since 2010.
- ► Crosby's 54-yard FG in Week 2 this season vs. Chicago was the **Iongest by a Packer kicker** in Lambeau Field history.
- ► With 649 points from 2007-11, Crosby set an NFL record for the most points scored by a player in his first five seasons in the league:

<u>Player</u>	Most Points (First 5 Seasons)
1. Mason Crosby, GB, 20	007-11	649
2. Chip Lohmiller, WAS, 1988	3-92	625
3. Nate Kaeding, SD, 2004-08	3	607

► Crosby ranks No. 4 in the NFL in scoring among active players since 2010:

Player 1. David Akers, PHI/SF 2. Sebastian Janikowski, OAK 3. Matt Bryant, ATL 4. Mason Crosby, GB	Points (Since 2010) 366 322 311 296
5. Robbie Gould, CHI	285

▶ Crosby is tied for No. 7 in the NFL this season with 22 touchbacks.

MASTERFUL PERFORMANCES

P **Tim Masthay** was one of the most effective punters in the league over the final 10 games last season, and he has picked up where he left off in 2012.

►Through seven games, Masthay has a 44.8-yard gross average, a 40.3-yard net average and placed a league-best 20 punts inside the 20.

<u>Player</u>	Punts Inside 20
1. Tim Masthay, GB	20
2. Dave Zastudil, ARI	18
3. Zoltan Mesko, NE	17

- ►The team record for punts inside the 20 (since the statistic began to be recorded in 1976) is 30 by Sean Landeta in 1998.
- ►A look at where Masthay ranks in the league in the category since Week 7 of last season:

<u>Player</u>	Punts Inside 20
1t. Tim Masthay, GB	39
1t. Dave Zastudil, ARI	39
3. Brett Kern, TEN	38

► Masthay set a **single-season franchise record** (min. 35 punts) with a gross punting average of 45.6 yards in 2011:

<u>Player</u>	Punting Avg.
1. Tim Masthay, 2011	45.6
2. Craig Hentrich, 1997	45.0
3. Jerry Norton, 1963	44.7

► Masthay also set a team record for net punting average (since 1976). He holds the top two marks in franchise history:

<u>Player</u>	Net Punting Avg.
1. Tim Masthay, 2011	38.56
2. Tim Masthay, 2010	37.65
3. Jon Ryan, 2007	37.60

► By clearing the 150-punt mark for his career this season, Masthay now qualifies in the franchise record books for career gross punting average. He ranks **No. 1 in team history**:

<u>Player</u> 1. Tim Masthay, 2010-12	Career Punting Avg. 44.6
2. Craig Hentrich, 1994-97	42.8
3. Dick Deschaine, 1955-57	42.6

► Masthay has helped the Packers to a No. 2 ranking in the NFL this season in opponent average starting field position:

<u>Team</u>	Opponent Avg. Field Position
1. Atlanta	23.4
2. Green Bay	23.9
3. New England	25.1

▶In 2011, the Packers ranked No. 3 in the NFL in the category (25.4).

THE DOPE SHEET (1941)

JAGUARS AT PACKERS - WEEK 8

VERSATILITY ON DISPLAY

When WR **Randall Cobb** returned a fourth-quarter punt 75 yards for a touchdown vs. San Francisco in the season opener, it marked the second straight season that he scored on a kick return in Week 1.

- Last season, Cobb made a splash in his pro debut vs. New Orleans with a 108-yard kickoff return for a TD that matched the NFL record.
- ► According to Elias, Cobb is the **only player in NFL history** to score on a kick return (punt or kickoff) in Week 1 each of his first two seasons
- ► Cobb now has three kick return scores in just 22 NFL games, which already ties him for No. 2 in franchise history:

<u>Player</u>	Total Kick Return TDs
1. Travis Williams	6
2t. Randall Cobb, six other player	rs 3

► Cobb is tied for No. 2 in the league in kick return TDs since 2011:

<u>Player</u>	Total Kick Return TDs
 Patrick Peterson, ARI 	4 (4 PR, 0 KR)
2t. Randall Cobb, GB	3 (2 PR, 1 KR)
2t. Devin Hester, CHI	3 (2 PR, 1 KR)

- ►Through Week 7, Cobb ranks No. 8 in the league in punt return average (11.0) and No. 13 in the NFL in kickoff return average (27.3).
- ▶In 2011, Cobb checked in among the league leaders in both kickoff returns (27.7, 2nd) and punt returns (11.3, 7th).
- ► Cobb's kickoff return average in 2011 ranked No. 3 in franchise history for players with 25 or more returns in a season behind only Dave Hampton (28.6 in 1971) and Al Carmichael (28.1 in 1956).
- ► Cobb posted an 80-yard punt return for a TD vs. Minnesota in Week 10, becoming the **first NFL rookie since the merger** to register a 100-yard kickoff return and an 80-yard punt return in the same season.
- ► With veteran WR Greg Jennings sidelined with a groin injury in recent weeks, Cobb's contributions on offense have seen a noticeable increase.
- ► Cobb has 26 receptions for 339 receiving yards (13.0 avg.) over the last four games. A look at where those numbers rank in the NFL over that span:

<u>Player</u>	Receptions
1. Wes Welker, NE	38
2t. Jordy Nelson, GB	27
2t. Victor Cruz, NYG	27
4t. Randall Cobb, GB	26
4t. Larry Fitzgerald, ARI	26
4t. Percy Harvin, MIN	26

<u>Player</u>	Receiving Yards
1. Wes Welker, NE	437
2. Vincent Jackson, TB	382
3. Reggie Wayne, IND	372
4. Jordy Nelson, GB	365
5. Brandon Marshall, CHI	363
6. Marques Colston, NO	357
7. Victor Cruz, NYG	348
8. Randall Cobb, GB	339

► Cobb is the **only player in the NFL** this season with 400-plus receiving yards (435), 400-plus kickoff return yards (409), 150-plus punt return yards (165) and 50-plus rushing yards (67).

NOT IN A GIVING MOOD

In seven games this season, Green Bay has turned the ball over just six times, which is **tied for No. 1 in the league**.

Team 1t. Green Bay 1t. Houston	Total Giveaways (2012) 6 6
1t. Pittsburgh	6
4t. Three teams	7

►The Packers turned the ball over just 14 times in 2011 (No. 2 in the league), setting a single-season franchise record:

<u>Season</u>	<u>Total Giveaways</u>
1. 2011	14
2. 2009	16
3. 1972	19

► Since 2009, Green Bay has turned the ball over only 58 times, which ranks No. 2 in the NFL over that span:

<u>Team</u>	Total Giveaways Since 2009
1. New England	56
2. Green Bay	58
3. San Francisco	65

- ►The Packers' 52 giveaways from 2009-11 were the fewest over a threeyear span in franchise history, besting the previous mark of 59 from 2008-10.
- ► When the Packers have turned the ball over the past two-plus seasons, the defense has helped limit opponent scoring following those giveaways.
- ▶In 2011, Green Bay ranked No. 4 in the NFL in giveaway points allowed:

<u>Team</u>	Giveaway Points (2011)
1. San Francisco	26
2. New England	47
3. Seattle	51
4. Green Bay	55

► Since 2010, Green Bay ranks No. 3 in the league in fewest points allowed off giveaways:

<u>Team</u>	Giveaway Points (Since 2010)
1. New England	84
2. San Francisco	101
3. Green Bay	125
4. Baltimore	126

► A look at the Packers' record by the number of giveaways they have in a game since Head Coach **Mike McCarthy** took over in 2006:

Giveaways In Game	GB Record Since 2006
None	26-5 (.839)
One	20-10 (.667)
Two	16-11 (.593)
Three-plus	5-10 (.333)



JAGUARS AT PACKERS - WEEK 8

OUTSIDE THE ZONE

In addition to their red-zone success in recent years, the Packers have also displayed a high level of production outside that area.

► Green Bay ranks No. 5 in the league this season in scoring outside the red zone:

<u>Team</u>	Points Outside Red Zone
1. Cleveland	80
2. Buffalo	66
Washington	64
4. Cincinnati	61
5. Green Bay	57

► Last season, the Packers ranked **No. 1 in the league** in scoring outside the red zone with 154. A look at where they rank since 2011:

<u>Team</u>	Pts. Outside Red Zone (2011-12)
1. Green Bay	211
2. New Orleans	198
3. San Francisco	172

MOVING THE CHAINS

Through Week 7, the Packers rank No. 3 in the league in first downs:

<u>Team</u>	First Downs
1. New England	203
2. N.Y. Giants	161
3. Green Bay	160

- ► Green Bay registered a season-high 30 first downs vs. New Orleans in Week 4, the most by the Packers since they posted 31 first downs at Detroit on Nov. 12, 1989.
- ►In 2011, Green Bay ranked No. 5 in the NFL with 353 total first downs, one shy of tying the franchise record (354 in 2004).
- ► With their average of 22.9 first downs per game through Week 7, the Packers are on pace for 366 first downs this season.

AWAY FROM LAMBEAU

Green Bay has had a high level of success away from Lambeau Field in recent years.

► A look at the top road records in the league since 2011:

<u>Team</u>	W-L Record	Pct.
1. Green Bay	9-3	.750
2t. Houston, San Francisco	8-3	.727
4. New England	8-4	.667
5t. Atlanta, N.Y. Giants	7-4	.636

▶The top road marks in the league since the start of the 2010 postseason:

<u>Team</u> 1. Green Bay	W-L Record 12-3	<u>Pct.</u> .800
2. San Francisco	8-3	.727
3. N.Y. Giants	9-4	.692
4t. Houston	8-4	.667
4t. New England	8-4	.667

►The Packers posted a league-best 7-1 road record in 2011, with the seven road victories setting a single-season franchise record. The previous high was six road wins in 1962, 1966, 1972, 2004 and 2007.

SUCCESS AGAINST FAMILIAR FOES

Green Bay went 6-0 in NFC North games in 2011, the first time that the Packers had posted an undefeated record in their division since the NFL went to a divisional format in 1967. Green Bay became the first team to sweep the NFC North/Central since the 1987 Chicago Bears (7-0).

► The Packers have a 28-9 (.757) regular-season record against NFC North opponents under Head Coach **Mike McCarthy**, a divisional record that ranks **No. 2 in the NFL** since 2006:

<u>Team</u>	W-L Record	Pct.
1. New England	30-8	.789
2. Green Bay	28-9	.757
3. San Diego	28-11	.718

► Green Bay has won 16 of 19 NFC North games at Lambeau Field under McCarthy, which is tied for the No. 1 divisional home mark in the league since 2006:

<u>Team</u> 1t. Green Bay	W-L Record 16-3	<u>Pct.</u> .842
1t. New England	16-3	.842
3. Indianapolis	15-4	.789

- ► Green Bay's .833 winning percentage at home from 2006-11 was the **best by the club over a six-year span** since the Packers went 20-3 (.870) in divisional games at Lambeau Field from 1997-2002.
- ▶ Dating back to the 2010 season finale vs. Chicago, the Packers have won eight consecutive games in their division. That is the second-longest current winning streak in the league behind only Baltimore's 10-game winning streak in AFC North contests.
- ►With the eight-game winning streak in NFC North games, Green Bay has matched the franchise record for the longest winning streak in divisional contests. A look at the longest winning streaks in franchise annals by the Packers since the league went to a divisional format in 1967:

<u>Seasons</u> 1t. 2010-current	<u>Divisional Winning Streak</u> 8
1t. 1996-97	8
1t. 2001-02	8
4. 1997-98	7

- ► The Packers have posted a winning record in their division every season under McCarthy. Green Bay and New England were the **only teams in the league** to accomplish that feat each season from 2006-11.
- ►The Week 2 contest vs. Chicago was Green Bay's only NFC North game until Week 11 at Detroit. The Packers close their season with five divisional contests in the final seven weeks.

THE DOPE SHEET (YALL)

JAGUARS AT PACKERS - WEEK 8

THE PRODUCTION CONTINUES

DB **Charles Woodson** enjoyed the finest season of his career in 2009, his first year in the 3-4 scheme, and has continued to make his presence felt ever since.

▶In 2011, Woodson **tied for the NFL lead** with seven interceptions. It marked the second time in three seasons (2009) that he has shared the league lead:

<u>Player</u> 1t. Charles Woodson, GB	Interceptions 7
1t. Kyle Arrington, NE	7
1t. Eric Weddle, SD	7
4t. Four players	6

- ►It was Woodson's fourth season with seven-plus INTs as a Packer. He joined Bobby Dillon as the only players in franchise history to accomplish that feat and is the only NFL player to have four seven-plus INT seasons since 2006.
- ►In the Week 7 win at Minnesota last season, he intercepted QB Christian Ponder two times on the afternoon, Woodson's sixth multi-INT game in a Green Bay uniform.

<u>Player</u>	Multi-INT Games
1. Bobby Dillon, 1952-59	12
2. Don Hutson, 1935-45	8
3. Herb Adderley, 1961-69	7
4t. Charles Woodson, 2006-12	2 6
4t. LeRoy Butler, 1990-2001	6

▶In the Week 4 win over Denver in 2011, Woodson picked off QB Kyle Orton and returned the interception 30 yards for a TD, his 11th career INT return for a TD to move into a tie for the **No. 2 spot in NFL history**:

<u>Player</u>	Interception TDs
1. Rod Woodson, 1987-2003	12
2t. Charles Woodson, 1998-2012	11
2t. Darren Sharper, 1997-2010	11

► The INT for a score against Denver gave Woodson 12 defensive scores for his career, which ties him for **No. 3 in NFL annals**:

<u>Player</u>	Defensive TDs
1t. Rod Woodson, 1987-2003	13 (12 INT, 1 FR)
1t. Darren Sharper, 1997-2010	13 (11 INT, 2 FR)
3t. Charles Woodson, 1998-2012	12 (11 INT, 1 FR)
3t. Aeneas Williams, 1991-2004	12 (9 INT, 3 FR)

- ►Woodson has returned an INT for a touchdown in six straight seasons (2006-11), becoming the first player in NFL history to do so. No other NFL player has accomplished the feat in more than four consecutive seasons.
- ► Woodson's nine interceptions for TDs from 2006-11 ranked No. 1 in the league over that span, more than double the total of the nine players that tied for the No. 2 spot with four each.
- ► Woodson's nine interception TDs over the past six seasons (2006-11) were tied for the most by a player over a six-year period in NFL history, matching the mark of Houston Oilers safety Ken Houston (1967-72).

- ► With his first INT for a TD coming in his rookie season of 1998, the time from Woodson's first INT-TD to his most recent spans 14 seasons (1998-2011). That ranks tied for No. 3 in NFL history behind only Rod Woodson (1987-2002) and Deion Sanders (1990-2004), according to the Elias Sports Bureau.
- ► His INT return for a score against the Broncos was his ninth career with the Packers, further extending his franchise record. Adderley ranks No. 2 in team annals (seven, 1961-69).
- ▶It was also Woodson's 10th defensive TD (nine INTs, one fumble return) in a Green Bay uniform, which further extended his franchise mark.
- ►He led the Packers with a career-high five forced fumbles in 2010. He was the only defensive back in the NFL to register four or more forced fumbles each season in 2009 and 2010.
- ► A look at where Woodson ranks in career forced fumbles among active defensive backs (according to STATS LLC):

Defensive Back	Forced Fumbles
1. Charles Tillman, CHI	31
2. Charles Woodson, GB	29
3. Nate Clements, CIN	23

- ► Woodson achieved the highest individual honor bestowed upon a defensive player, taking home *The Associated Press* Defensive Player of the Year award in 2009.
- ►In 2009, Woodson became the fourth player in NFL history since sacks became an official statistic to record at least nine interceptions and two sacks in a single season.
- ► Woodson registered two sacks in 2011, his fourth straight season with two-plus sacks. He is the **first defensive back in franchise history** (since 1982) to accomplish that feat. With one more half-sack this season, he would join Rodney Harrison (2000-04) and Adam Archuleta (2001-05) as the only NFL defensive backs to post two-plus sacks in five straight seasons.
- ► A look at where Woodson ranks in several categories since 2008:

	ŭ
Player 1. Charles Woodson, GB 2. Ed Reed, BAL 3. Asante Samuel, PHI/ATL	Interceptions 26 25 24
Player 1. Charles Woodson, GB 2. Charles Tillman, CHI 3t. Five players	Interception TDs 7 6 4
Player 1. Ed Reed, BAL 2. Charles Woodson, GB 3. Cortland Finnegan, TEN/STL	INT Return Yards 626 459 411
<u>Defensive Back</u> 1. Roman Harper, NO 2. Charles Woodson, GB 3. Adrian Wilson, ARI	<u>Sacks</u> 12.0 10.5 7.5
Defensive Back 1. Charles Tillman, CHI 2. Charles Woodson, GB 3t. Roman Harper, NO; Bernard Pollard,	Forced Fumbles 20 12 KC/HOU/BAL 11



PICKING PACK

In 2011, the Packers led the league in interceptions (31) for the second time in the past three seasons (2009).

► Green Bay has nine INTs this season, tied for No. 6 in the NFL. A look at where the team ranks in several categories since 2011:

<u>Team</u>	Interceptions
1. Green Bay	40
2. Chicago	34
3. N.Y. Giants	32

<u>Team</u>	Interception TDs
1. Chicago	9
2t. Denver, Detroit, Tampa Bay	5
5t. Green Bay , five other teams	4

<u>Team</u>	INT Return Yards
1. Seattle	553
2. Green Bay	543
3. Houston	496

► Green Bay's interception total in 2011 was the best by the team since the 1970 AFL-NFL merger and the most since the Packers also recorded 31 INTs in 1962. A look at the best team totals since 1970:

<u>Season</u>	<u>Interceptions</u>
1. 2011	31
2t. 1981	30
2t. 2009	30

- ▶The Packers' 85 INTs from 2009-11 were the most by the team over a three-year span since they posted 95 INTs from 1943-45. The last NFL team to record more over a three-year span was Minnesota and San Francisco in 1986, who each posted 86 INTs from 1986-88.
- ►The Packers have finished in the top six in the league in INTs every season under Head Coach Mike McCarthy (2006-11).
- ▶The Packers' two INTs for touchdowns in Week 9 at San Diego in 2011 gave them three for the season, their franchise-record fourth straight season recording at least three interception returns for TDs. The last NFL team to register four straight seasons with at least three INT returns for TDs was the Los Angeles Rams from 1983-86.
- ►The Packers' 1,948 INT return yards from 2008-11 were the most by an NFL team over a four-year period since the merger. A look at where Green Bay ranks in several categories since 2008:

Team 1. Green Bay 2. Chicago 3. Baltimore	Interceptions 116 90 89
<u>Team</u> 1. Green Bay 2t. Baltimore 2t. Tampa Bay	Interception TDs 16 13 13
Team 1. Green Bay 2. Tampa Bay 3. Baltimore	INT Return Yardage 2,023 1,449 1,402

TRAMON TAKES IT AWAY

In Week 2 vs. Chicago, CB **Tramon Williams** matched his career high with two interceptions, his second two-INT game over a nine-game span in the regular season (also Week 11 in 2011 vs. Tampa Bay).

- ► Williams is the only undrafted player in the league to record at least four INTs in each of the past four seasons (2008-11).
- ►In Green Bay's Week 9 win at San Diego in 2011, Williams posted the first TD of his career in the regular season on a 43-yard INT return for a score.
- ► Williams led the team in INTs in 2010 with a career-high six picks, and added three more during the postseason.
- ► Including playoffs, Williams ranks No. 1 in the NFL in both interceptions and interception return yards since 2010:

<u>Player</u>	<u>Interceptions</u>
1. Tramon Williams, GB	15
2. Ed Reed, BAL	14
3t. Six players	11

<u>Player</u>	INT Return Yards
1. Tramon Williams, GB	296
2. Brandon Browner, SEA	255
3. Charles Tillman, CHI	254

STIFLING SIGNAL-CALLERS

Under defensive coordinator **Dom Capers**, Green Bay's defense has been one of the best in the league in opponent passer rating.

▶Since 2009, opposing quarterbacks have completed 1,130 of 1,959 passes (57.7 percent) for 13,663 yards and 85 touchdowns with 94 interceptions against the Packers. The 73.7 passer rating registered by opposing signal-callers over that span ranks No. 2 in the NFL:

<u>Team</u>	Opp. Passer Rating (Since 2009)
1. N.Y. Jets	69.6
2. Green Bay	73.7
3. Baltimore	73.7

▶Green Bay has held its opponents to a passer rating less than 80 in 32 of 55 games since 2009. The Packers have a 30-2 mark (.938) in those games:

<u>Team</u>	<80-Rating Games (Since 2009)
1. N.Y. Jets	35 (23-12)
2t. Green Bay	32 (30-2)
2t. Baltimore	32 (27-5)

► A look at the Packers' record by opponent passer rating since 2009:

Passer Rating	GB Record Since 2009
70-less	22-1 (.957)
71-79	8-1 (.889)
80-89	5-4 (.556)
90-99	1-2 (.333)
100-plus	4-7 (.364)

THE DOPE SHEET (1941)

JAGUARS AT PACKERS - WEEK 8

MAKING THEM PAY

The Packers were once again one of the most productive teams in the league last season when it came to converting turnovers into points.

- ▶In 2011, Green Bay ranked No. 5 in the NFL in takeaway points with 118. It marked the fourth straight top-five finish for the Packers, the only team in the league to do so from 2008-11.
- ► Since 2008, the Packers rank **No. 1 in the NFL** in points off takeaways:

<u>Team</u>	Takeaway Points (Since 2008)
1. Green Bay	514
2. New England	484
3. Baltimore	474

- ►The Packers have been productive at Lambeau Field, having scored points off a turnover in 22 of their last 29 home games.
- ►The Packers either won the turnover battle or came out even in the category in every game last season. They were the only team in the NFL to accomplish that feat in 2011.
- ►Green Bay has won the turnover battle or come out even in 23 of its last 25 regular-season games (Week 1 vs. San Francisco and Week 4 vs. New Orleans this season the lone exceptions).
- ► The Packers have a plus-three turnover differential this season, good for No. 10 in the league.
- ► Green Bay ranked **No. 2 in the league** last season with a plus-24 turnover differential, trailing only San Francisco (plus-28)
- ►The Packers' plus-24 turnover differential in 2011 was tied for No. 2 in franchise history. Two of the top five ratios have come under Head Coach Mike McCarthy:

<u>Season</u>	Turnover Margin (2011)
1. 1943	plus-26
2t. 2011	plus-24
2t. 1941	plus-24
2t. 1965	plus-24
2t. 2009	plus-24

► A look at where Green Bay ranks in the category since 2009:

<u>Team</u>	Turnover Margin (Since 2009)
 New England 	plus-62
2. Green Bay	plus-61
3. Atlanta	plus-42

▶ During McCarthy's tenure, the Packers have a 51-6 (.895) regular-season record when they come out ahead in the game in turnover ratio, and a 7-21 (.250) mark when they lose the takeaway battle. Under McCarthy, Green Bay is 29-3 (.906) when its turnover margin is plus-2 or better.

Turnover Margin	GB Record Since 2006
minus-3 or worse	0-2 (.000)
minus-2	2-7 (.222)
minus-1	5-12 (.294)
even	9-9 (.500)
plus-1	22-3 (.880)
plus-2	13-1 (.929)
plus-3 or more	16-2 (.889)

TAKE IT AWAY NOW

Since Head Coach **Mike McCarthy** took over in 2006, Green Bay has been one of the most productive teams in the league when it comes to taking the ball away from its opponents.

►The Packers have generated 208 takeaways since '06, No. 2 in the NFL over that span:

<u>Team</u>	Total Takeaways Since 2006
1. Chicago	224
2. Green Bay	208
3. New England	206

► Since **Dom Capers** took over as defensive coordinator in 2009, the Packers have posted at least 32 takeaways each season (2009-11), the only team in the league to accomplish that feat over that span:

<u>Team</u>	Total Takeaways Since 2009
1. Green Bay	119
2. New England	118
3. Chicago	115

- ► Green Bay's 110 takeaways from 2009-11 was the best three-year mark by the club since it generated 116 turnovers from 2001-03.
- ►The Packers have a **50-12 record** (.806) when they record **at least two takeaways** in a game under McCarthy. A look at the Packers' record by the number of takeaways they have in a game since 2006:

Takeaways In Game	GB Record Since 2006
None	1-11 (.083)
One	16-13 (.552)
Two	20-7 (.741)
Three-plus	30-5 (.857)

STINGY STARTS

In 2012, the Packers have been one of the best defenses in the league when it comes to limiting scoring early in games.

▶ Green Bay has not allowed a point this season on a first possession, one of only two teams in the NFL to do so:

Team	Points Allowed On Opening Poss.
1t. Green Bay	0
1t. Chicago	0
3t. Three teams	3

- ► It was an area Green Bay's defense struggled in last season, as it allowed 45 points on opening drives (No. 30 in the NFL).
- ▶The Packers' best mark under Head Coach **Mike McCarthy** came in 2007 when they allowed their opponents to score 19 points on the season (No. 7 in the league) on opening drives.
- ► Green Bay has allowed 13 first-quarter points this season:

<u>Team</u>	Points Allowed/First Quarter
1. Chicago	7
2t. Green Bay	13
2t. Atlanta	13
2t. Minnesota	13



CLAY FINDS HIS WAY TO THE QUARTERBACK

For the second time in three seasons, LB **Clay Matthews** got off to a torrid start when it came to sacking opposing quarterbacks with **six sacks** in the first two games.

► Through Week 7, Matthews ranks No. 2 in the league in sacks:

<u>Player</u> 1. J.J. Watt, HOU	<u>Sacks</u> 9.5
2. Clay Matthews, GB	9.0
3t. Three players	6.5

- ► Matthews also registered six sacks in the first two games in 2010. He is just the sixth NFL player in history to register six or more sacks in the opening two games of a season and the only one to do it more than once.
- ► His six sacks over a two-game span this season and in 2010 rank No. 2 in team history behind only Bryce Paup's 6.5 in 1991 (Weeks 3-4).
- ► Matthews has registered 38.5 sacks since entering the NFL in 2009, which is **No. 4 in the league** over that span:

<u>Player</u>	<u>Sacks</u>
1. Jared Allen, MIN	53.5
2. DeMarcus Ware, DAL	52.5
3. Tamba Hali, KC	39.0
4. Clay Matthews, GB	38.5

► With Matthews' career-high 3.5 sacks vs. Chicago in Week 2, he moved into sole possession of the No. 5 spot for the most two-sack games in franchise history (games played in parentheses):

<u>Player</u>	Two-Sack Games
1. Reggie White, 1993-98	16 (95)
2. Kabeer Gbaja-Biamila, 2000-0	8 15 (124)
3. Tim Harris, 1986-90	14 (76)
4. Aaron Kampman, 2002-09	10 (112)
5. Clay Matthews, 2009-12	8 (53)

- ► Matthews ranks No. 6 in team history with 38.5 sacks, three shy of No. 5 Ezra Johnson (41.5).
- ► According to STATS LLC, Matthews has recorded a total of 18 QB knockdowns/hurries this season through Week 6. A look at where that ranks in the NFL (Week 7 games not added until Wednesday):

<u>Player</u>	QB Knockdowns/Hurries
1. Cameron Wake, MIA	19.0 (14.0/5.0)
2. Clay Matthews, GB	18.0 (13.0/5.0)
3t. Elvis Dumervil, DEN	17.5 (10.0/7.5)
3t. Chris Long, STL	17.5 (8.0/9.5)

- ► Matthews' six sacks last season led the team, the third straight year (2009-11) he paced the Packers in the category.
- ► When Matthews intercepted Giants QB Eli Manning at New York in Week 13 of 2011 and returned the pick 38 yards for a score, it marked the third straight season that he had scored a defensive TD.
- ► Matthews is the **only player in franchise history** to score a defensive TD in each of his first three seasons in the league.
- ► Matthews was one of only two NFL linebackers (Miami LB Kevin Burnett) to record an interception for a score in 2010 and 2011.

- ► Matthews posted a career-high three interceptions in 2011. It was tied for the most in a season by a Green Bay linebacker since 1984. He is tied for No. 2 among NFL linebackers with four INTs since 2010:
- ► Matthews was named to his third straight Pro Bowl in 2011, becoming the first Packer since RB John Brockington (1971-73) to earn Pro Bowl recognition in each of his first three seasons in the league.
- ► He received first-team All-Pro honors from *The Associated Press* in 2010, the first Packer LB to earn that recognition since Tim Harris in 1989. Matthews finished second to only Pittsburgh S Troy Polamalu in the *AP* Defensive Player of the Year voting a season ago.
- ►With a sack of QB Jon Kitna in the second quarter in Week 9 of 2010, Matthews became the first Packer since the stat became official in 1982 to register a double-digit sack total in each of his first two seasons in the NFL.
- ▶According to the Elias Sports Bureau, Matthews became the first NFL player since sacks became an official statistic in 1982 to register double-digit sacks and a defensive TD in each of his first two seasons in the NFL.
- ▶ In 2009, Matthews set a Packers rookie record with 10 sacks on his way to earning Pro Bowl honors, the first Green Bay rookie to be named to the all-star game since Hall of Fame WR James Lofton in 1978.
- ► Matthews tied LB Tony Bennett (29.5) for the most sacks by a Packer in his first three seasons in the NFL (since 1982).
- ► A look at where Matthews' sack total in his first 20 pro games ranked in NFL history (since 1982):

<u>Player</u>	<u>Sacks</u>	
1. Clay Matthews, GB	17.0	
2t. Leslie O'Neal, SD	16.5	
2t. John Abraham, NYJ	16.5	

MAKING HIS CASE

In Sunday's win at St. Louis, CB **Casey Hayward** posted an interception in his third straight game, giving him four over a three-game span.

- ► Hayward became the first Packer rookie with four INTs over a three-game span since S Tom Flynn in 1984.
- ► The last NFL rookie to register four INTs over a three-game span was Patriots CB Devin McCourty in 2010 (four in Weeks 11-13).
- ► Hayward picked off two passes at Houston in Week 6 to become the first Green Bay rookie to do so in a regular-season game since CB Mike McKenzie (vs. Arizona, Jan. 2, 2000).
- ► Hayward's four INTs are the most by a Green Bay rookie since McKenzie had six in 1999. He is tied for the league lead in 2012:

<u>Player</u> 1t. Casey Hayward, GB	Interceptions 4
1t. Thomas DeCoud, ATL	4
1t. Tim Jennings, CHI	4
4t. 12 players	3

No other rookie in the league besides Hayward has more than two interceptions this season:

<u>Player</u>	Interceptions
1. Casey Hayward, GB	4
2. Tavon Wilson, NE	2
3t. Several players	1

JAGUARS AT PACKERS - WEEK 8

ON THE ROAD AGAIN

Green Bay went 7-1 away from Lambeau Field in 2011, with the seven road wins setting a single-season franchise record.

- ► The Packers have been able to stay above the .500 mark on the road during Head Coach **Mike McCarthy's** tenure, a notable achievement in the National Football League.
- ► Since 2006, McCarthy's first season as the head coach in Green Bay, only 10 of 32 NFL teams have regular-season road records above .500.

<u>Team</u>	W-L Record	Pct.
1. New England	37-15-0	.712
2. N.Y. Giants	33-18-0	.647
3. New Orleans	31-20-0	.608
4. Philadelphia	30-20-1	.598
5. Green Bay	30-22-0	.577
6. Indianapolis	28-22-0	.560
7. Dallas	29-23-0	.558
8. San Diego	28-23-0	.549
9. Pittsburgh	28-24-0	.538
10. Chicago	26-25-0	.510

305 AND COUNTING

Another packed house at Lambeau Field against the Saints in Week 4 brought the stadium's consecutive sellouts streak to 305 games (288 regular season, 17 playoffs).

- ▶The league's longest-tenured stadium, Lambeau Field is hosting its 56th season of football in 2012. A total of 636,177 fans made their way through the turnstiles for the nine home contests last season.
- ► Across American professional sports, only Boston's Fenway Park (1912) and Chicago's Wrigley Field (1914) have longer tenures.

THE LAMBEAU ADVANTAGE

The crown jewel of the National Football League, Lambeau Field has long been known as one of the tougher venues to play in, particularly during the harsh Wisconsin winter.

- ▶ Re-establishing home-field advantage after a 4-4 mark in 2008 was one of the goals of 2009, and with the Packers finishing 6-2 at home, they accomplished that goal. Green Bay followed that up with a 7-1 mark at Lambeau Field in 2010 and a perfect 8-0 record in 2011, the first undefeated home mark since 2002.
- ► Head Coach **Mike McCarthy** stated consistently upon his arrival in Green Bay that one of the team's goals would be to reclaim the mystique of playing at Lambeau Field. Mission accomplished. The team is 36-9 (.800) at home over the past 45 regular-season games.
- ► Since **Ron Wolf** and **Mike Holmgren** began the revitalization of the franchise in 1992, Green Bay owns the best home record in the NFL. A look at the top regular-season home W-L records since the '92 season:

<u>Team</u>	W-L Record	Pct.
1. Green Bay	124-39-0	.761
2. Pittsburgh	118-43-1	.731
3. Baltimore (since '96)	92-39-1	.701
4. New England	113-50-0	.693
5. Denver	111-52-0	.681

HOT AT HOME

The Packers' win over Dallas at Lambeau in November 2009 was the first step to a 7-1 finish and a playoff berth for Green Bay.

► Since that victory, the Packers have been one of the best teams in the league at home. Green Bay's lone defeats since then came to Miami in 2010 in Week 6 and in the 2012 season opener vs. San Francisco:

<u>Team</u> 1. Baltimore	<u>W-L Record</u> 22-2-0	<u>Pct.</u> .917
2. Green Bay	21-2-0	.913
New England	20-2-0	.909

IN THE FREE-AGENCY ERA

Talk of unrestricted free agency in the early '90s led many to forecast tough times for the small-town Green Bay Packers.

- ► However, Green Bay has remained among the most successful teams since the advent of free agency in 1993. The Packers have won 10 or more games 12 times since '93 and captured eight division crowns.
- ► A look at the most successful teams in the free-agency era:

Team 1. New England 2. Green Bay 3. Pittsburgh 4. Indianapolis	W-L Since '93 202-109-0 198-113-0 196-113-1 179-131-0	.650 .637 .634 .577	13 14 13 13 13
5. Denver	177-133-0	.571	9

IN THE LEAGUE RANKINGS, 2012



Receptions: Nelson (40)5T

Rec. Yds.: Nelson (532) 7

Interceptions: Hayward (4)....1T

Sacks: Matthews (9.0) 1





CREEN BAY (Toom)		IACKCONIVILLE (Teem)	
GREEN BAY (Team)		JACKSONVILLE (Team)	
	NFL	<u>Category</u> <u>AFC</u>	NFL
Turnover Margin (+3) 7	10	Turnover Margin (0) 6T	14T
Points Scored (26.3)6	9	Points Scored (14.7) 16	32
Points Allowed (22.1) 10	13	Points Allowed (27.3) 12	26
Total Offense (359.9) 9	14	Total Offense (235.8) 16	32
Rushing (93.6) 13	24	Rushing (91.0) 12	25
Passing (266.3) 6	10	Passing (144.8) 16	32
Total Defense (342.3) 10	14	Total Defense (411.8) 14	28
vs. Rush (109.9)11	17	vs. Rush (147.3)14	29
vs. Pass (232.4)11	17	vs. Pass (264.5)11	24
Third-Down Offense (42.4%) 5	11	Third-Down Offense (26.6%) 16	32
Third-Down Defense (36.8%)8	9	Third-Down Defense (41.8%). 10	23
Red-Zone Offense (76.2%)1	1	Red-Zone Offense (40.0%)15	30
Red-Zone Defense (64.7%) 16	28	Red-Zone Defense (42.9%)2	10
GREEN BAY (Individual)		JACKSONVILLE (Individual)	
Category NFC	<u>NFL</u>	<u>Category</u> <u>AFC</u>	NFL
Passing: Rodgers (109.6)4	8	Passing: Gabbert (77.1) 12	28
Rushing: Benson (248)17	31	Rushing: Jones-Drew (414) 11	18

8T

Receptions: Lewis (17)....-

16T

11 Rec. Yds.: Shorts (284) 11

1T Interceptions: Cox (2)5T

2 Sacks: Knighton (2.0) 25T

2012 SCHEDULE NOTES

2012 OPP0	MENTS			
2012 0110	MENTS	Record	NFL Offense	Rank <u>Defense</u>
	Arizona Cardinals	.(4-3)	31	7
	Chicago Bears	.(5-1)	22	6
	Detroit Lions	.(2-4)	4	8
	at Houston Texans	.(6-1)	12	3
	at Indianapolis Colts	.(3-3)	15	16
	Jacksonville Jaguars .	.(1-5)	32	28
	Minnesota Vikings	.(5-2)	23	9
	New Orleans Saints	.(2-4)	3	32
The state of the s	at New York Giants	.(5-2)	2	24
	at St. Louis Rams	.(3-4)	28	10
	San Francisco 49ers	.(5-2)	9	1
	at Seattle Seahawks	.(4-3)	30	5
	Tennessee Titans	.(3-4)	26	30

A LOOK AT THE SCHEDULE

The Green Bay Packers' 92nd NFL regular-season schedule is headlined by five prime-time games (three against 2011 playoff teams).

- ▶ The five prime-time games (subject to flexible scheduling) would be a franchise record, topping the previous mark of four contests on several occasions, most recently in 2010 and 2011. Since 2009, the Packers are 9-3 (.750) in prime-time contests.
- ► For the sixth time in seven seasons under Head Coach **Mike McCarthy**, the Packers opened the season at home, this year against San Francisco in a matchup of the top two teams in the NFC in 2011.
- ►The Packers stayed at home on a short week to host Chicago in a Thursday night contest, Green Bay's third-ever game on NFL Network and its first since it traveled to Dallas in Week 13 of 2007. It was the seventh straight season that the Packers and the Bears squared off in prime time.
- ► Green Bay visited Seattle for its first road contest of the season, one that began a stretch of four road games in five weeks. It was the Packers' lone game of the season on ESPN's *Monday Night Football*. 2012 marked the 20th consecutive season (1993-2012) that Green Bay has appeared on *MNF*, the NFL's second-longest streak (Denver, 21).
- ▶ The Packers hosted New Orleans in Week 4 in a matchup of the two highest-scoring teams in the league in 2011. Both teams have finished in the top 10 in total offense every season since 2006, the only teams in the NFL to accomplish the feat over that span.
- ➤ Starting with a trip to Indianapolis in Week 5, Green Bay played on the road for three straight games (also at Houston and St. Louis), the first time the Packers had three consecutive road games since the 1998 season (Weeks 10-12). All three contests were indoors, the first time Green Bay had played three straight indoors in team history.
- ► Green Bay returns home for back-to-back games at Lambeau Field (Jacksonville and Arizona) before its Week 10 bye. The Packers come out of their open week with back-to-back road contests against a pair of 2011 playoff teams (Detroit and N.Y. Giants), the second straight season they have played those teams on the road in consecutive weeks.
- ▶ Under McCarthy, the team has won five of six games immediately after the bye week and 12 of its last 16 after the week off dating back further.
- ► Overall, the Packers are 38-20 (.655) after the bye under McCarthy, and since 2000, the team is 69-37 (.651) following the week off.
- ► The Packers wrap up the regular season with three of five games in December in front of the home crowd, including divisional matchups against Minnesota and Detroit at Lambeau Field in Weeks 13-14.
- ► Four of Green Bay's final five games and five of its last seven will come against NFC North foes, capped off with the season finale at Minnesota.
- ▶It is the sixth time in seven seasons under McCarthy that the Packers have finished the regular season with a divisional matchup (5-0 in season finales vs. the NFC North since 2006).
- ► The Packers will play five games indoors (Indianapolis, Houston, St. Louis, Detroit, Minnesota), which is the most in a season in franchise history (four games in 1987, 1992, 1996, 2004, 2009).
- ► Fourteen games are slated for Sunday this season, including each of the final 13 contests, with one Thursday night game and one Monday night contest. Nine games are scheduled for noon (CT) starts with two games currently slated for 3:25 p.m. (CT).
- ► The Packers have six games on the schedule against 2011 playoff teams, beginning right away in Week 1 vs. San Francisco. The other matchups come against New Orleans (Week 4), Houston (Week 6), Detroit (Weeks 11 and 14) and the N.Y. Giants (Week 12).

THE DOPE SHEET

STREAKS & MILESTONES - REGULAR SEASON

2 MASON CROSBY

- ► His 649 points from 2006-11 rank No. 1 in NFL history for the most points scored by a player in his first five seasons, topping the mark of Washington K Chip Lohmiller (625, 1988-92).
- ▶ In 2011, set a franchise record with a 58-yard field goal in Week 7 at Minnesota, eclipsing the mark of 56 yards he held (Week 1 at Philadelphia, 2010; Week 5 at Atlanta, 2011).
- ► Ranks No. 5 in team annals with 693 career points, having surpassed Jim Taylor (546) last season at Atlanta in Week 5. Needs 68 points to surpass No. 4 Paul Hornung (760).
- ► Ranks No. 2 in team history for the most 100-point seasons with five, trailing only K Ryan Longwell (eight).
- ► Made 23 straight field goals from Week 13 of 2010 through Week 10 of 2011, the longest regular-season streak in franchise history as he eclipsed Chris Jacke's mark of 17 (1993).
- ► For his career, has hit 93 of 102 field goals (91.2 percent) from 39 yards and closer.
- ► Has hit 33 of 46 field goals (71.7 percent) from 40-49 yards.
- ► Has hit 13 of 28 field goals (46.4 percent) from 50-plus yards.

80 DONALD DRIVER

- ► Has 10,105 career receiving yards, which ranks No. 1 on the franchise's all-time list. Surpassed James Lofton (9,656) at Carolina in Week 2 of 2011
- ► Surpassed Sterling Sharpe (595) in 2009 to become the franchise's alltime leader in receptions. Driver now has 739 career catches.
- ► Had a reception in 133 consecutive games, besting the franchise's previous long streak of Sharpe's 103 (1988-94), before not catching a pass in Week 7 of 2011 against Minnesota.
- ► In 2010, had 50-plus receptions for the ninth time, extending his franchise record. Lofton and Sharpe each had seven seasons with 50-plus catches.
- ► Holds Lambeau Field records for receptions (360) and receiving yards (4,980).
- ► Topped the 1,000-yard receiving mark for a seventh overall season and sixth consecutive in 2009, extending his own team record in each category.
- ► Ranks No. 2 in team annals with 26 TD catches at Lambeau Field, trailing only WR Antonio Freeman (36) in the stadium's history.
- ► Has 22 career 100-yard receiving games, which is tied for No. 4 in team history. Needs two more games to equal No. 3 Don Hutson (24) on the all-time list.
- ► With 60 career TD receptions, ranks No. 3 in team history behind only Hutson (99) and Sharpe (65).
- ►Ranks No. 6 in team history with 61 overall touchdowns, needing one more to tie No. 5 Paul Hornung (62).
- ► Ranks No. 2 all-time in yards from scrimmage with 10,322, trailing only RB Ahman Green (11,048).
- ► Ranks No. 2 in team history for the most games played with 199, trailing only QB Brett Favre (255).

88 JERMICHAEL FINLEY

► Is the only tight end in franchise history to register two 55-catch seasons (2009 and 2011).

- ► Ranks No. 2 all-time among Green Bay tight ends with three 100-yard receiving games in his career, trailing only Paul Coffman (six).
- ► Ranks No. 7 among TEs in team history with 2,059 receiving yards and needs 195 more yards to surpass No. 6 Mark Chmura (2,253).
- ► Ranks No. 8 among TEs in franchise annals with 163 receptions and needs eight more catches to surpass No. 7 Ron Kramer (170).
- ►In Week 4 vs. New Orleans, surpassed 2,000 career receiving yards in his 52nd career game, fastest among tight ends in franchise history (Coffman, 66 games).

85 GREG JENNINGS

- ►With 12 TD receptions in 2010, joined Sterling Sharpe, Antonio Freeman and Billy Howton as the only Packers to post 12-plus TD catches in two different seasons.
- ▶ By eclipsing the 1,000-yard receiving mark in 2010, became the fifth player in team history to post three straight 1,000-yard receiving seasons, joining Lofton, Sharpe, Freeman and Driver.
- ► His four career TD catches of 80-plus yards are a franchise record.
- ► His 30 catches of 40-plus yards since 2007 lead all NFL players.
- ▶In 2011, had 147 receiving yards in Week 7 at Minnesota for his 22nd career 100-yard game, which moved him into a tie for the No. 4 spot in franchise history with Donald Driver.
- ▶In Week 12 vs. Detroit, surpassed 6,000 career receiving yards in his 86th career game, which tied him for the second fastest to 6,000 yards receiving in team annals behind only WR Sterling Sharpe (84 games).
- ► Ranks No. 8 in team history with 6,249 career receiving yards and needs 98 more yards to surpass No. 7 Max McGee (6,346).
- ► Ranks No. 7 in franchise annals with 401 career catches and needs 31 more receptions to surpass No. 6 Freeman (431).
- ▶Is tied for No. 5 in team history (with McGee) with 50 TD catches.

52 CLAY MATTHEWS

- ▶Only player in team history to score a defensive TD in each of his first three seasons in the league (2009-11).
- ► His 17 sacks in his first 20 games were the most by an NFL player to start his career, eclipsing the mark of 16.5 set by Leslie O'Neal (1986, 1988) and John Abraham (2000-01).
- ► Is the first NFL player since sacks became an official stat in 1982 to post a double-digit sack total and a defensive TD in each of his first two seasons in the league.
- ▶ First player in franchise annals to post 10-plus sacks in each of his first two years in the NFL.
- ► Ranks No. 6 in team history with 38.5 career sacks. Needs 3.5 sacks to move past No. 5 Ezra Johnson (41.5).
- ►His 29.5 sacks from 2009-11 were tied for No. 1 in team history with Tony Bennett for the most sacks by a Packer in his first three seasons in the league.
- ► Ranks No. 4 in the NFL with 38.5 sacks since 2009.
- Set a franchise rookie record with 10 sacks in 2009.



Two years after he co-founded the Packers with Curly Lambeau, George Calhoun began writing a piece called The Dope Sheet, which served as the official press release and game program from 1921-24.

STREAKS & MILESTONES - REGULAR SEASON

12 AARON RODGERS

- ▶ Ranks No. 1 in NFL history with a 104.7 career passer rating.
- ►Set an NFL single-season record in 2011 with a 122.5 passer rating and set team marks for TD passes (45), passing yards (4,643), completion percentage (68.3), yards per attempt (9.25), TD/INT ratio (7.50) and 300-yard games (eight).
- ► Posted 17,037 passing yards from 2008-11, the most in NFL history by a guarterback in his first four seasons as a starter.
- ► Has thrown a TD pass in 32 straight regular-season games at Lambeau Field, a team record (previous mark was 25 by Brett Favre, 1992-96). It is the longest NFL streak since Dan Marino (39 games from 1983-88).
- ►Tied a single-game franchise record with six TD passes at Houston in Week 6, matching Matt Flynn's mark (Jan. 1, 2012, vs. Detroit).
- ► In 69 regular-season starts, has 26 career 300-yard games, 28 three-TD games and 38 zero-INT games.
- ► Has posted a 100-plus passer rating 42 times. Set an NFL record for quarterbacks whose careers started since 1970 with 28 games with a 100-plus passer rating in his first 50 starts.
- ▶ Posted a 100-plus passer rating in three straight seasons (2009-11), one of only four QBs in league history to accomplish that feat (Steve Young, 1991-94; Peyton Manning, 2004-06; Philip Rivers, 2008-10).
- ▶Is the only QB in team history with two 400-yard passing games.
- ► When he hit the 150-TD mark for his career, he had thrown just 42 INTs to that point, the fewest in NFL history as he surpassed Dan Marino's mark of 69 INTs at the time of his 150th TD pass.
- ►In 2009, became first QB in NFL history to throw 30 or more TDs, seven or fewer INTs, and rush for five TDs in the same season.
- ► Has registered a passer rating over 110.0 in four or more consecutive games three times in his career (Weeks 3-7, 2009; Week 9, Weeks 11-13, 2010; Weeks 1-7, 9-12, 2011), one of only two quarterbacks in franchise history (Bart Starr, 1966) to accomplish the feat in a single season.
- ► Is the only NFL QB since the 1970 merger to post four straight 110-plus rating games in three straight seasons (2009-11).
- ▶ Posted four or more rushing TDs in three straight seasons (2008-10), becoming only the second Packers QB to accomplish that feat (Tobin Rote, 1954-56), and eclipsed 300 rushing yards in back-to-back seasons (2009-10), the first since Rote in 1954-56.
- ► Ranks No. 3 in team history with 151 TD passes, two shy of surpassing No. 2 Bart Starr (152).
- ► With 16 career rushing TDs, ranks No. 2 in team history among QBs behind only Tobin Rote (29).

21 CHARLES WOODSON

- ► His 10 defensive touchdowns with Green Bay (nine interceptions, one fumble recovery) are a team record.
- ► With nine interception returns for scores, ranks No. 1 on Green Bay's all-time list, eclipsing the previous mark set by Herb Adderley (seven, 1961-69).
- ► For his career, has 11 INT-return TDs, which ranks tied for No. 2 in NFL history with Darren Sharper behind only Rod Woodson (12).
- ▶ Ranks No. 1 in the NFL with 26 interceptions since 2008.
- ► His five forced fumbles in 2010 were a career high and the most by a Packer since LB/DE Keith McKenzie posted five in 1999.
- ▶In 2009, established career highs in interceptions (9, tied league lead), and interception returns for TDs (3, tied league lead and team record),

- and matched a then career high with four forced fumbles.
- ► Has 55 career interceptions, 38 in 100 games since coming to Green Bay in 2006. Woodson had 17 interceptions in 106 games with Oakland. Is tied for No. 4 in team history with S LeRoy Butler with the 38 interceptions. Needs one more to tie CB Herb Adderley (39) for No. 3.
- ▶ Became the fourth player in NFL history since sacks became an official statistic in 1982 to record at least nine interceptions and two sacks in a single season. Is the only player in NFL history to post at least seven interceptions and two sacks in back-to-back seasons.
- ►In 2009, became the first NFC player to win the conference's Defensive Player of the Month award multiple times in one season (Sept., Nov., Dec.).
- ►With nine interceptions in 2009, became only the second player in franchise history to post at least seven interceptions in three different seasons (Bobby Dillon, 1953-57).
- ► With two interceptions against Minnesota in Week 7 of 2011, recorded the seventh multi-interception game of his career. Six of those games have come with Green Bay.
- ▶ Became the first NFL player since sacks became an official statistic in 1982 to record two interceptions, an interception for a touchdown, a sack and a fumble recovery in the same game when he posted all of those statistics at Detroit on Thanksgiving in 2009.
- ► Is the only defensive back in Packers history (since 1982) to register at least two sacks in four straight seasons (2008-11).

PACKERS IN WEEKLY 2012 TEAM RANKINGS **NFL Offense NFL Defense** After Week. Opp. **Total** Rush **Pass Total** Rush **Pass** SF CHI 26T 14T at Sea NO at Ind 16T at Hou at StL JAX ARI (bye) at Det at NYG MIN DET at Chi TEN at Min Packers in 2011 Packers in 2010 Packers in 2009 Packers in 2008 Packers in 2007 Packers in 2006 Packers in 2005 Packers in 2004 Packers in 2003 Packers in 2002 Packers in 2001 Packers in 2000 Packers in 1999 Packers in 1998 Packers in 1997 Packers in 1996 Packers in 1995

THE DOPE SHEET

PACKERS PROJECTED STARTERS - OFFENSE

WR Greg Jennings, 7th Year, Western Michigan, D2b-06

- ► Ranks in the top 10 in franchise history in receptions (7th, 401), receiving yards (9th, 6,249) and touchdown catches (t-5th, 50).
- ► Leads the NFL with 30 catches of 40-plus yards since 2007 and is tied for No. 4 in the NFL with 58 receptions of 25-plus yards over that span.
- ▶ One of just five receivers in team history to post three consecutive 1,000-yard seasons and one of only four to catch 12 touchdown passes in two different years.
- ► Has been named to the Pro Bowl each of the past two seasons (2010-11).

LT Marshall Newhouse, 3rd Year, Texas Christian, D5b-10

- ► Played in all 16 games with 13 starts in 2011, opening 10 contests at LT and three at RT.
- ► His 13 starts in 2011 were the most by a Green Bay offensive tackle.
- ► Gameday inactive (healthy scratch) for the first 14 contests of his rookie campaign in 2010 before sustaining a back injury in practice that sent him to injured reserve for the final two games and the entire postseason.
- ► Was a three-year starter at LT at Texas Christian and earned first-team All-Mountain West honors as a senior.

LG T.J. Lang, 4th Year, Eastern Michigan, D4-09

- ► One of only two Green Bay offensive linemen to start all 16 games in 2011, opening 15 contests at LG and one at RT.
- ► Has started games at three different positions on the line as a pro (LT, LG, RT).
- ▶ Played three different positions up front during his rookie campaign of 2009, starting games at both tackle spots and becoming the first Packers rookie to start consecutive games at left tackle since Chad Clifton in 2000.
- ► Began his college career as a defensive lineman, but converted to the offensive line as a sophomore and started 36 straight games (10 at RT, 26 at LT) over his final three years.

C Jeff Saturday, 14th Year, North Carolina, UFA-12 (Ind)

- ► Signed with the Packers as an unrestricted free agent in March 2012 after playing 13 seasons with the Indianapolis Colts.
- ► Has been selected to the Pro Bowl five times during his career (2005-07, 2009-10) and has twice earned first-team All-Pro honors.
- ► Was named to the NFL All-Decade Team by *Sporting News* for 2000-09.
- ▶ Played in 197 games during his 13 seasons with the Colts, which is tied for No. 4 in franchise history. Has played in 204 career games, the most among active NFL offensive linemen.
- ► From 2000-11, was part of an Indianapolis line that allowed just 242 sacks, the fewest in the league over that span.

RG Josh Sitton, 5th Year, Central Florida, D4b-08

- ► Has started 53 games since 2009, the most by an offensive lineman in a Green Bay uniform over that span.
- ► Was named 2010 Offensive Lineman of the Year by the NFL Alumni Association and was selected as a Pro Bowl alternate each of the past two seasons (2010-11).
- According to STATS LLC, has allowed only six sacks in his three seasons as a starter.
- ► Was the only Packer on either side of the ball to not miss a snap from 2009-10.

RT Bryan Bulaga, 3rd Year, Iowa, D1-10

- ► Started 12 games at RT in each of his first two seasons as a pro (2010-11).
- ► Started the final 12 games of 2010 and the entire postseason at right tackle after taking over for veteran Mark Tauscher (shoulder), the most regular-season starts by a Packers rookie tackle since Tauscher's 14 in 2000.
- ▶ Named to the *Pro Football Weekly*/PFWA All-Rookie team in 2010.
- ► Capped his rookie season by becoming the youngest player, according to STATS LLC, to ever start in the Super Bowl (21 years, 322 days).

TE Jermichael Finley, 5th Year, Texas, D3-08

- ► Matched his career high with 55 receptions in 2011, tied for the second most in team history by a tight end behind Paul Coffman's 56 in 1979.
- ► Set a career high with 767 receiving yards last season, the No. 2 mark in franchise annals behind only Coffman's 814 yards in 1983.
- ▶ In breakout 2009 campaign, posted second-most catches in a single season by a Green Bay tight end (55) and sixth-most yards (676), despite missing three games with a knee injury.
- ► Finished '09 with Green Bay playoff-record 159 receiving yards in NFC Wild Card loss at Arizona, the third-most productive game by a tight end in NFL postseason history.

WR Jordy Nelson, 5th Year, Kansas State, D2a-08

- ▶ Posted career highs in every receiving category in 2011, catching 68 passes for 1,263 yards (18.6 avg.) and 15 TDs on his way to being named a Pro Bowl alternate.
- ▶ Became only the third player in franchise history to catch 15 or more TDs in a season, joining WRs Sterling Sharpe (18 in 1994) and Don Hutson (17 in 1942).
- ▶ Ranks No. 2 in the NFL with 20 TD catches since 2011, trailing only New England TE Rob Gronkowski (22).
- ▶ Became the first player since the 1970 AFL-NFL merger to post three 80-yard TD grabs over an eight-game span in the regular season (Week 16, 2010-Week 6, 2011).

QB Aaron Rodgers, 8th Year, California, D1-05

- ► His career passer rating of 104.7 ranks No. 1 in NFL history (min. 1,500 attempts).
- ▶ Posted 17,037 passing yards from 2008-11, which ranked No. 1 in league history for the most passing yards by a QB in his first four seasons as a starter.
- ► In 69 regular-season starts (45-24 record), has posted 26 games with 300-plus passing yards, 38 without an interception and 42 with a 100plus passer rating.
- ▶ in 2011, set an NFL record with a 122.5 passer rating and set franchise marks for TD passes (45), passing yards (4,643), completion percentage (68.3), yards per attempt (9.25) and 300-yard games (eight) on his way to earning NFL Most Valuable Player honors from *The Associated Press*.

RB Alex Green, 2nd Year, Hawaii, D3-11

- ► Has 165 yards on 54 carries (3.1 avg.) this season, including a 41-yard run at Indianapolis in Week 5, the longest by a Packer this season.
- ► Appeared in four games as a rookie in 2011 before sustaining a seasonending knee injury blocking on a kickoff return at Minnesota in Week 7.
- ► Rushed for 1,199 yards and 18 TDs as a senior at Hawaii in 2010, ranking second in school history for rushing yards in a single season and tying the single-season school mark for rushing TDs.
- ► His average of 8.2 yards per carry in 2010 ranked No. 1 in NCAA Division I-A among players with 100 or more carries.
- Attended the same junior college, Butte College in Oroville, Calif., as QB Aaron Rodgers.

FB John Kuhn, 7th Year, Shippensburg, W-07 (Pit)

- ► Has played in 85 of 87 games (92 of 94 including playoffs) during his five-plus seasons in Green Bay, appearing in all 16 regular-season contests in four of those seasons.
- ► Selected to the Pro Bowl in 2011, becoming the first Green Bay fullback to be honored since William Henderson in 2004.
- ▶ Only player on the team to have a rushing and receiving touchdown each of the past four seasons (2008-11), and is the first Packer to achieve that feat since RB Ahman Green (2001-04).
- ► Led the team with four rushing TDs in 2011 and led the running backs with six total TDs.

THE DOPE SHEET

PACKERS PROJECTED STARTERS - DEFENSE

LDE Ryan Pickett, 12th Year, Ohio State, UFA-06 (StL)

- ► Has played in 169 of a possible 183 regular-season games during his career, missing just nine contests due to injury.
- ► Had another productive season in 2011, starting all 14 games in which he played and leading the defensive line with 54 tackles (24 solo).
- ► Key component of Packers' No. 1-ranked rushing defense in 2009 (franchise-record 83.3 yards allowed per game), the first time in team history that Green Bay led the league in that category.
- ➤ Signed with Green Bay as an unrestricted free agent in 2006 after spending five seasons with St. Louis (2001-05). Led all NFL defensive linemen with 115 tackles in 2005.

NT B.J. Raji, 4th Year, Boston College, D1a-09

- ► Earned his first bid to the Pro Bowl in 2011, becoming the first Green Bay defensive tackle since Bob Brown in 1972 to be voted to the all-star team.
- ► Has played in 42 games since 2010 (including playoffs), tied for the fourth most in the NFL by a defensive lineman over that span.
- ▶ Led all NFL nose tackles with 6½ sacks in 2010, the third most recorded by a nose tackle since 1990 (according to STATS LLC).
- Named to the Pro Football Weekly/PFWA All-Rookie team in 2009, the first Green Bay defensive lineman to be selected since DE Vonnie Holliday in 1998.

RDE C.J. Wilson, 3rd Year, East Carolina, D7-10

- ► Has appeared in all but two games in his two-plus NFL seasons, seeing significant action in the rotation up front and totaling 56 tackles (33 solo) and a sack in 2011.
- ► Played in all 16 games in 2011 with two starts as he registered a career-high 35 tackles (21 solo).
- ► Appeared in 15 regular-season games and all four playoff contests as a rookie in 2010, starting Super Bowl XLV vs. Pittsburgh with the defense employing a fourth lineman as part of its "Hippo" package.

LOLB Nick Perry, Rookie, Southern California, D1-12

- ► Has started five games, the most among Green Bay's rookies.
- ► Earned first-team All-Pacific-12 recognition as a junior in 2011, registering a team-high and career-best 9½ sacks. His sack total led the conference and was tied for No. 14 nationally.
- ► Was one of six finalists for the Hendricks Award, which is given to the nation's top defensive end, and was named second-team All-American by CBSSports.com.
- ▶Led the Trojans with eight sacks as a redshirt freshman in 2009 on his way to earning Pac-10 All-Freshman Team honors from multiple publications.

BLB A.J. Hawk, 7th Year, Ohio State, D1-06

- ► Has either led the team or finished second in tackles in five of his six seasons in Green Bay.
- ► Has appeared in 101 of a possible 103 regular-season games in his career, starting 98 of them.
- ► Tied for No. 1 among NFL linebackers in 2010 with a career-high three interceptions. Earned first career Pro Bowl selection in 2010.
- ►Has posted 792 tackles (569 solo), 11½ sacks, eight interceptions, 34 passes defensed, two forced fumbles and four fumble recoveries during his career.

MLB Brad Jones, 4th Year, Colorado, D7-09

- ► Came on in relief of D.J. Smith, who sustained a season-ending knee injury in Week 6 at Houston, and made his first career start on the inside (13 starts at OLB) at St. Louis in Week 7.
- ► Became a core member on special teams in 2011, appearing in a career-high 15 games and recording a career-best 11 coverage tackles.

- Worked at OLB for his first three seasons, including his rookie campaign of 2009 that saw him start seven games and register a career-high four sacks.
- ▶ Began working at inside linebacker during 2012 training camp.

ROLB Clay Matthews, 4th Year, Southern California, D1b-09

- ▶ Became the first Packer since RB John Brockington (1971-73) to earn Pro Bowl recognition in each of his first three seasons in the NFL.
- ► Ranks No. 2 in the NFL with nine sacks this season and is No. 4 in the league with 38.5 sacks since entering the league in 2009.
- ▶ Is the only player in franchise history to score a defensive TD (interception or fumble return) in each of his first three seasons in the league.
- ▶ Named first-team All-Pro by *The Associated Press* in 2010, the first Green Bay LB to earn that honor since Tim Harris in 1989. Finished second to Pittsburgh safety Troy Polamalu in the *AP's* Defensive Player of the Year voting.

LCB Tramon Williams, 6th Year, Louisiana Tech, FA-06

- ► Ranks No. 1 in the league in interceptions (15) and INT return yards (296) since 2010 (including playoffs).
- ▶ Despite suffering a shoulder injury in the 2011 season opener, went on to start 15 games and post career highs for tackles (65) and passes defensed (24). Also added four interceptions.
- ► With three interceptions during the 2010 playoffs, tied Joe Laws (1944) and Craig Newsome (1996) for the franchise single-postseason record.
- ▶ Is the only non-drafted free agent in the NFL to post four or more interceptions each of the past four seasons (2008-11).

RCB Sam Shields, 3rd Year, Miami, FA-10

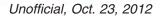
- ► Appeared in 15 games with seven starts in 2011 and posted 36 tackles (32 solo), four interceptions, 14 passes defensed and a forced fumble.
- ► Made an impact in 2010 after making the team as a non-drafted rookie, earning the nickel CB job despite playing the position only one season in college.
- ► In Green Bay's NFC Championship win over Chicago in the 2010 season, became the first rookie in NFL history to record two INTs and a sack in a postseason contest.
- Played primarily wide receiver and special teams during his first three seasons at Miami.

SS Charles Woodson, 15th Year, Michigan, UFA-06 (Oak)

- ▶ In 2011, was named first-team All-Pro for the third time and earned his fourth consecutive and eighth career Pro Bowl bid, becoming the first Green Bay CB to earn in the honor in four or more straight seasons since Herb Adderley (1963-67).
- ► Is tied for No. 2 in NFL history (with Darren Sharper) with 11 INT returns for TDs, trailing only Rod Woodson (12).
- ► Leads the NFL with 26 interceptions since 2008.
- ► Named NFL Defensive Player of the Year by *The Associated Press* in 2009, becoming only the second Packer to win the award (DE Reggie White, 1998) and the oldest defensive back to earn the honor.

FS Morgan Burnett, 3rd Year, Georgia Tech, D3-10

- ► Enjoyed his first full season as a pro in 2011, joining NT B.J. Raji as the only two Green Bay defensive players to start all 16 regular-season games.
- ► Was one of only two players on the team (Woodson) to record a sack, an interception, a fumble recovery and a forced fumble in 2011.
- ▶In 2010, became only the second Packers rookie to open the season as a starter at safety since Chuck Cecil in 1988, joining then-teammate and three-time Pro Bowl selection Nick Collins (2005).
- Started the first four games of the 2010 season at SS before sustaining a season-ending knee injury vs. Detroit in Week 4.




OFFENSE	

WR:	85	Greg Jennings	89	James Jones	18	Randall Cobb
LT:	74	Marshall Newhouse	<u>67</u>	Don Barclay		
LG:	70	T.J. Lang	62	Evan Dietrich-Smith	<u>64</u>	<u>Greg Van Roten</u>
C:	63	Jeff Saturday	62	Evan Dietrich-Smith		
RG:	71	Josh Sitton	62	Evan Dietrich-Smith	<u>64</u>	Greg Van Roten
RT:	75	Bryan Bulaga	<u>67</u>	<u>Don Barclay</u>		
TE:	88	Jermichael Finley	83	Tom Crabtree	84	D.J. Williams
					82	Ryan Taylor
WR:	87	Jordy Nelson	80	Donald Driver	<u>11</u>	<u>Jarrett Boykin</u>
QB:	12	Aaron Rodgers	<u>6</u>	<u>Graham Harrell</u>		
RB:	20	Alex Green	44	James Starks	34	Johnny White
FB:	30	John Kuhn				
				DEFENSE		
LDE:	79	Ryan Pickett	96	Mike Neal	<u>76</u>	Mike Daniels
NT:	90	B.J. Raji	79	Ryan Pickett		
RDE:	98	C.J. Wilson	99	Jerel Worthy		
LOLB:	<u>53</u>	Nick Perry	93	Erik Walden		
BLB:	50	A.J. Hawk	49	Robert Francois		
MLB:	59	Brad Jones	57	Jamari Lattimore	<u>56</u>	Terrell Manning
ROLB:	52	Clay Matthews	<u>54</u>	<u>Dezman Moses</u>	57	Jamari Lattimore
LCB:	38	Tramon Williams	24	Jarrett Bush	31	Davon House
RCB:	37	Sam Shields	<u>29</u>	Casey Hayward		
SS:	21	Charles Woodson	43	M.D. Jennings	<u>28</u>	Sean Richardson
FS:	42	Morgan Burnett	<u>22</u>	Jerron McMillian		
			S	PECIAL TEAMS		
K:	2	Mason Crosby	8	Tim Masthay		
P:	8	Tim Masthay	2	Mason Crosby		
H:	8	Tim Masthay	18	Randall Cobb		
PR:	18	Randall Cobb	38	Tramon Williams	87	Jordy Nelson
KR:	18	Randall Cobb	37	Sam Shields	87	Jordy Nelson
LS:	61	Brett Goode	62	Evan Dietrich-Smith		

Rookies and first-year players are underlined

COACH LOCATIONS

- ▶ Coaches' Box: Dom Capers (defensive coordinator), Jerry Fontenot (tight ends), Joel Hilgenberg (assistant offensive line), Ben McAdoo (quarterbacks), Scott McCurley (defensive quality control), John Rushing (offensive assistant/special teams) and Joe Whitt (secondary cornerbacks).
- ▶ Sideline: Edgar Bennett (wide receivers), James Campen (offensive line), Tom Clements (offensive coordinator), Mike Eayrs (research and development), Kevin Greene (outside linebackers), Chad Morton (special teams assistant), Winston Moss (inside linebackers/asst. head coach), Darren Perry (secondary safeties), Shawn Slocum (special teams coordinator), Mike Trgovac (defensive line) and Alex Van Pelt (running backs).



HOW THE PACKERS WERE BUILT

Year	Record	Draft (30)	Waivers (3)	Free Agents (19)
1999	8-8	WR Donald Driver D7b		
2000	9-7			
2001	12-4			
2002	12-4			
2003	10-6			
2004	10-6			
2005	4-12	QB Aaron Rodgers D1		
2006	8-8	LB A.J. Hawk D1	CB Jarrett Bush (Car)	DT Ryan Pickett (UFA)
		WR Greg Jennings D2b		CB Tramon Williams
				DB Charles Woodson (UFA)
2007	13-3	WR James Jones D3a	FB John Kuhn (Pit)	
		K Mason Crosby D6c		
2008	6-10	WR Jordy Nelson D2a		LS Brett Goode
		TE Jermichael Finley D3		
		G Josh Sitton D4b		
2009	11-5	DT B.J. Raji D1a		LB Robert Francois
		LB Clay Matthews D1b		
		G T.J. Lang D4		
		LB Brad Jones D7		
2010	10-6	T Bryan Bulaga D1		TE Tom Crabtree
		DE Mike Neal D2		C/G Evan Dietrich-Smith
		S Morgan Burnett D3		QB Graham Harrell
		T Marshall Newhouse D5b		P Tim Masthay
		RB James Starks D6		CB Sam Shields
		DE C.J. Wilson D7		LB Erik Walden
2011	15-1	WR Randall Cobb D2		S M.D. Jennings
		RB Alex Green D3		LB Jamari Lattimore
		CB Davon House D4		
		TE D.J. Williams D5		
		TE Ryan Taylor D7a		
2012	4-3	LB Nick Perry D1	RB Johnny White (Buf)	G/T Don Barclay
		DE Jerel Worthy D2a		WR Jarrett Boykin
		CB Casey Hayward D2b		LB Dezman Moses
		DE Mike Daniels D4a		S Sean Richardson
		S Jerron McMillian D4b		C Jeff Saturday (UFA)
		LB Terrell Manning D5		G Greg Van Roten

THE DOPE SHEET

2012 REGULAR-SEASON STATISTICS

	Packers	Opponent
TOTAL FIRST DOWNS	160	142
Rushing	32	37
Passing	104	90
Penalty	24	15
3rd Down: Made/Att	39/92	35/95
3rd Down Pct	42.4	36.8
4th Down: Made/Att	2/4	5/10
4th Down Pct	50.0	50.0
POSSESSION AVG	29:43	30:17
TOTAL NET YARDS	2519	2396
Avg. Per Game	359.9	342.3
Total Plays	458	462
Avg. Per Play	5.5	5.2
NET YARDS RUSHING	655	769
Avg. Per Game	93.6	109.9
Total Rushes	169	183
NET YARDS PASSING	1864	1627
Avg. Per Game	266.3	232.4
Sacked/Yards Lost	26/142	24/158
Gross Yards	2006	1785
Att./Completions	263/184	255/150
Completion Pct	70.0	58.8
HAD INTERCEPTED	4	9
PUNTS/AVERAGE	34/43.5	31/47.8
Net Punting Avg	34/40.3	31/41.8
PENALTIES/YARDS	47/471	62/520
FUMBLES/BALL LOST	6/2	4/0
TOUCHDOWNS	23	17
Rushing	2	5
Passing	20	11
Returns	1	1

SCORE BY PERIODS PACKERS OPPONENTS		-	31 38 13	Q2 55 43	Q3 20 43	Q4 71 56	OT 0 0	PTS 184 155
SCORING Mason Crosby. James Jones Jordy Nelson Randall Cobb Tom Crabtree Cedric Benson. Donald Driver Jermichael Finley Greg Jennings. John Kuhn PACKERS OPPONENTS. 2-Pt Conversions: Packers	0 7 5 4 2 1 1 1 1 23 17	0 0 0 0 0 1 0 0 0 1 2 5	-Pa 0 7 5 3 2 0 1 1 1 0 20 11	0 0 0 1 0 0 0 0 0 0	K-PAT 20/20 20/20 15/15	FG 8/11 8/11 12/14	\$ 0 0 0 0 0 0 0 0 0 0 0 0 0 0 0 0 0 0	PTS 44 42 30 24 12 6 6 6 184 155

SACKS: Clay Matthews 9.0, Nick Perry 2, D.J. Smith 2, C.J. Wilson 2, Jerel Worthy 2, Erik Walden 1.5, Charles Woodson 1.5, Mike Daniels 1, A.J. Hawk 1, Dezman Moses 1, Mike Neal 1, PACKERS 24, OPPONENTS 26

RUSHING	No	Yds	Avg	Long	TD
Cedric Benson	71	248	3.5	11	1
Alex Green	54	165	3.1	41	0
Aaron Rodgers	24	125	5.2	19	0
Randall Cobb	3	67	22.3	28	0
John Kuhn	11	39	3.5	9	0
James Starks	5	11	2.2	4	0
Graham Harrell	1	0	0.0	0	0
PACKERS	169	655	3.9	41	2
OPPONENTS	183	769	4.2	23t	5

		~				
: RECEIVING		No	Yds	Avq	Long	TD
Jordy Nelson		40	532	13.3	52	5
Randall Cobb		37	435	11.8	39t	3
James Jones		29	323	11.1	49	7
Jermichael Finley		26	241	9.3	31	1
		14	97	6.9	18	0
Cedric Benson						
Greg Jennings		12	78	6.5	13	1
John Kuhn		8	70	8.8	16	0
Tom Crabtree		5	111	22.2	48t	2
Alex Green		5	37	7.4	13	0
Donald Driver		4	45	11.3	26t	1
D.J. Williams		4	37	9.3	12	0
PACKERS		184	2006	10.9	52	20
OPPONENTS		150	1785	11.9	80t	11
•						
INTERCEPTIONS		No	Yds	Avq	Long	TD
Casey Hayward		4	37	9.3	20	0
Tramon Williams		2	38	19.0	38	0
Jerron McMillian		1	0	0.0	0	0
Sam Shields		1	0	0.0	0	0
Charles Woodson		1	0	0.0	0	0
PACKERS		9	75	8.3	38	0
OPPONENTS		4	31	7.8	20	0
OPPONENTS	•	4	31	7.0	20	U
•	lo Yd	s Avg) Net		In 20 LG	Blk
Tim Masthay	33 147	9 44.8	40.3	2	20 60	1
PACKERS	33 147	9 44.8	40.3	2	20 60	1
OPPONENTS	31 148	2 47.8	41.8	1	11 73	0
• •						
PUNT RETURNS	Ret	FC	Yds	Avg	Long	TD
Randall Cobb	15	10	165	11.0		1
Sam Shields	1	0	0	0.0		0
PACKERS	16	10	165	10.3		1
OPPONENTS	9			7.7		0
OPPONENTS	9	16	69	7.7	20	U
: VICYOFF DETUDNE				_		
KICKOFF RETURNS		No	Yds	Avg	Long	TD
Randall Cobb		15	409	27.3	46	0
PACKERS		15	409	27.3	46	0
OPPONENTS	• •	14	368	26.3	38	0
:						
FIELD GOALS	1-19	20-	29 3	30-39	40-49	50+
Mason Crosby	0/0	-	2/2	1/1	4/4	1/4
PACKERS	0/0	2	2/2	1/1	4/4	1/4
OPPONENTS	0/0	4	1/4	0/0	4/5	4/5
				E01::5	000 100:	
Crosby: () (48G, 35G, 54G) (29G, 40G	i) () (52W	'K, 51WL	.) () (47G	, 58WR,	23G, 48G)	

Crosby: () (48G, 35G, 54G) (29G, 40G) () (52WR, 51WL) () (47G, 58WR, 23G, 48G) Opponents: (40G, 43G, 63G) (45G) () (20G, 27G, 48WL) (24G, 53WL, 50G, 28G) (51G) (50G, 43G)

<u>PASSING</u>	Att	Cmp	Yds	Cmp%	Yds/Att	TD	TD%	Int	Int%	Long	Sack/Lost	Rating
Aaron Rodgers	262	183	1979	69.8	7.55	19	7.3	4	1.5	52	26/142	109.6
Tim Masthay	1	1	27	100.0	27.00	1	100.0	0	0.0	27t	0/0	158.3
PACKERS	263	184	2006	70.0	7.63	20	7.6	4	1.5	52	26/142	111.2
OPPONENTS	255	150	1785	58.8	7.00	11	4.3	9	3.5	80t	24/158	80.0



2012 REGULAR-SEASON DEFENSIVE STATISTICS

Official totals - based on coaches' film review, through Oct. 21 at St. Louis

	Total			Sacks/	Int/	Fum	For	Pass
Player	Tackles	Solo	Asst	Yards	Yards	Rec	Fum	Def
A.J. Hawk	. 62	50	12	1.0/12.0	0/0	0	0	0
Morgan Burnett	. 55	29	26	0.0/0.0	0/0	0	0	5
Charles Woodson	. 44	36	8	1.5/5.5	1/0	0	1	5
D.J. Smith	. 42	35	7	2.0/13.0	0/0	0	0	4
Clay Matthews	. 36	26	10	9.0/62.5	0/0	0	1	2
Tramon Williams	. 35	31	4	0.0/0.0	2/38	0	0	13
Erik Walden		19	12	1.5/5.0	0/0	0	0	3
Ryan Pickett	. 30	9	21	0.0/0.0	0/0	0	0	0
Nick Perry	. 29	18	11	2.0/27.0	0/0	0	0	0
Sam Shields	. 22	17	5	0.0/0.0	1/0	0	0	7
C.J. Wilson	. 22	11	11	2.0/9.0	0/0	0	0	1
Casey Hayward	. 19	15	4	0.0/0.0	4/37	0	0	8
Jerel Worthy	. 16	9	7	2.0/14.0	0/0	0	0	0
B.J. Raji		7	9	0.0/0.0	0/0	0	0	0
Jerron McMillian	. 14	8	6	0.0/0.0	1/0	0	0	6
M.D. Jennings	. 13	13	0	0.0/0.0	0/0	0	0	0
Brad Jones		4	6	0.0/0.0	0/0	0	0	0
Jarrett Bush	. 7	6	1	0.0/0.0	0/0	0	0	0
Phillip Merling	. 6	2	4	0.0/0.0	0/0	0	0	0
Mike Neal	. 5	4	1	1.0/9.0	0/0	0	0	0
Mike Daniels	. 5	3	2	1.0/1.0	0/0	0	0	0
Dezman Moses	. 5	1	4	1.0/0.0	0/0	0	0	0
Davon House		1	0	0.0/0.0	0/0	0	0	3
Totals		354	171	24.0/158.0	9/75	0	2	57

SPECIAL TEAMS

Player	TT	FR	FF
Jarrett Bush	6	0	0
Robert Francois	6	0	0
M.D. Jennings	4	0	0
Dezman Moses	4	0	0
John Kuhn	3	0	0
Sam Shields	3	0	0
Ryan Taylor	3	0	0
Casey Hayward	2	0	0
Brad Jones	2	0	0
Jamari Lattimore	1	0	0
Terrell Manning	1	0	0
Jerron McMillian	1	0	0
Brandon Saine	1	0	0
D.J. Williams	1	0	0
Totals	38	0	0

MISCELLANEOUS TACKLES

<u>Player</u>	Tackles
Cedric Benson	. 3
Jermichael Finley	. 1
James Jones	
Jordy Nelson	
Totals	

THE DOPE SHEET (17)

				_		NFL		
No	ALPHABETICAL ROSTER.	Pos	Ht	Wt	Birthdate	Ехр	College	High School Hometown
67	Barclay, Don	G/T	6-4	305	4/18/89	R	West Virginia	Harmony, Pa.
11	Boykin, Jarrett	WR	6-2	218	11/4/89	R	Virginia Tech	Matthews, N.C.
75	Bulaga, Bryan	T	6-5	314	3/21/89	3	Iowa	Woodstock, III.
42	Burnett, Morgan	S	6-1	209	1/13/89	3	Georgia Tech	College Park, Ga.
24	Bush, Jarrett	CB	6-0	200	5/21/84	7	Utah State	Vacaville, Calif.
18	Cobb, Randall	WR	5-10	192	8/22/90	2	Kentucky	Alcoa, Tenn.
83	Crabtree, Tom.	TE	6-4	245	11/4/85	3	Miami (Ohio)	Carroll, Ohio
2	Crosby, Mason	K	6-1	207	9/3/84	6	Colorado	Georgetown, Texas
76	Daniels, Mike	DE	6-0	294	5/5/89	R	lowa	Blackwood, N.J.
62	Dietrich-Smith. Evan.	C/G	6-2	308	7/19/86	n	Idaho State	Salinas, Calif.
80	Driver, Donald	WR	6-0	194	2/2/75	14	Alcorn State	Houston, Texas
88	Finley, Jermichael	TE	6-5	247	3/26/87	5	Texas	Diboll, Texas
49	Francois, Robert	LB	6-2	250	5/14/85	3	Boston College	Byfield, Mass.
61	Goode, Brett	LS	6-1	255	11/2/84	5	Arkansas	Fort Smith, Ark.
20	Green, Alex	RB	6-0	225	6/23/88	2	Hawaii	Portland, Ore.
6	Harrell, Graham	QB	6-2	215	5/22/85	1	Texas Tech	Ennis, Texas
50	Hawk, A.J		6-1	242	1/6/84	7	Ohio State	Centerville, Ohio
29	Hayward, Casey	CB	5-11	192	9/9/89	R	Vanderbilt	Perry, Ga.
31	House, Davon	CB	6-1	195	7/10/89	2	New Mexico State	Palmdale, Calif.
85	Jennings, Greg	WR	5-11	198	9/21/83	7	Western Michigan	Kalamazoo, Mich.
43	Jennings, M.D	S	6-0	195	7/25/88	2	Arkansas State	Calhoun City, Miss.
59	Jones, Brad	LB	6-3	242	4/1/86	4	Colorado	East Lansing, Mich.
89	Jones, James	WR	6-1	208	3/31/84	6	San Jose State	San Jose, Calif.
30	Kuhn, John	FB	6-0	250	9/9/82	7	Shippensburg	York, Pa.
70	Lang, T.J	G	6-4	318	9/20/87	4	Eastern Michigan	Birmingham, Mich.
57	Lattimore, Jamari	LB	6-2	237	10/6/88	2	Middle Tennessee State	Hialeah, Fla.
56	Manning, Terrell	LB	6-2	237	4/16/90	R	North Carolina State	Laurinburg, N.C.
8	Masthay, Tim	P	6-1	200	3/16/87	3	Kentucky	Murray, Ky.
52	Matthews, Clay	LB	6-3	255	5/14/86	4	Southern California	Agoura Hills, Calif.
22	McMillian, Jerron	S	5-11	203	4/2/89	R	Maine	Hillside, N.J.
54	Moses, Dezman	LB	6-2	249	1/4/89	R	Tulane	Willingboro, N.J.
96	Neal, Mike	DE	6-3	294	6/26/87	3	Purdue	Merrillville, Ind.
87	Nelson, Jordy	WR	6-3	217	5/31/85	5	Kansas State	Riley, Kan.
74	Newhouse, Marshall	T	6-4	319	9/29/88	3	Texas Christian	Dallas, Texas
53	Perry, Nick	LB	6-3	265	4/12/90	R	Southern California	Detroit, Mich.
79	Pickett, Ryan	DT	6-2	338	10/8/79	12	Ohio State	Zephyrhills, Fla.
90	Raji, B.J.	DT	6-2	337	7/11/86	4	Boston College	Washington Township, N.J.
28	Richardson, Sean	S	6-2	216	1/21/90	R	Vanderbilt	Linden, Ala.
12	Rodgers, Aaron	QB	6-2	225	12/2/83	8	California	Chico, Calif.
63	Saturday, Jeff	C	6-2	295	6/18/75	14	North Carolina	Decatur, Ga.
37	Shields, Sam.	CB	5-11	184	12/8/87	3	Miami	Sarasota, Fla.
71	Sitton, Josh.	G	6-3	318	6/16/86	5	Central Florida	Pensacola, Fla.
44			0-3		2/25/86	3	Duffalo	
	Starks, James	RB	6-2	218	2/23/00		Buffalo	Niagara Falls, N.Y.
82	Starks, James			218 254	11/16/87	2	North Carolina	Niagara Falls, N.Y. Winston-Salem, N.C.
82 64		RB TE	6-2 6-3	254	11/16/87		North Carolina	-
64	Taylor, Ryan	RB TE G	6-2 6-3 6-3	254 303	11/16/87 2/26/90	2	North Carolina Pennsylvania	Winston-Salem, N.C. Mineola, N.Y.
64 93	Taylor, Ryan	TE G LB	6-2 6-3 6-3 6-2	254 303 250	11/16/87 2/26/90 8/21/85	2	North Carolina Pennsylvania Middle Tennessee State	Winston-Salem, N.C. Mineola, N.Y. Dublin, Ga.
64 93 34	Taylor, Ryan	RB TE G LB	6-2 6-3 6-3 6-2 5-10	254 303 250 210	11/16/87 2/26/90 8/21/85 2/3/88	2 R 5	North Carolina Pennsylvania Middle Tennessee State North Carolina	Winston-Salem, N.C. Mineola, N.Y. Dublin, Ga. Asheville, N.C.
64 93 34 84	Taylor, Ryan . Van Roten, Greg Walden, Erik White, Johnny. Williams, D.J.	RB TE G LB RB	6-2 6-3 6-3 6-2 5-10 6-2	254 303 250 210 245	11/16/87 2/26/90 8/21/85 2/3/88 9/10/88	2 R 5 2 2	North Carolina Pennsylvania Middle Tennessee State North Carolina Arkansas	Winston-Salem, N.C. Mineola, N.Y. Dublin, Ga. Asheville, N.C. Little Rock, Ark.
64 93 34 84 38	Taylor, Ryan . Van Roten, Greg Walden, Erik . White, Johnny . Williams, D.J. Williams, Tramon	RB TE G LB RB TE CB	6-2 6-3 6-3 6-2 5-10 6-2 5-11	254 303 250 210 245 191	11/16/87 2/26/90 8/21/85 2/3/88 9/10/88 3/16/83	2 R 5 2 2 6	North Carolina Pennsylvania Middle Tennessee State North Carolina Arkansas Louisiana Tech	Winston-Salem, N.C. Mineola, N.Y. Dublin, Ga. Asheville, N.C. Little Rock, Ark. Napoleonville, La.
64 93 34 84 38 98	Taylor, Ryan . Van Roten, Greg . Walden, Erik . White, Johnny . Williams, D.J . Williams, Tramon . Wilson, C.J .	RBTEGLBRBTECB	6-2 6-3 6-3 6-2 5-10 6-2 5-11 6-3	254 303 250 210 245 191 300	11/16/87 2/26/90 8/21/85 2/3/88 9/10/88 3/16/83 3/30/87	2 R 5 2 2 6 3	North Carolina Pennsylvania Middle Tennessee State North Carolina Arkansas Louisiana Tech East Carolina	Winston-Salem, N.C. Mineola, N.Y. Dublin, Ga. Asheville, N.C. Little Rock, Ark. Napoleonville, La. Pinetown, N.C.
64 93 34 84 38 98	Taylor, Ryan . Van Roten, Greg . Walden, Erik . White, Johnny . Williams, D.J . Williams, Tramon . Wilson, C.J . Woodson, Charles .	RBTEGLBRBTECBDE	6-2 6-3 6-3 6-2 5-10 6-2 5-11 6-3 6-1	254 303 250 210 245 191 300 202	11/16/87 2/26/90 8/21/85 2/3/88 9/10/88 3/16/83 3/30/87 10/7/76	2 R 5 2 2 2 6 3 15	North Carolina Pennsylvania Middle Tennessee State North Carolina Arkansas Louisiana Tech East Carolina Michigan	Winston-Salem, N.C. Mineola, N.Y. Dublin, Ga. Asheville, N.C. Little Rock, Ark. Napoleonville, La. Pinetown, N.C. Fremont, Ohio
64 93 34 84 38 98	Taylor, Ryan . Van Roten, Greg . Walden, Erik . White, Johnny . Williams, D.J . Williams, Tramon . Wilson, C.J .	RBTEGLBRBTECB	6-2 6-3 6-3 6-2 5-10 6-2 5-11 6-3	254 303 250 210 245 191 300	11/16/87 2/26/90 8/21/85 2/3/88 9/10/88 3/16/83 3/30/87	2 R 5 2 2 6 3	North Carolina Pennsylvania Middle Tennessee State North Carolina Arkansas Louisiana Tech East Carolina	Winston-Salem, N.C. Mineola, N.Y. Dublin, Ga. Asheville, N.C. Little Rock, Ark. Napoleonville, La. Pinetown, N.C.
64 93 34 84 38 98 21	Taylor, Ryan . Van Roten, Greg . Walden, Erik . White, Johnny . Williams, D.J . Williams, Tramon . Wilson, C.J . Woodson, Charles . Worthy, Jerel	RBTEGLBRBTECBDE	6-2 6-3 6-3 6-2 5-10 6-2 5-11 6-3 6-1	254 303 250 210 245 191 300 202	11/16/87 2/26/90 8/21/85 2/3/88 9/10/88 3/16/83 3/30/87 10/7/76	2 R 5 2 2 2 6 3 15	North Carolina Pennsylvania Middle Tennessee State North Carolina Arkansas Louisiana Tech East Carolina Michigan	Winston-Salem, N.C. Mineola, N.Y. Dublin, Ga. Asheville, N.C. Little Rock, Ark. Napoleonville, La. Pinetown, N.C. Fremont, Ohio
64 93 34 84 38 98 21 99	Taylor, Ryan . Van Roten, Greg . Walden, Erik . White, Johnny . Williams, D.J . Williams, Tramon . Wison, C.J . Woodson, Charles . Worthy, Jerel	RB TE G RB TE CB DE DB DE	6-2 6-3 6-3 6-2 5-10 6-2 5-11 6-3 6-1 6-2	254 303 250 210 245 191 300 202 304	11/16/87 2/26/90 8/21/85 2/3/88 9/10/88 3/16/83 3/30/87 10/7/76 4/28/90	2 R 5 2 2 6 3 15	North Carolina Pennsylvania Middle Tennessee State North Carolina Arkansas Louisiana Tech East Carolina Michigan Michigan State	Winston-Salem, N.C. Mineola, N.Y. Dublin, Ga. Asheville, N.C. Little Rock, Ark. Napoleonville, La. Pinetown, N.C. Fremont, Ohio Huber Heights, Ohio
64 93 34 84 38 98 21 99	Taylor, Ryan Van Roten, Greg Walden, Erik White, Johnny Williams, D.J Williams, Tramon Wison, C.J Woodson, Charles Worthy, Jerel Squad Borel, Diondre	RBTEGRBTECBTEDEDEDEDEDEDEDEDE	6-2 6-3 6-3 6-2 5-10 6-2 5-11 6-3 6-1 6-2	254 303 250 210 245 191 300 202 304	11/16/87 2/26/90 8/21/85 2/3/88 9/10/88 3/16/83 3/30/87 10/7/76 4/28/90	2 R 5 2 2 6 3 15 R	North Carolina Pennsylvania Middle Tennessee State North Carolina Arkansas Louisiana Tech East Carolina Michigan Michigan State Utah State	Winston-Salem, N.C. Mineola, N.Y. Dublin, Ga. Asheville, N.C. Little Rock, Ark. Napoleonville, La. Pinetown, N.C. Fremont, Ohio Huber Heights, Ohio Oakley, Calif.
64 93 34 84 38 98 21 99 Practice S 19 48	Taylor, Ryan Van Roten, Greg Walden, Erik White, Johnny Williams, D.J Williams, Tramon Wison, C.J Woodson, Charles Worthy, Jerel Squad Borel, Diondre Bostick, Brandon	RBTEGRBTECBTEDEDEDEDEDEDETETE	6-2 6-3 6-3 6-2 5-10 6-2 5-11 6-3 6-1 6-2	254 303 250 210 245 191 300 202 304 199 245	11/16/87 2/26/90 8/21/85 2/3/88 9/10/88 3/16/83 3/30/87 10/7/76 4/28/90 12/12/88 5/3/89	2 R 5 2 2 6 3 15 R	North Carolina Pennsylvania Middle Tennessee State North Carolina Arkansas Louisiana Tech East Carolina Michigan Michigan State Utah State Newberry	Winston-Salem, N.C. Mineola, N.Y. Dublin, Ga. Asheville, N.C. Little Rock, Ark. Napoleonville, La. Pinetown, N.C. Fremont, Ohio Huber Heights, Ohio Oakley, Calif. Florence, S.C.
64 93 34 84 38 98 21 99 Practice S 19 48	Taylor, Ryan Van Roten, Greg Walden, Erik White, Johnny Williams, D.J Williams, Tramon Wison, C.J Woodson, Charles Worthy, Jerel Squad Borel, Diondre Bostick, Brandon Coleman, B.J	RBTEGRBTECBTEDEDEDEDEDEDEDEDEDEDEDEDEDEDEDEDEDEDE	6-2 6-3 6-3 6-2 5-10 6-2 5-11 6-3 6-1 6-2	254 303 250 210 245 191 300 202 304 199 245 231	11/16/87 2/26/90 8/21/85 2/3/88 9/10/88 3/16/83 3/30/87 10/7/76 4/28/90 12/12/88 5/3/89 9/16/88	2 R 5 2 2 6 3 15 R	North Carolina Pennsylvania Middle Tennessee State North Carolina Arkansas Louisiana Tech East Carolina Michigan Michigan State Utah State Newberry Tennessee-Chattanooga	Winston-Salem, N.C. Mineola, N.Y. Dublin, Ga. Asheville, N.C. Little Rock, Ark. Napoleonville, La. Pinetown, N.C. Fremont, Ohio Huber Heights, Ohio Oakley, Calif. Florence, S.C. Chattanooga, Tenn.
64 93 34 84 38 98 21 99 Practice S 19 48 9	Taylor, Ryan . Van Roten, Greg . Walden, Erik . White, Johnny . Williams, D.J . Williams, Tramon . Wilson, C.J . Woodson, Charles . Worthy, Jerel . Squad . Borel, Diondre . Bostick, Brandon . Coleman, B.J . Datko, Andrew .	RBTEGRBTERBTECBDEDBDEWRTEQBTEWRTEQBT	6-2 6-3 6-3 6-2 5-10 6-2 5-11 6-3 6-1 6-2 6-0 6-3 6-3 6-6	254 303 250 210 245 191 300 202 304 199 245 231 315	11/16/87 2/26/90 8/21/85 2/3/88 9/10/88 3/16/83 3/30/87 10/7/76 4/28/90 12/12/88 5/3/89 9/16/88 8/15/90	2 R 5 2 2 6 3 15 R	North Carolina Pennsylvania Middle Tennessee State North Carolina Arkansas Louisiana Tech East Carolina Michigan Michigan State Utah State Newberry Tennessee-Chattanooga Florida State	Winston-Salem, N.C. Mineola, N.Y. Dublin, Ga. Asheville, N.C. Little Rock, Ark. Napoleonville, La. Pinetown, N.C. Fremont, Ohio Huber Heights, Ohio Oakley, Calif. Florence, S.C. Chattanooga, Tenn. Fort Lauderdale, Fla.
64 93 34 84 38 98 21 99 Practice S 19 48 9 77 23	Taylor, Ryan . Van Roten, Greg . Walden, Erik . White, Johnny . Williams, D.J . Williams, Tramon . Wilson, C.J . Woodson, Charles . Worthy, Jerel . Squad . Borel, Diondre . Bostick, Brandon . Coleman, B.J . Datko, Andrew . Nixon, James .	RBTEGRBTECBDEDBDEWRTEQBTEWRTE	6-2 6-3 6-3 6-2 5-10 6-2 5-11 6-3 6-1 6-2 6-0 6-3 6-3 6-6 6-0	254 303 250 210 245 191 300 202 304 199 245 231 315 180	11/16/87 2/26/90 8/21/85 2/3/88 9/10/88 3/16/83 3/30/87 10/7/76 4/28/90 12/12/88 5/3/89 9/16/88 8/15/90 2/2/88	2 R 5 2 2 6 3 15 R	North Carolina Pennsylvania Middle Tennessee State North Carolina Arkansas Louisiana Tech East Carolina Michigan Michigan State Utah State Newberry Tennessee-Chattanooga Florida State California (Pa.)	Winston-Salem, N.C. Mineola, N.Y. Dublin, Ga. Asheville, N.C. Little Rock, Ark. Napoleonville, La. Pinetown, N.C. Fremont, Ohio Huber Heights, Ohio Oakley, Calif. Florence, S.C. Chattanooga, Tenn. Fort Lauderdale, Fla. New Haven, Conn.
64 93 34 84 38 98 21 99 Practice S 19 48 9 77 23 10	Taylor, Ryan . Van Roten, Greg . Walden, Erik . White, Johnny . Williams, D.J . Williams, Tramon . Wison, C.J . Woodson, Charles . Worthy, Jerel . Squad . Borel, Diondre . Bostick, Brandon . Coleman, B.J . Datko, Andrew . Nixon, James . Ross, Jeremy .	RBTEGRBTECBDEDBDEDE	6-2 6-3 6-3 6-2 5-10 6-2 5-11 6-3 6-1 6-2 6-0 6-3 6-6 6-0 6-0	254 303 250 210 245 191 300 202 304 199 245 231 315 180 215	11/16/87 2/26/90 8/21/85 2/3/88 9/10/88 3/16/83 3/30/87 10/7/76 4/28/90 12/12/88 5/3/89 9/16/88 8/15/90 2/2/88 3/16/88	2 R 5 2 2 6 3 15 R 1 R R R R R	North Carolina Pennsylvania Middle Tennessee State North Carolina Arkansas Louisiana Tech East Carolina Michigan Michigan State Utah State Newberry Tennessee-Chattanooga Florida State California (Pa.) California	Winston-Salem, N.C. Mineola, N.Y. Dublin, Ga. Asheville, N.C. Little Rock, Ark. Napoleonville, La. Pinetown, N.C. Fremont, Ohio Huber Heights, Ohio Oakley, Calif. Florence, S.C. Chattanooga, Tenn. Fort Lauderdale, Fla. New Haven, Conn. Elk Grove, Calif.
64 93 34 84 38 98 21 99 Practice S 19 48 9 77 23 10 69	Taylor, Ryan . Van Roten, Greg . Walden, Erik . White, Johnny . Williams, D.J . Williams, Tramon . Wison, C.J . Woodson, Charles . Worthy, Jerel . Squad . Borel, Diondre . Bostick, Brandon . Coleman, B.J . Datko, Andrew . Nixon . James . Ross, Jeremy . Scott, Chris .	RBTEGRBTECBDEDBDEDEDETECBTECBTECBTE	6-2 6-3 6-3 6-2 5-10 6-2 5-11 6-3 6-1 6-2 6-0 6-3 6-6 6-0 6-0 6-0 6-5	254 303 250 210 245 191 300 202 304 199 245 231 315 180 215 332	11/16/87 2/26/90 8/21/85 2/3/88 9/10/88 3/16/83 3/30/87 10/7/76 4/28/90 12/12/88 5/3/89 9/16/88 8/15/90 2/2/88 3/16/88 8/4/87	2 R 5 2 2 6 3 15 R 1 R R R R R	North Carolina Pennsylvania Middle Tennessee State North Carolina Arkansas Louisiana Tech East Carolina Michigan Michigan State Utah State Newberry Tennessee-Chattanooga Florida State California (Pa.) California Tennessee	Winston-Salem, N.C. Mineola, N.Y. Dublin, Ga. Asheville, N.C. Little Rock, Ark. Napoleonville, La. Pinetown, N.C. Fremont, Ohio Huber Heights, Ohio Oakley, Calif. Florence, S.C. Chattanooga, Tenn. Fort Lauderdale, Fla. New Haven, Conn. Elk Grove, Calif. Hampton, Ga.
64 93 34 84 38 98 21 99 Practice S 19 48 9 77 23 10	Taylor, Ryan . Van Roten, Greg . Walden, Erik . White, Johnny . Williams, D.J . Williams, Tramon . Wison, C.J . Woodson, Charles . Worthy, Jerel . Squad . Borel, Diondre . Bostick, Brandon . Coleman, B.J . Datko, Andrew . Nixon, James . Ross, Jeremy .	RBTEGRBTECBDEDBDEDE	6-2 6-3 6-3 6-2 5-10 6-2 5-11 6-3 6-1 6-2 6-0 6-3 6-6 6-0 6-0	254 303 250 210 245 191 300 202 304 199 245 231 315 180 215	11/16/87 2/26/90 8/21/85 2/3/88 9/10/88 3/16/83 3/30/87 10/7/76 4/28/90 12/12/88 5/3/89 9/16/88 8/15/90 2/2/88 3/16/88	2 R 5 2 2 6 3 15 R 1 R R R R R	North Carolina Pennsylvania Middle Tennessee State North Carolina Arkansas Louisiana Tech East Carolina Michigan Michigan State Utah State Newberry Tennessee-Chattanooga Florida State California (Pa.) California	Winston-Salem, N.C. Mineola, N.Y. Dublin, Ga. Asheville, N.C. Little Rock, Ark. Napoleonville, La. Pinetown, N.C. Fremont, Ohio Huber Heights, Ohio Oakley, Calif. Florence, S.C. Chattanooga, Tenn. Fort Lauderdale, Fla. New Haven, Conn. Elk Grove, Calif.
64 93 34 84 38 98 21 99 Practice S 19 48 9 77 23 10 69 97	Taylor, Ryan . Van Roten, Greg Walden, Erik White, Johnny. Williams, D.J. Williams, Tramon Wison, C.J. Woodson, Charles. Worthy, Jerel Squad Borel, Diondre. Bostick, Brandon. Coleman, B.J. Datko, Andrew Nixon, James Ross, Jeremy Scott, Chris. Vanderlin, Drew	RBTEGRBTECBDEDBDEDEDETECBTECBTECBTE	6-2 6-3 6-3 6-2 5-10 6-2 5-11 6-3 6-1 6-2 6-0 6-3 6-6 6-0 6-0 6-0 6-5	254 303 250 210 245 191 300 202 304 199 245 231 315 180 215 332	11/16/87 2/26/90 8/21/85 2/3/88 9/10/88 3/16/83 3/30/87 10/7/76 4/28/90 12/12/88 5/3/89 9/16/88 8/15/90 2/2/88 3/16/88 8/4/87	2 R 5 2 2 6 3 15 R 1 R R R R R	North Carolina Pennsylvania Middle Tennessee State North Carolina Arkansas Louisiana Tech East Carolina Michigan Michigan State Utah State Newberry Tennessee-Chattanooga Florida State California (Pa.) California Tennessee	Winston-Salem, N.C. Mineola, N.Y. Dublin, Ga. Asheville, N.C. Little Rock, Ark. Napoleonville, La. Pinetown, N.C. Fremont, Ohio Huber Heights, Ohio Oakley, Calif. Florence, S.C. Chattanooga, Tenn. Fort Lauderdale, Fla. New Haven, Conn. Elk Grove, Calif. Hampton, Ga.
64 93 34 84 38 98 21 99 Practice S 19 48 9 77 23 10 69 97	Taylor, Ryan . Van Roten, Greg . Walden, Erik . White, Johnny . Williams, D.J . Williams, Tramon . Wilson, C.J . Woodson, Charles . Worthy, Jerel . Squad . Borel, Diondre . Bostick, Brandon . Coleman, B.J . Datko, Andrew . Nixon, James . Ross, Jeremy . Scott, Chris . Vanderlin, Drew .	RBTEGRBTECBDEDEDEDE	6-2 6-3 6-3 6-2 5-10 6-2 5-11 6-3 6-1 6-2 6-0 6-3 6-3 6-6 6-0 6-0 6-5 6-3	254 303 250 210 245 191 300 202 304 199 245 231 315 180 215 332 288	11/16/87 2/26/90 8/21/85 2/3/88 9/10/88 3/16/83 3/30/87 10/7/76 4/28/90 12/12/88 5/3/89 9/16/88 8/15/90 2/2/88 3/16/88 8/4/87 2/4/88	2 R 5 2 2 6 3 15 R 1 R R R R R R R	North Carolina Pennsylvania Middle Tennessee State North Carolina Arkansas Louisiana Tech East Carolina Michigan Michigan State Utah State Newberry Tennessee-Chattanooga Florida State California (Pa.) California Tennessee Michigan Tech	Winston-Salem, N.C. Mineola, N.Y. Dublin, Ga. Asheville, N.C. Little Rock, Ark. Napoleonville, La. Pinetown, N.C. Fremont, Ohio Huber Heights, Ohio Oakley, Calif. Florence, S.C. Chattanooga, Tenn. Fort Lauderdale, Fla. New Haven, Conn. Elk Grove, Calif. Hampton, Ga. Green Bay, Wis.
64 93 34 84 38 98 21 99 Practice S 19 48 9 77 23 10 69 97	Taylor, Ryan . Van Roten, Greg . Walden, Erik . White, Johnny . Williams, D.J . Williams, Tramon . Wilson, C.J . Woodson, Charles . Worthy, Jerel . Squad . Borel, Diondre . Bostick, Brandon . Coleman, B.J . Datko, Andrew . Nixon, James . Ross, Jeremy . Scott, Chris . Vanderlin, Drew .	RBTEGRBTECBDEDEDETECBTECBTE	6-2 6-3 6-3 6-2 5-10 6-2 5-11 6-3 6-1 6-2 6-0 6-3 6-6 6-0 6-0 6-5 6-3	254 303 250 210 245 191 300 202 304 199 245 231 315 180 215 332 288	11/16/87 2/26/90 8/21/85 2/3/88 9/10/88 3/16/83 3/30/87 10/7/76 4/28/90 12/12/88 5/3/89 9/16/88 8/15/90 2/2/88 3/16/88 8/4/87 2/4/88	2 R 5 2 2 6 3 15 R 1 R R R R R R R	North Carolina Pennsylvania Middle Tennessee State North Carolina Arkansas Louisiana Tech East Carolina Michigan Michigan State Utah State Newberry Tennessee-Chattanooga Florida State California (Pa.) California Tennessee Michigan Tech	Winston-Salem, N.C. Mineola, N.Y. Dublin, Ga. Asheville, N.C. Little Rock, Ark. Napoleonville, La. Pinetown, N.C. Fremont, Ohio Huber Heights, Ohio Oakley, Calif. Florence, S.C. Chattanooga, Tenn. Fort Lauderdale, Fla. New Haven, Conn. Elk Grove, Calif. Hampton, Ga. Green Bay, Wis.
64 93 34 84 38 98 21 99 Practice S 19 48 9 77 23 10 69 97 Injured Re 32 55	Taylor, Ryan . Van Roten, Greg . Walden, Erik . White, Johnny . Williams, D.J . Williams, Tramon . Wilson, C.J . Woodson, Charles . Worthy, Jerel . Squad . Borel, Diondre . Bostick, Brandon . Coleman, B.J . Datko, Andrew . Nixon, James . Ross, Jeremy . Scott, Chris . Vanderlin, Drew . Beserve . Benson, Cedric (Designated for Return) . Bishop, Desmond .	RBTEGRBTECBDEDEDETECBTECBTECBTECBTETECBTECBTTECBTTECBTTE	6-2 6-3 6-3 6-2 5-10 6-2 5-11 6-3 6-1 6-2 6-0 6-3 6-6 6-0 6-0 6-5 6-3 5-11 6-2	254 303 250 210 245 191 300 202 304 199 245 231 315 180 215 332 288	11/16/87 2/26/90 8/21/85 2/3/88 9/10/88 3/16/83 3/30/87 10/7/76 4/28/90 12/12/88 5/3/89 9/16/88 8/15/90 2/2/88 3/16/88 8/4/87 2/4/88	2 R 5 2 2 6 3 15 R 1 R R R R R R R R	North Carolina Pennsylvania Middle Tennessee State North Carolina Arkansas Louisiana Tech East Carolina Michigan Michigan State Utah State Newberry Tennessee-Chattanooga Florida State California (Pa.) California Tennessee Michigan Tech	Winston-Salem, N.C. Mineola, N.Y. Dublin, Ga. Asheville, N.C. Little Rock, Ark. Napoleonville, La. Pinetown, N.C. Fremont, Ohio Huber Heights, Ohio Oakley, Calif. Florence, S.C. Chattanooga, Tenn. Fort Lauderdale, Ha. New Haven, Conn. Elk Grove, Calif. Hampton, Ga. Green Bay, Wis. Oct. 10 (foot) Aug. 27 (hamstring)
64 93 34 84 38 98 21 99 Practice S 19 48 9 77 23 10 69 97 Injured Re 32 55 67	Taylor, Ryan . Van Roten, Greg . Walden, Erik . White, Johnny . Williams, D.J . Williams, Tramon . Wilson, C.J . Woodson, Charles . Worthy, Jerel . Squad . Borel, Diondre . Bostick, Brandon . Coleman, B.J . Datko, Andrew . Nixon, James . Ross, Jeremy . Scott, Chris . Vanderlin, Drew . Beserve . Benson, Cedric (Designated for Return) . Bishop, Desmond . Jones, Johnny .	RBTEGRBTEGTECBDEDEDETEQBTEQBTTEQBTTEQBTTEQBTTEQBTTEQBTDET	6-2 6-3 6-3 6-2 5-10 6-2 5-11 6-3 6-1 6-2 6-0 6-3 6-6 6-0 6-0 6-5 6-3 5-11 6-2	254 303 250 210 245 191 300 202 304 199 245 231 315 180 215 332 288	11/16/87 2/26/90 8/21/85 2/3/88 9/10/88 3/16/83 3/30/87 10/7/76 4/28/90 12/12/88 5/3/89 9/16/88 8/15/90 2/2/88 3/16/88 8/4/87 2/4/88 12/28/82 7/24/84 10/19/88	2 R 5 2 2 6 3 15 R 1 R R R R R R R	North Carolina Pennsylvania Middle Tennessee State North Carolina Arkansas Louisiana Tech East Carolina Michigan Michigan State Utah State Newberry Tennessee-Chattanooga Florida State California (Pa.) California Tennessee Michigan Tech	Winston-Salem, N.C. Mineola, N.Y. Dublin, Ga. Asheville, N.C. Little Rock, Ark. Napoleonville, La. Pinetown, N.C. Fremont, Ohio Huber Heights, Ohio Oakley, Calif. Florence, S.C. Chattanooga, Tenn. Fort Lauderdale, Fla. New Haven, Conn. Elk Grove, Calif. Hampton, Ga. Green Bay, Wis. Oct. 10 (foot) Aug. 27 (hamstring) Aug. 27 (knee)
64 93 34 84 38 98 21 99 Practice S 19 48 9 77 23 10 69 97 Injured Re 32 55 67 33	Taylor, Ryan . Van Roten, Greg . Walden, Erik . White, Johnny . Williams, D. J . Williams, Tramon . Wilson, C.J Woodson, Charles . Worthy, Jerel . Squad . Borel, Diondre . Bostick, Brandon . Coleman, B.J . Datko, Andrew . Nixon, James . Ross, Jeremy . Scott, Chris . Vanderlin, Drew . Besson, Cedric (Designated for Return) . Bishop, Desmond . Jones, Johnny . Saine, Brandon .	RBTEGRBTEGTEDEDEDETEQBTEQBTTEQBTTEQBTTEQBTTCBTCBTCBTDET	6-2 6-3 6-3 6-2 5-10 6-2 5-11 6-3 6-1 6-2 6-0 6-3 6-3 6-6 6-0 6-5 6-3 5-11 6-2	254 303 250 210 245 191 300 202 304 199 245 231 315 180 215 332 288 227 238 321 220	11/16/87 2/26/90 8/21/85 2/3/88 9/10/88 3/16/83 3/30/87 10/7/76 4/28/90 12/12/88 5/3/89 9/16/88 8/15/90 2/2/88 3/16/88 8/4/87 2/4/88 12/28/82 7/24/84 10/19/88 12/14/88	2 R 5 2 2 6 3 15 R 1 R R R R R R 1 2 R	North Carolina Pennsylvania Middle Tennessee State North Carolina Arkansas Louisiana Tech East Carolina Michigan Michigan State Utah State Newberry Tennessee-Chattanooga Florida State California (Pa.) California Tennessee Michigan Tech	Winston-Salem, N.C. Mineola, N.Y. Dublin, Ga. Asheville, N.C. Little Rock, Ark, Napoleonville, La. Pinetown, N.C. Fremont, Ohio Huber Heights, Ohio Oakley, Calif. Florence, S.C. Chattanooga, Tenn. Fort Lauderdale, Fla. New Haven, Conn. Elk Grove, Calif. Hampton, Ga. Green Bay, Wis. Oct. 10 (foot) Aug. 27 (hamstring) Aug. 27 (knee) Oct. 15 (knee)
64 93 34 84 38 98 21 99 Practice S 19 48 9 77 23 10 69 97 Injured Re 32 55 67	Taylor, Ryan . Van Roten, Greg . Walden, Erik . White, Johnny . Williams, D.J . Williams, Tramon . Wilson, C.J . Woodson, Charles . Worthy, Jerel . Squad . Borel, Diondre . Bostick, Brandon . Coleman, B.J . Datko, Andrew . Nixon, James . Ross, Jeremy . Scott, Chris . Vanderlin, Drew . Beserve . Benson, Cedric (Designated for Return) . Bishop, Desmond . Jones, Johnny .	RBTEGRBTEGTEDEDEDETEQBTEQBTTEQBTTEQBTTEQBTTCBTCBTCBTDET	6-2 6-3 6-3 6-2 5-10 6-2 5-11 6-3 6-1 6-2 6-0 6-3 6-6 6-0 6-0 6-5 6-3 5-11 6-2	254 303 250 210 245 191 300 202 304 199 245 231 315 180 215 332 288	11/16/87 2/26/90 8/21/85 2/3/88 9/10/88 3/16/83 3/30/87 10/7/76 4/28/90 12/12/88 5/3/89 9/16/88 8/15/90 2/2/88 3/16/88 8/4/87 2/4/88 12/28/82 7/24/84 10/19/88	2 R 5 2 2 6 3 15 R 1 R R R R R R R	North Carolina Pennsylvania Middle Tennessee State North Carolina Arkansas Louisiana Tech East Carolina Michigan Michigan State Utah State Newberry Tennessee-Chattanooga Florida State California (Pa.) California Tennessee Michigan Tech	Winston-Salem, N.C. Mineola, N.Y. Dublin, Ga. Asheville, N.C. Little Rock, Ark. Napoleonville, La. Pinetown, N.C. Fremont, Ohio Huber Heights, Ohio Oakley, Calif. Florence, S.C. Chattanooga, Tenn. Fort Lauderdale, Fla. New Haven, Conn. Elk Grove, Calif. Hampton, Ga. Green Bay, Wis. Oct. 10 (foot) Aug. 27 (hamstring) Aug. 27 (knee)
64 93 34 84 38 98 21 99 Practice S 19 48 9 77 23 10 69 97 Injured Re 32 55 67 33 51	Taylor, Ryan Van Roten, Greg Walden, Erik White, Johnny Williams, D.J Williams, Tramon Wison, C.J Woodson, Charles Worthy, Jerel Squad Borel, Diondre Bostick, Brandon Coleman, B.J Datko, Andrew Nixon, James Ross, Jeremy Scott, Chris Vanderlin, Drew Besson, Cedric (Designated for Return) Bishop, Desmond Jones, Johnny Saine, Brandon Smith, D.J	RBTEGRBTEGTEDEDEDETEQBTEQBTTEQBTTEQBTTEQBTTCBTCBTCBTDET	6-2 6-3 6-3 6-2 5-10 6-2 5-11 6-3 6-1 6-2 6-0 6-3 6-3 6-6 6-0 6-5 6-3 5-11 6-2	254 303 250 210 245 191 300 202 304 199 245 231 315 180 215 332 288 227 238 321 220	11/16/87 2/26/90 8/21/85 2/3/88 9/10/88 3/16/83 3/30/87 10/7/76 4/28/90 12/12/88 5/3/89 9/16/88 8/15/90 2/2/88 3/16/88 8/4/87 2/4/88 12/28/82 7/24/84 10/19/88 12/14/88	2 R 5 2 2 6 3 15 R 1 R R R R R R 1 2 R	North Carolina Pennsylvania Middle Tennessee State North Carolina Arkansas Louisiana Tech East Carolina Michigan Michigan State Utah State Newberry Tennessee-Chattanooga Florida State California (Pa.) California Tennessee Michigan Tech	Winston-Salem, N.C. Mineola, N.Y. Dublin, Ga. Asheville, N.C. Little Rock, Ark, Napoleonville, La. Pinetown, N.C. Fremont, Ohio Huber Heights, Ohio Oakley, Calif. Florence, S.C. Chattanooga, Tenn. Fort Lauderdale, Fla. New Haven, Conn. Elk Grove, Calif. Hampton, Ga. Green Bay, Wis. Oct. 10 (foot) Aug. 27 (hamstring) Aug. 27 (knee) Oct. 15 (knee)
64 93 34 84 38 98 21 99 Practice S 19 48 9 77 23 10 69 97 Injured Re 32 55 67 33 51 Reserve/F	Taylor, Ryan Van Roten, Greg Walden, Erik White, Johnny Williams, D.J Williams, Tramon Wison, C.J Woodson, Charles Worthy, Jerel Squad Borel, Diondre Bostick, Brandon Coleman, B.J Datko, Andrew Nixon, James Ross, Jeremy Scott, Chris Vanderlin, Drew Beserve Benson, Cedric (Designated for Return) Bishop, Desmond Jones, Johnny Saine, Brandon Smith, D.J Physically Unable to Perform	RBTEGRBTEGTECBTEDEDBTEDBTE	6-2 6-3 6-3 6-2 5-10 6-2 5-11 6-3 6-1 6-2 6-0 6-3 6-6 6-0 6-0 6-5 6-3 5-11 6-2	254 303 250 210 245 191 300 202 304 199 245 231 315 180 215 332 288 227 238 321 220 239	11/16/87 2/26/90 8/21/85 2/3/88 9/10/88 3/16/83 3/30/87 10/7/76 4/28/90 12/12/88 5/3/89 9/16/88 8/15/90 2/2/88 3/16/88 8/4/87 2/4/88 12/28/82 7/24/84 10/19/88 12/14/88	2 R 5 2 2 6 3 15 R 1 R R R R R R R 1 2 R	North Carolina Pennsylvania Middle Tennessee State North Carolina Arkansas Louisiana Tech East Carolina Michigan Michigan State Utah State Newberry Tennessee-Chattanooga Florida State California (Pa.) California Tennessee Michigan Tech Texas California Marshall Ohio State Appalachian State	Winston-Salem, N.C. Mineola, N.Y. Dublin, Ga. Asheville, N.C. Little Rock, Ark. Napoleonville, La. Pinetown, N.C. Fremont, Ohio Huber Heights, Ohio Oakley, Calif. Florence, S.C. Chattanooga, Tenn. Fort Lauderdale, Fla. New Haven, Conn. Elk Grove, Calif. Hampton, Ga. Green Bay, Wis. Oct. 10 (foot) Aug. 27 (knee) Oct. 15 (knee) Oct. 17 (knee)
64 93 34 84 38 98 21 99 Practice S 19 48 9 77 23 10 69 97 Injured Re 32 55 67 33 51 Reserve/F 81	Taylor, Ryan Van Roten, Greg Walden, Erik White, Johnny Williams, D.J Williams, Tramon Wison, C.J Woodson, Charles Worthy, Jerel Squad Borel, Diondre Bostick, Brandon Coleman, B.J Datko, Andrew Nixon, James Ross, Jeremy Scott, Chris Vanderlin, Drew eserve Beson, Cedric (Designated for Return) Bishop, Desmond Jones, Johnny Saine, Brandon Smith, D.J Physically Unable to Perform Quarless, Andrew	RBTEGTEGTECBTEDBDETEQBTTEQBTTEQBTCBTCBTCBTCBTCBTCBTDETDETDET	6-2 6-3 6-3 6-2 5-10 6-2 5-11 6-3 6-1 6-2 6-0 6-3 6-6 6-0 6-0 6-5 6-3 5-11 6-2 6-4 5-11 6-2	254 303 250 210 245 191 300 202 304 199 245 231 315 180 215 332 288 227 238 321 220 239	11/16/87 2/26/90 8/21/85 2/3/88 9/10/88 3/16/83 3/30/87 10/7/76 4/28/90 12/12/88 5/3/89 9/16/88 8/15/90 2/2/88 3/16/88 8/4/87 2/4/88 12/28/82 7/24/84 10/19/88 12/14/88 2/24/89	2 R 5 2 2 6 3 15 R 1 R R R R R R R R 1 2 R 8 6 1 2 2 3 3	North Carolina Pennsylvania Middle Tennessee State North Carolina Arkansas Louislana Tech East Carolina Michigan Michigan State Utah State Newberry Tennessee-Chattanooga Florida State California (Pa.) California Tennessee Michigan Tech Texas California Marshall Ohio State Appalachian State	Winston-Salem, N.C. Mineola, N.Y. Dublin, Ga. Asheville, N.C. Little Rock, Ark. Napoleonville, La. Pinetown, N.C. Fremont, Ohio Huber Heights, Ohio Oakley, Calif. Florence, S.C. Chattanooga, Tenn. Fort Lauderdale, Fla. New Haven, Conn. Elk Grove, Calif. Hampton, Ga. Green Bay, Wis. Oct. 10 (foot) Aug. 27 (hamstring) Aug. 27 (knee) Oct. 15 (knee)
64 93 34 84 38 98 21 99 Practice S 19 48 9 77 23 10 69 97 Injured Re 32 55 67 33 51	Taylor, Ryan Van Roten, Greg Walden, Erik White, Johnny Williams, D.J Williams, Tramon Wison, C.J Woodson, Charles Worthy, Jerel Squad Borel, Diondre Bostick, Brandon Coleman, B.J Datko, Andrew Nixon, James Ross, Jeremy Scott, Chris Vanderlin, Drew Beserve Benson, Cedric (Designated for Return) Bishop, Desmond Jones, Johnny Saine, Brandon Smith, D.J Physically Unable to Perform	RBTEGTEGTECBTEDBDETEQBTTEQBTTEQBTCBTCBTCBTCBTCBTCBTDETDETDET	6-2 6-3 6-3 6-2 5-10 6-2 5-11 6-3 6-1 6-2 6-0 6-3 6-6 6-0 6-0 6-5 6-3 5-11 6-2	254 303 250 210 245 191 300 202 304 199 245 231 315 180 215 332 288 227 238 321 220 239	11/16/87 2/26/90 8/21/85 2/3/88 9/10/88 3/16/83 3/30/87 10/7/76 4/28/90 12/12/88 5/3/89 9/16/88 8/15/90 2/2/88 3/16/88 8/4/87 2/4/88 12/28/82 7/24/84 10/19/88 12/14/88	2 R 5 2 2 6 3 15 R 1 R R R R R R R 1 2 R	North Carolina Pennsylvania Middle Tennessee State North Carolina Arkansas Louisiana Tech East Carolina Michigan Michigan State Utah State Newberry Tennessee-Chattanooga Florida State California (Pa.) California Tennessee Michigan Tech Texas California Marshall Ohio State Appalachian State	Winston-Salem, N.C. Mineola, N.Y. Dublin, Ga. Asheville, N.C. Little Rock, Ark. Napoleonville, La. Pinetown, N.C. Fremont, Ohio Huber Heights, Ohio Oakley, Calif. Florence, S.C. Chattanooga, Tenn. Fort Lauderdale, Fla. New Haven, Conn. Elk Grove, Calif. Hampton, Ga. Green Bay, Wis. Oct. 10 (foot) Aug. 27 (knee) Oct. 15 (knee) Oct. 17 (knee)

THE DOPE SHEET

			-			-00	The second	the same of the same of	HOLD SHILTS
_	NUMERICAL POSTER	-	-			NFL		How	Reg. season
No	NUMERICAL ROSTER	Pos	Ht	Wt	Age	Exp	College	Acquired	GP/GS/DNP/IA
2	Mason Crosby	K	6-1	207	28	6	Colorado	D6c-07	7/0/0/0
6	Graham Harrell		6-2	215	27	1	Texas Tech	FA-10	2/0/5/0
8	Tim Masthay	P	6-1	200	25	3	Kentucky	FA-10	7/0/0/0
11	Jarrett Boykin	WR	6-2	218	22	R	Virginia Tech	FA-12	2/0/0/5
12	Aaron Rodgers	QB	6-2	225	28	8	California	D1-05	7/7/0/0
18	Randall Cobb	WR	5-10	192	22	2	Kentucky	D2-11	7/2/0/0
20	Alex Green	RB	6-0	225	24	2	Hawaii	D3-11	5/2/2/0
21	Charles Woodson		6-1	202	36	15	Michigan	UFA-06 (Oak)	7/7/0/0
22	Jerron McMillian	S	5-11	203	23	R	Maine	D4b-12	7/0/0/0
24	Jarrett Bush	CB	6-0	200	28	7	Utah State	W-06 (Car)	7/1/0/0
28	Sean Richardson	S	6-2	216	22	R	Vanderbilt	FA-12	1/0/0/6
29	Casey Hayward	CB	5-11	192	23	R	Vanderbilt	D2b-12	7/1/0/0
30	John Kuhn		6-0	250	30	7	Shippensburg	W-07 (Pitt)	7/1/0/0
31	Davon House	CB	6-1	195	23	2	New Mexico State	D4-11	1/0/0/6
34	Johnny White	RB	5-10	210	24	2	North Carolina	W-12 (Buf)	0/0/0/1
37	Sam Shields	CB	5-11	184	24	3	Miami	FA-10	6/5/0/1
38	Tramon Williams	CB	5-11	191	29	6	Louisiana Tech	FA-06	7/7/0/0
42	Morgan Burnett	S	6-1	209	23	3	Georgia Tech	D3-10	7/7/0/0
43	M.D. Jennings	S	6-0	195	24	2	Arkansas State	FA-11	7/1/0/0
44	James Starks	RB	6-2	218	26	3	Buffalo	D6-10	1/0/1/5
49	Robert François	LB	6-2	250	27	3	Boston College	FA-09	7/0/0/0
50	A.J. Hawk	LB	6-1	242	28	7	Ohio State	D1-06	7/7/0/0
52	Clay Matthews	LB	6-3	255	26	4	Southern California	D1b-09	7/7/0/0
53	Nick Perry	LB	6-3	265	22	R	Southern California	D1-12	6/5/0/1
54	Dezman Moses	LB	6-2	249	23	R	Tulane	FA-12	7/0/0/0
56	Terrell Manning	LB	6-2	237	22	R	North Carolina State	D5-12	2/0/0/5
57	Jamari Lattimore	LB	6-2	237	24	2	Middle Tennessee State	FA-11	5/0/0/2
59	Brad Jones	LB	6-3	242	26	4	Colorado	D7-09	7/1/0/0
61	Brett Goode	LS	6-1	255	27	5	Arkansas	FA-08	7/0/0/0
62	Evan Dietrich-Smith		6-2	308	26	3	Idaho State	FA-10	7/0/0/0
63	Jeff Saturday		6-2	295	37	14	North Carolina	UFA-12 (Ind)	7/7/0/0
64	Greg Van Roten	G	6-3	303	22	R	Pennsylvania	FA-12	0/0/0/2
67	Don Barclay		6-4	305	23	R	West Virginia	FA-12	7/0/0/0
70	T.J. Lang	G	6-4	318	25	4	Eastern Michigan	D4-09	7/7/0/0
71	Josh Sitton	G	6-3	318	26	5	Central Florida	D4b-08	7/7/0/0
74	Marshall Newhouse	Τ	6-4	319	24	3	Texas Christian	D5b-10	7/7/0/0
75	Bryan Bulaga	т	6-5	314	23	3	lowa	D1-10	7/7/0/0
76	Mike Daniels	DE	6-0	294	23	R	lowa	D4a-12	5/0/0/2
79	Ryan Pickett	DT	6-2	338	33	12	Ohio State	UFA-06 (StL)	7/7/0/0
80	Donald Driver	WR	6-0	194	37	14	Alcorn State	D7b-99	7/0/0/0
82	Ryan Taylor.	TE	6-3	254	24	2	North Carolina	D7a-11	7/0/0/0
83	Tom Crabtree	TE	6-4	245	26	3	Miami (Ohio)	FA-09	6/4/0/1
84	D.J. Williams.	TE	6-2	245	24	2	Arkansas	D5-11	5/1/0/2
85	Grea Jennings.		5-11	198	29	7	Western Michigan	D2b-06	3/2/0/4
87				0.17	27	7		D2a-08	7/5/0/0
88	Jermichael Finley		6-3 6-5	21 <i>7</i> 247	25	5	Kansas State Texas	D3-08	7/6/0/0
89	James Jones.		6-1	208	28	6	San Jose State	D3a-07	7/7/0/0
						4		D1a-09	
90	B.J. Raji		6-2	337	26	5	Boston College		5/5/0/2
93		LB	6-2	250	27		Middle Tennessee State	FA-10	6/2/0/0
96	Mike Neal		6-3	294	25	3	Purdue	D2-10	3/0/0/0
98	C.J. Wilson		6-3	300	25	3	East Carolina	D7-10	6/6/0/1
99	Jerel Worthy	DE	6-2	304	22	R	Michigan State	D2a-12	7/3/0/0
_									
Practice :							_		
9	B.J. Coleman.		6-3	231	24	<u>R</u>	Tennessee-Chattanooga	D7b-12	0/0/0/0
10	Jeremy Ross		6-0	215	24	1	California	FA-12	0/0/0/0
19	Diondre Borel	WR	6-0	199	23	1	Utah State	FA-11	0/0/0/0
23	James Nixon		6-0	180	23	R	California (Pa.)	FA-12	0/0/0/0
48	Brandon Bostick		6-3	245	23	R	Newberry	FA-12	0/0/0/0
69	Chris Scott		6-5	332	25	2	Tennessee	FA-12	0/0/0/0
77	Andrew Datko		6-6	315	22	R	Florida State	D7a-12	0/0/0/0
97	Drew Vanderlin	DE	6-3	288	24	R	Michigan Tech	FA-12	0/0/0/0
Injured R									
32	Cedric Benson (Designated for Return)	RB	5-11	227	29	8	Texas	FA-12	5/5/0/0
33	Brandon Saine		5-11	220	23	2	Ohio State	FA-11	6/0/0/0
51	D.J. Smith	LB	5-11	239	23	2	Appalachian State	D6b-11	6/6/0/0
55	Desmond Bishop	LB	6-2	238	28	6	California	D6b-07	0/0/0/0
67	Johnny Jones	DE	6-4	321	24	1	Marshall	FA-11	0/0/0/0
Reserve/	Physically Unable to Perform								
58	Frank Zombo	LB	6-3	254	25	3	Central Michigan	FA-10	0/0/0/0
78	Derek Sherrod	T	6-6	321	23	2	Mississippi State	D1-11	0/0/0/0
81	Andrew Quarless	TE	6-4	252	24	3	Penn State	D5a-10	0/0/0/0

THE DOPE SHEET

ROSTER BY POSITION

QUARTERBACK (2)

Graham Harrell Aaron Rodgers

FULLBACK (1)

John Kuhn

RUNNING BACK (3)

Alex Green
James Starks
Johnny White

WIDE RECEIVER (6)

Jarrett Boykin
Randall Cobb
Donald Driver
Greg Jennings
James Jones
Jordy Nelson

TIGHT END (4)

Tom Crabtree
Jermichael Finley
Ryan Taylor
D.J. Williams

OFFENSIVE LINE (8)

<u>Don Barclay</u> Bryan Bulaga Evan Dietrich-Smith T.J. Lang

Marshall Newhouse

Jeff Saturday
Josh Sitton
Greg Van Roten

DEFENSIVE LINE (6)

Mike Daniels
Mike Neal
Ryan Pickett
B.J. Raji
C.J. Wilson
Jerel Worthy

LINEBACKER (9)

Robert Francois
A.J. Hawk
Brad Jones
Jamari Lattimore
Terrell Manning
Clay Matthews
Dezman Moses

Nick Perry
Erik Walden

CORNERBACK (5)

Jarrett Bush

<u>Casey Hayward</u>

Davon House

Sam Shields

Tramon Williams

SAFETY (5)

Morgan Burnett
M.D. Jennings
Jerron McMillian
Sean Richardson

Charles Woodson (also CB)

SPECIALIST (3)

Mason Crosby Brett Goode Tim Masthay

Rookies and first-year players are underlined

PRONUNCIATION GUIDE

PLAYERSDon BarclayBAR-clayBryan BulagaBuh-LAH-gahRobert FrancoisFran-swahBrett GoodeGEWDGraham HarrellHair-uhlJohn KuhnKOONTim MasthayMASS-tayJerron McMillianJuh-ron Mick-mill-inRyan PickettPICK-ettAndrew QuarlessQUAR-lissB.J. RajiRah-jeeDerek SherrodSher-ROD

Josh SittonSitt-enGreg Van RotenVan RO-tenTramon WilliamsTrah-mahnJerel WorthyJuh-rel

COACHES

James CampenKamp-enTom ClementsKlemm-intsJerry FontenotFon-tin-ohBen McAdooMack-ah-dooShawn SlocumSlow-kummMike TrgovacTer-guh-vac

TEAM STATISTICS/STARTERS

OFI	EI	NSE	Ξ					Fir	st D	owns	s	Third	Fourth	To	tal Off	ense	Net	Rushi	ng	Net Passing			QB	Punts	Punts	Pen	Fumbles	2-pt	
Date/0			_ 1	2	3	4	ОТ	Tot	Ru	Pa	Pe	Downs	Downs	PI	Yds	Avg	Att	Yds	ΤĎ	Att-Com-Int	Yds	TD	Sacked	No/Avg	NetAvg	No/Yds	No-Lost	Conv	Poss
9/9		SF	0	7	0	15	0	21	2	16	3	6-13	0-1	61	324	5.3	14	45	0	44-30-1	279	2	3	6/48.2	41.5	10/77	1-0	1-1	27:00
9/13		Chi	0	13	0	10	0	19	6	11	2	4-14	1-1	66	321	4.9	28	106	0	33-23-1	215	2	5	5/47.6	42.0	4/54	2-1	0-0	32:11
9/24	at	Sea	0	0	6	6	0	22	6	11	5	7-15	0-0	68	268	3.9	21	84	1	39-26-0	184	0	8	6/44.5	43.7	10/127	2-0	0-1	33:39
9/30		NO	7	14	0	7	0	30	5	21	4	4-8	1-1	66	421	6.4	25	102	0	41-31-1	319	4	0	2/41.0	39.0	7/43	1-1	0-0	24:32
10/7	at	Ind	7	14	0	6	0	21	6	11	4	4-13	0-0	61	356	5.8	24	149	1	32-20-1	207	3	5	7/45.1	43.3	9/89	0-0	0-1	24:44
10/14	at	Hou	14	7	7	14	0	25	5	16	4	5-14	0-1	70	427	6.1	31	99	0	37-24-0	328	6	2	5/34.2	30.4	4/51	0-0	0-0	27:59
10/21	at	StL	10	0	7	13	0	22	2	18	2	9-15	0-0	66	402	6.1	26	70	0	37-30-0	332	3	3	3/38.7	38.7	3/30	0-0	0-0	32:58
10/28		Jax																											
11/4		Ari																											
11/18	at	Det																											
11/25	at	NYG																											
12/2		Min																											
12/9		Det																											
12/16	at	Chi																											
12/23		Ten																											
12/30	at	Min																											
SEAS	SON		38	55	20	71	0	160	32	104	24	39-92	2-4	458	2519	5.5	169	655	2	263-184-4	1864	20	26	34/43.5	40.3	47/471	6-2	1-3	29:43

DEF	EI	NSE	Ξ					Fir	st D	owns	6	Third	Fourth	Tota	I Offe	nse	Net	Rushi	ng	Net Passing			QB	Punts	Punts	Pen	Fumbles	2-pt	
Date/0	Орр		_ 1	2	3	4	ОТ	Tot	Ru	Pa	Pe	Downs	Downs	PI	Yds	Avg	Att	Yds	ΤĎ	Att-Com-Int	Yds	TD	Sacked	No/Avg	NetAvg	No/Yds	No-Lost	Conv	Poss
9/9		SF	3	13	7	7	0	22	6	13	3	2-9	0-0	62	377	6.1	32	186	1	26-20-0	191	2	4	5/51.2	35.2	8/66	1-0	0-0	33:00
9/13		Chi	0	0	3	7	0	11	3	7	1	5-15	1-2	57	168	2.9	23	94	0	27-11-4	74	1	7	6/46.8	40.8	8/65	0-0	0-0	27:49
9/24	at	Sea	0	7	0	7	0	14	6	4	4	2-11	2-3	51	238	4.7	29	127	0	21-10-0	111	2	1	6/51.5	49.5	14/118	0-0	0-0	26:21
9/30		NO	7	7	10	3	0	25	1	23	1	9-17	1-1	75	474	6.3	19	45	0	54-35-0	429	3	2	3/36.0	36.0	10/72	0-0	0-0	30:28
10/7	at	Ind	0	3	16	11	0	28	8	16	4	8-20	0-1	89	464	5.2	30	119	1	55-31-1	345	2	4	5/44.6	40.8	9/100	1-0	1-2	35:16
10/14	at	Hou	0	10	7	7	0	23	6	16	1	5-12	0-0	69	321	4.7	28	90	2	38-22-3	231	0	3	4/51.5	45.8	7/69	1-0	0-0	32:01
10/21	at	StL	3	3	0	14	0	19	7	11	1	4-11	1-3	59	354	6.0	22	108	1	34-21-1	246	1	3	2/49.5	42.0	6/30	1-0	0-0	27:02
10/28		Jax																											
11/4		Ari																											
11/18	at	Det																											
11/25	at	NYG																											
12/2		Min																											
12/9		Det																											
12/16	at	Chi																											
12/23		Ten																											
12/30	at	Min																											
SEAS	SON		13	43	43	56	0	142	37	90	15	35-95	5-10	462	2396	5.2	183	769	5	255-150-9	1627	11	24	31/47.8	41.8	62/520	4-0	1-2	30:17

OFFEN	ICIVE.	CTAD	LEDC
OFFEI	101VE	SIAN	IENO

			Split End	3rd WR	<u>TE</u>	<u>LT</u>	<u>LG</u>	<u>C</u>	RG	<u>RT</u>	2nd TE	<u>Flanker</u>	<u>QB</u>	<u>RB</u>	FB	3rd TE
9/9		SF	G.Jennings	J.Jones	J.Finley	M.Newhouse	T.Lang	J.Saturday	J.Sitton	B.Bulaga		J.Nelson	A.Rodgers	C.Benson		
9/13		Chi	J.Jones		J.Finley	M.Newhouse	T.Lang	J.Saturday	J.Sitton	B.Bulaga	T.Crabtree	J.Nelson	A.Rodgers	C.Benson		
9/24	at	Sea	G.Jennings	J.Jones	J.Finley	M.Newhouse	T.Lang	J.Saturday	J.Sitton	B.Bulaga		J.Nelson	A.Rodgers	C.Benson		
9/30		NO	J.Jones		J.Finley	M.Newhouse	T.Lang	J.Saturday	J.Sitton	B.Bulaga	T.Crabtree		A.Rodgers	C.Benson	J.Kuhn	
10/7	at	Ind	J.Jones		J.Finley	M.Newhouse	T.Lang	J.Saturday	J.Sitton	B.Bulaga	T.Crabtree		A.Rodgers	C.Benson		D.Williams
10/14	at	Hou	J.Jones	R.Cobb	T.Crabtree	M.Newhouse	T.Lang	J.Saturday	J.Sitton	B.Bulaga		J.Nelson	A.Rodgers	A.Green		
10/21	at	StL	J.Jones	R.Cobb	J.Finley	M.Newhouse	T.Lang	J.Saturday	J.Sitton	B.Bulaga		J.Nelson	A.Rodgers	A.Green		
10/28		Jax														
11/4		Ari														
11/18	at	Det														
11/25	at	NYG														

12/9 Det 12/16 at Chi 12/23 Ten 12/30 at Min

12/2

DEFENSIVE STARTERS

Min

		LDE	NT	RDE	LOLB	BLB	MLB	ROLB	3rd CB	LCB	RCB	SS	FS	3rd S
	SF	R.Pickett	B.Raji	C.Wilson	N.Perry	A.Hawk	D.Smith	C.Matthews		T.Williams	J.Bush	C.Woodson	M.Burnett	
	Chi	R.Pickett	B.Raji	J.Worthy	N.Perry	A.Hawk	D.Smith	C.Matthews		T.Williams	S.Shields	C.Woodson	M.Burnett	
at	Sea	R.Pickett	B.Raji	C.Wilson	N.Perry	A.Hawk	D.Smith	C.Matthews		T.Williams	S.Shields	C.Woodson	M.Burnett	
	NO	R.Pickett	B.Raji	C.Wilson	N.Perry	A.Hawk	D.Smith	C.Matthews		T.Williams	S.Shields	C.Woodson	M.Burnett	
at	Ind	R.Pickett	B.Raji	C.Wilson	E.Walden	A.Hawk	D.Smith	C.Matthews		T.Williams	S.Shields	C.Woodson	M.Burnett	
at	Hou	J.Worthy	R.Pickett	C.Wilson	N.Perry	A.Hawk	D.Smith	C.Matthews		T.Williams	S.Shields	C.Woodson	M.Burnett	
at	StL		R.Pickett	C.Wilson	E.Walden	A.Hawk	B.Jones	C.Matthews		T.Williams	C.Hayward	C.Woodson	M.Burnett	M.Jennings
	Jax													
	at at at	SF Chi at Sea NO at Ind at Hou at StL	SF R.Pickett Chi R.Pickett at Sea R.Pickett NO R.Pickett at Ind R.Pickett at Hou J.Worthy at StL	LDE NT SF R.Pickett B.Raji Chi R.Pickett B.Raji at Sea R.Pickett B.Raji NO R.Pickett B.Raji at Ind R.Pickett B.Raji at Hou J.Worthy R.Pickett at StL R.Pickett	LDE NT RDE SF R.Pickett B.Raji C.Wilson Chi R.Pickett B.Raji J.Worthy at Sea R.Pickett B.Raji C.Wilson at Ind R.Pickett B.Raji C.Wilson at Hou J.Worthy R.Pickett C.Wilson at StL R.Pickett C.Wilson	LDE NT RDE LOLB SF R.Pickett B.Raji C.Wilson N.Perry Chi R.Pickett B.Raji J.Worthy N.Perry at Sea R.Pickett B.Raji C.Wilson N.Perry at Ind R.Pickett B.Raji C.Wilson E.Walden at Hou J.Worthy R.Pickett C.Wilson N.Perry at StL R.Pickett C.Wilson E.Walden	SF R.Pickett B.Raji C.Wilson N.Perry A.Hawk Chi R.Pickett B.Raji J.Worthy N.Perry A.Hawk at Sea R.Pickett B.Raji C.Wilson N.Perry A.Hawk NO R.Pickett B.Raji C.Wilson N.Perry A.Hawk at Ind R.Pickett B.Raji C.Wilson E.Walden A.Hawk at Hou J.Worthy R.Pickett C.Wilson N.Perry A.Hawk at StL R.Pickett C.Wilson E.Walden A.Hawk at StL	LDENTRDELOLBBLBMLBSFR.PickettB.RajiC.WilsonN.PerryA.HawkD.SmithChiR.PickettB.RajiJ.WorthyN.PerryA.HawkD.SmithatSeaR.PickettB.RajiC.WilsonN.PerryA.HawkD.SmithNOR.PickettB.RajiC.WilsonN.PerryA.HawkD.SmithatIndR.PickettB.RajiC.WilsonE.WaldenA.HawkD.SmithatHouJ.WorthyR.PickettC.WilsonN.PerryA.HawkD.SmithatStLR.PickettC.WilsonE.WaldenA.HawkB.Jones	SF R.Pickett B.Raji C.Wilson N.Perry A.Hawk D.Smith C.Matthews Chi R.Pickett B.Raji J.Worthy N.Perry A.Hawk D.Smith C.Matthews at Sea R.Pickett B.Raji C.Wilson N.Perry A.Hawk D.Smith C.Matthews NO R.Pickett B.Raji C.Wilson N.Perry A.Hawk D.Smith C.Matthews at Ind R.Pickett B.Raji C.Wilson N.Perry A.Hawk D.Smith C.Matthews at Ind R.Pickett B.Raji C.Wilson E.Walden A.Hawk D.Smith C.Matthews at Hou J.Worthy R.Pickett C.Wilson N.Perry A.Hawk D.Smith C.Matthews at StL R.Pickett C.Wilson E.Walden A.Hawk B.Jones C.Matthews	LDE NT RDE LOLB BLB MLB ROLB 3rd CB SF R.Pickett B.Raji C.Wilson N.Perry A.Hawk D.Smith C.Matthews Chi R.Pickett B.Raji J.Worthy N.Perry A.Hawk D.Smith C.Matthews A.Hawk D.Smith C.Matthews D.Smith D.Smith C.Matthews A.Hawk B.Jones C.Matthews	LDE NT RDE LOLB BLB MLB ROLB 3rd CB LCB SF R.Pickett B.Raji C.Wilson N.Perry A.Hawk D.Smith C.Matthews T.Williams at Sea R.Pickett B.Raji C.Wilson N.Perry A.Hawk D.Smith C.Matthews T.Williams no R.Pickett B.Raji C.Wilson N.Perry A.Hawk D.Smith C.Matthews T.Williams at Ind R.Pickett B.Raji C.Wilson R.Walden A.Hawk D.Smith C.Matthews T.Williams at Hou J.Worthy R.Pickett C.Wilson N.Perry A.Hawk D.Smith C.Matthews T.Williams at StL R.Pickett C.Wilson R.Perry A.Hawk D.Smith C.Matthews T.Williams	LDE NT RDE LOLB BLB MLB ROLB 3rd CB LCB RCB SF R.Pickett B.Raji C.Wilson N.Perry A.Hawk D.Smith C.Matthews T.Williams J.Bush At Sea R.Pickett B.Raji C.Wilson N.Perry A.Hawk D.Smith C.Matthews T.Williams S.Shields At Ind R.Pickett B.Raji C.Wilson N.Perry A.Hawk D.Smith C.Matthews T.Williams S.Shields At Ind R.Pickett B.Raji C.Wilson R.Perry A.Hawk D.Smith C.Matthews T.Williams S.Shields At Hou J.Worthy R.Pickett C.Wilson N.Perry A.Hawk D.Smith C.Matthews T.Williams S.Shields At Hou J.Worthy R.Pickett C.Wilson N.Perry A.Hawk D.Smith C.Matthews T.Williams S.Shields At Hou J.Worthy R.Pickett C.Wilson N.Perry A.H	LDE NT RDE LOLB BLB MLB ROLB 3rd CB LCB RCB SS SF R.Pickett B.Raji C.Wilson N.Perry A.Hawk D.Smith C.Matthews T.Williams S.Shields C.Woodson At Sea R.Pickett B.Raji C.Wilson N.Perry A.Hawk D.Smith C.Matthews T.Williams S.Shields C.Woodson At Ind R.Pickett B.Raji C.Wilson N.Perry A.Hawk D.Smith C.Matthews T.Williams S.Shields C.Woodson At Ind R.Pickett B.Raji C.Wilson A.Hawk D.Smith C.Matthews T.Williams S.Shields C.Woodson At Hou J.Worthy R.Pickett C.Wilson N.Perry A.Hawk D.Smith C.Matthews T.Williams S.Shields C.Woodson At Hou J.Worthy R.Pickett C.Wilson N.Perry A.Hawk D.Smith C.Matthews T.Williams S.Shields C.Woodson	LDENTRDELOLBBLBMLBROLB3rd CBLCBRCBSSFSSFR.PickettB.RajiC.WilsonN.PerryA.HawkD.SmithC.MatthewsT.WilliamsJ.BushC.WoodsonM.BurnettChiR.PickettB.RajiJ.WorthyN.PerryA.HawkD.SmithC.MatthewsT.WilliamsS.ShieldsC.WoodsonM.BurnettA. HawkD.SmithC.MatthewsT.WilliamsS.ShieldsC.WoodsonM.BurnettB. RajiC.WilsonN.PerryA.HawkD.SmithC.MatthewsT.WilliamsS.ShieldsC.WoodsonM.BurnettB. HouJ.WorthyR.PickettC.WilsonN.PerryA.HawkD.SmithC.MatthewsT.WilliamsS.ShieldsC.WoodsonM.BurnettB. HouJ.WorthyR.PickettC.WilsonN.PerryA.HawkD.SmithC.MatthewsT.WilliamsS.ShieldsC.WoodsonM.BurnettB. ShieldsC.WilsonR.PickettC.WilsonB.JonesC.MatthewsT.WilliamsC.HaywardC.WoodsonM.Burnett

11/18 at Det 11/25 at NYG 12/2 Min 12/9 Det

11/4

12/16 at Chi 12/23 Ten 12/30 at Min

INDIVIDUAL STATISTICS, OFFENSE

RUSHING						: J.	Starks	3		:	J.K	uhn			:	J.Wł	nite			:	A.R	odge	ers					
	No Y	ds Avq	Lq	TD :	No	Yds	Avq	Lq	TD No	Yds	Avg	Lq	TD :	No	Yds	Avq	Lq	TD:	No '	Yds	Avq	Lq T	D:	No	Yds	Avq	Lq ·	ΓD
9/9 SF	9 -	8 2.0	4	0:			Not Pla		-:-		nactive)	_	—:	0	0	0.0	0	0:			ith Tea		-:	5	27	5.4	9	0
9/13 Chi	20	31 4.1	11	0 :	2	` 2	1.0	2	0 :	(lr	nactive)		:	2	1	0.5	1	0 :	į (Not W	ith Tea	m)	:	3	-6	-2.0	-2	0
9/24 at Sea	17	15 2.6	9	1 :		(Did I	Not Pla	ay)	•	l)	nactive)		:	1	2	2.0	2	0 :	Ì	Not W	ith Tea	m)	:	2	17	8.5	16	0
9/30 NO	18	34 4.7	9	0 :	0	0	0.0	0	0 :	l)	nactive)		:	1	5	5.0	5	0 :	Ì	Not W	ith Tea	m)	:	5	13	2.6	10	0
10/7 at Ind	7 2	20 2.9	9	0 :	10	63	6.3	41	0 :	(lr	nactive)		:	2	9	4.5	7	1 :	į (Not W	ith Tea	m)	:	5	57	11.4	19	0
10/14 at Hou	(Injure	d Reserv	re - D	FR) :	22	65	3.0	10	0: 5	11	2.2	4	0:	2	6	3.0	5	0:	Ì	Not W	ith Tea	m)	:	2	17	8.5	15	0
10/21 at StL	(Injure	d Reserv	re - D	FR)	20	35	1.8	15	0 :	(Did	Not Pla	ıy)	:	3	16	5.3	9	0 :		(Ina	active)		:	2	0	0.0	1	0
10/28 Jax									•				:					:		•	-		:					
11/4 Ari									:				:					:					:					
11/18 at Det				:					:				:					:					:					
11/25 at NYG				:					:				:					:					:					
12/2 Min				:					:				:					:					:					
12/9 Det				:					:				:					:					:					
12/16 at Chi									:				:					:					:					
12/23 Ten				:					:				:					:					:					
12/30 at Min																												
SEASON	71 2	18 3.5	11	1 :	54	165	3.1	41	0: 5	11	2.2	4	0 :	11	39	3.5	9	1:	0	0	0.0	0	0 :	24	125	5.2	19	0
CAREER	1600 60	17 3.8	46	32	57	176	3.1	41	0 167	690	4.1	40	1	143	444	3.1	18	11	20	72	3.6	13	0 : ∶	273	1308	4.8	35	16

ADDITIONAL RUSHING: R.Cobb 1-28 vs. Chi (Sept. 13), 1-20 at Sea (Sept. 24), 1-19 at StL (Oct. 21); G.Harrell 1-0 vs. NO (Sept. 30)

PASSING	A.R	odgers								G.H	arrell							
	<u>Att</u>	Com	Pct	Yds	Sk/Yd	TD	Lg	<u>Int</u>	Rtng	Att	Com	Pct	<u>Yds</u>	Sk/Yd	TD	Lg	<u>Int</u>	Rtng
9/9 SF	44	30	68.2	303	3/24	2	49	1	93.3				(Di	d Not Play)				
9/13 Chi	32	22	68.8	219	5/31	1	26t	1	85.3				(Di	d Not Play)				
9/24 at Sea	39	26	66.7	223	8/39	0	31	0	81.5				(Di	d Not Play)				
9/30 NO	41	31	75.6	319	0/0	4	20	1	119.9	0	0	0.0	0 `	0/0	0	0	0	-
10/7 at Ind	32	20	62.5	235	5/28	3	31t	1	103.0				(Di	d Not Play)				
10/14 at Hou	37	24	64.9	338	2/10	6	48t	0	133.8	0	0	0.0	0	0/0	0	0	0	-
10/21 at StL	37	30	81.1	342	3/10	3	52	0	132.2				(Di	d Not Play)				
10/28 Jax																		
11/4 Ari																		
11/18 at Det																		
11/25 at NYG																		
12/2 Min																		
12/9 Det																		
12/16 at Chi																		
12/23 Ten																		
12/30 at Min																		
SEASON	262	183	69.8	1979	26/142	19	52	4	109.6	0	0	0.0	0	0/0	0	0	0	-
CAREER	2375	1564	65.9	19345 1	86/1161	151	93t	42	104.7	0	0	0.0	0	0/0	0	0	0	

ADDITIONAL PASSING: T.Masthay 1-1-0, 27 yards, 1 TD vs. Chi (Sept. 13)

RECEIVING	RECEIVING G.Jennings			elson		J.J	ones			F	R.Co	obb			:	J.Fi	nley			:	D.D	river			
	No Yd	s Avg Lg	TD: No	Yds Avq	Lq TI	O No	Yds	Avq	Lq	TD: N	10 Y	Yds	Avq	Lq	TD:	No	Yds	Avq	Lq	TD:	No '	Yds	Avq	Lq	TD
9/9 SF	5 3	4 6.8 10	0: 5	64 12.8	28	0: 4	81	20.3	49	1:	9	77	8.6	16	0 :	7	47	6.7	16	1:	0	0	0.0	Ō	0
9/13 Chi		(Inactive)	: 6	84 14.0	26	0 : 2	-1	-0.5	4	0 :	1	20	20.0	20	0 :	4	26	6.5	16	0 :	1	26	26.0	26t	1
9/24 at Sea	6 3	5 5.8 13	0: 2	19 9.5	13	0 : 5	55	11.0	14	0 :	1	-1	-1.0	-1	0 :	4	60	15.0	31	0 :	0	0	0.0	0	0
9/30 NO	1	9 9.0 9t	1 : 8	93 11.6	18	1 : 5	56	11.2	20	2 :	7	66	9.4	17	0 :	4	54	13.5	20	0 :	1	3	3.0	0	0
10/7 at Ind		(Inactive)	: 2	29 14.5	19	0: 4	46	11.5	24	2:	4	82	20.5	31t	1:	3	11	3.7	6	0:	1	14	14.0	14	0
10/14 at Hou		(Inactive)	: 9	121 13.4	41t	3: 3	33	11.0	18t	2:	7	102	14.6	24	0 :	2	12	6.0	11	0 :	0	0	0.0	0	0
10/21 at StL		(Inactive)	: 8	122 15.3	52	1 : 6	53	8.8	17	0 :	8	89	11.1	39t	2 :	2	31	15.5	18	0 :	1	2	2.0	2	0
10/28 Jax		,	:			:				:					:					:					
11/4 Ari			÷			:				:					:					:					
11/18 at Det			:			:				:					:					:					
11/25 at NYG			:			:				:					:					:					
12/2 Min			:			•									•					:					
12/9 Det			:			:				:					:					:					
12/16 at Chi			:			:				:					:					:					
12/23 Ten			:			:				:					:					:					
12/30 at Min			:			:				:					:					:					
SEASON	12 7	8 6.5 13	1 : 40	532 13.3	52	5 : 29	323	11.1	49	7 : 3	37	435	11.8	39t	3 :	26	241	9.3	31	1 :	4	45	11.3	26t	1
CAREER	401 624	9 15.6 86t	50 208 3	063 14.7	93t 2	6 216	3027	14.0	79t	27 : 6	62	810	13.1	61	4 :	163	2059	12.6	62t	16 : 7	739 1	0105	13.7	85t	60

INDIVIDUAL STATISTICS, OFFENSE

RECEIVING	J.B	oykin	1			T.0	rabti	ree			.D.V	Villia	ms		:	R.T	aylo	r		:	С.В	ensc	on		:	A.G	reer	1		
	No	Ýds	Avg I	Lq	TD	: No	Yds	Avg	Lq	TD	: No	Yds	Avq	Lg	TD :	No	Yds	Avg	Lg	TD:	No	Yds	Avq	Lg	TD:	No	Yds	Avq	Lq 1	D
9/9 SF	_		nactive)		_	: <u>0</u>	0		0	0	: 0	0	0.0	0	0		0	0.0	0	0 :	0	0	0.0	0	<u>0</u> :	_	(Did I	Not Pla	ay)	_
9/13 Chi		11)	nactive)			: 1	27	27.0	27t	1	: 1	6	6.0	6	0	0	0	0.0	0	0 :	4	35	8.8	17	0 :	0	0	0.0	0	0
9/24 at Sea		11)	nactive)			:	((Inactiv	ve)		: 1	11	11.0	11	0 :	0	0	0.0	0	0 :	4	19	4.8	8	0:		(Did I	Not Pla	ay)	
9/30 NO		ıl)	nactive)			: 1	16	16.0	16	0	:	(Inactiv	e)	:	0	0	0.0	0	0 :	4	22	5.5	11	0 :	0	0	0.0	0	0
10/7 at Ind		11)	nactive)			: 1	6	6.0	6	0	: 2	20	10.0	12	0	0	0	0.0	0	0 :	2	21	10.5	18	0:	0	0	0.0	0	0
10/14 at Hou	0	Ó	0.0	0	0	: 2	62	31.0	48t	1	:	(Inactiv	e)		0	0	0.0	0	0 :	(In	jured F	Reserv	e - DF	R) :	1	8	8.0	8	0
10/21 at StL	0	0	0.0	0	0	: 0	0	0.0	0	0	: 0	0	0.0	0	0	0	0	0.0	0	0 :	(In	jured F	Reserv	e - DF	R) :	4	29	7.3	13	0
10/28 Jax						:					:									:										
11/4 Ari						:					:				:					:					:					
11/18 at Det						:					:									:					:					
11/25 at NYG						:					:				:					:					:					
12/2 Min						:					:									:					:					
12/9 Det						:					:									:					:					
12/16 at Chi						:					:				:					:					:					
12/23 Ten						:					:									:					:					
12/30 at Min						:					;									;					:					
SEASON	0	0	0.0	0	0	: 5	111	22.2	48t	2	: 4	37	9.3	12	0	0	0	0.0	0	0 :	14	97	6.9	18	0:	5	37	7.4	13	0
CAREER	0	0	0.0	0	0	15	210	14.0	48t	3	. 6	50	8.3	12	0	1	4	4.0	4t	1 :	120	833	6.9	79	1	6	43	7.2	13	0

RECEIVING	J.S	tarks	;			J.K	uhn				: J.V	Vhite				B.S	aine				:					:				
	No	Yds	Avg	Lq	TD	No	Yds	Avg	Lq	TD	: No	Yds	Avg	Lq	TD	No	Yds	Avg	Lq	TD	: <u>No</u>	Yds	Avg	Lq	TD	: No	Yds	Avg	Lq 1	ΓD
9/9 SF		(In	nactive))		: 0	0	0.0	Ō	0	:	(Not	With To	eam)		0	0	0.0	Ō	0	:		_	_		:		_		
9/13 Chi		(Ir	nactive)		: 3	23	7.7	16	0	:	(Not	With To	eam)		0	0	0.0	0	0	:					:				
9/24 at Sea		ίΙr	nactive)		: 3	25	8.3	10	0	:	(Not	With To	eam)		0	0	0.0	0	0	:					:				
9/30 NO		(In	nactive)		: 0	0	0.0	0	0	:	(Not	With To	eam)		0	0	0.0	0	0	:					:				
10/7 at Ind		ίΙr	nactive)		: 1	6	6.0	6	0	:	(Not	With To	eam)		0	0	0.0	0	0	:					:				
10/14 at Hou	0	ò	0.0	0	0	: 0	0	0.0	0	0	:	(Not	With To	eam)		0	0	0.0	0	0	:					:				
10/21 at StL		(Did	Not Pla	av)		: 1	16	16.0	16	0	:		Inactive				(Injur	ed Res	serve)		:					:				
10/28 Jax				,		:					:	,		,			` '		,		:					:				
11/4 Ari						:					:										:					:				
11/18 at Det						:					:					:					:					:				
11/25 at NYG						:					:										:					:				
12/2 Min						:					:										:					:				
12/9 Det						:					:										:					:				
12/16 at Chi						:					:										:					:				
12/23 Ten						:					:										:					:				
12/30 at Min						:					:										:					:				
SEASON	0	0	0.0	0	0	: 8	70	8.8	16	0	: 0	0	0.0	0	0	0	0	0.0	0	0	:					:				
CAREER	31	231	7.5	17	0	52	334	6.4	16	8	1	-3	-3.0	-3	0	10	69	6.9	22	0	:					:				

<u>RUSHING</u>		A.G	ireen	١							:	J.S	Stark	s								A.F	Rodg	ers						
		Firs	t Ha	lf		5	Seco	nd F	lalf		:	Fir	st H	alf			Sec	ond l	Half			Fire	st Ha	alf		;	Sec	ond H	lalf	
	No 1	/ds	Avg	Lg	TD	No	<u>Yds</u>	Avg	Lg	TD	<u>No</u>	<u>Yds</u>	Avg	Lg	TD	No	<u>Yds</u>	Avg	Lg	TD :	No	<u>Yds</u>	Avg	Lg	<u>TD</u>	No	<u>Yds</u>	Avg	Lg :	<u>TD</u>
9/9 SF			_	-([Did No	t Play)	_	_		:		_	_	(Ina	ctive)		_	_		2	12	6.0	8	0	3	15	5.0	9	0
9/13 at Chi	1	2	2.0	2`	0	1	0	0.0	0	0	:					ctive)					0	0	0.0	0	0	3	-6	-2.0	-2	0
9/24 at Sea				([Did No	t Plav)				:				(Ina	ctive)					1	16	16.0	16	0	1	1	1.0	1	0
9/30 NO	0	0	0.0	0	0	0	0	0.0	0	0	:					ctive)					1	7	7.0	7	0	4	6	1.5	10	0
10/7 at Ind	3	13	4.3	9	Ō	7	50	7.1	41	Ō						ctive)					1	15	15.0	15	Ō	4	42	10.5	19	Ō
10/14 Hou	9	36	4.0	10	Ō	13	29	2.2	9	Ō		0	0.0	0	0	5	11	2.2	4	0	2	17	8.5	15	Ō	0	0	0.0	0	0
10/21 at StL	7	12	17	5	0	13	23	1.8	15	Ō				- ('Did N	ot Play	/)				0	0	0.0	0	0	2	0	0.0	1	0
10/28 at Jax				-	-					_	:			,			,							-	-	_	-		-	-
11/4 Ari											:									:	:									
11/18 Det											:																			
11/25 at NYG											:										:									
12/2 at Min											:																			
12/9 Det											:																			
12/16 at Chi											:																			
12/23 Ten											:										:									
12/30 Min											:																			
SEASON	20	63	3.2	10	0	34	102	3.0	41	0	: 0	0	0.0	0	0	5	11	2.2	4	0	7	67	9.6	16	0	17	58	3.4	19	0

INDIVIDUAL STATISTICS, OFFENSE

PASSING	,	A.Rodo	gers																			
9/9 SF 9/13 Chi 9/24 at Sea 9/30 NO 10/7 at Ind 10/14 at Hou	Att 20 21 15 22 17 21	First H <u>Com</u> 15 14 12 17 11 15	Pct 75.0 66.7 80.0 77.3 64.7 71.4	131 128 86 165 122 187	Sk/Yd 2/17 4/30 8/39 0/0 0/0 1/6	1 0 0 3 2 3	28 21 14 20 31t 41t	0 0 0 0 0	Rtng 108.5 83.0 90.6 137.3 125.1 138.3		24 11 24 19 15 16	15 8 14 14 9 9	Pct 62.5 72.7 58.3 73.7 60.0 56.3	Yds 172 91 137 154 113 151	Sk/Yd 1/7 1/1 0/0 0/0 5/28	' 1 1 0 0 1 1 1 3	26 26 31 20 26 3	9 1 t 1 l 0 0 1 6 1 t 0	80. 89. 74. 92. 77. 127.	6 6 5 9 9		
10/21 at StL 10/28 Jax 11/4 Ari 11/18 at Det 11/25 at NYG 12/2 Min 12/9 Det 12/16 Chi 12/23 Ten 12/30 at Min	15	13	86.7	165	3/10	1	52	0	134.7		22	17	77.3	177	0/0) 2	? 39	t 0	130.	3		
SEASON	131	97		984	18/102	10	52	0	120.5		131	86	65.6	995	8/40) 9	49	9 4	98.	6		
PASSING		G.Harr First H Com	alf	Yds	Sk/Yd	TD	Lq	Int	Rtng		S	econd	Half Pct	<u>Yds</u>	Sk/Yd	I TD	<u>Lo</u>	ı <u>Int</u>	Rtn	q		
9/9 SF 9/13 Chi 9/24 at Sea])])])	Did Not Pl Did Not Pl Did Not Pl	lay) lay) lay)	_								(Did Not F (Did Not F (Did Not F	Play) Play) Play)						
9/30 NO 10/7 at Ind 10/14 at Hou	0	0		(E 0	Did Not PI 0/0	0	0	0	-		0	0	0.0	0	0/0 (Did Not F 0/0	0		0 0		-		
10/21 at StL 10/28 Jax 11/4 Ari 11/18 at Det 11/25 at NYG 12/2 Min 12/9 Det 12/16 at Chi 12/23 Ten				1)	Did Not Pl	lay)									(Did Not F	Play)						
12/30 at Min SEASON	0	0	0.0	0	0/0	0	0	0	-		0	0	0.0	0	0/0	0) (0		-		
RECEIVING		_	8						J.Nelson							Jone						
9/9 SF 9/13 Chi 9/24 at Sea 9/30 NO 10/7 at Ind 10/14 at Hou 10/21 at StL 10/28 Jax	2 1		Lg 10 13 9t		4 21 0 0 ive) ive)	Avg 6.5 5.3		1D 0 0 0	2 41 20.5 4 43 10.8 2 19 9.5	28 21 13 18 19 41t	TD 0 0 0 0 0 2 1	Secon No Yds 3 23 2 41 0 0 6 60 0 0 4 39 3 36	Avg 7.7 20.5 0.0 0.0 0.0 0.0 9.8		Final Process Fi	0 -5		Lg 0 -5 14 14t 6t 9 10	TD 0 0 0 0 2 1 1 1 0	No Yd 4 8 1 3 3 2 2 3 4	s Avg 1 20.3 4 4.0 4 11.3 8 14.0 0 13.3 8 18.0 8 9.5	Lg TD 49 1 4 0 13 0 20 0 24 1 18t 1 17 0
11/4 Ari 11/18 at Det 11/25 at NYG 12/2 Min 12/9 Det 12/16 at Chi 12/23 Ten 12/39 at Min SEASON	6 4	4 7.3	13	1	6 34	5.7	9	0	22 333 15.1	52	3	18 199) 11.1	26	2 . 11	80	7.3	14t	4	18 24	3 13.5	49 3
RECEIVING									J.Finley							Drive						
9/9 SF	First No Yd	Half	<u>Lg</u> 12		Secono No Yds 4 40		f <u>Lg</u> 16	TD 0	First Half No Yds Avg 5 32 6.4	Lg	<u>TD</u>	Secor No Yds	Avg		•	rst Ha	alf	Lg 0	<u>TD</u> !	No Yd	ond Ha s <u>Avg</u> 0 0.0	
9/13 Chi 9/24 at Sea 9/30 NO 10/7 at Ind 10/14 at Hou 10/21 at StL 10/28 Jax 11/4 Ari 11/18 at Det 11/25 at NYG	1 2 1 - 4 3 2 4 4 5	7 7.4 0 20.0 1 -1.0 4 8.5 9 24.5 6 14.0 0 10.0	20 -1 11 31t 24 14	0 0 0 1 0	0 0 0 0 3 32 2 33 3 46	0.0	0 0 17 26 21 39t	0 0 0 0 0 0 2	2 17 8.5 1 5 5.0 3 40 13.3 2 5 2.5 2 12 6.0	16 5 20 3 11 18	0 0 0 0 0	2 9	4.5 i 18.3 i 14.0 i 6.0 i 0.0	5 31 14 6 0	0 : 0 0 : 0 0 : 1 0 : 0 0 : 0	0 0 3 0 0	0.0 0.0 3.0 0.0 0.0	0 0 3 0 0	0 0 0 0 0	1 2 0 0 1 1 0	6 26.0 0 0.0 0 0.0 4 14.0 0 0.0 2 2.0	26t 1 0 0 0 0 14 0 0 0 2 0
11/25 at NYG 12/2 Min															- :							

	INDIVIDUAL STATIST	CICS, DEFENSE
M.Burnett :	J.Bush	R.Francois
9/13 Chi 4 2 0-0 0-0 2 : 9/24 at Sea 0 4 0-0 0-0 0 : 9/30 NO 6 7 0-0 0-0 1 : 10/7 at Ind 10 1 0-0 0-0 1 :	0 0 0-0 0-0 0 1 0 1-1 0-0 0 0 0 0 0 0-0 0-	: 0 0 0 0-0 0-0 0 : 3 2 0-0 0-0 0 : 3 0 0-0 0-0 0 1 0 0 0 0 0 0 0 0 0 0 0 0 0
10/14 at Hou 1 7 0-0 0-0 0 : 10/21 at StL 6 1 0-0 0-0 1 : 10/28 Jax 11/4 Ari	2 0 0-0 0-0 0 2 1 0-0 0-0 0 0 0 0-0 0-0 0 0 0 0 0-0 0-0 0	0 0 0-0 0-0 0: 8 2 1-12 0-0 0: 0 0 0-0 2-37 4 0 0 0 0-0 0-0 0: 8 1 0-0 0-0 0: 3 2 0-0 1-0 1
11/18 at Det 11/25 at NYG 12/2 Min 12/9 Det		
12/16 at Chi 12/23 Ten 12/30 at Min SEASON 29 26 0-0 0-0 5	6 1 0-0 0-0 0 3 2 1-1 0-0 0	0 0 0-0 0-0 0 50 12 1-12 0-0 0 15 4 0-0 4-37 8
CAREER 124 53 1-3 4-0 20	68 20 1.5-13 3-42 26 3 2 1-1 0-0 0	15 8 0-0 2-1 3 567 225 11.5915 8-114 34 15 4 0-0 4-37 8
D.House UT A Sk Int PD 9/9 SF (Inactive) 9/13 Chi (Inactive) 9/24 at Sea (Inactive)	M.Jennings B.Jones UT A Sk Int PD 0 0 0 0 0 0 0 0 0 0 0 0 0 0 0 0 0 0	J.Lattimore
9/30 NO (Inactive) : 10/7 at Ind (Inactive) : 10/14 at Hou (Inactive) : 10/21 at StL 1 0 0-0 0-0 3 :	2 0 0-0 0-0 0 0 0 0 0-0 0-0 0 0 0 0-0 0-0	(nactive)
10/28 Jax 11/4 Ari 11/18 at Det 11/25 at NYG		
12/2 Min 12/9 Det 12/16 at Chi		
12/23 Ten 12/30 at Min SEASON 1 0 0-0 0-0 3 : CAREER 1 0 0-0 0-0 3 :	13 0 0-0 0-0 0 : 4 6 0-0 0-0 0 13 0 0-0 0-0 0 : 53 37 5-32 0-0 0	0 0 0-0 0-0 0 0 0 0 0 0-0 0-0 0 26 10 9625 0-0 2 0 0 0-0 0-0 0 0 0 0 0 0-0 0-0 0 236 156 385248 4-109 21
J.McMillian	P.Merling D.Moses	M.Neal N.Perry R.Pickett
9/9 SF 1 0 0-0 0-0 0 9/13 Chi 1 2 0-0 1-0 2 9/14 at Sea 2 0 0-0 0-0 1 :	UT A Sk Int PD UT A Sk Int PD 0 3 0-0 0-0 0 0 1 0-0 0-0 0 1 1 0-0 0-0 0 0 1 0-0 0-0 0 1 0 0-0 0-0 0 0 0 0-0 0-0 0	UT A Sk Int PD UT A
9/30 NO 1 2 0-0 0-0 1 1 10/7 at Ind 0 1 0-0 0-0 1 1 10/14 at Hou 2 0 0-0 0-0 1 1 10/21 at StL 1 1 0-0 0-0 0 1 10/21	(Inactive) 0 0 0-0 0-0 0 (Not With Team) 0 1 0-0 0-0 0 (Not With Team) 0 1 0-0 0-0 0 (Not With Team) 1 0 1-0 0-0 0	(Reserve/Suspended)
10/28 Jax 11/4 Ari 11/18 at Det 11/25 at NYG		
12/2 Min 12/9 Det 12/16 at Chi 12/23 Ten		
12/30 at Min :		: 4 1 1-9 0-0 0 18 11 2-27 0-0 0 9 21 0-0 0-0 0 9 6 2-18 0-0 0 18 11 2-27 0-0 0 3-401 427 9.545.5 0-0 0
B.Raji	S.Richardson S.Shields	D.Smith E.Walden T.Williams
9/9 SF 1 1 0-0 0-0 0 1 9/13 Chi 2 3 0-0 0-0 0 1 9/24 at Sea 2 4 0-0 0-0 0	UT A Sk Int PD UT A Sk Int PD (Inactive) 1 0 0-0 0-0 0 (Inactive) 0 1 0-0 0-0 1 (Inactive) 4 0 0-0 0-0 2	UT A Sk Int PD 9 0
9/30 NO 1 1 0-0 0-0 0 10/7 at Ind 1 0 0-0 0-0 0 10/14 at Hou (Inactive) 10/21 at StL (Inactive)	(Inactive) 4 1 0-0 0-0 1 (Inactive) 5 2 0-0 0-0 2 (Inactive) 3 1 0-0 1-0 1 0 0 0-0 0-0 0 (Inactive)	4 2 0-0 0-0 3 2 0 0-0 0-0 0 7 2 0-0 0-0 3 8 0 1-0 0-0 1 2 1 0-0 0-0 3 6 0 0-0 0-0 5 3 0 0-0 0-0 0 0 0 2 0-0 0-0 0 6 0 0-0 0-0 3 (Injured Reserve) 8 4 1-0 0-0 0 3 1 0-0 0-0 0
10/28 Jax 11/4 Ari 11/18 at Det 11/25 at NYG	(maday)	
12/2 Min 12/9 Det 12/16 at Chi 12/23 Ten		
12/30 at Min SEASON 7 9 0-0 0-0 0 CAREER 86 75 10.565.5 0-0 6		35 7 2-13 0-0 4 19 12 1.5-5 0-0 3 31 4 0-0 2-38 13 63 19 2-13 1-11 6 88 60 7.5-50 0-0 6 220 48 2-13 22-411 100

INDIVIDUAL STATISTICS, DEFENSE

	C.V	Vilsor	1			C.\	Voo	dson			J.W	/orl	thy			:				:					:			
	UT	A	Sk	<u>Int</u>	PD	UT	A	Sk	Int F	: סי	UT	Α	Sk	<u>Int</u>	PD	UT	Α	Sk	Int PD	UT	Α	Sk	Int	PD	UT	Α	Sk	Int PD
9/9 SF	F 3	1	0-0	0-0	0	3	0	1.5-5.5		0:		1	0-0	0-0	0	:				:					:			
9/13 Ch	hi	(1)	nactive)		4	1	0-0	1-0	1	3	2	1-4	0-0	0	:				:					:			
9/24 at Se		2	0-0	0-0	0	: 2	3	0-0	0-0	2:	Ō	1	0-0	0-0	Ō	:				:					:			
9/30 NC		2	1-7	0-0	0	11	1	0-0	0-0	1	2	'n	0-0	0-0	n	:				:					:			
10/7 at Inc		3	0-0	0-0	n	: '8	2	0-0	0-0	4:	1	n	0-0	0-0	n	:				:					:			
10/14 at Ho		1	1-2	0-0	1	. 3	'n	0-0	0-0	0	3	2	1-10		n	:				:					:			
10/14 at 110		2	0-0		١	: 5	1	0-0	0-0	0 :		1	0-0		0	:				:					:			
		2	0-0	0-0	U	: 5	- 1	0-0	0-0	0 :	U	- 1	0-0	0-0	U	:				:					:			
						:										:				:					:			
11/4 Ari						:				:						:				:					:			
11/18 at De						:				:						:				:					:			
11/25 at NY						:				:						:				:					:			
12/2 Mi	in					:				:						:				:					:			
12/9 De	et					:										:				:					:			
12/16 at Ch	hi					:				:						:				:					:			
12/23 Te	en					:				:						:				:					:			
12/30 at Mi						:										:				:					:			
SEASON	11	11	2-9	0-0	1	36	8	1.5-5.5	1-0	5	9	7	2-14	0-0	0	:				:					:			
CAREER	44	34	3-10	0-0	1	814	175	17-112.5 5	55-896 2	01	9	7	2-14	0-0	0	:				:					:			

QUARTERBACK SACKS (24-158)

9/9		San Francisco:	(4-20)	C.Matthews 2.5-14.5, C.Woodson 1.5-5.5
9/13		Chicago:	(7-52)	C.Matthews 3.5-29, M.Daniels 1-1, D.Smith 1-13, J.Worthy 1-4, E.Walden 0.5-5
9/24	at	Seattle:	(1-19)	N.Perry 1-19
9/30		New Orleans:	(2-17)	C.Matthews 1-10, C.Wilson 1-7
10/7	at	Indianapolis:	(4-17)	C.Matthews 1-0, M.Neal 1-9, N.Perry 1-8, D.Smith 1-0
10/14	at	Houston:	(3-24)	A.Hawk 1-12, C.Wilson 1-2, J.Worthy 1-10
10/21	at	St. Louis:	`(3-9)	C.Matthews 1-9, D.Moses 1-0, E.Walden 1-0
10/28		Jacksonville:	, ,	
11/4		Arizona:		
11/18	at	Detroit:		

DEFENSIVE FUMBLE STATISTICS

FORCED FUMBLES (2)
C.Woodson — (1) vs. San Francisco, Sept. 9 (M.Manningham) C.Matthews — (1) at Indianapolis, Oct. 7 (A.Luck)

FUMBLE RECOVERIES (0)

SEASON TOTALS: (24-158) C.Matthews 9-62.5, N.Perry 2-27, D.Smith 2-13, C.Wilson 2-9, J.Worthy 2-14, E.Walden 1.5-5, C.Woodson 1.5-5.5, M.Daniels 1-1, A.Hawk 1-12, D.Moses 1-0, M.Neal 1-9,

QUARTERBACK HITS (72)

N.Y. Giants:

Minnesota:

Tennessee:

Minnesota:

Detroit:

Chicago:

11/25 at 12/2

12/16 at

12/9

12/23

12/30

9/9		San Francisco:	(10)	Ć.Matthews 5, N.Perry, 2, C.Woodson 2, J.Bush 1
9/13		Chicago:	(15)	C.Matthews 5, M.Daniels 2, E.Walden 2, M.Burnett 1, A.Hawk 1, D.Moses 1, D.Smith 1, R.Pickett 1, J.Worthy 1
9/24	at	Seattle:	`(8)	C.Matthews 3, E.Walden 3, N.Perry 1, R.Pickett 1
9/30		New Orleans:	(5)	C.Matthews 4, C.Wilson 1
10/7	at	Indianapolis:	(16)	C.Matthews 5, E.Walden 4, M.Neal 3, N.Perry 1, B.Raji 1, S.Shields 1, D.Smith 1
10/14	at	Houston:	(10)	C.Matthews 5, J.Worthy 2, M.Neal 1, N.Perry 1, C.Wilson 1
10/21	at	St. Louis:	(8)	C.Matthews 3, E.Walden 3, B.Jones 1, C.Wilson 1
10/28		Jacksonville:		
11/4		Arizona:		
11/18	at	Detroit:		
11/25	at	N.Y. Giants:		
12/2		Minnesota:		
12/9		Detroit:		
12/16	at	Chicago:		
12/23		Tennessee:		
40/00	-1	N //:		

SEASON TOTALS: (72) C.Matthews 30, E.Walden 12, N.Perry 5, M.Neal 4, C.Wilson 3, J.Worthy 3, M.Daniels 2, R.Pickett 2, D.Smith 2, C.Woodson 2, M.Burnett 1, J.Bush 1, A.Hawk 1, B.Jones 1, D.Moses 1, B.Raji 1, S.Shields 1

PASSES DEFENSED (57)

9/9		San Francisco:	(0)	None
9/13		Chicago:	(9)	M.Burnett 2, J.McMillian 2, T.Williams 2, C.Matthews 1, S.Shields 1, C.Woodson 1
9/24	at	Seattle:	(6)	S.Shields 2, C.Woodson 2, C.Hayward 1, J.McMillian 1
9/30		New Orleans:	(11)	D.Smith 3, T.Williams 3, M.Burnett 1, C.Hayward 1, J.McMillian 1, S.Shields 1, C.Woodson 1
10/7	at	Indianapolis:	(15)	T.Williams 5, E.Walden 3, S.Shields 2, M.Burnett 1, C.Hayward 1, J.McMillian 1, D.Smith 1, C.Woodson 1
10/14	at	Houston:	(10)	C.Hayward 4, T.Williams 3, J.McMillian 1, S.Shields 1, C.Wilson 1
10/21	at	St. Louis:	(6)	D.House 3, M.Burnett 1, C.Hayward 1, C.Matthews 1
10/28		Jacksonville:		
11/4		Arizona:		
11/18	at	Detroit:		
11/25	at	N.Y. Giants:		
12/2		Minnesota:		
12/9		Detroit:		
12/16	at	Chicago:		
12/23		Tennessee:		
12/30	at	Minnesota:		

SEASON TOTALS: (57) T.Williams 13, C.Hayward 8, S.Shields 7, J.McMillian 6, M.Burnett 5, C.Woodson 5, D.Smith 4, D.House 3, E.Walden 3, C.Matthews 2, C.Wilson 1

INDIVIDUAL STATISTICS, SPECIAL TEAMS

<u>PUN</u>	ITI	NG	T.N	lastha	ıy					
			No	<u>Yds</u>	Avg	TB	<u>In20</u>	Lg	Bk	Net
9/9		SF	6	289	48.2	1	4	60	0	41.5
9/13		Chi	5	238	47.6	1	3	57	0	42.0
9/24	at	Sea	6	267	44.5	0	3	55	0	43.7
9/30		NO	2	82	39.0	0	1	47	0	39.0
10/7	at	Ind	7	316	45.1	0	4	58	0	45.1
10/14	at	Hou	4	171	42.8	0	3	55	1	30.4
10/21	at	StL	3	116	38.7	0	2	42	0	38.7
10/28		Jax								
11/4		Ari								
11/18	at	Det								
11/25	at	NYG								
12/2		Min								
12/9		Det								
12/16	at	Chi								
12/23		Ten								
12/30	at	Min								
SEAS	ON		33	1479	44.8	2	20	60	1	40.3
CARE	ER		159	7099	44.6	11	68	71	1	38.5

KICKING	M.C	rosby				
		•			ickof	
		DAT	D4-	No.	TD	TB
	FG	PAT	<u>Pts</u>	Ret	<u>TB</u>	Pct
9/9 SF	0/0	2/2	2	1	3	75.0
9/13 Chi	3/3	2/2	11	2	3	60.0
9/24 at Sea	2/2	0/0	6	2	2	50.0
9/30 NO	0/0	4/4	4	3	2	40.0
10/7 at Ind	0/2	3/3	3	0	5	100.0
10/14 at Hou	0/0	6/6	6	3	4	57.1
10/21 at StL	3/4	3/3	12	3	3	50.0
10/28 Jax						
11/4 Ari						
11/18 at Det						
11/25 at NYG						
12/2 Min						
12/9 Det						
12/16 at Chi						
12/23 Ten						
12/30 at Min						
SEASON	8/11	20/20	44	14	22	61.6
CAREER	139/176	276/278	693	396	118	23.8

ONSIDE KICK RECOVERIES

OWN KICKS (1/1)

Success - J.Lattimore at StL (Oct. 21)

OPPONENT KICKS (0/1)

Failed – T.Williams at Hou (Oct. 14)

KICKOFF	R.C	obb				:				
RETURNS	No	Yds	Avg	Lg	TD	<u>No</u>	Yds	Avg	Lg	<u>TD</u>
9/9 SF	3	73	24.3	28	0	:			_	
9/13 Chi	1	21	21.0	21	0	:				
9/24 at Sea	1	23	23.0	23	0	:				
9/30 NO	3	88	29.3	34	0	:				
10/7 at Ind	3	95	31.7	35	0	:				
10/14 at Hou	3	86	28.7	46	0	:				
10/21 at StL	1	23	23.0	23	0	:				
10/28 Jax						:				
11/4 Ari						:				
11/18 at Det						:				
11/25 at NYG						:				
12/2 Min						:				
12/9 Det						:				
12/16 at Chi						:				
12/23 Ten						:				
12/30 at Min						:				
SEASON	15	409	27.3	46	0	:				
CAREER	49	1350	27.6	108t	1	:				

ADDITIONAL KICKOFF RETURNS:

PUNT		R.C					:					
<u>RETUF</u>		No	Yds	Avg	FC	Lg	<u>TD</u> : <u>No</u>	Yds	Avg	FC	Lg	TD
9/9	SF	3	80	26.7	2	75t	1 :					
9/13	Chi	1	16	16.0	3	16	0 :					
9/24 at	Sea	3	12	4.0	2	6	0 :					
9/30	NO	0	0	0.0	1	0	0 :					
10/7 at	Ind	4	19	4.8	1	9	0 :					
10/14 at	Hou	3	23	7.7	0	16	0 :					
10/21 at	StL	1	15	15.0	1	15	0 :					
10/28	Jax						:					
11/4	Ari						:					
11/18 at	Det						:					
11/25 at	NYG						:					
12/2	Min						:					
12/9	Det						:					
12/16 at	Chi						:					
12/23	Ten						:					
12/30 at	Min						:					
SEASON		15	165	11.0	10	75t	1 :					
CAREER		41	460	11.2	28	80t	2					

ADDITIONAL PUNT RETURNS: S.Shields 1-0 vs. Chi (Sept. 13)

SPECIAL TEAMS FUMBLE STATISTICS

FORCED FUMBLES (0)

FUMBLE RECOVERIES (0)

BLOCKED KICKS

PACKERS (0)

BLOCKED FIELD GOALS

BLOCKED PATs

OPPONENTS (1)

(1) at Houston, Oct. 14 (B.Braman)

DRIVE STATISTICS

PACKERS SCORING DRIVES (game-by-game)

·	ILLING GOOL	TIIIO DI	VIVES	(guii	ic by g	unic	,	
Date	<u>Opponent</u>	<u>Plays</u>	<u>Yards</u>	Time	Result	Qtr	Scoring Play	Quarterback
9/9	San Francisco	10	80	6:30	TD	2	A.Rodgers 1 pass to J.Finley	A.Rodgers
9/9	San Francisco	5	76	2:36	TD	4	A.Rodgers 10 pass to J.Jones	A.Rodgers
9/13	Chicago	10	50	4:39	FG	2	M.Crosby 48 field goal	A.Rodgers
9/13	Chicago	12	80	6:04	TD	2	T.Masthay 27 pass to T.Crabtree	A.Rodgers
9/13	Chicago	6	31	1:07	FG	2	M.Crosby 35 field goal	A.Rodgers
9/13	Chicago	6	21	3:22	FG	4	M.Crosby 54 field goal	A.Rodgers
9/13	Chicago	1	26	0:05	TD	4	A.Rodgers 26 pass to D.Driver	A.Rodgers
9/24	at Seattle	13	70	6:53	FG	3	M.Crosby 29 field goal	A.Rodgers
9/24	at Seattle	11	66	4:36	FG	3	M.Crosby 40 field goal	A.Rodgers
9/24	at Seattle	16	81	6:02	TD	4	C.Benson 1 run	A.Rodgers
9/30	New Orleans	7	62	2:04	TD	1	A.Rodgers 12 pass to J.Jones	A.Rodgers
9/30	New Orleans	11	80	4:18	TD	2	A.Rodgers 9 pass to G.Jennings	A.Rodgers
9/30	New Orleans	13	92	6:08	TD	2	A.Rodgers 14 pass to J.Jones	A.Rodgers
9/30	New Orleans	7	57	3:25	TD	4	A.Rodgers 11 pass to J.Nelson	A.Rodgers
10/7	at Indianapolis	6	56	2:33	TD	1	J.Kuhn 2 run	A.Rodgers
10/7	at Indianapolis	8	65	2:46	TD	2	A.Rodgers 6 pass to J.Jones	A.Rodgers
10/7	at Indianapolis	3	66	2:00	TD	2	A.Rodgers 31 pass to R.Cobb	A.Rodgers
10/7	at Indianapolis	2	49	0:14	TD	4	A.Rodgers 8 pass to J.Jones	A.Rodgers
10/14	at Houston	7	67	2:04	TD	1	A.Rodgers 41 pass to J.Nelson	A.Rodgers
10/14	at Houston	6	56	2:22	TD	1	A.Rodgers 6 pass to J.Jones	A.Rodgers
10/14	at Houston	7	78	3:28	TD	2	A.Rodgers 21 pass to J.Nelson	A.Rodgers
10/14	at Houston	16	80	6:44	TD	3	A.Rodgers 1 pass to J.Nelson	A.Rodgers
10/14	at Houston	3	57	0:31	TD	4	A.Rodgers 48 pass to T.Crabtree	A.Rodgers
10/14	at Houston	4	27	2:18	TD	4	A.Rodgers 18 pass to J.Jones	A.Rodgers
10/21	at St. Louis	5	80	2:15	TD	1	A.Rodgers 3 pass to J.Nelson	A.Rodgers
10/21	at St. Louis	6	20	3:06	FG	1	M.Crosby 47 field goal	A.Rodgers
10/21	at St. Louis	12	80	6:56	TD	3	A.Rodgers 5 pass to R.Cobb	A.Rodgers
10/21	at St. Louis	10	37	4:25	FG	4	M.Crosby 23 field goal	A.Rodgers
10/21	at St. Louis	10	80	5:44	TD	4	A.Rodgers 39 pass to R.Cobb	A.Rodgers
10/21	at St. Louis	4	-2	0:18	FG	4	M.Crosby 48 field goal	A.Rodgers

Scoring-	Scoring-Drive Length										
•	Pack		Oppo	nent							
<u>Length</u>	<u>TD</u>	FG	TD	FG							
(minus)	0	1	0	0							
0—9	0	0	0	0							
10—19	0	0	0	1							
20—29	2	2	2	1							
30—39	0	2	1	1							
40—49	1	0	1	1							
50-59	4	1	1	4							
60-69	4	1	1	1							
70—79	2	1	1	3							
80—89	8	0	7	0							
90—99	1	0	2	0							
SEASON	22	8	16	12							

Possessions at a glance

		Avg.	*3-Plays	Snaps/
Reg. Season	No.	Snaps	& Out	TD
Packers	80	5.7	14	20.8
Opponent	79	5.8	16	28.9
*—less if turnove	er, no firs	st downs or so	ore	

Game-Opening Drives

		•	_					
			Pac	kers		Opp	onen	t
Game			<u>Pts</u>	FD	<u>Yds</u>	Pts	FD	Yds
9/9		SF	0	3	16	0	0	4
9/13		Chi	0	0	9	0	0	-1
9/24	at	Sea	0	1	13	0	0	3
9/30		NO	0	0	9	0	0	9
10/7	at	Ind	0	1	24	0	1	29
10/14	at	Hou	7	3	67	0	0	8
10/21	at	StL	0	0	3	0	1	26
10/28		Jax						
11/4		Ari						
11/18	at	Det						
11/25	at	NYG						
12/2		Min						
12/9		Det						
12/16	at	Chi						
12/23		Ten						
12/30	at	Min						
SEASC	N		7	8	141	0	2	78

Second-Half Opening Drives

			Pac	kers		Opp	onen	t
Game	2		Pts Pts	FD	Yds	Pts	FD	Yds
9/9		SF	0	0	9	7	4	84
9/13		Chi	0	0	9	3	3	53
9/24	at	Sea	3	5	70	0	0	-16
9/30		NO	0	6	72	3	4	72
10/7	at	Ind	0	0	8	7	3	39
10/14	at	Hou	7	7	80	0	1	4
10/21	at	StL	7	5	80	0	1	8
10/28		Jax						
11/4		Ari						
11/18	at	Det						
11/25	at	NYG						
12/2		Min						
12/9		Det						
12/16	at	Chi						
12/23		Ten						
12/30	at	Min						
SEAS	NC		17	23	328	20	16	244

DRIVE STATISTICS

YARDS-GAINED ANALYS	SIS	ς
---------------------	-----	---

	1st Down		2nd Down		3rd Down		4th Down		Season		By Quarter			By Half								
	Att	<u>Yds</u>	Avg	Att	<u>Yds</u>	Avg	Att	<u>Yds</u>	Avg	Att	<u>Yds</u>	Avg	<u>Att</u>	Yds	Avg	<u>1st</u>	2nd	3rd	<u>4th</u>	<u>1st</u>	2nd	OT
Packers	205	1016	5.0	157	789	5.0	92	681	7.4	4	33	8.3	458	2519	5.5	634	624	583	678	1258	1261	-
Opponents	201	1096	5.5	156	735	4.7	95	497	5.2	10	68	6.8	462	2396	5.2	418	725	543	710	1143	1253	-

DRIVE ENGINEERING

	Drives	Drives (Drives ended by									
QB	Started	TD	FG	MFG	<u>PUNT</u>	BLK	DOWN	TO	SAF	CLK	<u>Yielded</u>	
A.Rodgers	78	22	8	3	33	1	1	6	0	5	177	
G.Harrell	2	0	0	0	1	0	1	0	0	0	0	
Packers	80	22	8	3	34	1	2	6	0	5	177	
Opponents	79	16	12	2	31	0	4	9	0	5	148	

RED-ZONE EFFICIENCY

	<u>Packers</u>	Opponent
Times Penetrated Opponent 20	21	17
Total Scores	19	15
Touchdowns	16	11
Field Goals-Attempts	3-3	4-4
Touchdown Percentage		.647
Scoring Percentage		.882
Turnovers	1	0
Downs	0	2
Missed Field Goals	0	0
Time Ran Out	0	0
Ended Not Trying To Score	1	0
Scores From Outside 20		13
Touchdowns	6	5
Field Goals	5	8

AVERAGE FIELD POSITION

	<u>Packers</u>	Opponent
Drives Started	80	79
Average Field Position	GB29	OPP24
Drives Started in Plus Territory	9	4
Scores	7	4
Touchdowns	3	4
Field Goals	4	0
Missed Field Goals	0	0
Punts	0	0
Turnovers	0	0
Turnover on Downs	0	0
Ran Out Clock	1	0
Did Not Attempt to Score	1	0
Drives Started Inside/At Own 20	17	25

GOAL-TO-GO SITUATIONS

	Summary			GTG Plays						
	<u>Total</u>	<u>TD</u>	Pct	FG	MFG	TO	CLK	<u>Plays</u>	TD	Pct
Packers	11	9	.818	1	0	1	0	16	10	.625
Opponents	10	8	.800	2	0	0	0	22	8	.364

MISCELLANEOUS

WEEKLY INACTIVES

9/9		San Francisco:
9/13		Chicago:
9/24	at	Seattle:
9/30		New Orleans:
10/7	at	Indianapolis:
10/14	at	Houston:
10/21	at	St. Louis:
10/28		Jacksonville:
11/4		Arizona:
11/18	at	Detroit:
11/25	at	N.Y. Giants:
12/2		Minnesota:
12/9		Detroit:
12/16	at	Chicago:
12/23		Tennessee:
12/30	at	Minnesota:

J.Boykin, M.Daniels, D.House, J.Lattimore, S.Richardson, B.Ross, J.Starks J.Boykin, D.House, G.Jennings, T.Manning, S.Richardson, J.Starks, C.Wilson J.Boykin, T.Crabtree, D.House, J.Lattimore, T.Manning, S.Richardson, J.Starks J.Boykin, D.House, T.Manning, P.Merling, S.Richardson, J.Starks, D.Williams J.Boykin, M.Daniels, D.House, G.Jennings, T.Manning, S.Richardson, J.Starks D.House, G.Jennings, T.Manning, B.Raji, S.Richardson, G.Van Roten, D.Williams G.Jennings, N.Perry, B.Raji, S.Shields, G.Van Roten, J.White

SEASON TOTALS: D.House (6), S.Richardson (6), J.Boykin (5), J.Starks (5), T.Manning (5), G.Jennings (4), M.Daniels (2), J.Lattimore (2), B.Raji (2), G.Van Roten (2), D.Williams (2), T.Crabtree (1), P.Merling (1), N.Perry (1), B.Ross (1), S.Shields (1), J.White (1), C.Wilson (1)

TIM	IE SPENT	IN TH	E LEAD
		Packers	Packers
Oppo	<u>onent</u>	. In Lead	<u>Trailing</u>
9/9	SF	0:00	49:53
9/13	Chi	42:56	0:00
9/24	at Sea	8:44	27:38
9/30	NO	30:54	11:49
10/7	at Ind	42:58	4:09
10/14	at Hou	56:34	0:00
10/21	at StL	50:23	2:05
10/28	Jax		
11/4	Ari		
11/18	at Det		
11/25	at NYG		
12/2	Min		
12/9	Det		
12/16	at Chi		
12/23	Ten		
12/30	at Min		
	SON		95:34
SFAS	SON AVG	33:13	13:39

NON-OFFENSIVE SCORES

Packers (2): R.Cobb 75-yard punt return vs. SF, Sept. 9; T.Masthay 27-yard pass to T.Crabtree vs. Chi, Sept. 13 (fake field goal)

Opponent (1): D.Posey blocked punt recovery in end zone at Hou, Oct. 14

TWO-POINT CONVERSIONS

Packers (1-3): A.Rodgers-J.Nelson pass vs. SF (Sept. 9)

Opponent (1-2): D.Brown run at Ind (Oct. 7)

PENALTIES AND REPLAY CHALLENGES

PENALTY STATISTICS

	Packers Packers	Opponent
Times Penalized after Offensive Gain	10	4
Gains Wiped Out, Offensive Penalties	112	23
Touchdowns Cost	1	0
Field Goals Cost	0	1
First Downs Lost	5	1
Intentional Grounding Penalties	0	0
Defensive Pass Interference, Times Flagged	5	5
Yards Given Up	114	85
Defensive 3rd/4th Down Flags (kept drive alive)	6	8
Kick/Punt Return Penalties	1	0
Return Yards Wiped Out	0	0

Touchdowns nullified — GREEN BAY (1): A.Rodgers 11-yard rush at Hou (Oct. 14) - OPPONENTS (0): None

2012 REPLAY CHALLENGES

PACKERS (2/4)

Date, Opp.	Initial Ruling	Ruling
9/13 vs. Chi	Bears had legal number of players Reversed, 12 men o	n the field
9/24 at Sea	A.Rodgers 0 sack, fourth down Reversed, A.Rodgers 1 rush,	first down
9/30 vs. NO	A.Rodgers incomplete pass to J.Nelson	Upheld
9/30 vs. NO	D.Brees 8 pass to J.Graham, complete	Upheld

OPPONENTS (0/2)

Date	, Opp.	Initial Ruling	Ruling
9/9	vs. SF	A.Rodgers 4 pass to J.Finley	Upheld, complete
9/9	vs. SF	A.Smith 1 pass to F.Gore	Upheld, short of line to gain

REPLAY ASSISTANT (4/9)

Last two minutes of the half, overtime, turnovers and scoring plays Initial Dulina

Date, Opp	<u>. Initiai Ruiing</u>	Kuling
9/9 vs. S	F K.Hunter 9 rush TD	Reversed, down at Green Bay 1
9/9 vs. S	F R.Cobb 75 punt return TD	Upheld, stayed inbounds
9/13 vs. C	hi J.Cutler pass intercepted by T.Williams	Upheld
9/13 vs. C	hi J.Kuhn 1 rush, first down	Upheld
9/13 vs. C	hi C.Woodson 6 INT return Reversed,	, down by contact at CHI 47 (0 return)
9/24 at Sea	a A.Rodgers 11 pass to G.Jennings TD .	. Reversed, out of bounds at Seattle 2
9/24 at Sea	a R.Wilson 24 pass to G.Tate TD	Upheld
10/7 at Inc	d A.Luck pass intercepted by T.Williams	Reversed, incomplete
10/7 at Inc	d A.Luck 7 rush, first down	Upheld

2012 PENALTIES ACCEPTED (47)

OFFENSE (18)
Holding (7) — B.Bulaga vs. SF (Sept. 9), at StL (Oct. 21); T.Lang vs. Chi (Sept. 13); J.Saturday at Sea (Sept. 24); T.Crabtree vs. NO (Sept. 30), at Ind (Oct. 7); M.Newhouse at Hou (Oct. 14)

Illegal Use of Hands (3) — T.Lang vs. SF (Sept. 9); J.Sitton at Sea (Sept. 24), vs. NO (Sept. 30)

False Start (3) — M.Newhouse vs. SF (Sept. 9); B.Bulaga vs. SF (Sept. 9), at StL (Oct. 21)

Pass Interference (2) — J.Jones vs. SF (Sept. 9); J.Finley at Hou (Oct. 14)

Delay of Game (1) — A.Rodgers vs. SF (Sept. 9)

Illegal Motion (1) — J.Finley at Ind. (Oct. 7)

Illegal Forward Pass (1) — A.Rodgers at Ind. (Oct. 7)

DEFENSE (22)

Duling

Pass Interference (5) — J.Bush vs. SF (Sept. 9); D.Smith vs. Chi (Sept. 13); S.Shields at Sea (Sept. 24), at Ind (Oct. 7), at Hou (Oct. 14)

Offsides (4) — J.Worthy at Sea (Sept. 24); B.Raji vs. NO (Sept. 30); C.Matthews at Ind (Oct. 7), at Hou (Oct. 14)

Unnecessary Roughness (4) -D.Smith at Sea (Sept. 24); B.Raji vs. NO (Sept. 30); N.Perry at Ind (Oct. 7); D.Moses at StL (Oct. 14)

Holding (3) — C.Woodson vs. SF (Sept. 9), at Sea (Sept. 24), at Ind (Oct. 7)

Roughing the Passer (2) — C.Matthews vs. SF (Sept. 9); E.Walden at Sea (Sept. 24)

Encroachment (2) — J.Worthy vs. NO (Sept. 30), at Ind (Oct. 7)

12 Men On The Field (1) — Team vs. Chi (Sept. 13)

Face Mask (1) — S.Shields at Ind (Oct. 7)

SPECIAL TEAMS (7)

Unnecessary Roughness (3) -D.Moses vs. Chi (Sept. 13); R.Francois at Sea (Sept. 24); J.Bush at Sea (Sept. 24)

False Start (1) - S.Shields vs. SF (Sept. 9)

Ineligible Man Downfield (1) — B.Saine at Sea (Sept. 24)

Holding (1) — B.Bulaga vs. NO (Sept. 30)

Encroachment (1) — M.Daniels vs. NO (Sept. 30)

2012 SUPERLATIVES

LONGEST RETURNS

Packers

Type	<u>Yards</u>	Opp, Date	<u>Player</u>
Punt	75t	vs. SF, Sept. 9	R.Cobb
Kickoff	46	at Hou, Oct. 14	R.Cobb
Interception	38	vs. Chi, Sept. 13	T.Williams
Kickoff	35	at Ind, Oct. 7	R.Cobb
Kickoff	34	at Ind, Oct. 7	R.Cobb

No. of returns 20-plus yards in length: 17 (14 kickoffs, 2 interceptions, 1 punt) No. of returns 40-plus yards in length: 2 (1 kickoff, 1 punt)

Opponent

Type	<u>Yards</u>	Opp, Date	<u>Player</u>
Kickoff	38	vs. Chi, Sept. 13	D.Hester
Kickoff	35	vs. NO, Sept. 30	D.Sproles
Kickoff	32	at StL, Oct. 21	I.Pead
Kickoff	32	vs. NO, Sept. 30	D.Sproles
Kickoff	31	at Hou. Oct. 14	K.Martin

No. of returns 20-plus yards in length: 13 (11 kickoffs, 1 interception, 1 punt) No. of returns 40-plus yards in length: 0

LONGEST PLAYS FROM SCRIMMAGE

Packe	rs		Opponent						
Yards	Opp.	<u>Play</u>	Yards	Opp.	Play				
52	at StL	A.Rodgers to J.Nelson	80t	vs. NO	D.Brees to J.Morgan				
49	vs. SF	A.Rodgers to J.Jones	56	at StL	S.Bradford to C.Givens				
48t	at Hou	A.Rodgers to T.Crabtree	41t	at Sea	R.Wilson to G.Tate				
41t	at Hou	A.Rodgers to J.Nelson	30	at Ind	A.Luck to R.Wayne				
39t	at StL	A.Rodgers to R.Cobb	29	at Ind	A.Luck to R.Wayne				

Long run:

41	at Ind	A.Green	
28	vs. Chi	R.Cobb	
20	at Sea	R Cohh	

No. plays 20-plus yards: 23 (20 pass, 3 run) No. plays 40-plus yards: 5 (4 pass, 1 run)

vs. SF vs. SF F.Gore

Long run:

23t

No. plays 20-plus yards: 25 (23 pass, 2 run) No. plays 40-plus yards: 3 (3 pass, 0 run)

F.Gore

WEEKLY INDIVIDUAL STATISTICAL LEADERS

PACKERS WEEKLY LEADERS

								Rush				Receiv	ing				
			Scoring	Passing		Carries		: Yards	;	Receptio	ns:	Yards	:	Tackles	(Solo)	Sacks	
9/9		San Francisco:	3 tied with 6	: A.Rodgers	303	C.Benson	9	: A.Rodgers	27	R.Cobb	9:	J.Jones	81	A.Hawk	17 (12)	C.Matthews	2.5
9/13		Chicago:	M.Crosby 11	: A.Rodgers	219	C.Benson	20	: C.Benson	81	J.Nelson	6:	J.Nelson	84	D.Smith	10 (6)	: C.Matthews	3.5
9/24	at	Seattle:	2 tied with 6	: A.Rodgers	223	C.Benson	17	: C.Benson	45	G.Jennings	6 :	J.Finley	60	R.Pickett	10 (4)	N.Perry	1
9/30		New Orleans:	J.Jones 12	: A.Rodgers	319	C.Benson	18	: C.Benson	84	J.Nelson	8 :	J.Nelson	93	M.Burnett	13 (6)	2 tied with	1
10/7	at	Indianapolis:	J.Jones 12	: A.Rodgers	235	A.Green	10	: A.Green	63	2 tied with	4 :	R.Cobb	82	M.Burnett	11 (8)	· 4 tied with	1
10/14	at	Houston:	J.Nelson 18	: A.Rodgers	338	A.Green	22	: A.Green	65	J.Nelson	9:	J.Nelson	121	A.Hawk	10 (8)	3 tied with	1
10/21	at	St. Louis:	2 tied with 12	: A.Rodgers	342	A.Green	20	A.Green	35	2 tied with	8	J.Nelson	122	E.Walden	12 (8)	3 tied with	1
10/28		Jacksonville:									:						
11/4		Arizona:		:		:		:			:					:	
11/18	at	Detroit:		:		:		:			:					:	
11/25	at	N.Y. Giants:		:		:		:			:					:	
12/2		Minnesota:		:		:		:	- :		:					:	
12/9		Detroit:		:		:		:	:		:					:	
12/16	at	Chicago:		:		:		:	:		:		:			:	
12/23		Tennessee:		:		:		:			:					:	
12/30	at	Minnesota:		:		•		:			:		:			:	

OPPONENTS WEEKLY LEADERS

	•																	
						Rush					Receiving							
			Scoring	:	Passing	1	Carries		: Yards	:	Reception	ns:	Yards	:	Tackles (S	Solo)	Sacks	
9/9		San Francisco:	D.Akers	12 :	Ale.Smith	211	F.Gore	16	F.Gore	112	M.Crabtree	7:	M.Crabtree	76:	N.Bowman	11 (8)	3 tied with	1
9/13		Chicago:	K.Davis	6:	J.Cutler	126	M.Bush	14	: M.Bush	54:	M.Forté	4:	M.Forté	49 :	L.Briggs	10 (7)	J.Peppers	2
9/24	at	Seattle:	G.Tate	12 :	R.Wilson	130	M.Lynch	25	M.Lynch	98 :	G.Tate	3 :	G.Tate	68 :	K.Wright	11 (4)	: C.Clemons	4
9/30		New Orleans:	G.Hartley	9 :	D.Brees	446	P.Thomas	9	D.Sproles	20 :	M.Colston	9 :	M.Colston	153 :	C.Lofton	12 (9)	None	
10/7	at	Indianapolis:	A.Vinatieri	10:	A.Luck	362	D.Brown	17	D.Brown	84 :	R.Wayne	13 :	R.Wayne	212 :	J.Freeman	8 (4)	C.Redding	2
10/14	at	Houston:	A.Foster	12:	M.Schaub	232	A.Foster	17	J.Forsett	47 :	A.Johnson	8 :	A.Johnson	75 :	G.Quin	8 (7)	J.Watt	2
10/21	at	St. Louis:	G.Zuerlein	8 :	S.Bradford	255	S.Jackson	12	S.Jackson	57 :	B.Gibson	5 :	C.Givens	73 :	J.Laurinaitis	14 (13)	3 tied with	1
10/28		Jacksonville:		:		:			:	:		:		:			:	
11/4		Arizona:		:					:	:		:		:			:	
11/18	at	Detroit:								:							:	
11/25	at	N.Y. Giants:															•	
12/2		Minnesota:		:					:			:		:				
12/9		Detroit:		:					:	:		:		:			:	
12/16	at	Chicago:		:					:	:		:		:			:	
12/23		Tennessee:		:		:			:	:		:		:			:	
12/30	at	Minnesota:		:					:	:		:		:			:	
				-					-					•				

TURNOVER STATISTICS AND NOTES

		acker Take \ways		-	Packers Give Aways				NFC	NFL
SF CHI Sea NO Ind Hou StL JAX ARI BYE Det NYG MIN DET Chi TEN Min	Int 0 4 0 0 1 3 1	Fum 0 0 0 0 0 0 0 0 0 0 0 0 0 0 0 0 0 0 0	Tot 0 4 0 0 1 3 1	Int 1	Fum 0 1 0 0 0 0 0 0	Tot 1 2 0 2 1 0 0	Diff -1 +2 0 -2 0 +3 +1	Cum -1 +1 +1 -1 -1 +2 +3	Rank 12t 6t 8 12 11t 7t 7	Rank 21t 10t 12t 19t 17t 10t 10
Total	9	0	9	4	2	6	+3	+3	7	10

Takeaway Breakdown Total Interceptions Fumble Rec. Points off Turnovers Touchdowns Field Goals Didn't attempt score	9 0 2 2	Opponent 6 4 2 31 4 1 0
TOUCHDOWN RETURNS Packers (0): None		
Opponent (0): None		

2012 RECORD WHEN
When Record
+4 turnover margin0-0
+3 turnover margin1-0
+2 turnover margin1-0
+1 turnover margin1-0
even turnover margin 0-2
-1 turnover margin 0-1
-2 turnover margin 1-0
-3 turnover margin 0-0
-4 turnover margin 0-0
recording 0 takeaways 1-2
recording 1 takeaway 1-1
recording 2 takeaways 0-0
recording 3 takeaways 1-0
recording 4 takeaways 1-0
recording 5 takeaways 0-0
recording 0 giveaways 2-1
recording 1 giveaway 0-2
recording 2 giveaways 2-0
recording 3 giveaways 0-0
recording 4 giveaways 0-0
recording 5 giveaways 0-0
recording 0 interceptions 1-2
recording 1 interception 1-1
recording 2 interceptions 0-0
recording 3 interceptions 1-0
recording 4 interceptions 1-0
surrendering 0 interceptions2-1
surrendering 1 interception2-2 surrendering 2 interceptions0-0
surrendering 2 interceptions0-0 surrendering 3 interceptions0-0
recovering 0 fumbles 4-3 recovering 1 fumble 0-0
recovering 2 fumbles 0-0 recovering 3 fumbles 0-0
losing 0 fumbles
losing 1 fumble2-0
losing 2 fumbles
losing 3 fumbles
.cog c fambleo

TAKEAWAY SUMMARY (9)

9/9 San Francisco: Chicago: T.Williams 2 (two interceptions), J.McMillian (interception), C.Woodson (interception)
9/24 at Seattle: New Orleans: None
10/7 at Indianapolis: Indianapolis: St. Louis: Jacksonville: 11/4 Arizona: Detroit: 11/25 at 11/25 at 11/25 at 12/2 Minnesota: Detroit: 12/16 at Chicago: 12/23 at Minnesota: 12/23 at Minnesota: 12/20 at Minnesota: Minnesota: Mone C.Hayward (interception)
C.Hayward (interception)
C.Hayward 1 (interception)

SEASON TOTALS: C.Hayward 4 (four interceptions), T.Williams 2 (two interceptions), J.McMillian 1 (interception), S.Shields 1 (interception), C.Woodson 1 (interception)

Note: Only fumbles lost are credited. Fumbles in which the team maintained possession are not included.

TAKEAWAY POINTS

Packers (20)

Da	<u>ate</u>	Opp.	Turnover	Result	Points
9/	13	vs. Chi	Interception	FG	3
9/	13	vs. Chi	Interception	TD	7
10	/14	at Hou	Interception	TD	7
10	/21	at StL	Interception	FG	3

Opponent (31)

Date	Opp.	Turnover	Result	Points
9/9	vs. SF	Interception	TD	7
9/13	vs. Chi	Interception	TD	7
9/30	vs. NO	Fumble	TD	7
9/30	vs. NO	Interception	FG	3
10/7	at Ind	Interception	TD	7

GIVEAWAY SUMMARY (6)

9/9		San Francisco:	A.Rodgers (interception)
9/13		Chicago:	J.Finley (fumble), A.Rodgers (interception)
9/24	at	Seattle:	None
9/30		New Orleans:	G.Harrell (fumble), A.Rodgers (interception)
10/7	at	Indianapolis:	A.Rodgers (interception)
10/14	at	Houston:	None
10/21	at	St. Louis:	None
10/28		Jacksonville:	
11/4		Arizona:	
11/18	at	Detroit:	
11/25	at	N.Y. Giants:	
12/2		Minnesota:	
12/9		Detroit:	
12/16	at	Chicago:	
12/23		Tennessee:	
12/30	at	Minneenta:	

SEASON TOTALS: A.Rodgers 4 (four interceptions), J.Finley 1 (fumble), G.Harrell 1 (fumble)

Note: Only fumbles lost are credited. Fumbles in which the team maintained possession are not included.

PLAYER PARTICIPATION

		_						_											_
_ WEEK	1	2	3	4		6	7	8	9	11	12	13	14	15	16	17	— Se		
<u>yer</u>	SF CUID	CHI	at SEA	NO	at IND	at HOU	at STL	<u>JAX</u>	ARI	at DET	at NYG	MIN	DET	at CHI	<u>TEN</u>	at MIN		GS I	
lay, Don on. Cedric	SUB	SUB	SUB RB	SUB	SUB	SUB IR-DFR	SUB										7 5	0 5	0
. ,	RB	RB		RB	RB		IR-DFR										5	5	U
op, Desmond	IR DC	IR	IR	IR	IR	IR	IR										-	-	-
el, Diondre	PS	PS	PS	PS	PS	PS	PS										-	-	-
tick, Brandon	PS	PS	PS	PS	PS	PS	PS										-	-	-
kin, Jarrett	INA	INA	INA	INA	INA	SUB	SUB										2	0 7	0
aga, Bryan	RT	RT	RT	RT	RT	RT	RT										7		0
nett, Morgan	FS	FS	FS	FS	FS CUD	FS CUD	FS CUID										7	7	0
sh, Jarrett	RCB	SUB	SUB	SUB	SUB	SUB	SUB										7	1	0
b, Randall	SUB	SUB	SUB	SUB	SUB	3WR	3WR										1	2	0
eman, B.J.	PS	PS	PS	PS	PS	PS	PS										-	-	-
btree, Tom	SUB	2TE	INA	2TE	2TE	TE	SUB										6	4	0
sby, Mason	SUB	SUB	SUB	SUB	SUB	SUB	SUB										/	0	0
iels, Mike	INA	SUB	SUB	SUB	INA	SUB	SUB										5	0	0
ko, Andrew	PS	PS	PS	PS	PS	PS	PS										-	-	-
trich-Smith, Evan		SUB	SUB	SUB	SUB	SUB	SUB										7	0	0
er, Donald	SUB	SUB	SUB	SUB	SUB	SUB	SUB											0	0
ey, Jermichael	TE	TE	TE	TE	TE	SUB	TE										7	6	0
ncois, Robert	SUB	SUB	SUB	SUB	SUB	SUB	SUB										7	0	0
de, Brett	SUB	SUB	SUB	SUB	SUB	SUB	SUB										7	0	0
en, Alex	DNP	SUB	DNP	SUB	SUB	RB	RB										5	2	2
, Lawrence	PS	PS	PS	PS	PS	PS	PS										-	-	-
rell, Graham	DNP	DNP	DNP	SUB	DNP	SUB	DNP										2	0	5
vk, A.J.	BLB	BLB	BLB	BLB	BLB	BLB	BLB										7	7	0
ward, Casey	SUB	SUB	SUB	SUB	SUB	SUB	RCB										7	1	0
ise, Davon	INA	INA	INA	INA	INA	INA	SUB										1	0	0
nings, Greg	WR	INA	WR	SUB	INA	INA	INA										3	2	0
nings, M.D.	SUB	SUB	SUB	SUB	SUB	SUB	38										7	1	0
es, Brad	SUB	SUB	SUB	SUB	SUB	SUB	MLB										7	1	0
es, James	3WR	WR	3WR	WR	WR	WR	WR										7	7	0
es, Johnny	IR	IR	IR	IR	IR	IR	IR										-	-	-
n, John	SUB	SUB	SUB	FB	SUB	SUB	SUB										/	1	0
g, T.J.	LG	LG	LG	LG	LG	LG	LG										/	7	0
imore, Jamari	INA	SUB	INA	SUB	SUB	SUB	SUB										5	0	0
nning, Terrell	SUB	INA	INA	INA	INA	INA	SUB										2	0	0
sthay, Tim	SUB	SUB	SUB	SUB	SUB	SUB	SUB										7	0	0
thews, Clay	ROLB	ROLB	ROLB	ROLB	ROLB	ROLB	ROLB										7	7	0
Cabe, Mike	IR	-	-	-	-	-	-										-	-	-
Aillian, Jerron	SUB	SUB	SUB	SUB	SUB	SUB	SUB										7	0	0
ling, Phillip	SUB	SUB	SUB	INA	-	-	-										3	0	0
ses, Dezman	SUB	SUB	SUB	SUB	SUB	SUB	SUB										/	0	0
I, Mike	SUS	SUS	SUS	SUS	SUB	SUB	SUB										3	0	0
son, Jordy	WR	WR	WR	SUB	SUB	WR	WR										/	5	0
vhouse, Marshall	LT	LT	LT	LT	LT	LT	LT										7	7	0
on, James	-		PS	PS	PS	PS	PS										-	-	-
ry, Nick	LOLB	LOLB	LOLB	LOLB	SUB	LOLB	INA										6	5	0
ett, Ryan	LDE	LDE	LDE	LDE	LDE	NT	NT										/	7	0
rless, Andrew	PUP	PUP	PUP	PUP	PUP	PUP	PUP										-	-	-
, B.J.	NT	NT	NT	NT	NT	INA	INA										5	5	0
nardson, Sean	INA	INA	INA	INA	INA	INA	SUB										1	0	0
lgers, Aaron	QB	QB	QB	QB	QB	QB	QB										7	7	0
s, Brandian	INA	PS	-	-	-	-	-										0	0	0
s, Jeremy	-	-	-	-	-	-	PS										-	-	-
ne, Brandon	SUB	SUB	SUB	SUB	SUB	SUB	IR										6	0	0
ırday, Jeff	С	C	C	C	C	C	C										7	7	0
tt, Chris	PS	PS	PS	PS	PS	PS	PS										-	-	-
rrod, Derek	PUP	PUP	PUP	PUP	PUP	PUP	PUP										-	-	-
elds, Sam	SUB	RCB	RCB	RCB	RCB	RCB	INA										6	5	0
on, Josh	RG	RG	RG	RG	RG	RG	RG										7	7	0
th, D.J.	MLB	MLB	MLB	MLB	MLB	MLB	IR										6	6	0
to, Vic	IR	-	-	-		-	-										-	-	-
ks, James	INA	INA	INA	INA	INA	SUB	DNP										1	0	1
or, Ryan	SUB	SUB	SUB	SUB	SUB	SUB	SUB										7	0	0
r, Marc	PS	-	-	-	-	-	-										-	-	-
derlin, Drew	-	-	-	-	-	-	PS										-	-	-
Roten, Greg	PS	PS	PS	PS	PS	INA	INA										0	0	0
den, Erik	SUS	SUB	SUB	SUB	LOLB	SUB	LOLB										6	2	0
te, Johnny	-	-	-	-	-	-	INA										0	0	0
	SUB	SUB	SUB	INA	3TE	INA	SUB										5	1	0
iams, D.J.		LCB	LCB	LCB	LCB	LCB	LCB										7	7	0
iams, D.J. iams, Tramon	LCB			-	DDE	RDE	RDE		1				1				6	6	0
iams, D.J. iams, Tramon	RDE	INA	RDE	RDE	RDE	UNE											U		U
iams, D.J. iams, Tramon ion, C.J. odson, Charles	RDE SS	SS	SS	SS	SS	SS	SS										7	7	0
iams, D.J.	RDE																-		

STARTERS IN BOLD AT POSITION; DNP — Did not play; INA — Inactive; IR — Injured reserve; IR-DFR — Injured reserve/Designated for return; PUP — Physically unable to perform; PS — Practice squad; SUB — Substitute; SUS — Reserve/Suspended; 2TE — started as second tight end; 3S — started as third safety; 3TE — started as third tight end; 3WR — started as third wide receiver

SEASON-HIGHS/W-L BREAKDOWN

INDIVIDUAL

Longest Scoring Run — 2, J.Kuhn, Oct. 7 at Indianapolis Longest Non-Scoring Run — 41, A.Green, Oct. 7 at Indianapolis

Longest Scoring Pass — 48, A.Rodgers to T.Crabtree, Oct. 14 at Houston Longest Non-Scoring Pass — 52, A.Rodgers to J.Nelson, Oct. 21 at St. Louis

Longest Kickoff Return — 46, R.Cobb, Oct. 14 at Houston Longest Punt Return — 75, R.Cobb, Sept. 9 vs. San Francisco Longest Interception Return — 38, T.Williams, Sept. 13 vs. Chicago

Longest Punt - 60, T.Masthay, Sept. 9 vs. San Francisco

Longest Field Goal — 54, M.Crosby, Sept. 13 vs. Chicago Most Field Goals Attempted — 4, M.Crosby, Oct. 21 at St. Louis Most Field Goals Made — 3, twice, most recently, M.Crosby, Oct. 21 at St. Louis

Most Touchdowns — 3, J.Nelson, Oct. 14 at Houston

Most Rushing Attempts — 22, A.Green, Oct. 14 at Houston Most Rushing Yards — 84, C.Benson, Sept. 30 vs. New Orleans

Most Passing Attempts — 44, A.Rodgers, Sept. 9 vs. San Francisco Most Passing Yards — 342, A.Rodgers, Oct. 21 at St. Louis Most Touchdown Passes — 6, A.Rodgers, Oct. 14 at Houston

Most Receptions - 9, twice, most recently J.Nelson, Oct. 14 at Houston Most Receiving Yards — 122, J.Nelson, Oct. 21 at St. Louis

Most Total Yards from Scrimmage — 122, J.Nelson, Oct. 21 at St. Louis

Most Defensive Interceptions - 2, twice, most recently C.Hayward, Oct. 14 at Houston Most Tackles — 17, A.Hawk, Sept. 13 vs. Chicago Most Solo Tackles — 12. A.Hawk, Sept. 13 vs. Chicago Most Sacks — 3.5, C.Matthews, Sept. 13 vs. Chicago Most Passes Defensed — 5, T.Williams, Oct. 7 at Indianapolis

<u>TEAM</u>

Offensive Most..

First Downs - 30, Sept. 30 vs. New Orleans Rushing Attempts — 31, Oct. 14 at Houston Rushing Yards — 149, Oct. 7 at Indianapolis Pass Attempts — 44, Sept. 9 vs. San Francisco Completions - 31, Sept. 30 vs. New Orleans

TDs Thrown — 6, Oct. 14 at Houston
Ints. Thrown — 1, four times, most recently Oct. 7 at Indianapolis

Net Passing Yards — 332, Oct. 21 at St. Louis Offensive Plays — 70, Oct. 14 at Houston Total Offense — 427, Oct. 14 at Houston Time of Possession - 33:39, Sept. 24 at Seattle Turnovers — 2, twice, most recently Sept. 30 vs. New Orleans

Fumbles — 1, three times, most recently Sept. 30 vs. New Orleans Fumbles Lost — 1, twice, most recently Sept. 30 vs. New Orleans

Longest Scoring Drives

Plays — 16, twice, most recently Oct. 14 at Houston

Yards - 92, Sept. 30 vs. New Orleans Time - 6:56, Oct. 21 at St. Louis

Shortest Scoring Drives

Plays — 1, Sept. 13 vs. Chicago Yards — -3, Oct. 21, at St. Louis Time - 0:05, Sept. 13 vs. Chicago

Defensive Fewest...

First Downs Allowed — 11, Sept. 13 vs. Chicago Rushing Att. Allowed — 19, Sept. 30 vs. New Orleans Rushing Yards Allowed — 45, Sept. 30 vs. New Orleans Pass Att. Allowed — 21, Sept. 24 at Seattle Pass Comp. Allowed — 10, Sept. 24 at Seattle Net Passing Yards Allowed — 74, Sept. 13 vs. Chicago Total Plays Allowed — 51, Sept. 24 at Seattle Total Yards Allowed — 168, Sept. 13 vs. Chicago

Defensive Most..

Takeaways — 4, Sept. 13 vs. Chicago Interceptions — 4, Sept. 13 vs. Chicago Fumbles Forced — 1, three times, most recently Oct. 14 at Houston Fumbles Recovered — None Passes Defensed — 15, Oct. 7 at Indianapolis Sacks — 7, Sept. 13 vs. Chicago

201	2 regular se	eason	2011	regular se	ason	2010 ו	egular sea	son	1992-pr	esent	
<u>Home</u>	Road	Overall:	<u>Home</u>	Road	<u>Overall</u>	: Home	Road	Overall	: Home	Road	<u>Overall</u>
Overall2-1	2-2	4-3	8-0	7-1	15-1	7-1	3-5	10-6	124-39	85-81	207-120
On Grass2-1	1-0	3-1	8-0	3-1	11-1	7-1	1-2	8-3	124-39	47-32	171-71
On Artificial Surfaces	1-2	1-2	0-0	4-0	4-0	: 0-0	2-3	2-3	: 0-0	36-49	36-49
In Open-Air Stadiums	0-1	2-2	8-0	3-1	10-1	7-1	2-3	9-4	124-39	51-50	175-89
In Indoor Stadiums0-0	2-1	2-1	0-0	3-0	3-0	0-0	1-2	1-2	0-0	31-30	31-30
vs. Division Opponents	0-0	1-0	3-0	3-0	6-0	3-0	1-2	4-2	57-13	37-33	95-46
vs. NFC	1-1	3-2	6-0	6-0	12-0	: 6-0	2-4	8-4	97-26	63-59	160-85
vs. AFC	1-1	1-1	2-0	1-1	3-1	1-1	1-1	2-2	27-13	20-22	47-35
When scoring first	1-1	3-1	6-0	2-0	8-0	5-1	2-4	7-5	85-15	52-33	137-48
When Opponent scored first0-1	1-1	1-2	2-0	5-1	7-1	2-0	1-1	3-1	38-24	31-48	69-72
In overtime	0-0	0-0	0-0	0-0	0-0	: 0-1	0-1	0-2	5-3	1-5	6-8
When leading after first quarter	2-1	2-1	8-0	2-0	10-0	3-1	1-2	4-3	70-11	46-21	116-32
When leading at halftime2-0	2-1	4-1	8-0	4-0	12-0	5-0	3-3	8-3	97-8	66-25	163-33
When leading after third quarter1-0	2-1	3-1	8-0	7-0	15-0	6-0	3-4	9-4	102-5	77-21	179-26
When trailing after first quarter	0-0	0-1	0-0	3-1	3-1	1-0	2-0	3-0	24-21	14-37	38-58
When trailing at halftime0-1	0-1	0-2	0-0	3-1	3-1	2-0	0-1	2-1	18-26	14-50	32-76
When trailing after third quarter	0-1	1-2	0-0	0-1	0-1	: 0-1	0-1	0-2	: 14-31	3-60	17-91
When tied at halftime	0-0	0-0	0-0	0-0	0-0	0-1	0-1	0-2	9-5	3-6	12-11
On Thursday	0-0	1-0	1-0	1-0	2-0	: 0-0	0-0	0-0	3-0	4-5	7-5
On Friday	0-0	0-0	0-0	0-0	0-0	: 0-0	0-0	0-0	: 0-0	1-0	1-0
On Saturday	0-0	0-0	0-0	0-0	0-0	: 0-0	0-0	0-0	1-0	2-0	3-0
On Sunday/Early Games	1-1	1-1	3-0	1-1	4-1	3-1	2-3	5-4	81-23	37-42	118-65
On Sunday/Late Afternoon Games	0-0	1-1	2-0	4-0	6-0	2-0	1-0	3-0	20-10	18-17	38-26
On Sunday/Night Games0-0	1-0	1-0	1-0	1-0	2-0	2-0	0-1	2-1	10-2	9-2	19-4
On Monday	0-1	0-1	1-0	0-0	0-0	0-0	0-1	0-1	10-5	11-15	21-20
When Packers had 100-yard rusher 0-0	0-0	0-0	0-0	0-0	0-0	0-0	0-1	0-1	33-8	25-8	58-16
When Packers had 100-yard receiver	2-0	2-0	5-0	4-0	9-0	5-1	1-2	6-3	56-14	34-28	90-42
When Packers had 300-yard passer 1-1	2-0	3-1	4-0	5-0	9-0	: 1-1	1-2	2-3	28-12	27-15	55-27
When Opponent had 100-yard rusher0-1	0-0	0-1	3-0	1-0	4-0	1-0	1-1	2-1	: 121-17	16-23	37-40
When Opponent had 100-yard receiver 1-0	0-1	1-1	4-0	4-0	8-0	2-1	0-1	2-2	37-13	23-29	60-42
When Opponent had 300-yard passer 1-0	0-1	1-1	4-0	4-0	8-0	2-0	0-1	2-1	17-7	13-15	30-22
		:				:			:		

TRANSACTIONS BY DATE

3/23 Signed DT Daniel Muir and C Jeff Re-signed CB Jarrett Bush 3/26 Signed DE Anthony Hargrove 3/30 Released T Chad Clifton; Re-signed 4/23 LB Erik Walden 4/26 Released S Nick Collins Signed RB Du'ane Bennett, C/G Tommie Draheim, TE Cameron Ford, T Mike McCabe, WR Dale Moss and CB Dion Turner Signed LB Dezman Moses and WR Marcus Rivers Signed G/T Don Barclay, G Jaymes Brooks, TE Eric Lair and RB Marc Signed FB Nic Cooper and S Sean 5/8 Richardson Signed QB B.J. Coleman and S Jerron McMillian Signed DT Mike Daniels, T Andrew Datko, CB Casey Hayward, LB Terrell Manning and DE Jerel Worthy Signed T Shea Allard, WR Jarrett Boykin, G Grant Cook, WR Curenski Gilleylen, CB Otis Merrill and LB Nick Perry; Waived T Chris Campbell

Signed DE Phillip Merling; Waived TE

Claimed S Micah Pellerin off waivers

Signed G Greg Van Roten; Waived

G Grant Cook; Released S Charlie

from Indianapolis Colts; Waived WR

Cameron Ford and QB Nick Hill

Signed TE Brandon Bostick

Signed TE DeMarco Cosby

Marcus Rivers

Peprah

5/23

5/30

6/25

7/30

- 8/3 Signed P Tim Masthay to contract extension
 8/8 Signed G/T Reggie Wells; Claimed
 - Signed G/T Reggie Wells; Claimed WR Andrew Brewer off waivers from Philadelphia Eagles; Placed G Jaymes Brooks (hamstring) on reserve/physically unable to perform list; Placed T Mike McCabe (hip) on injured reserve.
- 8/12 Signed RB Cedric Benson; Placed TE Eric Lair (knee) on injured reserve. 8/14 Signed G T.J. Lang to contract exten-
- 8/24 Waived WR Andrew Brewer, S Micah Pellerin, T Herb Taylor and CB Dion Turner; Released DE Anthony
- Hargrove
 Waived FB Jon Hoese and DE Jarius
 Wynn; Placed TE Andrew Quarless
 (knee) and LB Frank Zombo (hamstring) on physically unable to perform; Placed RB Du'ane Bennett
 (knee), LB Desmond Bishop (hamstring), TE DeMarco Cosby (hamstring), G Ray Dominguez (ankle),
 DE Johnny Jones (knee) and WR
 Shaky Smithson (ankle) on injured

reserve

8/31 Waived T Shea Allard, WR Diondre Borel, TE Brandon Bostick, QB B.J. Coleman, FB Nic Cooper, T Andrew Datko, C/G Tommie Draheim, C/G Sampson Genus, WR Curenski Gilleylen, WR Tori Gurley, DE Lawrence Guy, S Anthony Levine, CB Otis Merrill, WR Dale Moss, RB Marc Tyler and G Greg Van

- Roten; Released DT Daniel Muir and G/T Reggie Wells; Placed T Derek Sherrod (leg) on physically unable to perform; Placed LB Vic So'oto (ankle) on injured reserve
- 9/2 Signed WR Diondre Borel, TE Brandon Bostick, QB B.J. Coleman, T Andrew Datko, DE Lawrence Guy, G Chris Scott, RB Marc Tyler and G Greg Van Roten to practice squad
- 9/10 Activated LB Erik Walden from reserve/suspended list; Waived CB Brandian Ross
- 9/11 Signed CB Brandian Ross to practice squad; Waived RB Marc Tyler from practice squad
- 9/19 CB Brandian Ross signed by Oakland Raiders from practice squad
- 9/20 Signed CB James Nixon to practice squad 10/6 Activated DE Mike Neal from exempt
- status; Released DE Phillip Merling
 10/10 Placed RB Cedric Benson on injured
 reserve (foot); designated for return
 10/13 Signed G Greg Van Roten to active
- roster
 10/15 Claimed RB Johnny White off waivers from Buffalo Bills; Placed RB Brandon Saine on injured reserve
- 10/17 Placed LB D.J. Smith on injured reserve (knee); Signed WR Jeremy Ross and DE Drew Vanderlin to practice squad

TRANSACTIONS BY PLAYER

Allard, She	a - T
5/14/12	Signed
8/31/12	Waived
Barclay, Do	on - G/T
5/7/12	
Bennett, Di	
	Signed
8/27/12	Placed on injured reserve (knee)
Benson, Ce	
8/12/12	
10/10/12	Placed on injured reserve (foot);
10/10/12	designated for return
Dichon Do	smond - LB
8/27/12	Placed on injured reserve
0/2//12	
Davel Dies	(hamstring)
Borel, Dior	
8/31/12	
9/2/12	
Bostick, Br	
5/30/12	
8/31/12	Waived
9/2/12	Signed to practice squad
Boykin, Jai	
5/14/12	
Brewer, An	
8/8/12	Claimed off waivers from
	Philadelphia Eagles
8/24/12	Waived
Brooks, Jay	/mes - G
5/7/12	Signed Placed on reserve/physically
8/8/12	Placed on reserve/physically
	unable to perform (hamstring)
Bush, Jarre	
	Re-signed
Campbell,	
	Waived
Clifton. Cha	
	Released
Coleman, E	
5/10/12	Signed
8/31/12	Waived
	Signed to practice squad
Collins, Ni	
4/26/12	Released
Cook, Gran	
5/14/12	
6/25/12	Waived

```
Cooper, Nic - FB
5/8/12 Sign
              Signed
              Waived
  8/31/12
Cosby, DeMarco - TE
              Signed
Placed on injured reserve
  7/30/12
8/27/12
(hamstring)

Daniels, Mike - DE
  5/11/12 Signed
Datko, Andrew - T
  5/11/12
8/31/12
              Signed Waived
   9/2/12
              Signed to practice squad
Dominguez, Ray - G
  8/27/12
              Placed on injured reserve (ankle)
Draheim, Tommie - C/G
5/3/12 Signed
  8/31/12
              Waived
Ford, Cameron - TE
  5/3/12
5/23/12
              Signed
Waived
Genus, Sampson - C/G
8/31/12 Waived
Gilleylen, Curenski - WR
  5/14/12
8/31/12
              Signed
Waived
Gurley, Tori - WR
  8/31/12
              Waived
Guy, Lawrence - DE
              Waived
   9/2/12
              Signed to practice squad
Hargrove, Anthony - DE
  3/30/12
              Signed
              Released
  8/24/12
Hayward, Casey - CB
5/11/12 Signed Hill. Nick - QB
              Waived
Hoese, Jon - FB
8/27/12 Waived
Jones, Johnny - DE
8/27/12 Placed on injured reserve (knee)
Lair, Eric - TE
              Signed
  8/12/12
              Placed on injured reserve (knee)
Lang, T.J. - G
8/14/12 Si
              Signed contract extension
Levine, Anthony - S
```

S	BY	PLAYER
Ma	nning, T	errell - LB
Ma	5/11/12 i sthay, Ti	Signed m - P
IVIC	8/3/12	Signed contract extension
Mc	Cabe, Mi	ike - T
	5/3/12	Signed
Mc		Placed on injured reserve (hip) Jerron - S
	5/10/12	
Me	rling, Ph	illip - DE
	5/23/12	Signed
	0/6/12 errill, O tis	Released
5	5/14/12	Signed
	3/31/12	Waived
Mo		man - LB
Ma	5/4/12 ss, Dale	Signed
IVIU	5/3/12	Signed
8	3/31/12	Waived
	ir, Danie	
	3/23/12	
	3/31/12 al, Mike	Released
		Activated from exempt status
Nix	con, Jame	es - CB
		Signed to practice squad
Pel	l <mark>lerin, M</mark> i 6/1/12	cah - S Claimed off waivers from
	0/1/12	Indianapolis Colts
8	3/24/12	Waived
	prah, Cha	arlie - S
	5/25/12	Released
	rry, Nick 5/14/12	
		ndrew - TE
	3/27/12	Placed on reserve/physically
		unable to perform (knee)
Ric		, Sean - S
Riv	5/8/12	Signed cus - WR
m	5/4/12	
	6/1/12	Waived
	ss, Branc	
		Waived
)/11/12)/19/12	Signed to practice squad Signed by Oakland Raiders
	ss, Jeren	
10)/17/12	Signed to practice squad

Saine, Bran	
	Placed on injured reserve (knee)
Saturday, J	
3/23/12	Signed
Scott, Chris	- Ğ
9/2/12	Signed to practice squad
Sherrod, De	
8/31/12	Placed on reserve/physically
	unable to perform (leg)
Smith, D.J.	
	Placed on injured reserve (knee)
Smithson, S	
8/27/12	Placed on injured reserve (ankle)
So'oto, Vic	
	Placed on injured reserve (ankle
Taylor, Herl	
	Waived
Turner, Dio	
5/3/12	
8/24/12	
Tyler, Marc	
5/7/12	
8/31/12	
9/2/12	Signed to practice squad
9/11/12	Waived from practice squad
Vanderlin, I	Drew - DE
10/17/12	Signed to practice squad
Van Roten,	
6/25/12	Signed
8/31/12	Waived
9/2/12	Signed to practice squad
10/13/12	
Walden, Eri	
4/23/12	Re-signed
9/10/12	Activated from reserve/suspende
W-II- B	list
Wells, Reg	
8/8/12	Signed
8/31/12	
White, John	
10/15/12	Claimed off waivers from Buffald Bills
Worthy, Jer	
5/11/12	Signed

Wynn, Jarius - DE

8/27/12 Waived Zombo, Frank - LB

8/27/12

Placed on reserve/physically

unable to perform (hamstring)

THE LAST TIME

Regular-Season Games Only

RUSHING

200 Yards Rushing, Individual

BY PACKERS — Ahman Green, Dec. 28, 2003, vs. Denver (218 yards) BY OPPONENT — Shaun Alexander, Nov. 27, 2006, at Seattle (201 yards)

100 Yards Rushing, Individual
BY PACKERS — Brandon Jackson, Oct. 10, 2010, at Washington (115 yards)
BY OPPONENT — Frank Gore, Sept. 9, 2012, vs. San Francisco (112 yards)

100 Yards Rushing, Individual, One Half
BY PACKERS — Ryan Grant, Oct. 25, 2009, at Cleveland (100 yards in second half)

BY OPPONENT — Adrian Peterson, Oct. 23, 2011, at Minnesota (106 yards in second half)

100 Yards Rushing and Receiving, Individual
BY PACKERS — Never
BY OPPONENT — Darrin Nelson, Nov. 13, 1983, at Minnesota (119 yards rushing, 137 receiving)

Two 100-Yard Rushers
BY PACKERS — Ryan Grant (106 yards) and DeShawn Wynn (106), Dec. 28, 2008, vs. Detroit

BY OPPONENT - Tony Dorsett (149 yards) and Robert Newhouse (101), Nov. 12, 1978, vs. Dallas at Milw.

Two 100-Yard Rushers and Two 100-Yard Receivers
BY PACKERS — Ryan Grant (106 yards) and DeShawn Wynn (106), Dec. 28, 2008, vs. Detroit, Donald Driver (111 yards) and Greg Jennings (101 yards), Dec. 28, 2008, vs. Detroit* BY OPPONENT — Never

*First time in NFL history

Four Touchdowns Rushing, Individual
BY PACKERS — Dorsey Levens, Jan. 2, 2000, vs. Arizona (8, 1, 5, 1 yards)
BY OPPONENT — DeAngelo Williams, Nov. 30, 2008, vs. Carolina (1, 1, 1, 1 yards)

Three Touchdowns Rushing, Individual
BY PACKERS — Ahman Green, Oct. 20, 2002, vs. Washington (24, 2, 8 yards)
BY OPPONENT — DeAngelo Williams, Nov. 30, 2008, vs. Carolina (1, 1, 1, 1 vards)

Two Touchdowns Rushing, Individual
BY PACKERS — Ryan Grant, Dec. 11, 2011, vs. Oakland (47, 6 yards)
BY OPPONENT — Arian Foster, Oct. 14, 2012, at Houston (1, 1 yards)

PASSING

400 Yards Passing, Individual
BY PACKERS — Matt Flynn, Jan. 1, 2012, vs. Detroit (480 yards)
BY OPPONENT — Drew Brees, Sept. 30, 2012, vs. New Orleans (446 yards)

300 Yards Passing, Individual

BY PACKERS — Aaron Rodgers, Oct. 21, 2012, at St. Louis (342 yards) BY OPPONENT — Andrew Luck, Oct. 7, 2012, at Indianapolis (362 yards)

Six Touchdown Passes, Individual
BY PACKERS — Aaron Rodgers, Oct. 14, 2012, at Houston (41, 6, 21, 1, 48, 18

BY OPPONENT — Tommy Kramer, Sept. 28, 1986, at Minnesota (23, 13, 36, 2, 17, 7 yards)

Five Touchdown Passes, Individual
BY PACKERS — Aaron Rodgers, Oct. 14, 2012, at Houston (41, 6, 21, 1, 48, 18 yards)

BY OPPONENT — Matthew Stafford, Jan. 1, 2012, vs. Detroit (8, 13, 2, 5, 12 yards)

Four Touchdown Passes, Individual BY PACKERS — Aaron Rodgers, Oct. 14, 2012, at Houston (41, 6, 21, 1, 48, 18 vards)

BY OPPONENT — Matthew Stafford, Jan. 1, 2012, vs. Detroit (8, 13, 2, 5, 12 yards)

Three Touchdown Passes, Individual
BY PACKERS — Aaron Rodgers, Oct. 21, 2012, at St. Louis (3, 5, 39 yards)
BY OPPONENT — Drew Brees, Sept. 30, 2012, vs. New Orleans (20, 6, 80 yards)

Six Interceptions Thrown, Individual
BY PACKERS — Tom O'Malley, Sept. 17, 1950, vs. Detroit
BY OPPONENT — Don Horn, Sept. 26, 1971, vs. Denver at Milw.

Five Interceptions Thrown, Individual
BY PACKERS — Brett Favre, Oct. 30, 2005, at Cincinnati
BY OPPONENT — Rich Gannon, Oct. 28, 1990, vs. Minnesota at Milw.

Four Interceptions Thrown, Individual
BY PACKERS — Brett Favre, Dec. 25, 2005, vs. Chicago
BY OPPONENT — Jay Cutler, Sept. 13, 2012, vs. Chicago

RECEIVING

10 or More Receptions, Individual
BY PACKERS — Donald Driver, Nov. 22, 2007, at Detroit (10 receptions)
BY OPPONENT — Reggie Wayne, Oct. 7, 2012, at Indianapolis (13 receptions)

200 Yards Receiving, IndividualBY PACKERS — Javon Walker, Sept. 26, 2004, at Indianapolis (200 yards)
BY OPPONENT — Reggie Wayne, Oct. 7, 2012, at Indianapolis (212 yards)

100 Yards Receiving, Individual
BY PACKERS — Jordy Nelson, Oct. 21, 2012, at St. Louis (122 yards)
BY OPPONENT — Reggie Wayne, Oct. 7, 2012, at Indianapolis (212 yards)

100 Yards Receiving, One Half, Individual
BY PACKERS — James Jones, Oct. 9, 2011, at Atlanta (132 yards in second half)

BY OPPONENT — Reggie Wayne, Oct. 7, 2012, at Indianapolis (108 yards in second half)

Two 100-Yard Receivers

BY PACKERS — Jordy Nelson (121 yards) and Randall Cobb (102 yards), Oct. 14, 2012, at Houston

BY OPPONENT — Calvin Johnson (244 yards) and Brandon Pettigrew (116), Jan. 1, 2012, vs. Detroit

Four Touchdown Receptions, Individual
BY PACKERS — Sterling Sharpe, Nov. 24, 1994, at Dallas (1, 36, 30, 5 yards)
BY OPPONENT — Never

Three Touchdown Receptions, Individual
BY PACKERS — Jordy Nelson, Oct. 14. 2012, at Houston (41, 21, 1 yards)
BY OPPONENT — Vincent Jackson, Nov. 6, 2011, at San Diego (23, 5, 29 yards)

Two Touchdown Receptions, Individual
BY PACKERS — Randall Cobb, Oct. 21, 2012, at St. Louis (5, 39 yards)
BY OPPONENT — Golden Tate, Sept. 24, 2012, at Seattle (41, 24 yards)

INTERCEPTIONS

Four Interceptions, Individual BY PACKERS — Willie Buchanon, Sept. 24, 1978, at San Diego BY OPPONENT — Never

Three Interceptions, Individual

BY PACKERS — Tom Flynn, Oct. 28, 1984, vs. Detroit BY OPPONENT — Vencie Glenn, Dec. 27, 1992, at Minnesota

Two Interceptions, Individual
BY PACKERS — Casey Hayward, Oct. 14, 2012, at Houston
BY OPPONENT — Jason David, Nov. 24, 2008, at New Orleans

Interception Returned for Touchdown
BY PACKERS — Clay Matthews, Dec. 4, 2011, at N.Y. Giants (38 yards)
BY OPPONENT — Kyle Arrington, Dec. 19, 2010, at New England (36 yards)

TOUCHDOWNS

Five Touchdowns, Individual
BY PACKERS — Paul Hornung, Dec. 12, 1965, at Baltimore (2-, 9-, 3-yard runs; 50-, 65-yard receptions) BY OPPONENT — Never

Four Touchdowns, Individual

BY PACKERS — Dorsey Levens, Jan. 2, 2000, vs. Arizona (8-, 1-, 5-, 1-yard runs)

BY OPPONENT — DeAngelo Williams, Nov. 30, 2008, vs. Carolina (1-, 1-, 1-, 1-yard runs)

Three Touchdowns, Individual
BY PACKERS —Jordy Nelson, Oct. 14, 2012, at Houston (41-, 21-, 1-yard receptions)

BY OPPONENT — Vincent Jackson, Nov. 6, 2011, at San Diego (23-, 5-, 29-yard receptions)

THE LAST TIME

FIELD GOALS/PATs

Five Field Goals Made, Individual

BY PACKERS — Ryan Longwell, Sept. 24, 2000, at Arizona (38, 47, 48, 37, 22 yards)

BY OPPONENT — Jason Hanson, Nov. 27, 2003, at Detroit (42, 28, 49, 46, 32 yards)

Four Field Goals Made, Individual
BY PACKERS — Mason Crosby, Dec. 11, 2011, vs. Oakland (34, 38, 49, 33 yards)
BY OPPONENT — Ryan Succop, Dec. 18, 2011, at Kansas City (19, 32, 46, 20 yards)

60-Yard Field Goal

BY PACKERS — Never

BY OPPONENT — David Akers, Sept. 9, 2012, vs. San Francisco (63 yards)

50-Yard Field Goal
BY PACKERS — Mason Crosby, Sept. 13, 2012, vs. Chicago (54 yards)
BY OPPONENT — Greg Zuerlein, Oct. 21, 2012, at St. Louis (50 yards)

BY PACKERS — Johnny Jolly, Sept. 27, 2009, at St. Louis (48-yard Josh Brown attempt)

BY OPPONENT — Jay Ratliff, Nov. 7, 2010, vs. Dallas (54-yard Mason Crosby attempt)

<u>Two-Point Conversion</u> BY PACKERS — Jordy Nelson, Sept. 9, 2012, vs. San Francisco (pass from Aaron Rodgers)

BY OPPONENT — Donald Brown, Oct. 7, 2012, at Indianapolis (rush)

Point After Touchdown Missed BY PACKERS — Mason Crosby, Dec. 11, 2011, vs. Oakland (blocked, fifth attempt)

BY OPPONENT — John Kasay, Oct. 3, 2005, at Carolina (blocked, second attempt)

Blocked Point After Touchdown

BY PACKERS — Cullen Jenkins, Oct. 3, 2005, at Carolina (John Kasay, second

BY OPPONENT — Desmond Bryant, Dec. 11, 2011, vs. Oakland (Mason Crosby, fifth attempt)

PUNTING

70-Yard Punt
BY PACKERS — Tim Masthay, Dec. 18, 2011, at Kansas City (71 yards)
BY OPPONENT — Jon Ryan, Sept. 24, 2012, at Seattle (73 yards)

60-Yard Punt BY PACKERS — Tim Masthay, Sept. 9, 2012, vs. San Francisco (60 yards) BY OPPONENT — Jon Ryan, Sept. 24, 2012, at Seattle (66 yards)

Blocked Punt

BY PACKERS — Marcus Wilkins, Sept. 29, 2003, at Chicago (Brad Maynard, punter)

BY OPPONENT — Bryan Braman, Oct. 14, 2012, at Houston (Tim Masthay, punter)

10 Punts, Individual
BY PACKERS — Jon Ryan, Nov. 19, 2006, vs. New England (10 punts; 459 yards)
BY OPPONENT — Chris Kluwe, Dec. 21, 2006, vs. Minnesota (10 punts; 434 vards)

No Punts
BY PACKERS — Dec. 17, 1989, at Chicago BY OPPONENT — Nov. 22, 1981, at Tampa Bay

OTHER SPECIAL TEAMS

Kickoff Returned for Touchdown
BY PACKERS — Randall Cobb, Sept. 8, 2011, vs. New Orleans (108 yards)
BY OPPONENT — Jerry Azumah, Dec. 7, 2003, vs. Chicago (88 yards)

Punt Returned for Touchdown
BY PACKERS — Randall Cobb, Sept. 9, 2012, vs. San Francisco (75 yards)
BY OPPONENT — Darren Sproles, Sept. 8, 2011, vs. New Orleans (72 yards)

Blocked (Opponent) Field Goal Returned for Touchdown

BY PACKERS — Willie Buchanon, Dec. 17, 1972, at New Orleans (57 yards) BY OPPONENT — Shawn Springs, Nov. 1, 1999, vs. Seattle (61 yards)

BIocked Punt Returned for Touchdown
BY PACKERS — Tiger Greene, Dec. 2, 1990, at Minnesota (36 yards; Harry Newsome, punter)

BY OPPONENT — DeVier Posey, Oct. 14, 2012, at Houston (0 yards; Tim Masthay, punter)

Recovered Own Onside Kick Attempt

BY PACKERS — Jamari Lattimore, Oct. 21, 2012, at St. Louis (Mason Crosby,

BY OPPONENT — Darrell Stuckey, Nov. 6, 2011, at San Diego (Nick Novak, kicker)

OTHER DEFENSE

Shutout Posted
BY PACKERS — Oct. 31, 2010, at N.Y. Jets (9-0)
BY OPPONENT — Nov. 19, 2006, vs. New England (35-0)

Fumble Returned for Touchdown
BY PACKERS — Erik Walden, Dec. 11, 2011, vs. Oakland (5 yards)
BY OPPONENT — Jermaine Phillips, Sept. 28, 2008, at Tampa Bay (38 yards)

Safety Scored BY PACKERS — - Team, Jan. 3, 2010, at Arizona (Reggie Wells penalized for holding in the end zone)

BY OPPONENT — Rolando McClain, Dec. 11, 2011, vs. Oakland (Matt Flynn tackled)

<u>Five Sacks, Individual</u>
BY PACKERS — Vonnie Holliday, Dec. 22, 2002, vs. Buffalo
BY OPPONENT — Antwan Odom, Sept. 20, 2009, vs. Cincinnati

Four Sacks, Individual
BY PACKERS — Kabeer Gbaja-Biamila, Jan. 2, 2005, at Chicago
BY OPPONENT — Chris Clemons, Sept. 24, 2012, at Seattle

Three Sacks, Individual

BY PACKERS — Clay Matthews, Sept. 13, 2012, vs. Chicago (3.5 sacks) BY OPPONENT — Chris Clemons, Sept. 24, 2012, at Seattle (4.0 sacks)

MISCELLANEOUS

No Penalties
BY PACKERS — Dec. 25, 2011, vs. Chicago BY OPPONENT — Dec. 14, 1997, at Carolina

Game Without Touchdown

BY PACKERS — Dec. 12, 2010, at Detroit BY OPPONENT — Oct. 16, 2011, vs. St. Louis

50 Points, Game

BY PACKERS — 52, Oct. 9, 2005, vs. New Orleans BY OPPONENT — 51, Nov. 24, 2008, at New Orleans

40 Points, Game
BY PACKERS — 42, Oct. 14, 2012, at Houston
BY OPPONENT — 41, Jan. 1, 2012, vs. Detroit

500 Yards Total OffenseBY PACKERS — 550, Jan. 1, 2012, vs. Detroit
BY OPPONENT — 575, Jan. 1, 2012, vs. Detroit

Green Bay 17, Denver 17, Sept. 20, 1987, at Milwaukee

GREEN BAY, Wis. — With the arrival of Randy Moss and a few other additions in the offseason, quarterback Alex Smith knew the San Francisco 49ers were serious about beefing up their passing game.

And while the 49ers aren" going to stray completely from the defense and running game-based formula that got them to the NFC Championship game last season, Smith hoped he gave future opponents a few things to think about with his play in Sunday's 30-22 victory over the Green Bay Packers at Lambeau Field.

Smith was 20 of 26 for 211 yards with two touchdowns and no interceptions, spreading the ball around to six different receivers — including Moss and fellow offseason addition Mario Manningham.

Smith got Moss involved early on, finding him wide open in the end zone for a 14-yard touchdown in the second quarter

Things went so well for San Francisco that when David Akers tried a 63-yard field goal at the end of the first half, it bounced off the crossbar and Facing a Packers team that lost only once in the 2011 regular season was a tough opening road test, the 49ers were more than ready.

Still, the most impressive part of Sunday's effort was on defense, where the 49ers smothered quarterback Aaron Rodgers and the Packers offense then kept going through the uprights to tie an NFL record.

for three quarters, then made one last stand to stop a late rally to seal the win.

The 49ers took a 16-point lead into the fourth quarter, then twice let Rodgers and the Packers cut the lead to 8. But the defense held firm on a potential game-tying drive in the final minutes.

get them back to the Super Bowl after coming up short in the playoffs last season.

Rodgers finished 30 of 44 for 303 yards with two touchdowns and an interception, but the Packers couldn't really move the ball before the fourth It was a harsh reality check for the Packers, who came into their opener with hopes that a rebuilt defense and improved running game could help

Rodgers also finished the game as the Packers' leading rusher, with new addition Cedric Benson gaining just 18 yards on nine carries.

OFFICIALS — Referee: David White (128); Umpire: Mike Hannon (44); Head Linesman: Ed Schmid (91); Line Judge: Greg Nowak (137); Side Judge: Barry Wilson (130); Field Judge: Rusty Spindel (105); Back Judge: Peter Shafer (94); Replay Official: Carl Madsen

STARTING LINEUPS

	fense	79 R.Pickett	B.Raji	C.Wilson	N.Perry	A.Hawk	D.Smith	C.Matthews	T.Williams	J.Bush	C.Woodson	M Burnett
ers	۵	79	90	86	53	20	21	52	38	24	7	42
n Bay Pac		E										
	Offense	85 G.Jennings	M.Newhouse	T.Lang	J.Saturday	J.Sitton	B.Bulaga	J.Finley	J.Nelson	Ja.Jones	A.Rodgers	C Benson
		82	75	70	63	7	75	88	87	88	12	32
		WR	5	5 E	ပ	RG	RT	旦	WR	3WR	0B	BB
	ense	91 R.McDonald	J.Smith	A.Brooks	N.Bowman	P.Willis	Ald.Smith	C.Rogers	T.Brown	D.Whitner	D.Goldson	C Culliver
Sic	De	9	6	56	20	25	6	2	25	က်	88	č
San Francisco 49ers		LDT	RDT	0LB	EB	EB	0LB	FCB	RCB	SS	S	3CB
	Offense	15 M.Crabtree	74 J.Staley	77 M.Iupati	59 J.Goodwin	75 A.Boone	76 A.Davis	85 V.Davis	10 K.Williams	11 A.Smith	21 F.Gore	49 B Miller
		œ	_	C5		9	_	ш	æ	<u>8</u>	<u>@</u>	8

GREEN BAY SUBSTITUTIONS— K 2 M Crosby, P 8 T.Masthay, WR 18 R.Cobb, S 22 J.McMillian, CB 29 C.Hayward, FB 30 J.Kuhn, RB 33 B.Saine, CB 37 S.Shields, S 43 M.Jennings, LB 49 R.Francois, LB 54 D.Moses, LB 55 T.Manning, LB 59 B.Jones, LS 61 B.Goode, C/G 62 E.Dierich-Smith, G/T 67 D.Bardasy, WR 80 D.Driver, TE 82 R.Taylor, TE 83 T.Crabtree, TE 84 D.Williams, DE 94 J.Merling, DE 99 J.Worthy. <u>DID NOT PLAY</u>— QB 6 G.Harrell, RB 20 A.Green. <u>INACTIVES</u>— WR 11 J.Boykin, S 28 S.Richardson, CB 31 D.House, CB 39 B. Ross, RB 44 J.Starks, LB 57 J.Lattinore, DE 76 M.Daniels.

D. Akers			(40) (43) (63)	(63		_	Ⅱ	D G	OALS	(made (FIELD GOALS (made () & missed)	<u> </u>								
			2								,			•				ŀ	ı	
VISITOR: HOME:	San F Green	ranc Bay	San Francisco 49ers Green Bay Packers	ers rs							- ∞ 0	<u>7</u> 1€ /		0 / 10		15		500	⊐	30 22
Team	il.	e	Play	De	script	jon (Extr	a Po	int) (I	Play Description (Extra Point) (Drive Info)	(o)						>	Visitor	운	Home
49ers	2 11:10	ر م	A E E E E E	088 1.	4 yd. r	ass f	rom	A.Sm	÷ = 1	Akers kick	D. Akers 40 yu. Ffelu Gda (3-30; 4.10) R. Mooss 14 yd. pass from A. Smith (D. Akers kick) (9-92, 5:10) Finals 4 and 500 feet and 600 fe	600						, e e		00
Packers 49ers		ک تک ح	D.AK	ers 4	yu. pa 3 vd. F	eld (30al (5, 3:46	7. CI USDY 1	J. Filling) Tyd., pass Holli A. hougers (w. ci osoy n.ck, (10-og, o.3o)	/০০.		: :				::		7
49ers		0	D.AK	ers 6	3 yd. F	ield (Boal ((4-17 Smith	0:18	Vore Vick)	D.Akers 63 yd. Field Goal (4-17, 0:18)		-	-	:	-	-	: 2		7
Packers		19	R.C.	ivis 4 ibb 75	yu. pa 5 vd. p	unt re	eturn	A.B.	odgers	s-J.Nelson	V.Davis 4 yu. pass ilolii A.Shilili (D.Akels Nick) (9-04; 3:09)R.Cobb 75 yd. punt return (A.Rodgers-J.Nelson pass)			: :				::		15
49ers		_	F.G0	re 23	, p.	n (D.	Akers	s kick	(1-2;	3, 0:09)			:	-	:	:	i	: :		5
Packers	4 6:0	2	Ja.Jc	ones	10 yd.	pass	from	ı A.Rc	odgers	(M.Crosb	Ja.Jones 10 yd. pass from A.Rodgers (M.Crosby kick) (5-76, 2:36)	2:36)	-	-	:			ਲ :		22
				9	3REE	N.	ЗАУ	, DE	Ë	SIVE S	GREEN BAY DEFENSIVE STATISTICS (official)) (offic	(lei							
	5	A	F	N	성	QBH FF	H	ü	nt PC	C		5	A	틴	Š		Ŧ	出	II.	<u>G</u>
A.Hawk	12	2	-	7) 0-(0	0	0	0-0-0	_	C.Woodson	က	0	-	3 15		2	0	9	0
D.Smith	6	0	0	ე 6	9-0-	0	0	0	9		P.Merling	0	က	0	3	0 0-0	-	0	9	0
N.Perny	7	2	0	ر 6	. 7	2	0	0	9	0 B.F	B.Raji	-	-	0	2	0-0	_	0	9	0
M.Burnett	2	4	0	ე 9	으	0	0	0	9	0 R.F	R.Pickett	0	2	0	2	0 0-0	-	0	9	0
J.Bush	4	-	0	2	0-0	_	0	0	0-0	0 J.N	J.McMillian	-	0	0	-	0-0	0	0	9	0
T.Williams	4	0	0	4		0	0	0	9	0 S.5	S.Shields	-	0	0	-	0	-	0	9	0
C.Matthews	က	-	က	4 25		2	0	0	0-	0 D.N	J.Moses	0	-	0	-	0-0	-	0	9	0
C.Wilson	က	-	0	4	-	-	0	0	0-0	۷.۲ و	l.Worthy	0	-	0		0-0	_	0	0-0	0
										ပ္	Fotals	20	55	2	72 4-:	4-20 10	_	0	2	0

	Sar	San Francisco 49ers	isco 4	9ers					ลู	en B	Green Bay Packers	kers				
RUSHING	4	ATT	YDS	AVG	G	ГG	2	RUSHING	⋖	ATT	YDS	AVG	G	ГG	2	_
F.Gore		16	112	7	7.0	231	,	A Bodgers		ĸ	27	ı,	4	6	С	_
K.Hunter		· 6	4	4	4.6			C Benson		0	200	0.0		4	0	_
C Kaanarajak		· -		7		7)	2	1	2	-	•	
A Smith		- 14		- 0		- 4	0 0									
V.Williams) T	2 0	4 0	0.0	o c	-									
T.WIIIIdills		- 6	2 0	י נ	, ,	2 5	> 1			;	Ļ			c	•	
l otal		35	180	Ċ	xo.	731	-	l otal		4	42	w.	3.2	ກ	0	_
PASSING ATT		CMP YDS	SK/YD	OT O	P	Z	H	PASSING ATT		P VD	CMP YDS SK/YD	70 17	91	Z	H	
		20 044	00/1				0 405 0			000	0.00				0	
A.SIIIIII 20					200		0.07						9	- ,	0.00	
l otal 24		20 211	4/20	2	53	0	125.6	l otal	44	30 303	3/24	2	49	-	93.3	
PASS RECEIVING		9	YDS	AVG	G	Ľ	2	PASS RECEIVING		9	YDS	AVG	G	Ľ	5	_
M.Crabtree		7	9/	10.9	6	20	0	R.Cobb		6	77	∞	9.	16	0	_
R.Moss		4.	47	='	φ,	50	-	J.Finley		7	47	9		16	-	
M.Manningham		4 (53	,	က္ဖ	=:	0,	J.Nelson		S I	64	12.	∞.	78	0	_
V.Davis R Miller		-	54 4	2.4.4.	უ ⊂	729		G.Jennings		ა ⊿	χ 4 τ	90.00	ώ. «	00	> -	_
F.Gore			-	-		-	0			-	5	3	9	2	-	
Total		20	211	10.	9	59	2	Total		30	303	10.1	- -	49	2	
INTERCEPTIONS		9	YDS	AVG	_O	Ľ	5	INTERCEPTIONS		9	YDS	AVG	g	P _G	5	_
N.Bowman			= '	1.0	0.0	= ;	0 0			•	•			•	•	
lotal		-	_	11.0	0	=	0	Total		0	0		0.0	0	0	
ING N	_	_	AVG	Ä	四	IN20	ГG	·=			AVG	Ä	9	IN20	Ľ	
	2		51.2	35.2	0	က	61	sthay	6 2		48.2	41.5	-	4	09	
Total		256	51.2	35.2	0	က	-	Total		289	48.2	41.5	-	4	09	
PUNT RETURNS	9	YDS	AVG	G	5	Ľ	5	PUNT RETURNS	9	YDS	_		ပ္	rg P	2	
K.Williams		20	20.0	0	c	20	0	R.Cobb	m	80			2	751	-	
(ont of bounds)	-	0	0	0.0	0	0	0		•	3	ì		ı			
(t'back)	-	0	0	0.0	0	0	0									
Returns	-	20	20.0	0:	က	20	0	Returns	က	80	26.7	.7	2	75t	_	
KICK RETURNS	9	YDS	AVG	G	5	5 D	<u>T</u>	KICK RETURNS	9	YDS			5	5	2	
K.Hunter	-	31	31.0	0.	0	31	0	R.Cobb	m	73	24.3		0	28	0	
(t'back)	က	0	0	0.0	0	0	0									
Returns	-	3	31.0	0:	0	33	0	Returns	က	73	24.3	ω.	0	28	0	
FIIMBLES	n o	Own Firm Lost Rec Vds		_ E	Opp	Vds T	Out	FIIMBLES	Own	Per Vde	ر ام	<u> </u>	Dpp Per	Y de T	Out	
ш	-	0			0		0		-	-	0	. 0	0		0	
			•			,		C.Woodson	0.	0	0	0	0	0	0	_
lotal	_	0 0	0	0	0	0	0	lotal	-	_	0	0	0	0	0 0	_
							_									

Visitor	Home	Visitor	Home
49ers	Packers	49ers	Packers
TOTAL FIRST DOWNS22	21	FGs - PATs had blocked0-0	0-0
By Rushing6	2	Net Punting Average35.2	41.5
By Passing13	16	TOTAL RETURN YARDS (not inc. kickoffs)31	80
By Penalty 3	က	No. and Yards Punt Returns	3-80
THIRD-DOWN EFFICIENCY	5-13-46%	No. and Yards Kickoff Returns1-31	3-73
FOURTH-DOWN EFFICIENCY0-0-0%	0-1-0%	: No. and Yards Interception Returns1-11	0-0
TOTAL NET YARDS377	324	PENALTIES Number and Yards8-66	10-77
Total Offensive Plays62	61	FUMBLES Number and Lost1-0	1-0
Average gain per offensive play6.1	5.3	TOUCHDOWNS	က
NET YARDS RUSHING186	45	Rushing1	0
Total Rushing Plays32	14	: Passing	2
Average gain per rushing play5.8	3.2	Returns 0	-
Tackles for a loss-number and yards0-0	0-0	EXTRA POINTS Made-Attempts3-3	3-3
NET YARDS PASSING191	279	Kicking Made-Attempts3-3	2-5
Times thrown - yards lost att. to pass	3-24	: Passing Made-Attempts0-0	7
Gross yards passing211	303	FIELD GOALS Made-Attempts3-3	0-0
PASS ATT-COMP-INT26-20-0	44-30-1	RED-ZONE EFFICIENCY	2-2-100%
Average gain per pass play 6.4	5.9	GOAL-TO-GO EFFICIENCY	1-1-100%
KICKOFFS Number-In EZ-Touchbacks6-5-3	4-4-3	: SAFETIES	0
PUNTS Number and Average5-51.2	6-48.2	FINAL SCORE30	22
Had Blocked0	0	TIME OF POSSESSION33:00	27:00

GREEN BAY 23, CHICAGO 10

		efense	9 R.Pickett	B.Raji	9 J.Worthy	53 N.Perry) A.Hawk	I D.Smith	2 C.Matthews	3 T.Williams	7 S.Shields	I C.Woodson	2 M.Burnett
	Kers	Ц	2	6	6	22	2	ú	25	ૹ	3	7	4
	Green Bay Packers		FDE	Þ	RDE	LOLB	BLB	MLB	ROLB	CCB	RCB	SS	S
	Green	Offense	J.Jones	T.Crabtree	M.Newhouse	T.Lang	J.Saturday	J.Sitton	B.Bulaga	J.Finley	J.Nelson	A.Rodgers	C.Benson
			83	83	74	70	63	7	75	88	87	12	32
5070			WR	世	5	P	ပ	RG	RT	H	WR	QB	RB
STARTING LINEURS													
		nse	I.Idonije	H.Melton	S.Paea	90 J.Peppers	L.Briggs	B.Urlacher	N.Roach	T.Jennings	C.Tillman	M.Wright	C.Conte
		Defe	7	69	92	90	22	54	53	56	33	21	47
	Chicago Bears	_				띪							
	Chicag	ffense	B.Marshall	M.Spaeth	J.Webb	C.Spencer	R.Garza	L.Louis			D.Hester		
		δ	15	88	73	9	63	9	72	87	23	9	22
			WR	出	<u></u>	F@	ပ	BG	RI	世	WR	0B	88

	Total 10 23	Home 13 13 13 13 13 13 13 14 16 16 16 16 16 16 16 16 16 16 16 16 16
_	000	E 0 0 0 0 0 0 0 0 0 0 0 0 0 0 0 0 0 0 0
(54)	O	Nisitor 1 1 1 1 1 1 1 1 1
(48) (35) (54)	+ 1 ~ 0	OBH FF 0 0 0 0 0 0 0 0 0 0 0 0 0 0 0 0 0 0
4	10	Sok 000 000 000 000 000 000 000 000 000 0
		66 78
	ल ∞ O	1 000000 6
	u lo €	000 0 0 0 0 0 0 0 0 0 0 0 0 0 0 0 0 0
FIELD GOALS (made () & missed) M.Crosby	- 00	Chapter Chap
YLS		pint) (D-50, 4:3) Mastray 3 Mastray 3 Mastray 3 Mastray 3 Mastray 3 Mastray 3:22 (21,
00/		M. Croshy 48 yd. Feld Goal (10-50, 439) M. Croshy 48 yd. Feld Goal (10-50, 439) M. Croshy 89 yd. Feld Goal (10-50, 439) M. Croshy 59 yd. Feld Goal (10-51, 107) M. Croshy 59 yd. Feld Goal (13-52, 117) M. Croshy 54 yd. Feld Goal (13-10) M. Cro
		xtra F from 1 fr
回		Bescription (E) yy 48 yd Freld Cey Ag Yd Freld Cey Ag Yd Freld Cey Ag Yd Freld Cey Ag Yd Freld Cey
		Pictor 1
		CAR Sep 48 suby 48 suby 48 suby 48 suby 48 suby 35 suby 54 suby 55 sub
(45)	Chicago Bears Green Bay Packers	In the control of the
	Chicago Bears Green Bay Pac	T ≥+2 x x 2 0 x 1 + 4 0 0 + + + + 0
	ago en Ba	TITION 11:250 00:0
	Chic	2 0 0 0 0 0 0 0 0 0 0 0 0 0 0 0 0 0 0 0
R.Gould	VISITOR: HOME:	Team Packers P

GREEN BAY, Wis. — The Green Bay Packers rattled and robbed Jay Cutler while Aaron Rodgers and Co. sputtered at times against the stout	the stout	Chic	Chicago Bears	s			_	Green B	Green Bay Packers	ers			
Chicago Bears defense.	RUSHING	ATT	YDS	AVG	Ľ	5	RUSHING	ATT	YDS	AVG	٦ او	₽	
So with all those stars on the field for the NFL's most storied rivalry, the biggest play of the day was a gutsy call for a perfectly executed fake field		14	24	3.9	∞	0	C.Benson	20	₩	4.1	Ξ	0	
		7	3	4.4	∞	0	R.Cobb	-	58	28.0	28	0	
With the Darbert facion a 1th and 26 from the Chicago 22 and lined up for a field and late in the conound augster number Tim Marthau flined the		_	12	15.0	12	0	A.Green	2	2	1:0	2	0	
will fire Lawrest adming a fund and accounting of the fundance of a fire by both and the second quarket, purine title manualy impained in the second quarket, purine title manualy impained in the second quarket, purine title manualy impained in the second of the second fundament of the second f	A.Allen	_	ကု	-3.0	ကု	0	J.Kuhn	2	-	0.5	-	0	
on to backup right end form of abile es, who streamed this tile end 2011e.							A.Rodgers	က	9	-5.0	-5	0	
THE PACKETS DETENDED IN THE FEST.	Total	23	94	4.1	12	0	Total	28	106	3.8	28	0	
Cutler threw four interceptions, including a pair to Tramon Williams. Facing a fierce pass rush all night, Cutler was sacked seven times, including	DAISSING	ATT CMP VDS	UX/XD	Ę	2	TA	DASSING DATE	UV QM	CMP VDS SK/VD	E	Z	Ā	
3.5 for Clay Matthews. New Bears wide receiver Brandon Marshall was held to two catches for 24 yards.					200	28.2	33	200	10 5/31	, -	1 + 20	85.3	
It was an impressive rebound for the Packers from an unsettling season-opening loss to San Francisco.		:	22	-	1	1		1 -	200			20.00	
Thursday's game was a huge step backward for the Bears, who were filled with confidence after steamrolling Indianapolis in their opener.	Total	11 11	126 7/52	-	20 00	28.2	Total 33	23 - 26	246 5/31	- 0	271 1	2000	
	DASS BECEIVIN	Ž	٠,	- 0		£	C DECEIVING	2 2	, אר		_	F	
The touchdown went to Donald Driver who berelv played in the lose to San Francisco	M.Forté		46	200	30	.	.I Nelson	ي د	3 ₹	4	3%	<u> </u>	
Cities them a late forced many a late of the last of the last to 32.00 with a last to 32.00 will be last to 32		2	24	12.0	14	0	C.Benson	4	32	89.	17	0	
		CV T	22	10.5	÷	0 7	J.Finley	40	58	6.5	9	00	
mannon and not shown to training a unit of what little offense the Bear could muster hefore leaving the game in the third quarter Do Bases a united stock Matt forte previded much of what little offense the Bear could muster hefore leaving the game in the third quarter Do			7	7.0	7	- c	J.Innes	00	3-	- 6	<u>0</u> 4	00	
		-	4	4.0	4	0	T.Crabtree	ı 	27	27.0	27t		
14 1 1 1 1 1 1 1 1 1 1 1 1 1 1 1 1 1 1	2 1 1 1 1 1 1 1 1 1 1 1 1 1 1 1 1 1 1 1						D.Driver	-	<u>5</u> 6	26.0	26t		
Marshall missed a nuge opportunity early in the tring, when cutter round nim streaking wide open in the end zone but the wide feceliver couldn't	couldn't						R.Cobb		20	20.0	20	00	
naul it in, and the Bears had to settle for a 45-yard field goal by Robbie Gould that cut the lead to 13-3.	Total	÷	126	1.7	99	-	D.WIIIams Total	- 60	276	10.0	9 6) c	
OFFICIALS — Referee: Gerald Wright (133): Hmnire: Steve Sadowski (90): Head Linesman: Michael Wilmoth (190): Line Linder: Alvin Thomas			2 5	2 5	7 .	- 6	- Ottal	3 ;	047	2 2	7 .	۱ ۲	
(140). Clark Lindon Chu, Tanaide (140). Elek Lindon Cooper Trans (140). Dock Lindon Christian (160). Dock Lindon Christian English English English English English English English English English Christian (160). Dock Lindon Christian Christian Christian (160). Dock Lindon Christian Chr		2	YDS	A V	5	2	INTERCEPTIONS	2	YDS	AVG	5	2	
	T.Jennings	-	20	20.0	20	0	T.Williams	2	38	19.0	38	0	
SCHEIN CHITCHE							C.Woodson	-	0	0.0	0	0	
STATING LINEOUS							J.McMillian	-	0	0.0	0	0	
Chicago Bears	Total	-	20	20.0	20	0	Total	4	38	9.2	38	0	
Urense Derense Der	SNITNIG	SUV ON	0//0	FE	JCNI B	0	ONITHIE	VDC	2//0	FI	OCIVI	9	
15 B.Marshall LE 71 Idonije WR 89 J.Jones LDE 79	A Podlesh		46.8	40.8	- 112	2 5				42.0	3	2 12	
TE 89 INCAPATION DI POP FINNINGITORI DI STATEMENTO DE CO INMONTANT DI CO INMONTANTO DE CO INMONTANTO DE CO INMONTANTO		6 281	46.8	40.8		24	Total	238		42.0		27	
1.3 VWGU) NI 92 O'T GRAND LI 14 INTEWNIOUSE TOLE 99	PINT RETIRNS	N CN	, VA	Ę	-	F	ON SHIP BETIEVE NO	VDS	2/4	Ü	-	F	
O C. C. Delinos II. 20 C. Espiras C. C. C. C. Leany C.			~		1	<u> </u>	B Cobb	9 4	1 9	- "	1 4	ء <u>د</u>	
o i.cat.za w.c. o i.cat.au wg. o i.cat.uu ay b.c. o o i.cat.uu ay b.c. o o o i.cat.uu ay b.c. o o o o i.cat.uu ay b.c. o o o o i.cat.uu ay b.c. o o o o o o o o o o o o o o o o o o		1 +-	0		. C	0 0	S Shields	20	0.0	0 0	2 0	0 0	
G.Garimi SLB 53 N.Roach RT 75 B.Bilaga ROLB 52	SWS	-	0	0	0	0	(t'back)		0.0	0	0	· C	
87 K.Davis LCB 26 T.Jennings TE 88 J.Finley LCB 38		2	8	0	7	0	Returns 2	16	8.0	· (C)	16	0	
23 D.Hester RCB 33 C.Tillman WR 87 J.Nelson RCB		Z Z	איזי איזיי		-	F	ON SHOULD NOW	200		L	-	Ė	
6 J.Cutler SS 21 M.Wright QB 12 A.Rodgers SS			•		3 8	٥ -	EIGHIS		-	י כ	2 5	ַ פ	
FS 47 C.Conte FS 42		۷ ۳	07 70		၀ှ င	0 0	K.C000		21.0	0 0	7	> 0	
	(LDack)	0 0	100	o 6	2 8	0 0	(L Dack)		5 5	0	> 2	0 0	
	Returns	7		2	38	0	Keturns		21.0		7.7	0	
GHEEN BAY SUBSTITUTIONS AND ALL STANDARD AND AND AND AND AND AND AND AND AND AN		Own	Ę	ŏ	٥	Ont		Own		do	_	Ont	
"Jráywalu, P. S. O. U. Millin, Bo S. D. Sadalle, S. O. W. Mellillingis, L. B. O. H. Taffalloùs, L. B. O. L. Milliam (B. L. B. B. S. J. O. B. Bodode, J. P. S. P. S	FUMBLES	Fum Lost Rec Yds	e Yds TI	压,	c Yds	TD Bds	S Fuml	ost Rec	Yds TD	FF Re	Yds T	DBds	
JON ONT DAY AVENUE BY A SHARING THE STATE OF THE SHARING THE STATE OF THE SHARING THE SHAR	Mering. C.Tillman	0	0	- 1	-	0	S.Shields 1	0 ,	0 0	0 (0	0 0	
	Total	0	0	-	-	_	J.Finley 1 Total 2		00	00	0 0	00	
	lotai	o	o	-	-	0	Iotal	-	>	>	>	0	
(bossia 8 /) obsal OINOS CIED	_												

Visitor	Home	Visitor	Home
Bears Pe	Packers	Bears	Packers
TOTAL FIRST DOWNS11	19	FGs - PATs had blocked0-0	0-0
By Rushing 3	9	Net Punting Average40.8	42.0
By Passing7	Ξ	TOTAL RETURN YARDS (not inc. kickoffs) 28	24
By Penalty	2	No. and Yards Punt Returns2-8	2-16
THIRD-DOWN EFFICIENCY 5-15-33% 4-1	4-14-29%	No. and Yards Kickoff Returns2-57	1-21
FOURTH-DOWN EFFICIENCY 1-2-50% 1-1	1-1-100%	No. and Yards Interception Returns1-20	4-38
TOTAL NET YARDS168	321	PENALTIES Number and Yards8-65	4-54
Total Offensive Plays57	99	FUMBLES Number and Lost0-0	2-1
Average gain per offensive play2.9	4.9	TOUCHDOWNS	2
NET YARDS RUSHING 94	106	Rushing0	0
Total Rushing Plays	28	Passing	2
Average gain per rushing play4.1	3.8	Returns 0	0
Tackles for a loss-number and yards3-6	-	EXTRA POINTS Made-Attempts1-1	2-2
NET YARDS PASSING74	215	Kicking Made-Attempts1-1	2-2
Times thrown - yards lost att. to pass 7-52	5-31	FIELD GOALS Made-Attempts1-1	3-3
Gross yards passing126	246	RED-ZONE EFFICIENCY 0-0-0%	1-3-33%
PASS ATT-COMP-INT27-11-4	33-23-1	GOAL-TO-GO EFFICIENCY0-0-0%	%0-0-0
Average gain per pass play2.2	2.7	SAFETIES	0
KICKOFFS Number-In EZ-Touchbacks3-3-2	5-4-3	FINAL SCORE10	23
PUNTS Number and Average6-46.8	5-47.6	TIME OF POSSESSION27:49	32:11
Had Blocked0	0		

SEATTLE — M.D. Jennings was convinced he had the ball pinned to his chest the entire time and would be awarded an interception to cap Green **SEATTLE 14, GREEN BAY 12** Bav's comeback victory.

A crew of replacement officials had other views — the ones that counted

The result is a bizarre ending that gave the Seattle Seahawks a 14-12 victory Monday night that capped a tough weekend for the replacement refs. Russell Wilson threw a disputed 24-yard touchdown pass to Golden Tate on the final play of the game, a game that finally ended 10 minutes later

when both teams were brought back on the field for the extra point.

Wilson scrambled from the pocket and threw to the corner of the end zone as the clock expired. Tate shoved Green Bay's Sam Shields out of the way, then wrestled with Jennings for possession. It was ruled on the field as a touchdown and after a lengthy review, referee Wayne Elliott came out from under the hood and announced "the ruling on the field stands" and CenturyLink Field erupted in celebration.

The Packers shook off a disastrous first half when Aaron Rodgers was sacked eight times and completely controlled possession in the final 30 minutes. Green Bay ran 41 offensive plays in the second half, got field goals of 29 and 40 yards from Mason Crosby and Cedric Benson's 1-yard TD run with 8:44 left to take a 12-7 lead.

Rodgers finished 26 of 39 for 223 yards and no turnovers.

Rodgers converted three third-down conversions on the Packers' touchdown drive to take the lead. He hit Jermichael Finley for 14 yards on third-and-10 at the start of the drive deep in the Packers end. He followed with a third-and-10 completion to James Jones for 13 yards, getting rid of the ball before the blitz arrived.

first down. On third down, Rodgers rolled out and attempted to run, but was stopped short by inches. McCarthy challenged the spot and the call was reversed on the challenge with Rodgers given the first lead with 8:44 left. Green Bay appeared to take the lead on an 11-yard TD pass to Greg Jennings, but he stepped out before reaching the end zone and was short of the

Seattle (2-1) won its second straight, while Green Bay (1-2) and saw its streak of wins in six straight road openers snapped.

OFFICIALS — Referee: Wayne Elliott (28); Umpire: Marc Harrod (46); Head Linesman: Mike Peek (77); Line Judge: Tommy Keeling (59); Side Judge: Lance Easley (26); Field Judge: Richard Simmons (102); Back Judge: Derrick Rhone-Dunn (84); Replay Official: Howard Slavin

STARTING LINEUPS

•	Seattle Seahawks	Offense Defense	LDE 79	76 R.Okung LDT 99 A.Branch	RDT 92	M.Unger RDE 91	J.Moffitt 0LB 56	B.Giacomini 0LB 50	3CB 23	G.Tate LCB 25	RCB 39	M.Robinson SS 31	FS 29
			WR	5	PT	O	RG	RT	린	WR	QB	8	RB
	ro.	Defense	79 R.Pickett	90 B.Raji	98 C.Wilson	53 N.Perny	50 A.Hawk	51 D.Smith	52 C.Matthews	38 T.Williams	37 S.Shields	21 C.Woodson	42 M.Burnett
	/ Packers			F									
•	Green Bay	Offense	85 G.Jennings	74 M.Newhouse	70 T.Lang	63 J.Saturday	71 J.Sitton	75 B.Bulaga	88 J.Finley	87 J.Nelson	89 J.Jones	12 A.Rodgers	32 C.Benson
			WR	느	F@	ပ	RG	H	旦	WR	3WR	e B	RB

GREEN BAY SUBSTITUTIONS — K 2 M.Crosby, P 8 T.Masthay, WR 18 R.Cobb, S 22 J.McMillan, CB 24 J.Bush, CB 29 C.Hayward, FB 30 J.Kuhn, RB 33 B.Saine, S 43 M.Jennings, LB 49 R.Francois, LB 54 D.Morses, LB 59 B.Jones, LS 61 B.Goode, C/G 62 E.Dietrich-Smith, G/T 67 D.Bardes, DF 78 M.Daniels, WR 80 D.Driver, TE 82 R.Taylor, TE 84 D.Willams, LB 93 E.Walden, DE 94 P.Merling, DE 99 J.Worfty. DD NOT PLAY — OB 6 b. Harrell, RB 20 A.Green. INACTIVES — WR 11 J.Boykin, S 28 S.Richardson, CB 31 D.House, RB 44 J.Starks, LB 56 T.Manning, LB 57 J.Lattimore, TE 83 T.Crabtree.

		To	Hom
		10	Visitor 0 3 3 12 12
		4 6	
		m 100	Usitor (6-73, 3:02). Visitor (6-46, 0.46).
6	1	⊘ 0	3:02)
) & misse		- 00	cick) (5-73, 3
FIELD GOALS (made () & missed)			ve Infischka
IELD GOA			ption (Extra Point) (Dri pass from R.Wilson (S.Hau yd. Field Goal (13-70, 6:53) yd. Field Goal (11-66, 4:36) 1. run (pass failed) (16-81, pass from R.Wilson (S.Han
_	d.		cription (Extra I yd. pass from R.W 29 yd. Field Goal (1 40 yd. Field Goal I yd. run (pass fail) yd. run (pass fail) yd. nass from R.W
	(29) (40)	Packers ahawks	G.Tate 41 M.Crosby M.Crosby C.Benson G.Tate 24
		Green Bay Packers Seattle Seahawks	Otr Time 2 6:22 3 8:07 3 1:14 4 8:44 6 0:00
	M.Crosby	VISITOR: HOME:	Team Seahawks Packers Packers Packers

a 7 7 7 4 1 4 1 4 1 4 1

4 1 2 **[a]**

GREEN BAY DEFENSIVE STATISTICS (official)

	5	۷	띰	빌	쏤	GBH	出	띮	ᆵ	Ö		5	۷	틴	H	성	QBH	出	띮	ᆵ	٥
R.Pickett	4	9	0 10 0	10	9	1 0 0	0	0	0-0	0	C.Wilson	2 2 0 4 0	2	0	4	오	0 0 0	0	0	2	0
A.Hawk	8 0	0	0	∞	9	0	0	0	0-0	0	M.Burnett	0	4	0	4	오	0	0	0	2	0
N.Perny	2	9	_	∞	19	-	0	0	0-0	0	J.McMillian	2	0	0	2	오	0	0	0	2	-
E.Walden	4	က	0	7	9	က	0	0	0-0	0	T.Williams	-	-	0	2	오	0	0	0	2	0
D.Smith	2	_	-	9	9	0	0	0	0-0	0	C.Hayward	-	0	0	-	오	0	0	0	2	-
C.Matthews	4	2	0	9	9	က	0	0	0-0	0	P.Merling	-	0	0	-	오	0	0	0	2	0
B.Raji	2	4	0	9	9	0	0	0	0-0	0	J.Worthy	0	-	0	-	오	0	0	0	2	0
C.Woodson	2	က	0	2	9	0	0	0	9	2	Totals	42	33	7	. 92	9	œ	0	0	3	9
S.Shields	4	0	0	4	오	0	0	0	0-0	2											

_										
٤°	000	0	BT 99.3 99.3	P ~000000 ~	E 0	LG 73	₽°°°	P ° ° °	Out TDBds 0 0	
			Z o o			0 m m	4.000	45 - 0 -	•	
ე ი	15,	12	_	414 88 100 98 144 144 144 144 144 144 144 144 144 14	LG	33 33	LG	LG 21 0 21 0 21 0 21 0 21 0 21 0 21 0 21	Yds 0	
			LG 414 414			E 0 0	9 000	ပ္	Opp Rec	
8 AVG	6.0	4.4	2 2 4	AVG 22.7 22.0 22.0 10.0 9.0 8.0 1.0 13.0	AVG 0.0	NET 49.5 49.5	ш	ш	Opp FF Rec	
Seattle Seahawks ATT YDS A 25 98	1 28	27	SK/YD 1/19 1/19	688 112 10 10 130	o و	_	AVG 2.5 0.0 2.5	AVG 21.0 0.0 21.0	P ° °	
Seaha YDS	,	7		ADX 688 682 122 222 109 99 98 88 130	YDS 0	AVG 51.5 51.5		,	γds 0	
attle 9	. m –	59	YDS 130 130	⊙ ∞⊲ 0	9 °		YDS 5 0 5	YDS 42 0	Own Bec 0	
Seattl ATT 25	ı	2	CMP YDS 10 130 10 130	δ ες 2	Ž	YDS 309 309			Own Cum Lost Rec Yds Cum Lost Rec Yds Cum	
			ATT 21 21 21 21	ى ت	"	9 9 9	ž	8 2 2 2	0 0	
			⋖	PASS RECEIVING 5. Tate C.Miller C.Martin C.Martin B. Obomanu M.Lynch	NTERCEPTIONS Total	2	PUNT RETURNSWashington (downed)	SN	ıς.	
, s	ton		(B	. □	ΕH	45	to to	CICK RETURNSWashington ('back) Returns	Ø	
¥ 5	son shing		Son	S RE er er Mtin Coy oman orth	22	NE C	r RE shing ned)	Shing (S	BLE mas	
RUSHING M.Lvnch	R.Wilson Washington	Fotal	PASSING R.Wilson Total	PASS REC G.Tate G.Tate Z.Miller S.Rice C.Martin A.McCoy B.Obomanu M.Lynch	NTE Total	PUNTING J.Ryan Total	PUNT RETU L.Washington (downed) Returns	KICK RETU L.Washington (t'back) Returns	FUMBLES E.Thomas Total	
		_				<u> </u>				
₽-	-000	-	RT 81.5 81.5	<u></u>	2 °	LG 55 55	£ 000	P 0 0 0	Out Out 0 0 0 0 0 0 0 0 0 0 0 0 0 0 0 0 0 0 0	
						000			Ē 0000	
ე ი	20 16 20	20	<u>Z</u> ° °	2 554580055545	_ 0	1N20 3	LG	23 0 23 23 23 23 23 23 23 23 23 23 23 23 23	XdX 0 0	
			2 3 33 52 53			8 00	2 0 2 Z	<u>0</u> 000	O O O O O O O O O O O O O O O O O O O	
8 AVG	20.0	4.0	2 00	A 6.15.0 0.1.0 8.33 8.30 0.1.0 0.1.0 8.30 8.30 9.30 9.30 9.30 9.30 9.30 9.30 9.30 9	AVG 0.0	43.7 43.7	Ĭ.	Ĭ.	O F 000	
kers						NET 43.7 43.7	AVG 4.0 0.0 4.0	AVG 23.0 0.0 23.0	£ 0000	
/ Pac YDS 45	20 47 6	84	SK/YD 8/39 8/39	YDS 35 35 55 60 60 19 11 11 223	YDS 0	AVG 44.5 44.5	₹	₹ % ~ %		
Bay			YDS 223 223 223			₹ 4 4	7DS 12 0 0 12 12 12 12 12 12 12 12 12 12 12 12 12	7DS 23 0	Own Fum Lost Rec Yds 1 0 1 0 1 0 0 0 1 0 0 0 2 0 2 0	
reen ATT 17	- 0 -	21	CMP 26 26 26 26	0 0 0 0 0 0 0 0 0 0 0 0 0 0 0 0 0 0 0	9 °	YDS 267 267	>	>	Q m	
٥						999	δ _{ω - ω}	8	2 0 2	
			ATT 39 39	NG	SNS	Ź	S	S	Ē	
				CEIV	Ĭ		Ë	Ë	"	
ING	ers		ING ers	RECEIV ings s on on ams	CEPTIC	ING hay	Bed)	RETUR	SLES	
RUSHING C.Benson	R.Cobb A.Rodgers	Lotal	PASSING A.Rodgers Total	PASS RECEIVING GJennings JJones JFinley CBenson J.Kuhn J.Nelson D.Willams F.Cobb	INTERCEPTIONS Total	PUNTING T.Masthay Total	PUNT RETURNS R.Cobb (downed) Returns	KICK RETURNS R.Cobb (t'back) Returns	FUMBLES R.Cobb C.Benson J.Saturday Total	

Visitor Home	: Visitor	Home
Packers Seahawks	: Packers St	Seahawks
TOTAL FIRST DOWNS	: FGs - PATs had blocked0-0	0-0
By Rushing	Net Punting Average43.7	49.5
By Passing	: TOTAL RETURN YARDS (not inc. kickoffs) 12	2
By Penalty	No. and Yards Punt Returns	2-5
THIRD-DOWN EFFICIENCY 7-15-47% 2-11-18%	No. and Yards Kickoff Returns1-23	2-42
FOURTH-DOWN EFFICIENCY 0-0-0% 2-3-67%	. No. and Yards Interception Returns0-0	0-0
TOTAL NET YARDS	PENALTIES Number and Yards10-127	14-118
Total Offensive Plays68 51	: FUMBLES Number and Lost2-0	0-0
Average gain per offensive play3.9 4.7	TOUCHDOWNS	2
NET YARDS RUSHING 84 127	. Rushing1	0
Total Rushing Plays21 29	. Passing 0	2
Average gain per rushing play4.0	. Returns 0	0
Tackles for a loss-number and yards3-9	: EXTRA POINTS Made-Attempts0-1	2-5
NET YARDS PASSING184 111	: Kicking Made-Attempts0-0	2-5
Times thrown - yards lost att. to pass	: Passing Made-Attempts0-1	0-0
Gross yards passing	FIELD GOALS Made-Attempts2-2	0-0
PASS ATT-COMP-INT39-26-0 21-10-0	: RED-ZONE EFFICIENCY1-2-50%	0-1-0%
Average gain per pass play	GOAL-TO-GO EFFICIENCY 1-1-100%	%0-0-0
KICKOFFS Number-In EZ-Touchbacks 4-3-2 2-1-1	SAFETIES	0
PUNTS Number and Average6-44.5 6-51.5	: FINAL SCORE	14
Had Blocked0 0	TIME OF POSSESSION33:39	26:21

GREEN BAY, Wis. — Garrett Hartley missed a field goal in a wild ending at Lambeau Field, where the New Orleans Saints (0-4) blew a fourthquarter lead and lost to the Green Bay Packers 28-27 on Sunday

Aaron Rodgers threw a go-ahead touchdown to Jordy Nelson in the fourth quarter.

Darren Sproles appeared to fumble the ensuing kickoff but officials ruled that he was down by contact. Replays showed that the ball clearly came Soon after, Packers fans were howling about what appeared to be yet another bad call — this time by the regular officials, not the replacements. out but the Packers were out of replay challenges, leaving Packers fans screaming at the officials for the second week in a row.

Drew Brees then led the Saints into field goal range, and Hartley hit a 43-yard attempt — but the Saints were called for holding, forcing Hartley to line up a 53-yarder. The Packers then were called for encroachment, leaving Hartley to try a 48-yarder and he missed it wide left.

Rodgers threw for 319 yards with four touchdowns and an interception for the Packers (2-2).

With the Packers leading 21-14 in the third quarter, fans — and head coach Mike McCarthy — were on the officials again when McCarthy chal-

The Packers committed a personal foul on a Saints field goal attempt later in the drive, giving New Orleans first-and-goal on the 1. But the defense lenged a catch by Jimmy Graham but it wasn't overturned.

Rodgers marched the Packers down the field again but needed attention from the team's training staff after a face mask by New Orleans' Malcolm Jenkins. Rodgers came out of the game for one play and backup quarterback Graham Harrell came in — then tripped and fumbled as he tried to hand held, forcing a 20-yard field goal by Hartley to cut the lead to 21-17 with 9:41 left in the third quarter. it off, allowing the Saints to get the ball back in the middle of a scrum.

Brees then found Joseph Morgan wide open behind the defense, and Morgan shed tackling attempts from the Packers' Sam Shields and Tramon Williams on his way to an 80-yard touchdown and a 24-21 lead with 3:49 left in the third quarter.

then completed a pair of third-and-long situations, and the Saints drove for a 27-yard field goal by Hartley to take a 27-21 lead with 13:04 remaining. With the Packers trailing by 6, Rodgers threw an 11-yard strike to Nelson as the Saints' Corey White tried to wrap his arms around the ball at the Things then got even worse for the Packers, as Rodgers then threw an interception to Patrick Robinson on a deep throw intended for Nelson. Brees same time as Nelson — briefly re-creating a scene eerily similar to the controversial game-ender in Seattle on Monday. This time, though, Nelson

OFFICIALS — Referee: Jeff Triplette (42); Umpire: Jeff Rice (44); Head Linesman: Phil McKinnely (110); Line Judge: Jeff Bergman (32); Side Judge: Dave Wyant (16); Field Judge: Barry Anderson (20); Back Judge: Steve Freeman (133); Replay Official: Jim Lapetina

clearly came away with the ball and spiked it emphatically.

STARTING LINEUPS

Groon Doy Dockors	Gleen Day Fachers		LDE	M.Newhouse NT 90 B.Raji	RDE	LOLB	BLB	MLB	ROLB	FCB	RCB	SS	FS
		Ŭ	89	74		63					12		30
			WR	5	97	ပ	RG	RT	型	2	QB	RB	FB
		efense	94 C.Jordan	77 B.Bunkley	98 S.Ellis	91 W.Smith	58 S.Shanle	50 C.Lofton	54 W.Herring	33 J.Greer	21 P.Robinson	41 R.Harper	27 M.Jenkins
Coint	gallita	_		DT								SS	S
Acoly O wold	New Orleans Sames	Offense											43 D.Sproles
			WR	۲	ГG	ပ	BG	H	世	世	OB OB	巴	RB

GREEN BAY SUBSTITUTIONS — K 2 M.Crosby, QB 6 G.Harrell, P 8 T.Masthay, WR 18 R.Cobb, RB 20 A.Green, S 22 J.McMillian, CB 24.Jush, CB 29 C.Hayward, RB 33 B.Saine, S 43 M.Jennings, LB 49 R.Fancois, LB 54 D.Moses, LB 57 J.Lattimore, LB 59 B.Jones, LS 61 B.Goode, C/G 62 E.Dietrich-Smith, G/T 67 D.Barclay, DE 76 M.Daniels, WR 80 D.Driver, TE 82 R.Taylor, WR 85 G.Jennings, WR 87 J.Nelson, LB 93 E.Walden, DE 99 J.Worthy. INACTIVES — WR 11 J.Boykin, S 28 S.Richardson, CB 31 D.House, RB 44 J.Starks, LB 56 T.Manning, TE 84 D.Williams, DE 99 P.Merling.

	$\begin{array}{cccccccccccccccccccccccccccccccccccc$	Visitor Home 7 7 7 7 14 7 7 14 7 7 14 7 7 7 7 7 7 7	27	A TFLTT Sck QBH FF FR	2 0 3 0-0 0 0 0 0-0 1	1 0 0	3 0 3 0-0 0 0 0 0-0 0	0 0 2 0-0 0 0 0 0-0 0	0 0 2 0-0 0 0 0-0 0	0 0 2 0-0 0 0 0-0 0	1 0 2 0-0 0 0 0 0-0 0	1 0 1 0-0 0 0 0 0-0 0	26 4 87 2-17 5 0 0 0-0 11
(pass	u ⊳ [‡]) (7-62, 2:04)) (10-80, 5:29) (10-80, 4:18) (13-92, 6:08) (12-80, 4:23) (4-92, 1:21)	-57, 3:25) IICS (off	5	-	_	0	2	2	2	-	0	61
FIELD GOALS (made () & missed)	- _ /_ /_	Play Description (Extra Point) (Drive Info) Johns 12 vg, pass from ARodgers (M. Cross) (rcb. 2.04 M. Colston 20 vd, pass from ARodgers (M. Crosby kick) (10-80, 5.28 G.Jennings 9 vd, pass from A. Rodgers (M. Crosby kick) (11-80, 4. Johns 14 vd, pass from A. Rodgers (M. Crosby kick) (14-80, 4. Johns 14 vd, pass from A. Rodgers (M. Crosby kick) (14-80, 4.28) G. Fattley 20 vd. Field Gaal (15-72, 5-19) J. Morgan 80 vd. pass from Disnes (G. Hartley kick) (12-80, 4.23) J. Morgan 80 vd. pass from Disnes (G. Hartley kick) (14-80, 4.23) J. Melly 27 yd. Field Gaal (11-57, 4.33)	I.Nelson 11 yd. pass from A.Rodgers (M.Crosby kick) (7-57, 3:25) GREEN BAY DEFENSIVE STATISTICS (official)		J.McMillian	C.Wilson	R.Pickett	M.Jennings	E.Walden	J.Worthy	B.Raji	M.Daniels	Totals
S		(G.H. (G.H. (G.H. (G.H.	ુ S	0	-	-	က	-	0	က	0	-	0
GOAL		Point) Rodger D.Brees A.Rodger Rodger Brees 15-72, D.Brees	Rodge	Int PD	0-0	0-0	0-0	0-0	0-0	0-0	0-0	0-0	0-0
E		ktra m A. from rom m A. oal (₩ .	Æ	0	0	0	0	0	0	0	0	0
正		n (E) strong str	iss fr	QBH FF	0	0	0	0	0	0	0	0	0
		iptio 1. pas yd. pas yd. pas d. pas yd. Fi yd. p	d. p.	gB	0	0	0	0	4	0	0	0	0
3WL		12 yr 12 yr 12 yr 13 yr 14 yr 14 yr 14 yr 18 yr 18 yr 19 yr 10 yr	를 땅	Sck	0-0	0-0	0-0	0-0	1-10	0-0	0-0	0-0	0-0
7) 4	aints	Sprol Harti	Velso	Þ	13	12	6	00	7	9	2	2	4
(20) (27) 48WI	New Orleans Saints Green Bay Packers	ತ ೆ≶ಡೆನೆದಡನಡ	=	턴	0	0	0	0	2	-	0	0	0
, 3	Orle n Ba	Time 9:02 3:33 14:15 4:50 0:27 9:41 3:49 13:04	00	٧	7	-	2	2	2	2	0	_	0
	New	#122884 1988-49988	7:	5	9	Ξ	7	9	2	4	2	4	4
G.Hartlev	VISITOR: HOME:	G	Packers		M.Burnett	C.Woodson	T.Williams	C.Hayward	C.Matthews	D.Smith	A.Hawk	S.Shields	N.Perry

	New C	ırlea	Saints		-	-		Green	Green Bay Packers	Kers	-	f	
RUSHING P. Caroles	¥	=		5 °	5 °	2 <	FOSHING.	¥ ÷	25.5	A V 5	פ כ	<u> </u>	
D.Sprores	., .		07;	0.4	ກ່	> 0	c.berison	0 1	40	7.0	ກຸ	0 0	
P. Inomas	,	n :	4	9.	9	0	A. Kodgers	Ç.	13	5.6	01	0	
M.Ingram	.,		=	2.2	m	0	J.Kuhn		ഹ	2.0	ഹ വ	0 0	
Total	19		45	2.4	6	0	G.naileii Total	25	102	0.0 1.4	0 0	00	
PASSING ATT D.Brees 54 Total 54	T CMP YDS 4 35 446 4 35 446		2/17 3/2/2	3 80t 3 80t 3	=	N RT 0 109.0 0 109.0	PASSING ATT A.Rodgers 41 Total 41	CMP 31 31	YDS SK/YD 319 0/0 319 0/0	6 + 4	20 T P P P P P P P P P P P P P P P P P P	119.9 119.9	
PASS RECEIVING M.Colston J.Graham J.Graham J.Graham D.Sproles P.Thomas J.Morgan J.Collins D.Henderson D.Henderson D.Henderson	Ž		YDS A 153 1 153 1 153 1 1 1 1 1 1 1 1 1 1 1 1	20 0.00 0.00 0.00 0.00 0.00 0.00 0.00 0.	LG 277 277 20 20 20 10 10 10 10 10 10 10 10 10 10 10 10 10	P -00-0-000	PASS RECEIVING J.Nelson Cobb J.Jones J.Inlely C.Benson T.Crabtree G.Jennings	N O ∞ <i>C</i> 0 4 4 + − − −	V 80 80 80 80 80 80 80 80 80 80 80 80 80	AVC 0.00000000000000000000000000000000000	LG 200 118 16 11 11 11 11 11 11 11 11 11 11 11 11	L	
Total	35		446 1	12.7	- 8	o m	Total	31	319	10.3	20	4	
INTERCEPTIONS P Robinson	N P	YDS	⋖	AVG	5 C	₽ °	INTERCEPTIONS	9	YDS	AVG	ГG	5	
Total	,		0 0	0.0	0	00	Total	0	0	0.0	0	0	
PUNTING NO T.Morstead 3	3 108 3 108	AVG 36.0	36.0	B 0.0	N20 	LG	PUNTING NO T.Masthay 2 Total 2	O YDS 2 82 2 82	AVG 41.0 41.0	39.0 39.0	TB IN20	LG 47 47	
PUNT RETURNS D.Sproles (out of bounds) Returns	8	XDX 4 0 4	AVG 4.0 0.0 4.0	<u>n</u> 000	2 4 0 4	P °°°	PUNT RETURNS I R.Cobb (out of bounds) Returns	NO 0 0 0 0 0 0 0 0 0 0 0 0 0 0 0 0 0 0 0	YDS AVG 0.0 0.0 0.0 0.0 0.0	Q 0 0 0	LG	£ °°°	
KICK RETURNS D.Sproles (t'back) Returns	0 8 8 8 8 8 9 9 9 9 9 9 9 9 9 9 9 9 9 9	91 91 91	AVG 30.3 0.0 30.3	<u>n</u> 000	LG 35 0	P 000	KICK RETURNS P. R.Cobb (t'back)	ο _ε ε ε	YDS AVG 88 29.3 0 0.0 88 29.3	a 200 20	16 34 0 34 34	E ° ° °	
FUMBLES Fur W.Smith Total	Own Fum Lost Rec Yds 0 0 0 0	Own Rec Yds	6 00	Opp FF Rec 0 1	Yds T 0 0	Out 10 Bds 0 0 0 0	FUMBLES Fum G.Harrell Total	Own Fum Lost Rec Yds 1 1 0 -6 1 1 0 -6	rr c Yds TD 0 -6 0 0 -6 0	Opp D FF Rec 0 0 0	×d× 0	Out TD Bds 0 0 0 0	

Visitor	Home	Visitor	Home
Saints	Packers	Saints	Packers
TOTAL FIRST DOWNS 25	30	FGs - PATs had blocked0-0	0-0
By Rushing	2	Net Punting Average36.0	39.0
By Passing	21	TOTAL RETURN YARDS (not inc. kickoffs) 4	0
By Penalty	4	No. and Yards Punt Returns1-4	0-0
THIRD-DOWN EFFICIENCY 9-17-53%	: 4-8-50%	No. and Yards Kickoff Returns3-91	3-88
FOURTH-DOWN EFFICIENCY1-1-100% 1	1-1-100%	No. and Yards Interception Returns1-0	0-0
TOTAL NET YARDS474	421	PENALTIES Number and Yards10-72	7-43
Total Offensive Plays75	99	FUMBLES Number and Lost0-0	7
Average gain per offensive play6.3	6.4	TOUCHDOWNS	4
NET YARDS RUSHING 45	102	Rushing0	0
Total Rushing Plays	25	Passing 3	4
Average gain per rushing play2.4	4.1	Returns 0	0
Tackles for a loss-number and yards1-1	0-0	EXTRA POINTS Made-Attempts3-3	4-4
NET YARDS PASSING429	319	Kicking Made-Attempts3-3	4-4
Times thrown - yards lost att. to pass 2-17	0-0	FIELD GOALS Made-Attempts2-3	0-0
Gross yards passing 446	319	RED-ZONE EFFICIENCY 2-4-50%	4-5-80%
PASS ATT-COMP-INT54-35-0	41-31-1	GOAL-TO-GO EFFICIENCY1-2-50%	1-2-50%
Average gain per pass play7.7	7.8	SAFETIES	0
KICKOFFS Number-In EZ-Touchbacks6-6-3	5-4-2	FINAL SCORE	28
PUNTS Number and Average3-36.0	2-41.0	TIME OF POSSESSION30:28	29:32
Had Blocked0	0		

INDIANAPOLIS -- Mike McCarthy and Aaron Rodgers never saw this one coming.

Green Bay had an 18-point halftime lead and seemed to be in control Sunday afternoon.

Then, suddenly, Andrew Luck, Reggie Wayne and the rest of the emotionally charged Colts turned things around on one of the league's marquee

Playing for an ailing coach Chuck Pagano, Luck rallied the Colts in the second half, throwing for a career-high 362 yards and a 4-yard TD pass to

Wayne with 35 seconds to go, giving Indy a stunning 30-27 victory.

Green Bay (2-3) faces an uphill climb in the NFC North.

They're still struggling to find an offensive rhythm, though it looked as if they might break out of their funk in the first half when Rodgers was 11 of 17 for 122 yards with two touchdown passes to take a 21-3 lead

But nothing worked in the second half.

Mason Crosby missed a 52-yard field goal in the third quarter and a 51-yarder to the left with 3 seconds left in the game -- a kick that could have

Rodgers finished 21 of 33 for 243 yards with three touchdowns, an interception and a big dose of frustration

The Colts dominated the second half.

Luck threw an 8-yard TD pass to Dwayne Allen and set up Adam Vinatieri for a 50-yard field goal to make it 21-13 midway through the third quarter. He then ran it in from 3 yards with 18 seconds left to go in the quarter to get the Colts within 21-19.

A few minutes later, Vinatieri hit a 28-yard field goal to give Indy its first lead, 22-21.

But Rodgers got Green Bay's offense back in sync in a hurry.

27-20 lead with 4:30 to go.

Alex Green ran 41 yards on the Packers' first play, and Rodgers threw an 8-yard TD pass to James Jones on the next one to give the Packers a

All the Packers had to do was stop Luck one more time to clinch it.

Luck and Wayne wouldn't allow it.

OFFICIALS — Referee: Walt Anderson (66); Umpire: Butch Hannah (40); Head Linesman: Sleve Stelljes (22); Line Judge: Byron Boston (18); Side Judge: Michael Banks (72); Fleid Judge: David Meslow (118); Back Judge: Billy Smith (2); Replay Official: Tom Sifferman

Indianapolis Colts Tase Tase Defense To NT TO NT SIR B9 R.Mathis MIKE 53 K.Conner WILL 50 J.Freenay CB 32 C.Aughin RISH 93 D.Freenay CB 32 C.Aughin RICH RISH 93 D.Freenay RICH R J.Linkenbach A.Shipley M.McGlynn W.Justice C.Fleener D.Avery A.Luck D.Brown R.Wayne A.Castonzo Offense D.Allen 87 74 77 72 62 69 69 80 111 112 31 WR LC C C C C C C C WR WR WR TE TE STARTING LINEUPS Green Bay Packers Green Bay Packers The Defense The Top B. Paint The Top B. Wallen The Top B C.Woodson M.Burnett BLB MLB ROLB LCB RCB SS SS Offense 89 JJones 74 M.Newhouse 70 T.Lang 63 J.Saturday 77 J.Sitton 75 B.J.Finley 88 J.Finley 88 J.Finley 83 T.Crabtree 12 A.Rodgers 32 C.Benson 84 D.Williams

C.Hayward, FB 30 J.Kuhn, RB 33 B.Saine, S. 43 M.Jennings, LB 49 R.Francous, In D. 43 N.Perry, LB 54 D.Moses, LB 57 J.Lattimore, LB 59 B.Jones, LB 58 B.Saine, S. 84 M.Jennings, LB 49 R.Francous, LB 53 W.Perry, LB 54 D.Moses, LB 57 J.Lattimore, LB 59 B.Jones, LB 58 B.Jones, LB 59 D.Morthy, DID NOT PLAY — QB 6 G.Harrell. INACTIVES — WR 11 J.Boykin, S 28 S.Richardson, CB 31 D.House, RB 44 J.Starks, LB 56 T.Manning, DE 76 M.Daniels, WR 85 G.Jennings. GREEN BAY SUBSTITUTIONS — K 2 M.Crosby, P 8 T.Masthay, WR 18 R.Cobb, RB 20 A.Green, S 22 J.McMillian, CB 24 J.Bush, CB 29

		Total 27	30	ne.	0	00	o (9	5	19	22	22	S		В	0	က	_	0	0	0	_
	(8			Home											Int PD	0-0	9	1	0-0	0-0	0-0	0-0
	(24) 53WL (50) (28)	5 0°	0	Visitor	`;	4 5	- 5		2	. 21	5	. 27	17 .		띮	0	0	0	0	0	0	0
	WL (Λis	:	-				:	:	:	1		Ш	-	0	0	0	0	0	0
	4) 53	etico:	_		-	-				:	:	:	:		QBH FF	2	4	0	က	-	0	0
	(5	41-	-		:	:	:			-	-	-	1		Sck	9	9	0-0	1-9	0-0	0-0	9
					:	:	i			-	-	1	1		H	က	က	2	-	-	-	-
		m 0	19		:	i	ì				-	-			틴	-	0	0	-	0	0	0
					i	i	i				:	i	i	ia)	۷	-	-	0	0	0	0	-
		u 14 ∘	က		i,	:	:				-	-		offic	5	2	2	2	-	-	-	0
FIELD GOALS (made () & missed)	A.Vinatieri	- / · ·	0	Drive Info)	J.Kuhn 2 yd. run (M.Crosby kick) (6-56, 2:33)	osby kick) (8-65, 2:46	4. VINATIERT 24 yd. Fleid Goal (8-83, 3:09)	ri kick) (5-39, 2-13)	A.Vinatieri 50 vd. Field Goal (8-38, 2:26)			J.Jones 8 yd. pass from A.Rodgers (pass failed) (2-49, 0:14)	n run) (13-80, 3:55) .	GREEN BAY DEFENSIVE STATISTICS (official)		C.Matthews	E.Walden	C.Hayward	M.Neal	B.Raji	J.Worthy	J.McMillian
S (m				Ōŗ,	-56,	Σ Σ	88	natie	.26)	2:59	:53)	pass	Brow Brow	Ş	٥	-	-	-	0	2	0	2
OAL				int)	و (ف	gers (05, 5 105, 5	(SE)	38. 2	6-58,	75, 3	gers	ж Э	Ē	II F	0-0	0-0	0-0	0-0	0-0	0-0	0-0
LD G				Play Description (Extra Point)	by kic	A. Rod	A.VINATIEN 24 yd. FIEIG GOAI (8-63, 3:09) B Cabb 31 yd 1886 from A Bodgor (M	2 2) al (8-	iled) (A.Vinatieri 28 yd. Field Goal (8-75, 3:23)	A.Rod	A.Luc	Y DE	딾	0	0	0	0	0	0	0
분				Ĕ	.Cros	E G	ום פו לילים ש	o u	ild G	ss fa	id G	rom	ILOII	BA		0	0	0	0	0	0	0
				tion	≅. E	oass f	/a. r.e	pass ass fr	d. Fie	ed) un	d. Fië	pass f	pass	EN	Sck QBH FF	0	0	-	0	-	-	0
	_			scrip	yd.r	yd.	47 7	2 4	ri 50	Vd.	ri 28	3 yd.	4 ya.	GRE	šč	0-0	9	9	0-0	0-0	- 9	9
	51W	ers	ts	V De	Jhn 2	nes (natie	len 8	natie	uck 3	inatie	seuc	/ayne			Ξ	9	œ	œ	7	7	9
i D	52WR 51WI	Green Bay Packers	Indianapolis Colts	Pla	<u> </u>	J. 5	¥ 0	. C	A S	A.L	A.V	J. C.	Υ.		Ę	0	0	2	-	-	2	-
	ĽΩ	Bay	apol	e	_	52		_ હ	2	m	-	<u> </u>	0		Α	_	2	0	7	7	က	0
		ireen	ndiar		5.0	25	2 0	1+	7.4	0	ð: 8	4:30	0:3		5	9	œ	œ	9	2	4	9
		٥.		ğ	-	0	N C	۷ cc	o (*)	က	4	4,	4		_							
	M.Crosby	VISITOR:	HOME:	Team	Packers	Packers	Colts	Colfe	Colts	Colts	Colts	Packers	Colts			M.Burnett	C.Woodson	D.Smith	A.Hawk	S.Shields	N.Perny	T.Williams

0000-

0 10

우 **우**

o **o** 0 -0 10 0-0 4-17 8

o **6**

- 22

28

D.Moses Totals

00

0-0

00

9 9

C.Wilson R.Pickett

F	0		00-	RT 81.0 81.0	5-0-0	0000	2	£ ° °	LG 47 47	P ° °	e°°	Out TDBds 0 1 0 1
٥	3	6 /	- 0 7	<u>Z</u>	2 8 8 = 5	26 4 5 4	30	5 000	IN20 2 2 2	LG	LG 0	Yds TD 0 0
S S	9.4	4.0	0.0	TD LG 2 30 2 30	AVG 16.3 8.2 9.5	7.3 7.3 4.0	11.7	AVG 0.0	E 8.8	5 0 0	D 0	Opp 6 0 0
olis Colts		24	190	SKYD 4/17 4/17	,	37 8 4	362	, 0 0 0	AVG NET 44.6 40.8 44.6 40.8	AVG 6.5 6.5	AVG 0.0	P ° °
Indianapolis Colts		9 9	30 - 6	CMP YDS 31 362 31 362	δ ε ε ε ε ε ε ε ε ε ε ε ε ε ε ε ε ε ε ε	- 15 m m	31	<u>8</u>	YDS AV 223 44 223 44	YDS 13 13 13	YDS 0	Own Fum Lost Rec Yds 1 0 0 0 1 0 0 0 0
-				ATT CI 55 55	JING			SNO	δ 2	NS NO 2 2 2	8 NO 5 0	Fum Los 1
CNIHOLIA	D.Brown	A.Luck V. Ballard	T.Hilton Total	PASSING A.Luck Total	PASS RECEIVING R.Wayne C.Fleener D.Allen	I.Hilton D.Avery D.Brown V.Ballard	Total	INTERCEPTIONS J.Powers Total	PUNTING P.McAfee Total	PUNT RETURNS T.Hilton Returns	KICK RETURNS (t'back) Returns	FUMBLES ALuck Total
Ę	0	00	o — —	RT 103.0 103.0	6 + 2 0 0	00000	000	6 0 0	LG 58 58	6 0 0	P • • •	Out TD Bds 0 0
9	3 ₽	<u>6</u> o	, ₇ 1	Z	LG 31t 24 6	5 2 4 4	9 31t	5 000	N20 4 4	LG	35 0 35 35	Yds 0
S AVG	6.3	11.4	6.2	3 31t 3 31t 3 31t	AVG 20.5 11.5 3.7	14.5 10.5 14.0 6.0	6.0	AVG 0.0 0.0	NET TB 43.3 0 43.3 0	5	5000	Opp 1 0
/ Packer		57	149	SK/YD 5/28 5/28	YDS 82 46 11	20 14 14 14	235	YDS 0	AVG N 45.1 4 4 45.1 4	AVG 4.8 4.8	AVG 31.7 0.0 31.7	ds TD 0 0 0 0
Green Bay Packers		2 /	2 5 5	CMP YDS 20 235 20 235	δ 4 4 ω α	7 6 6 7 7 7 7 7 7 7 7 7 7 7 7 7 7 7 7 7	7 7 7	8	YDS A 316 4 316 4	YDS 19	YDS 95 0	Own Fum Lost Rec Yds 0 0 0 0 0 0 0
5				ATT CN 32 32	IVING			SNO	NO / /	RNS NO	ON SNE	Fum Lo
RIISHING	A.Green	A.Rodgers C.Benson	J.Kuhn Total	PASSING A.Rodgers Total	PASS RECEIVING R.Cobb J.Jones J.Finley	J.Nelson G.Benson D.Williams D.Driver T.Crahtree	J.Kuhn Total	INTERCEPTIONS C.Hayward Total	PUNTING T.Masthay Total	PUNT RETURNS R.Cobb Returns	KICK RETURNS R.Cobb (t'back) Returns	FUMBLES C.Matthews Total

Visitor	Home	Visitor	Home
Packers	Colts	Packers	Colts
TOTAL FIRST DOWNS21	28	FGs - PATs had blocked0-0	0-0
By Rushing	00	Net Punting Average43.3	40.8
By Passing	16	: TOTAL RETURN YARDS (not inc. kickoffs). 19	13
By Penalty	4	No. and Yards Punt Returns4-19	2-13
THIRD-DOWN EFFICIENCY 4-13-31% 8-20-40%	8-20-40%	No. and Yards Kickoff Returns3-95	0-0
FOURTH-DOWN EFFICIENCY 0-0-0%	0-1-0%	: No. and Yards Interception Returns1-0	1-0
TOTAL NET YARDS356	464	PENALTIES Number and Yards9-89	9-100
Total Offensive Plays61	88	: FUMBLES Number and Lost0-0	1-0
Average gain per offensive play5.8	5.2	TOUCHDOWNS 4	က
NET YARDS RUSHING149	119	. Rushing1	-
Total Rushing Plays	30	. Passing3	2
Average gain per rushing play6.2	4.0	EXTRA POINTS Made-Attempts3-4	2-3
Tackles for a loss-number and yards2-6	3-6	: Kicking Made-Attempts3-3	-
NET YARDS PASSING207	345	Passing Made-Attempts0-1	0-1
Times thrown - yards lost att. to pass 5-28	4-17	: Rushing Made-Attempts	-
Gross yards passing235	362	FIELD GOALS Made-Attempts0-2	3-4
PASS ATT-COMP-INT32-20-1	55-31-1	RED-ZONE EFFICIENCY 3-3-100%	3-2-60%
Average gain per pass play 5.6	5.8	GOAL-TO-GO EFFICIENCY	3-4-75%
KICKOFFS Number-In EZ-Touchbacks5-5-5	7-7-4	SAFETIES	0
PUNTS Number and Average7-45.1	5-44.6	: FINAL SCORE	30
Had Blocked0	0	TIME OF POSSESSION24:44	35:16

HOUSTON — Aaron Rodgers and the Green Bay Packers finally put it all together.

The reigning MVP set a career high and tied a franchise record with six touchdown passes and the Packers played their best game so far this season, beating previously unbeaten Houston 42-24 on Sunday night.

Jordy Nelson caught three touchdown passes and James Jones had two, including a beautiful, diving one-hander in the fourth quarter for the Packers (3-3). Tom Crabtree had the other, a 48-yarder that Rodgers threw just before taking a hit from Texans' outside linebacker Brooks Reed. Rodgers completed 24 of 37 passes for 338 yards. He tied Matt Flynn's franchise record for TD passes in a game, set in last year's regular-season

finale against Detroit with Rodgers resting on the sideline in advance of the playoffs.

Arian Foster scored two touchdowns, but ran for only 29 yards for the Texans (5-1).

Houston defensive end J.J. Watt sacked Rodgers, and fired up the fans by mimicking Rodgers" "championship belt" pose after the play. Watt came into the game with 7½ sacks, just behind Green Bay's Clay Matthews, who led the league with eight.

That didn't faze Rodgers, who eluded a rush from Connor Barwin and completed a 24-yard pass to Randall Cobb, who had seven catches for 102 yards. Jones made a diving, fingertip catch in the end zone just before the end of the first quarter for a 14-0 lead.

Foster finished a five-minute drive with a short touchdown run, but the Packers had a quick answer. Rodgers found Nelson with a 21-yard touch and the standard found the found foundation of the standard foundations.

down to cap a smooth drive that took less than four minutes. Rodgers completed 15 of 21 passes for 187 yards and was only sacked once in the first half. He connected with six receivers, and didn't miss

Greg Jennings, who sat out again with a groin injury.

Trailing 28-10, Texans rookie receiver Keshawn Martin made two first-down catches late in the third quarter and Foster scored again. Cobb returned the ensuing kickoff to the Packers' 43, and Rodgers went back to work. On third down, he scrambled to his right and threw to Crabtree, who was wide open and waltzed into the end zone to give the Packers a 35-17 lead.

Sam Shields intercepted Schaub and fans started filing for the exits, with more than 14 minutes remaining.

OFFICIALS — Referee: Jerome Boger (23); Umpire: Tony Michalek (115); Head Linesman: Ed Camp (134); Line Judge: Tom Stephan (68);

Side Judge: Joe Larrew (73); Field Judge: Dyrol Prioleau (109); Back Judge: Tony Steratore (112); Replay Officiat: Mark Burns STARTING LINEUPS

	80 A.Johnson DE	76 D.Brown DE	74 W.Smith SLB	55 C.Myers ILB	62 A.Caldwell WLB	75 D.Newton CB	81 O.Daniels S	88 G.Graham LCB	8 M.Schaub RCB	86 J.Casey SS	23 A.Foster FS
Defense											
Offense	89 J.Jones	74 M.Newhouse	70 T.Lang	63 J.Saturday	71 J.Sitton	75 B.Bulaga	83 T.Crabtree	87 J.Nelson	12 A.Rodgers	20 A.Green	18 R.Cobb
	Defense	Offense Defense Offense 89 J.Jones LDE 99 J.Worthy WR 80 A.Johnson DE	Offense Defense Offense 89 J.Jones LDE 99 J.Worthy WR 80 A.Johnson DE 74 M.Newhouse NT 79 R.Pickett LT 76 D.Brown DE	Offense Defense Offense 89 Judnes LDE 99 J.Worthy WR 80 A.Johnson DE 74 M.Newhouse NT 79 R.Pickett LT 76 D.Brown DE 70 T.Lang RDE 98 C.Willson LG 74 W.Smith SLB	Offense Defense Offense 89 JJones LDE 99 JWorthy WR 80 AJohnson DE 74 Milewihouse NT 79 R.Plokett LT 76 D.Brown DE 70 T.Lang RDE 98 C.Wilson LG 74 W.Smith SLB 63 J.Saturday LOLB 53 N.Perry C 55 C.Myers ILB	Offense Defense Offense 89 J.Jones LDE 99 J.Worthy WR 80 A.Johnson DE 74 M.Newhouse NT 79 R.Pickett LT 76 D.Brown DE 70 T.Lang RDE 98 C.Wilson LG 74 W.Smith SLB 63 J.Saturday LDL 53 N.Perry C 55 C.Myers ILB 71 J.Sitton BLB 50 A.Hawk RG 62 A.Caddwell WLB	Offense Defense Offense Offense 89 JJones LD 99 JWorthy WR 80 AJohnson DE 74 M.Newhouse NT 79 R-Pickett LT 76 DBrown DE 70 TLang RDE 98 C-Wilson LG 74 WSmith SLB 63 J.Saturday LOLB 53 NPerry C 55 C.Myers ILB 71 J.Sitton BLB 50 AHawk RG 62 A.Catdwell WLB 75 BBulaga MLB 51 DSmith RT 75 Diwkwon CB	Offense Defense Offense 89 JJones LDE 99 JWorthy WR 80 AJohnson DE 74 M.Newhouse NT 79 R.Pickett LT 76 D.Brown DE 70 T.Lang RDE 98 C.Willson LG 74 W.Smith SL 63 J.Saturday LOLB 53 N.Perry C 55 C.Myers ILB 71 J.Sitton BBB 50 A.Hawk RG 62 A.Caldwell WLB 75 B.Bulaga MLB 51 D.Smith RR 75 D.Newton CB 83 T.Grabtree ROLB 52 C.Matthews F R 75 D.Newton S	Offense Defense Offense 89 JJones LDE 99 JJWorthy WR 80 AJohnson DE 74 Milewihouse NT 79 R-Pickett LT 76 D.Brown DE 70 T.Lang RDE 98 C.Milson C 55 C.Myers LL 63 J.Saturday LOLB 53 N.Perry C 55 C.Myers ILB 71 J.Sitron BLB 50 A.Hawk RG 62 A.Caldwell WLB 75 B.Bulaga MLB 51 D.Smith RT 75 D.Newton CB 83 T.Grabre ROLB 52 T.Williams TE 81 G.Daniels S 87 J.Nision LOB 38 T.Williams TE 88 G.Ganham LCB	Offense Defense Offense Offense 89 J.Jones LD 99 J.Worthy WR 80 A.Johnson DE 74 M.Newhouse NT 79 R.Pricett LT 76 D.Brown DE 70 T.Lang RDE 98 C.Wilson C 5 C.Myers LB 63 J.Saturday LDLB 53 N.Perry C 5 C.Myers LB 71 J.Sitron BLB 50 A.Hawk RG 62 A.Caldwell WLB 75 B.Bulaga MLB 51 D.Smith RT 75 D.Newton CB 87 J.Oslon LCB 38 T.Williams TE 81 D.Daniels S 12 A.Rodgers RCB 37 S.Sinields 08 B.S.G.Graham LCB	Offense Defense Offense Defense WR 89 JJones LDE 99 J.Worthy WR 80 J.Jones P. P

GREEN BAY SUBSTITUTIONS— K 2 M.Crosby, 0B 6 G.Harrell, P 8 T.Masthay, WR 11 J.Boykin, S 22 J.McMillian, CB 24 J.Bush, CB 29 C.Hayward, FB 30 J.Kuhn, RB 33 B.Saine, S 43 M.Jennings, RB 44 J.Starks, LB 49 R.Francois, LB 54 D.Moses, LB 57 J.Lattimore, LB 59 B.Jones, LS 61 B.Goode, C/G 62 E.Dietrich-Smith, G/T 67 D.Barclay, DE 76 M.Daniels, WR 80 D.Driver, TE 82 R.Taylor, TE 88 J.Finley, LB 93 E.Walden, DE 96 M. Meal INACTIVES— S 28 S.Richardson, CB 31 D.House, LB 56 T.Manning, G 64 G.Van Roten, TE 84 D.Williams, WR 85 G.Jennings, DT 90

FIELD GOALS (made () & missed)

	Total 42 24	Home 0 0 10 17 17 24		입	0 0	0	0 0	-	0 0	0 0	0 0	0 0	7 4	37 10
		Ĭ			9	9	5	9	9	5	9	0-0	2-37	3-37
	000	Visitor 7 7 14 14 14 15 15 15 15 15 15 15 15 15 15 15 15 15		뜐	0	0	0	0	0	0	0	0	0	0
		Visito (1) (1) (1) (1) (1) (1) (1) (1) (1) (1)		OBH FF	0	0	0	0	0	0	0	0	0	0
-	4 14 ~			횽	0	2	0	0	0	0	0	0	0	10
(21	-			Sck	0-0	1-2	0-0	0-0	0-0	0-0	0-0	0-0	0-0	3-24
				Ħ	က	က	2	2	2	2	-	-	0	72
	⊗			틴	0	0	-	0	0	0	0	0	0	2
			<u>ā</u>	۷	-	-	0	0	0	2	0	-	0	20
	1 0 2 8 8	2) 28) 28) 344) 18)	official	5	2	2	2	2	2	0	_	0	0	25
S.Graham	- 14 0	Play Description (Extra Point) (Drive Info) Misson 14 via Lass from Ardogers (McCrosby kick) (7-67, 2.04) Judnes 6 via Lass from Ardogers (McCrosby kick) (6-56, 2.22) Judnes 6 via Lass from Ardogers (McCrosby kick) (6-56, 2.22) Judeson 14 via Lass from Ardogers (McCrosby kick) (7-78, 3.28) Signatum 51 via Lass from Ardogers (McCrosby kick) (16-80, 6.44) Arester 1 via Lun (5 Graham kick) (9-65, 3.48) Arester 1 via Lun (5 Graham kick) (9-65, 3.48) Arcaltree 48 via Lass from Ardogers (McCrosby kick) (15-80, 6.44) Arcaltree 48 via Lass from Ardogers (McCrosby kick) (3-57, 2.18) D. Dossy blocked punt recovery in end zone (5. Graham kick)	GREEN BAY DEFENSIVE STATISTICS (R.Pickett	C.Wilson	B.Jones	J.McMillian	J.Bush	E.Walden	N.Perry	D.Moses	C.Hayward	Totals
		(M.C (M.C (M.C (9-80 (9-80 (9-65 (9-65 (9-65 (M.C	S		0	0	0	က	0	0	-	0	0	0
		Play Description (Extra Point) (D. J.Nelson 14 Jul. 1982) from A Rodgers (J. J.Nelson 14 Jul. 1982) from A Rodgers (M. A. Foster 1 vit. un (S. Garlam Rotk) (9-8 Juleson 21 vit. pass from A Rodgers (M. S. Garlam S f. vit. Fella Goal (8-47-43)) Juleson 1 yd. pass from A Rodgers (M. A. Forster 1 vit. un (S. Garlam Rick) (9-8 Jul. 1982) from A Rodgers (M. Julones 18 yd. pass from A Rodgers (M. Julones 18 yd.			0-0	0-0	0-0	0-0	0-0	0-0	1 -0	0-0	0-0	0-0
		ctra	ֻ	뜐	0	0	0	0	0	0	0	0	0	0
		ss from from from from from from from from	1 B/	비	0	0	0	0	0	0	0	0	0	0
		d. pass pass yd. F. pass yd. F. pass yd. F. pass run yd. pass yd. F. pass yd.		OBH FF	0	0	0	0	2	2	0	0	0	0
		escri n 41 y n 41 y e y d. r 1 y d n 1 y d r r 1 y d r r 1 y d r r 2 y d y block	S B		1-12	9	0-0	0-0	0-0	1-10	0-0	0-0	0-0	0-0
	kers	lelso ones ones oraha araha lelso oste ones ones		Ħ	10	00	00	9	2	2	4	က	က	က
	Green Bay Packers Houston Texans	Z S S S S S S S S S S S S S S S S S S S		틴	2	0	0	0	-	-	0	0	0	0
	Bay ton T	Time 11:34 0:24 0:24 0:45 0:15 0:17 14:46 12:16 5:30		۷	2	0	7	0	-	2	-	0	0	-
	Green			5	00	00	-	9	4	က	က	က	က	2
		<u>t</u> 000000444												
	VISITOR: HOME:	Team Packers			A.Hawk	M.Jennings	M.Burnett	T.Williams	C.Matthews	J.Worthy	S.Shields	D.Smith	C.Woodson	M.Daniels

0

0-0

0

3 0-0 1

2

M.Neal

	ত	Green Bay Packers	ay Pa	ckers	,,						Hous	Houston Texans	exans			
RUSHING	-	ATT	YDS		AVG	_	ر ت	₽	RUSHING		ATT	YDS		AVG	ro P	2
A.Green		22	65		3.0		10	0	J.Forsett		7	,	47	6.7	17	0
A.Rodaers		2	17		8.5		15	0	A.Foster		17		56	1.7		2
. I Starks		ĸ	÷	_	2.0		4	_	R Tate		c		14	4.7	-	ı C
J.Kuhn		2	. ~	. 9	30		. 73	0	M.Schaub		· -		. 0	0.0	0	0
Total		31	66		3.2		15	0	Total		28		06	3.2	17	2
×		>		_	_	5		늄	PASSING		CMP		SK/YD	TD LG	_	
A.Rodgers 37		24 33	338 2/	2/10	7	48t	0	133.8	M.Schaub	33	20	232	3/24	0 0	- 5	56.6
Total 37		24 33	338 2/	2/10	7 9	48t	0	0 133.8	Total	38 0	22		3/24	0 0	27 3	45.4
PASS RECEIVING		9	YDS		AVG	_	ار ا	2	PASS RECEIVING	VING	8		YDS	AVG	Ľ	5
J.Nelson		0	121		13.4	4,	41t	က	A.Johnson		∞ α		75	4.6	15	0
R.Cobb		~ cc	33		0.4-	-	† * ₹	٥	O.Danlels G.Graham		າ ແ		5.5		17	o c
T.Crabtree		2	62		31.0	- 4	48t	1 —	K.Walter		0 0		28 2	14.0	- 91	0
J.Finley		2	77		0.9		=	0	J.Casey		2		27	13.5	15	0
A.Green		-	~	~	8.0		∞	0	K.Martin		۰ ۲		24	12.0	4 5	0 0
									J.roi seu A.Foster				<u> </u>	12.0	<u> </u>	o
Total		24	338		14.1	4	181	9	Total		22	2	255	11.6	27	0
INTERCEPTIONS		9 9	YDS	_	AVG	٦,	ප ු ද	<u>و</u>	INTERCEPTIONS	SNC	9		YDS	AVG	ГG	2
S.Shields		v L	ò 0		0.0		0 0	00								
Total		က	37		12.3		50	0	Total		0		0	0.0	0	0
PUNTING NO T.Masthay 4		YDS ,	AVG 42.8	30.4	-	_	N20 3	5 2	PUNTING D.Jones	N 4	YDS 206	AVG 51.5		NET TB 45.8 0	IN20 0	LG
(blocked) Total	- 2	171	34.2	300	30.4	0	o 60	22	Total	4	206	51.5		45.8 0	0	22
PUNT RETURNS I R.Cobb (out of bounds) Returns	9 ~ − ~	YDS 23		AVG 7.7 0.0	<u>n</u> 000		a 5 0 5	٤٠٠٠	PUNT RETURNS K.Martin (downed) Returns	NS NO	7	1	AVG 19:0	5000	2 0000	P • • •
ETURNS	9	YDS	-	AVG	5		٦	5	KICK RETURNS	ž	•	YDS	AVG	5	ГG	₽
R.Cobb	က +	88		28.7	0 0		46	00	K.Martin			65	21.7	00	स्र	0
(t back) Returns	- ო	98		28.7	0 0		46	00	(t back) Returns	,	4 ω	65	21.7	00	3.0	00
FUMBLES Fun	n Los	Own Fum Lost Rec Yds		₽	Opp FF Rec		Yds TI	Out TD Bds	FUMBLES	FumL	Own Fum Lost Rec Yds	n Sc Yds	-	9 %	Yds	Out TDBds
Total (0	0 0	0	0	0	0	0	0 0	M.Schaub Total		0 0	- 1	0 0	0 0	00	00
					Visitor	į	Home	ě						Visitor		Home

ST. LOUIS — Aaron Rodgers never worried about topping himself. A second straight turnover-free performance on the road witnessed by thousands of cheeseheads was perfectly satisfying.

The Green Bay Packers' quarterback threw for 342 yards and three touchdowns in a 30-20 victory over the St. Louis Rams on Sunday. A week earlier, the numbers were a lot gaudier when he tied the franchise record with six touchdown passes and no picks.

Rodgers set a couple firsts anyway, reaching 150 touchdown passes with the fewest interceptions in NFL history. Rodgers has thrown 42 intercep-

tions, beating the record set by Dan Marino with 150 TDs and 69 picks.

nons, beauty are record as to year wantowner. Not to set a single-game franchise record with a minimum of 35 attempts. The Packers were a season-best 9-for-15 on third-down conversions.

Randall Cobb caught two touchdown passes and Jordy Nelson had eight receptions for a season-best 122 yards and a TD for the Packers (4-3), who handed the Rams (3-4) their first home loss. Rodgers was sacked three times in the first half, but got the ball out a lot quicker the rest of the way and was 30 for 37 for 342 yards.

The Packers' depleted defense clamped down on Sam Bradford, too, allowing 342 yards, but limiting the damage. Rookie Casey Hayward made first start in place of injured Sam Shields and intercented his fourth pass in three names.

his first start in place of injured Sam Shields and intercepted his fourth pass in three games.

The Packers, who were 15-1 last season, are above .500 for the first time after alternating losses and wins the first six weeks. A week earlier, they anded the Toxano' inhosten etart.

ended the Texans' unbeaten start.

After dominating in time of possession in the first half, holding the ball for more than 18 minutes, the Rams ran just seven plays in the third quarter and were held to minus-7 yards while the Packers had 129 yards and 11:39 in time of possession.

Nelson wrapped up his second straight 100-yard game early in the third quarter, often picking on rookie cornerback Janoris Jenkins. Cobb threw a nice fake on Jenkins in the end zone on a 5-yard catch that put the Packers up 17-6 midway through the third, capping a 12-play, 80-yard drive to open the half that lasted nearly seven minutes.

OFFICIALS — Referee: Bill Vinovich (52); Umpire: Darrell Jenkins (76); Head Linesman: Dana McKenzie (8); Line Judge: John Hussey (35); Side Judge: Don Carlsen (39); Field Judge: Jon Lucivansky (89); Back Judge: Rob Vernatchi (75); Replay Official: Tommy Moore

STARTING LINEUPS

St. Louis Rams		11 B.Gibson LDE	68 J.Barksdale LDT	66 Sh.Smith RDT	59 R.Turner RDE	62 H.Dahl MLB	79 B.Richardson WLB	88 L.Kendricks CB	18 A.Pettis LCB	QB 8 S.Bradford RCB 21 J.Jenkins	39 S.Jackson SS	
	ıse	R.Pickett	C.Wilson	E.Walden	A.Hawk	B.Jones	C.Matthews	T.Williams	C.Hayward	21 C.Woodson	M.Burnett	
"	Defer	79	86	93	20	29	25	38	59	21	42	•
, Packer	_	IN	RDE	LOLB	BLB	MLB	ROLB	CB	RCB	SS	S	•
Green Bay Packers	Offense	89 J.Jones	74 M.Newhouse	70 T.Lang	63 J.Saturday	71 J.Sitton	75 B.Bulaga	88 J.Finley	87 J.Nelson	12 A.Rodgers	20 A.Green	
		WR	. ·	 91	0	RG	R	~ 出	WR	 80	a	

GREEN BAY SUBSTITUTIONS — K 2 M.Crosby, P 8 T.Masthay, WR 11 J.Boykin, S 22 J.McMillian, CB 24 J.Bush, S 28 S.Richardson, FB 30 J.Kuhn, CB 31 D.House, LB 49 R.Francois, LB 54 D.Moses, LB 56 T.Manning, LB 57 J.Lattimore, LS 61 B.Goode, C/6 62 E.Dietrich-Smith, G/7 67 D.Barcaky, DF 6 M.Daniels, WR 80 D.Driver, TE 82 R.Taylor, TE 83 T.Crabtree, TE 84 D.Williams, DE 96 M.Neal, 99 J.Worthy.

DID NOT PLAY — 08 6 G.Harrell, RB 44 J.Starks. INACTIVES — RB 34 J.White, CB 37 S.Shields, LB 53 N.Perry, 6 64 G.Van Roten, WR 85 G.Jennings, DT 90 B.Raji.

		Total 30 20 20	Home 33 33 33 33 33 33 33 33 33 33 33 33 33	
		H 00		
	_	O	- · · · · · · · · · · · ·	
	(50) (43)		H O O O O O O O O O O O O O O O O O O O	
	(20	4 1€4	20 0 0 0 0 0 0 0 0 0 0 0 0 0 0 0 0 0 0	
			H & & & Z	
		% ~ 0	<u>_</u> #000000	
			Cial : : : : : : : : : : : : : : : : : : :	
		0 ⊙ €	(6) (1) (1) (2) (2) (3) (3) (4) (4) (4) (4) (7) (4) (7) (7) (7) (7) (7) (7) (7) (7) (7) (7	
(Footier 8 () open) SIVOO GIBID	G.Zuerlein	- 10€	Play Description (Extra Point) (Drive Info) Johalen So Will Feld Goal (15-23, 320) Johalen So Will Feld Goal (15-23, 320) Albason 3 Vid. pass from A Rodgers (MiCrosby kick) (12-80, 6:56) Albason 3 Vid. Field Goal (16-25, 220) Microsby 23 Vid. Field Goal (16-25, 220) Albason 5 Vid. pass from A Rodgers (MiCrosby kick) (10-80, 6:56) Microsby 23 Vid. Field Goal (16-27, 4:25) Albason 6 Vid. Inn (G.Zberhein kick) (6-80, 3:02) Albason 7 Dess from A Rodgers (MiCrosby kick) (10-80, 6:44) Microsby 34 Vid. Field Goal (1-2, 0:18) AR Explose 1 Dess from A Rodgers (MiCrosby kick) (10-77, 1:34) AR A Dess from A Rodgers (MiCrosby kick) (10-77, 1:34) AR Dess from A Baradrod (G.Zberlein kick) (10-77, 1:34) AR Dess from A Baradrod (G.Zberlein kick) (10-77, 1:34) AR Dess from A Baradrod (G.Zberlein kick) (10-77, 1:34) AR Dess from S Baradrod (G.Zberlein kick) (10-77, 1:34) A Dess from S Baradrod (G.Zberlein kick) (10-77, 1:34) A Dess from S Baradrod (G.Zberlein kick) (10-77, 1:34) A Dess from S Baradrod (G.Zberlein kick) (10-77, 1:34) A Dess from S Baradrod (G.Zberlein kick) (10-77, 1:34) A Dess from S Baradrod (G.Zberlein kick) (10-77, 1:34) A Dess from S Baradrod (G.Zberlein kick) (10-77, 1:34)	
0	3		pint) (Dr. 2002) (Dr.	-
Č	Š		Day Description Extra Point Option)
1	3		XXTA GGal GGal GGal GGAl GAB)
ū			pption (E) yd. Held (Yd. H)
	8)
	(47) 58WR (23) (48)		lein 50 Solution 3 years Solution 47 Solution 48 Solu	-
	WR (Green Bay Packers St. Louis Rams	12	-
	7) 58	ay Pa s Rar	H-00000+0+	
:	4	en B Loui	Time 27.73.38	
		Gr. St.	P0044444	•
G. C.	M.Crosby	VISITOR: HOME:	Team Agains Packers Packers Rams Packers Packers Packers Packers Rams Rams Rams Rams Rams Rams Rams Ram	O.Makerson

	D.	19	11 0	14 0	0	19 1	IN	80	1 82.4	CF.				000		0 7	4- u	ດເ	D 96	LG TD	0 0	IN20 LG 1 55 1 55	LG TD	LG TD 27 0	32 0	32 0	Out Vds TDBds	
	_	8.4	4.5	14.0	10	4.9	2		1 56	۵۸۷		0.7	5.5	24.5) L	0.0		C. 7	12.1	AVG	0.0	NET TB I 42.0 0 42.0 0	ပူကက	Ĭ.	00		Opp FF Rec	000
Louis	Σ.			14	-	108	YDS SK/YD		255 3/9	VDS		96							522	XDS .	0 0	AVG P 49.5 49.5	YDS AVG 0 0.0 0 0.0	YDS AVG 50 25.0	32 32.0	.,	Own Rec Yds TD	000
St.	ATT	12	∞	_	-	22	ATT CMP YDS		34 21	CN CN		0 <	1 c	90	0 0	N G	N C	ν 7	7.7	ON SI	0	NO YDS 2 99 2 99	9 ° °	8 2	۳ ۳	ာက	Own Fum Lost Rec Yds	- 0 -
	RUSHING	S.Jackson	D.Richardson	C.Givens	LPead	Total	PASSING		Total	DASS RECEIVING	B Gibeon	S Smith	0.0111111	D Dichardson	D.niok	b.quick	A.Pettis	L.Nendricks	lotai	INTERCEPTIONS	Total	PUNTING J.Hekker Total	PUNT RETURNS A.Pettis Total	KICK RETURNS C.Givens	I.Pead	Returns	FUMBLES	S.Bradford Total
1	<u>۹</u>	0	0	0	0	0	H	-	132.2	£		- 0	v C	> <	> 0	0 0	-	> c	n	P °	00	LG 42 42	6 00	₽°	0	0	Out TD Bds	0 0
	ភ្ម :	15	19	6	-	19	N U		52 0	9	1 C	30+	120	- 4	2 5	0 9	<u>o</u> c	۷ 2	25	g °	00	TB IN20 0 2 0 2	LG 15	LG	0	23	Yds	0 0
ers.	AVG.	20.	19.0	5.3	0.0	2.7	2	က	m	0/4	7 2	5 -	- 0	0.0	. i	0.0	0.0	0.7	4.11.	AVG	0.0	38.7 38.7 38.7	5	50		0	Opp FF Rec	0
Green Bay Packers	YDS	35	19	16	0	70	S SK/YD		342 3/10	VDS	100	771	0 0	200	2 6	- c	<u>o</u> c	7 7	342	YDS	00	AVG 138.7	AVG 5 15.0 5 15.0	₹ ~	0.0	3 23.0	Yds TD	0 0 0
Green B	¥Τ	50	-	က	2	26	CMP YDS	30 37		S	, «	o 00	5 4	0 <	+ c	7 7	- +	- 6	30	9 ⁻		YDS 116 116	0 YDS 1 15 1 15	Š	4	1 23	Own Fum Lost Rec Yds	0
							ATT		37	GNIVIE										TIONS		ο ε ε	URNS NO	JRNS NO	•		Fuml	0
	RUSHING	A.Green	R.Cobb	J.Kuhn	A.Rodgers	Total	PASSING	A.Rodgers	Total	PASS RECEIVING	Maleon	B Cobb	n.conn	A Green	A.dreen	J.Filley	J.Kullii	D.Driiver Tatal	lotal	INTERCEPTIONS	Total	PUNTING T.Masthay Total	PUNT RETURNS R.Cobb Total	KICK RETURNS R.Cobb	(ťback)	Returns	FUMBLES	Total

Visitor	Home	Visitor	Home
Packers	Rams	Packers	Rams
TOTAL FIRST DOWNS22	19	: FGs - PATs had blocked0-0	0-0
By Rushing	7	Net Punting Average38.7	45.0
By Passing18	Ξ	: TOTAL RETURN YARDS (not inc. kickoffs) 15	0
By Penalty	-	No. and Yards Punt Returns1-15	0-0
THIRD-DOWN EFFICIENCY 9-15-60% 4-11-36%	4-11-36%	No. and Yards Kickoff Returns1-23	3-82
FOURTH-DOWN EFFICIENCY0-0-0%	1-3-33%	: No. and Yards Interception Returns1-0	0-0
TOTAL NET YARDS402	354	PENALTIES Number and Yards3-30	6-30
Total Offensive Plays66	29	: FUMBLES Number and Lost0-0	1-0
Average gain per offensive play6.1	0.9	TOUCHDOWNS3	2
NET YARDS RUSHING70	108	: Rushing0	-
Total Rushing Plays26	22	. Passing 3	-
Average gain per rushing play2.7	4.9	EXTRA POINTS Made-Attempts3-3	2-5
Tackles for a loss-number and yards4-9	1-5	: Kicking Made-Attempts3-3	2-5
NET YARDS PASSING332	246	FIELD GOALS Made-Attempts3-4	2-5
Times thrown - yards lost att. to pass 3-10	3-9	: RED-ZONE EFFICIENCY 2-3-67%	2-3-67%
Gross yards passing342	255	GOAL-TO-GO EFFICIENCY	1-1-100%
PASS ATT-COMP-INT37-30-0	34-21-1	SAFETIES	0
Average gain per pass play 8.3	9.9	: FINAL SCORE	20
KICKOFFS Number-In EZ-Touchbacks 7-6-3	5-5-4	TIME OF POSSESSION32:58	27:02
PUNTS Number and Average3-38.7	2-49.5		

National Football League Game Summary

NFL Copyright © 2012 by The National Football League. All rights reserved. This summary and play-by-play is for the express purpose of assisting media in their coverage of the game; any other use of this material is prohibited without the written permission of the National Football League.

Updated: 10/22/2012

Date: Sunday, 10/21/2012 Green Bay Packers at St. Louis Rams Start Time: 12:00 PM CDT

at Edward Jones Dome, St. Louis, Missouri

—— Game Day Weather –

Played Dome on Turf: Artificial Outdoor Weather: Sunny, high 78 degrees,

- Officials -

Referee: Vinovich, Bill (52) Umpire: Jenkins, Darrell (76) Head Linesman: McKenzie, Dana (8)
Line Judge: Hussey, John (35) Side Judge: Carlsen, Don (39) Field Judge: Lucivansky, Jon (89)

Back Judge: Vernatchi, Rob (75) Replay Official: Moore, Tommy

- Lineups

	G	ireen Bay Packers					St.	Louis Rams		
	Offense			Defense			Offense			Defense
WR	89 Ja.Jones	NT	79	R.Pickett	WR	11	B.Gibson	LDE	91	C.Long
LT	74 M.Newhouse	RDE	98	C.Wilson	LT	68	J.Barksdale	LDT	98	K.Langford
LG	70 T.Lang	LOLB	93	E.Walden	LG	66	Sh.Smith	RDT	90	M.Brockers
С	63 J.Saturday	BLB	50	A.Hawk	С	59	R.Turner	RDE	94	R.Quinn
RG	71 J.Sitton	MLB	59	B.Jones	RG	62	H.Dahl	СВ	32	B.Fletcher
RT	75 B.Bulaga	ROLB	52	C.Matthews	RT	79	B.Richardson	MLB	55	J.Laurinaitis
TE	88 J.Finley	LCB	38	T.Williams	TE	88	L.Kendricks	WLB	58	J.Dunbar
WR	87 J.Nelson	RCB	29	C.Hayward	WR	18	A.Pettis	LCB	31	C.Finnegan
QB	12 A.Rodgers	SS	21	C.Woodson	QB	8	S.Bradford	RCB	21	J.Jenkins
RB	20 A.Green	FS	42	M.Burnett	RB	39	S.Jackson	SS	43	C.Dahl
WR	18 R.Cobb	S	43	M.Jennings	WR	13	C.Givens	FS	27	Q.Mikell

Substitutions — Substitutions –

K 2 M.Crosby, P 8 T.Masthay, WR 11 J.Boykin, S 22 J.McMillian, CB 24 J.Bush, S 28 S.Richardson, FB 30 J.Kuhn, CB 31 D.House, LB 49 R.Francois, LB 54 D.Moses, LB 56 T.Manning, LB 57 J.Lattimore, LS 61 B.Goode, C/G 62 E.Dietrich-Smith, G/T 67 D.Barclay, DE 76 M.Daniels, WR 80 D.Driver, TE 82 R.Taylor, TE 83 T.Crabtree, TE 84 D.Williams, DE 96 M.Neal, DE 99 J.Worthy

K 4 G.Zuerlein, P 6 J.Hekker, WR 12 S.Smith, S 20 D.Stewart, CB 22 T.Johnson, S 23 R.McLeod, RB 24 I.Pead, RB 26 D.Richardson, S 37 M.Daniels, LS 44 J.McQuaide, FB 49 B.Miller, LB 50 R.McIntosh, LB 52 J.Cole, LB 56 J.Hull, G 61 T.Barnes, G 69 Q.Ojinnaka, TE 82 M.Mulligan, WR 83 B.Quick, TE 89 M.McNeill, DE 92 E.Sims, DT 93 J.Cudjo, DE 95 W.Hayes, DT 96 K.Heard

————————— Did Not Plav -	— Did Not Play –	
Did Not Flay	Dia Not Flay	
	-	

QB 6 G.Harrell, RB 44 J.Starks QB 10 K.Clemens

Not Active — Not Active —

RB 34 J.White, CB 37 S.Shields, LB 53 N.Perry, G 64 G.Van Roten, WR 85 G.Jennings, DT 90 B.Raji

QB 9 A.Davis, WR 16 D.Amendola, RB 42 T.Ganaway, LB 51 M.Haggan, DT 71 M.Conrath, T 72 W.Hunter, T 76 R.Saffold

Field	Goals	(made (&	missed)) _

M.Crosby	(47) 58WR (23) (48)	G.Zuerlein			(50) (43)		
		1	2	3	4	ОТ	Total
VISITOR:	Green Bay Packers	10	0	7	13	0	30
HOME:	St. Louis Rams	3	3	0	14	0	20

- Scoring Plays -

Team	Qtr	Time	Play Description (Extra Point) (Drive Info)	Visitor	Home
Rams	1	7:38	G.Zuerlein 50 yd. Field Goal (7-23, 3:03)	0	3
Packers	1	5:23	J.Nelson 3 yd. pass from A.Rodgers (M.Crosby kick) (5-80, 2:15)	7	3
Packers	1	2:17	M.Crosby 47 yd. Field Goal (6-20, 3:06)	10	3
Rams	2	0:40	G.Zuerlein 43 yd. Field Goal (12-65, 5:22)	10	6
Packers	3	8:04	R.Cobb 5 yd. pass from A.Rodgers (M.Crosby kick) (12-80, 6:56)	17	6
Packers	4	11:52	M.Crosby 23 yd. Field Goal (10-37, 4:25)	20	6
Rams	4	8:50	S.Jackson 6 yd. run (G.Zuerlein kick) (6-80, 3:02)	20	13
Packers	4	3:06	R.Cobb 39 yd. pass from A.Rodgers (M.Crosby kick) (10-80, 5:44)	27	13
Packers	4	1:49	M.Crosby 48 yd. Field Goal (42, 0:18)	30	13
Rams	4	0:15	A.Pettis 3 yd. pass from S.Bradford (G.Zuerlein kick) (10-77, 1:34)	30	20

National Football League Game Summary

NFL Copyright © 2012 by The National Football League. All rights reserved. This summary and play-by-play is for the express purpose of assisting media in their coverage of the game; any other use of this material is prohibited without the written permission of the National Football League.

Updated: 10/22/2012

Paid Attendance: 64,359 Time: 3:02

Final Individual Statistics

		Gree	en Bay	v Pacl	kers							S	t. Lou	is Raı	ms			
RUSHIN	G			ATT	YDS	AVG	LG	TD	RUSH	IING				ATT	YDS	AVG	LG	TD
A.Green				20	35	1.8	15	0	S.Jack	son				12	57	4.8	19	1
R.Cobb				1	19	19.0	19	0	D.Rich	nardsoi	n			8	36	4.5	11	0
J.Kuhn				3	16	5.3	9	0	C.Give	ens				1	14	14.0	14	0
A.Rodgers	5			2	0	0.0	1	0	I.Peac	i				1	1	1.0	1	0
Total				26	70	2.7	19	0	Total					22	108	4.9	19	1
PASSING	3	ATT	СМР	YDS	SK/YD	TD I	.G IN	RT	PASS	ING		ATT	СМР	YDS	SK/YD	TD I	LG IN	RT
A.Rodgers	5	37	30	342	3/10	3	52 0	132.2	S.Brac	dford		34	21	255	3/9	1	56 1	82.4
Total		37	30	342	3/10	3	52 0	132.2	Total			34	21	255	3/9	1	56 1	82.4
PASS RE	CEIVING		TAR	REC	YDS	AVG	LG	TD	PASS	RECE	IVING		TAR	REC	YDS	AVG	LG	TD
J.Nelson			9	8	122	15.3	52	1	B.Gibs	son			7	5	60	12.0	15	0
R.Cobb			8	8	89	11.1	39	2	S.Smit	th			6	4	26	6.5	10	0
Ja.Jones			10	6	53	8.8	17	0	C.Give	ens			5	3	73	24.3	56	0
A.Green			5	4	29	7.3	13	0	D.Rich	nardsoı	n		3	3	43	14.3	20	0
J.Finley			2	2	31	15.5	18	0	B.Quio	ck			4	2	31	15.5	22	0
J.Kuhn			1	1	16	16.0	16	0	A.Pett	is			3	2	17	8.5	14	1
D.Driver			1	1	2	2.0	2	0	L.Kend	dricks			4	2	5	2.5	5	0
									B.Mille	er			1	0	0	0.0	0	0
Total			36	30	342	11.4	52	3	Total				33	21	255	12.1	56	1
INTERCE	PTIONS			NO	YDS	AVG	LG	TD	INTE	RCEP	TIONS			NO	YDS	AVG	LG	TD
C.Haywar	d			1	0	0.0	0	0										
Total				1	0	0.0	0	0	Total					0	0	0	0	0
PUNTING	G	NO	YDS	AVG	NET	ТВ	IN20	LG	PUNT	ING		NO	YDS	AVG	NET	ТВ	IN20	LG
T.Masthay	/	3	116	38.7	38.7	0	2	42	J.Hek	ker		2	99	49.5	42.0	0	1	55
Total		3	116	38.7	38.7	0	2	42	Total			2	99	49.5	42.0	0	1	55
PUNT RE	TURNS		NO	YDS	AVG	FC	LG	TD	PUNT	RETU	JRNS		NO	YDS	AVG	FC	LG	TD
R.Cobb			1	15	15.0	1	15	0	A.Pett	is			0	0	0.0	3	0	0
Total			1	15	15.0	1	15	0	Total				0	0	0.0	3	0	0
KICKOFF	RETURNS		NO	YDS	AVG	FC	LG	TD	KICK	OFF R	ETURNS		NO	YDS	AVG	FC	LG	TD
R.Cobb			1	23	23.0	0	23	0	C.Give	ens			2	50	25.0	0	27	0
[TOUCHB	ACK]		4	0	0.0	0	0	0	I.Peac	i			1	32	32.0	0	32	0
									_	CHBAC	K]		3	0	0.0	0	0	0
Total			1	23	23.0	0	23	0	Total				3	82	27.3	0	32	0
	Green Bay Pa	ackers																
	FUMBLES					LOS		WN-REC			FORCED	OPP	-REC	YDS	TD	OUT-		
	Total				0		0	0	0	0	0		0	0	0		0	
	St. Louis Rar FUMBLES	ns			FUM	LOS	г о	WN-REC	YDS	TD	FORCED	ОРР	-REC	YDS	TD	OUT-	BDS	
	R.Turner				1		0	0	0	0	0		0	0	0		0	
	S.Bradford				0		0	1		0	0		0	0	0		0	
	Total				1		0	1	0	0	0		0	0	0		0	

Final Team Statistics

	Visitor Packers	Home Rams
TOTAL FIRST DOWNS	22	19
By Rushing	2	7
By Passing	18	11
By Penalty	2	1
THIRD DOWN EFFICIENCY	9-15-60%	4-11-36%
FOURTH DOWN EFFICIENCY	0-0-0%	1-3-33%
TOTAL NET YARDS	402	354
Total Offensive Plays (inc. times thrown passing)	66	59
Average gain per offensive play	6.1	6.0
NET YARDS RUSHING	70	108
Total Rushing Plays	26	22
Average gain per rushing play	2.7	4.9
Tackles for a loss-number and yards	4-9	1-5
NET YARDS PASSING	332	246
Times thrown - yards lost attempting to pass	3-10	3-9
Gross yards passing	342	255
PASS ATTEMPTS-COMPLETIONS-HAD INTERCEPTED	37-30-0	34-21-1
Avg gain per pass play (inc.# thrown passing)	8.3	6.6
KICKOFFS Number-In End Zone-Touchbacks	7-6-3	5-5-4
PUNTS Number and Average	3-38.7	2-49.5
Had Blocked	0	0
FGs - PATs Had Blocked	0-0	0-0
Net Punting Average	38.7	42.0
TOTAL RETURN YARDAGE (Not Including Kickoffs)	15	0
No. and Yards Punt Returns	1-15	0-0
No. and Yards Kickoff Returns	1-23	3-82
No. and Yards Interception Returns	1-0	0-0
PENALTIES Number and Yards	3-30	6-30
FUMBLES Number and Lost	0-0	1-0
TOUCHDOWNS	3	2
Rushing	0	1
Passing	3	1
EXTRA POINTS Made-Attempts	3-3	2-2
Kicking Made-Attempts	3-3	2-2
FIELD GOALS Made-Attempts	3-4	2-2
RED ZONE EFFICIENCY	2-3-67%	2-3-67%
GOAL TO GO EFFICIENCY	2-3-67%	1-1-100%
SAFETIES	0	0
FINAL SCORE	30	20
TIME OF POSSESSION	32:58	27:02

Ball Possession And Drive Chart

Green Bay Packers

#	Time Recd	Time Lost		How Ball Obtained	Drive Began	# Play	Yds Gain	Yds Pen	Net Yds	1st Down	Last Scrm	How Given Up
1	12:15	10:41	1:34	Punt	GB 10	3	3	0	3	0	GB 13	Punt
2	7:38	5:23	2:15	Kickoff	GB 20	5	77	3	80	4	* SL 3	Touchdown
3	5:23	2:17	3:06	Onside Kick	SL 49	6	20	0	20	1	SL 29	Field Goal
4	10:21	6:02	4:19	Downs	GB 15	8	36	0	36	2	SL 49	Punt
5	0:40	0:00	0:40	Kickoff	GB 15	6	50	-5	45	2	SL 40	Missed FG
6	15:00	8:04	6:56	Kickoff	GB 20	12	80	0	80	5	* SL 5	Touchdown
7	4:51	1:25	3:26	Punt	GB 32	5	24	0	24	1	SL 44	Punt
8	1:17	11:52	4:25	Interception	SL 42	10	35	2	37	3	* SL 5	Field Goal
9	8:50	3:06	5:44	Kickoff	GB 20	10	80	0	80	4	SL 39	Touchdown
10	2:07	1:49	0:18	Downs	SL 28	4	-2	0	-2	0	SL 30	Field Goal
11	0:15	0:00	0:15	Kickoff	GB 20	1	-1	0	-1	0	GB 20	End of Game

(333) Average GB 30

St. Louis Rams

#	Time Recd	Time Lost		How Ball Obtained	Drive Began	# Play	Yds Gain	Yds Pen	Net Yds	1st Down	Last Scrm	How Given Up
1	15:00	12:15	2:45	Kickoff	SL 20	5	26	0	26	1	SL 46	Punt
2	10:41	7:38	3:03	Punt	SL 45	7	23	0	23	1	GB 32	Field Goal
3	2:17	10:21	6:56	Kickoff	SL 20	11	71	-5	66	4	* GB 14	Downs
4	6:02	0:40	5:22	Punt	SL 10	12	70	-5	65	4	GB 25	Field Goal
5	8:04	4:51	3:13	Kickoff	SL 20	5	-7	15	8	1	SL 28	Punt
6	1:25	1:17	0:08	Punt	SL 9	1	0	0	0	0	SL 9	Interception
7	11:52	8:50	3:02	Kickoff	SL 20	6	80	0	80	3	* GB 6	Touchdown
8	3:06	2:07	0:59	Kickoff	SL 19	4	9	0	9	0	SL 24	Downs
9	1:49	0:15	1:34	Kickoff	SL 23	10	82	-5	77	5	* GB 3	Touchdown

(186) Average SL 21

^{*} inside opponent's 20

Time of	Possession by Quarter	1st	2nd	3rd	4th	ОТ	Total
Visitor	Green Bay Packers	6:55	4:59	11:39	9:25		32:58
Home	St. Louis Rams	8:05	10:01	3:21	5:35		27:02

Kickoff Drive No.-Start Average Packers: 5 - GB 19 Rams: 6 - SL 20

Final Defensive Statistics

Green Bay Packers			R	egular	Defens	ive Pl	ays					S	pecial [·]	Team	ıs			Misc		
	TKL	AST	СОМВ	SK	/ YDS	TFL	Q	IN	PD	FF	FR	TKL	AST	FF	FR	BL	TKL	AST	FF	FR
E.Walden	8	1	9	1	0	1	2	0	0	0	0	0	0	0	0	0	0	0	0	0
M.Burnett	5	0	5	0	0	0	0	0	0	0	0	0	0	0	0	0	0	0	0	0
A.Hawk	4	1	5	0	0	0	0	0	0	0	0	0	0	0	0	0	0	0	0	0
T.Williams	4	1	5	0	0	0	0	0	0	0	0	0	0	0	0	0	0	0	0	0
C.Woodson	3	2	5	0	0	0	0	0	0	0	0	0	0	0	0	0	0	0	0	0
C.Hayward	3	0	3	0	0	0	0	1	1	0	0	0	0	0	0	0	0	0	0	0
R.Pickett	3	0	3	0	0	1	0	0	0	0	0	0	0	0	0	0	0	0	0	0
M.Jennings	2	1	3	0	0	0	0	0	0	0	0	1	0	0	0	0	0	0	0	0
C.Matthews	2	0	2	1	9	1	1	0	0	0	0	0	0	0	0	0	0	0	0	0
B.Jones	2	0	2	0	0	0	1	0	0	0	0	0	0	0	0	0	0	0	0	0
D.House	2	0	2	0	0	0	0	0	1	0	0	0	0	0	0	0	0	0	0	0
D.Moses	1	0	1	1	0	0	1	0	0	0	0	0	0	0	0	0	0	0	0	0
C.Wilson	1	0	1	0	0	0	0	0	0	0	0	0	0	0	0	0	0	0	0	0
M.Neal	0	1	1	0	0	0	0	0	0	0	0	0	0	0	0	0	0	0	0	0
J.McMillian	0	1	1	0	0	0	0	0	0	0	0	0	0	0	0	0	0	0	0	0
J.Worthy	0	0	0	0	0	0	1	0	0	0	0	0	0	0	0	0	0	0	0	0
J.Bush	0	0	0	0	0	0	0	0	0	0	0	1	0	0	0	0	0	0	0	0
T.Manning	0	0	0	0	0	0	0	0	0	0	0	1	0	0	0	0	0	0	0	0
Total	40	8	48	3	9	3	6	1	2	0	0	3	0	0	0	0	0	0	0	0

TKL = Tackle AST = Assist COMB = Combined QH=QB Hit IN = Interception PD = Pass Defense FF = Forced Fumble FR = Fumble Recovery

St. Louis Rams			Re	egular	Defens	ive Pla	ays					9	pecial '	Геаm	s			Misc		
	TKL	AST	СОМВ	SK	/ YDS	TFL	QН	IN	PD	FF	FR	TKL	AST	FF	FR	BL	TKL	AST	FF	FR
J.Laurinaitis	13	1	14	0	0	0	0	0	0	0	0	0	0	0	0	0	0	0	0	0
J.Jenkins	7	1	8	0	0	0	0	0	0	0	0	0	0	0	0	0	0	0	0	0
C.Finnegan	5	1	6	0	0	0	0	0	0	0	0	0	0	0	0	0	0	0	0	0
Q.Mikell	5	1	6	0	0	0	0	0	0	0	0	0	0	0	0	0	0	0	0	0
B.Fletcher	4	2	6	0	0	0	0	0	0	0	0	0	0	0	0	0	0	0	0	0
M.Brockers	4	0	4	1	4	3	1	0	0	0	0	0	0	0	0	0	0	0	0	0
C.Dahl	0	3	3	0	0	0	0	0	1	0	0	0	1	0	0	0	0	0	0	0
R.McIntosh	2	0	2	0	0	0	0	0	0	0	0	0	1	0	0	0	0	0	0	0
J.Cudjo	2	0	2	0	0	0	0	0	0	0	0	0	0	0	0	0	0	0	0	0
J.Dunbar	2	0	2	0	0	1	0	0	0	0	0	0	0	0	0	0	0	0	0	0
J.Cole	2	0	2	0	0	0	0	0	0	0	0	0	0	0	0	0	0	0	0	0
R.Quinn	1	0	1	1	4	1	3	0	1	0	0	0	0	0	0	0	0	0	0	0
W.Hayes	1	0	1	1	2	1	1	0	0	0	0	0	0	0	0	0	0	0	0	0
K.Langford	1	0	1	0	0	1	0	0	0	0	0	0	0	0	0	0	0	0	0	0
K.Heard	1	0	1	0	0	0	0	0	0	0	0	0	0	0	0	0	0	0	0	0
C.Long	0	1	1	0	0	0	0	0	0	0	0	0	0	0	0	0	0	0	0	0
T.Johnson	0	0	0	0	0	0	0	0	1	0	0	0	0	0	0	0	0	0	0	0
D.Stewart	0	0	0	0	0	0	0	0	0	0	0	1	0	0	0	0	0	0	0	0
C.Givens	0	0	0	0	0	0	0	0	0	0	0	0	0	0	0	0	1	0	0	0
S.Bradford	0	0	0	0	0	0	0	0	0	0	0	0	0	0	0	0	0	0	0	1
Total	50	10	60	3	10	7	5	0	3	0	0	1	2	0	0	0	1	0	0	1

First Half Summary

PERIOD SCORES

Qtr

1

1

Team Rams

Packers

TIME OF POSSESSION

Visitor Home

3

0 7

		Scoring rays	
		———— Scoring Plays —	
Rams	3 3 = 6	Rams	18:06
Packers	10 0 = 10	Packers	11:54

5:23 J.Nelson 3 yd. pass from A.Rodgers (M.Crosby kick) (5-80, 2:15)

Time Play Description (Extra Point) (Drive Info)

7:38 G.Zuerlein 50 yd. Field Goal (7-23, 3:03)

Packers	1	2:17 M.Crosby 47 yd. Field Goal (6-20, 3:06)		10 3
Rams	2	0:40 G.Zuerlein 43 yd. Field Goal (12-65, 5:22)		10 6
			Green Bay Packers	St. Louis Rams
TOTAL FIRS	ST DOWNS	3	9	10
First D	owns Rush	ing-Passing-by Penalty	1 - 7 - 1	5 - 5 - 0
THIRD DOW	N EFFICIE	ENCY	2-5-40%	3-7-43%
TOTAL NET	YARDS		186	190
Total C	Offensive P	ays	26	33
NET YARDS	RUSHING	3	31	93
NET YARDS	PASSING	i	155	97
Gross '	Yards Pas	sing	165	97
Times	thrown-yar	ds lost attempting to pass	3-10	2-0
Pass Attem	pts-Comp	etions-Had Intercepted	15 - 13 - 0	15 - 10 - 0
Punts-Numl	per and Av	verage	2 - 40.5	1 - 44
Penalties-N	umber and	l Yards	1 - 5	3 - 13
Fumbles-Nu	ımber and	Lost	0 - 0	1 - 0
Red Zone E	fficiency		1-1-100%	0-1-0%
Average Dri	ve Start		GB 22	SL 24

	Gr	een Ba	y Pack	ers						S	t. Louis	Rams					
RUSHING			ATT	YDS	AVC	3	LG	TD	RUSHING			ATT	YDS	AVC	3	LG	TD
R.Cobb			1	19	19.0	0	19	0	S.Jackson			8	51	6.4	4	19	0
A.Green			7	12	1.	7	5	0	D.Richardson			6	27	4.5	5	11	0
									C.Givens			1	14	14.0	0	14	0
									I.Pead			1	1	1.0	0	1	0
Total			8	31	3.9	9	19	0	Total			16	93	5.8	8	19	0
PASSING	ATT	СМР	YDS	SK/YD	TD	LG	IN	RT	PASSING	ATT	СМР	YDS	SK/YD	TD	LG	IN	RT
A.Rodgers	15	13	165	3/10	1	52	0	134.7	S.Bradford	15	10	97	2/0	0	19	0	84.6
Total	15	13	165	3/10	1	52	0	134.7	Total	15	10	97	2/0	0	19	0	84.6
PASS RECEIVING		TAR	REC	YDS	AVC	3	LG	TD	PASS RECEIVING		TAR	REC	YDS	AVG	3	LG	TD
J.Nelson		5	5	86	17.2	2	52	1	B.Gibson		5	4	55	13.8	8	15	0
J.Finley		2	2	31	15.	5	18	0	C.Givens		3	2	17	8.5	5	19	0
R.Cobb		2	2	20	10.0	0	14	0	A.Pettis		2	1	14	14.0	0	14	0
Ja.Jones		3	2	15	7.	5	10	0	S.Smith		1	1	6	6.0	0	6	0
A.Green		2	2	13	6.5	5	9	0	D.Richardson		1	1	5	5.0	0	5	0
									L.Kendricks		3	1	0	0.0	0	0	0
Total		14	13	165	12.	7	52	1	Total		15	10	97	9.7	7	19	0

Green Bay Packers			R	egular	Defens	ive Pla	ays					Spe	ecial Te	ams				Misc		
	TKL	AST	СОМВ	SK	/ YDS	TFL	Q	IN	PD	FF	FR	TKL	AST	FF	FR	BL	TKL	AST	FF	FR
E.Walden	6	1	7	1	0	1	2	0	0	0	0	0	0	0	0	0	0	0	0	0
T.Williams	3	1	4	0	0	0	0	0	0	0	0	0	0	0	0	0	0	0	0	0
C.Woodson	2	2	4	0	0	0	0	0	0	0	0	0	0	0	0	0	0	0	0	0
M.Burnett	3	0	3	0	0	0	0	0	0	0	0	0	0	0	0	0	0	0	0	0
Total	14	4	18	1	0	1	2	0	0	0	0	0	0	0	0	0	0	0	0	0

First Half Summary

St. Louis Rams			R	egular	Defens	ive Pla	ays					S	pecial	Team	าร			Misc		
	TKL	AST	СОМВ	SK	/ YDS	TFL	QН	IN	PD	FF	FR	TKL	AST	FF	FR	BL	TKL	AST	FF	FR
J.Jenkins	5	0	5	0	0	0	0	0	0	0	0	0	0	0	0	0	0	0	0	0
J.Laurinaitis	4	1	5	0	0	0	0	0	0	0	0	0	0	0	0	0	0	0	0	0
M.Brockers	3	0	3	1	4	2	1	0	0	0	0	0	0	0	0	0	0	0	0	0
B.Fletcher	3	0	3	0	0	0	0	0	0	0	0	0	0	0	0	0	0	0	0	0
Total	15	1	16	1	4	2	1	0	0	0	0	0	0	0	0	0	0	0	0	0

First Quarter **Play By Play** 10/21/2012

GB wins the coin toss and elects to defer. SL elects to Receive, and GB elects to defend the south goal.

M.Crosby kicks 73 yards from GB 35 to SL -8. C.Givens, Touchback.

St. La	onis	Rams	at	15:00
--------	------	------	----	-------

1-10-SL 20	(15:00) S.Jackson right tackle to SL 25 for 5 yards (E.Walden).	
2-5-SL 25	(14:27) C.Givens right end to SL 39 for 14 yards (M.Jennings).	R1
1-10-SL 39	(13:46) S.Jackson right tackle to SL 45 for 6 yards (A.Hawk).	
2-4-SL 45	(13:11) S.Jackson right tackle to SL 46 for 1 yard (R.Pickett).	

3-3-SL 46 (12:29) (Shotgun) S.Bradford pass incomplete deep left to L.Kendricks.

4-3-SL 46 (12:24) J.Hekker punts 44 yards to GB 10, Center-J.McQuaide, fair catch by R.Cobb.

Green Bay Packers at 12:15

1-10-GB 10	(12:15) (Shotgun) A.Green right tackle to GB 9 for -1 yards (K.Langford).
2-11-GB 9	(11:51) (No Huddle, Shotgun) A.Rodgers sacked at GB 5 for -4 yards (R.Quinn).
	Penalty on GB-M.Newhouse, Offensive Holding, declined.
3-15-GB 5	(11:29) (Shotgun) A.Rodgers pass short left to J.Nelson to GB 13 for 8 yards (C.Finnegan).
4-7-GB 13	(10:56) T.Masthay punts 43 yards to SL 44, Center-B.Goode, fair catch by A.Pettis.
4-7-GB 13	Penalty on SL-J.Hull, Offensive Holding, offsetting, enforced at GB 13 - No Play. Penalty on GB-J.Bush, Unsportsmanlike Conduct, offsetting. (10:49) T.Masthay punts 42 yards to SL 45, Center-B.Goode, fair catch by A.Pettis.

St. Louis Rams at 10:41

4-2-GB 32	(7:42) G.Zuerlein 50 yard field goal is GOOD, Center-J.McQuaide, Holder-J.Hekker.
3-7-GB 37	(8:23) (Shotgun) S.Bradford pass short left to D.Richardson to GB 32 for 5 yards (C.Woodson; M.Neal).
2-7-GB 37	(8:33) S.Bradford pass incomplete deep left to A.Pettis.
<u>1-10-GB 40</u>	(9:12) D.Richardson up the middle to GB 37 for 3 yards (B.Jones).
3-10-SL 45	(9:57) (Shotgun) S.Bradford pass short middle to B.Gibson to GB 40 for 15 yards (M.Burnett).
2-10-SL 45	(10:37) (Shotgun) S.Bradford sacked at SL 45 for 0 yards (E.Walden).
1-10-SL 45	(10:41) S.Bradford pass incomplete short left to L.Kendricks.

GB 0 SL 3, 7 plays, 23 yards, 3:03 drive, 7:22 elapsed

P2

G.Zuerlein kicks 74 yards from SL 35 to GB -9. R.Cobb, Touchback.

Green Bay Packers at 7:38

1-10-GB 20	(7:38) (Shotgun) A.Rodgers pass short middle to J.Nelson to GB 35 for 15 yards (J.Jenkins).	P1
<u>1-10-GB 35</u>	(7:17) (No Huddle, Shotgun) A.Rodgers pass short left to A.Green to GB 44 for 9 yards (B.Fletcher) [R.Quinn].	
2-1-GB 44	(6:50) (No Huddle, Shotgun) A.Green left guard to GB 42 for -2 yards (M.Brockers).	
3-3-GB 42	(6:22) (No Huddle, Shotgun) A.Rodgers pass deep right to J.Nelson pushed ob at SL 6 for 52 yards (J.Jenkins).	P2
	Penalty on SL-C.Long, Defensive Offside, declined.	
<u>1-6-SL 6</u>	(5:57) (Shotgun) A.Rodgers sacked at SL 17 for -11 yards (K.Langford).	
	PENALTY on SL-C.Dahl, Illegal Contact, 3 yards, enforced at SL 6 - No Play.	X3
<u>1-3-SL 3</u>	(5:28) (Shotgun) A.Rodgers pass short left to J.Nelson for 3 yards, TOUCHDOWN.	P4
	M.Crosby extra point is GOOD, Center-B.Goode, Holder-T.Masthay.	

GB 7 SL 3, 5 plays, 80 yards, 1 penalty, 2:15 drive, 9:37 elapsed

M.Crosby kicks onside 16 yards from GB 35 to SL 49. RECOVERED by GB-J.Lattimore. SL-T.Johnson was injured during the play.

Green Bay Packers at 5:23, (1st play from scrimmage 5:18)

1-10-SL 49	(5:18) A.Green left tackle to SL 47 for 2 yards (M.Brockers).	
2-8-SL 47	(4:41) (Shotgun) R.Cobb left end pushed ob at SL 28 for 19 yards (B.Fletcher).	R5
<u>1-10-SL 28</u>	(4:03) (Shotgun) A.Rodgers sacked at SL 30 for -2 yards (W.Hayes).	
2-12-SL 30	(3:37) (No Huddle, Shotgun) A.Green left end to SL 25 for 5 yards (J.Laurinaitis). Lateral backwards pass by A. Rogers.	
3-7-SL 25	(2:56) (Shotgun) A.Rodgers sacked at SL 29 for -4 yards (M.Brockers).	
4-11-SL 29	(2:23) M.Crosby 47 yard field goal is GOOD, Center-B.Goode, Holder-T.Masthay.	

GB 10 SL 3, 6 plays, 20 yards, 3:06 drive, 12:43 elapsed

M.Crosby kicks 68 yards from GB 35 to SL -3. C.Givens to SL 20 for 23 yards (J.Bush).

St. Louis Rams at 2:17, (1st play from scrimmage 2:11)

1-10-SL 20 (2:11) D.Richardson right tackle to SL 22 for 2 yards (E.Walden).

R3

P4

2-8-SL 22 (1:37) D.Richardson up the middle to SL 28 for 6 yards (C.Woodson).
3-2-SL 28 (:51) D.Richardson left guard to SL 32 for 4 yards (C.Matthews).
1-10-SL 32 (:09) S.Bradford pass deep right to C.Givens to GB 49 for 19 yards (C.Woodson). Flea Flicker.

END OF QUARTER	Time			irst D	owns		Efficiencies	
	Score	Poss	R	P	\mathbf{X}	T	3 Down	4 Down
Green Bay Packers	10	6:55	1	3	1	5	1/3	0/0
St. Louis Rams	3	8:05	2	2	0	4	2/4	0/0

Play By Play	Second Quarter	10/21/2012
St. Louis Rams contin	nued.	
<u>1-10-GB 49</u>	(15:00) D.Richardson right end to GB 38 for 11 yards (B.Jones).	R5
1-10-GB 38	(14:21) D.Richardson left end to GB 37 for 1 yard (C.Woodson; E.Walden).	
2-9-GB 37	(13:40) S.Bradford pass short left to B.Gibson pushed ob at GB 22 for 15 yards (C.Hayward) [E.Walden].	P6
1-10-GB 22	(13:08) S.Bradford pass short right to C.Givens to GB 24 for -2 yards (E.Walden).	
	Timeout #1 by SL at 12:23.	
2-12-GB 24	(12:23) (Shotgun) I.Pead right end to GB 23 for 1 yard (M.Burnett).	
3-11-GB 23	(11:39) (Shotgun) PENALTY on SL-J.Barksdale, False Start, 5 yards, enforced at GB 23 - No Play.	
3-16-GB 28	(11:15) (Shotgun) S.Bradford pass short right to A.Pettis to GB 14 for 14 yards (T.Williams).	
4-2-GB 14	(10:32) S.Bradford pass incomplete short left to B.Gibson (D.House).	
Green Bay Packers	at 10:21	
1-10-GB 15	(10:21) A.Green left tackle to GB 17 for 2 yards (C.Long; J.Laurinaitis). SL-E.Sims was injured during the play.	
2-8-GB 17	(9:54) A.Rodgers pass short right to Ja.Jones to GB 27 for 10 yards (J.Jenkins).	P6
<u>1-10-GB 27</u>	(9:25) (No Huddle, Shotgun) A.Green right guard to GB 30 for 3 yards (J.Laurinaitis).	
2-7-GB 30	(8:47) (Shotgun) A.Rodgers pass short right to A.Green to GB 34 for 4 yards (J.Jenkins).	
3-3-GB 34	(8:10) (No Huddle, Shotgun) A.Rodgers pass short left to J.Nelson to GB 42 for 8 yards (B.Fletcher).	P7
<u>1-10-GB 42</u>	(7:36) (No Huddle) A.Green left tackle to GB 45 for 3 yards (K.Heard).	
2-7-GB 45	(6:54) (No Huddle, Shotgun) A.Rodgers pass short right to R.Cobb to SL 49 for 6 yards (C.Finnegan).	
3-1-SL 49	(6:15) (No Huddle, Shotgun) A.Rodgers pass incomplete deep right to Ja.Jones.	
4-1-SL 49	(6:10) T.Masthay punts 39 yards to SL 10, Center-B.Goode, fair catch by A.Pettis.	
St. Louis Rams at 6:	02	
1-10-SL 10	(6:02) S.Jackson left tackle to SL 14 for 4 yards (C.Hayward).	
2-6-SL 14	(5:24) S.Jackson left end pushed ob at SL 33 for 19 yards (M.Jennings).	R7
<u>1-10-SL 33</u>	(4:45) PENALTY on SL-S.Bradford, Delay of Game, 5 yards, enforced at SL 33 - No Play.	
1-15-SL 28	(4:27) S.Bradford pass short middle to B.Gibson to SL 39 for 11 yards (T.Williams; A.Hawk).	
2-4-SL 39	(3:45) S.Bradford pass incomplete deep left to C.Givens [J.Worthy].	
3-4-SL 39	(3:36) (Shotgun) S.Bradford pass short right to S.Smith ran ob at SL 45 for 6 yards (T.Williams).	P8
<u>1-10-SL 45</u>	(3:09) S.Jackson left tackle to GB 44 for 11 yards (M.Burnett).	R9
<u>1-10-GB 44</u>	(2:33) S.Jackson right end to GB 41 for 3 yards (E.Walden).	
Two-Minute Warning		
2-7-GB 41	(2:00) S.Bradford pass short right to B.Gibson ran ob at GB 27 for 14 yards (T.Williams).	P10
<u>1-10-GB 27</u>	(1:54) (Shotgun) S.Bradford pass short right to L.Kendricks to GB 27 for no gain (A.Hawk).	
2-10-GB 27	(1:21) S.Jackson left tackle to GB 25 for 2 yards (E.Walden).	
	Timeout #1 by GB at 00:51.	
3-8-GB 25	(:51) (Shotgun) S.Bradford Aborted. R.Turner FUMBLES at GB 30, recovered by SL-S.Bradford at GB 35. S.Bradford sacked at GB 25 for 0	1
4-8-GB 25	vards (D.Moses). (;41) G.Zuerlein 43 yard field goal is GOOD, Center-J.McQuaide, Holder-J.Hekker.	
	GB 10 SL 6, 12 plays, 65 yards, 5:22 drive, 14:20 elapsed	
G Zuerlein kicks 73 v	yards from SL 35 to GB -8. R.Cobb to GB 15 for 23 yards (D.Stewart).	
•	at 0:40, (1st play from scrimmage 0:36)	
1-10-GB 15	(:36) (Shotgun) A.Rodgers pass short middle to J.Finley to GB 28 for 13 yards (J.Laurinaitis).	P8
1 10 02 10	Timeout #2 by GB at 00:30.	
1-10-GB 28	(:30) PENALTY on GB-B.Bulaga, False Start, 5 yards, enforced at GB 28 - No Play.	
1-15-GB 23	(:30) A.Rodgers pass short middle to R.Cobb to GB 37 for 14 yards (Q.Mikell).	
1 10 02 20	Timeout #3 by GB at 00:23.	
2-1-GB 37	(:23) (Shotgun) A.Rodgers pass short right to J.Finley ran ob at SL 45 for 18 yards (J.Laurinaitis).	P9
1-10-SL 45	(:25) (Shotgun) A.Rodgers pass short right to J. Inney Ian of at SL 45 for 16 yards (J.Laurmanus). (:17) (Shotgun) A.Rodgers pass short right to Ja.Jones to SL 40 for 5 yards (J.Jenkins).	1)
2-5-SL 40	(:03) A.Rodgers spiked the ball to stop the clock.	
2 0 02 40	Timeout #2 by SL at 00:03.	
3-5-SL 40	(:03) M.Crosby 58 yard field goal is No Good, Wide Right, Center-B.Goode, Holder-T.Masthay.	

END OF QUARTER		Time	First Downs				Efficiencies		
	Score	Poss	R	P	\mathbf{X}	T	3 Down	4 Down	
Green Bay Packers	10	4:59	0	4	0	4	1/2	0/0	
St. Louis Rams	6	10:01	3	3	0	6	1/3	0/1	

Third Quarter Play By Play 10/21/2012

GB elects to Receive, and SL elects to defend the North goal.

G.Zuerlein kicks 73 yards from SL 35 to GB -8. R.Cobb, Touchback.

Green Bay Packers at 15:0	Green	Bay	Packers	at	15:0
---------------------------	-------	-----	----------------	----	------

1-10-GB 20	(15:00) A.Green left tackle to GB 21 for 1 yard (J.Laurinaitis).	
2-9-GB 21	(14:24) (Shotgun) A.Rodgers up the middle to GB 22 for 1 yard (C.Finnegan).	
3-8-GB 22	(13:44) (Shotgun) A.Rodgers pass short left to J.Nelson to GB 40 for 18 yards (B.Fletcher; C.Dahl).	P10
<u>1-10-GB 40</u>	(13:09) A.Rodgers pass short left to Ja.Jones to SL 47 for 13 yards (Q.Mikell).	P11
1-10-SL 47	(12:36) J.Kuhn up the middle to SL 38 for 9 yards (Q.Mikell).	
2-1-SL 38	(12:03) A.Green right guard to SL 38 for no gain (Q.Mikell).	
3-1-SL 38	(11:17) (Shotgun) A.Rodgers pass deep right to Ja.Jones to SL 21 for 17 yards (J.Jenkins).	P12
<u>1-10-SL 21</u>	(10:45) (Shotgun) A.Green up the middle to SL 19 for 2 yards (J.Cudjo).	
2-8-SL 19	(10:13) (Shotgun) A.Rodgers pass short right to Ja.Jones to SL 17 for 2 yards (Q.Mikell).	
3-6-SL 17	(9:29) (Shotgun) A.Rodgers pass short left to J.Nelson to SL 8 for 9 yards (C.Finnegan) [R.Quinn].	P13
<u>1-8-SL 8</u>	(8:53) (Shotgun) A.Rodgers pass short right to A.Green to SL 5 for 3 yards (J.Dunbar).	
2-5-SL 5	(8:10) A.Rodgers pass short middle to R.Cobb for 5 yards, TOUCHDOWN.	P14
	M.Crosby extra point is GOOD, Center-B.Goode, Holder-T.Masthay.	

M.Crosby kicks 65 yards from GB 35 to end zone, Touchback.

St. Louis Rams at 8:04

~			
	4-8-SL 28	(5:08) J.Hekker punts 55 yards to GB 17, Center-J.McQuaide. R.Cobb to GB 32 for 15 yards (R.McIntosh; C.Dahl).	
	3-13-SL 23	(5:55) (Shotgun) S.Bradford pass short left to L.Kendricks to SL 28 for 5 yards (C.Hayward).	
	2-8-SL 28	(6:39) S.Jackson right end to SL 23 for -5 yards (R.Pickett).	
	1-10-SL 26	(7:13) S.Jackson left guard to SL 28 for 2 yards (A.Hawk).	
		PENALTY on GB-D.Moses, Unnecessary Roughness, 15 yards, enforced at SL 11 - No Play.	X11
	3-19-SL 11	(7:20) (Shotgun) S.Bradford pass incomplete short right to S.Jackson (D.Moses).	
	2-10-SL 20	(7:56) S.Bradford sacked at SL 11 for -9 yards (C.Matthews).	
	1-10-SL 20	(8:04) S.Bradford pass incomplete short left to B.Miller.	

GB 17 SL 6, 12 plays, 80 yards, 6:56 drive, 6:56 elapsed

Green Bay Packers at 4:51

Çŧ.	t Louis Rams at 1:25							
	4-1-SL 44	(1:33) T.Masthay punts 35 yards to SL 9, Center-B.Goode, fair catch by A.Pettis.						
	3-3-SL 46	(2:13) (Shotgun) A.Rodgers pass short left to D.Driver to SL 44 for 2 yards (B.Fletcher; C.Dahl).						
	2-6-SL 49	(2:53) A.Green up the middle to SL 46 for 3 yards (J.Laurinaitis).						
	<u>1-10-GB 47</u>	(3:34) J.Kuhn right guard to SL 49 for 4 yards (J.Laurinaitis).						
	2-10-GB 32	(4:15) (Shotgun) A.Green right guard to GB 47 for 15 yards (C.Finnegan; J.Jenkins).	R15					
	1-10-GB 32	(4:51) (Shotgun) A.Rodgers pass short right to R.Cobb to GB 32 for no gain (J.Laurinaitis).						

St. Louis Rams at 1:25

1-10-SL 9 (1:25) S.Bradford pass deep left intended for C.Givens INTERCEPTED by C.Hayward at SL 42. C.Hayward to SL 42 for no gain (C.Givens).

Green Bay Packers at 1:17

1-10-SL 42	(1:17) (Shotgun) A.Rodgers pass incomplete short left to A.Green (R.Quinn).
2-10-SL 42	(1:12) (Shotgun) A.Rodgers pass to A.Green to SL 29 for 13 yards.
	PENALTY on GB-B.Bulaga, Offensive Holding, 10 yards, enforced at SL 42 - No Play.
2-20-GB 48	(:50) (Shotgun) A.Rodgers pass short right to A.Green to SL 39 for 13 yards (J.Laurinaitis).
3-7-SL 39	(:04) (Shotgun) PENALTY on SL-C.Long, Neutral Zone Infraction, 5 yards, enforced at SL 39 - No Play.

END OF QUARTER		Time	First Downs				Efficiencies		
	Score	Poss	R	P	X	T	3 Down	4 Down	
Green Bay Packers	17	11:39	1	5	0	6	3/4	0/0	
St. Louis Rams	6	3:21	0	0	1	1	0/1	0/0	

Play By Play	Fourth Quarter	10/21/2012
Green Bay Packers	continued.	
3-2-SL 34	(15:00) (Shotgun) A.Rodgers pass short right to Ja.Jones to SL 28 for 6 yards (J.Jenkins).	P16
1-10-SL 28	(14:26) (Shotgun) A.Rodgers pass short left to R.Cobb to SL 22 for 6 yards (B.Fletcher).	
2-4-SL 22	(13:54) A.Rodgers pass incomplete deep left to Ja.Jones (C.Dahl).	
3-4-SL 22	(13:46) (Shotgun) A.Rodgers pass short right to J.Nelson to SL 13 for 9 yards (C.Finnegan).	P17
	PENALTY on SL-C.Finnegan, Unnecessary Roughness, 7 yards, enforced at SL 13.	X18
<u>1-6-SL 6</u>	(13:28) A.Green up the middle to SL 5 for 1 yard (Q.Mikell; C.Dahl).	
2-5-SL 5	(12:43) A.Green right tackle to SL 5 for no gain (J.Laurinaitis).	
3-5-SL 5	(12:01) (Shotgun) A.Rodgers pass incomplete short right to Ja.Jones (T.Johnson).	
4-5-SL 5	(11:55) M.Crosby 23 yard field goal is GOOD, Center-B.Goode, Holder-T.Masthay.	
	GB 20 SL 6, 10 plays, 37 yards, 2 penalties, 4:25 drive, 3:08 elapsed	
M.Crosby kicks 72	yards from GB 35 to SL -7. C.Givens, Touchback.	
St. Louis Rams at	11:52, (1st play from scrimmage 11:50)	
1-10-SL 20	(11:50) S.Bradford pass short left to C.Givens pushed ob at GB 24 for 56 yards (E.Walden).	P12
<u>1-10-GB 24</u>	(11:27) (No Huddle) D.Richardson up the middle to GB 18 for 6 yards (E.Walden).	
2-4-GB 18	(10:57) (No Huddle) D.Richardson right guard to GB 15 for 3 yards (C.Wilson).	
	Timeout #1 by GB at 10:11.	
3-1-GB 15	(10:11) S.Jackson left guard to GB 12 for 3 yards (R.Pickett).	R13
<u>1-10-GB 12</u>	(9:30) (Shotgun) S.Bradford pass short middle to S.Smith to GB 6 for 6 yards (A.Hawk).	
2-4-GB 6	(8:55) S.Jackson right guard for 6 yards, TOUCHDOWN.	R14
	G.Zuerlein extra point is GOOD, Center-J.McQuaide, Holder-J.Hekker.	
	GB 20 SL 13, 6 plays, 80 yards, 3:02 drive, 6:10 elapsed	
G.Zuerlein kicks 65	5 yards from SL 35 to end zone, Touchback.	
Green Bay Packer	rs at 8:50	
1-10-GB 20	(8:50) A.Green left tackle to GB 20 for no gain (J.Laurinaitis).	
2-10-GB 20	(8:13) (Shotgun) A.Rodgers pass short middle to R.Cobb to GB 31 for 11 yards (J.Cole).	P19
<u>1-10-GB 31</u>	(7:30) J.Kuhn up the middle to GB 34 for 3 yards (J.Laurinaitis).	
2-7-GB 34	(6:52) A.Rodgers pass incomplete deep right to J.Nelson.	
3-7-GB 34	(6:45) (Shotgun) A.Rodgers pass short left to R.Cobb to GB 42 for 8 yards (J.Cole).	P20
<u>1-10-GB 42</u>	(6:09) A.Green left end to GB 44 for 2 yards (J.Cudjo).	
2-8-GB 44	(5:27) A.Rodgers pass short right to J.Kuhn to SL 40 for 16 yards (R.McIntosh).	P21
<u>1-10-SL 40</u>	(4:38) A.Green left end to SL 35 for 5 yards (R.McIntosh).	
2-5-SL 35	(3:55) (Shotgun) A.Green right tackle to SL 39 for -4 yards (J.Dunbar).	
3-9-SL 39	(3:19) (Shotgun) A.Rodgers pass deep right to R.Cobb for 39 yards, TOUCHDOWN.	P22
	Penalty on SL-K.Langford, Defensive Offside, declined.	
	M.Crosby extra point is GOOD, Center-B.Goode, Holder-T.Masthay.	
	GB 27 SL 13, 10 plays, 80 yards, 5:44 drive, 11:54 elapsed	
M.Crosby kicks 73	yards from GB 35 to SL -8. C.Givens pushed ob at SL 19 for 27 yards (T.Manning).	
St. Louis Rams at	3:06, (1st play from scrimmage 2:59)	
1-10-SL 19	(2:59) (Shotgun) S.Bradford pass incomplete short left to S.Smith [B.Jones].	
2-10-SL 19	(2:56) (Shotgun) S.Bradford pass incomplete short left to B.Gibson.	
3-10-SL 19	(2:52) (Shotgun) S.Bradford pass short right to B.Gibson to SL 24 for 5 yards (C.Woodson).	
4-5-SL 24	(2:13) (Shotgun) S.Bradford pass short middle to S.Smith to SL 28 for 4 yards (M.Burnett).	
Green Bay Packer	rs at 2:07	
1-10-SL 28	(2:07) A.Green left tackle to SL 30 for -2 yards (M.Brockers).	
	Timeout #1 by SL at 02:04.	
2-12-SL 30	(2:04) A.Green left tackle to SL 30 for no gain (J.Laurinaitis).	
Two-Minute Warni	ing	
3-12-SL 30	(1:59) (Shotgun) A.Rodgers pass incomplete deep left to Ja.Jones.	
4-12-SL 30	(1:54) M.Crosby 48 yard field goal is GOOD, Center-B.Goode, Holder-T.Masthay.	

Green Bay Packers vs St. Louis Rams at Edward Jones Dome

GB 30 SL 13, 4 plays, -2 yards, 0:18 drive, 13:11 elapsed

M.Crosby kicks 74 yards from GB 35 to SL -9. I.Pead to SL 23 for 32 yards (M.Jennings).

St. Louis Rams at 1:49, (1st play from scrimmage 1:41)

1-10-SL 23	(1:41) (Shotgun) S.Bradford pass short right to D.Richardson to SL 43 for 20 yards (M.Burnett).	P15
<u>1-10-SL 43</u>	(1:16) (No Huddle, Shotgun) S.Bradford pass incomplete short left to B.Quick.	
2-10-SL 43	(1:11) (Shotgun) S.Bradford pass short left to D.Richardson to GB 39 for 18 yards (M.Jennings; J.McMillian).	P16
	Timeout #2 by SL at 01:01.	
<u>1-10-GB 39</u>	(1:01) S.Bradford pass deep middle to B.Quick to GB 17 for 22 yards (T.Williams).	P17
<u>1-10-GB 17</u>	(1:01) S.Bradford spiked the ball to stop the clock.	
2-10-GB 17	(:38) (Shotgun) PENALTY on SL-Sh.Smith, False Start, 5 yards, enforced at GB 17 - No Play.	
2-15-GB 22	(:38) (Shotgun) S.Bradford pass short left to B.Quick to GB 13 for 9 yards (D.House).	
	Penalty on GB-J.Worthy, Defensive Offside, declined.	
3-6-GB 13	(:34) (Shotgun) S.Bradford pass incomplete short left to B.Quick.	
4-6-GB 13	(:29) (Shotgun) S.Bradford pass short middle to S.Smith to GB 3 for 10 yards (D.House).	P18
	Timeout #3 by SL at 00:22.	
<u>1-3-GB 3</u>	(:22) (Shotgun) S.Bradford pass incomplete short right to S.Smith.	
2-3-GB 3	(:19) (Shotgun) S.Bradford pass short left to A.Pettis for 3 yards, TOUCHDOWN.	P19
	G.Zuerlein extra point is GOOD, Center-J.McQuaide, Holder-J.Hekker.	

GB 30 SL 20, 10 plays, 77 yards, 1:34 drive, 14:45 elapsed

G.Zuerlein kicks 65 yards from SL 35 to end zone, Touchback.

Green Bay Packers at 0:15

1-10-GB 20 (:15) A.Rodgers kneels to GB 19 for -1 yards.

END OF QUARTER		Time Poss	F	irst D	owns		Efficiencies		
	Score		R	P	\mathbf{X}	T	3 Down	4 Down	
Green Bay Packers	30	9:25	0	6	1	7	4/6	0/0	
St. Louis Rams	20	5:35	2	6	0	8	1/3	1/2	

Miscellaneous Statistics Report

Green Bay Packers vs St. Louis Rams 10/21/2012 at Edward Jones Dome

	_		_	_	_	
Ten L	onaest	Plavs	for	Green	Bav	Packers

Yards	Qtr	Play Start	Play Description
52	1	3-3-GB 42	(6:22) (No Huddle, Shotgun) A.Rodgers pass deep right to J.Nelson pushed ob at SL 6 for 52 yards (J.Jenkins). Penalty on SL-C.Long, Defensive Offside, declined.
39	4	3-9-SL 39	(3:19) (Shotgun) A.Rodgers pass deep right to R.Cobb for 39 yards, TOUCHDOWN. Penalty on SL-K.Langford, Defensive Offside, declined.
19	1	2-8-SL 47	(4:41) (Shotgun) R.Cobb left end pushed ob at SL 28 for 19 yards (B.Fletcher).
18	2	2-1-GB 37	(:23) (Shotgun) A.Rodgers pass short right to J.Finley ran ob at SL 45 for 18 yards (J.Laurinaitis).
18	3	3-8-GB 22	(13:44) (Shotgun) A.Rodgers pass short left to J.Nelson to GB 40 for 18 yards (B.Fletcher; C.Dahl).
17	3	3-1-SL 38	(11:17) (Shotgun) A.Rodgers pass deep right to Ja.Jones to SL 21 for 17 yards (J.Jenkins).
16	4	3-4-SL 22	(13:46) (Shotgun) A.Rodgers pass short right to J.Nelson to SL 13 for 9 yards (C.Finnegan). PENALTY on SL-C.Finnegan, Unnecessary Roughness, 7 yards, enforced at SL 13.
16	4	2-8-GB 44	(5:27) A.Rodgers pass short right to J.Kuhn to SL 40 for 16 yards (R.McIntosh).
15	1	1-10-GB 20	(7:38) (Shotgun) A.Rodgers pass short middle to J.Nelson to GB 35 for 15 yards (J.Jenkins).
15	3	2-10-GB 32	(4:15) (Shotgun) A.Green right guard to GB 47 for 15 yards (C.Finnegan; J.Jenkins).

Ten Longest Plays for St. Louis Rams

Yards	Qtr	Play Start	Play Description
56	4	1-10-SL 20	(11:50) S.Bradford pass short left to C.Givens pushed ob at GB 24 for 56 yards (E.Walden).
22	4	1-10-GB 39	(1:01) S.Bradford pass deep middle to B.Quick to GB 17 for 22 yards (T.Williams).
20	4	1-10-SL 23	(1:41) (Shotgun) S.Bradford pass short right to D.Richardson to SL 43 for 20 yards (M.Burnett).
19	1	1-10-SL 32	(:09) S.Bradford pass deep right to C.Givens to GB 49 for 19 yards (C.Woodson). Flea Flicker.
19	2	2-6-SL 14	(5:24) S.Jackson left end pushed ob at SL 33 for 19 yards (M.Jennings).
18	4	2-10-SL 43	(1:11) (Shotgun) S.Bradford pass short left to D.Richardson to GB 39 for 18 yards (M.Jennings; J.McMillian).
15	1	3-10-SL 45	(9:57) (Shotgun) S.Bradford pass short middle to B.Gibson to GB 40 for 15 yards (M.Burnett).
15	2	2-9-GB 37	(13:40) S.Bradford pass short left to B.Gibson pushed ob at GB 22 for 15 yards (C.Hayward) [E.Walden].
14	1	2-5-SL 25	(14:27) C.Givens right end to SL 39 for 14 yards (M.Jennings).
14	2	3-16-GB 28	(11:15) (Shotgun) S.Bradford pass short right to A.Pettis to GB 14 for 14 yards (T.Williams).

Touchdown S	Scoring Information	Offense	Defense	Special Teams					
VISITOR	Green Bay Packers	3	0	0					
HOME	St. Louis Rams	2	0	0					
Plana Carrier Tofamation									

Player Scoring Information

Club	Player	TD	Rush TD	Rec K TD	O TD	Punt In	it TD	Fum TD	Misc TD	FG	ХP	2Pt Rush	2Pt Rec	Sfty	Points
GB	R.Cobb	0	0	2	0	0	0	0	0	0	0	0	0	0	12
GB	M.Crosby	0	0	0	0	0	0	0	0	3	3	0	0	0	12
GB	J.Nelson	0	0	1	0	0	0	0	0	0	0	0	0	0	6
SL	G.Zuerlein	0	0	0	0	0	0	0	0	2	2	0	0	0	8
SL	S.Jackson	0	1	0	0	0	0	0	0	0	0	0	0	0	6
SL	A.Pettis	0	0	1	0	0	0	0	0	0	0	0	0	0	6

Possession Detail	First H	alf	Second	Half	Game		
	Visitor	Home	Visitor	Home	Visitor	Home	
Largest Lead	7	3	17	0	17	3	
Drives Leading	3	0	6	0	9	0	
Time of Possession Leading	8:05	0:00	21:04	0:00	29:09	0:00	
Largest Deficit	-3	-7	0	-17	-3	-17	
Drives Trailing	1	2	0	5	1	7	
Time of Possession Trailing	2:15	12:18	0:00	8:56	2:15	21:14	
Times Score Tied Up		0		0		0	
Lead Changes		2		0		2	

Playtime Percentage

Percent of playtime per player on offense, defense and special teams

Part	Percent of playtime per player on offense, defense and Green Bay Packers						•	a <i>ms</i> t. Louis Rams	5			
Striton			_		Special 1	Гeams			Offense	Defense	Special	Teams
B sluege	T Lang	G	68 100%		7	24%	H Dahl	G	60 100%		4	14%
B blookgo	J Sitton	G	68 100%		7	24%	B Richardson	Т	60 100%		4	14%
Mewhouse	B Bulaga	Т	68 100%		7	24%	J Barksdale	Т			4	14%
A Rodgerson Q8 68 100% I Turner C 93 30 30 30 30 30 30 30 30 30 30 30 30 30	M Newhouse	Т	68 100%		7	24%	S Bradford	QB	60 100%			
Saturday	A Rodgers	QB	68 100%						60 100%			
Dinnes	J Saturday											
Nelson	J Jones	WR									6	21%
R Cobb	J Nelson	WR	57 84%		1	3%					· ·	
A continue	R Cobb	WR	50 74%		7	24%					6	21%
Finite F	A Green	RB	46 68%		1						ŭ	2170
T Crabtree T	J Finley	TE	41 60%									
D Chiver Williams File Z3 34% 16%	T Crabtree	TE	29 43%								8	28%
D Driver D Driver	J Kuhn	FB	23 34%		8	28%					O	20 /0
Note	D Driver	WR	11 16%		1	3%					12	150 %
R Taylor	D Williams	TE	7 10%		4							
Boykin	R Taylor	TE	6 9%		25						1	3%
B Jones	·	WR	5 7%		9						0	210/
C Hayward		LB		60 100%	8	28%						
M Burnett FS 60 100% 4 14% or Dunhard Cy Uninarian GS 3 % or Dunhard 4 14% or Dunhard 4 14% or Dunhard 4 14% or Dunhard 4 48% or Dunhard 4 48% or Dunhard 4 48% or Dunhard 5 3 % or Dunhard 14 48% or Dunhard 4 48% or Dunhard 5 68 100% or Dunhard 14 48% or Dunhard 4 48% or Dunhard 68 100% or Dunhard 14 48% or Dunhard 2 68 100% or Dunhard 14 48% or Dunhard 2 68 100% or Dunhard 18 68 100% or Dunhard 18 68 100% or Dunhard 18 68 100% or Dunhard 10 14 38% or Dunhard 18 68 100% or Dunhard	C Hayward			60 100%	6	21%						
C Walthews	M Burnett	FS		60 100%	4				2 3%			
C Matthews LB 60 100% C Matthews Q Mikell FS 68 100% 14 48% E Walden LB 59 98% 4 14% 12 enkins CB 68 100% 9 31% J Worthy DE 50 83% 9 31% 2 enkins CB 68 100% 9 31% C Woodson SS 50 83% 1 3% R Quinn DE 61 90% 11 38% C Wilson DE 32 53% 11 38% R Quinn DE 61 90% 9 31% R Pickett DT 28 47% 1 3% 6 Fetcher CB 51 75% 8 28% M Jenning SS 27 45% 13 36% 25% 6 Fetcher CB 51 75% 8 28% M Jenning CS 21 35% 15 52% M Brockers DT 45 66% 8 28% J McMillian FS 21 35% 15 52% M Brockers DT 18 26% 8 28% <td>T Williams</td> <td>СВ</td> <td></td> <td>60 100%</td> <td>1</td> <td></td> <td></td> <td></td> <td></td> <td></td> <td></td> <td></td>	T Williams	СВ		60 100%	1							
E Walden LB 59 98% 4 14% C Finnegan CB 68 10% 9 31% J Worthy DE 50 83% 9 31% J Laurinaitis LB 68 10% 9 31% C Woodson SS 50 83% 1 38% Publication LB 66 97% 11 38% C Wilson DE 32 53% 11 38% R Quinn DE 66 97% 9 31% M Pickett DT 32 45% 13 45% R CLong DE 53 78% 9 31% M Honing SS 27 45% 13 45% K Langford DT 49 72% 8 28% D House CB 23 38% 2 7% M Brockers DT 45 66% 8 28% M Neal DE 18 6 10%	C Matthews	LB		60 100%			_					
J Worthy DE 50 83% 9 31% J Laurinaitits LB 68 10% 9 31% C Woodson SS 50 83% F J Dunbar LB 66 97% 11 38% A Hawk LB 37 62% 1 3% R Quinn DE 61 90% 9 31% C Wilson DE 13 53% 11 38% C Long DE 53 78% 9 31% M Pickett DT 28 47% 1 38% C Long DE 53 78% 9 31% M Jennings SS 27 45% 13 45% K Langford DT 49 72% 8 28% J McMillian FS 21 35% 15 52% M Brockers DT 45 66% 8 28% M Neal DE 6 10 14 61%	E Walden	LB		59 98%	4	14%						
C Woodson SS 50 83% Inchmode the process of the pr	J Worthy	DE		50 83%	9	31%	_					
Alawk LB 37 62% 1 3% R Quinn DE 61 90% 9 31% C Wilson DE 32 53% 11 38% R Quinn DE 53 78% 9 31% R Pickett DT 28 47% 1 3% C Long DE 53 78% 9 31% M Jennings SS 27 45% 13 45% B Fletcher CB 51 75% 8 28% D House CB 23 38% 2 7% K Langford DT 49 72% 8 28% J McMillian FS 21 35% 15 52% M Brockers DT 45 66% 8 28% M Daniels DE 18 30% 4 14% K Heard DT 18 26% 8 28% B Moses LB B 62% R McIntosh	C Woodson	SS		50 83%								
C Wilson DE 32 53% 11 38% C Long DE 53 78% 9 31% R Pickett DT 28 47% 1 3% B Fletcher CB 51 75% 8 28% D House CB 23 38% 2 7% K Langford DT 49 72% 8 28% J McMillian FS 21 35% 15 52% M Brockers DT 45 66% 8 28% M Daniels DE 18 30% 4 14% K Heard DT 18 26% 8 28% M Neal DE 9 15% 3 10% H Kehard DT 18 26% 8 28% D Moses LB 6 10% 18 62% R McIntosh LB 17 25% 16 55% J Bush CB 18 62 17 59	A Hawk	LB		37 62%	1	3%						
R Pickett DT 28 47% 1 3% Fetcher CB 51 75% 8 28% M Jennings SS 27 45% 13 45% Fletcher CB 51 75% 8 28% D House CB 23 38% 2 7% K Langford DT 49 72% 8 28% J McMillian FS 21 35% 15 52% M Brockers DT 45 66% 8 28% M Daniels DE 18 30% 4 14% K Heard DT 18 26% 8 28% M Neal DE DE 18 62% 8 McIntosh LB 17 25% 16 55% R Francois LB 18 62% ESims DE 17 57% 3 10% J Lattimore LB 15 75 75% TJohnson CB	C Wilson	DE		32 53%	11	38%	-				9	
M Jennings SS 27 45% 13 45% Langford DT 49 72% 8 28% D House CB 23 38% 2 7% K Langford DT 49 72% 8 28% J McMillian FS 21 35% 15 52% M Brockers DT 45 66% 8 28% M Daniels DE 18 30% 4 14% K Heard DT 12 29% 5 17% M Neal DE 9 15% 3 10% J Cudjo DT 18 26% 8 28% D Moses LB 6 10% 18 62% M Citylosh LB 17 25% 16 55% J Bush CB LB 4 14 48 28 14 48 14 48 4 6% 16 55% J Lattimore LS LS	R Pickett	DT		28 47%	1	3%	•					
D House CB 23 38% 2 7% K Langford DT 49 72% 8 28% J McMillian FS 21 35% 15 52% M Brockers DT 45 66% 8 28% M Daniels DE 18 30% 4 14% K Heard DT 12 29% 5 17% M Neal DE 9 15% 3 10% J Cudjo DT 18 26% 8 28% D Moses LB 6 10% 18 62% R McIntosh LB 17 25% 16 55% R Francois LB CB 18 62% E Sims DE 17 25% 10 10 3 10% 10 3 10% 10 3 10% 10 28 2 3 10% 10 3 10% 10 3 10% 10 3 10	M Jennings	SS		27 45%	13	45%	B Fletcher	СВ			8	
M Daniels DE 18 35% 15 52% K Heard DT 20 29% 5 17% M Neal DE 18 30% 4 14% K Heard DT 18 26% 8 28% D Moses LB 6 10% 18 62% R McIntosh LB 17 25% 16 55% R Francois LB 18 62% E Sims DE 17 25% 16 55% J Bush CB 18 62% E Sims DE 5 7% 3 10% S Richardson SS 17 59% J Cole LB 4 6% 16 55% M Crosby K 14 48% R McLeod FS 15 16 55% B Goode LS 11 38% J Hull LB 15 15 15 D Barclay G 11 38% T							K Langford	DT		49 72%	8	28%
M Neal DE 18 30% 4 14% 14% DC DT 18 26% 8 28% 28% D Moses LB 6 10% 18 62% R McIntosh LB 17 25% 16 55% R Francois LB 2 76% W Hayes DE 17 25% 3 10% J Bush CB 18 62% E Sims DE 5 7% 3 10% J Lattimore LB 17 59% J Cole LB 4 6% 16 55% S Richardson SS 17 59% T Johnson CB 2 3% 10 34% M Crosby K K 14 48% R McLeod FS 16 55% 55% B Goode LS 11 38% J Hull LB 15 13 45% 55% T Masthay P 11 38% T Barnes C 11 38% 18 D Barclay G 17 24% G Zuerlein K 11 38% 134% 14 14 14 14 14 14	J McMillian	FS		21 35%	15	52%	M Brockers	DT		45 66%	8	28%
M Neal DE 9 15% 3 10% 10% R McIntosh LB 17 25% 16 55% R Francois LB 6 10% 18 62% R McIntosh DE 17 25% 16 55% J Bush CB 18 62% E Sims DE 5 7% 3 10% J Lattimore LB 17 59% J Cole LB 4 6% 16 55% S Richardson SS 17 59% T Johnson CB 2 3% 10 34% M Crosby K 14 48% R McLeod FS 16 55% B Goode LS 11 38% J Hull LB 16 55% T Masthay P 11 38% T Barnes C 11 38% 15 D Barclay G 11 38% T Barnes C 11 38% 15 19 31% E Dietrich-Smith G 7 24% D Stewart SS 5 7 24% 24% 15 17 24% 24% 25 17 24% 24% 25 17 24% 24% <td>M Daniels</td> <td>DE</td> <td></td> <td>18 30%</td> <td>4</td> <td>14%</td> <td>K Heard</td> <td>DT</td> <td></td> <td>20 29%</td> <td>5</td> <td>17%</td>	M Daniels	DE		18 30%	4	14%	K Heard	DT		20 29%	5	17%
R Francois LB 22 76% W Hayes DE 17 25% J Bush CB 18 62% E Sims DE 5 7% 3 10% J Lattimore LB 17 59% J Cole LB 4 6% 16 55% S Richardson SS 17 59% T Johnson CB 2 3% 10 34% M Crosby K 14 48% R McLeod FS 5 16 55% B Goode LS 11 38% J Hull LB 5 16 55% T Masthay P 11 38% T Barnes C 11 38% D Barclay G 11 38% T Barnes C 11 38% T Manning LB 7 24% D Stewart SS 5 11 38% E Dietrich-Smith G 7 24% D Stewart	M Neal	DE		9 15%	3	10%	J Cudjo	DT		18 26%	8	28%
J Bush CB 18 62% E Sims DE 5 7% 3 10% J Lattimore LB 17 59% J Cole LB 4 6% 16 55% S Richardson SS 17 59% T Johnson CB 2 3% 10 34% M Crosby K 14 48% R McLeod FS LB 16 55% B Goode LS 11 38% J Hull LB LB 16 55% T Masthay P 11 38% T Barnes C LB 11 38% D Barclay G 11 38% T Barnes C 11 38% T Manning LB 7 24% G Zuerlein K 9 31% E Dietrich-Smith G 7 24% D Stewart SS T 7 24%	D Moses	LB		6 10%	18	62%	R McIntosh	LB		17 25%	16	55%
J Lattimore LB 17 59% J Cole LB 4 6% 16 55% S Richardson SS 17 59% T Johnson CB 2 3% 10 34% M Crosby K 14 48% R McLeod FS 16 55% B Goode LS 11 38% J Hull LB 1 16 55% T Masthay P 11 38% M Daniels SS 1 13 45% D Barclay G 11 38% T Barnes C 1 11 38% T Manning LB 7 24% G Zuerlein K 9 31% E Dietrich-Smith G 7 24% D Stewart SS 5 7 24%	R Francois	LB			22	76%	W Hayes	DE		17 25%		
S Richardson SS 17 59% T Johnson CB 2 3% 10 34% M Crosby K 14 48% R McLeod FS 16 55% B Goode LS 11 38% J Hull LB 1 16 55% T Masthay P 11 38% M Daniels SS 1 13 45% D Barclay G 11 38% T Barnes C 1 11 38% T Manning LB 7 24% G Zuerlein K 9 31% E Dietrich-Smith G 7 24% D Stewart SS 5 7 24%	J Bush	СВ			18	62%	E Sims	DE		5 7%	3	10%
M Crosby K 14 48% R McLeod FS 16 55% B Goode LS 11 38% J Hull LB 16 55% T Masthay P 11 38% M Daniels SS 13 45% D Barclay G 11 38% T Barnes C 11 38% T Manning LB 7 24% G Zuerlein K 9 31% E Dietrich-Smith G 7 24% D Stewart SS 7 24%	J Lattimore	LB			17	59%	J Cole	LB		4 6%	16	55%
B Goode LS 11 38% J Hull LB 16 55% T Masthay P 11 38% M Daniels SS 13 45% D Barclay G 11 38% T Barnes C 11 38% T Manning LB 7 24% G Zuerlein K 9 31% E Dietrich-Smith G 7 24% D Stewart SS 7 24%	S Richardson	SS			17	59%	T Johnson	СВ		2 3%	10	34%
T Masthay P 11 38% M Daniels SS 13 45% D Barclay G 11 38% T Barnes C 11 38% T Manning LB 7 24% G Zuerlein K 9 31% E Dietrich-Smith G 7 24% D Stewart SS 7 24%	M Crosby	K			14	48%	R McLeod	FS			16	55%
T Masthay P 11 38% M Daniels SS 13 45% D Barclay G 11 38% T Barnes C 11 38% T Manning LB 7 24% G Zuerlein K 9 31% E Dietrich-Smith G 7 24% D Stewart SS 7 24%	B Goode	LS			11	38%	J Hull	LB			16	55%
D Barclay G 11 38% T Barnes C 11 38% T Manning LB 7 24% G Zuerlein K 9 31% E Dietrich-Smith G 7 24% D Stewart SS 7 24%							M Daniels	SS			13	45%
T Manning LB 7 24% G Zuerlein K 9 31% E Dietrich-Smith G 7 24% D Stewart SS 7 24%	•						T Barnes	С			11	38%
E Dietrich-Smith G 7 24% D Stewart SS 7 24%		LB			7		G Zuerlein	K			9	31%
		G			7	24%	D Stewart	SS			7	24%
							J McQuaide	LS			6	21%



67 Don Barclay, G/T, Rookie, West Virginia

2012 Season: One of four non-drafted rookie free agents to make the club's opening-day roster in 2012. Has appeared in each game on special teams after making the team on the strength of a preseason that saw him display versatility at both the guard and tackle positions.

▶vs. San Francisco 49ers (9/9): Made his NFL debut, appearing on special teams as a member of the kickoff return unit.

▶vs. Chicago Bears (9/13): Played in the game on special teams, appearing on both the kickoff return unit and as part of the placement protection... Had a role in the game's most memorable play, a fake FG attempt late in the second quarter...On the play, he pulled from the left side of the line of scrimmage, serving as a lead blocker for TE Tom Crabtree who was on the receiving end of a shovel pass from P Tim Masthay...Led Crabtree through the hole before helping C/G Evan Dietrich-Smith drive S Chris Conte well away from the play and allowing Crabtree a clear path to the end zone for a 27-yard TD that put Green Bay ahead 10-0.

►at Seattle Seahawks (9/24) - at St. Louis Rams (10/21): Played in each game on special teams.

32 Cedric Benson, RB, 8th Year, Texas

2012 Season: Veteran runner who had become a focal point in the team's offense before suffering a foot injury in the first half at Indianapolis in Week 5 that will sideline him for a significant period of time...Placed on injured reserve - designated for return, Oct. 10...Was initially signed Aug. 12 and emerged from training camp as the lead back in the Green Bay offense, having carried 71 times for 248 yards (3.5 avg.) and a TD and also caught 14 passes for 97 yards (6.9 avg.) through four-plus games.

▶vs. San Francisco 49ers (9/9): Made his Packers debut, getting the start on offense and finishing the game with 18 yards on nine carries (2.0 avg.)

▶vs. Chicago Bears (9/13): Had a productive day against his original team, carrying 20 times for 81 yards (4.1 avg.) and adding four receptions for 35 yards (8.8 avg.)...Became the first Packers RB to exceed the 20-carry mark in a game since Brandon Jackson (22) did so at New England on Dec. 19, 2010.

► at Seattle Seahawks (9/24): Carried 17 times for 45 yards (2.6 avg.) and a TD...Scored the offense's lone TD, his first as a Packer, on a 1-yard plunge in the fourth quarter...Also caught four passes for 19 yards (4.8 avg.).

▶vs. New Orleans Saints (9/30): Provided an excellent balance for what was an especially productive day on offense, carrying 18 times for a season-high 84 yards (4.7 avg.)...Also made four catches out of the backfield for 22 yards (5.5 avg.).

▶at Indianapolis Colts (10/7): Started the game at RB but suffered an injury early in the second quarter when his foot got caught under LB Moise Fokou on a tackle following a 3-yard carry...Did not return following the injury, but carried seven times for 20 yards (2.9 avg.) and caught two passes for 21 yards (10.5 avg.) prior to going down...Accounted for 30 of 56 yards on the Packers' first scoring drive late in the first quarter, one that culminated with a 2-yard TD plunge by FB John Kuhn.

11 Jarrett Boykin, WR, Rookie, Virginia Tech

2012 Season: Non-drafted rookie free agent who earned a contract offer after first appearing as a tryout player at the team's rookie orientation camp May 11-13...One of four non-drafted rookies to make the team's opening-day roster after leading the team with 13 catches for 166 yards (12.8 avg.) and a TD in the preseason...Initially a healthy scratch for each of the first five games of the regular season, but was active in Weeks 6-7 and played in both games.

▶vs. San Francisco 49ers (9/9): Listed as a gameday inactive for his first professional game.

▶vs. Chicago Bears (9/13) - at Indianapolis Colts (10/7): Inactive.

▶at Houston Texans (10/14): Made his NFL debut, appearing both on offense and special teams, but did not record any statistics.

▶at St. Louis Rams (10/21): Was again active for the game...Saw five plays on offense and nine on special teams, but did not record any statistics.

75 Bryan Bulaga, T, 3rd Year, Iowa

2012 Season: Young veteran and entrenched starter at RT, has opened each of the first seven games at RT.

▶vs. San Francisco 49ers (9/9): Started at RT against the talented 49ers front seven and was part of a line that allowed QB Aaron Rodgers time to complete 30-of-44 attempts for 303 yards and two TDs, while being sacked three times during the game.

▶vs. Chicago Bears (9/13): Started at RT and appeared on all 68 offensive plays, also appearing on special teams...Had a hand in the game's most memorable play, a 27-yard TD pass from P Tim Masthay to TE Tom Crabtree on a fake field goal attempt in the second quarter...On the play, blocked out on the wing against WR Eric Weems, helping to create the large lane used by Crabtree on his way to the end zone.

▶at Seattle Seahawks (9/24): Overcame what was a challenging first half for the offense as part of a line that helped produce three scoring drives and did not yield a sack in the second half.

▶vs. New Orleans Saints (9/30): Turned in a solid bounce-back performance as part of an offensive line that helped produce 421 yards of total offense, 30 first downs and four TD drives during the game...Protection unit was particularly proficient, allowing Rodgers to complete 31-of-41 passes for 319 yards and four TD passes, while pitching a shutout in the sack department

▶at Indianapolis Colts (10/7): Started at RT on what was an uneven day for the offense...Helped produce three TD drives and 179 yards of offense before halftime, staking the team to a 21-3 lead.

▶at Houston Texans (10/14): Part of an OL that turned in an outstanding all-around performance against what was the NFL's No. 3-ranked yardage defense entering the game...Helped the offense produce 427 yards, including 338 passing yards and a franchise-record-tying six TD passes from Rodgers...Rodgers became only the fourth QB in NFL history to post 330 yards, six TDs and no INTs and was sacked only twice by a noted Texans pass rush.

▶at St. Louis Rams (10/21): Spent much of the game matched against standout Rams DE Chris Long, who he limited to just one assisted tackle and no sacks according to the game statistics...Helped clear the way for an offense that rolled up 402 total yards on 66 plays, allowing Rodgers to complete 30-of-37 attempts for 342 yards and three TDs with no INTs.

42 Morgan Burnett, S, 3rd Year, Georgia Tech

2012 Season: Third-year defender on the back end who has started every game at FS and ranks No. 2 on the team with 55 tackles (29 solo) to go with five passes defensed.

▶vs. San Francisco 49ers (9/9): Started at FS and finished with six tackles (two solo).

▶vs. Chicago Bears (9/13): Posted six tackles (four solo) for the second consecutive week, also adding his first two passes defensed of the young season...Part of a secondary that collected four INTs and helped limit Chicago to just 74 net passing yards during the game.

▶at Seattle Seahawks (9/24): Finished with four assisted tackles.

▶vs. New Orleans Saints (9/30): Finished as the team's leading tackler with 13 stops (six solo) and a pass defensed during the game...Made a key tackle for loss on a short pass from QB Drew Brees to RB Mark Ingram on a first-down play from the Green Bay 1-yard line in the third quarter... The subsequent two plays were incomplete passes and New Orleans was forced to attempt a FG on fourth down.

►at Indianapolis Colts (10/7): Led the defense with 11 tackles (10 solo) and added a pass defensed.

▶at Houston Texans (10/14): Finished with eight tackles (one solo) as part of a defense that held Houston to 321 total yards and 17 points, well below their per game averages of 371.8 and 29.8 entering Week 6..

►at St. Louis Rams (10/21): Started and appeared on all 60 defensive plays, finishing with seven tackles (six solo) and a pass defensed.

24 Jarrett Bush, CB, 7th Year, Utah State

2012 Season: Veteran special teams ace whose streak of 80 consecutive games played ranks second on the roster behind K Mason Crosby's 95... Has played in all 16 games for four straight seasons...A member of each of the core special teams units, he is the club's second leading tackler in the third phase, having posted five stops thus far...Has also made seven tackles (six solo) on defense.

- ►vs. San Francisco 49ers (9/9): Started at CB and finished with five tackles (four solo), also recording a tackle on in kickoff coverage on special teams. ►vs. Chicago Bears (9/13): Returned to his role on special teams, where he tallied another tackle on the kickoff team...Also helped limit WR Devin Hester to just two punt returns for 8 yards (4.0 avg.), as a member of the coverage unit that landed three kicks inside the 20-yard line.
- ▶at Seattle Seahawks (9/24): Appeared in the game, mostly on special teams, finishing with one coverage tackle...Also downed a second-quarter punt by P Tim Masthay at Seattle's 1-yard line.
- ▶vs. New Orleans Saints (9/30): Played on special teams and was credited with a tackle in kickoff coverage...Helped contain dangerous returner RB Darren Sproles to just one punt return for 4 yards and three kickoff returns for 91 yards (30.3 avg.).
- ▶at Indianapolis Colts (10/7): Played on special teams, recording a tackle in punt coverage where he helped limit the Colts to just two returns for 13 yards (6.5 avg.) on seven punts, four of them secured inside the Indianapolis 20-yard line.
- ▶at Houston Texans (10/14): Appeared both on special teams and 20 plays on defense following an injury to CB Sam Shields...Finished with two solo tackles on defense...Also downed a Masthay punt at the Houston 3-yard line in the first quarter.
- ▶at St. Louis Rams (10/21): Played exclusively on special teams where he recorded a tackle on the kickoff coverage unit...Also played a role in the Packers' recovery of a surprise onside kick in the first quarter...On the play, wiped out CB Trumaine Johnson in the air after he'd leapt to receive the ball, teaming with S M.D. Jennings to jar it loose and allow LB Jamari Lattimore to come up with it for Green Bay...Possession resulted in a 47-yard FG by K Mason Crosby.

18 Randall Cobb, WR, 2nd Year, Kentucky

- **2012 Season:** Dynamic young target who has evolved into a greater role in the offense in his second season...Has been used as both a runner and receiver early in 2012, having already set new career highs with 37 catches for 435 yards (11.8 avg.) and three TDs in addition to three carries for 67 yards (22.3 avg.)...Also serves as the team's primary returner in the kicking game, having 15 punt returns for 165 yards (11.0) avg. and a TD and 15 kickoff returns for 409 yards (27.3 avg.)...Scored on a 75-yard punt return vs. San Francisco in the season opener, becoming the first player in NFL history to score on a kick return (punt or kickoff) in Week 1 each of his first two seasons in the league...Punt return average ranks eighth in the NFL and his kickoff return average is 13th.
- ▶vs. San Francisco 49ers (9/9): Opened the season with a bang for the second consecutive year with a leading performance on both offense and special teams...Followed his NFL-record 108-yard kickoff return for a TD in last season's opener vs. New Orleans with a fourth-quarter punt return that he took 75 yards for a TD, his third return in just his 17th career regular-season game...Is now tied for second in team history for career kick return TDs (Travis Williams, six), having taken two punts and one kickoff back for scores...According to the Elias Sports Bureau, he became the first player in NFL history to score on a kick return (punt or kickoff) in Week 1 each of his first two seasons in the league. On the play, eluded defenders to the outside and then raced up the right sideline past P Andy Lee on his way to the end zone...Offensively, posted a new career high with his nine catches for 77 yards.
- ▶vs. Chicago Bears (9/13): Finished with one catch for 20 yards to go with one carry for 28 yards, the longest rush of his career...Also had a 16-yard punt return.
- ▶at Seattle Seahawks (9/24): Made one catch for a loss of 1 yard and carried once for 20 yards, his second 20-plus-yard rush in as many weeks...Was limited in the return game, having his three punt returns go for just 12

- yards (4.0 avg.) and his only returnable kickoff netting 23 yards.
- ▶vs. New Orleans Saints (9/30): Finished second on offense with both his seven catches and 66 yards (9.4 avg.), seeing extended action in the second half after WR Greg Jennings left the game with a groin injury.
- ▶at Indianapolis Colts (10/7): Again saw increased action with Jennings sidelined due to injury and finished with four catches for a team-leading and career-high 82 yards (20.5 avg.) and a TD, his first receiving score of the season...Scored on a 31-yard play in the second quarter that extended the Green Bay lead to 21-3 (following PAT), after running a slant in front of CB Jerraud Powers out of the right slot, catching a bullet from Rodgers and cruising untouched into the end zone...Also had four punt returns for 19 yards (4.8 avg.) and three kickoff returns for 95 yards (31.7 avg.), including a season-long 35 yarder.
- ▶at Houston Texans (10/14): Posted a 211-yard all-purpose performance, highlighted by a career-high 102 receiving yards on seven catches (14.6 avg.), the first time he'd eclipsed the century mark from scrimmage in his career...Made some of his catches on second-reaction plays, when he adjusted his route and worked his way back into QB Aaron Rodgers' field of vision to make plays downfield...Had three catches for 46 yards on the methodical 16-play, 80-yard TD drive that opened the second half and put the Packers ahead 28-10...Also had three punt returns for 23 yards (7.7 avg.) and three kickoff returns for 86 yards (28.7 avg.), including a season-long 46-yarder late in the third quarter that ignited another TD drive.
- ▶at St. Louis Rams (10/21): Followed up his career-high yardage output with another outstanding effort at St. Louis, catching eight passes for 89 yards (11.1 avg.) and scoring two TDs, the first multi-TD receiving outing of his career...First TD was a 5-yard catch in the back of the end zone that finished an impressive 12-play, 80-yard drive, spanning 6:56 to open the second half...Later converted two first downs with 11- and 8-yard catches on a fourth-quarter drive, capping the series with a 39-yard TD catch from Rodgers...TD came on a defensive-offsides free play where he sprinted into the QB's field of vision and hauled in the pass in the end zone for the longest scoring reception of his career...Had his first carry since Week 3, a 19-yard carry off of left tackle in the first quarter...Also returned one punt for 15 yards and one kickoff for 23 yards.

83 Tom Crabtree, TE, 3rd Year, Miami (Ohio)

- **2012 Season:** Reserve tight end used mostly for his ability as a blocker, has appeared in six of seven games with three starts...Suffered a shoulder injury in the preseason that was aggravated in Week 2 and forced him to miss the first game of his career due to injury at Seattle in Week 3...For the season, has five receptions and has already set new career highs with both 111 receiving yards (22.2 avg.) and two TDs.
- ▶vs. San Francisco 49ers (9/9): Appeared in the game on special teams and on offense, but did not record any statistics.
- ▶vs. Chicago Bears (9/13): Had the leading role in the game's most memorable play, a 27-yard TD off of a shovel pass on a fake field goal late in the second quarter...On the play, lined up at his normal position on the left end of the line of scrimmage...At the snap, turned to the inside of the formation to collect the pass from P Tim Masthay, before cutting up the field through the right side of the line behind a series of blocks from C/G Evan Dietrich-Smith, G/T Don Barclay and T Bryan Bulaga and racing untouched into the end zone...The play converted a fourth-and-26 from the 27-yard line and marked the second regular-season TD reception of his career.
- ▶at Seattle Seahawks (9/24): Was limited during the practice week with a lingering shoulder injury and was listed as a gameday inactive for the first time in his career, breaking a streak of 39 consecutive games played dating back to the 2010 season opener.
- ►vs. New Orleans Saints (9/30): Returned to action and got the start as part of a two-tight end set...Finished with one catch for 16 yards.
- ▶at Indianapolis Colts (10/7): Started as part of a three-TE set and finished with one catch for 6 yards.
- ▶at Houston Texans (10/14): Made another impactful scoring play in primetime, this time a career-long 48-yard reception resulting in a TD that put the Packers ahead 35-17 in the fourth quarter...On the play, a third-and-1, ran through an attempted jam by S Glover Quin, while the Texans rushed seven defenders at QB Aaron Rodgers...Turned to see Rodgers throw a

perfect strike as he was being hit, and caught the ball at the 32-yard line, running untouched the rest of the way for the score...Also made a key 14-yard reception on a shovel pass in the first quarter, running over S Troy Nolan and fighting his way to the Houston 6-yard line to set up a TD pass from Rodgers to WR James Jones on the following play.

►at St. Louis Rams (10/21): Appeared on 29 offensive plays, but did not record any statistics.

2 Mason Crosby, K, 6th Year, Colorado

2012 Season: Veteran specialist who has opened the season 8-for-11 on FG attempts and converted each of his 20 PAT tries...Has also already boomed 22 touchbacks, tied for seventh most in the NFL.

▶vs. San Francisco 49ers (9/9): Did not attempt a FG, but did make both of his PAT tries and boomed three touchbacks on his four kickoffs.

▶vs. Chicago Bears (9/13): Converted each of his first three FG attempts on the young season, boasting makes of 48, 35 and 54 yards during the game...The 54-yarder came early in the fourth quarter and marked the longest FG by a Packer in Lambeau Field history, besting the previous record of 53 yards...Also had a hand in the game's most memorable play, a fake FG late in the second quarter that resulted in a 27-yard TD pass from P Tim Masthay to TE Tom Crabtree...On the fake, released out to the left side of the field mocking a potential pass pattern...Drew CB Charles Tillman away from the shovel pass inside to Crabtree, thus creating one less defender in the pursuit of the ball...Also hit three of his five kickoffs for touchbacks and was successful on all three PAT attempts.

►at Seattle Seahawks (9/24): Converted both of his FG tries during the game, htiting from both 29 and 40 yards in the third quarter to pull the Packers to within a point at 7-6 after being shut out in the first half...Also kicked two of his four kickoffs for touchbacks.

▶vs. New Orleans Saints (9/30): Did not attempt a FG, but was good on all four of his PATs...Was efficient in the kickoff game, helping to limit explosive return man Darren Sproles to just 91 yards on three returns (30.3 avg.), also hitting two touchbacks.

▶at Indianapolis Colts (10/7): Had his most challenging day as a professional, missing both FG attempts on the afternoon, including a 51-yarder he pulled wide left that would have tied the score 30-30 with :03 remaining in regulation...First miss was a 52-yarder he pushed wide to the right late in the third quarter...Did have a productive day on kickoffs, hitting five touchbacks without allowing a return.

▶at Houston Texans (10/14): Did not officially attempt a FG (had a make negated by a defensive penalty), but was successful on each of his six PAT tries and also hit four touchbacks on kickoffs.

▶at St. Louis Rams (10/21): Tied his season high with three successful FG tries, converting from 47, 23 and 48 yards out...Marked his 19th career game with three or more FGs...Missed a 58-yard try before halfitme that would have tied the franchise record kick he made at Minnesota in Week 7 of 2011...Successfully executed a surprise onside kick on the kickoff that followed the Packers' first TD in the first quarter...Bounced a high kick off the turf that was bobbled by CB Trumaine Johnson and eventually recovered by LB Jamari Lattimore at the Rams' 49-yard line...Capped the ensuing possession with a 47-yard field goal...Has now succeeded on four of his last five onside kicks dating back to the 2009 playoffs...Also converted each of his PAT tries and had three touchbacks on traditional kickoffs.

Streaks & Milestones

- Has 13 FGs of 50 yards or more in his career, and 19 games with three or more FGs.
- Reached 600 points after 74 career games, the second-fastest player to hit the 600-mark in club history behind only RB Paul Hornung (71 contests).
- In his career, is 139-of-176 (79.0) on FGs, and 276-of-278 on PATs (99.3).

76 Mike Daniels, DE, Rookie, Iowa

2012 Season: Young defender who has appeared as an interior pass rusher in the team's various sub-packages as a rookie...For the season, has appeared in five games and posted five tackles (three solo), and a sack. ▶vs. San Francisco 49ers (9/9): Listed as a gameday inactive for his first NFL

game.

▶vs. Chicago Bears (9/13): Made his NFL debut against the division-rival Bears, appearing on 14 plays and finishing with one solo tackle that was also his first career sack...Play came in the fourth quarter when he fought off a block from veteran C Roberto Garza and wrapped up QB Jay Cutler as he stepped forward in the pocket for a 1-yard loss.

►at Seattle Seahawks (9/24): Appeared in the game on defense, but did not record any statistics.

▶vs. New Orleans Saints (9/30): Appeared on both defense and special teams, recording an assisted tackle on defense.

▶at Indianapolis Colts (10/7): Returned to the inactive list following the activation of DE Mike Neal from reserve/suspended.

►at Houston Texans (10/14): Was once again active with starting NT B.J. Raji sidelined by an ankle injury...Appeared on 20 plays and posted a careerhigh three tackles (two solo).

►at St. Louis Rams (10/21): Saw 17 defensive snaps but did not record any statistics.

62 Evan Dietrich-Smith, C/G, 3rd Year, Idaho State

2012 Season: The primary reserve at each of the three interior OL positions, he has appeared in every game, mostly on special teams, but also as an extra blocker on offense.

▶vs. San Francisco 49ers (9/9): Appeared in the game exclusively on special teams

▶vs. Chicago Bears (9/13): Participated on special teams, playing an integral role in the game's most memorable play, a 27-yard TD pass on a fake field goal attempt late in the second quarter...As part of the protection unit on the play, blocked out on S Chris Conte, driving the DB away from the line of scrimmage and helping to create the wide lane used by TE Tom Crabtree as he raced into the end zone to give the Packers a 10-0 lead (following PAT).

▶at Seattle Seahawks (9/24) - at Indianapolis Colts (10/7): Played on special teams

►at Houston Texans (10/14): Played on special teams and also saw his first scrimmage action of the season, entering the game as an extra lineman for four plays on offense.

►at St. Louis Rams (10/21): Appeared in the game on special teams as a member of the placement protection units.

80 Donald Driver, WR, 14th Year, Alcorn State

2012 Season: All-time leading receiver in franchise history, has played in each game and made four catches for 45 yards (11.3 avg.) and a TD.

ightharpoonupvs. San Francisco 49ers (9/9): Appeared in the game on offense, but did not record any statistics.

▶vs. Chicago Bears (9/13): Played in the game on offense and caught a 26-yard TD from QB Aaron Rodgers in the fourth quarter that extended the Green Bay lead to 23-3...The scoring play was his lone reception of the game and marked the 60th receiving TD of his career.

►at Seattle Seahawks (9/24): Appeared in the game on offense, but did not record any statistics.

▶vs. New Orleans Saints (9/30): Finished with one catch for 3 yards.

▶at Indianapolis Colts (10/7): Game marked his 197th in a Green Bay uniform, moving him past QB Bart Starr for No. 2 all-time in team history behind QB Brett Favre...Made one catch for 14 yards, a key play that came with :25 remaining in the fourth quarter...The catched moved the Packers to the Indianapolis 33-yard line for a 51-yard FG attempt to tie the game near the end of regulation.

►at Houston Texans (10/14): Appeared in the game but did not record any statistics.

▶at St. Louis Rams (10/21): Finished with one catch for two yards.

Streaks & Milestones

- Sits atop the franchise record book for the most receptions (739) and the most receiving yards (10,105) in team history. Also ranks No. 1 in franchise history for the most 1,000-yard seasons with seven, highlighted by six straight from 2004-09, also a team record.
- Has caught 50-plus passes in a season a franchise-record nine times in his career (2002-10), topping WRs James Lofton and Sterling Sharpe (seven each).

- Surpassed QB Bart Starr for No. 2 in team history for most games played with 199, now trailing only QB Brett Favre (255).
- With 60 career TD receptions, ranks No. 3 in franchise annals behind only Don Hutson (99) and Sharpe (65).
- Has played in all 16 games in eight of his 13 seasons in the NFL.
- Is tied for fourth in club history with 22 career 100-yard receiving games.
- Reached 50 catches for nine consecutive seasons (2002-10) a team record – and had over 1,000 yards receiving in six straight seasons (2004-09).
- Ranks first in receptions (360) and yards (4,980) at Lambeau Field.
- Ranks No. 2 all-time in team history for total yards from scrimmage (10,322; 217 rush, 10,105 rec.), trailing only RB Ahman Green (11,048; 8,322 rush, 2,726 rec.).

88 Jermichael Finley, TE, 5th Year, Texas

2012 Season: Athletic tight end who has played in all seven games with six starts and ranks fourth on the team with 26 catches for 241 yards (9.3 avg.) and a TD.

- ▶vs. San Francisco 49ers (9/9): Started at TE and finished with seven catches for 47 yards (6.7 avg.) and a TD...Capped 10-play, 80-yard drive to score the team's first TD of the young season, catching a 1-yard slant between two defenders in the end zone in the second guarter.
- ▶vs. Chicago Bears (9/13): Collected four catches for 26 yards (6.5 avg.).
- ►at Seattle Seahawks (9/24): Finished with four catches for a team-high 60 yards (15.0 avg.)...Two of his catches converted key third downs on a pair of second-half scoring drives, including his game-long 31-yarder that continued a march toward the offense's first FG in the third quarter.
- ▶vs. New Orleans Saints (9/30): Was particularly productive with his limited opportunities, finishing with 54 yards on four catches (13.5 avg.), seeing each of his receptions move the chains for first downs.
- ▶at Indianapolis Colts (10/7): Finished with three catches for 11 yards (3.7 average)...Suffered a shoulder injury diving for a deep throw near the side-line in the third guarter and did not return.
- ▶at Houston Texans (10/14): Missed much of the practice week rehabilitating the injured shoulder but returned in time to play in the game...Saw more monitored reps and finished with two catches for 12 yards (6.0 avg.).
- ▶at St. Louis Rams (10/21): Started and finished with two catches for 31 yards (15.5 avg.), making a pair of catches on a 2-minute drive late in the first half that helped set up a 58-yard FG attempt by K Mason Crosby.

49 Robert François, LB, 3rd Year, Boston College

2012 Season: Versatile backup linebacker and special teams performer, has played in all seven games as a core player on special teams and is tied for the team lead with six coverage tackles.

- ▶vs. San Francisco 49ers (9/9): Appeared in the game on special teams and was credited with a tackle on the punt coverage team.
- ▶vs. Chicago Bears (9/13): Appeared in the game on special teams and recorded a tackle on the punt team when he wrapped up and carried the dangerous WR Devin Hester out of bounds on a fourth-quarter punt return that went for only 1 yard.
- ►at Seattle Seahawks (9/24): Played in the game on special teams and was credited with one coverage tackle.
- ▶vs. New Orleans Saints (9/30): Appeared in the game on special teams, but did not record any statistics.
- ▶at Indianapolis Colts (10/7): Helped lead the coverage units, notching a tackle on the punt team as part of a unit that limited Indianapolis to just two returns for 13 yards (6.5 avg.) on seven kicks.
- ►at Houston Texans (10/14): Led the way on the coverage units with two jarring tackles as a member of the kickoff team, twice dropping returner Keshawn Martin inside the Houston 20-yard line.
- ►at St. Louis Rams (10/21): Played on special teams but did not record any statistics.

61 Brett Goode, LS, 5th Year, Arkansas

2012 Season: Reliable long snapper who has performed the job for the past four-plus seasons, having appeared in all 71 regular-season games and six playoff contests since joining the club.

- ►vs. San Francisco 49ers (9/9): Snapped for each of Masthay's six punts, four of which were down inside the 20-yard line.
- ▶vs. Chicago Bears (9/13): Snapped for all three of Crosby's successful FG attempts, including his 54-yarder in the fourth quarter that set a new team record for a FG by a Packers kicker at Lambeau Field...Also centered the game's highlight play, a fake field goal attempt in the second quarter that resulted in a 27-yard TD pass from Masthay to TE Tom Crabtree...On the play, snapped the ball to the holder Masthay and then threw a cut-block that wiped out DE Israel Idonije, allowing a clear path for Crabtree to take the shovel pass from Masthay and dart up the field for the score.
- ▶at Seattle Seahawks (9/24): Centered both of Crosby's successful thirdquarter FGs and all six of Masthay's punts, three of which were downed inside the 20-yard line.
- ▶vs. New Orleans Saints (9/30): Snapped for all four PATs and both punts during the game...Was on the front end of a successfully executed trick play for the second time in three weeks when his direct snap to FB John Kuhn on a second-quarter fake punt on a fourth-and-1 resulted in a 5-yard gain that extended an eventual TD drive.
- ▶at Indianapolis Colts (10/7): Delievered snaps for each of Crosby's unsuccessful second-half FG tries and also all seven of Masthay's punts.
- ▶at Houston Texans (10/14): Snapped for each of Crosby's six PAT tries in addition to Masthay's five punt attempts (one blocked).
- ▶at St. Louis Rams (10/21): Centered all four of Crosby's FG attempts, three of which he converted to mark a new season high...Also snapped for Masthay's three punts, and was part of a coverage team that forced all three to be fair caught, two of them inside the 20-yard line.

20 Alex Green, RB, 2nd Year, Hawaii

2012 Season: Young runner who has come back from the knee injury that prematurely ended his rookie season in 2011 and assumed lead RB duties following a significant foot injury to Cedric Benson...For the season, has carried 54 times for 165 yards (3.1 avg.) and made five catches for 37 yards (7.4 avg.).

- ▶vs. San Francisco 49ers (9/9): Dressed for the game, but did not play.
- ▶vs. Chicago Bears (9/13): Made his season debut, his first regular-season action since Week 7 of 2011, and carried twice for 2 yards (1.0 avg.).
- ▶at Seattle Seahawks (9/24): Dressed for the game, but did not play.
- ►vs. New Orleans Saints (9/30): Played on special teams, but did not record any statistics.
- ▶at Indianapolis Colts (10/7): Saw extended action after Benson suffered a foot injury in the second quarter...Finished with career highs in carries (10) and yards (63), and ripped off his career-long 41-yard run to set up a goahead TD late in the fourth quarter...On the play, took a handoff from QB Aaron Rodgers on the first play of the drive...Followed a lead block from TE Ryan Taylor through the hole off LG and then put a move on S Tom Zbikowski in the open field before cutting back to the right past S Antoine Bethea and racing up the sideline where he was pushed out of bounds at the Indianapolis 8-yard line...Set up a TD pass from Rodgers to James Jones on the next play that gave Green Bay a 27-22 lead with 4:34 remaining...Marked the longest run by a Packer since RB Ryan Grant's 80-yarder vs. Oakland on Dec. 11, 2011.
- ▶at Houston Texans (10/14): Made the first start of his NFL career and acquitted himself very well against a talented Texans defense that entered the game ranked No. 3 in the NFL in yards allowed...Carried 22 times for 65 yards (3.0 avg.), providing the needed balance to offset a Rodgers-led passing game that racked up 338 yards and six TDs during the game... Also added one catch for 8 yards...Made an excellent pick-up of a blitz by LB Bradie James in the fourth quarter on what was a seven-man pressure, allowing Rodgers time to find TE Tom Crabtree for a 48-yard TD pass that extended the Packers lead to 35-17.
- ▶at St. Louis Rams (10/21): Started for the second consecutive week and had a challenging day against St. Louis' active front...Finished with 20 carries for 35 yards (1.8 avg.), often meeting penetrating Rams defenders in the

backfield...Did make marked contributions in the passing game where he had a career-high four catches for 29 yards (7.3 avg.).

6 Graham Harrell, QB, 1st Year, Texas Tech

2012 Season: The team's primary backup behind reigning league MVP QB Aaron Rodgers...Has appeared in two games thus far, but has yet to attempt a pass...Made his NFL debut in Week 4 vs. New Orleans when Rodgers was briefly sidelined...Played extensively in all four of the team's exhibition contests, completing 45-of-78 attempts for 484 yards with three TDs and two INTs.

- ▶vs. San Francisco 49ers (9/9): Dressed for the game, but did not play, serving as the No. 2 QB behind Rodgers.
- ▶vs. Chicago Bears (9/13): Dressed, but did not see any action.
- ▶at Seattle Seahawks (9/24): Dressed for the game, but did not play.
- ▶vs. New Orleans Saints (9/30): Made his regular-season NFL debut in the third quarter when Rodgers was forced to leave the game after being poked in the eye...Inherited a first-and-goal at the New Orleans 2-yard line, but on his first snap, got stepped on by C Jeff Saturday while retreating to hand off to RB Cedric Benson...Tried to complete the exchange, but fumbled and surrendered possession to the Saints.
- ▶at Indianapolis Colts (10/7): Did not play.
- ►at Houston Texans (10/14): Came on in relief of Rodgers late in the game with the Packers comfortably ahead 42-24...Handed off seven times and did not attempt a pass.
- ▶at St. Louis Rams (10/21): Dressed for the game, but did not play.

50 A.J. Hawk, LB, 7th Year, Ohio State

- **2012 Season:** Productive, assignment-sure defender enjoying his seventh season, having played in 101 of a possible 103 regular-season games with 98 starts in his six-plus years...Leads the defense with 62 tackles (50 solo) and also has one sack through seven games.
- ▶vs. San Francisco 49ers (9/9): Led the defense with a team-high 17 tackles (12 solo)...One of his stops came when he teamed with DB Charles Woodson to stop RB Frank Gore on a third-and-1 at the Green Bay 25-yard line late int he first half to force a FG.
- ▶vs. Chicago Bears (9/13): Finished with five tackles (three solo)...Stuffed a screen pass to RB Matt Forté in the first quarter, beating a block by C Roberto Garza to drop Forté for a 1-yard loss.
- ►at Seattle Seahawks (9/24): Tied for the lead among LBs with eight tackles (all solo), helping to hold Seattle to just 14 first downs and 238 total yards during the game.
- ▶vs. New Orleans Saints (9/30): Started on defense, but was featured in a more limited role with the defense in DB-heavy personnel groupings to match the Saints' spread attack...Finished with five tackles (all solo).
- ▶at Indianapolis Colts (10/7): Appeared on 50 plays, finishing with eight tackles (six solo)...Made a tackle for loss when he shot through the line on the Colts' second drive and dropped RB Vick Ballard for a 2-yard loss... Also thwarted a sneak by QB Andrew Luck on a fourth-and-1 play in the first quarter to force a turnover on downs.
- ▶at Houston Texans (10/14): Made the 100th game of his career an active one, leading the defense with 10 tackles (eight solo) and his first sack of the season...Sack came on the Texans first drive of the second half when he knifed through C and LG and dropped QB Matt Schaub for a 12-yard loss...Also was a critical part of the run defense that limited Pro Bowl RB Arian Foster to just 29 yards on 17 carries, a 1.7-yard average that was a career-low (min. 15 attempts).
- ►at St. Louis Rams (10/21): Finished with nine tackles (eight solo)...Made a no-gain stop of TE Lance Kendricks after a reception on a two-minute drive before halftime.

29 Casey Hayward, CB, Rookie, Vanderbilt

2012 Season: Promising rookie defender who has competed for playing time in the sub-defenses and is also a contributor on special teams...For the season, has made 19 tackles (14 solo), to go with his team-leading four INTs and also has eight passes defensed...The four picks are tied for the current NFL lead among all players and are the most by a Packers rookie since CB Mike McKenzie posted six in 1999...By collecting all four over a

- consecutive three week stretch, (Weeks 5-7), he became the first Packers rookie since S Tom Flynn in 1984 to record four INTs in a three-game span...Has also added two tackles on the special teams.
- ►vs. San Francisco 49ers (9/9): Made his NFL debut on special teams, recording a tackle in kickoff coverage when he brought down RB Kendall Hunter after a 31-yard return in the fourth quarter.
- ▶vs. Chicago Bears (9/13): Saw extended action on defense as part of the various sub-packages, primarily as the team's fourth CB in the dime personnel grouping...Finished with three tackles (all solo), as part of a defense that helped hold the Bears to just 74 net passing yards during the game.
- ▶at Seattle Seahawks (9/24): Saw playing time on defense as part of the team's DB-heavy subpackages, finishing with one solo tackle and his first career pass defensed...Broke up a pass from QB Russell Wilson to WR Golden Tate on a third-down play that forced a punt in the second quarter... Also recorded a tackle on special teams.
- ►vs. New Orleans Saints (9/30): Saw extended scrimmage action against the Saints spread attack, finishing with a season-high eight tackles (six solo) and a pass defensed...Broke up a third-down pass from QB Drew Brees intended for WR Marques Colston in the second quarter to force a punt.
- ▶at Indianapolis Colts (10/7): Appeared on 43 plays and finished with two tackles (both solo) and his first career INT...Recorded the INT early in the fourth quarter when he was matched in coverage with veteran WR Reggie Wayne...Mirrored Wayne on an out-and-up route down the sideline and got his head around in time to pick off QB Andrew Luck's throw.
- ▶at Houston Texans (10/14): Saw action on 30 plays and added his second and third INTs of the season in the second half, becoming the first Packers rookie to post a multi-INT game since CB Mike McKenzie during the 1999 season (Jan. 2, 2000)...Finished the game with a team-high four passes defensed...First INT came at the end of an impressive three-play sequence in the fourth, where he defended three consecutive passes from QB Matt Schaub intended for WR Keshawn Martin...The first was an out-and-up that he deflected in the end zone, the second a quick that he also broke up, and the third was his first INT, on a fade to the end zone that he again got his head around in time to spot before tipping it to himself and intercepting it behind the goal line...Made his second INT on the Texans next possession when he was trailing WR DeVier Posey in a deep zone coverage and was able to corral a deflection by S Jerron McMillian and return it 20 yards. ▶at St. Louis Rams (10/21): Made his first career start at RCB in the absence of the injured Sam Shields (shin/ankle)...Finished with five tackles (three solo) and his fourth INT of the season...INT came late in the third quarter when he was matched against WR Chris Givens on a go-route down the left sideline...LBs Clay Matthews and Erik Walden both got pressure off the edge, forcing QB Sam Bradford to rush an underthrown ball that Hayward turned in time to intercept...Possession resulted in a 23-yard FG by K Mason Crosby that extended Green Bay's lead to 20-6 in the fourth quarter...With his fourth INT since the Week 5 game at Indianapolis, he

31 Davon House, CB, 2nd Year, New Mexico State

three game span.

2012 Season: Carried the momentum of a strong offseason into the 2012 training camp where he was vying for the No. 2 CB position on defense...Suffered a shoulder injury in the exhibiton opener at San Diego (Aug. 9) and was sidelined for the remainder of the preseason...Spent the early portion of the season rehabilitating the injury, but made his season debut at St. Louis in Week 7.

became the first Packers rookie since Flynn in 1984 to have four over a

- ▶vs. San Francisco 49ers (9/9): Practiced during the week with a protective harness on his shoulder but was listed as a gameday inactive.
- ▶vs. Chicago Bears (9/13) at Houston Texams (10/14): Inactive.
- ▶at St. Louis Rams (10/21): Made his season debut at St. Louis after fellow CB Sam Shields (shin/ankle) was rendered inactive due to injury...Served as the team's dime CB, appearing on 22 defensive plays and made one tackle and a team-high three passes defensed, the first defensive statistics of his career...Made an impressive play on a fourth-and-2 from the Green Bay 14-yard line in the second quarter...Converged on a slant by WR Brandon Gibson, breaking up the pass to force a turnover on downs and keep the Rams from scoring.

85 Greg Jennings, WR, 7th Year, Western Michigan

2012 Season: Standout big-play threat who ranks in the top 10 in franchise history in receptions (7th, 401), receiving yards (8th, 6,249) and touchdown catches (t-5th-50)...Suffered a groin injury in the season opener vs. San Francisco and then re-aggravated the injury in Week 4 vs. New Orleans causing him to be shut down for the subsequent two weeks since...For the season, has made 12 catches for 78 yards (6.5 avg.) and a TD.

- ▶vs. San Francisco 49ers (9/9): Finished with five catches for 34 yards (6.8 avg.).
- ▶vs. Chicago Bears (9/13): Missed the practice week following a groin injury suffered in the fourth quarter of the season opener vs. San Francisco...Was challenged by the short turnaround for the Thursday night game was listed as a gameday inactive.
- ►at Seattle Seahawks (9/24): Returned to the lineup and got the start, finishing with a team-high six catches for 35 yards (5.8 avg.).
- ▶vs. New Orleans Saints (9/30): Played in the game in the first half, making one catch, a 9-yard TD that put the Packers ahead 14-7 (following PAT) early in the second quarter...Aggravated his groin injury later in the quarter and did not return for the second half...TD was the 50th of his career, moving him past Lofton and into a tie for No. 5 in team history with Max McGee.
- ▶at Indianapolis Colts (10/7): Was ruled out of the game early in the week after being shut down by the coaching and training staffs, in an attempt to allow him to fully rehabilitate the nagging groin injury.
- ▶at Houston Texans (10/14): Inactive.
- ▶at St. Louis Rams (10/21): Inactive.

Streaks & Milestones

- His total of 1,265 receiving yards in 2010 was the 12th highest in club history...Is now also tied for fourth in franchise annals with 22 100-yard receiving games.
- Of his 50 career TD catches, 18 have been at least 40 yards in length.

43 M.D. Jennings, S, 2nd Year, Arkansas State

2012 Season: Young special teams player and reserve defender, he has appeared in all seven games and made 13 tackles on defense (all solo) and added four on special teams.

- ▶vs. San Francisco 49ers (9/9): Appeared in the game on both defense and special teams, but did not record any statistics.
- ▶vs. Chicago Bears (9/13): Played on special teams, but did not record any statistics.
- ▶at Seattle Seahawks (9/24): Appeared in the game on both defense and special teams, but did not record any statistics...Was at the center of the controversial play that decided the game in Seattle's favor when he jumped to intercept a ball in the end zone as time expired...Despite what was ultimately determined to be simultaneous possession, an official review determined that the ball changed hands and was in fact wrestled away by WR Golden Tate, giving the Seahawks a 14-12 victory (following PAT).
- ▶vs. New Orleans Saints (9/30): Appeared in the game on defense and special teams in the first half, but suffered a shoulder injury and did not return... Was credited with two solo tackles on defense before leaving the game.
- ▶at Indianapolis Colts (10/7): Played on special teams and also briefly on defense...Tallied a tackle in punt coverage, his first special teams stop of the season.
- ▶at Houston Texans (10/14): Saw action on both defense and special teams, seeing 28 plays on defense and making a career-high eight tackles (all solo)...Made an impressive solo stop in the fourth quarter on a crossing route by Pro Bowl WR Andre Johnson, trailing the receiver across the field and closing on him after only a 2-yard gain...Also added a tackle in kickoff coverage.
- ▶at St. Louis Rams (10/21): Appeared on 27 defensive plays and finished with three solo tackles...Was a key part of the well-executed surprise onside kick the Packers called late in the first quarter...On the play, teamed with CB Jarrett Bush to hit Rams CB Trumaine Johnson as he leapt to receive the ball, jarring it loose and allowing LB Jamari Lattimore to make the recovery...Also later added a tackle on the kickoff coverage team.

59 Brad Jones, LB, 4th Year, Colorado

- **2012 Season:** One of the team's leading special teams players who has moved into the starting lineup in the middle of the Packers' defense following season-ending injuries to LBs Desmond Bishop (hamstring) and D.J. Smith (knee)...Has appeared in all seven games with one start and recorded 10 tackles on defense (four solo) and two on special teams in 2012.
- ►vs. San Francisco 49ers (9/9): Appeared in the game on special teams...Did not record any statistics, but made a key block on a fourth-quarter punt return that allowed WR Randall Cobb to turn the corner and race down the sideline for a 75-yard TD.
- ▶vs. Chicago Bears (9/13): Played on special teams but did not record any statistics.
- ►at Seattle Seahawks (9/24): Appeared in the game on special teams, and was credited with a tackle in kickoff coverage.
- ▶vs. New Orleans Saints (9/30): Played in the game on special teams, and although he did not record any statistics, he led the charge in helping to contain dangerous return man Darren Sproles to just one punt return for 4 yards and three kickoff returns for 91 yards (30.3 avg.).
- ▶at Indianapolis Colts (10/7): Played on special teams and finished with a tackle on the punt coverage unit, helping to limit the Colts to just two returns for 13 yards (6.5 avg.) on seven punts.
- ▶at Houston Texans (10/14): Came on in relief of an injured Smith who suffered a knee injury in the second quarter and did not return...Wound up playing 17 plays on defense and finished with two solo tackles...One of his tackles was for loss as he sliced between C and LG and dropped RB Arian Foster for a 1-yard loss just before halftime.
- ▶at St. Louis Rams (10/21): Started his first career game at ILB (had previously made 13 at OLB)...Opened at the 'Mack' LB position and appeared on 60 plays, finishing with eight tackles (two solo).

89 James Jones, WR, 6th Year, San Jose State

- **2012 Season:** Veteran WR who has taken advantage of injuries and increased opportunities to have his most productive start to a season to this point in his career...Has 29 catches for 323 yards (11.1 avg.) and has already equaled his career high with seven TDs...By catching two TDs in each game between Weeks 4-6, he became just the second player in team history to do so in three straight games, joining Don Hutson (1943).
- ▶vs. San Francisco 49ers (9/9): Started the game as part of a three-WR set and finished with four catches for a game-high 81 yards (20.3 avg.) and a TD...Scored on a 10-yard TD pass from QB Aaron Rodgers with 6:05 remaining to pull the Packers to within one score at 30-22.
- ►vs. Chicago Bears (9/13): Finished the game with two receptions for -1 yards (-0.5 avg.).
- ►at Seattle Seahawks (9/24): Placed second on the team with both five catches and 55 yards (11.0 avg.)...Three of his five grabs moved the chains on key third downs.
- ▶vs. New Orleans Saints (9/30): Started and posted the second multi-TD game of his career (also vs. Chicago, Dec. 25, 2011), finishing with five catches for 56 yards (11.2 avg.) and two scores during the game...First TD came in the first quarter on a second reaction that saw Rodgers roll to his left and fire a pass for TE Jermichael Finley in the end zone that Jones stepped in front of and plucked for a 12-yard TD to open the game's scoring...Second TD came in the second quarter when he beat CB Jabari Greer to the inside and hauled in a 14-yard TD from Rodgers to put Green Bay ahead 21-7 (following PAT)...Later sealed the game with an excellent catch on a critical third-and-3 with under two minutes remaining...On the play, caught a stop-fade from Rodgers despite a pass interference on Greer allowing the Packers to run out the remaining time and secure a 28-27 win. ▶at Indianapolis Colts (10/7): Finished with his second multi-TD outing in as
- many weeks, tying for a team-high four catches for 46 yards (11.5 avg.) and two TDs against the Colts...First TD came on a third down from the Indianapolis 6-yard line when he caught a short pass from Rodgers and battled his way to the pylon to extend the Green Bay lead to 14-0 in the second quarter...Later helped reclaim the lead for the Packers when he caught a bullet from Rodgers between defenders in the end zone for an 8-yard score that put the team in front 27-22...With the catch, became the second Packer in as many years to post back-to-back multi-TD games.

joining Jordy Nelson (Weeks 10-11, 16-17, 2011), and has now scored five or more TDs in four consecutive seasons.

▶at Houston Texans (10/14): Totaled three catches for 33 yards (11.0 avg.) and two TDs, joining Hutson (1943) as the only other player in franchise history to post three consecutive multi-TD games in a season... Also became the first Packer to post seven or more TD receptions in the season's first six games since Billy Howton had eight in 1956...First TD came late in the first quarter when he dragged across the field in front of S Danieal Manning, diving to make the 6-yard catch in the end zone to give Green Bay a 14-0 lead...Second TD was an exceptional catch in the fourth quarter that extended the Packers lead to 42-17, effectively putting the game away...On the play, released to the outside in single coverage against CB Kareem Jackson along the right sideline...Dove in the end zone to make a full-extension catch of a Rodgers throw, securing the ball as he went to the ground for his seventh TD of the still young season...Also drew a 28-yard defensive pass interference penalty on Jackson in the second quarter that set up a TD pass from Rodgers to WR Jordy Nelson on the following play.

▶at St. Louis Rams (10/21): Started and posted six catches for 53 yards (8.8 avg), with a long of 17...Had three of his catches for 32 yards (10.7 avg.) on the team's second-half opening drive that spanned 80 yards in 12 plays, took 6:56 off the clock and culminated with a Rodgers 5-yard TD pass to WR Randall Cobb.

30 John Kuhn, FB, 7th Year, Shippensburg

2012 Season: Reliable fullback and utility-man who does a little of everything in the Green Bay offense...Has played in 85 of 87 games (92 of 94 including playoffs) during his five-plus seasons in Green Bay, appearing in all 16 regular-season contests in four of those seasons...In 2012, has eight carries for 23 yards (2.9 avg.) and a TD and has caught seven passes for 54 yards (7.7 avg.).

- ▶vs. San Francisco 49ers (9/9): Appeared in the game on both offense and special teams, but did not record any statistics.
- ▶vs. Chicago Bears (9/13): Carried the ball twice for 1 yard on offense (0.5 avg.) and had three receptions for 23 yards (7.7 avg.)...Also notched a tackle on special teams when he took down WR Devin Hester in the open field following a 7-yard punt return in the third quarter.
- ►at Seattle Seahawks (9/24): Played on both offense and special teams, collecting three catches for 25 yards (8.3 avg.), and also carrying once for 2 yards.
- ▶vs. New Orleans Saints (9/30): Lone carry was a meaningful one as he took a direct snap from the punt protector position on a second-quarter fourth-and-1 play, burrowing forward for a 5-yard gain...Successful fake punt resulted in a first down and the offense would score a TD nine plays later to extend Green Bay's lead to 21-7 (following PAT)...Also had a productive blocking day in front of RB Cedric Benson, who ran for a season-high 84 yards on 18 carries (4.7 avg.)...Added a tackle in punt coverage.
- ▶at Indianapolis Colts (10/7): Had one catch for 6 yards and also carried twice for 9 yards (4.5 avg.), the first of which resulted in his first rushing TD of the season...Found the end zone on a 2-yard burst off of LG to open the scoring with 2:07 remaining in the first quarter.
- ►at Houston Texans (10/14): Carried twice for 6 yards (3.0 avg.), but was also helpful in protection against the Texans' varied pressure packages, helping QB Aaron Rodgers find time to complete 24-of-37 attempts for 338 yards and six TDs.
- ▶at St. Louis Rams (10/21): Made the most of his opportunities as part of a productive day for the offense, carrying three times for 16 yards (5.3 avg.) and had one reception for 16 yards...Reception moved the sticks on a drive that ended three plays later on a 39-yard TD pass from Rodgers to WR Randall Cobb.

70 T.J. Lang, G, 4th Year, Eastern Michigan

2012 Season: Ascending member of the team's core who was signed to a contract extension during the 2012 preseason and has started each of the first seven games at LG.

▶vs. San Francisco 49ers (9/9): Opened the game at LG and was faced with the task of blocking standout DE Justin Smith for the balance of the

game...Helped limit Smith to what was ultimately one tackle in the official game statistics and was part of a line that allowed QB Aaron Rodgers time to complete 30-of-44 attempts for 303 yards and two TDs.

- ▶vs. Chicago Bears (9/13): Started at LG...Contributed in his role on special teams where as a member of the placement protection unit, he helped block for a 27-yard TD pass from P Tim Masthay to TE Tom Crabtree on a successfully executed fake FG...On the play, teamed with G Josh Sitton to combination-block DT Henry Melton, before releasing to the next level and leading the way for Crabtree to get into the open and race into the end zone.
- ▶at Seattle Seahawks (9/24): Part of a protection unit that recovered from a difficult first half to help put together three second-half scoring drives without allowing a sack over the final two quarters.
- ▶vs. New Orleans Saints (9/30): Played a key role in an impressive bounce-back performance by the offensive line that saw the team produce 421 yards of offense and four TD drives during the game...Also kept Rodgers upright to complete 31-of-41 passes for 319 yards and four TD passes, without being sacked during the game...Offense produced 30 first downs, the most by the team since they had 31 at Detroit on Nov. 12, 1989.
- ▶at Indianapolis Colts (10/7): Started at LG during what was an up-and-down offensive effort...Helped the offense produce 179 yards and three TD drives in the first half...Released cleanly from the line and made a good openfield block on LB Jerrell Freeman on an 18-yard screen pass to RB Cedric Benson that set up the Packers first TD in the opening quarter...Also helped engage DT Drake Nevis to the inside on a run play in the fourth quarter that resulted in RB Alex Green's 41-yard carry, the team's longest of the season through five games.
- ▶at Houston Texans (10/14): Part of a proficient offensive outing that included 427 yards of offense and six TD drives on the road against a previously undefeated opponent...Helped protect Rodgers to the tune of 24-of-37 for 338 yards and a franchise-record-tying six TD passes, while only being sacked twice...Rodgers became just the fourth QB in league history to eclipse the 330-yard mark and throw six TDs with no INTs in the same name.
- ▶at St. Louis Rams (10/21): Helped protect Rodgers to the tune of 30-of-37 passing for 342 yards and three TDs on what was another prolific passing day for the offense...The offensive line righted itself early in the game and did not surrender a sack in the final three quarters, during which time Rodgers completed 17-of-22 for 177 yards and two TDs, leading four scoring drives (two TD, two FG).

57 Jamari Lattimore, LB, 2nd Year, Middle Tennessee State

2012 Season: A core special teams player and reserve defender who may compete for playing time at an ILB position that has been hit with injuries this season...Has played in five games, and has recorded a tackle and a recovered onside kick on special teams.

- ▶vs. San Francisco 49ers (9/9): Listed as a gameday inactive due to an ankle injury suffered late in the preseason that limited him in practice during the week leading up to the game.
- ightharpoonupvs. Chicago Bears (9/13): Made his season debut on special teams but did not record any statistics.
- ▶at Seattle Seahawks (9/24): Inactive.
- ▶vs. New Orleans Saints (9/30) at Houston Texans (10/14): Returned to the lineup, appearing on special teams, but did not record any statistics.
- ▶at St. Louis Rams (10/21): Played on special teams, recording his first coverage stop of the season and also recovering a surprise onside kick by K Mason Crosby in the first quarter...The recovery was the end of a hustle play that saw him come from the opposite side of the field to corral the ball after Rams CB Trumaine Johnson lost control of it and Packers LB Terrell Manning was unable to collect it himself...Possession led to a 47-yard Crosby FG that extended the Green Bay lead to 10-3.

56 Terrell Manning, LB, Rookie, North Carolina State

2012 Season: Rookie defender who appeared in all four of the team's preseason games, finishing with 10 tackles (eight solo) and a sack... Played in the season opener on special teams but suffered a concussion and despite returning to practice, was not active again on gameday until

Week 7 at St. Louis.

- ►vs. San Francisco 49ers (9/9): Made his NFL debut on special teams, but did not record any statistics.
- ►vs. Chicago Bears (9/13): Missed the practice week with symptoms of a concussion suffered in the season opener and was listed as an inactive on gameday.
- ►at Seattle Seahawks (9/24): Returned to practice after being cleared during the week, but was an inactive on gameday.
- ▶vs. New Orleans Saints (9/30): Inactive.
- ▶at Indianapolis Colts (10/7): Inactive.
- ▶at Houston Texans (10/14): Inactive.
- ▶at St. Louis Rams (10/21): Returned to the gameday lineup following the season-ending knee injury to fellow LB D.J. Smith...Appeared exclusively on special teams, where he recorded his first tackle as a member of the kickoff coverage unit.

8 Tim Masthay, P, 3rd Year, Kentucky

- **2012 Season:** Established specialist whose marked consistency and improvement was rewarded with a contract extension during the 2012 training camp...For the season, has punted 33 times for 1,479 yards (44.8 avg., 40.3 net), landing an NFL-leading 20 inside the 20-yard line while also having just two touchbacks...Also was credited with his first career TD pass after shoveling the ball to TE Tom Crabtree on a fake FG play in Week 2 that resulted in a 27-yard TD.
- ▶vs. San Francisco 49ers (9/9): Opened the season with a difference-making performance against the 49ers...Punted six times for 289 yards (48.6 avg., 41.5 net), landing four of them inside the 20-yard line and three of them inside the 10...Limited San Francisco to just one return and left them with an average starting position at their own 16-yard line following his six attempts.
- ▶vs. Chicago Bears (9/13): Followed up his solid opener with another memorable performance...Punted five times for 238 yards (47.6 avg., 42.0 net), landing three inside the 20-yard line and limiting WR Devin Hester to just 8 yards on two returns (4.0 avg.)...Highlight play of his night came from his role as the team's holder for placements...Flipped a shovel pass to TE Tom Crabtree on a fake FG attempt late in the second quarter that went for a 27-yard TD to convert a fourth-and-26...Was credited with his first career TD pass, becoming the first Green Bay punter to throw one since Ron Widby threw a 68-yarder to WR Dave Davis at Houston on Nov. 19, 1972.
- ▶at Seattle Seahawks (9/24): Punted six times for 267 yards (44.5 avg, 43.7 net), downing three of his kicks inside the 20-yard line, including one at the Seattle 1 late in the second quarter.
- ▶vs. New Orleans Saints (9/30): Was limited to just two punts for 82 yards (41.0 avg., 39.0 net), limiting the dangerous returner RB Darren Sproles to just one return for 4 yards and placing his other attempt out of bounds at the New Orleans 9-yard line.
- ▶at Indianapolis Colts (10/7): Delivered another consistent performance, punting seven times for 316 yards (45.1 avg., 43.3 net), with a long of 58 against his initial NFL team...Landed four inside the 20-yard line for the second time in 2012, and limited the Colts to just two returns for 13 yards (6.5 avg.)...Marked the sixth time in his career that he has landed four-plus kicks inside the 20.
- ▶at Houston Texans (10/14): Punted four times for 171 yards (42.8 avg., 30.4 net), landing three of those inside the 20...Had his numbers skewed by a fourth-quarter blocked punt that came as the result of a missed blocking assignment up front...The ball was recovered in the end zone for a Houston TD, the first block he's surrendered in his career.
- ▶at St. Louis Rams (10/21): Punted three times for 116 yards (38.7 avg., 38.7 net), landing two inside the 20 and not allowing a return...Also held for all four of Crosby's FG attempts, including the three makes, a season high through Week 7.

52 Clay Matthews, LB, 4th Year, Southern California

2012 Season: All-Pro defender who is in the conversation among early-season defensive player of the year candidates...Enjoyed the healthiest training camp and preseason of his career, participating in every practice and starting each of the team's four exhibition games...Has returned to the

- ROLB position in 2012 after spending the 2010-11 seasons at LOLB...Has started each of the first seven games while rarely leaving the field and has posted 36 tackles (26 solo), a team-leading nine sacks (second most in the NFL), a forced fumble and two passes defensed.
- ▶vs. San Francisco 49ers (9/9): Made a welcomed return to the ROLB position he last played in 2009, finishing the season opener with four tackles (three solo) and 2½ sacks...Beat LT Joe Staley twice for sacks of QB Alex Smith during the game, the seventh multi-sack outing of his career and his most in a game since the three he had vs. Buffalo on Sept. 19, 2010.
- ▶vs. Chicago Bears (9/13): Had one of the most dominant outings of his career, finishing with seven tackles (six solo) and a career-high 3½ sacks and a pass defensed against the rival Bears...Combined with his efforts in Week 1, the six sacks matched his personal best for the most sacks in a two-game span in his career (also had six in Weeks 1-2 of 2010)...The 3½ sacks were the most in a game by a Green Bay defender since DE Kabeer Gbaja-Biamila had four at Chicago on Jan. 2, 2005, and the yardage total (29) was the second-highest of his career and helped result in a net passing total of 74 yards...Contributions led a defense that limited the Bears to just 168 total yards during the game, the fewest surrendered by the Packers in the rivalry game since Nov. 30, 1975.
- ▶at Seattle Seahawks (9/24): Had an active game, finishing with six tackles (four solo)...Played the role of a spy on QB Russell Wilson at various times, including a third-down play in the fourth quarter where he pressured the rookie QB into a throw-away that led to a punt...Also drew a hold on LT Russell Okung on another drive in the fourth quarter.
- ▶vs. New Orleans Saints (9/30): Finished with seven tackles (five solo) and a sack...Started the game with a bang, chasing down a handoff to RB Pierre Thomas on third-and-1 on the Saints' first possession, stopping the RB for no gain to force a punt...The ensuing possession led to Green Bay's first TD of the game...Lined up in various positions during the game and surged through the middle of the line of scrimmage in the third quarter to drop QB Drew Brees for a 10-yard loss, his seventh sack of the season...The sack gave him 36½ for his career, moving him past Tony Bennett and into the No. 6 spot in franchise history in his fourth season.
- ▶at Indianapolis Colts (10/7): Appeared on an exhausting 96 plays, finishing with three tackles (two solo), a sack that included a forced fumble and five QB hits...Sack came in the second quarter when he beat LT Anthony Costanzo around the edge and hit QB Andrew Luck before he released the ball, forcing a fumble that carromed all the way out of bounds, resulting in a third-and-12 and a subsequent punt...Later ran a stunt with DE Mike Neal, tying up both LG Jeff Linkenbach and Costanzo, allowing Neal to turn the corner on the outside to drop Luck for a 9-yard loss.
- ▶at Houston Texans (10/14): Did not trigger the sack column but was a menace in the run game and was a key part of a front that limited Pro Bowl RB Arian Foster to a career-low 1.7-yard average (min. 15 att.) on 17 carries for 29 yards...Had back-to-back plays to thwart a drive in the first quarter, first beating LT Duane Brown to trip up Foster for a 1-yard loss in the backfield and then exploding between C and LG to force QB Matt Schaub into a throwaway on third down that forced a punt.
- ▶at St. Louis Rams (10/21): Finished with four tackles (two solo), a sack and a pass defensed...Sack was his ninth of the season and came in the third quarter when he used an outside rush to fight past LT Joe Barksdale to chase down a rolling QB Sam Bradford, dropping him for a 9-yard loss.

22 Jerron McMillian, S, Rookie, Maine

- **2012 Season:** Rookie defender who plays regularly on special teams and also rotates with M.D. Jennings at SS on defense...Has appeared in all seven games and tallied 14 tackles (eight solo), his first career INT and six passes defensed.
- ▶vs. San Francisco 49ers (9/9): Made his NFL debut, appearing on both defense and special teams in the season opener...Finished with one solo tackle on defense.
- ▶vs. Chicago Bears (9/13): Saw his role increase significantly after becoming the No. 1 SS in the nickel defense when veteran DB Charles Woodson moved down into the slot CB...Appeared on 44 plays and finished with three tackles (one solo), two passes defensed and the first INT of his career in the fourth quarter.

- ▶at Seattle Seahawks (9/24): Played extensively as the SS in the team's nickel and dime subpackages, finishing with two solo tackles and a pass defensed...Broke up a third-down pass from QB Russell Wilson intended for WR Ben Obamanu in the first quarter to force a punt...Also had what appeared to be his second INT in as many weeks negated by a roughing-the-passer penalty in the fourth quarter.
- ►vs. New Orleans Saints (9/30): Again saw extended action with the defense employing several DB-heavy personnel groupings to match New Orleans' spread attack...Finished with three tackles (one solo).
- ▶at Indianapolis Colts (10/7): Saw action on 81 plays and finished with an assisted tackle and a pass defensed.
- ▶at Houston Texans (10/14): Appeared on 26 plays on defense and finished with two solo tackles and a pass defensed...Pass defensed came late in the fourth quarter when he had underneath coverage on a pass from QB T.J. Yates intended for WR Keshawn Martin...Leapt to tip the throw and his deflection was secured by CB Casey Hayward for his second INT of the game.
- ►at St. Louis Rams (10/21): Rotated with S M.D. Jennings, appearing on 20 plays and finishing with two tackles (one solo).

54 Dezman Moses, LB, Rookie, Tulane

- **2012 Season:** One of four non-drafted free agent rookies to make the opening-day roster in 2012, following an offseason program and training camp that saw him make the transition from collegiate DE to a stand-up OLB at the pro level...Has appeared primarily on special teams but also in various subpackages on defense...Participated in each of the first seven games, posting five tackles (one solo) and a sack on defense and four on the various coverage units.
- ▶vs. San Francisco 49ers (9/9): Made his NFL debut on special teams and appeared briefly on defense, where he was credited with one assisted tackle.
- ▶vs. Chicago Bears (9/13): Appeared on 18 defensive plays as part of various sub-packages and finished with one assisted tackle... Was also credited with a QB hit and a pressure by the coaching staff.
- ►at Seattle Seahawks (9/24): Appeared in the game on defense and special teams, and tied for the team lead with two coverage tackles, both coming in punt coverage.
- ▶vs. New Orleans Saints (9/30): Played on both defense and special teams, and was credited with one tackle on the coverage units...Tackle came on a controversial fourth-quarter kickoff return by RB Darren Sproles...It appeared Moses jarred the ball loose and recovered the fumble on the play, but the ruling on the field was that the runner was down and the Saints retained possession.
- ▶at Indianapolis Colts (10/7): Saw five plays on defense and finished with an assisted tackle...Also played on special teams but did not record any statistics.
- ▶at Houston Texans (10/14): Appeared on 16 defensive plays, finishing with an assisted tackle...Was also credited with a tackle on the kickoff coverage team
- ►at St. Louis Rams (10/21): Played six snaps on defense, finishing with one solo tackle...Was also credited with his first career sack after running QB Sam Bradford out of bounds after an aborted shotgun snap late in the second quarter...The no-gain play stalled a two-minute drive and forced a FG attempt.

96 Mike Neal, DE, 3rd Year, Purdue

- **2012 Season:** Powerful, athletic defensive end and inside pass rusher who figures prominently up front in the team's sub defenses...Missed the first four regular season games while serving a suspension for violation of the league's performance-enhancing drug policy...Since coming off of the suspension, has appeared in three games thus far, posting five tackles (four solo) and a sack.
- ▶at Indianapolis Colts (10/7): Made his awaited 2012 debut in his home state after going through a week of practice and being activated the day before the game...Flashed the play-making ability that made him a promising prospect when healthy his rookie season, appearing on 32 plays and recording a sack and three QB hits during the game...The sack came

- on a stunt with LB Clay Matthews in the second quarter, when he went around the outside and corraled QB Andrew Luck for a 9-yard loss, moving Indianapolis from Green Bay's 26-yard line back to the 35 where an ultimate 53-yard FG attempt was unsuccessful...Sack was the second of his career and first since Oct. 10, 2010 at Washington.
- ▶at Houston Texans (10/14): Saw action on 28 plays, helping to fill the void in the absence of NT B.J. Raji, who was sidelined with an ankle injury... Finished with three tackles (two solo) and a QB hit.
- ►at St. Louis Rams (10/21): Appeared on nine defensive plays, finishing with a solo tackle...Suffered a knee injury in the first quarter, but later returned to the game after halftime.

87 Jordy Nelson, WR, 5th Year, Kansas State

- **2012 Season:** Fifth-year wideout who remains at the forefront of the team's arsenal in 2012 after posting career highs in every receiving category (catching 68 passes for 1,263 yards and 15 TDs) in 2011...Has played in each of the first seven games with five starts and recorded a team-leading 40 catches for 532 yards (13.3 avg.) and five TDs.
- ▶vs. San Francisco 49ers (9/9): Started and finished with five catches for 64 yards (12.8 avg.)...Was also on the receiving end of a two-point conversion pass from QB Aaron Rodgers in the fourth quarter to pull Green Bay to within eight points at 23-15.
- ▶vs. Chicago Bears (9/13): Led the team with both six catches and 84 yards (14.0 avg.) during the game.
- ►at Seattle Seahawks (9/24): Finished with two catches for 19 yards (9.5 avg.).
- ▶vs. New Orleans Saints (9/30): Rediscovered the chemistry with Rodgers that made the duo so prolific in 2011, leading the team with both his season-high eight catches and 93 yards receiving (11.6 avg), along with his first TD of the young season...TD came in the fourth quarter when he beat a jam from CB Patrick Robinson at the line, catching a slant from Rodgers and fighting his way past both Robinson and CB Corey White to get into the end zone.
- ▶at Indianapolis Colts (10/7): Recorded two catches for 29 yards (14.5 avg.). ▶at Houston Texans (10/14): Had a near-dominant performance in primetime, equaling his career highs with nine catches and three TDs, and posting a game-high 121 yards (13.4 avg.)...Marked his second three-TD outing over the past seven games (also vs. Detroit, 1/1/12), becoming the first NFL player to accomplish the feat since WR Santana Moss in 2005-06 with Washington and the first Packer to do so since WR Sterling Sharpe in 1994...First TD opened the game's scoring on the Packers first drive when he beat CB Johnathan Joseph down the right sideline for a 41-yard score... Scored again on a first-and-10 from the Texans' 21-yard line when he was matched in single coverage against DB Alan Ball, first faking to the outside before turning into the post where he caught a dart from Rodgers just inside the goal line, absorbing a hit from Ball to finish the play...Final TD capped a 16-play, 80-yard drive by the Packers to open the second half... Ran a corner route from the right slot against S Glover Quin, wrestling the ball into his body to give Green Bay a 28-10 lead midway through the third quarter.
- ▶at St. Louis Rams (10/21): Led the team in receiving for the second consecutive week, finishing the game with eight catches for a season-high 122 yards (15.3 avg.) and a TD...Saw his season-long catch come in the first quarter on what was a defensive-offsides free play, when he beat CB Janoris Jenkins on a go-route down the right sideline for 52 yards... Finished the drive two plays later by hauling in a back-shoulder fade from Rodgers for a 3-yard TD, putting the Packers ahead 7-3...Five of his eight catches converted third downs as Rodgers continued to look his way to keep the chains moving during the game.

74 Marshall Newhouse, T, 3rd Year, Texas Christian

- **2012 Season:** Second-year starter who has settled in at LT and opened each of the first seven games at the key position protecting QB Aaron Rodgers' blind side.
- ▶vs. San Francisco 49ers (9/9): Opened the season as a starter for the first time in his career and afforded himself well at LT against a formidable right side of the San Francisco front seven...Matched against the standout LB/

DE tandem of Aldon Smith and Justin Smith for much of the game, helping to limit the duo to four tackles and a sack (that came on a rollout outside the pocket) on 61 offensive plays.

- ▶vs. Chicago Bears (9/13): Started and appeared on all 68 plays at LT...Also saw six snaps as part of the placement protection unit including the team's second-quarter fake FG attempt that resulted in a 27-yard TD pass from P Tim Masthay to TE Tom Crabtree...On the play, went low off the snap and provided obstruction to both DE Julius Peppers and DE Corey Wootton, who were both unable to get to Crabtree as he crossed the formation to catch the shovel pass.
- ▶at Seattle Seahawks (9/24): Overcame what was a rocky start for the offense with a bounce-back effort in the second half...Part of a line that helped produce three scoring drives after halftime and did not allow a sack over the final two quarters.
- ▶vs. New Orleans Saints (9/30): Fared well in protection despite drawing the assignment of talented RDE Will Smith for the majority of the game...Part of a protection unit that did not allow a sack during the game and allowed Rodgers to complete 31-of-41 for 319 yards and four TDs...Offense accounted for 421 total yards and 30 first downs, the most by the Packers since 31 at Detroit on Nov. 12, 1989.
- ▶at Indianapolis Colts (10/7): Part of an uneven performance by the offense that produced three TD drives in the first half, but stagnated after halftime and didn't score again until there was 4:30 remaining in the fourth quarter...Made a good block at the line of scrimmage on OLB Dwight Freeney on RB Alex Green's 41-yard run in the fourth quarter, helping to create the wide lane used by Green to emerge into the second level.
- ▶at Houston Texans (10/14): Part of an offense that turned in its best performance of the season to date, netting 427 total yards and six TD drives against what was the NFL's No. 3-ranked defense entering the game... Helped create consistent time for Rodgers to complete 24-of-37 attempts for 338 yards and a career-high and franchise-record-tying six TD passes, while only being sacked twice by the Texans' formidable pass rush... Yardage total was the most surrendered by Houston since Week 3 of 2011 and a high for the Packers through six games...Drew a critical personal foul penalty against S Danieal Manning in the third quarter following a third down play...Manning was seen punching his facemask at the bottom of a pile and the flag resulted in an automatic first down at the Houston 2-yard line...Green Bay would score a TD two plays later to extend its lead to 28-10 (following PAT).
- ▶at St. Louis Rams (10/21): Spent much of the game matched against emerging DE Robert Quinn...Got off to a rocky start, but ultimately limited Quinn to just one tackle (a 4-yard sack) during the game...Overall, helped allow time for Rodgers to complete 30-of-37 attempts for 342 yards and three TDs, as the offense produced six scoring drives (three TDs, three FGs).

53 Nick Perry, LB, Rookie, Southern California

- **2012 Season:** Physically impressive rookie defender who has made immediate contributions while he continues to adapt to the pro game... Drafted by the Packers with the No. 28 overall selection in the first round and has endeavored to make the difficult transition from collegiate DE to professional OLB...Appeared in the first six games, making five starts and collecting 29 tackles (18 solo) and two sacks before suffering a knee injury at Houston in Week 6 that held him out of the action the following week.
- ▶vs. San Francisco 49ers (9/9): Made his NFL debut as the starter at LOLB, and finished tied for second on the defense with a season-high nine tackles (seven solo).
- ▶vs. Chicago Bears (9/13): Rotated with Erik Walden at LOLB, seeing action on 20 plays, but did not record any statistics.
- ▶at Seattle Seahawks (9/24): Started at LOLB and tallied eight tackles (two solo) and his first career sack...Sack came in the third quarter when he fought past RT Breno Giacomini and chased down QB Russell Wilson for a 19-yard loss...Forced a third-and-32 on a drive that ultimately ended with a punt.
- ►vs. New Orleans Saints (9/30): Started and played as part of a rotation with Walden, netting four tackles (all solo).
- ▶at Indianapolis Colts (10/7): Did not start, but saw his snaps split almost evenly with Walden and finished with seven tackles (four solo) and a sack

on the afternoon...Sack was bittersweet as he came free off the left side and delivered a jarring hit to QB Andrew Luck, knocking the ball loose on what was initially an 8-yard loss...The play was flagged as officials ruled that he led with the crown of his helmet on the hit and a 15-yard unneccessary roughness penalty was enforced, nullifying the fumble and lost vardage.

►at Houston Texans (10/14): Started at LOLB and appeared on 10 plays, making a solo tackle...Suffered a knee injury early in the second quarter and did not return.

►at St. Louis Rams (10/21): Missed the practice week due to the knee injury and was inactive on gameday.

79 Ryan Pickett, DT, 12th Year, Ohio State

2012 Season: Productive, reliable pro who remains a steady contributor in this his 12th season...Has started each of the first seven games up front and leads the team's defensive linemen with 30 tackles (nine solo).

▶vs. San Francisco 49ers (9/9): Started at LDE and finished with two assisted tackles.

▶vs. Chicago Bears (9/13): Started and appeared on 30 plays, finishing with three assisted tackles...Part of a defensive effort that limited the Bears to just 168 total yards during the game, the fewest surrendered by the Packers in the rivalry game since Nov. 30, 1975.

▶at Seattle Seahawks (9/24): Turned in an excellent performance, finishing with 10 tackles (four solo) and helping to spearhead a defense that allowed just 91 yards in the second half and only 238 total yards during the game.

- ▶vs. New Orleans Saints (9/30): Started at LDE and posted three assisted tackles...Suffered a shoulder injury that limited him during the game... Helped limit New Orleans to just 45 rushing yards on 19 carries (2.4 avg.).
- ▶at Indianapolis Colts (10/7): Appeared on 43 plays with the team mostly employing its sub-defenses and recorded five assisted tackles.
- ▶at Houston Texans (10/14): Started at NT in the absence of the injured B.J. Raji (ankle) and appeared on 32 plays, leading a run defense that limited the Texans to just 99 yards on 31 carries (3.2 avg.)...Finished with three tackles (two solo) as part of the effort that held Pro Bowl RB Arian Foster to a career-low (min. 15 attempts) 1.7-yard average on 17 carries (29 yards).
- ►at St. Louis Rams (10/21): Again anchored the defensive line with Raji still sidelined, appearing on 27 plays and finishing with four tackles (three solo) against his original NFL team.

81 Andrew Quarless, TE, 3rd Year, Penn State

- Opens the season on the reserve/physically unable to perform list after missing the entire offseason program and training camp while rehabilitiating a severe knee injury he suffered in Week 13 of 2011.
- Has played in 23 games with five starts in his first two seasons, catching 24 passes for 274 yards (11.4 avg.) and one TD.
- Appeared in 10 contests with two starts in 2011, but saw his season cut short in Week 13 at the N.Y. Giants when he sustained a significant knee injury covering a kickoff in the fourth quarter.
- Made noticeable strides as a blocker in '11, playing regularly as part of two-TE sets and out of the backfield in a FB role. Caught three passes for 36 yards (12.0 avg.) on the season.

90 B.J. Raji, DT, 4th Year, Boston College

2012 Season: One of the top players in the league at his position, he continues to have a significant, if not always statistically glamorous impact up front for the Green Bay defense...Started each of the first five games before suffering an ankle injury at Indianapolis that caused him to miss the Houston contest, snapping a streak of 57 consecutive games played including playoffs (42 starts).

- ▶vs. San Francisco 49ers (9/9): Started and posted two tackles (one solo).
- ▶vs. Chicago Bears (9/13): Led the defensive line by seeing time on 47 plays and finishing with five tackles (two solo, one for loss)...Marked his first five-tackle game since Week 7 of 2011.
- ►at Seattle Seahawks (9/24): Finished with six tackles (two solo), helping to key a run defense that limited standout RB Marshawn Lynch to a 3.9-yard average on 25 carries during the game.
- ▶vs. New Orleans Saints (9/30): Was credited with two tackles (one solo) and

was part of a stingy run defense that limited the Saints to just 45 yards on 19 carries (2.4 avg.).

▶at Indianapolis Colts (10/7): Started and appeared on the first 15 defensive snaps before rolling his ankle while engaged in a block in the second quarter...Did not return to the game following the injury and finished with one solo tackle.

►at Houston Texans (10/14): Missed the practice week with the ankle injury suffered the week prior and was inactive on gameday.

▶at St. Louis Rams (10/21): Inactive.

28 Sean Richardson, S, Rookie, Vanderbilt

2012 Season: One of four non-drafted rookie free agents to make the team's roster out of training camp on the strength of a solid preseason that saw him lead the defense with 16 tackles (12 solo) and a fumble recovery... Suffered a hamstring injury in the final preseason game and was sidelined throughout the early portion of the regular season.

▶vs. San Francisco 49ers (9/9): Listed as a gameday inactive for the season opener.

▶vs. Chicago Bears (9/13) - at Houston Texans (10/14): Inactive.

▶at St. Louis Rams (10/21): Returned to practice during the week and made his NFL debut on special teams against the Rams, but did not record any statistics.

12 Aaron Rodgers, QB, 8th Year, California

2012 Season: Reigning league MVP who appears to be rounding into his exceptional form as the season nears its midpoint...For the season, has completed 183-of-262 attempts for 1,979 yards and 19 TDs against just four INTs...His TD total and 109.6 QB rating rank No. 1 in the NFL and his 183 completions and 68.8 completion percentage rank second...Was named NFC Offensive Player of the Week for his performance in Week 4 vs. New Orleans and again for his Week 6 effort at Houston, when he threw for 338 yards and a career-high and franchise-record-tying six TD passes... Threw his 150th career TD pass in Week 7 at St. Louis, eclipsing Dan Marino's NFL record for fewest INTs (69) at the 150-mark, having thrown just 42 in his eight-year career...His 16 TD passes between Weeks 4-7 set a new record for the most over a four-game span in franchise history...Also has 24 rushing attempts for 125 yards (5.2 avg.).

▶vs. San Francisco 49ers (9/9): Opened the season by completing 30-of-44 attempts for 303 yards and two TDs with one INT...Has now posted 300-yard games in back-to-back season openers and did so against a 49ers defense that allowed just four 300-yard passing games in all of 2011... Marked the 23rd 300-yard outing of his career and the 30th consecutive home game with a TD pass, a franchise record.

▶vs. Chicago Bears (9/13): Completed 22-of-32 attempts for 219 yards and a TD to go along with one INT...Led four scoring drives (three FGs, one TD) and extended his team-record home-game TD pass streak to 31 games.

▶at Seattle Seahawks (9/24): Finished the game 26-of-39 passing for 223 yards...Overcame a difficult first half that saw the pocket regularly collapsed by the Seahawks' front seven to the tune of eight sacks... Rebounded in the second half to complete 13-of-24 for 137 yards with no sacks as he led three scoring drives (two FG, one TD) to give the Packers a 12-7 advantage late in the fourth quarter.

▶vs. New Orleans Saints (9/30): Earned NFC Offensive Player of the Week honors after guiding the offense to its most prolific outing to this point in the young season, a 421-yard output that resulted in four TD drives and a 28-27 win...Completed 31-of-41 for 319 yards and four TD passes for a unit that produced 30 first downs, the most by the Packers since they had 31 at Detroit on Nov. 12, 1989...Threw TD passes to James Jones (2), Jordy Nelson and Greg Jennings, the last one an 11-yard bullet to Nelson on a slant to cap a 7-play, 57-yard drive to put Green Bay ahead for good... Drew a facemask penalty on S Malcolm Jenkins when the defender got his hand inside the QB's helmet on a third-quarter scramble, poking him in the eye...Forced him to miss the following play, a first-and-goal from the Saints' 2-yard line that saw backup QB Graham Harrell fumble a handoff exchange and give possession to New Orleans.

▶at Indianapolis Colts (10/7): Finished what was an up-and-down day having completed 21-of-33 attempts for 243 yards and three TDs with one INT...

Was also the team's leading rusher during the game, carrying five times for 57 yards (11.4 avg.), a regular-season career-high total on the ground... Started the game fast, leading the offense to the first of its three first-half TDs on the second possession of the first quarter...Threw TD passes to both Jones and WR Randall Cobb in the second quarter, staking Green Bay to a 21-3 halftime lead...Opened the second half with an INT to CB Jerraud Powers on a throw that was tipped at the line, the beginning of a challenging two quarters for the offense...Rebounded late in the fourth quarter to hit Jones for another TD, an 8-yarder that gave Green Bay a 27-22 lead with 4:30 remaining...Following a go-ahead scoring drive by the Colts, moved the offense 47 yards in four plays, setting up a game-tying 51-yard FG try by K Mason Crosby.

▶at Houston Texans (10/14): Had one of the most remarkable passing performances of his prolific career, completing 24-of-37 attempts for 338 yards and a career-high six TDs...Even more remarkable was that the effort came on the road in a charged environment against a Houston defense that ranked No. 3 in the NFL in yardage (275.6) and No. 4 in scoring defense (14.6 ppg.) entering the game...TD pass total tied the franchise record set by Matt Flynn in the 2011 season finale vs. Detroit (1/1/12) and he became just the fourth QB in NFL history to throw for 330 yards, six TDs and no INTs in a game, joining Tom Brady, Mark Rypien and Y.A. Tittle...Started the offense fast with TDs on two of the team's first three possessions in the first quarter, getting the Packers out to a 14-0 lead in the first frame... Found Nelson for three TDs during the game, the first of which was a perfectly placed 41-yard deep ball along the right sideline to cap the team's opening drive of the game...Opened the second half with a methodical 16-play, 80-yard TD drive that spanned 6:44 and ended with a 1-yard TD throw to Nelson on a corner route in the end zone and extended the lead to 28-10...Also tossed a pair of TDs to Jones, joined WR Don Hutson (1943) as the only two players in franchise history to score two TDs in three consecutive games...Long play was a third-and-1 rollout on the second play of the fourth quarter when he courageously took a big hit from LB Brooks Reed, but was able to get the throw into the hands of a wide open TE Tom Crabtree, who ran untouched down the sideline for a 48-yard TD.

▶at St. Louis Rams (10/21): Continued the momentum from his spectacular outing the previous week, completing 30-of-37 attempts for 342 yards and three TDs with no INTs...His 81.1 completion percentage was the second highest of his career and set a single-game franchise record among QBs with 35-plus attempts, while the three TDs gave him 16 between Weeks 4-7, also a franchise record over a four-game regular-season stretch... Saw his two longest completions come on a pair of defensive-offsides free plays, beginning with a 52-yard strike to Nelson that set up a TD in the first quarter, and later on a 39-yard TD to Cobb that effectively put the game away late in the fourth...Each of the team's three TD drives spanned 80 yards, highlighted by the 12-play march that took 6:56 off the clock to open the second half...Capped the drive by finding Cobb for a 5-yard TD in the back of the end zone, the 150th scoring throw of his career...With the TD, broke Dan Marino's NFL record for the fewest number of INTs at the 150-TD mark (69-42)...Joined Marino (62) as just the second player in league history to reach the 150-TD mark in 80 or fewer games, doing so in his 76th.

33 Brandon Saine, RB, 2nd Year, Ohio State

2012 Season: Reserve RB and special teams player who appeared in each of the first six games before suffering a significant knee injury in kickoff coverage in the second half at Houston (Oct. 14) that ended his season...Placed on injured reserve, Oct. 15.

►vs. San Francisco 49ers (9/9) - at Indianapolis Colts (10/7): Appeared in each game on special teams, but did not record any statistics.

►at Houston Texans (10/14): Appeared on special teams but suffered a knee injury covering a third-quarter kickoff and did not return.

63 Jeff Saturday, C, 14th Year, North Carolina

2012 Season: Veteran stalwart up front, signed with the Packers as an unrestricted free agent on March 13, 2012, after playing for 13 seasons with the Indianapolis Colts...Quickly acclimated himself to his new team while progressively picking up the scheme after playing his entire career

in a different offense...For his career, has played in 204 games with 195 starts

- ►vs. San Francisco 49ers (9/9): Made his Packers debut in the season opener, as part of a protection unit that allowed QB Aaron Rodgers time to complete 30-of-44 attempts for 303 yards and two TDs.
- ▶vs. Chicago Bears (9/13): Appeared on all 68 offensive plays...Helped block for a ground game that netted 112 yards on 25 running plays (4.5 avg.).
- ▶at Seattle Seahawks (9/24): Helped the offense bounce back from a difficult first half, centering a unit that produced three second-half scoring drives and did not allow a sack over the final two quarters...Also had a key fumble recovery inside the Green Bay 5-yard line late in the fourth quarter after RB Cedric Benson was stripped behind the line of scrimmage.
- ▶vs. New Orleans Saints (9/30): Led an offensive line that helped produce 421 yards of total offense and four TD drives during the game...Allowed Rodgers to complete 31-of-41 for 319 yards and four TD passes, without being sacked...Finished the game with a six-quarter sackless streak for the OL going back to the second half at Seattle...Also helped clear the way for Benson to rush for 84 yards on 18 carries, a healthy 4.7-yard average that provided great balance for the offense.
- ▶at Indianapolis Colts (10/7): Returned to Indianapolis to face the franchise he spent the first 13 years of his NFL career playing for...Helped the offense to a fast start that saw 179 yards and three first-half TD drives.
- ▶at Houston Texans (10/14): Part of a blocking unit that help clear the way for the team's most prolific offensive output to this point in the season... Helped the offense produce 427 yards, the most given up by Houston since Week 3 of 2011, including a 24-of-37, 338-yard, six-TD passing performance by Rodgers....The six TDs were a new career high for the QB and he became just the fourth player in NFL history to throw for 330 yards, six TDs and no INTs in a game.
- ▶at St. Louis Rams (10/21): Part of an OL that allowed Rodgers time to complete 30-of-37 attempts for 342 yards and three TDs, putting together six scoring drives (three TD, three FG) and not allowing a sack after the first quarter...Rodgers' 81.1 completion percentage was the second highest of his career and set a single-game franchise record by a QB with more than 35 attempts.

78 Derek Sherrod, T, 2nd Year, Mississippi State

- Opens the 2012 season on the reserve/physically unable to perform list after missing the entire offseason program and training camp while rehabilitating a broken leg suffered in Week 15 of 2011.
- Appeared in five games as a rookie in 2011, seeing time at tackle with injuries to veteran LT Chad Clifton and second-year RT Bryan Bulaga.
- Saw his most significant action in Week 5 at Atlanta when he played RT for most of the game with Bulaga sidelined and Clifton exiting on the second series.
- Was a first-team All-America selection by CBSSports.com and Rivals. com in 2010 and earned first-team All-SEC honors from the coaches and the media.

37 Sam Shields, CB, 3rd Year, Miami

- **2012 Season:** Maturing defender who has moved into a starting role at RCB in the team's base defense opposite opposite Tramon Williams... Appeared in the first six games with five starts, making 22 tackles (17 solo), an INT and seven passes defensed...Suffered a shin/ankle injury at Houston in Week 6 and did not return to the game.
- ▶vs. San Francisco 49ers (9/9): Appeared on defense and special teams... Finished with one solo tackle on defense, including a key third-down stop of RB Frank Gore after a 1-yard completion on a swing pass to force a punt in the fourth quarter.
- ▶vs. Chicago Bears (9/13): Had another solid performance after reclaiming starting duties at CB on the strength of his outing in the season opener... Opened the game at RCB and appeared on 60 defensive plays, finishing with an assisted tackle and a pass defensed...Played a key role in helping to limit Chicago to just 74 net passing yards and spent much of the game matched against Bears rookie WR Alshon Jeffery, whom he helped hold to just one catch for 7 yards.
- ▶at Seattle Seahawks (9/24): Started at RCB and appeared on all but one

- defensive play (55), finishing with four solo tackles and two passes defensed...One pass defensed came on the game's final drive when he broke up a deep throw along the left sideline from QB Russell Wilson intended for WR Golden Tate.
- ▶vs. New Orleans Saints (9/30): Had an up-and-down day in coverage against the Saints' spread attack, finishing with five tackles (four solo) and a pass defensed...Also was credited with a tackle on special teams.
- ▶at Indianapolis Colts (10/7): Started at RCB and finished with a career-high seven tackles (five solo) and two passes defensed...One of his passes defensed came when he dislodged a throw from QB Andrew Luck to WR Donnie Avery on a third-and-long in the second quarter to force a FG attempt that was ultimately missed...Also made a third-down stop by closing fast on a shallow crossing route by Avery in the first quarter, stopping the WR after a 4-yard gain to force a punt.
- ►at Houston Texans (10/14): Again started at RCB and had a solid day in coverage, finishing with four tackles (three solo) and his first INT of the season...INT came on Houston's first drive of the fourth quarter when he read a comeback route by WR Keshawn Martin and dove to intercept a low throw from QB Matt Schaub...Play marked the seventh INT of his career... Was injured on Houston's next play from scrimmage when in pursuit of a run play, he was inadvertently kicked in the lower leg by a teammate and did not return.
- ▶at St. Louis Rams (10/21): Missed the practice week due to the shin/ankle injury suffered at Houston and was inactive on gameday.

71 Josh Sitton, G, 5th Year, Central Florida

2012 Season: Solid interior blocker who has started 53 of a possible 55 games at RG over the last three-plus seasons.

- ▶vs. San Francisco 49ers (9/9): Started at RG and helped control an active 49ers front in pass protection, allowing QB Aaron Rodgers time to complete 30-of-44 attempts for 303 yards and two TDs.
- ▶vs. Chicago Bears (9/13): Played all 68 offensive snaps...Also had six plays on special teams in placement protection including the fake FG attempt late in the second quarter that resulted in a 27-yard TD pass from P Tim Masthay to TE Tom Crabtree...Teamed with G T.J. Lang to combination-block DT Henry Melton at the snap and finished the play by pinning the defender to the inside, also walling off the wide lane used by Crabtree to race into the end zone for the score.
- ▶at Seattle Seahawks (9/24): Part of a protection unit that recovered from a challenging first half to produce three scoring drives in the second half (two FG, one TD) that staked Green Bay to a 12-7 lead in the fourth quarter...Line allowed Rodgers to complete 13-of-24 for 137 yards without being sacked in the second half.
- ▶vs. New Orleans Saints (9/30): Helped the offense have its best performance in the season's first quarter...Blocked for a unit that generated a 421 yards and four TD drives, allowing Rodgers to complete 31-of-41 for 319 yards without being sacked...The 30 first downs produced by the offense were the most by the Packers since they posted 31 at Detroit on Nov. 12, 1989. ▶at Indianapolis Colts (10/7): Helped extend the unit's streak to eight quarters
- without allowing a sack with a clean first half that included 179 total yards of offense and three TD drives...Made a good block when he released on a first-quarter screen pass to RB Cedric Benson, shoving LB Moise Fokou in the open field on what was an 18-yard gain.
- ▶at Houston Texans (10/14): Helped protect for what was an especially productive day on offense as the team accumulated 427 total yards and produced 42 points against what was the NFL's No. 3-ranked defense entering the game...Was matched regularly against standout Texans DE J.J. Watt, who he fared very well against and was not responsible for either of the defender's two sacks during the game...Part of an OL that allowed Rodgers time to complete 24-of-37 attempts for 338 yards and a career-high six TDs while only being sacked twice during the game...The QB became just the fourth player in NFL history to eclipse the 330-yard mark with six TDs and no INTs.
- ▶at St. Louis Rams (10/21): Contributed to another productive outing for the offense as the unit racked up 402 total yards and six scoring drives (three TD, three FG)...Helped create time for Rodgers to complete 30-of-37 attempts for 342 yards and three TDs, an 81.1 completion percentage that

was the second highest of his career in the regular season.

51 D.J. Smith, LB, 2nd Year, Appalachian State

2012 Season: Young defender who assumed starting duty at the 'Mack' LB position in 2012 following a season-ending injury suffered by Desmond Bishop (hamstring) in the team's exhibition opener at San Diego (Aug. 9)... Had opened each of the first six games and posted career highs with 42 tackles (35 solo), two sacks and four passes defensed before suffering a significant knee injury at Houston (Oct. 14) and was placed on injured reserve, Oct. 17.

- ▶vs. San Francisco 49ers (9/9): Started at LB and finished tied for second on the defense with nine tackles (all solo, a career high in that respect).
- ▶vs. Chicago Bears (9/13): Led the way with 10 tackles (six solo) and notched his first career sack on the first play from scrimmage...On the sack, blitzed through the left side of the offensive line and fought past RB Matt Forté to drop QB Jay Cutler for a 13-yard loss.
- ►at Seattle Seahawks (9/24): Started and appeared on 54 defensive plays, recording six tackles (five solo).
- ▶vs. New Orleans Saints (9/30): Finished with six tackles (four solo) and a career-high three passes defensed...On several plays, drew the difficult coverage assignment of RB Darren Sproles, who he helped limit to five catches for 44 yards and a long reception of 20.
- ▶at Indianapolis Colts (10/7): Posted eight tackles (all solo), a sack and a pass defensed...Sack came in the second quarter when he blitzed from the right edge of the defense and chased down QB Andrew Luck for no gain, his second sack of the season...Pass defensed came when he batted down a Luck pass at the line of scrimmage in the third quarter to force a FG attempt.
- ▶at Houston Texans (10/14): Started the game and appeared on 28 plays making three solo tackles...Suffered a knee injury in the second quarter when LT Duane Brown blocked him from the side toward the end of a play and his leg buckled beneath him...Did not return to the game and was announced as lost for the season the following day.

44 James Starks, RB, 3rd Year, Buffalo

2012 Season: Third-year ball-carrier who suffered a turf toe injury in the preseason opener at San Diego (Aug. 9) and did not practice for the remainder of the summer...Returned to the gameday lineup in Week 6 at Houston following a foot injury to RB Cedric Benson that was suffered the week before.

- ▶vs. San Francisco 49ers (9/9): Inactive (toe).
- ▶vs. Chicago Bears (9/13): Returned to practice on a limited basis late in the week, but remained inactive on gameday.
- ▶at Seattle Seahawks (9/24) at Indianapolis Colts (10/7): Inactive.
- ►at Houston Texans (10/14): Re-entered the picture at RB after Benson suffered a significant injury at Indianapolis in Week 5...Was active on gameday for the first time in 2012 and made his season debut in the second half, carrying five times for 11 yards (2.2 avg.) as the Packers attempted to run out the remaining clock in a lopsided 42-24 victory.
- ▶at St. Louis Rams (10/21): Dressed for the game, but did not play.

82 Ryan Taylor, TE, 2nd Year, North Carolina

2012 Season: A core special teams player and developing contributor on offense, has appeared in every game, predominantly on special teams where he has three coverage tackles...Has also contributed as a blocker on offense, but has yet to register any receiving statistics.

- ▶vs. San Francisco 49ers (9/9): Appeared on both offense and special teams, but did not record any statistics.
- ▶vs. Chicago Bears (9/13): Again played on both offense and special teams, but did not record any statistics.
- ▶at Seattle Seahawks (9/24): Saw 19 snaps on offense, many of which came in the second half as part of multiple-TE formations, including lining up in the backfield alongside TE D.J. Williams in a lead-blocking FB role...Also added first two tackles of the season on special teams.
- ▶vs. New Orleans Saints (9/30): Played extensively on offense with Williams inactive...Also factored on special teams, where he was credited with a tackle after bringing down RB Darren Sproles following a 4-yard punt

return in the first quarter.

- ▶at Indianapolis Colts (10/7): Appeared on both offense and special teams... Had a hand in the team's longest offensive play, a 41-yard run by RB Alex Green in the fourth quarter...Lined up in the backfield as part of an inverted wishbone formation and served as a lead blocker through the line of scrimmage...Threw a good block on LB Jerrell Freeman, allowing Green entry to the second level where he made a pair of defenders miss...Green sprinted all the way to the Indianapolis 8-yard line, where QB Aaron Rodgers would find WR James Jones for a TD on the following play.
- ►at Houston Texans (10/14): Saw 13 plays on offense and also played on special teams but did not record any statistics.
- ▶at St. Louis Rams (10/21): Played on both offense and special teams but did not record any statistics...Was a part of the kickoff team that executed a surprise onside kick in the first quarter, helping to clear out Rams players near the bottom of a pile, allowing LB Jamari Lattimore to secure the ball.

64 Greg Van Roten, G, Rookie, Pennsylvania

2012 Season: Signed by Green Bay on July 25 after going undrafted in the spring and unsigned following a tryout with the San Diego Chargers... Played his way onto the practice squad with a solid training camp and preseason and was signed to the active roster on Oct. 13 after RB Cedric Benson was placed on injured reserve with a foot injury.

- ▶at Houston Texans (10/14): Was signed from the practice squad to the active roster on Saturday, Oct. 13, but was listed as a gameday inactive.
- ▶at St. Louis Rams (10/21): Inactive.

93 Erik Walden, LB, 5th Year, Middle Tennessee State

2012 Season: Enjoyed a strong training camp that saw him appear in all four preseason games and finish with five tackles (four solo) and a teamleading two sacks...Has rotated regularly with first-round draft pick Nick Perry at the LOLB post opposite LB Clay Matthews...Has appeared in six games with two starts and registered 31 tackles (19 solo), 1½ sacks and three passes defensed.

- ▶vs. Chicago Bears (9/13): Made his season debut in Week 2 after serving a one-game suspension the week of the season opener...Was featured prominently in a rotation with Nick Perry at the LOLB position, seeing action on 36 plays and finishing with five tackles (three solo) and a half-sack.
- ▶at Seattle Seahawks (9/24): Appeared on 30 defensive plays, both in a rotation with Perry and also part of various subpackages that featured multiple LBs...Finished with seven tackles (four solo)...Pressured QB Russell Wilson into an errant throw that appeared to be intercepted by S Jerron McMillian in the fourth quarter, but finished the play by tackling Wilson and was called for a controversial roughing-the-passer penalty that instead gave the Seahawks a first down.
- ►vs. New Orleans Saints (9/30): Rotated with Perry throughout the game, finishing with two solo tackles.
- ▶at Indianapolis Colts (10/7): Received his first start of the season at LOLB and split snaps with Perry, finishing with three tackles (two solo) and a career-high three passes defensed...All three of his pass break-ups came on third-down plays...First pass defensed came on a third-down play on the Colts' opening drive of the game to force a punt...Later delivered a crushing hit on WR Nathan Palmer as the ball arrived on a third-and-goal play from the Green Bay 6-yard line to force a FG in the second quarter... Last one came in the fourth quarter when he dropped into a zone in the middle of the field and deflected a pass intended for TE Coby Fleener near the end zone, forcing another FG attempt.
- ▶at Houston Texans (10/14): Came on in relief of an injured Perry (knee) early on and finished the game having appeared on 57 plays, making two assisted tackles...Sniffed out a third-down screen to RB Arian Foster, covering the back until QB Matt Schaub threw the ball away to bring up a punt.
- ▶at St. Louis Rams (10/21): Started at LOLB with Perry sidelined due to a knee injury suffered at Houston and appeared on 59 of 60 defensive plays... Was the defense's game ball recipient after leading the unit with 12 tackles (eight solo) and a sack...Tackle total was the second highest of his career (16 in Week 17 of 2010) and the sack was his first since Week 11 of 2011... Made a tackle for loss early in the second quarter when he dropped WR Chris Givens for a 2-yard loss in the open field on a shallow crossing pat-

tern...Sack came on the Rams' second possession when he fought off RT Barry Richardson and dropped QB Sam Bradford at the line of scrimmage.

84 D.J. Williams, TE, 2nd Year, Arkansas

2012 Season: Showed significant strides throughout the 2012 offseason program and early in training camp where he displayed the skills that made him a dangerous receiving threat in college...Battled back and foot injuries during training camp, but started the first two preseason contests and finished with five catches for 40 yards (8.0 avg.)...Suffered a hamstring injury in practice prior to the Week 6 game at Houston and was inactive... Has appeared in five games during the regular season with one start and has made four catches for 37 yards (9.3 avg.).

- ▶vs. San Francisco 49ers (9/9): Appeared on both offense and special teams, but did not record any statistics.
- ▶vs. Chicago Bears (9/13): Participated on both offense and special teams and made his first reception of the season, a 6-yard catch in the second half
- ▶at Seattle Seahawks (9/24): Finished with one catch for 11 yards, a play that moved Green Bay off of its own 1-yard line on a drive in the first quarter... Appeared on 37 plays during the game, seeing time in various multiple-TE sets and also lining up in the backfield and serving as a lead blocker on various running plays...Also recorded a tackle on special teams.
- ▶vs. New Orleans Saints (9/30): Inactive.
- ▶at Indianapolis Colts (10/7): Returned to action and received his first career start as part of a three-TE formation...Appeared on 22 offensive plays and finished with two catches for 20 yards (10.0 avg.), the first multi-catch outing of his career.
- ►at Houston Texans (10/14): Sustained a hamstring injury in practice the week leading up to the game and was listed as a gameday inactive.
- ►at St. Louis Rams (10/21): Played on both offense and special teams, but did not record any statistics.

38 Tramon Williams, CB, 6th Year, Louisiana Tech

- **2012 Season:** Former non-drafted free agent and practice-squad player who has developed into one of the top players at his position in the league...Appears to have regained the form that made him one of the most formidable cover men in the game in 2010 after suffering a shoulder injury in the 2011 season opener that nagged him throughout the season...Has started each of the first seven games in 2012 and has made 35 tackles (31 solo), two INTs and a team-leading 13 passes defensed.
- ▶vs. San Francisco 49ers (9/9): Started at LCB and finished with four tackles (all solo).
- ▶vs. Chicago Bears (9/13): Delivered an excellent performance against the rival Bears, finishing with four tackles (all solo), two INTs and two passes defensed...Found himself matched against standout WR Brandon Marshall for much of the game and was part of an effort that helped limit him to just two catches for 24 yards (12.0 avg.)...Game marked the second regular-season multi-INT game of his career (also Week 11 of 2011 vs. Tampa Bay)...First INT came late in the first half when he undercut a crossing route intended for WR Earl Bennett, diving to collect QB Jay Cutler's throw and secure the ball...Turnover resulted in a 35-yard Mason Crosby FG before halftime that extended the Green Bay lead to 13-0...Second INT came in the fourth quarter when he leapt to tip a deep Cutler pass intended for Marshall...Tipped the ball to himself before scampering 38 yards down the sideline on the return...The offense wasted little time taking advantage, as QB Aaron Rodgers hit WR Donald Driver for a 26-yard TD on the ensuing play to put the game out of reach at 23-3.
- ▶at Seattle Seahawks (9/24): Appeared on all 56 defensive plays and finished with two tackles (one solo), a key part of a pass defense that allowed just 111 net passing yards and held Seattle WRs to a mere six catches during the game.
- ►vs. New Orleans Saints (9/30): Had a busy day against the Saints' spread attack that attempted 54 passes during the game...Finished with nine tackles (seven solo) and tied for the team lead with three passes defensed. ►at Indianapolis Colts (10/7): Started and appeared on all 96 defensive plays, posting six tackles (all solo, one for loss) and was credited with a career-high five passes defensed by the coaching staff...Passes defensed

were the most by a Packer since Charles Woodson was credited with six at Minnesota on Oct. 23, 2011...Broke up a third-and-1 pass from QB Andrew Luck to WR T.Y. Hilton just before halftime to force a punt...Had what appeared to be his third INT of the season in the third quarter when he dove to snare a pass from Luck intended for Hilton, but replay reviews showed the ball hitting the turf and the play was ruled incomplete...Also had another near-INT go through his hands in the back of the end zone in the fourth quarter...Tackle for loss came when he ran RB Donald Brown out of bounds for a 2-yard loss in the fourth quarter.

- ▶at Houston Texans (10/14): Started against his initial NFL team and finished with six tackles (all solo) and three passes defensed...Helped contain standout WR Andre Johnson, who finished the game with just 75 receiving yards on eight catches (9.4 avg.).
- ▶at St. Louis Rams (10/21): Appeared on all 60 defensive plays and finished with four tackles (three solo), helping to hold the Rams passing game in check for the balance of the afternoon.

98 C.J. Wilson, DE, 3rd Year, East Carolina

2012 Season: Third-year man who has played in 37 of 39 possible games in his two-plus professional seasons...Serves as the starter at RDE in the team's base 3-4 defense, where he continues to anchor steadily against opposing rushing attacks...Suffered a groin injury in the season opener and missed the Week 2 contest vs. Chicago...Has started all six of the games in which he's played and tallied 22 tackles (11 solo), a careerhigh two sacks and a pass defensed.

- ▶vs. San Francisco 49ers (9/9): Started at RDE and posted four tackles (three solo) before departing with a groin injury during the game.
- ▶vs. Chicago Bears (9/13): Was limited during the practice week and missed his first game since the 2010 season opener his rookie year, a streak of 37 straight games.
- ►at Seattle Seahawks (9/24): Posted four tackles (two solo) on 15 defensive snaps.
- ▶vs. New Orleans Saints (9/30): Started at RDE and finished with three tackles (one solo) and his second career sack...Sack came in the fourth quarter when he fought his way past G Ben Grubbs and dropped QB Drew Brees for a 7-yard loss, his first sack since Week 9 of 2010.
- ▶at Indianapolis Colts (10/7): Started at RDE and saw extended action on defense after fellow DL B.J. Raji was lost to an ankle injury in the second quarter...Finished with a season-high five tackles (two solo).
- ▶at Houston Texans (10/14): Continued to play an important role in the absence of Raji, who remained sidelined and was inactive due to the ankle injury suffered the week before...Started and appeared on 34 plays, helping to key a run defense that held Pro Bowl RB Arian Foster to a career-low 1.7-yard rushing average (min. 15 att.) on 17 carries for 29 yards...Also made his career-high second sack of the season on the game's opening play when he bull-rushed RG Antoine Caldwell and dropped QB Matt Schaub for a 2-yard loss.
- ▶at St. Louis Rams (10/21): Finished with three tackles (one solo) and a QB hit.

21 Charles Woodson, DB, 15th Year, Michigan

2012 Season: Veteran team leader and playmaker who was enjoying a transition to playing safety in the team's base defense, while resuming his slot CB role in the various sub-packages...Suffered a broken collarbone at St. Louis in Week 7 that will sideline him for an extended period of time, with a hopeful return late in the season...Had started each of the first seven games at SS and ranked third on the team with 44 tackles (36 solo), 1½ sacks, an INT, a forced fumble and five passes defensed at the time of his injury.

- ▶vs. San Francisco 49ers (9/9): Appeared in his 200th career contest, starting at SS and finishing with three tackles (all solo), 1½ sacks and a forced fumble...Sack total was the second-highest single-game output of his career behind the two sacks he posted vs. Seattle as a member of the Oakland Raiders on Sept. 30, 2001...Forced fumble came when he punched the ball loose from WR Mario Manningham on a tackle near the sideline in the first quarter, but the ball bounced out of bounds.
- ▶vs. Chicago Bears (9/13): Maintained his productivity with a strong performance against the rival Bears...Posted five tackles (four solo) and his

first INT of the season, the 55th of his career, moving him into a tie with Aeneas Williams for 19th all time...INT came on a third-down play in the third quarter when he stepped in front of a QB Jay Cutler throw intended for WR Earl Bennett.

- ▶at Seattle Seahawks (9/24): Part of a pass defense that limited Seattle to just 111 net passing yards, including a mere 42 in the second half... Finished with five tackles (two solo) and two passes defensed.
- ▶vs. New Orleans Saints (9/30): Placed second on the defense with 12 tackles (11 solo) and a pass defensed.
- ▶at Indianapolis Colts (10/7): Appeared on all 96 defensive plays, finishing with 10 tackles (eight solo) and a pass defensed...Broke up a QB Andrew Luck pass intended for WR Reggie Wayne in the fourth quarter...Also came up in run support to make a no-gain stop of RB Vick Ballard in the third quarter.
- ▶at Houston Texans (10/14): Again saw action on all 62 defensive plays, finishing with three tackles (all solo) in an impressive all-around performance by a Packers defense that held the Texans more than 50 yards below their season average of 371.8 yards entering the game...Made significant contributions in run support, helping to hold RB Arian Foster to just 29 yards on 17 carries, a 1.7-yard average that was a career-low (min. 15 att.)...Also held up on the back end where the defense forced three interceptions and a combined rating of 45.4 between the Texans' two QBs.
- ▶at St. Louis Rams (10/21): Finished with six tackles (five solo) and played every defensive snap before suffering a broken collarbone in the fourth quarter when he tackled WR Brandon Gibson after a 5-yard gain...Stayed in for the last play of that series, but did not return for the Rams' final drive of the game...Injury was similar to the one he suffered in the first half of Super Bowl XLV and will likely sideline him for the third quarter of the regular season.

99 Jerel Worthy, DE, Rookie, MIchigan State

- **2012 Season:** Explosive, powerful big man whom the Packers traded up to select in the second round of the 2012 NFL Draft...Has made strides throughout the early portion of the season and has seen extended playing as the season's progressed...Has appeared in all seven games with two starts and made 16 tackles (nine solo) and two sacks.
- ►vs. San Francisco 49ers (9/9): Made his NFL debut in the season opener, appearing on both defense and on special teams, but did not record any statistics.
- ▶vs. Chicago Bears (9/13): Made his first career start at RDE in place of the injured C.J. Wilson (groin), and appeared on 37 defensive plays, making five tackles (three solo) and collecting his first career sack...Sack came on Chicago's final drive of the game when he threw QB Jay Cutler for a 4-yard loss...Also participated on special teams where he had a hand in one of the game's most memorable plays as part of the placement protection unit.... Lined up to the left side of the formation on what was a fake FG attempt late in the second quarter...At the snap, threw a block on S Craig Steltz while P Tim Masthay shoveled a pass to TE Tom Crabtree, who took it 27 yards for a TD to give Green Bay a 10-0 lead.
- ►at Seattle Seahawks (9/24): Played on 29 defensive plays and recorded an assisted tackle.
- ▶vs. New Orleans Saints (9/30): Rotated on defense and registered two solo tackles.
- ▶at Indianapolis Colts (10/7): Played extensively on defense following the departure of fellow DL B.J. Raji, who exited in the second quarter with an ankle injury and did not return...Appeared on 54 plays and finished with one solo tackle and two pressures.
- ▶at Houston Texans (10/14): Got the start at LDE in the absence of Raji, who remained sidelined and was listed as an inactive due to the ankle injury suffered the week before...Led the defensive line by appearing on 55 plays and had arguably his best performance to this point in the season...Finished with five tackles (three solo), two QB hits and a sack...The sack came on a third down on the Texans' second drive of the first quarter...Used an inside rush to beat G Antoine Caldwell into the pocket and dropped QB Matt Schaub for a 10-yard loss...Also showed up against the run where he was part of a unit that held RB Arian Foster to a career-low 1.7-yard average (min. 15 att.) during the game.

►at St. Louis Rams (10/21): Led the defensive line by playing 48 snaps and finished with an assisted tackle.

58 Frank Zombo, LB, 3rd Year, Central Michigan

- Opens the 2012 season on the reserve/physically unable to perform list after missing the entire offseason program and training camp with a hamstring injury suffered in the spring.
- Battled an array of injuries that shelved him for much of 2011, including a fractured shoulder blade in the preseason and later hamstring and knee injuries that limited him to just five games.
- Finished No. 6 on the team with 67 tackles (45 solo) after starting eight games in 2010. Also posted four sacks, good for No. 4 on the team and his 67 tackles were the most by a Green Bay rookie since LB A.J. Hawk led the team in the category in 2006 (155).