


PACKERS WEEKLY MEDIA INFORMATION PACKET

GREEN BAY PACKERS VS DETROIT LIONS SUNDAY, NOVEMBER 18, 2012 @ NOON CST - FORD FIELD



VOL. XIV; NO. 18

GREEN BAY, NOV. 13, 2012

WEEK 11

GREEN BAY (6-3) AT DETROIT (4-5) Sunday, Nov. 18 ● Ford Field ● Noon CST

PACKERS HEAD TO DETROIT FOR DIVISIONAL TILT

For the first time since a Week 2 contest vs. Chicago, the Packers will play a game against an NFC North foe when they travel to Detroit this Sunday to take on the Lions at Ford Field, the second straight year the clubs have met in Detroit in November.

- ► This is the latest in a season that the Packers' second divisional game has ever arrived (since 1967).
- ▶ Coming off of their Week 10 bye, the Packers will be looking to extend their winning streak to five games. Green Bay is the only team in the league to come out of its bye on a winning streak of four games or more each of the last two seasons (seven-game streak going into bye in 2011).
- ► The Packers have won eight straight NFC North games dating back to 2010, which matches the franchise record (see page 2 for more).
- No other NFL teams have played every year since 1932, when the Packers and the Lions, then known as the Portsmouth (Ohio) Spartans, began their yearly home-and-home series.
- ▶ The rivalry actually kicked off in 1930 at City Stadium in Green Bay, a 47-13 Packers win. Some two seasons later, the clubs began a yearly series. This Sunday marks meeting No. 166 in the all-time series.
- Now rivals in the NFC North, the Packers own a 91-65-7 (.583) advantage over the Lions in the regular season and have won both playoff games.
- ► Green Bay has an 11-1 mark (.917) against the Lions under Head Coach Mike McCarthy. Overall, the Packers have won 20 of the last 23 (.870) in the series.
- ► The Packers have a 5-1 record at Ford Field under McCarthy and have outscored the Lions, 180-109, in those games at Detroit. Green Bay is 7-3 all-time at Ford Field.
- ▶ Including playoffs, Green Bay is 12-3 (.800) away from Lambeau Field over its last 15 games. The Packers have won nine of their last 12 (.750) regular-season road contests.
- ► The Packers have won 23 of their last 27 regular-season games overall (.852), the **best record in the league** over that span.

OUT OF THE BYE

The Packers had their bye this past weekend, the second time in three seasons (2010) that the open date for Green Bay arrived in Week 10.

- Sunday marks the third straight season that the Packers have come out of their bye with a contest away from Lambeau Field. Last season, Green Bay traveled to San Diego and in 2010, the Packers visited Minnesota following their open week.
- ► In games immediately following its bye week, Green Bay has won 12 of its last 16 (.750). Under McCarthy, the Packers are 5-1 (.833).
- ► Green Bay won its first game after the bye each of the last three seasons, outscoring its opponents 102-41 in those games. That included a 26-0 win vs. Detroit in 2009 and a 31-3 victory at Minnesota in 2010.
- ► Since McCarthy took over in 2006, Green Bay has a 38-20 overall record (.655) after the bye. Since 2009, the Packers are 21-7 (.750) after the bye.

WITH THE CALL

FOX Sports, now in its 19th season as an NFL network television partner, will broadcast the game to a regional audience.

- ► Play-by-play man Joe Buck and color analyst Troy Aikman will have the call from the broadcast booth with Pam Oliver reporting from the sidelines.
- ▶ Milwaukee's WTMJ (620 AM), airing Green Bay games since 1929, heads up the 53-station Packers Radio Network, with Wayne Larrivee (play-by-play) and two-time Packers Pro Bowler Larry McCarren (color) calling the action. The duo enters its 14th season of broadcasts together across the Packers Radio Network, which covers 44 markets in six states.
- ▶ Dial Global Sports radio will air the game across the country. Kevin Kugler (play-by-play) and Mark Malone (analyst) will call the action and Scott Graham hosts the pregame and halftime shows.
- ► The broadcast is also available on Sirius Satellite Radio (Channel 117) as part of the network's NFL Sunday Drive.
- ▶ DIRECTV subscribers can watch the game in HD on Channel 706.

REGULAR SEASON

Date	Opponent	Time (CT)	<u> </u>
Sun., Sept. 9	SAN FRANCISCO 49ERS	L, 22-30	(70,523)
Thu., Sept. 13	CHICAGO BEARS (Gold Pkg.)	W, 23-10	(70,543)
Mon., Sept. 24	at Seattle Seahawks	L, 12-14	(68,218)
Sun., Sept. 30	NEW ORLEANS SAINTS	W, 28-27	(70,571)
Sun., Oct. 7	at Indianapolis Colts	L, 27-30	(67,020)
Sun., Oct. 14	at Houston Texans	W, 42-24	(71,702)
Sun., Oct. 21	at St. Louis Rams	W, 30-20	(64,359)
Sun., Oct. 28	JACKSONVILLE JAGUARS	W, 24-15	(70,464)
Sun., Nov. 4	ARIZONA CARDINALS (Gold Pkg.)	W, 31-17	(70,504)
Sun., Nov. 11	Open Date		
Sun., Nov. 18	at Detroit Lions	12 p.m.	FOX
Sun., Nov. 25	at New York Giants	7:20 p.m.	NBC
Sun., Dec. 2	MINNESOTA VIKINGS	*12 p.m.	FOX
Sun., Dec. 9	DETROIT LIONS	. *7:20 p.m.	NBC
Sun., Dec. 16	at Chicago Bears	*12 p.m.	FOX
Sun., Dec. 23	TENNESSEE TITANS	*12 p.m.	CBS
Sun., Dec. 30	at Minnesota Vikings	*12 p.m.	FOX

NFL POSTSEASON

*—Start time and broadcast may shift due to NFL flexible scheduling

Jan. 5-6	AFC and NFC Wild Card Playoffs
Jan. 12-13	AFC and NFC Divisional Playoffs
Jan. 20	AFC and NFC Championship Games
Jan. 27	. AFC-NFC Pro Bowl at Aloha Stadium, Honolulu
Feb. 3 Super Bowl XL\	/II, Mercedes-Benz Superdome, New Orleans, La.







INSIDE MEN

Sunday's game will be Green Bay's fourth of five indoor games this season, an environment the Packers have had success in during Head Coach **Mike McCarthy's** tenure.

- ► Since McCarthy took over in 2006, the Packers are 17-7 (.708) in dome games (including playoffs). That ranks **No. 3 in the NFL** among teams with eight or more road/neutral dome games behind only the N.Y. Jets (6-2, .750) and the N.Y. Giants (11-4, .733).
- ► McCarthy won his first six dome games as head coach before the Packers fell just short at Minnesota in a 28-27 loss on Nov. 9, 2008.
- ▶In 19 of the 24 dome contests, the Packers have posted at least 345 yards of total offense (15-4 record in those games).
- ► A look at some of Green Bay's offensive averages indoors compared to outdoors since 2006 (including playoffs):

	<u>Outdoors</u>	<u>Indoors</u>
Points	26.0	30.7
Total Net Yards	362.0	383.6
Net Passing Yards	251.1	298.4

- ▶QB **Aaron Rodgers** has a 117.0 passer rating in 19 career starts in domes (including postseason), with 5,691 passing yards, 47 TDs and just seven INTs on 434-of-602 passing (68.7 percent). His career 117.0 rating indoors ranks **No. 1 in NFL history** (min. 200 attempts).
- ▶Rodgers has posted a passer rating of 110 or better in 15 of his 19 career dome starts. He has eclipsed the 300-yard passing mark in 13 of 19 games and has thrown three or more TD passes in 10 of them.
- ►In his last eight dome starts (including playoffs), Rodgers has thrown for 2,623 yards and 25 TDs with just one interception on 201-of-283 passing (71.0 percent) for a 127.9 passer rating. He posted a 100-plus passer rating in all eight of those games, with seven 300-yard games and three-plus TD passes in six of them.
- ► A look at where some of Rodgers' statistics indoors since 2008 rank among active QBs in the NFL (including playoffs, min. 200 attempts):

<u>Player</u>	Passer Rating
1. Aaron Rodgers, GB	117.0
2. Drew Brees, NO	106.6
3. Tony Romo, DAL	101.8
<u>Player</u>	Yards/Attempt
1. Aaron Rodgers, GB	9.00
2. Drew Brees, NO	8.18
3. Ben Roethlisberger, PIT	8.17
<u>Player</u>	TD/INT Ratio
1. Aaron Rodgers, GB	6.71 (47/7)
2. Jay Cutler, DEN/CHI	4.00 (16/4)
3. Michael Vick, PHI	3.25 (13/4)
<u>Player</u>	Completion Pct.
1. Aaron Rodgers, GB	68.7
2. Drew Brees, NO	68.6
3. Tony Romo, DAL	66.7

▶The Packers' defense has done its part as well, posting 51 takeaways (2.1 per game) and nine defensive touchdowns in the 24 dome games since '06, including **nine contests with at least three takeaways**. That has contributed to Green Bay's **plus-23 turnover ratio** indoors since 2006.

FEWER FLAGS ON THE FIELD

After setting franchise records for fewest penalties and fewest penalty yards in 2011, Green Bay got off to a slow start in that area with 40 penalties for 390 yards in the first five games this season (fourth-most penalties and the most penalty yards in the league through Week 5).

- ▶But during their current four-game winning streak, the Packers have shown significant improvement in the area of penalties. Since Week 6, Green Bay has been penalized just 13 times for 119 yards, an average of 3.3 penalties and 29.8 penalty yards per game.
- ►A look at where the Packers rank in penalties and penalty yards since Week 6 this season:

<u>Team</u>	Penalties (Since Week 6)
1. Green Bay	13
2. Atlanta	16
3. N.Y. Giants	18

<u>Team</u>	Penalty Yards (Since Week 6)
1. Green Bay	119
2. Atlanta	133
3. San Diego	138

- ▶In 2011, the Packers tied Indianapolis for the fewest penalties in the league with 76, and Green Bay's 591 penalty yards were the second fewest in the NFL behind only the Colts' 549.
- ►Both totals for Green Bay set 16-game franchise records, topping the previous bests of 78 penalties (2010) and 604 penalty yards (1995).
- ▶ A glance at where the Packers rank in both categories since 2010:

<u>Team</u>	Penalties (Since 2010)
1. Atlanta	183
2. Green Bay	207
3. Miami	208

<u>Team</u>	Penalty Yards (Since 2010)
1. Atlanta	1,627
2. Green Bay	1,717
Indianapolis	1,787

STAT OF THE WEEK

- ►The Packers enter Sunday's contest at Detroit on an eight-game winning streak in NFC North games.
- ► Green Bay has **tied the franchise record** (since the league went to a divisional format in 1967), matching eight-game divisional winning streaks in 1996-97 and 2001-02.
- ►The Packers' eight-game winning streak is the second-longest current divisional winning streak in the league behind only Baltimore's 11-game streak against AFC North foes.
- ► Green Bay posted a perfect 6-0 mark in divisional games in 2011, the first time the Packers went undefeated in their division since 1967.
- ►The Packers became the first team to sweep the NFC North/Central since the 1987 Chicago Bears (7-0).
- ▶Green Bay has outscored its opponents 245-141 in the eight-game divisional winning streak and has a combined plus-10 turnover differential in those contests.
- ► Including this Sunday's game at Detroit, five of the Packers' final seven games will be against NFC North foes.

THE DOPE SHEET

THE DOPE ON THIS WEEK'S OPPONENT:

Packers vs. Lions:

All-time, regular season: 91-65-7

All-time, postseason: 2-0 All-time, in Detroit: 37-40-3 (7-3 at Ford Field)

Streaks: The Packers have won 12 of the last 13 meetings.

Last meeting, regular season:

Jan. 1, 2012, at Lambeau Field, Packers won, 45-41.

Last meeting, regular season, in Detroit:Nov. 24, 2011, at Ford Field, Packers won, 27-15.

COACHES CAPSULES

Mike McCarthy: 74-39-0, .655, (incl. 5-3 postseason); 7th NFL season **Jim Schwartz:** 22-36-0, .379, (incl. 0-1 postseason); 5th NFL season

Head to Head: McCarthy 5-1

vs. Opponent: McCarthy 11-1 vs. Lions; Schwartz 1-5 vs. Packers

MIKE McCARTHY...Is in seventh year as the Packers' 14th head coach.

- ▶ Joined Vince Lombardi and Mike Holmgren as the only coaches to guide the Packers to a Super Bowl title with a win over Pittsburgh in Super Bowl XLV.
- ► Has led the Packers to playoff appearances in four of his six seasons as the helm, and the team's four postseason berths over the past five seasons are the most by an NFC team.
- ► His .655 winning percentage (including playoffs) ranks No. 4 among active NFL coaches (min. 50 games).
- ➤ One of only two coaches, along with New Orleans' Sean Payton, to have his offense ranked in the top 10 in total yardage each season from 2006-11.
- ► Was named Packers head coach on Jan. 12, 2006, his first head-coaching job after 13 years as an NFL assistant.
- ▶ Became the first Packers coach since Lombardi to lead the team to a championship game in his second season (2007).

JIM SCHWARTZ...Is in fourth year as the Lions' 25th head coach.

- ▶In 2011, guided the Lions to their first playoff appearance since 1999.
- ► Before coming to Detroit, spent 10 years with the Tennessee Titans, including the last eight as defensive coordinator.
- ▶ Broke into the NFL as a college and pro scout for the Cleveland Browns from 1993-95 before becoming a defensive assistant coach for the Ravens after the franchise moved to Baltimore.
- ► Coached as a graduate assistant and then position coach at four different colleges (Maryland, Minnesota, North Carolina Central, Colgate) after a playing career as a LB at Georgetown University.

THE PACKERS-LIONS SERIES

- ► No other NFL teams have played every year since 1932, when the Packers first met the Lions, then known as the Portsmouth (Ohio) Spartans. Including a pair of playoff clashes in the early 1990s, this week marks Game No. 166 in the all-time series.
- ► Green Bay has scored more points (3,458 in the regular season) against the Lions than any other franchise.
- ▶The Packers have won 21 straight games over Detroit in Wisconsin, including a '94 playoff game. The streak spans eight Lions head coaches: Wayne Fontes (1992-96), Bobby Ross (1997-99), Gary Moeller (2000), Marty Mornhinweg (2001-02), Steve Mariucci (2003-04), Dick Jauron (2005), Rod Marinelli (2006-08) and Schwartz (2009-10).
- ►The 20 straight regular-season wins in Wisconsin ranks No. 1 among active NFL streaks at one team's home field.

NOTABLE CONNECTIONS

Packers WR Greg Jennings (Kalamazoo/Western Michigan), G/T T.J. Lang (Birmingham/Eastern Michigan) and LB Frank Zombo (Sterling Heights/ Central Michigan) are Michigan natives and played collegiately in the state... LB Brad Jones is a native of East Lansing, Mich. ... Packers DE Jerel Worthy played at Michigan State...Packers head coach Mike McCarthy was Kansas City's QBs coach when Detroit defensive coordinator Gunther Cunningham held the same position with the Chiefs for four seasons (1995-98)... Cunningham was on the staff of the Hamilton Tiger-Cats (CFL) in 1981 when Packers offensive coordinator Tom Clements played QB for Hamilton and he was also on the Raiders staff when Packers assistant head coach/ inside LBs Winston Moss played for them...Lions CB Pat Lee was a secondround pick by the Packers in 2008 and played four seasons (2008-11) in Green Bay...Lions asst. LBs coach Bradford Banta played for the Bills in 2004 when Clements was Buffalo's offensive coordinator...Packers WR coach Edgar Bennett and Lions GM Martin Mayhew were teammates for one season at Florida State...Lions offensive line coach George Yarno finished his playing career with the Packers in 1990 but did not appear in any regular-season games...Lions DT Corey Williams was a Packers' sixth-round draft choice in 2004 and played four seasons in Green Bay (2004-07)...Lions LB DeAndre Levy played collegiately at Wisconsin and attended Milwaukee Vincent High...Packers defensive line coach Mike Trgovac was a three-year starter (1978-80) at middle guard on the defensive line for the University of Michigan, where he played in three Rose Bowls...Trgovac also began his coaching career at Michigan as a graduate assistant from 1984-85...Trgovac and Panthers special teams coach Danny Crossman coached on the staff in Carolina together...Crossman and Packers running backs coach Alex Van Pelt were teammates at the University of Pittsburgh in 1989; McCarthy was a volunteer assistant at Pitt that season...Packers secondary-safeties coach Darren Perry and Lions RB coach Sam Gash were teammates at Penn State...Gash and Van Pelt were teammates with the Buffalo Bills... Packers special teams coordinator Shawn Slocum coached on the staff at Texas A&M when Lions LS Don Muhlbach played for the Aggies...Packers offensive assistant/special teams John Rushing was a teammate of Lions K Jason Hanson at Washington State...Lions T Jeff Backus and Packers CB Charles Woodson were teammates on Michigan's 1997 national championship team...Jennings and Lions TE Tony Scheffler were teammates at Western Michigan and were both drafted in the second round in 2006... Jennings and Lions S Louis Delmas played together for one season (2005) at Western Michigan...Packers G Josh Sitton blocked for Lions RB Kevin Smith at Central Florida...Other college teammates include Packers LB A.J. Hawk and Lions WR Brian Robiskie and G Rob Sims (Ohio State), Packers DE Mike Daniels and Lions T Riley Reiff and CB Amari Spievey (Iowa), Packers DT B.J. Raji and LB Robert Francois and Lions T Gosder Cherilus (Boston College), Packers DE Mike Neal and Lions DE Cliff Avril (Purdue), Packers LS Brett Goode and Lions CB Chris Houston (Arkansas), Packers LB Clay Matthews and Lions DE Lawrence Jackson (Southern Cal), Packers CB Davon House and Lions CB Jonté Green (New Mexico State), Packers LB Terrell Manning and Lions DE Willie Young (North Carolina State), and Packers CB Sam Shields and Lions T Jason Fox (Miami).

LAST MEETING, IN DETROIT

Nov. 24. 2011. at Ford Field: Packers won. 27-15.

- ▶In a Thanksgiving Day matchup, the Packers got the victory to give them their first 11-0 start in franchise history. The 11th consecutive victory (what would eventually be 13 straight wins) set a single-season franchise record, topping the 10-game winning streaks in 1929 and 1962.
- ► QB Aaron Rodgers threw for 307 yards and two TDs on 22-of-33 passing, highlighted by a 65-yard scoring strike to WR James Jones in the third quarter that gave Green Bay a 21-0 lead.
- ►WR Greg Jennings led the offense with 74 yards receiving on five catches (14.8 avg.), including a 3-yard TD catch to start Green Bay's scoring.
- ►Green Bay's defense registered three interceptions, with LBs Robert Francois and Clay Matthews and CB Charles Woodson all picking off Lions QB Matthew Stafford on the afternoon.



PACKERS AT LIONS - WEEK 11

SACKING PACK

Through Week 10, the Packers rank among the league leaders in sacks and sack yardage:

<u>Team</u>	Sacks (2012)
1. Denver	31
2t. Green Bay, Seattle	28
4t. Arizona, Cincinnati	27

<u>Team</u>	Sack Yardage (2012)
1. Denver	207
2. Green Bay	202
3. Carolina	187

- ▶The Packers' 28 sacks are tied for the most by the team through nine games since 2002. Green Bay also had 28 sacks through the first nine contests in 2010.
- ► Green Bay is on pace to challenge the franchise record (since 1963) for sacks. The top season came in 2001, when the Packers registered 52 sacks as a team.
- ▶ Of Green Bay's 28 sacks, 10 have come on first down (tied for No. 2 in the NFL) and 12 have come on second down (No. 1 in the league).
- ▶The Packers have had 13 different players register at least one sack this season, including rookies **Nick Perry** (two sacks), **Jerel Worthy** (two), **Mike Daniels** (two) and **Dezman Moses** (one). That ranks **No. 2 in the NFL** this season behind only Cleveland (14 players).
- ► Since 2010, the Packers have registered 104 sacks as a team, which is **tied for No. 4 in the league** over that span.

STANDING TALL

Another area that the Packers have shown significant improvement in since the start of the season is run defense, with the team currently checking in at tied for No. 10 in the league (98.3 ypg) in the category.

- ►After allowing 407 yards on the ground in the opening three games (135.7 ypg, No. 26 in the league), Green Bay has given up just 478 yards rushing over its last six contests, an average of 79.7 yards per game.
- ► A look at where the Packers rank in the NFL in rushing defense and yards allowed per carry since Week 4:

<u>Team</u>	Rushing Yards/Game (Since Week 4)
1. Green Bay	79.7
2. San Diego	90.7
3. Pittsburgh	91.3

<u>Team</u>	Opp. Yards/Carry (Since Week 4)
1. Green Bay	3.5
2. San Diego	3.6
3. Denver	3.7

- ► Since 2009, Green Bay ranks No. 9 in the NFL in run defense with an average of 102.5 yards allowed on the ground per game.
- ► Green Bay has held its opposition to less than 100 yards rushing in more than half of its games since 2009 (29 of 57, 50.9 percent).
- ► The Packers have a 24-5 record (.828) in those games that they gave up less than 100 yards on the ground over that span.

PUT IN ON THE BOARD

After posting 57 points in the first three games, an average of 19.0 points per contest, the Packers have come on strong of late in that area.

►In its last six games, Green Bay has scored 182 points, a 30.3-point average that ranks **No. 4 in the league** over that span:

<u>Team</u>	Points Per Game (Since Week 4)
1. New England	36.2
2. Tampa Bay	33.3
3. Denver	32.3
4. Green Bay	30.3
5. Chicago	28.0

▶Through Week 3, the Packers were tied for No. 26 in the league with their average of 19.0 points per game. Green Bay has moved back into the top 10 of the league rankings with its scoring average of 26.6 points per game this season:

<u>Team</u>	Points Per Game (2012)
1. New England	33.2
2. Denver	30.1
3. Tampa Bay	28.9
4. Baltimore	28.2
5. Houston	27.8
6. New Orleans	27.7
7. Atlanta	27.4
8. Chicago	26.9
9. N.Y. Giants	26.7
10. Green Bay	26.6

AWAY FROM LAMBEAU

This Sunday's game at Detroit is the first of back-to-back road games for the Packers. Green Bay enters this weekend's contest having won nine of its last 12 regular-season games away from Lambeau Field.


► A look at the top road records in the league since 2011:

<u>Team</u> 1t. Green Bay	W-L Record 9-3	<u>Pct.</u> .750
1t. Houston	9-3	.750
1t. San Francisco	9-3	.750
4. New England	9-4	.692
5t. Atlanta, Denver, N.Y. Gia	nts 8-5	.615

▶The top road marks in the league since the start of the 2010 postseason:

<u>Team</u> 1. Green Bay	W-L Record 12-3	<u>Pct.</u> .800
2. San Francisco	9-3	.750
3t. Houston	9-4	.692
3t. New England	9-4	.692
5. N.Y. Giants	10-5	.667

►The Packers posted a league-best 7-1 road record in 2011, with the seven road victories setting a single-season franchise record.



PACKERS AT LIONS - WEEK 11

SUCCESS AGAINST FAMILIAR FOES

Green Bay went 6-0 in NFC North games in 2011, the first time that the Packers had posted an undefeated record in their division since the NFL went to a divisional format in 1967. Green Bay became the first team to sweep the NFC North/Central since the 1987 Chicago Bears (7-0).

► The Packers have a 28-9 (.757) regular-season record against NFC North opponents under Head Coach **Mike McCarthy**, a divisional record that ranks **No. 2 in the NFL** since 2006:

<u>Team</u>	W-L Record	Pct.
1. New England	31-8	.795
2. Green Bay	28-9	.757
3. San Diego	29-11	.725
4. Pittsburgh	26-11	.703
5t. Baltimore, Indianapolis	26-13	.667

► Green Bay has won 12 of 18 NFC North games away from Lambeau Field under McCarthy, which is the No. 6 road divisonal mark in the league since 2006:

<u>Team</u>	W-L Record	Pct.
1. Philadelphia	14-4	.778
2. San Diego	15-5	.750
3. New England	14-5	.737
4. N.Y. Giants	14-6	.700
5. Pittsburgh	13-6	.684
6. Green Bay	12-6	.667

►The Packers have won 16 of 19 NFC North games at home under McCarthy, the No. 2 home divisional mark in the league over that span:

<u>Team</u> 1. New England	<u>W-L Record</u> 17-3	<u>Pct.</u> .850
2. Green Bay	16-3	.842
Indianapolis	15-4	.789

►With its current eight-game winning streak in NFC North games, Green Bay has **matched the franchise record** for the longest divisional winning streak. A look at the longest winning streaks in franchise annals by the Packers since the league went to a divisional format in 1967:

<u>Seasons</u>	Divisional Winning Streak	
1t. 2010-current	8	
1t. 1996-97	8	
1t. 2001-02	8	
4. 1997-98	7	

- ► The Packers have posted a winning record in their division every season under McCarthy. Green Bay and New England were the **only teams in the league** to accomplish that feat each season from 2006-11.
- ►The Week 2 contest vs. Chicago was Green Bay's only NFC North game until Week 11 at Detroit. The Packers close their season with five divisional contests in the final seven weeks.

ROLLING ON THE ROAD

Since taking over as the starter in 2008, QB **Aaron Rodgers** has been one of the most effective signal-callers in the league away from home.

► A look at where Rodgers ranks in several categories on the road since '08:

<u>Quarterback</u>	Passer Rating
1. Aaron Rodgers, GB	102.0
2. Tom Brady, NE	101.2
3. Peyton Manning, IND/DEN	98.5

Quarterback	Passing TDs
1. Aaron Rodgers, GB	71
2. Drew Brees, NO	68
3. Philip Rivers, SD	65

<u>Quarterback</u>	Passing Yards
1. Drew Brees, NO	10,837
2. Philip Rivers, SD	10,225
3. Aaron Rodgers, GB	9,544

► A look at where Rodgers' career rating (min. 700 attempts) on the road ranks in NFL history:

<u>Quarterback</u>	Career Passer Rating
1. Aaron Rodgers, GB	101.2
2. Tom Brady, NE	96.6
3. Tony Romo, DAL	96.0

► In his last 15 regular-season starts away from Lambeau Field, Rodgers has completed 340 of 499 passes (68.1 percent) for 4,323 yards and 38 TDs with just four INTs for a **117.0 passer rating**. Rodgers has posted a 100-plus passer rating in **12 of those 15 games**.

SUPER SIX

After getting off to a slower start this season by his standards (87.0 rating in the first three games), QB **Aaron Rodgers** has put together a torrid six-game stretch, completing 141 of 212 passes (66.5 percent) for 1,638 yards and 22 TDs with just three INTs for a 118.4 passer rating.

►A look at where Rodgers' numbers stack up in the league since Week 4:

Quarterback	Passer Rating
1. Peyton Manning, DEN	119.9
2. Aaron Rodgers, GB	118.4
3. Josh Freeman, TB	109.3

<u>Quarterback</u>	Passing TDs
1. Aaron Rodgers, GB	22
2. Drew Brees, NO	18
3. Peyton Manning, DEN	16

- ► Rodgers' 22 TD passes over the past six games set a franchise record for the most TD throws over a six-game span in a single season, topping the mark of 20 by Rodgers (twice in 2011) and Brett Favre (1996).
- ► Rodgers' TD/INT ratio of 7.33 (22/3) since Week 4 ranks **No. 1 in the NFL**, ahead of Patriots QB Tom Brady and Buccaneers QB Josh Freeman (7.00, 14/2).



RED HOT INSIDE THE RED ZONE

The Packers are once again having a productive season in the red zone, converting 19 of 28 opportunities in 2012.

► Green Bay's 67.9 conversion percentage inside the 20 ranks No. 3 in the NFL through Week 10:

<u>Team</u>	Red-Zone TD Efficiency
1. New Orleans	71.4 (20-28)
2. Denver	68.8 (22-32)
3. Green Bay	67.9 (19-28)
4. Tampa Bay	66.7 (18-27)
5. Baltimore	65.5 (19-29)

- ► The Packers will be put to the test this Sunday by a Detroit defense that is tied for No. 2 in the NFL in red-zone defense (38.1 percent).
- ► Over their past six games, the Packers have scored touchdowns on 15 of 21 red-zone opportunities (71.4 percent).
- ▶ Dating back even further, Green Bay has a 69.7 touchdown percentage in the red zone (46 of 66) over its past 18 regular-season games.
- ► A look at the top red-zone percentages in the league since Week 9 of last season:

<u>Team</u>	Red-Zone TD Efficiency
1. Green Bay	69.7 (46-66)
2. Tampa Bay	66.7 (30-45)
3. New Orleans	66.2 (43-65)

► In 2011, the Packers ranked **No. 1 in the NFC** and **No. 3 in the NFL** in red-zone efficiency:

<u>Team</u>	Red-Zone TD Efficiency
1. N.Y. Jets	65.5 (36-55)
2. New England	65.3 (47-72)
3. Green Bay	65.2 (43-66)

- ► Last season marked the fourth straight top-10 finish in the category for the Packers. In 2010, Green Bay checked in at No. 6 in the NFL at 60.4. The team finished No. 9 in 2009 (54.8) and No. 6 in 2008 (60.4).
- ► Green Bay was one of only two teams in the NFL (Tennessee) to finish in the top 10 in red-zone efficiency each year from 2008-11.
- ► A look at the top red-zone percentages in the league since 2008:

<u>Team</u>	Red-Zone TD Efficiency
1. Green Bay	61.1 (157-257)
2. Indianapolis	60.4 (137-227)
3. Detroit	60.3 (123-204)

▶ Of the Packers' five best TD-efficiency marks in the red zone since 1995, three have come under Head Coach Mike McCarthy:

<u>Season</u>	Red-Zone TD Efficiency
1. 1995	66.67 (40-60)
2. 2004	65.38 (34-52)
3. 2011	65.15 (43-66)
4. 2008	60.42 (29-48)
5. 2010	60.38 (32-53)

AT THE HELM

Having led Green Bay to the playoffs in four of his six seasons as head coach, **Mike McCarthy** is joined by Vince Lombardi and Mike Holmgren as the only coaches to guide the Packers to a Super Bowl win with a victory over Pittsburgh in Super Bowl XLV.

- ►McCarthy led the Packers to a Super Bowl win in his fifth season in Green Bay (2010), the same point that Holmgren led the Packers for the first time to the NFL title game in 1996.
- ► McCarthy joined Pittsburgh's Bill Cowher (2005) as the only Super Bowlwinning coaches to lead their respective teams to three road wins as the No. 6 seed in the postseason en route to a world title.
- ► The Packers' 21-14 win at Chicago in the 2010 season was their second NFC Championship Game appearance in four seasons, the only team in the conference to do so over that span.
- ►Including playoffs, McCarthy has a 74-39 record since taking over as head coach in 2006, a .655 winning percentage that ranks No. 4 among current NFL head coaches (minimum 50 games):

<u>Coach</u>	Winning Pct.
1. Mike Tomlin, PIT	.680 (66-31)
2. John Harbaugh, BAL	.679 (55-26)
3. Mike Smith, ATL	.671 (51-25)
4. Mike McCarthy, GB	.655 (74-39)
5. Bill Belichick, CLE/NE	.649 (198-107)

- ► Since taking over in 2006, McCarthy has a 69-36 regular-season record (.657) and a 5-3 mark (.625) in the postseason.
- ► McCarthy's .625 winning percentage in the playoffs ranks No. 3 in franchise history behind only the legendary Lombardi (9-1, .900) and Holmgren (9-5, .643). With the five postseason wins, McCarthy trails only Lombardi and Holmgren (nine each) for the most in Packers annals.
- ► With 74 overall wins, McCarthy ranks No. 4 in team history:

Coach	Overall Wins
1. Curly Lambeau, 1921-49	212
2. Vince Lombardi, 1959-67	98
3. Mike Holmgren, 1992-98	84
4. Mike McCarthy, 2006-12	74
5. Mike Sherman, 2000-05	59

► A look at where the Packers rank in the NFL in winning percentage and victories since 2009 (including postseason):

<u>Team</u> 1. Green Bay	Winning Pct730 (46-17)
2. New England	.726 (45-17)
3. New Orleans	.714 (45-18)

<u>Team</u>	Overall Wins
1. Green Bay	46
2t. New England, New Orleans	45
4. Baltimore	43
5. Pittsburgh	41

THE DOPE SHEET (1941)

PACKERS AT LIONS - WEEK 11

PROLIFIC PACKERS

Over the past two-plus seasons, Green Bay has been one of the most productive offenses in the NFL.

► A glance at where the Packers rank in several offensive categories since 2010:

<u>Team</u>	Points Per Game
1. New England	32.4
2. Green Bay	29.0
3. New Orleans	28.8

<u>Team</u>	30-Point Games
1. New England	29
2. New Orleans	20
3. Green Bay	19

<u>Team</u>	40-Point Games
1. Green Bay	9
2. New England	7
3t. Detroit, New Orleans	6

Total Touchdowns
160
146
142

<u>Team</u>	Passing Touchdowns
1. Green Bay	108
2. New Orleans	104
3. New England	94

<u>Team</u>	Net Yards Per Game
1. New Orleans	413.8
2. New England	403.4
3. Philadelphia	389.7
4. San Diego	381.2
5. N.Y. Giants	379.0
6. Detroit	376.0
7. Green Bay	374.5

<u>Team</u>	Net Passing Yards/Game
1. New Orleans	305.4
2. New England	280.2
3. Detroit	277.8
4. Green Bay	275.4

► A look at Green Bay's regular-season record **since 2006** by point total:

Points Scored	GB Record Since 2006
30-plus	42-2 (.955)
21-29	19-15 (.559)
11-20	5-12 (.294)
10 or less	3-7 (.300)

KEEPING THEM OUT

Since defensive coordinator **Dom Capers** joined the staff in 2009, the Packers have been one of the best defenses in the league when it comes to points and touchdowns allowed.

► The Packers rank No. 4 in the league in scoring defense and overall touchdowns allowed since 2009:

<u>Team</u>	Points Allowed Per Game
1. Pittsburgh	16.8
2. San Francisco	17.2
3. Baltimore	17.4
4. Green Bay	19.0
5. N.Y Jets	19.8

Team Team	Overall TDs Allowed
1. Baltimore	98
2. San Francisco	100
3. Pittsburgh	101
4. Green Bay	121
5. Chicago, N.Y. Jets	123

► Green Bay's defense has been particularly stingy when it comes to rushing TDs given up, tied for No. 2 in the NFL in that category since '09:

<u>Team</u> 1. Pittsburgh	Rushing TDs Allowed
2t. Green Bay	27
2t. San Francisco	27
4t. Baltimore	32
4t. Minnesota	32

- ► Through Week 10 this season, the Packers have allowed an average of 20.8 points per game, which ranks No. 9 in the league.
- ► The Packers allowed 101 touchdowns from 2009-11, the **fewest** allowed by the team over a three-year span since Green Bay gave up 99 touchdowns from 2001-03.
- ► Last season, the Packers ranked No. 19 in the league in scoring defense at 22.4 points per game.
- ► That came on the heels of a 2010 Super Bowl campaign that saw Green Bay finish No. 2 in the NFL at 15.0 points per game, the team's best scoring-defense mark since its Super Bowl title team of 1996 (13.1 ppg.).
- ► It was the second consecutive top-10 finish in scoring defense for the Packers after they ranked No. 7 in the league in 2009 at 18.6 ppg.
- ► Green Bay is 48-9 (.842) under Head Coach **Mike McCarthy** when it allows 20 or fewer points. A look at the Packers' regular-season record **since 2006** by points allowed:

Points Allowed	GB Record Since 2006
10 or less	19-1 (.950)
11-20	29-8 (.784)
21-29	17-9 (.654)
30-plus	4-18 (.181)





BIG-PLAY WAYS

WR **Jordy Nelson** has posted 40 catches for 532 yards (13.3 avg.) and five TDs this season, despite missing the Week 8 contest and most of Week 9 due to injuries.

- ▶ Nelson led the team with 15 TD receptions in 2011, a total that also ranked No. 3 in the NFL. His TD total ranked No. 3 in franchise history behind only Sterling Sharpe (18 in 1994) and Don Hutson (17 in 1942).
- ► A look at where Nelson ranks in the NFL in touchdown catches and receiving yards **since 2011**:

<u>Player</u>	Receiving TDs
1. Rob Gronkowski, NE	25
2. Jordy Nelson, GB	20
3t. Jimmy Graham, NO; Calvin Johnson,	DET 18

<u>Player</u> <u>Rece</u>	iving Yards
1. Calvin Johnson, DET	2,655
2. Wes Welker, NE	2,379
3. Victor Cruz, NYG	2,279
4. Roddy White, ATL	2,119
5. Brandon Marshall, CHI	2,118
6. Steve Smith, CAR	2,043
7. Larry Fitzgerald, ARI	1,996
8. Rob Gronkowski, NE	1,938
9. Reggie Wayne, IND	1,891
10. A.J. Green, CIN	1,877
11. Vincent Jackson, TB	1,875
12. Jimmy Graham, NO	1,843
13t. Jordy Nelson, GB; Marques Colston, NO	1,795

- Nelson matched his career high with three TD catches this season at Houston in Week 6, his second three-TD catch game over a span of seven-regular-season games (also Week 17 in 2011).
- ► Nelson became the first NFL player to register two three-TD grab games over a seven-game span since Washington WR Santana Moss (2005-06). The last Packer to accomplish the feat was Sharpe in 1994.
- ► Since Week 16 last season, Nelson has caught 10 TD passes, tied for No. 1 in the league over that span:

<u>Player</u> <u>Rece</u>	iving TDs
1t. Jordy Nelson, GB; James Jones, GB;	10
Marques Colston, NO; Rob Gronkowski, NE	

Nelson leads the league in TD catches and ranks No. 3 in receiving yards per game at home since 2011:

<u>Player</u>	Receiving TDs (Home)
1. Jordy Nelson, GB	14
2. Rob Gronkowski, NE	13
3. Jimmy Graham, NO	12

<u>Player</u>	Rec. Yards/Game (Home)
1. Victor Cruz, NYG	95.6
2. Roddy White, ATL	90.7
3. Jordy Nelson, GB	88.1

- ▶In Week 6 of 2011 vs. St. Louis, Nelson moved into a tie for the No. 2 spot in team history for the most 80-yard TD catches with the third of his career. WR **Greg Jennings** holds the career franchise mark with four.
- ▶ All three of those touchdown catches came over an eight-game span in the regular season (Week 16, 2010-Week 6, 2011). According to the Elias Sports Bureau, Nelson was the **first NFL player since the 1970 AFL-NFL merger** to have three 80-yard TD catches over an eight-game span in the regular season.
- ►With three TD grabs of 80-plus yards during his career, Nelson is tied for No. 2 among active NFL players, a list that includes two of his teammates:

80-Yard TD Catches
4
3
3
3

► Nelson ranks No. 3 in the league in receiving average since 2011 among players with 100 or more receptions:

<u>Player</u>	Receiving Avg.
1. Steve Smith, CAR	17.3
2. Calvin Johnson, DET	17.0
3. Jordy Nelson, GB	16.6

SPREADING THE WEALTH

Through nine games this season, Green Bay's air attack has been a balanced one, with three wide receivers on pace for 70-catch campaigns.

- ► The Packers are the only team in the league to have three wide receivers with 40-plus receptions in 2012 (WR Randall Cobb, 45; WR James Jones, 40; WR Jordy Nelson, 40).
- Only once in the history of the franchise have the Packers had three WRs with 50-plus receptions each in a single season (WR Greg Jennings, WR Donald Driver and Jones in 2010).
- ▶ Last year's record-setting Green Bay offense featured **five WRs** with 25-plus receptions each for the first time in franchise history. Nelson (68) led the way with Jennings (67), Jones (38), Driver (37) and Cobb (25) coming in behind him.
- ► The Packers set single-season franchise records in 2011 with 3,667 yards receiving and 38 receiving TDs coming from their wide receivers, easily eclipsing the previous marks of 3,215 yards in 2004 and 26 TDs in 1994. The yardage and TD totals also led the NFL in 2011.
- ► A look at where Green Bay's production from the wide receiver position ranks **this season**:

<u>Team</u>	Rec. Yards from WRs (2012)
1. N.Y. Giants	1,972
2. Denver	1,868
3. New Orleans	1,703
4. Cincinnati	1,689
5. Green Bay	1,653

<u>Team</u>	Rec. TDs from WRs (2012)	
1. Green Bay	22	
2t. Denver, Cincinnati	15	
4. Tampa Bay	13	

THE DOPE SHEET (1941)

PACKERS AT LIONS - WEEK 11

AMONG THE LEADERS ONCE AGAIN

Coming off one of the finest seasons by a quarterback in NFL history, QB **Aaron Rodgers** once again finds himself leading the league or near the top in several categories this season through Week 10:

<u>Quarterback</u>	Passer Rating
1. Peyton Manning, DEN	108.0
2. Aaron Rodgers, GB	107.4
3. Alex Smith, SF	104.1

<u>Quarterback</u>	Passing TDs
1t. Aaron Rodgers, GB	25
1t. Drew Brees, NO	25
3. Peyton Manning, DEN	21

Quarterback	Touchdown Pct.
1. Aaron Rodgers, GB	7.6
2. Drew Brees, NO	6.7
3. Josh Freeman, TB	6.6

Quarterback	TD/INT Ratio
1. Tom Brady, NE	6.00 (18/3)
2. Aaron Rodgers, GB	5.00 (25/5)
3. Ben Roethlisberger, PIT	4.25 (17/4)

<u>Quarterback</u>	Completion Pct.
1. Alex Smith, SF	70.0
2. Peyton Manning, DEN	69.7
3. Matt Ryan, ATL	68.4
4. Philip Rivers, SD	68.0
5. Aaron Rodgers, GB	67.0

<u>Quarterback</u>	Interception Pct.
1. Tom Brady, NE	0.84 (358/3)
2. Robert Griffin III, WAS	1.15 (262/3)
3. Ben Roethlisberger, PIT	1.27 (316/4)
4. Aaron Rodgers, GB	1.53 (327/5)

- ➤ Rodgers has thrown 25 TD passes this season, the second straight year he has thrown 25-plus TDs in the opening nine contests. He is the **first quarterback in NFL history** to post 25-plus TD passes in his team's first nine games in two different seasons (28 TD passes in 2011).
- ► In 2011, Rodgers connected on 343 of 502 passes (68.3 percent) for 4,643 yards and a career-high 45 TDs with six INTs in 2011 on his way to earning NFL Most Valuable Player honors from *The Associated Press*.
- ▶ Rodgers' 122.5 passer rating in 2011 set an NFL single-season record:

Quarterback	Passer Rating
1. Aaron Rodgers, GB, 2011	122.5
2. Peyton Manning, IND, 2004	121.1
3. Tom Brady, NE, 2007	117.2

► With the 45 TD passes in 2011, Rodgers set the **single-season franchise record** (Brett Favre, 39, 1996). The total ranked No. 5 in NFL annals.

- ► Rodgers' 4,643 passing yards in 2011 were a **franchise record** (Lynn Dickey, 4,458 in 1983). Rodgers now has two of the top three single-season passing yardage marks in franchise history (4,434 in 2009).
- With eight 300-yard passing games last season, Rodgers set the singleseason franchise record, topping Favre's mark of seven (1995, 2007).
- ▶ Rodgers became the first 4,000-yard passer in NFL history to throw six or fewer INTs in that season.
- ► It was also his second season with at least 500 attempts and seven or fewer INTs. He was the only QB in league history to accomplish that feat in two seasons (Jason Campbell, 2008; Brett Favre, 2009).
- ► The Packers have averaged 28.1 points per game in Rodgers' 71 career regular-season starts, **No. 1 among NFL QBs** since 1950 (min. 50 starts):

<u>Quarterback</u> 1. Aaron Rodgers, GB	Points Per Game 28.1
2. Tom Brady, NE	27.6
3. Philip Rivers, SD	27.2
4. Norm Van Brocklin, LA/PHI	27.1

► A look at where Rodgers ranks in several categories **since 2011** (min. 400 attempts):

<u>Quarterback</u>	Passer Rating
1. Aaron Rodgers, GB	116.5
2. Drew Brees, NO	105.8
3. Tom Brady, NE	103.6

<u>Quarterback</u>	Touchdowns
1. Drew Brees, NO	71
2. Aaron Rodgers, GB	70
3. Tom Brady, NE	57

<u>Quarterback</u>	Yards/Attempt
1. Aaron Rodgers, GB	8.48
2. Tom Brady, NE	8.13
3. Drew Brees, NO	8.07

<u>Quarterback</u>	Completion Pct.
1. Aaron Rodgers, GB	67.8
2. Drew Brees, NO	67.7
3. Tony Romo, DAL	66.5

<u>Quarterback</u>	Yards Per Game
1. Drew Brees, NO	332.9
2. Tom Brady, NE	315.2
3. Matthew Stafford, DET	310.4
4. Aaron Rodgers, GB	292.8

<u>Quarterback</u>	TD/INT Ratio
1. Aaron Rodgers, GB	6.36 (70/11)
2. Tom Brady, NE	3.80 (57/15)
3. Drew Brees, NO	3.09 (71/23)



A RATINGS SUCCESS

Since taking over as the starter in 2008 (71 starts), **QB Aaron Rodgers** has posted more 100-plus passer rating games (min. 15 attempts) than any other quarterback in the league:

<u>Quarterback</u> 1. Aaron Rodgers, GB	100-rating games (Since '08) 42
2. Drew Brees, NO	40
3. Philip Rivers, SD	37
4. Tom Brady, NE	35
5. Tony Romo, DAL	29

- ▶ In 2011, Rodgers became the **first NFL quarterback** to start a season with 11 straight 110-rating games since the AFL-NFL merger in 1970. No other QB has done it in more than five games to begin a season.
- ► Rodgers' 11 consecutive 110-rating games were also a single-season NFL record, topping 49ers QB Steve Young's mark of seven straight in 1994.
- ► No quarterback in team history had posted more than five straight 110-rating games in a season, and Rodgers' 12 total games with a 110-plus rating is a single-season team record, topping the previous mark of eight by Brett Favre in 2007.
- ► Rodgers posted a 100-plus passer rating in each of the first 12 games in 2011, a streak that **topped the NFL single-season mark** of nine set by Colts QB Peyton Manning in 2004.
- ▶ Rodgers was the **first NFL quarterback** to record a stretch of four (or more) straight 110-rating games in three straight seasons since the AFL-NFL merger in 1970. No other NFL signal-caller over the past 42 seasons has ever posted four straight 110-rating games in back-to-back seasons, let alone three straight like Rodgers has registered.
- ▶ By posting at least six games with a 110-plus passer rating in each of the last three seasons (2009-11), Rodgers joined Young (1992-94) as the **only quarterbacks since the 1970 merger** with at least six 110-rating games in three consecutive seasons.
- ► Including the postseason, Rodgers has recorded a 110-plus passer rating in 23 of his last 36 starts (22-1 record in those games).
- ► With a 140.3 rating in Week 10 vs. Minnesota last season, Rodgers became just the **second QB in NFL history** to post three consecutive 140-plus rating games (min. 15 attempts) in a season. Rams QB Kurt Warner (1999) is the only other signal-caller to accomplish the feat.
- ► A look at where Rodgers' **2011 season** ranked in league history for 100-plus passer rating games, 110-plus games and 140-plus games:

<u>Quarterback</u>	100-rating games
1. Aaron Rodgers, GB, 2011	13
2t. Steve Young, SF, 1994	12
2t. Tom Brady, NE, 2010	12

<u>Quarterback</u>	110-rating games
1. Aaron Rodgers, GB, 2011	12
2. Steve Young, SF, 1994	11
3. Tom Brady, NE, 2007	10

<u>Quarterback</u>	140-rating games
1t. Aaron Rodgers, GB, 2011	4
1t. Tom Brady, NE, 2007, 2010	4
1t. Roger Staubach, DAL, 1973	4

TAKING HIS PLACE AMONG THE GAME'S BEST

Rodgers surpassed the 1,500-attempt plateau for his career in 2010, the benchmark to qualify for passer rating in the NFL record book.

► Rodgers has completed 1,600 of 2,440 passes (65.6 percent) in his career for 19,749 yards and 157 touchdowns with 43 interceptions for a 104.6 passer rating in the regular season, No. 1 in NFL history:

<u>Quarterback</u> 1. Aaron Rodgers, GB	Career Passer Rating 104.6
2. Steve Young, TB/SF	96.8
3. Tom Brady, NE	96.6
4. Tony Romo, DAL	95.5
5. Peyton Manning, IND/DEN	95.5

- ►In 2011, Rodgers became only the fourth quarterback in NFL history to register three straight 100-plus passer rating seasons. He joined Peyton Manning (2004-06), Steve Young (1991-94) and Philip Rivers (2008-10).
- ► With 4,643 passing yards in 2011, Rodgers brought his total in four seasons as a starter to 17,037. That ranks **No. 1 in NFL history** for the most passing yards by a QB in his first four seasons as a starter, topping the previous mark held by Peyton Manning (16,418, 1998-2001).
- ▶In 71 career regular-season starts, Rodgers has eclipsed the century mark in passer rating 42 times and recorded 26 games of 300-plus yards. His 28 games with a 100-plus passer rating in his first 50 starts set an NFL record among quarterbacks whose careers began since 1970, topping the previous mark of 27 held by Dallas QB Tony Romo.
- ►Where Rodgers ranks among active NFL quarterbacks since he took over as the starter in 2008:

or do the otarior in 2000.	
Quarterback 1. Drew Brees, NO 2. Philip Rivers, SD 3. Aaron Rodgers, GB	Passing Yards 22,400 19,800 19,420
Quarterback 1. Drew Brees, NO 2. Aaron Rodgers, GB 3. Philip Rivers, SD	Passing TDs 172 156 134
Quarterback 1. Aaron Rodgers, GB 2. Tom Brady, NE 3. Drew Brees, NO	Passer Rating 105.3 103.2 100.9
Quarterback 1. Philip Rivers, SD 2. Aaron Rodgers, GB 3. Tom Brady, NE	Yards/Attempt 8.29 8.16 7.98
Quarterback 1. Drew Brees, NO 2. Aaron Rodgers, GB 3. Philip Rivers, SD	25-yard passes 170 164 157
Quarterback1. Michael Vick, PHI2. Aaron Rodgers, GB3. Cam Newton, CAR	Rushing Yards 1,667 1,298 1,060

THE DOPE SHEET (Y)

PACKERS AT LIONS - WEEK 11

TAKING CARE OF THE BALL

Since taking over as the starter in 2008, QB **Aaron Rodgers** has been the best in the league when it comes to limiting interceptions.

▶Rodgers has thrown just 42 interceptions as a starter. His career INT percentage of 1.76 (43 INTs on 2,440 attempts) ranks No. 1 in NFL history (min. 1,500 attempts):

<u>Quarterback</u> 1. Aaron Rodgers, GB	Career Int. Pct.
2. Tom Brady, NE	2.08
3. Neil O'Donnell, PIT/NYJ/CIN/TEN	2.11

▶ Rodgers also ranks **No. 1 in league annals** in career TD/INT ratio:

<u>Quarterback</u>	TD/INT Ratio
1. Aaron Rodgers, GB	3.65 (157/43)
2. Tom Brady, NE	2.69 (318/118)
3. Matt Ryan, ATL	2.17 (115/53)

- ►At the time of Rodgers' 150th career TD pass (Week 7 this season), he had thrown 42 career INTs. That easily bested Dolphins QB Dan Marino's **NFL record** of 69 INTs at the time of his 150th career TD pass.
- ► Rodgers holds two of the three lowest interception percentage marks (min. 200 attempts) in a season in team history:

<u>Quarterback</u>	Season Int. Pct.
1t. Aaron Rodgers, 2011	1.20 (6 INTs, 502 att.)
1t. Bart Starr, 1966	1.20 (6 INTs, 502 att.) 1.20 (3 INTs, 251 att.)
3. Aaron Rodgers, 2009	1.29 (7 INTs, 541 att.)

▶ Rodgers **leads the league** with 39 zero-interception games since 2008:

<u>Quarterback</u>	Zero-INT Games
1. Aaron Rodgers, GB	39
2t. Tom Brady, NE	36
2t. Joe Flacco, BAL	36

HITTING HIS MARK

Through Week 10, QB **Aaron Rodgers** has completed 219 of 327 passes, a 67.0 completion percentage that ranks No. 5 in the league.

► Rodgers set a single-season franchise record with his 68.3 completion percentage (343-502) in 2011. He holds three of the top five single-season marks in team annals:

Quarterback	Completion Pct.
1. Aaron Rodgers, 2011	68.3
2. Brett Favre, 2007	66.5
3. Aaron Rodgers, 2010	65.7
4. Brett Favre, 2003	65.3
5. Aaron Rodgers, 2009	64.7

► Rodgers ranks **No. 3 in NFL history** in career completion percentage (min. 1,500 attempts):

<u>Quarterback</u>	Completion Pct.
1. Chad Pennington, NYJ/MIA	66.0
2. Drew Brees, SD/NO	65.7
3. Aaron Rodgers, GB	65.6

THIRD DOWN IS THE CHARM

QB **Aaron Rodgers** has been one of the most effective signal-callers in the league on third down over the past three-plus seasons, and he is off to another prolific start in 2012.

► A glance at where Rodgers ranks on third down this season:

Quarterback 1. Ben Roethlisberger, PIT 2. Tom Brady, NE 3. Aaron Rodgers, GB	Passer Rating 117.2 111.7 109.1
Quarterback 1t. Drew Brees, NO; Peyton Manning, 3t. Josh Freeman, TB; Philip Rivers, S 5. Aaron Rodgers, GB	
Quarterback1. Philip Rivers, SD2. Aaron Rodgers, GB3. Peyton Manning, DEN	Yards/Attempt 8.57 8.37 8.32

- ► Rodgers has thrown for 686 yards and six TDs with one INT on 52-of-82 passing (63.4 percent) on third down this season.
- ▶Rodgers posted a season-high 142.6 passer rating on third down at St. Louis in Week 7, completing 11 of 14 passes for 176 yards and a TD. The 176 yards passing was his most on third down since he threw for 217 yards at Pittsburgh in Week 15 of 2009.
- ► He connected on 80 of 122 passes (65.6 percent) for 1,136 yards and nine TDs with two INTs on third down in 2011. His passer rating of 113.3 on third down ranked **No. 2 in the NFL** last season.
- ▶In '09, Rodgers ranked No. 1 in the NFL with a 133.5 rating. No other quarterback in the league threw for as many yards (1,710) or touchdowns (14) on third down as Rodgers, and his passer rating was the best in the NFL since Kurt Warner's 137.3 rating in 1999 with St. Louis.
- ▶ In 71 career regular-season starts, Rodgers has posted a 100-plus passer rating on third down in 40 of those contests (28-12 record).
- ► A look at some of Rodgers' numbers on third down **since 2009** (min. 250 attempts):

Quarterback 1. Aaron Rodgers, GB 2. Tom Brady, NE 3. Drew Brees, NO	Passer Rating 114.1 107.2 103.9
Quarterback 1. Tom Brady, NE 2. Aaron Rodgers, GB 3. Sam Bradford, STL	TD/INT Ratio 8.00 (40/5) 5.00 (40/8) 3.25 (13/4)
Quarterback1. Aaron Rodgers, GB2. Philip Rivers, SD3. Eli Manning, NYG	<u>Yards/Attempt</u> 9.15 8.60 8.33
Quarterback 1. Tom Brady, NE 2. Sam Bradford, STL 3. Aaron Rodgers, GB	Interception Pct. 1.0 (497/5) 1.1 (358/4) 1.6 (486/8)



PACKERS AT LIONS - WEEK 11

COOL UNDER FIRE

QB **Aaron Rodgers** has once again been one of most effective passers in the league against the blitz this season.

- ▶In 2012, Rodgers has completed 70 of 101 passes (69.3 percent) for 788 yards and 13 TDs with three INTs against the blitz (when a defender not lined up on the line of scrimmage rushes the QB, or more than four players rush the QB) for a 119.6 passer rating.
- ► A look at where he ranks in three categories against the blitz in 2012:

<u>Quarterback</u>	Passer Rating
1. Alex Smith, SF	127.4
2. Robert Griffin III, WAS	125.0
3. Aaron Rodgers, GB	119.6
<u>Quarterback</u>	Passing TDs
1. Aaron Rodgers, GB	13
2. Andy Dalton, CIN	9
3. Tom Brady, NE	8
<u>Quarterback</u>	TD Percentage
1. Aaron Rodgers, GB	12.9
2. Robert Griffin III, WAS	10.6
3. Alex Smith, SF	10.3

- ►In 71 career starts, Rodgers has posted a 100-plus passer rating against the blitz 38 times (28-10 record in those games). That includes 20 games with a 125-plus rating.
- ►A glance at where some of Rodgers' numbers against the blitz rank among active quarterbacks **since 2009** (according to STATS LLC, min. 200 attempts):

<u>Quarterback</u>	Passer Rating
1. Aaron Rodgers, GB	116.2
2. Tom Brady, NE	105.4
3. Drew Brees, NO	98.3
<u>Quarterback</u>	Completion Pct.
1. Aaron Rodgers, GB	68.2
2. Drew Brees, NO	66.4
3. Peyton Manning, IND/DEN	65.6
<u>Quarterback</u>	Yards/Attempt
1. Aaron Rodgers, GB	9.58
2. Philip Rivers, SD	9.05
3. Tom Brady, NE	8.23
<u>Quarterback</u>	25-Yard Passes
1. Aaron Rodgers, GB	58
2. Philip Rivers, SD	56
3. Eli Manning, NYG	51

▶In 2011, Rodgers ranked **No. 1 in the NFL** against the blitz with a 131.4 passer rating (85-of-125, 1,500 yards, 11 TDs, two INTs). He also led the league with an average of 12.0 yards per attempt vs. the blitz.

►The top seasons against the blitz in the NFL since 1993 (according to STATS LLC):

Quarterback 1. Peyton Manning, IND, 2004 2. Aaron Rodgers, GB, 2011 3. Steve Young, SF, 1994	Passer Rating 136.8 131.4 129.2
Quarterback 1. Aaron Rodgers, GB, 2011 2. Kurt Warner, STL, 1999 3. Drew Brees, NO, 2009	Yards/Attempt 12.00 9.83 9.74

PRODUCTION APLENTY INSIDE THE 20

QB **Aaron Rodgers** has been one of the most efficient signal-callers in the league in the red zone since taking over as the starter, and he once again finds himself among the league leaders in several categories in 2012.

► A glance at where some of Rodgers' numbers inside the 20 (min. 20 attempts) stack up this season:

<u>Quarterback</u>	Red-Zone Rating
1. Aaron Rodgers, GB	117.0
2. Drew Brees, NO	106.4
3t. Matt Hasselbeck, TEN; Russell Wilson,	, SEA 104.2

<u>Quarterback</u>	Red-Zone TDs
1. Matt Ryan, ATL	17
2t. Aaron Rodgers, GB	16
2t. Drew Brees, NO; Peyton Manning, I	DEN 16

Quarterback	Touchdown Pct.
1. Alex Smith, SF	47.1
2. Peyton Manning, DEN	38.1
3. Aaron Rodgers, GB	37.2

- ► Rodgers led the league in 2011 (min. 60 attempts) with a 107.0 red-zone rating, connecting on 53 of 84 passes (63.1 percent) for 358 yards and 29 TDs with just one INT.
- ► A look at where Rodgers ranks among active quarterbacks (min. 150 attempts) in three red-zone categories **since 2008**:

<u>Quarterback</u> 1. Aaron Rodgers, GB	Red-Zone Rating 108.5	
2. Peyton Manning, DEN	105.1	
3. Tom Brady, NE	100.9	

<u>Quarterback</u>	Red-Zone TDs
1. Drew Brees, NO	112
2. Aaron Rodgers, GB	100
3. Philip Rivers, SD	87

<u>Quarterback</u>	TD/INT Ratio (min. 30 TDs)
1. Aaron Rodgers, GB	50.00 (100/2)
2. Peyton Manning, IND/DEN	27.33 (82/3)
3. Jason Campbell, CHI	20.50 (41/2)

THE DOPE SHEET (Y)

PACKERS AT LIONS - WEEK 11

A WEALTH OF EXPERIENCE

The Packers have had three players appear in their 200th career regularseason game in 2012, with DB **Charles Woodson** reaching the milestone in Week 1, C **Jeff Saturday** in Week 3 and WR **Donald Driver** in Week 8 vs. Jacksonville.

- ▶According to the Elias Sports Bureau, it marked the first time since 2002 that a trio of teammates appeared in their 200th career game in the same season. In 2002, Kansas City had three players reach the milestone (P Dan Stryzinski, LB Marvcus Patton and CB Ray Crockett).
- ►Woodson, Saturday and Driver are the only trio of current teammates in the league (position players only) to have each played in 200 career regular-season games.
- ► With a combined 613 games played between them, Green Bay's veteran trio ranks No. 3 in the NFL for most games played by three current teammates (position players only):

<u>Teammates</u>	Games Played
1. Brooking/Manning/Bailey (Denver)	641
2. Gonzalez/McClure/Peterson (Atlanta)	629
3. Woodson/Saturday/Driver (Green Ba	y) 613

► A look at where each player ranks in games played among active players at his position:

Offensive Line	Games Played
1. Jeff Saturday, GB	206
2. Matt Birk, BAL	203
3. Todd McClure, ATL	191

<u>Defensive Backs</u>	Games Played
1. Ronde Barber, TB	234
2. Charles Woodson, GB	206
3. Champ Bailey, DEN	203

Wide Receivers	Games Played
1. Randy Moss, SF	211
2. Donald Driver, GB	201
3. Reggie Wayne, IND	182

2012 HONOR ROLL

CB Casey Hayward

NFL Defensive Rookie of the Month – October

CB Davon House

NFC Special Teams Player of the Week – Week 8 (vs. Jacksonville)

P Tim Masthay

NFC Special Teams Player of the Week - Week 2 (vs. Chicago)

LB Clay Matthews

Midseason All-Pro Team - Pro Football Weekly

QB Aaron Rodgers

NFC Offensive Player of the Week – Week 4 (vs. New Orleans)

NFC Offensive Player of the Week – Week 6 (at Houston)

FedEx Air NFL Player of the Week – Week 6 (at Houston)

NFC Offensive Player of the Month – October

Midseason All-Pro Team - Pro Football Weekly

NEXT MAN UP

In 2010, the Packers dealt with adversity on their run to the Super Bowl XLV title when they finished the season with 15 players on injured reserve, with eight of those players having started at least one game on the season.

►Green Bay has had to battle its share of injuries so far this season as well. A look at the players that were either listed as the starter on the season-opening depth chart or that had moved into the starting lineup this season, and the time they have missed due to injury so far in 2012:

<u>Player</u>	Games Missed
LB Desmond Bishop (hamstring-IR)	9
WR Greg Jennings (groin)	6
RB James Starks (toe)	4
RB Cedric Benson (foot-IR/DFR)	4
LB Nick Perry (knee/wrist-IR)	3
CB Sam Shields (ankle)	3
LB D.J. Smith (knee-IR)	3
FB John Kuhn (hamstring)	2
DT B.J. Raji (ankle)	2
DB Charles Woodson (collarbone)	2
WR Jordy Nelson (hamstring)	1
DE C.J. Wilson (groin)	1

BREAKING DOWN THE ROSTER

The Packers' current roster is composed of 24 offensive players, 26 defensive players and three specialists. Of the 53 players on Green Bay's roster, 29 of them (54.7 percent) were drafted by the Packers.

- ► With 11 non-drafted free agents on the roster having started their NFL careers with Green Bay, 40 of the 53 players (75.5 percent) began their pro careers with the Packers.
- ► More than half of the players (27 of 53, 50.9 percent) on Green Bay's roster entered the league as a sixth-round or seventh-round pick or as an undrafted player. More than a third of the players (20, 37.7 percent) on the roster were not drafted.
- ►The Packers had four rookie free agents make the opening-day roster (G/T Don Barclay, WR Jarrett Boykin, LB Dezman Moses, S Sean Richardson), a roster that currently features 10 rookies overall.
- ▶ Of the 53 players on the roster, 46 of them (86.8 percent) are 28 years old or younger.

GREEN BAY'S ROSTER			
BY AGE (a	s of Nov. 18)		
21-24	21 players	29-32	4 players
25-28	25 players	33-plus	3 players
BY EXPERIENCE			
R-1	11 players	6-9	8 players
2-3	21 players	10-plus	4 players
4-5	9 players		
BY DRAFT ROUND			
1st	6 players	6th/7th	7 players
2nd/3rd	10 players	Undrafted	20 players
4th/5th	10 players		





THE DRIVE CONTINUES

WR **Donald Driver** is in his 14th season with the Packers, a career that has seen him set multiple franchise receiving records.

► A look at where Driver ranks in franchise history in several career receiving categories:

<u>Player</u>	Receptions
1. Donald Driver, 1999-2012	742
2. Sterling Sharpe, 1988-94	595
3. James Lofton, 1978-86	530

<u>Player</u>	Receiving Yards
1. Donald Driver, 1999-2012	10,125
2. James Lofton, 1978-86	9,656
3. Sterling Sharpe, 1988-94	8,134

<u>Player</u>	1,000-Yard Seasons
1. Donald Driver, 1999-2012	7
2t. James Lofton, 1978-86	5
2t. Sterling Sharpe, 1988-94	5

<u>Player</u>	TD Catches
1. Don Hutson, 1935-45	99
2. Sterling Sharpe, 1988-94	65
3. Donald Driver, 1999-2012	61

1. James Lofton, 1978-86	32
2. Sterling Sharpe, 1988-94	29
3. Don Hutson, 1935-45	24
4t. Donald Driver, 1999-2012	22
4t. Greg Jennings, 2006-12	22
4t. Donald Driver, 1999-2012	22

- ▶ Driver has caught 50-plus passes in a season a franchise-record nine times in his career (2002-10), topping Lofton and Sharpe (seven each) for the team mark.
- ▶ Driver holds Lambeau Field records for receptions (363) and receiving yards (5,000).
- ► He ranks No. 2 in team history in yards from scrimmage with 10,342, trailing only RB Ahman Green (11,048).
- ►In Week 5 at Indianapolis, Driver moved past Hall of Fame QB Bart Starr for sole possession of the No. 2 spot in franchise history for most games played:

<u>Player</u>	Games Played
1. Brett Favre, 1992-2007	255
2. Donald Driver, 1999-2012	201
3. Bart Starr, 1956-71	196
4. Ray Nitschke, 1958-72	190
5. William Henderson, 1995-2006	188

▶ Driver is one of only 18 wide receivers in NFL history to play in 200-plus games and post 700-plus career catches and 10,000-plus receiving yards.

KEEPING THE CHAINS MOVING

2011 was the fifth straight season that Green Bay's offense finished in the top 10 on third down, one of only three teams in the league to do so over that span (New Orleans, New England).

► The Packers converted at a 48.1-percent clip on third down last season, good for No. 3 in the NFL:

<u>Team</u>	Third-Down Conversion Rate
1. New Orleans	56.7 (118-208)
2. San Diego	48.8 (103-211)
3. Green Bay	48.1 (91-189)
4. Pittsburgh	45.9 (90-196)
5. New England	45.9 (89-194)

► Last season's third-down percentage was the second-best mark posted by the Packers since the merger. Two of the top four seasons since 1970 have come under Head Coach **Mike McCarthy**:

<u>Season</u>	Third-Down Conversion Rate
1. 1995	49.1 (108-220)
2. 2011	48.1 (91-189)
3. 2004	47.3 (98-207)
4. 2009	47.0 (103-219)

▶The Packers' 51.6 conversion rate at Lambeau Field was the No. 2 mark at home in the NFL in 2011. Three of the top four percentages at home since the statistic began to be recorded in 1991 have come under McCarthy, according to STATS LLC:

<u>Season</u> 1. 2011	Third-Down Conversion Rate 51.6 (49-95)
2. 1996	49.1 (56-114)
3. 2010 4. 2009	47.4 (46-97) 47.0 (54-115)

- ▶ Over the past 33 regular-season games, the Packers have converted at a 50-percent-or-better clip on third down in 15 of those contests (14-1 in those games).
- ► Through Week 10 this season, the Packers rank No. 12 in the league with a 41.7 percentage (50 of 120) on third down.
- ► The Packers posted a season-high 60.0 conversion percentage (9 of 15) at St. Louis in Week 7. It was their best performance on third down since converting 60 percent (6 of 10) of third-down chances at the N.Y. Giants last season in Week 13.
- ►A look at where Green Bay's offense ranks on third down in the NFL since 2009:

<u>Team</u>	Third-Down Conversion Rate
1. New Orleans	49.2 (363-738)
2. New England	46.6 (338-726)
3. San Diego	45.8 (331-723)
4. Green Bay	44.9 (329-733)
5. Atlanta	44.9 (358-798)

THE DOPE SHEET (Y)

PACKERS AT LIONS - WEEK 11

JONES JOINS SELECT COMPANY

In Green Bay's Week 6 victory at Houston, WR **James Jones** caught two TD passes for the third consecutive game.

- ▶ By doing so, Jones joined WR Don Hutson (Nov. 14-Dec. 5, 1943) as the only two players in franchise history to catch two TD passes in three straight games, according to the Elias Sports Bureau.
- ▶ Jones is **tied for No. 2 in the NFL** in TD catches this season, already eclipsing his career high of seven TD catches in 2011:

Player 1. A.J. Green, CIN 2t. James Jones, GB 2t. Rob Gronkowski, NE	Receiving TDs 9 8 8
4t. Six players	7

➤ Since Week 16 last season, Jones has caught 10 TD passes, tied for the most in the league over that span with three others. A look at the top TD totals since Week 16 of 2011:

<u>Player</u>	Receiving TDs
1t. James Jones, GB	10
1t. Marques Colston, NO	10
1t. Rob Gronkowski, NE	10
1t. Jordy Nelson, GB	10

- ▶ Jones' seven TD catches through the first six games this season were the most by a Packer in the opening six games since WR Billy Howton caught eight TD passes in the first six games in 1956.
- ► A glance at the top receiving TD totals in franchise history through the opening six games of the season:

<u>Player</u>	Receiving TDs
1. Don Hutson, 1942	10
2t. Don Hutson, 1945	8
2t. Billy Howton, 1956	8
4t. James Jones, 2012	7
4t. Don Hutson, 1936	7
4t. Bob Mann, 1951	7
4t. Max McGee, 1954	7

- ▶ Jones has caught five or more TD passes each of the past four seasons (2009-12), the first Packer to do so since WR Antonio Freeman accomplished that feat in six consecutive seasons (1996-2001). He is one of **only four current players in the NFL** with five-plus TD catches each season from 2009-12 (Saints WR Marques Colston, Falcons TE Tony Gonzalez, Steelers WR Mike Wallace).
- ► Since 2009, Jones has caught 25 TD passes, the second most on the team over that span:

<u>Player</u>	Receiving TDs (Since 2009)
 Greg Jennings 	26
2. James Jones	25
3. Jordy Nelson	24

MASTERFUL PERFORMANCES

P **Tim Masthay** was one of the most effective punters in the league over the final 10 games last season, and he has picked up where he left off in 2012.

► Through Week 10, Masthay has a 44.5-yard gross average, a 39.8-yard net average and placed a league-high 24 punts inside the 20.

<u>Player</u>	Punts Inside 20
1. Tim Masthay, GB	24
2. Dave Zastudil, ARI	23
3. Andy Lee, SF	20

- ►The team record for punts inside the 20 (since the statistic began to be recorded in 1976) is 30 by Sean Landeta in 1998.
- ► A look at where Masthay ranks in the league in the category since Week 7 of last season:

<u>Player</u> <u>Punts</u>	Inside 20
1t. Dave Zastudil, ARI; Britton Colquitt, DEN	44
2t. Tim Masthay, GB	43
2t. Brett Kern, TEN	43

► Masthay set a **single-season franchise record** (min. 35 punts) with a gross punting average of 45.6 yards in 2011:

<u>Player</u>	Punting Avg.
1. Tim Masthay, 2011	45.6
2. Craig Hentrich, 1997	45.0
3. Jerry Norton, 1963	44.7

► Masthay also set a team record last season for net punting average (since 1976). He holds the top two marks in franchise history:

<u>Player</u>	Net Punting Avg.
1. Tim Masthay, 2011	38.56
2. Tim Masthay, 2010	37.65
3. Jon Ryan, 2007	37.60

▶ By clearing the 150-punt mark for his career this season, Masthay now qualifies in the franchise record books for career gross punting average. He ranks No. 1 in team history:

<u>Player</u> 1. Tim Masthay, 2010-12	Career Punting Avg. 44.6
2. Craig Hentrich, 1994-97	42.8
3. Dick Deschaine, 1955-57	42.6

► Masthay has helped the Packers to a **No. 3 ranking in the NFL** this season in opponent average starting field position:

<u>Team</u>	Opponent Avg. Field Position
1. Atlanta	23.8
2. New England	24.3
3. Green Bay	24.5

▶In 2011, the Packers ranked No. 3 in the NFL in the category (25.4).



VERSATILITY ON DISPLAY

When WR **Randall Cobb** returned a fourth-quarter punt 75 yards for a touchdown vs. San Francisco in the season opener, it marked the second straight season that he scored on a kick return in Week 1.

- ► Last season, Cobb made a splash in his pro debut vs. New Orleans with a 108-yard kickoff return for a TD that matched the NFL record.
- ► According to Elias, Cobb is the **only player in NFL history** to score on a kick return (punt or kickoff) in Week 1 each of his first two seasons
- ► Cobb now has three kick return scores in just 24 NFL games, which already ties him for No. 2 in franchise history:

<u>Player</u>	Total Kick Return TDs
1. Travis Williams	6
2t. Randall Cobb, six other player	rs 3

► Cobb is tied for No. 2 in the league in kick return TDs since 2011:

<u>Player</u>	Total Kick Return TDs
1. Patrick Peterson, ARI	4 (4 PR, 0 KR)
2t. Randall Cobb, GB	3 (2 PR, 1 KR)
2t. Devin Hester, CHI	3 (2 PR, 1 KR)

- ► Through Week 10, Cobb ranks No. 7 in the league in punt return average (11.1) and No. 9 in the NFL in kickoff return average (27.8).
- ▶In 2011, Cobb checked in among the league leaders in both kickoff returns (27.7, 2nd) and punt returns (11.3, 7th).
- ► Cobb's kickoff return average in 2011 ranked No. 3 in franchise history for players with 25 or more returns in a season behind only Dave Hampton (28.6 in 1971) and Al Carmichael (28.1 in 1956).
- ► Cobb posted an 80-yard punt return for a TD vs. Minnesota in Week 10, becoming the **first NFL rookie since the merger** to register a 100-yard kickoff return and an 80-yard punt return in the same season.
- ►With veteran WR Greg Jennings sidelined with a groin injury in recent weeks, Cobb's contributions on offense have seen a noticeable increase.
- ► Cobb has 34 receptions for 404 yards (11.9 avg.) and six TDs over the last six games. A look at where his TD total ranks in the league since Week 4:

<u>Player</u>	Receiving TDs
1t. Marques Colston, NO	7
1t. Eric Decker, DEN	7
1t. A.J. Green, CIN	7
1t. James Jones, GB	7
5t. Randall Cobb, GB	6
5t. Victor Cruz, NYG	6
5t. Rob Gronkowski, NE	6
5t. Brandon Marshall, CHI	6

- ► Cobb has five TD grabs in his last three games, tied for **the most in the**NFL over that span with Gronkowski.
- ► Cobb is the **only player in the NFL** this season with 500-plus receiving yards (500), 500-plus kickoff return yards (556), 200-plus punt return yards (211) and 75-plus rushing yards (96).
- ▶ Through nine games, Cobb has 1,363 combined net yards (151.4 per game). The single-season franchise record for combined net yards (rushing, receiving, INT returns, punt returns, kickoff returns and fumble returns) is held by RB Ahman Green (2,250 yards in 2003).

NOT IN A GIVING MOOD

In nine games this season, Green Bay has turned the ball over eight times, which is **tied for No. 2 in the league**.

<u>Team</u>	Total Giveaways (2012)
1. New England	7
2t. Green Bay , Atlanta, Ho Tampa Bay	ouston, 8

►The Packers turned the ball over just 14 times in 2011 (No. 2 in the league), setting a single-season franchise record:

<u>Season</u>	Total Giveaways
1. 2011	14
2. 2009	16
3. 1972	19

► Since 2009, Green Bay has turned the ball over only 60 times, which ranks No. 2 in the NFL over that span:

<u>Team</u>	Total Giveaways Since 2009
1. New England	56
2. Green Bay	60
3. San Francisco	66

- ►The Packers' 52 giveaways from 2009-11 were the fewest over a threeyear span in franchise history, besting the previous mark of 59 from 2008-10.
- ► When the Packers have turned the ball over the past two-plus seasons, the defense has helped limit opponent scoring following those giveaways.
- ▶In 2011, Green Bay ranked No. 4 in the NFL in giveaway points allowed:

<u>Team</u>	Giveaway Points (2011)
1. San Francisco	26
2. New England	47
3. Seattle	51
4. Green Bay	55

Since 2010, Green Bay ranks No. 4 in the league in fewest points allowed off giveaways:

<u>Team</u>	Giveaway Points (Since 2010)
1. New England	84
2. San Francisco	101
Baltimore	129
4. Green Bay	138
5. Atlanta	142

► A look at the Packers' record by the number of giveaways they have in a game since Head Coach **Mike McCarthy** took over in 2006:

Giveaways In Game	GB Record Since 2006
None	26-5 (.839)
One	22-10 (.688)
Two	16-11 (.593)
Three-plus	5-10 (.333)

THE DOPE SHEET OF

PACKERS AT LIONS - WEEK 11

OUTSIDE THE ZONE

In addition to their red-zone success in recent years, the Packers have also displayed a high level of production outside that area.

► Green Bay ranks No. 3 in the league this season in scoring outside the red zone with 78 points (nine TDs, five FGs).

<u>Team</u>	Pts. Outside Red Zone (2012)
1. Tampa Bay	96
2. Cleveland	87
3. Green Bay	78

- ► Last season, the Packers ranked **No. 1 in the league** in scoring outside the red zone with 154. Green Bay ranks **No. 1 in the NFL** with 232 points outside the red zone since 2011.
- ▶The Packers finished in the top 10 in the league in scoring outside the red zone in four of the last five seasons, checking in at No. 2 in 2007 (150 points), tied for No. 10 in 2008 (103 points), No. 3 in 2009 (134 points) and No. 1 in 2011 (154 points).

MOVING THE CHAINS

Through Week 10, the Packers rank No. 7 in the league in total first downs:

<u>Team</u>	First Downs
1. New England	259
2. Detroit	223
3. Indianapolis	213
4t. Atlanta, N.Y. Giants	206
6. Denver	201
7. Green Bay	200

- ▶The Packers have posted 20-plus first downs in seven consecutive games, their longest streak in a single season since an eight-game one in 2009.
- ► Green Bay registered a season-high 30 first downs vs. New Orleans in Week 4, the most by the Packers since they posted 31 first downs at Detroit on Nov. 12, 1989.
- ►In 2011, Green Bay ranked No. 5 in the NFL with 353 total first downs, one shy of tying the franchise record (354 in 2004).
- ► With their average of 22.2 first downs per game through Week 10, the Packers are on pace for 356 first downs this season.

THE RECEIVING TREE

In Green Bay's 31-17 victory over Arizona in Week 9 at Lambeau Field, TE Tom Crabtree caught a 72-yard touchdown pass on the final play of the third guarter to extend the Packers' lead to 31-17.

- ▶It marked the longest TD reception by a Green Bay tight end since Paul Coffman scored on a 78-yard grab at Miami on Oct. 28, 1979.
- ► For Crabtree, it was his second TD catch of 45-plus yards this season. In Green Bay's Week 6 win at Houston, he caught a 48-yard TD pass from Rodgers in the fourth quarter.
- ► According to the Elias Sports Bureau, Crabtree became the **first Green Bay tight end since the 1970 AFL-NFL merger** to have two touchdown catches of 45-plus yards in a season.
- ► Crabtree has three TD receptions this season, with the other coming in Week 2 when he posted a 27-yard scoring grab on a shovel pass from P Tim Masthay on a fake field goal.

► Crabtree has a 49.0-yard average on his three TDs this season, No. 1 in the NFL this season among players with three or more touchdown catches:

<u>Player</u>	Receiving Avg./TD
1. Tom Crabtree, GB	49.0
2. Josh Gordon, CLE	46.5
3. Cecil Shorts, JAX	41.3

GETTING OFF THE FIELD

Through nine games, Green Bay's defense has been much improved on third down.

▶This season, the Packers rank No. 7 in the league in the category:

<u>Team</u>	Third-Down Defense
1. Houston	25.2 (29-115)
2. Chicago	31.6 (37-117)
3. San Francisco	33.3 (41-123)
4. Arizona	33.6 (42-125)
5. Dallas	33.9 (38-112)
6. Miami	34.5 (49-142)
7. Green Bay	34.9 (44-126)
8. Philadelphia	35.1 (40-114)
9. Kansas City	35.6 (37-104)
10. Denver	36.7 (47-128)

- ▶ During their current four-game winning streak, Green Bay has allowed its opponents to convert 18 of 54 third-down chances, a 33.3 percentage that is tied for No. 7 in the NFL over that span.
- ► In 2011, the Packers finished No. 26 in the league in third-down defense, allowing their opponents to convert on 42.6 percent of opportunities (83-195).
- ►In nine games this season, the Packers have allowed only one opponent to convert at 50 percent or better on third down (New Orleans, Week 4, 9 of 17, 52.9 percent).
- ► Green Bay has been at its best on third-and-long (6 yards or more), allowing a 23.0 conversion rate (14 of 61), good for No. 7 in the NFL. The Packers ranked No. 24 in the league in that area in 2011 (29.5).
- ► Since Head Coach **Mike McCarthy** took over in 2006, the Packers rank No. 4 in the league in third-down defense:

<u>Team</u>	Third-Down Defense
1. Chicago	34.6 (513-1,482)
2. Baltimore	35.0 (507-1,449)
3. Philadelphia	35.5 (505-1,422)
4. Green Bay	36.2 (499-1,379)
5. N.Y. Jets	37.1 (520-1,402)

► Green Bay's top percentage under McCarthy came in 2006 when the team limited its opponents to just a 32.6 conversion percentage on third down (70 of 215), good for No. 4 in the NFL that season.



PICKING PACK

In 2011, the Packers led the league in interceptions (31) for the second time in the past three seasons (2009).

► Green Bay has 10 INTs this season, tied for No. 6 in the NFL. A look at where the team ranks in several categories since 2011:

<u>Team</u>	Interceptions
1. Green Bay	41
2. Chicago	39
3. N.Y. Giants	37

<u>Team</u>	Interception TDs
1. Chicago	11
2t. Denver, Tampa Bay	6
4. Detroit	5
5t. Green Bay, seven other teams	4

<u>Team</u>	INT Return Yards
1. Tampa Bay	559
2. Seattle	553
3. Chicago	550
4. Green Bay	545

► Green Bay's interception total in 2011 was the best by the team since the 1970 AFL-NFL merger and the most since the Packers also recorded 31 INTs in 1962. A look at the best team totals since 1970:

Season	<u>Interceptions</u>
1. 2011	31
2t. 1981	30
2t. 2009	30

- ►The Packers' 85 INTs from 2009-11 were the most by the team over a three-year span since they posted 95 INTs from 1943-45. The last NFL team to record more over a three-year span was Minnesota and San Francisco in 1986, who each posted 86 INTs from 1986-88.
- ► The Packers have finished in the top six in the league in INTs every season under Head Coach **Mike McCarthy** (2006-11).
- ▶The Packers' two INTs for touchdowns in Week 9 at San Diego in 2011 gave them three for the season, their franchise-record fourth straight season recording at least three interception returns for TDs. The last NFL team to register four straight seasons with at least three INT returns for TDs was the Los Angeles Rams from 1983-86.
- ► The Packers' 1,948 INT return yards from 2008-11 were the most by an NFL team over a four-year period since the merger. A look at where Green Bay ranks in several categories since 2008:

Team 1. Green Bay 2. Chicago 3. Baltimore	Interceptions 117 93 91
Team 1. Green Bay 2. Chicago 3t. Baltimore, Tampa Bay	Interception TDs 16 14 13
Team 1. Green Bay 2. Tampa Bay 3. Baltimore	INT Return Yardage 2,025 1,569 1,429

TRAMON TAKES IT AWAY

In Week 2 vs. Chicago, CB **Tramon Williams** matched his career high with two interceptions, his second two-INT game over a nine-game span in the regular season (also Week 11 in 2011 vs. Tampa Bay).

- ► Williams was the only undrafted player in the league to record at least four INTs in each of the past four seasons (2008-11).
- ►In Green Bay's Week 9 win at San Diego in 2011, Williams posted the first TD of his career in the regular season on a 43-yard INT return.
- ► Williams led the team in INTs in 2010 with a career-high six picks, and added three more during the postseason.
- ►Including playoffs, Williams is tied for No. 1 in the NFL in interceptions and leads the NFL in interception return yards since 2010:

<u>Player</u>	Interceptions
1t. Tramon Williams, GB	15
1t. Ed Reed, BAL	15
3. Corey Webster, NYG	13

<u>Player</u>	INT Return Yards
1. Tramon Williams, GB	296
2. Brandon Browner, SEA	259
3. Charles Tillman, CHI	254

► Williams leads the team with 15 passes defensed this season, which puts him on pace to best his previous career high of 24 in 2011.

STIFLING SIGNAL-CALLERS

Under defensive coordinator **Dom Capers**, Green Bay's defense has been one of the best in the league in opponent passer rating.

▶Since 2009, opposing quarterbacks have completed 1,180 of 2,054 passes (57.4 percent) for 14,272 yards and 87 touchdowns with 95 interceptions against the Packers. The 73.8 passer rating registered by opposing signal-callers over that span ranks No. 3 in the NFL:

<u>Team</u>	Opp. Passer Rating (Since 2009)
1. N.Y. Jets	70.7
2. Baltimore	73.6
3. Green Bay	73.8

▶Green Bay has held its opponents to a passer rating less than 80 in 33 of 57 games since 2009. The Packers have a 31-2 mark (.938) in those games:

<u>Team</u>	<80-Rating Games (Since 2009)
1. N.Y. Jets	35 (23-12)
2t. Green Bay	33 (31-2)
2t. Baltimore	33 (28-5)

►A look at the Packers' record by opponent passer rating since 2009:

Passer Rating	GB Record Since 2009
70-less	23-1 (.958)
71-79	8-1 (.889)
80-89	6-4 (.600)
90-99	1-2 (.333)
100-plus	4-7 (.364)

THE DOPE SHEET (1941)

PACKERS AT LIONS - WEEK 11

DIFFERENTIAL MAKES A DIFFERENCE

Through Week 10, the Packers are tied for No. 9 in the NFL with a plus-4 turnover differential:

Turnover Margin (2012)
plus-16
plus-14
y plus-11
plus-10
plus-9
plus-7
cisco plus-4

- ► Green Bay finished in the top 10 in the league in turnover differential each of the past five seasons (2007-11), the only team in the NFL to accomplish that feat over that span.
- ►The Packers either won the turnover battle or came out even in the category in every game last season. They were the only team in the NFL to accomplish that feat in 2011.
- ► Green Bay has won the turnover battle or come out even in 25 of its last 27 regular-season games (Week 1 vs. San Francisco and Week 4 vs. New Orleans this season the lone exceptions).
- ► Green Bay ranked **No. 2 in the league** last season with a plus-24 turnover differential, trailing only San Francisco (plus-28)
- ►The Packers' plus-24 turnover differential in 2011 was tied for No. 2 in franchise history. Two of the top five ratios have come under Head Coach Mike McCarthy:

<u>Season</u>	Turnover Margin (2011)
1. 1943	plus-26
2t. 1941	plus-24
2t. 1965	plus-24
2t. 2009	plus-24
2t. 2011	plus-24

►A look at where Green Bay ranks in the category since 2009:

<u>Team</u>	Turnover Margin (Since 2009)
1. New England	plus-67
2. Green Bay	plus-62
3. San Francisco	plus-40

▶ During McCarthy's tenure, the Packers have a 52-6 (.897) regular-season record when they come out ahead in the game in turnover ratio, and a 7-21 (.250) mark when they lose the takeaway battle. Under McCarthy, Green Bay is 29-3 (.906) when its turnover margin is plus-2 or better.

Turnover Margin	GB Record Since 2006
minus-3 or worse	0-2 (.000)
minus-2	2-7 (.222)
minus-1	5-12 (.294)
even	10-9 (.526)
plus-1	23-3 (.885)
plus-2	13-1 (.929)
plus-3 or more	16-2 (.889)

TAKE IT AWAY NOW

Since Head Coach **Mike McCarthy** took over in 2006, Green Bay has been one of the most productive teams in the league when it comes to taking the ball away from its opponents.

►This season, Green Bay has 12 takeaways (tied for No. 19 in the NFL). The Packers have generated 211 takeaways since '06, tied for No. 2 in the league over that span:

<u>Team</u>	Total Takeaways Since 2006
1. Chicago	233
2t. Green Bay	211
2t. New England	211

► Since **Dom Capers** took over as defensive coordinator in 2009, the Packers have posted at least 32 takeaways each season (2009-11), the only team in the league to accomplish that feat over that span:

<u>Team</u>	Total Takeaways Since 2009
1. Chicago	124
2. New England	123
3. Green Bay	122

- ► Green Bay's 110 takeaways from 2009-11 was the best three-year mark by the club since it generated 116 turnovers from 2001-03.
- ►The Packers have a **51-12 record** (.810) when they record **at least two takeaways** in a game under McCarthy. A look at the Packers' record by the number of takeaways they have in a game since 2006:

Takeaways In Game	GB Record Since 2006
None	1-11 (.083)
One	17-13 (.567)
Two	21-7 (.750)
Three-plus	30-5 (.857)

STINGY STARTS

In 2012, the Packers have been one of the best defenses in the league when it comes to limiting scoring early in games.

▶ Green Bay has not allowed a point this season on a first possession, one of only two teams in the NFL to do so:

<u>Team</u>	Points Allowed On Opening Poss.
1t. Green Bay	0
1t. Chicago	0
3. Miami	3

- ► It was an area Green Bay's defense struggled in last season, as it allowed 45 points on opening drives (No. 30 in the NFL).
- ► The Packers' best mark under Head Coach **Mike McCarthy** came in 2007 when they allowed their opponents to score 19 points on the season (No. 7 in the league) on opening drives.
- ►Green Bay has allowed 16 points in the first quarter this season:

<u>Team</u>	Points Allowed/First Quarter
1. Chicago	15
2. Green Bay	16
3t. Atlanta, Indianapolis	26

PACKERS AT LIONS - WEEK 11

CLAY FINDS HIS WAY TO THE QUARTERBACK

For the second time in three seasons, LB **Clay Matthews** got off to a torrid start when it came to sacking opposing quarterbacks with **six sacks** in the first two games.

► Through Week 10, Matthews is **tied for No. 4 in the league** in sacks:

4t. Clay Matthews, GB; DeMarcus Ware, DAL 9.0	1. J.J. Watt, HOU 2. Von Miller, DEN 3. Aldon Smith, SF	Sacks 10.5 10.0 9.5

- ► Matthews also registered six sacks in the first two games in 2010. He is just the sixth NFL player in history to register six or more sacks in the opening two games of a season and the **only one** to do it more than once.
- ► His six sacks over a two-game span this season and in 2010 rank No. 2 in team history behind only Bryce Paup's 6.5 in 1991 (Weeks 3-4).
- ► Matthews has registered 38.5 sacks since entering the NFL in 2009, which is **No. 4 in the league** over that span:

<u>Player</u>	<u>Sacks</u>
1. DeMarcus Ware, DAL	55.0
2. Jared Allen, MIN	54.5
3. Tamba Hali, KC	40.0
4. Clay Matthews, GB	38.5

► With Matthews' career-high 3.5 sacks vs. Chicago in Week 2, he moved into sole possession of the No. 5 spot for the most two-sack games in franchise history (games played in parentheses):

<u>Player</u> <u>T</u>	wo-Sack Games
1. Reggie White, 1993-98	16 (95)
2. Kabeer Gbaja-Biamila, 2000-08	15 (124)
3. Tim Harris, 1986-90	14 (76)
4. Aaron Kampman, 2002-09	10 (112)
5. Clay Matthews, 2009-12	8 (55)

- ► Matthews ranks No. 6 in team history with 38.5 sacks, three shy of No. 5 Ezra Johnson (41.5).
- ► According to STATS LLC, Matthews has recorded a total of 23.0 QB knockdowns/hurries this season through Week 10. A look at where that ranks in the NFL:

<u>Player</u>	QB Knockdowns/Hurries
1. Cameron Wake, MIA	29.5 (21.0/8.5)
2. J.J. Watt, HOU	25.5 (22.5/3.0)
3. Von Miller, DEN	24.5 (20.5/4.0)
3. Clay Matthews, GB	23.0 (18.0/5.0)

- ► Matthews' six sacks last season led the team, the third straight year (2009-11) he paced the Packers in the category.
- ► When Matthews intercepted Giants QB Eli Manning at New York in Week 13 of 2011 and returned the pick 38 yards for a score, it marked the third straight season that he had scored a defensive TD.
- ► Matthews is the **only player in franchise history** to score a defensive TD in each of his first three seasons in the league (2009-11).

- ► Matthews was one of only two NFL linebackers (Miami LB Kevin Burnett) to record an interception for a score in 2010 and 2011.
- ► Matthews posted a career-high three interceptions in 2011. It was tied for the most in a season by a Green Bay linebacker since 1984.
- ► Matthews was named to his third straight Pro Bowl in 2011, becoming the first Packer since RB John Brockington (1971-73) to earn Pro Bowl recognition in each of his first three seasons in the league.
- ► He received first-team All-Pro honors from *The Associated Press* in 2010, the first Packer LB to earn that recognition since Tim Harris in 1989. Matthews finished second to only Pittsburgh S Troy Polamalu in the *AP* Defensive Player of the Year voting a season ago.
- ►With a sack of QB Jon Kitna in the second quarter in Week 9 of 2010, Matthews became the first Packer since the stat became official in 1982 to register a double-digit sack total in each of his first two seasons in the NFL.
- According to the Elias Sports Bureau, Matthews became the first NFL player since sacks became an official statistic in 1982 to register double-digit sacks and a defensive TD in each of his first two seasons in the NFL.
- ► In 2009, Matthews set a Packers rookie record with 10 sacks on his way to earning Pro Bowl honors, the first Green Bay rookie to be named to the all-star game since Hall of Fame WR James Lofton in 1978.
- ► Matthews tied LB Tony Bennett (29.5) for the most sacks by a Packer in his first three seasons in the NFL (since 1982).
- ► A look at where Matthews' sack total in his first 20 pro games ranked in NFL history (since 1982):

<u>Player</u>	<u>Sacks</u>	
1. Clay Matthews, GB	17.0	
2t. Leslie O'Neal, SD	16.5	
2t. John Abraham, NYJ	16.5	

SHOWCASING HIS SKILLS

In the Packers' win at St. Louis in Week 7, CB **Casey Hayward** posted an interception in his third straight game, giving him four over a three-game span.

- ► Hayward became the first Packer rookie with four INTs over a three-game span since S Tom Flynn in 1984.
- ► The last NFL rookie to register four INTs over a three-game span was Patriots CB Devin McCourty in 2010 (four in Weeks 11-13).
- ► Hayward picked off two passes at Houston in Week 6 to become the first Green Bay rookie to do so in a regular-season game since CB Mike McKenzie (vs. Arizona, Jan. 2, 2000).
- ► Hayward's four INTs are the most by a Green Bay rookie since McKenzie had six in 1999. He is tied for No. 3 in the NFL this season:

<u>Player</u>	Interceptions
1. Tim Jennings, CHI	8
2. Stevie Brown, NYG	5
3t. Casey Hayward, GB 3t. Four other players	4 4

► Hayward leads all NFL rookies in interceptions this season:

<u>Player</u>	<u>Interceptions</u>
1. Casey Hayward, GB	4
2t. Leonard Johnson, TB	3
2t. Tavon Wilson, NE	3

PACKERS AT LIONS - WEEK 11

ON THE ROAD AGAIN

Green Bay went 7-1 away from Lambeau Field in 2011, with the seven road wins setting a single-season franchise record.

- ►The Packers have been able to stay above the .500 mark on the road during Head Coach Mike McCarthy's tenure, a notable achievement in the National Football League.
- ► Since 2006, McCarthy's first season as the head coach in Green Bay, only 11 of 32 NFL teams have regular-season road records above .500.

<u>Team</u>	W-L Record	Pct.
1. New England	38-15-0	.717
2. N.Y. Giants	34-19-0	.642
3. New Orleans	31-22-0	.596
4. Philadelphia	30-21-1	.587
5t. Green Bay	30-22-0	.577
5t. Indianapolis	30-22-0	.577
7. Dallas	30-24-0	.556
8. Pittsburgh	29-24-0	.547
9. San Diego	28-25-0	.528
10. Chicago	27-25-0	.519
11. Tennessee	27-26-0	.509

307 AND COUNTING

Another packed house at Lambeau Field against the Cardinals in Week 9 brought the stadium's consecutive sellouts streak to 307 games (290 regular season, 17 playoffs).

- ►The league's longest-tenured stadium, Lambeau Field is hosting its 56th season of football in 2012. A total of 636,177 fans made their way through the turnstiles for the nine home contests last season.
- ► Across American professional sports, only Boston's Fenway Park (1912) and Chicago's Wrigley Field (1914) have longer tenures.

THE LAMBEAU ADVANTAGE

The crown jewel of the National Football League, Lambeau Field has long been known as one of the tougher venues to play in, particularly during the harsh Wisconsin winter.

- ▶Re-establishing home-field advantage after a 4-4 mark in 2008 was one of the goals of 2009, and with the Packers finishing 6-2 at home, they accomplished that goal. Green Bay followed that up with a 7-1 mark at Lambeau Field in 2010 and a perfect 8-0 record in 2011, the first undefeated home mark since 2002.
- ► Head Coach **Mike McCarthy** stated consistently upon his arrival in Green Bay that one of the team's goals would be to reclaim the mystique of playing at Lambeau Field. Mission accomplished. The team is 38-9 (.809) at home over the past 47 regular-season games.
- ► Since **Ron Wolf** and **Mike Holmgren** began the revitalization of the franchise in 1992, Green Bay owns the best home record in the NFL. A look at the top regular-season home W-L records since the '92 season:

<u>Team</u> 1. Green Bay	W-L Record 126-39-0	<u>Pct.</u> .764
2. Pittsburgh	120-43-1	.735
3. Baltimore (since '96)	93-39-1	.703
4. New England	114-50-0	.695
5. Denver	112-52-0	.683

HOT AT HOME

The Packers' win over Dallas at Lambeau in Week 10 of 2009 was the first step to a 7-1 finish and a playoff berth for Green Bay.

► Since that victory, the Packers have been one of the best teams in the league at home. Green Bay's lone defeats since then came to Miami in 2010 in Week 6 and in the 2012 season opener vs. San Francisco:

<u>Team</u>	W-L Record	<u>Pct.</u>
1t. Green Bay	23-2-0	.920
1t. Baltimore	23-2-0	.920
3. New England	21-2-0	.913

IN THE FREE-AGENCY ERA

Talk of unrestricted free agency in the early '90s led many to forecast tough times for the small-town Green Bay Packers.

- ► However, Green Bay has remained among the most successful teams since the advent of free agency in 1993. The Packers have won 10 or more games 12 times since '93 and captured eight division crowns.
- ► A look at the most successful teams in the free-agency era:

Team 1. New England	W-L Since '93 204-109-0	<u>Pct.</u> .652	Playoff Berths
2. Green Bay 3. Pittsburgh	200-113-0 199-113-1	.639 .637	14 13
4. Indianapolis	182-131-0	.581	13
5. Denver	180-133-0	.575	9

IN THE LEAGUE RANKINGS, 2012







GREEN BAY (Team)			DETROIT (Team)	
<u>Category</u> <u>NF</u>	C NF	L	<u>Category</u> <u>NFC</u>	<u>NFL</u>
Turnover Margin (+4) 6	T 9	T	Turnover Margin (-4) 12T	23T
Points Scored (26.6)	6 1	0	Points Scored (24.0) 8	13
Points Allowed (20.8)	6	9	Points Allowed (24.7) 14	23
Total Offense (349.0) 1	0 1	9	Total Offense (406.1) 1	2
Rushing (99.7) 1	1 2	23	Rushing (98.8) 12	24
Passing (249.3)	6 1	2	Passing (307.3) 1	1
Total Defense (341.9)	9 1	4	Total Defense (329.7) 6	10
vs. Rush (98.3)	5 10	T(vs. Rush (115.4) 13	19
vs. Pass (243.6)1	2 2	20	vs. Pass (214.2)5	9
Third-Down Offense (41.7%)	4 1	2	Third-Down Offense (40.9%) 5	14
Third-Down Defense (34.9%)	5	7	Third-Down Defense (37.1%)7	11
Red-Zone Offense (67.9%)	2	3	Red-Zone Offense (61.8%)5	8
Red-Zone Defense (59.1%) . 14	T 23	Т	Red-Zone Defense (38.1%)1T	2T
GREEN BAY (Individual)			DETROIT (Individual)	

GREEN BAY (Individua	I)		DETROIT (Individual)		
Category	<u>NFC</u>	<u>NFL</u>	Category	NFC	<u>NFL</u>
Passing: Rodgers (107.4)	1	2	Passing: Stafford (85.4)	9	18
Rushing: Green (272)	22	41	Rushing: Leshoure (418)	12	25
Receptions: Cobb (45)	10T	19T	Receptions: Johnson (60)	5T	7T
Rec. Yds.: Nelson (532)	20	37	Rec. Yds.: Johnson (974)	1	1
Interceptions: Hayward (4).	3T	3T	Interceptions: Five players (1)	. 31T	
Sacks: Matthews (9.0)	2T	4T	Sacks: Avril (4.5)	. 20T	33T

2012 SCHEDULE NOTES

2012 OPP0	DNENTS		
	Pagard	NFL Offense	Rank
	Arizona Cardinals(4-5)		9
	Chicago Bears(7-2)	28	5
	Detroit Lions(4-5)	2	10
	at Houston Texans(8-1)	15	2
	at Indianapolis Colts(6-3)	5	18
	Jacksonville Jaguars(1-8)	32	26
	Minnesota Vikings(6-4)	21	13
	New Orleans Saints(4-5)	4	32
	at New York Giants(6-4)	10	21
	at St. Louis Rams(3-5-1)	24	15
	San Francisco 49ers(6-2-1)	11	3
	at Seattle Seahawks(6-4)	27	4
	Tennessee Titans(4-6)	25	29

A LOOK AT THE SCHEDULE

The Green Bay Packers' 92nd NFL regular-season schedule is headlined by five prime-time games (three against 2011 playoff teams).

- ► The five prime-time games (subject to flexible scheduling) would be a franchise record, topping the previous mark of four contests on several occasions, most recently in 2010 and 2011. Since 2009, the Packers are 9-3 (.750) in prime-time contests.
- ► For the sixth time in seven seasons under Head Coach **Mike McCarthy**, the Packers opened the season at home, this year against San Francisco in a matchup of the top two teams in the NFC in 2011.
- ►The Packers stayed at home on a short week to host Chicago in a Thursday night contest, Green Bay's third-ever game on NFL Network and its first since it traveled to Dallas in Week 13 of 2007. It was the seventh straight season that the Packers and the Bears squared off in prime time.
- ► Green Bay visited Seattle for its first road contest of the season, one that began a stretch of four road games in five weeks. It was the Packers' lone game of the season on ESPN's *Monday Night Football*. 2012 marked the 20th consecutive season (1993-2012) that Green Bay has appeared on *MNF*, the NFL's second-longest streak (Denver, 21).
- ► The Packers hosted New Orleans in Week 4 in a matchup of the two highest-scoring teams in the league in 2011. Both teams have finished in the top 10 in total offense every season since 2006, the only teams in the NFL to accomplish the feat over that span.
- ➤ Starting with a trip to Indianapolis in Week 5, Green Bay played on the road for three straight games (also at Houston and St. Louis), the first time the Packers had three consecutive road games since the 1998 season (Weeks 10-12). All three contests were indoors, the first time Green Bay had played three straight indoors in team history.
- ► Green Bay returned for back-to-back games at Lambeau Field (Jacksonville and Arizona) before its Week 10 bye. The Packers come out of their open week with back-to-back road contests against a pair of 2011 playoff teams (Detroit and N.Y. Giants), the second straight season they have played those teams on the road in consecutive weeks.
- ► Under McCarthy, the team has won five of six games immediately after the bye week and 12 of its last 16 after the week off dating back further.
- ► Overall, the Packers are 38-20 (.655) after the bye under McCarthy, and since 2000, the team is 74-40 (.649) following the week off.
- ► The Packers wrap up the regular season with three of five games in December in front of the home crowd, including divisional matchups against Minnesota and Detroit at Lambeau Field in Weeks 13-14.
- ► Four of Green Bay's final five games and five of its last seven will come against NFC North foes, capped off with the season finale at Minnesota.
- ▶It is the sixth time in seven seasons under McCarthy that the Packers have finished the regular season with a divisional matchup (5-0 in season finales vs. the NFC North since 2006).
- ► The Packers will play five games indoors (Indianapolis, Houston, St. Louis, Detroit, Minnesota), which is the most in a season in franchise history (four games in 1987, 1992, 1996, 2004, 2009).
- ► Fourteen games are slated for Sunday this season, including each of the final 13 contests, with one Thursday night game and one Monday night contest. Nine games are scheduled for noon (CT) starts with two games currently slated for 3:25 p.m. (CT).
- ► The Packers have six games on the schedule against 2011 playoff teams, beginning right away in Week 1 vs. San Francisco. The other matchups come against New Orleans (Week 4), Houston (Week 6), Detroit (Weeks 11 and 14) and the N.Y. Giants (Week 12).

THE DOPE SHEET

STREAKS & MILESTONES - REGULAR SEASON

2 MASON CROSBY

- ► His 649 points from 2006-11 rank No. 1 in NFL history for the most points scored by a player in his first five seasons, topping the mark of Washington K Chip Lohmiller (625, 1988-92).
- ► In 2011, set a franchise record with a 58-yard field goal in Week 7 at Minnesota, eclipsing the mark of 56 yards he held (Week 1 at Philadelphia, 2010; Week 5 at Atlanta, 2011).
- ► Ranks No. 5 in team annals with 706 career points, having surpassed Jim Taylor (546) last season at Atlanta in Week 5. Needs 55 points to surpass No. 4 Paul Hornung (760).
- ► Reached the 700-point mark for his career in his 89th game, second fastest to 700 in team history behind only Hornung (87 games).
- ► Ranks No. 2 in team history for the most 100-point seasons with five, trailing only K Ryan Longwell (eight).
- ► Made 23 straight field goals from Week 13 of 2010 through Week 10 of 2011, the longest regular-season streak in franchise history as he eclipsed Chris Jacke's mark of 17 (1993).
- ► For his career, has hit 95 of 105 field goals (90.5 percent) from 39 yards and closer.
- ► Has hit 33 of 47 field goals (70.2 percent) from 40-49 yards.
- ► Has hit 13 of 28 field goals (46.4 percent) from 50-plus yards.

80 DONALD DRIVER

- ► Has 10,125 career receiving yards, which ranks No. 1 on the franchise's all-time list. Surpassed James Lofton (9,656) at Carolina in Week 2 of 2011.
- ► Surpassed Sterling Sharpe (595) in 2009 to become the franchise's alltime leader in receptions. Driver now has 742 career catches.
- ► Had a reception in 133 consecutive games, besting the franchise's previous long streak of Sharpe's 103 (1988-94), before not catching a pass in Week 7 of 2011 against Minnesota.
- ▶ In 2010, had 50-plus receptions for the ninth time, extending his franchise record. Lofton and Sharpe each had seven seasons with 50-plus catches.
- ► Holds Lambeau Field records for receptions (363) and receiving yards (5.000).
- ► Topped the 1,000-yard receiving mark for a seventh overall season and sixth consecutive in 2009, extending his own team record in each category.
- ► Ranks No. 2 in team annals with 27 TD catches at Lambeau Field, trailing only WR Antonio Freeman (36) in the stadium's history.
- ► Has 22 career 100-yard receiving games, which is tied for No. 4 in team history. Needs two more games to equal No. 3 Don Hutson (24) on the all-time list.
- ► With 61 career TD receptions, ranks No. 3 in team history behind only Hutson (99) and Sharpe (65).
- ► Is tied for No. 5 in team history with Paul Hornung with 62 overall touchdowns. Is four shy of No. 4 Sharpe (66).
- ► Ranks No. 2 all-time in yards from scrimmage with 10,342, trailing only RB Ahman Green (11,048).
- ► Ranks No. 2 in team history for the most games played with 201, trailing only QB Brett Favre (255).

88 JERMICHAEL FINLEY

► Is the only tight end in franchise history to register two 55-catch seasons (2009 and 2011).

- ► Ranks No. 2 all-time among Green Bay tight ends with three 100-yard receiving games in his career, trailing only Paul Coffman (six).
- ► Ranks No. 7 among TEs in team history with 2,089 receiving yards and needs 165 more yards to surpass No. 6 Mark Chmura (2,253).
- ► Ranks No. 8 among TEs in franchise annals with 166 receptions and needs five more catches to surpass No. 7 Ron Kramer (170).
- ►In Week 4 vs. New Orleans, surpassed 2,000 career receiving yards in his 52nd career game, fastest among tight ends in franchise history (Coffman, 66 games).

85 GREG JENNINGS

- ► With 12 TD receptions in 2010, joined Sterling Sharpe, Antonio Freeman and Billy Howton as the only Packers to post 12-plus TD catches in two different seasons.
- ▶ By eclipsing the 1,000-yard receiving mark in 2010, became the fifth player in team history to post three straight 1,000-yard receiving seasons, ioining Lofton, Sharpe, Freeman and Driver.
- ► His four career TD catches of 80-plus yards are a franchise record.
- ► His 30 catches of 40-plus yards since 2007 lead all NFL players.
- ▶In 2011, had 147 receiving yards in Week 7 at Minnesota for his 22nd career 100-yard game, which moved him into a tie for the No. 4 spot in franchise history with Donald Driver.
- ▶In Week 12 vs. Detroit, surpassed 6,000 career receiving yards in his 86th career game, which tied him for the second fastest to 6,000 yards receiving in team annals behind only WR Sterling Sharpe (84 games).
- ► Ranks No. 8 in team history with 6,249 career receiving yards and needs 98 more yards to surpass No. 7 Max McGee (6,346).
- ► Ranks No. 7 in franchise annals with 401 career catches and needs 31 more receptions to surpass No. 6 Freeman (431).
- ▶Is tied for No. 5 in team history (with McGee) with 50 TD catches.

52 CLAY MATTHEWS

- ►Only player in team history to score a defensive TD in each of his first three seasons in the league (2009-11).
- ► His 17 sacks in his first 20 games were the most by an NFL player to start his career, eclipsing the mark of 16.5 set by Leslie O'Neal (1986, 1988) and John Abraham (2000-01).
- ▶ Is the first NFL player since sacks became an official stat in 1982 to post a double-digit sack total and a defensive TD in each of his first two seasons in the league.
- ► First player in franchise annals to post 10-plus sacks in each of his first two years in the NFL.
- ► Ranks No. 6 in team history with 38.5 career sacks. Needs 3.5 sacks to move past No. 5 Ezra Johnson (41.5).
- ►His 29.5 sacks from 2009-11 were tied for No. 1 in team history with Tony Bennett for the most sacks by a Packer in his first three seasons in the league.
- ► Ranks No. 4 in the NFL with 38.5 sacks since 2009.
- ► Set a franchise rookie record with 10 sacks in 2009.



Two years after he co-founded the Packers with Curly Lambeau, George Calhoun began writing a piece called The Dope Sheet, which served as the official press release and game program from 1921-24.

STREAKS & MILESTONES - REGULAR SEASON

12 AARON RODGERS

- ► Ranks No. 1 in NFL history with a 104.6 career passer rating.
- ► Set an NFL single-season record in 2011 with a 122.5 passer rating and set team marks for TD passes (45), passing yards (4,643), completion percentage (68.3), yards per attempt (9.25), TD/INT ratio (7.50) and 300-yard games (eight).
- ► Posted 17,037 passing yards from 2008-11, the most in NFL history by a guarterback in his first four seasons as a starter.
- ► Has thrown a TD pass in 34 straight regular-season games at Lambeau Field, a team record (previous mark was 25 by Brett Favre, 1992-96). It is the longest NFL streak since Dan Marino (39 games from 1983-88).
- ►Tied a single-game franchise record with six TD passes at Houston in Week 6, matching Matt Flynn's mark (Jan. 1, 2012, vs. Detroit).
- ► In 71 regular-season starts, has 26 career 300-yard games, 29 three-TD games and 39 zero-INT games.
- ► Has posted a 100-plus passer rating 42 times. Set an NFL record for quarterbacks whose careers started since 1970 with 28 games with a 100-plus passer rating in his first 50 starts.
- ▶ Posted a 100-plus passer rating in three straight seasons (2009-11), one of only four QBs in league history to accomplish that feat (Steve Young, 1991-94; Peyton Manning, 2004-06; Philip Rivers, 2008-10).
- ▶Is the only QB in team history with two 400-yard passing games.
- ► When he hit the 150-TD mark for his career, he had thrown just 42 INTs to that point, the fewest in NFL history as he surpassed Dan Marino's mark of 69 INTs at the time of his 150th TD pass.
- ► In 2009, became first QB in NFL history to throw 30 or more TDs, seven or fewer INTs, and rush for five TDs in the same season.
- ► Has registered a passer rating over 110.0 in four or more consecutive games three times in his career (Weeks 3-7, 2009; Week 9, Weeks 11-13, 2010; Weeks 1-7, 9-12, 2011), one of only two quarterbacks in franchise history (Bart Starr, 1966) to accomplish the feat in a single season.
- ► Is the only NFL QB since the 1970 merger to post four straight 110-plus rating games in three straight seasons (2009-11).
- ▶ Posted four or more rushing TDs in three straight seasons (2008-10), becoming only the second Packers QB to accomplish that feat (Tobin Rote, 1954-56), and eclipsed 300 rushing yards in back-to-back seasons (2009-10), the first since Rote in 1954-56.
- ► Ranks No. 2 in team history with 157 TD passes, having surpassed Bart Starr (152) in Week 8.
- ► With 16 career rushing TDs, ranks No. 2 in team history among QBs behind only Tobin Rote (29).

21 CHARLES WOODSON

- ► His 10 defensive touchdowns with Green Bay (nine interceptions, one fumble recovery) are a team record.
- ► With nine interception returns for scores, ranks No. 1 on Green Bay's all-time list, eclipsing the previous mark set by Herb Adderley (seven, 1961-69).
- ► For his career, has 11 INT-return TDs, which ranks tied for No. 2 in NFL history with Darren Sharper behind only Rod Woodson (12).
- ► Ranks No. 1 in the NFL with 26 interceptions since 2008.
- ► His five forced fumbles in 2010 were a career high and the most by a Packer since LB/DE Keith McKenzie posted five in 1999.
- ▶In 2009, established career highs in interceptions (9, tied league lead), and interception returns for TDs (3, tied league lead and team record),

- and matched a then career high with four forced fumbles.
- ► Has 55 career interceptions, 38 in 100 games since coming to Green Bay in 2006. Woodson had 17 interceptions in 106 games with Oakland. Is tied for No. 4 in team history with S LeRoy Butler with the 38 interceptions. Needs one more to tie CB Herb Adderley (39) for No. 3.
- ▶ Became the fourth player in NFL history since sacks became an official statistic in 1982 to record at least nine interceptions and two sacks in a single season. Is the only player in NFL history to post at least seven interceptions and two sacks in back-to-back seasons.
- ►In 2009, became the first NFC player to win the conference's Defensive Player of the Month award multiple times in one season (Sept., Nov., Dec.).
- ►With nine interceptions in 2009, became only the second player in franchise history to post at least seven interceptions in three different seasons (Bobby Dillon, 1953-57).
- ► With two interceptions against Minnesota in Week 7 of 2011, recorded the seventh multi-interception game of his career. Six of those games have come with Green Bay.
- ▶ Became the first NFL player since sacks became an official statistic in 1982 to record two interceptions, an interception for a touchdown, a sack and a fumble recovery in the same game when he posted all of those statistics at Detroit on Thanksgiving in 2009.
- ► Is the only defensive back in Packers history (since 1982) to register at least two sacks in four straight seasons (2008-11).

PACKERS IN WEEKLY 2012 TEAM RANKINGS **NFL Offense NFL Defense** After Week. Opp. **Total** Rush **Pass Total** Rush **Pass** CHI 26T 14T at Sea NO at Ind 16T at Hou at StL JAX ARI (bye) 10T at Det at NYG MIN DET at Chi TEN at Min Packers in 2011 Packers in 2010 Packers in 2009 Packers in 2008 Packers in 2007 Packers in 2006 Packers in 2005 Packers in 2004 Packers in 2003 Packers in 2002 Packers in 2001 Packers in 2000 Packers in 1999 Packers in 1998 Packers in 1997 Packers in 1996 Packers in 1995

THE DOPE SHEET

PACKERS PROJECTED STARTERS - OFFENSE

WR James Jones, 6th Year, San Jose State, D3-07

- ▶ Is tied for No. 1 in the league with eight TD catches this season, which already has surpassed his career high of seven in 2011.
- ► His seven TD catches in the opening six games this season were the most by a Packer in the first six games of a season since WR Billy Howton posted eight TD grabs in 1956.
- ► Has caught at least five TD passes each of the past four seasons (2009-12), the only player on the team to do so over that span.
- ► Has appeared in 62 straight regular-season games, last missing a game due to injury in Week 12 of 2008.

LT Marshall Newhouse, 3rd Year, Texas Christian, D5b-10

- ► Played in all 16 games with 13 starts in 2011, opening 10 contests at LT and three at RT.
- ► His 13 starts in 2011 were the most by a Green Bay offensive tackle.
- ► Gameday inactive (healthy scratch) for the first 14 contests of his rookie campaign in 2010 before sustaining a back injury in practice that sent him to injured reserve for the final two games and the entire postseason.
- ► Was a three-year starter at LT at Texas Christian and earned first-team All-Mountain West honors as a senior.

LG Evan Dietrich-Smith, 3rd Year, Idaho State, FA-10

- ► Appeared in all 16 games for the first time in his career in 2011, along with a career-high three starts (two at RG, one at LG).
- ▶ Rejoined the Packers in Week 17 of 2010 after being released at the end of training camp that season; spent the first four weeks of the season with Seattle.
- ► Was the only non-drafted rookie to make the Packers' opening-day roster in 2009.
- Set an Idaho State record with 44 starts on the offensive line, playing all five positions in his college career, including the last two years at LT.

C Jeff Saturday, 14th Year, North Carolina, UFA-12 (Ind)

- ► Signed with the Packers as an unrestricted free agent in March 2012 after playing 13 seasons with the Indianapolis Colts.
- ► Has been selected to the Pro Bowl five times during his career (2005-07, 2009-10) and has twice earned first-team All-Pro honors.
- ► Was named to the NFL All-Decade Team by *Sporting News* for 2000-09.
- ▶ Played in 197 games during his 13 seasons with the Colts, which is tied for No. 4 in franchise history. Has played in 206 career games, the most among active NFL offensive linemen.
- ► From 2000-11, was part of an Indianapolis line that allowed just 242 sacks, the fewest in the league over that span.

RG Josh Sitton, 5th Year, Central Florida, D4b-08

- ► Has started 55 games since 2009, the most by an offensive lineman in a Green Bay uniform over that span.
- ► Was named 2010 Offensive Lineman of the Year by the NFL Alumni Association and was selected as a Pro Bowl alternate each of the past two seasons (2010-11).
- According to STATS LLC, has allowed only six sacks in his three seasons as a starter.
- ► Was the only Packer on either side of the ball to not miss a snap from 2009-

RT T.J. Lang, 4th Year, Eastern Michigan, D4-09

- ► One of only two Green Bay offensive linemen to start all 16 games in 2011, opening 15 contests at LG and one at RT.
- ► Has started games at three different positions on the line as a pro (LT, LG, RT).
- ▶ Played three different positions up front during his rookie campaign of 2009, starting games at both tackle spots and becoming the first Packers rookie to start consecutive games at left tackle since Chad Clifton in 2000.
- ▶ Began his college career as a defensive lineman, but converted to the offensive line as a sophomore and started 36 straight games (10 at RT, 26 at LT) over his final three years.

TE Jermichael Finley, 5th Year, Texas, D3-08

- ► Matched his career high with 55 receptions in 2011, tied for the second most in team history by a tight end behind Paul Coffman's 56 in 1979.
- ► Set a career high with 767 receiving yards last season, the No. 2 mark in franchise annals behind only Coffman's 814 yards in 1983.
- ► In breakout 2009 campaign, posted second-most catches in a single season by a Green Bay tight end (55) and sixth-most yards (676), despite missing three games with a knee injury.
- ► Finished '09 with Green Bay playoff-record 159 receiving yards in NFC Wild Card loss at Arizona, the third-most productive game by a tight end in NFL postseason history.

WR Jordy Nelson, 5th Year, Kansas State, D2a-08

- ▶ Posted career highs in every receiving category in 2011, catching 68 passes for 1,263 yards (18.6 avg.) and 15 TDs on his way to being named a Pro Bowl alternate.
- ► Became only the third player in franchise history to catch 15 or more TDs in a season, joining WRs Sterling Sharpe (18 in 1994) and Don Hutson (17 in 1942).
- ► Ranks No. 2 in the NFL with 20 TD catches since 2011, trailing only New England TE Rob Gronkowski (25).
- ▶ Became the first player since the 1970 AFL-NFL merger to post three 80-yard TD grabs over an eight-game span in the regular season (Week 16, 2010-Week 6, 2011).

QB Aaron Rodgers, 8th Year, California, D1-05

- ► His career passer rating of 104.6 ranks No. 1 in NFL history.
- ► Is tied for No. 1 in the league in TD passes (25) and ranks No. 2 in passer rating (107.4) and TD/INT ratio (5.00, 25/5).
- ▶ Posted 17,037 passing yards from 2008-11, which ranked No. 1 in league history for the most passing yards by a QB in his first four seasons as a starter.
- ► In 71 regular-season starts (47-24 record), has posted 26 games with 300-plus passing yards, 39 without an interception and 42 with a 100plus passer rating.
- ▶ In 2011, set an NFL record with a 122.5 passer rating and set franchise marks for TD passes (45), passing yards (4,643), completion percentage (68.3), yards per attempt (9.25) and 300-yard games (eight) on his way to earning NFL Most Valuable Player honors from *The Associated Press*.

RB Alex Green, 2nd Year, Hawaii, D3-11

- ► Has 272 yards on 87 carries (3.1 avg.) this season, including a 41-yard run at Indianapolis in Week 5, the longest by a Packer this season.
- ► Appeared in four games as a rookie in 2011 before sustaining a seasonending knee injury blocking on a kickoff return at Minnesota in Week 7.
- ► Rushed for 1,199 yards and 18 TDs as a senior at Hawaii in 2010, ranking second in school history for rushing yards in a single season and tying the single-season school mark for rushing TDs.
- ► His average of 8.2 yards per carry in 2010 ranked No. 1 in NCAA Division I-A among players with 100 or more carries.
- ► Attended the same junior college, Butte College in Oroville, Calif., as QB Aaron Rodgers.

FB John Kuhn, 7th Year, Shippensburg, W-07 (Pit)

- ► Has played in 85 of 89 games (92 of 96 including playoffs) during his five-plus seasons in Green Bay, appearing in all 16 regular-season contests in four of those seasons.
- ➤ Selected to the Pro Bowl in 2011, becoming the first Green Bay fullback to be honored since William Henderson in 2004.
- ▶ Only player on the team to have a rushing and receiving touchdown each of the past four seasons (2008-11), and is the first Packer to achieve that feat since RB Ahman Green (2001-04).
- ► Led the team with four rushing TDs in 2011 and led the running backs with six total TDs.

THE DOPE SHEET

PACKERS PROJECTED STARTERS - DEFENSE

LDE Ryan Pickett, 12th Year, Ohio State, UFA-06 (StL)

- ► Has played in 171 of a possible 185 regular-season games during his career, missing just nine contests due to injury.
- ► Is the only Green Bay defensive lineman to have started all nine games this season and leads the line with 41 tackles (12 solo)
- ► Key component of Packers' No. 1-ranked rushing defense in 2009 (franchise-record 83.3 yards allowed per game), the first time in team history that Green Bay led the league in that category.
- ➤ Signed with Green Bay as an unrestricted free agent in 2006 after spending five seasons with St. Louis (2001-05). Led all NFL defensive linemen with 115 tackles in 2005.

NT B.J. Raji, 4th Year, Boston College, D1a-09

- ► Earned his first bid to the Pro Bowl in 2011, becoming the first Green Bay defensive tackle since Bob Brown in 1972 to be voted to the all-star team.
- ► Has played in 44 games since 2010 (including playoffs), tied for the fifth most in the NFL by a defensive lineman over that span.
- ► Led all NFL nose tackles with 6½ sacks in 2010, the third most recorded by a nose tackle since 1990 (according to STATS LLC).
- ► Named to the *Pro Football Weekly*/PFWA All-Rookie team in 2009, the first Green Bay defensive lineman to be selected since DE Vonnie Holliday in 1998.

RDE C.J. Wilson, 3rd Year, East Carolina, D7-10

- ► Has appeared in all but two games in his two-plus NFL seasons, seeing significant action in the rotation up front. Has 29 tackles (14 solo) and a career-high 2.5 sacks this season.
- ► Played in all 16 games in 2011 with two starts as he registered a career-high 35 tackles (21 solo).
- ► Appeared in 15 regular-season games and all four playoff contests as a rookie in 2010, starting Super Bowl XLV vs. Pittsburgh with the defense employing a fourth lineman as part of its "Hippo" package.
- ► Named the Conference USA Defensive Player of the Year by *Sporting News* each of his final two seasons at East Carolina.

LOLB Erik Walden, 5th Year, Middle Tennessee State, FA-10

- ► Has played in 61 career games with 21 starts, including 33 games and 21 starts with Green Bay.
- ▶ Became a full-time starter for the first time in his career in 2011, opening the first 15 games at ROLB and setting or tying his career highs in every major statistical category.
- ► Signed by the Packers as a free agent on Oct. 27, 2010, and went on to appear in nine games with two starts along with another three starts in the postseason.
- ▶ Originally a sixth-round draft choice by the Dallas Cowboys in 2008, he played in a total of 28 games for Kansas City and Miami from 2008-10.

BLB A.J. Hawk, 7th Year, Ohio State, D1-06

- ► Has either led the team or finished second in tackles in five of his six seasons in Green Bay. Leads the team with 75 tackles (56 solo) in 2012.
- ► Has appeared in 103 of a possible 105 regular-season games in his career, starting 100 of them.
- ► Tied for No. 1 among NFL linebackers in 2010 with a career-high three interceptions. Earned first career Pro Bowl selection in 2010.
- ► Has posted 805 tackles (573 solo), 11½ sacks, eight interceptions, 34 passes defensed, two forced fumbles and four fumble recoveries during his career.

MLB Brad Jones, 4th Year, Colorado, D7-09

- ► Came on in relief of D.J. Smith, who sustained a season-ending knee injury in Week 6 at Houston, and made his first career start on the inside (13 starts at OLB) at St. Louis in Week 7. Has registered 29 tackles (17 solo), a sack and a forced fumble in the last three games.
- ▶ Became a core member on special teams in 2011, appearing in a career-

- high 15 games and recording a career-best 11 coverage tackles.
- Worked at OLB for his first three seasons, including his rookie campaign of 2009 that saw him start seven games and register a career-high four sacks
- ▶ Began working at inside linebacker during 2012 training camp.

ROLB Clay Matthews, 4th Year, Southern California, D1b-09

- ▶ Became the first Packer since RB John Brockington (1971-73) to earn Pro Bowl recognition in each of his first three seasons in the NFL.
- ► Is tied for No. 4 in the NFL with nine sacks this season and is No. 4 in the league with 38.5 sacks since entering the league in 2009.
- ▶ Is the only player in franchise history to score a defensive TD (interception or fumble return) in each of his first three seasons in the league.
- Named first-team All-Pro by The Associated Press in 2010, the first Green Bay LB to earn that honor since Tim Harris in 1989. Finished second to Pittsburgh safety Troy Polamalu in the AP's Defensive Player of the Year voting.

LCB Tramon Williams, 6th Year, Louisiana Tech, FA-06

- ► Is tied for No. 1 in the league in interceptions (15) and ranks No. 1 in the NFL in INT return yards (296) since 2010 (including playoffs).
- ▶ Leads the team with 15 passes defensed this season.
- ▶ Despite suffering a shoulder injury in the 2011 season opener, went on to start 15 games last season and post career highs for tackles (65) and passes defensed (24). Also added four interceptions.
- ► With three interceptions during the 2010 playoffs, tied Joe Laws (1944) and Craig Newsome (1996) for the franchise single-postseason record.
- ► Is the only non-drafted free agent in the NFL to post four or more interceptions each of the past four seasons (2008-11).

RCB Sam Shields, 3rd Year, Miami, FA-10

- ► Appeared in 15 games with seven starts in 2011 and posted 36 tackles (32 solo), four interceptions, 14 passes defensed and a forced fumble.
- ► Made an impact in 2010 after making the team as a non-drafted rookie, earning the nickel CB job despite playing the position only one season in college.
- ► In Green Bay's NFC Championship win over Chicago in the 2010 season, became the first rookie in NFL history to record two INTs and a sack in a postseason contest.
- Played primarily wide receiver and special teams during his first three seasons at Miami.

SS Morgan Burnett, 3rd Year, Georgia Tech, D3-10

- ►Ranks No. 2 on the team with 73 tackles (44 solo) this season and is the only player on the club with a sack, a fumble recovery and a forced fumble.
- ▶ Enjoyed his first full season as a pro in 2011, joining NT B.J. Raji as the only two Green Bay defensive players to start all 16 regular-season games.
- ►In 2010, became only the second Packers rookie to open the season as a starter at safety since Chuck Cecil in 1988, joining then-teammate and three-time Pro Bowl selection Nick Collins (2005).
- ► Started the first four games of the 2010 season at SS before sustaining a season-ending knee injury vs. Detroit in Week 4.

FS M.D. Jennings, 2nd Year, Arkansas State, FA-11

- ►One of three non-drafted rookies to make Green Bay's opening-day roster in 2011.
- ▶Tied for second among Packers rookies in 2011 by appearing in 15 games in his first season, becoming a regular on special teams and recording nine tackles on the coverage units.
- ► A three-year starter at Arkansas State, he earned first-team All-Sun Belt recognition as a senior in 2010 when he set or tied career highs in almost every statistical category.



OFFENSE

WR: LT: LG: C: RG:	89 74 62 63 71	James Jones Marshall Newhouse Evan Dietrich-Smith Jeff Saturday Josh Sitton	18 <u>67</u> <u>64</u> 62 <u>64</u>	Randall Cobb <u>Don Barclay</u> <u>Greg Van Roten</u> Evan Dietrich-Smith <u>Greg Van Roten</u>	85	Greg Jennings
RT:	70	T.J. Lang	<u>67</u>	<u>Don Barclay</u>		
TE:	88	Jermichael Finley	83	Tom Crabtree	84	D.J. Williams
			82	Ryan Taylor	81	Andrew Quarless
WR:	87	Jordy Nelson	80	Donald Driver	<u>11</u>	Jarrett Boykin
QB:	12	Aaron Rodgers	<u>6</u>	<u>Graham Harrell</u>		
RB:	20	Alex Green	44	James Starks	34	Johnny White
FB:	30	John Kuhn				
				<u>DEFENSE</u>		
LDE:	79	Ryan Pickett	96	Mike Neal	<u>76</u>	Mike Daniels
NT:	90	B.J. Raji	79	Ryan Pickett		
RDE:	98	C.J. Wilson	<u>99</u>	<u>Jerel Worthy</u>		
LOLB:	93	Erik Walden	58	Frank Zombo	97	Vic So'oto
BLB:	50	A.J. Hawk	49	Robert Francois		
MLB:	59	Brad Jones	57	Jamari Lattimore	<u>56</u>	Terrell Manning
ROLB:	52	Clay Matthews	<u>54</u>	<u>Dezman Moses</u>	57	Jamari Lattimore
LCB:	38	Tramon Williams	24	Jarrett Bush	31	Davon House
RCB:	37	Sam Shields	<u>29</u>	Casey Hayward		
SS:	42	Morgan Burnett	<u>28</u>	Sean Richardson	21	Charles Woodson
FS:	43	M.D. Jennings	<u>22</u>	Jerron McMillian		
			SI	PECIAL TEAMS		
K:	2	Mason Crosby	8	Tim Masthay		
P:	8	Tim Masthay	2	Mason Crosby		
H:	8	Tim Masthay	18	Randall Cobb		
PR:	18	Randall Cobb	38	Tramon Williams	87	Jordy Nelson
KR:	18	Randall Cobb	37	Sam Shields	87	Jordy Nelson
LS:	61	Brett Goode	62	Evan Dietrich-Smith		

Rookies and first-year players are underlined

COACH LOCATIONS

- ► Coaches' Box: Dom Capers (defensive coordinator), Jerry Fontenot (tight ends), Joel Hilgenberg (assistant offensive line), Ben McAdoo (quarterbacks), Scott McCurley (defensive quality control), John Rushing (offensive assistant/special teams) and Joe Whitt (secondary cornerbacks).
- ▶ Sideline: Edgar Bennett (wide receivers), James Campen (offensive line), Tom Clements (offensive coordinator), Mike Eayrs (research and development), Kevin Greene (outside linebackers), Chad Morton (special teams assistant), Winston Moss (inside linebackers/asst. head coach), Darren Perry (secondary safeties), Shawn Slocum (special teams coordinator), Mike Trgovac (defensive line) and Alex Van Pelt (running backs).



HOW THE PACKERS WERE BUILT

Year	Record	Draft (29)	Waivers (3)	Free Agents (21)
1999	8-8	WR Donald Driver D7b		
2000	9-7			
2001	12-4			
2002	12-4			
2003	10-6			
2004	10-6			
2005	4-12	QB Aaron Rodgers D1		
2006	8-8	LB A.J. Hawk D1	CB Jarrett Bush (Car)	DT Ryan Pickett (UFA)
		WR Greg Jennings D2b		CB Tramon Williams
				DB Charles Woodson (UFA)
2007	13-3	WR James Jones D3a	FB John Kuhn (Pit)	
		K Mason Crosby D6c	, ,	
2008	6-10	WR Jordy Nelson D2a		LS Brett Goode
		TE Jermichael Finley D3		
		G Josh Sitton D4b		
2009	11-5	DT B.J. Raji D1a		LB Robert Francois
		LB Clay Matthews D1b		
		G/T T.J. Lang D4		
		LB Brad Jones D7		
2010	10-6	DE Mike Neal D2		TE Tom Crabtree
		S Morgan Burnett D3		C/G Evan Dietrich-Smith
		TE Andrew Quarless D5a		QB Graham Harrell
		T Marshall Newhouse D5b		P Tim Masthay
		RB James Starks D6		CB Sam Shields
		DE C.J. Wilson D7		LB Erik Walden
				LB Frank Zombo
2011	15-1	WR Randall Cobb D2		S M.D. Jennings
		RB Alex Green D3		LB Jamari Lattimore
		CB Davon House D4		
		TE D.J. Williams D5		
		TE Ryan Taylor D7a		
2012	6-3	DE Jerel Worthy D2a	RB Johnny White (Buf)	G/T Don Barclay
		CB Casey Hayward D2b	- , ,	WR Jarrett Boykin
		DE Mike Daniels D4a		LB Dezman Moses
		S Jerron McMillian D4b		S Sean Richardson
		LB Terrell Manning D5		C Jeff Saturday (UFA)
				LB Vic So'oto

2012 REGULAR-SEASON STATISTICS

	Packers	Opponent
TOTAL FIRST DOWNS	200	176
Rushing	45	41
Passing	124	117
Penalty	31	18
3rd Down: Made/Att.	50/120	44/126
3rd Down Pct.	41 7	34.9
4th Down: Made/Att.	2/5	6/14
4th Down Pct	40.0	42.9
POSSESSION AVG.	30:05	29:55
TOTAL NET YARDS	3141	3077
Avg. Per Game	349.0	341.9
Total Plays	592	599
Avg. Per Play	5.3	5.1
NET YARDS RUSHING	897	885
Avg. Per Game	99.7	98.3
Total Rushes	234	221
NET YARDS PASSING	2244	2192
Avg. Per Game	249.3	243.6
Sacked/Yards Lost	29/166	28/202
Gross Yards	2410	2394
Att./Completions	329/220	350/200
Completion Pct	66.9	57.1
HAD INTERCEPTED	5	10
PUNTS/AVERAGE	45/43.5	45/45.1
Net Punting Avg	45/39.8	45/39.5
PENALTIES/YARDS	53/509	77/654
FUMBLES/BALL LOST	8/3	10/2
TOUCHDOWNS	30	20
Rushing	2	6
Passing	26	13
Returns	2	1

SCORE BY PERIODS PACKERS OPPONENTS			21 52 16	Q2 76 59	Q3 30 53	Q4 81 59	OT 0 0	PTS 239 187
SCORING Mason Crosby. James Jones Randall Cobb Jordy Nelson Tom Crabtree Donald Driver Cedric Benson Jermichael Finley Greg Jennings. John Kuhn Dezman Moses PACKERS OPPONENTS. 2-Pt Conversions: Packers	0 8 7 5 3 2 1 1 1 1 30 20	0 0 0 0 0 0 0 1 0 0 1 0 2 6	-Pa 0 8 6 5 3 2 0 1 1 0 0 26 13	0 0 1 0 0 0 0 0 0 0 0 1 2 1	K-PAT 27/27 27/27 17/17	FG 10/15 10/15 10/15 16/18	\$ 0 0 0 0 0 0 0 0 0 0 0 0 0 0 0 0 0 0 0	PTS 57 48 42 32 18 12 6 6 6 239 187
		-	-					

SACKS: Clay Matthews 9, C.J. Wilson 2.5, Mike Daniels 2, Mike Neal 2, Nick Perry 2, D.J. Smith 2, Jerel Worthy 2, Erik Walden 1.0, Charles Woodson 1.5, Morgan Burnett 1, A.J. Hawk 1, Brad Jones 1, Dezman Moses 1, PACKERS 28, OPPONENTS 29

RUSHING	No	Yds	Avg	Long	TD
Alex Green	87	272	3.1	41	0
Cedric Benson	71	248	3.5	11	1
Aaron Rodgers	35	162	4.6	25	0
Randall Cobb	6	96	16.0	28	0
James Starks	23	80	3.5	14	0
John Kuhn	11	39	3.5	9	0
Graham Harrell	1	0	0.0	0	0
PACKERS	234	897	3.8	41	2
OPPONENTS	221	885	4.0	23t	6

RECEIVING		No	Yds	Aug	Long	TD
		45	500	Avg 9.3	Long 39t	6
Randall Cobb		40	532	13.3	52	5
James Jones		40	462	11.6	49	8
Jermichael Finley		29	271	9.3	31	1
Cedric Benson		14	97	6.9	18	0
Greg Jennings		12	78	6.5	13	1
Alex Green		11	90	8.2	19	0
John Kuhn		8	70	8.8	16	0
Donald Driver		7	65	9.3	26t	2
Tom Crabtree		6	183	30.5	72t	3
D.J. Williams.		4	37	9.3	12	0
Jarrett Boykin		3	16	5.3	9	0
James Starks		1	9	9.0	9	0
PACKERS		220	2410	11.0	72t	26
OPPONENTS		200	2394	12.0	80t	13
	•				•	
INTERCEPTIONS		No	Yds	Avq	Long	TD
Casey Hayward		4	37	9.3	20	0
Tramon Williams		2	38	19.0	38	0
Erik Walden		1	2	2.0	2	0
Jerron McMillian		1	0	0.0	0	0
Sam Shields		1	0	0.0	0	0
Charles Woodson		1	0	0.0	0	0
PACKERS		10	77	7.7	38	0
OPPONENTS		5	37	7.4	20	0
DUNTING						
PUNTING No.			Net		In 20 LG	Blk
Tim Masthay			39.8	4	24 65	1
PACKERS 44			39.8	4	24 65	1
OPPONENTS 44	2029	45.1	39.5	2	15 73	1
PUNT RETURNS	Ret	FC	Yds	Avq	Long	TD
Randall Cobb	19	14	211	11.1	75t	1
Sam Shields	1	0	0	0.0	0	0
PACKERS	20	14	211	10.6	75t	1
OPPONENTS	14	19	88	6.3	20	Ö
KICKOFF RETURNS		No	Yds	Avg	Long	TD
Randall Cobb		20	556	27.8	46	0
PACKERS		20	556	27.8	46	0
OPPONENTS		21	513	24.4	38	0
LILI D COVI C						
FIELD GOALS	1-19	20-2		30-39	40-49	50+
Mason Crosby	0/0		3/3	2/3	4/5	1/4
PACKERS	0/0	-	/3	2/3	4/5	1/4
OPPONENTS	0/0	6	/6	2/2	4/5	4/5

Crosby: () (48G, 35G, 54G) (29G, 40G) () (52WR, 51WL) () (47G, 58WR, 23G, 48G) (32RU, 25G) (44WL, 33G)
Opponents: (40G, 43G, 63G) (45G) () (20G, 27G, 48WL) (24G, 53WL, 50G, 28G) (51G) (50G, 43G) (38G, 22G, 32G) (20G)

<u>PASSING</u>	Att	Cmp	Yds	Cmp%	Yds/Att	TD	TD%	Int	Int%	Long	Sack/Lost	Rating
Aaron Rodgers	327	219	2383	66.9	7.29	25	7.6	5	1.5	72t	29/166	107.4
Tim Masthay	1	2	27	50.0	13.50	1	50.0	0	0.0	27t	0/0	135.4
PACKERS	328	220	2410	67.1	7.35	26	7.9	5	1.5	72t	29/166	108.3
OPPONENTS	350	200	2394	57.1	6.84	13	3.7	10	2.9	80t	28/202	78.7



2012 REGULAR-SEASON DEFENSIVE STATISTICS

Official totals - based on coaches' film review, through Nov. 4 vs. Arizona

Discourse	Total	0-1-		Sacks/	Int/	Fum	For	Pass
Player	Tackles	Solo FC	Asst	Yards	<u>Yards</u>	Rec	<u>Fum</u>	<u>Def</u>
A.J. Hawk		56	19	1.0/12.0	0/0	0	0	
Morgan Burnett		44	29	1.0/16.0	0/0			9
Charles Woodson		36	8	1.5/5.5	1/0	0	1	5
Tramon Williams		37	5	0.0/0.0	2/38	0	0	15
D.J. Smith		35	7	2.0/13.0	0/0	0	0	4
Ryan Pickett	. 41	12	29	0.0/0.0	0/0	0	0	0
Clay Matthews	. 40	30	10	9.0/62.5	0/0	0	1	3
Erik Walden	. 36	22	14	1.0/5.0	1/2	0	0	4
Brad Jones		19	12	1.0/8.0	0/0	0	1	1
Casey Hayward		24	6	0.0/0.0	4/37	0	1	12
Nick Perry		18	11	2.0/27.0	0/0	0	0	0
C.J. Wilson	. 29	14	15	2.5/9.0	0/0	0	0	1
M.D. Jennings		20	3	0.0/0.0	0/0	0	0	4
Sam Shields		17	5	0.0/0.0	1/0	0	0	7
Jerron McMillian	. 19	13	6	0.0/0.0	1/0	0	0	9
B.J. Raji	. 19	8	11	0.0/0.0	0/0	0	0	0
Jerel Worthy		9	7	2.0/14.0	0/0	0	0	0
Dezman Moses		1	9	1.0/0.0	0/0	0	0	0
Davon House		7	1	0.0/0.0	0/0	0	0	6
Mike Neal		6	2	2.0/19.0	0/0	0	0	0
Mike Daniels	. 8	5	3	2.0/11.0	0/0	0	0	0
Jarrett Bush		6	1	0.0/0.0	0/0	0	0	0
Phillip Merling		2	4	0.0/0.0	0/0	0	0	0
Totals		441	217	28.0/202.0	10/77	1	5	80

SPECIAL TEAMS

Player	TT	FR	FF
Jarrett Bush	8	1	0
Robert Francois	7	0	0
M.D. Jennings	6	0	0
Dezman Moses	5	0	0
Ryan Taylor	4	0	0
John Kuhn	3	0	0
Sean Richardson	3	0	0
Sam Shields	3	0	0
Casey Hayward	2	0	0
Brad Jones	2	0	0
Terrell Manning	2	0	0
Jerron McMillian	2	0	0
Jarrett Boykin	1	0	0
Brett Goode	1	0	0
Davon House	1	0	0
Jamari Lattimore	1	0	0
Brandon Saine	1	0	0
D.J. Williams	1	0	0
Totals	53	1	0

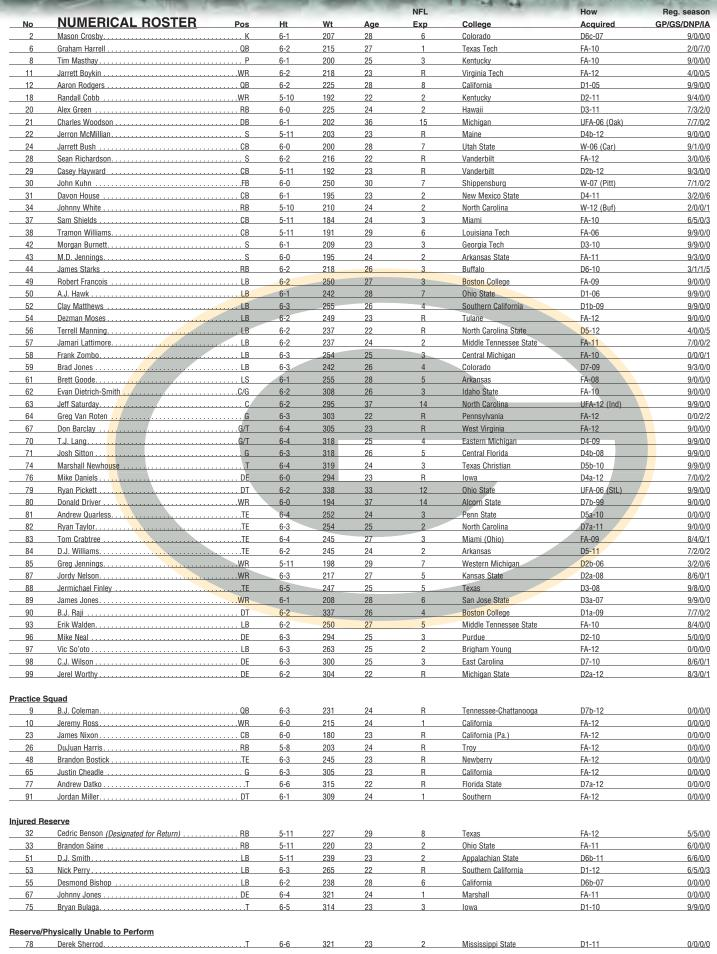
MISCELLANEOUS TACKLES

<u>Player</u>	Tackles
Cedric Benson	. 3
Donald Driver	
Jermichael Finley	
James Jones	
Jordy Nelson	
Marshall Newhouse	
Totals	

THE DOPE SHEET TYPE

						NFL		
No	ALPHABETICAL ROSTER	Pos	Ht	Wt	Birthdate	Exp	College	High School Hometown
67		G/T	6-4	305	4/18/89	R	West Virginia	Harmony, Pa.
	Barclay, Don						-	
11	Boykin, Jarrett	WR	6-2	218	11/4/89	R	Virginia Tech	Matthews, N.C.
42	Burnett, Morgan	S	6-1	209	1/13/89	3	Georgia Tech	College Park, Ga.
24	Bush, Jarrett	CB	6-0	200	5/21/84	7	Utah State	Vacaville, Calif.
18	Cobb, Randall	WR	5-10	192	8/22/90	2	Kentucky	Alcoa, Tenn.
-	•						•	
83	Crabtree, Tom	TE	6-4	245	11/4/85	3	Miami (Ohio)	Carroll, Ohio
2	Crosby, Mason	K	6-1	207	9/3/84	6	Colorado	Georgetown, Texas
76	Daniels, Mike	DE	6-0	294	5/5/89	R	Iowa	Blackwood, N.J.
-		C/G	6-2	308		3	Idaho State	
62	Dietrich-Smith, Evan				7/19/86			Salinas, Calif.
80	Driver, Donald	WR	6-0	194	2/2/75	14	Alcorn State	Houston, Texas
88	Finley, Jermichael	TE	6-5	247	3/26/87	5	Texas	Diboll, Texas
49	François, Robert	LB	6-2	250	5/14/85	3	Boston College	Byfield, Mass.
		LS				5	Arkansas	•
61	Goode, Brett		6-1	255	11/2/84			Fort Smith, Ark.
20	Green, Alex	RB	6-0	225	6/23/88	2	Hawaii	Portland, Ore.
6	Harrell, Graham	QB	6-2	215	5/22/85	1	Texas Tech	Ennis, Texas
50	Hawk, A.J	LB	6-1	242	1/6/84	7	Ohio State	Centerville, Ohio
	·							
29	Hayward, Casey	CB	5-11	192	9/9/89	R	Vanderbilt	Perry, Ga.
31	House, Davon	CB	6-1	195	7/10/89	2	New Mexico State	Palmdale, Calif.
85	Jennings, Greg	WR	5-11	198	9/21/83	7	Western Michigan	Kalamazoo, Mich.
43	Jennings, M.D.	S	6-0	195	7/25/88	2	Arkansas State	Calhoun City, Miss.
-	~ .							•
59	Jones, Brad	LB	6-3	242	4/1/86	4	Colorado	East Lansing, Mich.
89	Jones, James	WR	6-1	208	3/31/84	6	San Jose State	San Jose, Calif.
30	Kuhn, John	FB	6-0	250	9/9/82	7	Shippensburg	York, Pa.
70	Lang, T.J.	G/T	6-4	318	9/20/87	4	Eastern Michigan	Birmingham, Mich.
-	-							- · · · · · · · · · · · · · · · · · · ·
57	Lattimore, Jamari	LB	6-2	237	10/6/88	2	Middle Tennessee State	Hialeah, Fla.
56	Manning, Terrell	LB	6-2	237	4/16/90	R	North Carolina State	Laurinburg, N.C.
8	Masthay, Tim	Р	6-1	200	3/16/87	3	Kentucky	Murray, Ky.
52	Matthews, Clay	LB	6-3	255	5/14/86	4	Southern California	Agoura Hills, Calif.
22	McMillian, Jerron	S	5-11	203	4/2/89	R	Maine	Hillside, N.J.
54	Moses, Dezman	LB	6-2	249	1/4/89	R	Tulane	Willingboro, N.J.
96	Neal, Mike	DE	6-3	294	6/26/87	3	Purdue	Merrillville, Ind.
87	Nelson, Jordy	WR	6-3	217	5/31/85	5	Kansas State	Riley, Kan.
74	Newhouse, Mars <mark>ha</mark> ll	T	6-4	319	9/29/88	3	Texas Christian	Dallas, Texas
79	Pickett, Ryan	DT	6-2	338	10/8/79	12	Ohio State	Zephyrhills, Fla.
81	Quarless, Andrew	TE	6-4	252	10/6/88	3	Penn State	Aug. 27 (knee)
		DT				4		- , ,
90	Raji, B.J		6-2	337	7/11/86		Boston College	Washington Township, N.J.
28	Richardson, Sean	S	6-2	216	1/21/90	R	Vanderbilt	Linden, Ala.
12	Rodgers, Aaron	QB	6-2	225	12/2/83	8	California	Chico, Calif.
63	Saturday, Jeff	C	6-2	295	6/18/75	14	North Carolina	Decatur, Ga.
-								
37	Shields, Sam	CB	5-11	184	12/8/87	3	Miami	Sarasota, Fla.
71	Sitton, Josh	G	6-3	318	6/16/86	5	Central Florida	Pensacola, Fla.
97	So'oto, Vic	LB	6-3	263	8/19/87	2	Brigham Young	Carlsbad, Calif.
44	Starks, James	RB	6-2	218	2/25/86	3	Buffalo	Niagara Falls, N.Y.
82	Taylor, Ryan	IE	6-3	254	11/16/87	2	North Carolina	Winston-Salem, N.C.
64	Van Roten, Greg	G	6-3	303	2/26/90	R	Pennsylvania	Mineola, N.Y.
93		LB	6-2	250	8/21/85	5	Middle Tennessee State	Dublin, Ga.
	Walden, Erik						North Carolina	
3.4	Walden, Erik	RR			2/3/88	')		Asheville N.C.
34	White, Johnny	. RB	5-10	210	2/3/88	2		Asheville, N.C.
84	White, Johnny	TE	5-10 6-2	245	9/10/88	2	Arkansas	Little Rock, Ark.
	White, Johnny	TE	5-10					
84 38	White, Johnny. Williams, D.J. Williams, Tramon	TE CB	5-10 6-2 5-11	245 191	9/10/88 3/16/83	6	Arkansas Louisiana Tech	Little Rock, Ark. Napoleonville, La.
84 38 98	White, Johnny. Williams, D.J. Williams, Tramon. Wilson, C.J.	TE CB DE	5-10 6-2 5-11 6-3	245 191 300	9/10/88 3/16/83 3/30/87	6 3	Arkansas Louisiana Tech East Carolina	Little Rock, Ark. Napoleonville, La. Pinetown, N.C.
84 38 98 21	White, Johnny. Williams, D.J. Williams, Tramon. Wilson, C.J Woodson, Charles.	TE CB DE DB	5-10 6-2 5-11 6-3 6-1	245 191 300 202	9/10/88 3/16/83 3/30/87 10/7/76	6 3 15	Arkansas Louisiana Tech East Carolina Michigan	Little Rock, Ark. Napoleonville, La. Pinetown, N.C. Fremont, Ohio
84 38 98 21 99	White, Johnny. Williams, D.J. Williams, Tramon. Wilson, C.J.	TE CB DE DB	5-10 6-2 5-11 6-3 6-1 6-2	245 191 300	9/10/88 3/16/83 3/30/87	2 6 3 15 R	Arkansas Louisiana Tech East Carolina	Little Rock, Ark. Napoleonville, La. Pinetown, N.C.
84 38 98 21	White, Johnny. Williams, D.J. Williams, Tramon. Wilson, C.J Woodson, Charles.	TE CB DE DB	5-10 6-2 5-11 6-3 6-1	245 191 300 202	9/10/88 3/16/83 3/30/87 10/7/76	6 3 15	Arkansas Louisiana Tech East Carolina Michigan	Little Rock, Ark. Napoleonville, La. Pinetown, N.C. Fremont, Ohio
84 38 98 21 99	White, Johnny. Williams, D.J. Williams, Tramon. Wilson, C.J Woodson, Charles. Worthy, Jerel	TE CB DE DB	5-10 6-2 5-11 6-3 6-1 6-2	245 191 300 202 304	9/10/88 3/16/83 3/30/87 10/7/76 4/28/90	2 6 3 15 R	Arkansas Louisiana Tech East Carolina Michigan Michigan State	Little Rock, Ark. Napoleonville, La. Pinetown, N.C. Fremont, Ohio Huber Heights, Ohio
84 38 98 21 99	White, Johnny. Williams, D.J. Williams, Tramon. Wilson, C.J Woodson, Charles. Worthy, Jerel Zombo, Frank.	TE CB DE DB	5-10 6-2 5-11 6-3 6-1 6-2	245 191 300 202 304	9/10/88 3/16/83 3/30/87 10/7/76 4/28/90	2 6 3 15 R	Arkansas Louisiana Tech East Carolina Michigan Michigan State	Little Rock, Ark. Napoleonville, La. Pinetown, N.C. Fremont, Ohio Huber Heights, Ohio
84 38 98 21 99 58	White, Johnny. Williams, D.J. Williams, Tramon. Wilson, C.J Woodson, Charles. Worthy, Jerel Zombo, Frank.	TE CB DE DB DE	5-10 6-2 5-11 6-3 6-1 6-2 6-3	245 191 300 202 304 254	9/10/88 3/16/83 3/30/87 10/7/76 4/28/90 3/5/87	2 6 3 15 R 3	Arkansas Louisiana Tech East Carolina Michigan Michigan State Central Michigan	Little Rock, Ark. Napoleonville, La. Pinetown, N.C. Fremont, Ohio Huber Heights, Ohio Aug. 27 (hamstring)
84 38 98 21 99 58 Practice S	White, Johnny. Williams, D.J. Williams, Tramon. Wilson, C.J Woodson, Charles. Worthy, Jerel Zombo, Frank.	TE CB DE DB DE LB	5-10 6-2 5-11 6-3 6-1 6-2 6-3	245 191 300 202 304 254	9/10/88 3/16/83 3/30/87 10/7/76 4/28/90 3/5/87	2 6 3 15 R 3	Arkansas Louisiana Tech East Carolina Michigan Michigan State Central Michigan	Little Rock, Ark. Napoleonville, La. Pinetown, N.C. Fremont, Ohio Huber Heights, Ohio Aug. 27 (hamstring)
84 38 98 21 99 58	White, Johnny. Williams, D.J. Williams, Tramon. Wilson, C.J Woodson, Charles. Worthy, Jerel Zombo, Frank.	TE CB DE DB DE LB	5-10 6-2 5-11 6-3 6-1 6-2 6-3	245 191 300 202 304 254	9/10/88 3/16/83 3/30/87 10/7/76 4/28/90 3/5/87	2 6 3 15 R 3	Arkansas Louisiana Tech East Carolina Michigan Michigan State Central Michigan	Little Rock, Ark. Napoleonville, La. Pinetown, N.C. Fremont, Ohio Huber Heights, Ohio Aug. 27 (hamstring)
84 38 98 21 99 58 Practice S	White, Johnny. Williams, D.J. Williams, Tramon. Wilson, C.J Woodson, Charles. Worthy, Jerel Zombo, Frank.	TE CB DE DB DE LB	5-10 6-2 5-11 6-3 6-1 6-2 6-3	245 191 300 202 304 254	9/10/88 3/16/83 3/30/87 10/7/76 4/28/90 3/5/87	2 6 3 15 R 3	Arkansas Louisiana Tech East Carolina Michigan Michigan State Central Michigan	Little Rock, Ark. Napoleonville, La. Pinetown, N.C. Fremont, Ohio Huber Heights, Ohio Aug. 27 (hamstring)
84 38 98 21 99 58 Practice S 48 65 9	White, Johnny. Williams, D.J. Williams, Tramon. Wilson, C.J. Woodson, Charles. Worthy, Jerel Zombo, Frank. Squad Bostick, Brandon. Cheadle, Justin Coleman, B.J.	TE CB DE DB DE LB	5-10 6-2 5-11 6-3 6-1 6-2 6-3 6-3 6-3 6-3	245 191 300 202 304 254 245 305 231	9/10/88 3/16/83 3/30/87 10/7/76 4/28/90 3/5/87 5/3/89 3/11/89 9/16/88	2 6 3 15 R 3	Arkansas Louisiana Tech East Carolina Michigan Michigan State Central Michigan Newberry California Tennessee-Chattanooga	Little Rock, Ark. Napoleonville, La. Pinetown, N.C. Fremont, Ohio Huber Heights, Ohio Aug. 27 (hamstring) Florence, S.C. Bakersfield, Calif. Chattanooga, Tenn.
84 38 98 21 99 58 Practice S 48 65 9 77	White, Johnny. Williams, D.J. Williams, Tramon. Wilson, C.J. Woodson, Charles. Worthy, Jerel Zombo, Frank. Squad Bostick, Brandon. Cheadle, Justin Coleman, B.J. Datko, Andrew	TECBDEDBDEDETEGGB	5-10 6-2 5-11 6-3 6-1 6-2 6-3 6-3 6-3 6-3 6-3 6-6	245 191 300 202 304 254 245 305 231 315	9/10/88 3/16/83 3/30/87 10/7/76 4/28/90 3/5/87 5/3/89 3/11/89 9/16/88 8/15/90	2 6 3 15 R 3 R R R R	Arkansas Louisiana Tech East Carolina Michigan Michigan State Central Michigan Newberry California Tennessee-Chattanooga Florida State	Little Rock, Ark. Napoleonville, La. Pinetown, N.C. Fremont, Ohio Huber Heights, Ohio Aug. 27 (hamstring) Florence, S.C. Bakersfield, Calif. Chattanooga, Tenn. Fort Lauderdale, Fla.
84 38 98 21 99 58 Practice S 48 65 9 77 26	White, Johnny. Williams, D.J. Williams, Tramon. Wilson, C.J. Woodson, Charles. Worthy, Jerel Zombo, Frank. Squad Bostick, Brandon. Cheadle, Justin Coleman, B.J. Datko, Andrew Harris, DuJuan	TE CB DE DB DE LB TE G QB T	5-10 6-2 5-11 6-3 6-1 6-2 6-3 6-3 6-3 6-3 6-6 5-8	245 191 300 202 304 254 245 305 231 315 203	9/10/88 3/16/83 3/30/87 10/7/76 4/28/90 3/5/87 5/3/89 3/11/89 9/16/88 8/15/90 9/3/88	2 6 3 15 R 3 R R R R	Arkansas Louisiana Tech East Carolina Michigan Michigan State Central Michigan Newberry California Tennessee-Chattanooga Florida State Troy	Little Rock, Ark. Napoleonville, La. Pinetown, N.C. Fremont, Ohio Huber Heights, Ohio Aug. 27 (hamstring) Florence, S.C. Bakersfield, Calif. Chattanooga, Tenn. Fort Lauderdale, Fla. Brooksville, Fla.
84 38 98 21 99 58 Practice S 48 65 9 77	White, Johnny. Williams, D.J. Williams, Tramon. Wilson, C.J. Woodson, Charles. Worthy, Jerel Zombo, Frank. Squad Bostick, Brandon. Cheadle, Justin Coleman, B.J. Datko, Andrew	TE CB DE DB DE LB TE G QB T	5-10 6-2 5-11 6-3 6-1 6-2 6-3 6-3 6-3 6-3 6-3 6-6	245 191 300 202 304 254 245 305 231 315	9/10/88 3/16/83 3/30/87 10/7/76 4/28/90 3/5/87 5/3/89 3/11/89 9/16/88 8/15/90	2 6 3 15 R 3 R R R R	Arkansas Louisiana Tech East Carolina Michigan Michigan State Central Michigan Newberry California Tennessee-Chattanooga Florida State	Little Rock, Ark. Napoleonville, La. Pinetown, N.C. Fremont, Ohio Huber Heights, Ohio Aug. 27 (hamstring) Florence, S.C. Bakersfield, Calif. Chattanooga, Tenn. Fort Lauderdale, Fla.
84 38 98 21 99 58 Practice S 48 65 9 77 26	White, Johnny. Williams, D.J. Williams, Tramon. Wilson, C.J. Woodson, Charles. Worthy, Jerel Zombo, Frank. Squad Bostick, Brandon. Cheadle, Justin Coleman, B.J. Datko, Andrew Harris, DuJuan	TE CB DE DB DE LB TE G QB T	5-10 6-2 5-11 6-3 6-1 6-2 6-3 6-3 6-3 6-3 6-6 5-8	245 191 300 202 304 254 245 305 231 315 203	9/10/88 3/16/83 3/30/87 10/7/76 4/28/90 3/5/87 5/3/89 3/11/89 9/16/88 8/15/90 9/3/88	2 6 3 15 R 3 R R R R	Arkansas Louisiana Tech East Carolina Michigan Michigan State Central Michigan Newberry California Tennessee-Chattanooga Florida State Troy	Little Rock, Ark. Napoleonville, La. Pinetown, N.C. Fremont, Ohio Huber Heights, Ohio Aug. 27 (hamstring) Florence, S.C. Bakersfield, Calif. Chattanooga, Tenn. Fort Lauderdale, Fla. Brooksville, Fla.
84 38 98 21 99 58 Practice S 48 65 9 77 26 91 23	White, Johnny. Williams, D.J. Williams, Tramon. Wilson, C.J. Woodson, Charles. Worthy, Jerel Zombo, Frank. Squad Bostick, Brandon. Cheadle, Justin Coleman, B.J. Datko, Andrew Harris, DuJuan Miller, Jordan Nixon, James	TECBDEDELBTEGQBTRBDT	5-10 6-2 5-11 6-3 6-1 6-2 6-3 6-3 6-3 6-3 6-6 5-8 6-1 6-0	245 191 300 202 304 254 245 305 231 315 203 309 180	9/10/88 3/16/83 3/30/87 10/7/76 4/28/90 3/5/87 5/3/89 3/11/89 9/16/88 8/15/90 9/3/88 2/1/88	2 6 3 15 R 3 R R R R R	Arkansas Louisiana Tech East Carolina Michigan Michigan State Central Michigan Newberry California Tennessee-Chattanooga Florida State Troy Southern California (Pa.)	Little Rock, Ark. Napoleonville, La. Pinetown, N.C. Fremont, Ohio Huber Heights, Ohio Aug. 27 (hamstring). Florence, S.C. Bakersfield, Calif. Chattanooga, Tenn. Fort Lauderdale, Fla. Brooksville, Fla. Largo, Md. New Haven, Conn.
84 38 98 21 99 58 Practice S 48 65 9 77 26 91	White, Johnny. Williams, D.J. Williams, Tramon. Wilson, C.J. Woodson, Charles. Worthy, Jerel Zombo, Frank. Squad Bostick, Brandon. Cheadle, Justin Coleman, B.J. Datko, Andrew Harris, DuJuan Miller, Jordan	TE CB DE DE LB TE G QB T RB	5-10 6-2 5-11 6-3 6-1 6-2 6-3 6-3 6-3 6-3 6-6 5-8 6-1	245 191 300 202 304 254 245 305 231 315 203 309	9/10/88 3/16/83 3/30/87 10/7/76 4/28/90 3/5/87 5/3/89 3/11/89 9/16/88 8/15/90 9/3/88 2/1/88	2 6 3 15 R 3 R R R R R	Arkansas Louisiana Tech East Carolina Michigan Michigan State Central Michigan Newberry California Tennessee-Chattanooga Florida State Troy Southern	Little Rock, Ark. Napoleonville, La. Pinetown, N.C. Fremont, Ohio Huber Heights, Ohio Aug. 27 (hamstring) Florence, S.C. Bakersfield, Calif. Chattanooga, Tenn. Fort Lauderdale, Fla. Brooksville, Fla. Largo, Md.
84 38 98 21 99 58 Practice S 48 65 9 77 26 91 23 10	White, Johnny. Williams, D.J. Williams, Tramon. Wilson, C.J. Woodson, Charles. Worthy, Jerel Zombo, Frank. Squad Bostick, Brandon. Cheadle, Justin Coleman, B.J. Datko, Andrew Harris, DuJuan Miller, Jordan Nixon, James Ross, Jeremy	TECBDEDELBTEGQBTRBDT	5-10 6-2 5-11 6-3 6-1 6-2 6-3 6-3 6-3 6-3 6-6 5-8 6-1 6-0	245 191 300 202 304 254 245 305 231 315 203 309 180	9/10/88 3/16/83 3/30/87 10/7/76 4/28/90 3/5/87 5/3/89 3/11/89 9/16/88 8/15/90 9/3/88 2/1/88	2 6 3 15 R 3 R R R R R	Arkansas Louisiana Tech East Carolina Michigan Michigan State Central Michigan Newberry California Tennessee-Chattanooga Florida State Troy Southern California (Pa.)	Little Rock, Ark. Napoleonville, La. Pinetown, N.C. Fremont, Ohio Huber Heights, Ohio Aug. 27 (hamstring). Florence, S.C. Bakersfield, Calif. Chattanooga, Tenn. Fort Lauderdale, Fla. Brooksville, Fla. Largo, Md. New Haven, Conn.
84 38 98 21 99 58 Practice S 48 65 9 77 26 91 23	White, Johnny. Williams, D.J. Williams, Tramon. Wilson, C.J. Woodson, Charles. Worthy, Jerel Zombo, Frank. Squad Bostick, Brandon. Cheadle, Justin Coleman, B.J. Datko, Andrew Harris, DuJuan Miller, Jordan Nixon, James Ross, Jeremy	TECBDEDELBTEGQBTRBDT	5-10 6-2 5-11 6-3 6-1 6-2 6-3 6-3 6-3 6-3 6-6 5-8 6-1 6-0	245 191 300 202 304 254 245 305 231 315 203 309 180	9/10/88 3/16/83 3/30/87 10/7/76 4/28/90 3/5/87 5/3/89 3/11/89 9/16/88 8/15/90 9/3/88 2/1/88	2 6 3 15 R 3 R R R R R	Arkansas Louisiana Tech East Carolina Michigan Michigan State Central Michigan Newberry California Tennessee-Chattanooga Florida State Troy Southern California (Pa.)	Little Rock, Ark. Napoleonville, La. Pinetown, N.C. Fremont, Ohio Huber Heights, Ohio Aug. 27 (hamstring). Florence, S.C. Bakersfield, Calif. Chattanooga, Tenn. Fort Lauderdale, Fla. Brooksville, Fla. Largo, Md. New Haven, Conn.
84 38 98 21 99 58 Practice S 48 65 9 77 26 91 23 10	White, Johnny. Williams, D.J. Williams, Tramon Wilson, C.J. Woodson, Charles. Worthy, Jerel Zombo, Frank Squad Bostick, Brandon. Cheadle, Justin Coleman, B.J. Datko, Andrew Harris, DuJuan Miller, Jordan Nixon, James Ross, Jeremy	TE CB DE DE DE LB TE G QB T RB DT CB WR	5-10 6-2 5-11 6-3 6-1 6-2 6-3 6-3 6-3 6-3 6-6 5-8 6-1 6-0	245 191 300 202 304 254 245 305 231 315 203 309 180	9/10/88 3/16/83 3/30/87 10/7/76 4/28/90 3/5/87 5/3/89 3/11/89 9/16/88 8/15/90 9/3/88 2/1/88	2 6 3 15 R 3 R R R R R	Arkansas Louisiana Tech East Carolina Michigan Michigan State Central Michigan Newberry California Tennessee-Chattanooga Florida State Troy Southern California (Pa.)	Little Rock, Ark. Napoleonville, La. Pinetown, N.C. Fremont, Ohio Huber Heights, Ohio Aug. 27 (hamstring). Florence, S.C. Bakersfield, Calif. Chattanooga, Tenn. Fort Lauderdale, Fla. Brooksville, Fla. Largo, Md. New Haven, Conn.
84 38 98 21 99 58 Practice S 48 65 9 77 26 91 23 10 Injured Re	White, Johnny. Williams, D.J. Williams, Tramon. Wilson, C.J. Woodson, Charles. Worthy, Jerel Zombo, Frank. Squad Bostick, Brandon. Cheadle, Justin Coleman, B.J. Datko, Andrew Harris, DuJuan Miller, Jordan Nixon, James Ross, Jeremy.	TECBDE	5-10 6-2 5-11 6-3 6-1 6-2 6-3 6-3 6-3 6-3 6-6 5-8 6-1 6-0 6-0	245 191 300 202 304 254 245 305 231 315 203 309 180 215	9/10/88 3/16/83 3/30/87 10/7/76 4/28/90 3/5/87 5/3/89 3/11/89 9/16/88 8/15/90 9/3/88 2/1/88 2/2/88 3/16/88	2 6 3 15 R 3 R R R R 1 1 1 R	Arkansas Louisiana Tech East Carolina Michigan Michigan State Central Michigan Newberry California Tennessee-Chattanooga Florida State Troy Southern California (Pa.) California	Little Rock, Ark. Napoleonville, La. Pinetown, N.C. Fremont, Ohio Huber Heights, Ohio Aug. 27 (hamstring) Florence, S.C. Bakersfield, Calif. Chattanooga, Tenn. Fort Lauderdale, Fla. Brooksville, Fla. Largo, Md. New Haven, Conn. Elk Grove, Calif. Oct. 10 (foot)
84 38 98 21 99 58 Practice S 48 65 9 77 26 91 23 10 Injured Re 32 55	White, Johnny. Williams, D.J. Williams, Tramon. Wilson, C.J. Woodson, Charles. Worthy, Jerel Zombo, Frank. Squad Bostick, Brandon. Cheadle, Justin Coleman, B.J. Datko, Andrew Harris, DuJuan Miller, Jordan Nixon, James Ross, Jeremy. Benson, Cedric (Designated for Return) Bishop, Desmond	TECBDE	5-10 6-2 5-11 6-3 6-1 6-2 6-3 6-3 6-3 6-3 6-6 5-8 6-1 6-0 6-0 5-11 6-2	245 191 300 202 304 254 245 305 231 315 203 309 180 215	9/10/88 3/16/83 3/30/87 10/7/76 4/28/90 3/5/87 5/3/89 3/11/89 9/16/88 8/15/90 9/3/88 2/1/88 2/2/88 3/16/88	2 6 3 15 R 3 R R R R 1 1 1 R	Arkansas Louisiana Tech East Carolina Michigan Michigan State Central Michigan Newberry California Tennessee-Chattanooga Florida State Troy Southern California (Pa.) California Texas California	Little Rock, Ark. Napoleonville, La. Pinetown, N.C. Fremont, Ohio Huber Heights, Ohio Aug. 27 (hamstring) Florence, S.C. Bakersfield, Calif. Chattanooga, Tenn. Fort Lauderdale, Fla. Brooksville, Fla. Largo, Md. New Haven, Conn. Elk Grove, Calif. Oct. 10 (foot) Aug. 27 (hamstring)
84 38 98 21 99 58 Practice S 48 65 9 77 26 91 23 10 Injured Re 32 55 75	White, Johnny. Williams, D.J. Williams, Tramon. Wilson, C.J. Woodson, Charles. Worthy, Jerel Zombo, Frank. Squad Bostick, Brandon. Cheadle, Justin Coleman, B.J. Datko, Andrew Harris, DuJuan Miller, Jordan Nixon, James Ross, Jeremy.	TECBDE	5-10 6-2 5-11 6-3 6-1 6-2 6-3 6-3 6-3 6-3 6-3 6-6 5-8 6-1 6-0 6-0 5-11 6-2 6-5	245 191 300 202 304 254 245 305 231 315 203 309 180 215	9/10/88 3/16/83 3/30/87 10/7/76 4/28/90 3/5/87 5/3/89 3/11/89 9/16/88 8/15/90 9/3/88 2/1/88 2/2/88 3/16/88	2 6 3 15 R 3 R R R R 1 1 1 R	Arkansas Louisiana Tech East Carolina Michigan Michigan State Central Michigan Newberry California Tennessee-Chattanooga Florida State Troy Southern California (Pa.) California	Little Rock, Ark. Napoleonville, La. Pinetown, N.C. Fremont, Ohio Huber Heights, Ohio Aug. 27 (hamstring) Florence, S.C. Bakersfield, Calif. Chattanooga, Tenn. Fort Lauderdale, Fla. Brooksville, Fla. Largo, Md. New Haven, Conn. Elk Grove, Calif. Oct. 10 (foot)
84 38 98 21 99 58 Practice S 48 65 9 77 26 91 23 10 Injured Re 32 55	White, Johnny. Williams, D.J. Williams, Tramon. Wilson, C.J. Woodson, Charles. Worthy, Jerel Zombo, Frank. Squad Bostick, Brandon. Cheadle, Justin Coleman, B.J. Datko, Andrew Harris, DuJuan Miller, Jordan Nixon, James Ross, Jeremy. Benson, Cedric (Designated for Return) Bishop, Desmond	TECBDEDEDELBTECBTECBTETECBTETECBTECBTETECBTETECBTE	5-10 6-2 5-11 6-3 6-1 6-2 6-3 6-3 6-3 6-3 6-6 5-8 6-1 6-0 6-0 5-11 6-2	245 191 300 202 304 254 245 305 231 315 203 309 180 215	9/10/88 3/16/83 3/30/87 10/7/76 4/28/90 3/5/87 5/3/89 3/11/89 9/16/88 8/15/90 9/3/88 2/1/88 2/2/88 3/16/88	2 6 3 15 R 3 R R R R 1 1 1 R	Arkansas Louisiana Tech East Carolina Michigan Michigan State Central Michigan Newberry California Tennessee-Chattanooga Florida State Troy Southern California (Pa.) California Texas California	Little Rock, Ark. Napoleonville, La. Pinetown, N.C. Fremont, Ohio Huber Heights, Ohio Aug. 27 (hamstring) Florence, S.C. Bakersfield, Calif. Chattanooga, Tenn. Fort Lauderdale, Fla. Brooksville, Fla. Largo, Md. New Haven, Conn. Elk Grove, Calif. Oct. 10 (foot) Aug. 27 (hamstring)
84 38 98 21 99 58 Practice S 48 65 9 77 26 91 23 10 Injured Re 32 55 75 67	White, Johnny. Williams, D.J. Williams, Tramon. Wilson, C.J. Woodson, Charles. Worthy, Jerel Zombo, Frank. Squad Bostick, Brandon. Cheadle, Justin Coleman, B.J. Datko, Andrew Harris, DuJuan Miller, Jordan Nixon, James Ross, Jeremy Pserve Benson, Cedric (Designated for Return) Bishop, Desmond Bulaga, Bryan Jones, Johnny.	TECBDE	5-10 6-2 5-11 6-3 6-1 6-2 6-3 6-3 6-3 6-3 6-3 6-6 5-8 6-1 6-0 6-0 5-11 6-2 6-5 6-4	245 191 300 202 304 254 245 305 231 315 203 309 180 215 227 238 314 321	9/10/88 3/16/83 3/30/87 10/7/76 4/28/90 3/5/87 5/3/89 3/11/89 9/16/88 8/15/90 9/3/88 2/1/88 2/2/88 3/16/88 12/28/82 7/24/84 3/21/89 10/19/88	2 6 3 15 R 3 R R R R 1 1 1 8 6 3	Arkansas Louisiana Tech East Carolina Michigan Michigan State Central Michigan Newberry California Tennessee-Chattanooga Florida State Troy Southern California (Pa.) California Texas California lowa Marshall	Little Rock, Ark. Napoleonville, La. Pinetown, N.C. Fremont, Ohio Huber Heights, Ohio Aug. 27 (hamstring) Florence, S.C. Bakersfield, Calif. Chattanooga, Tenn. Fort Lauderdale, Fla. Brooksville, Fla. Largo, Md. New Haven, Conn. Elk Grove, Calif. Oct. 10 (foot) Aug. 27 (hamstring) Nov. 12 (hip) Aug. 27 (knee)
84 38 98 21 99 58 Practice S 48 65 9 77 26 91 23 10 Injured Re 32 55 75 67	White, Johnny. Williams, D.J. Williams, Tramon. Wilson, C.J. Woodson, Charles. Worthy, Jerel Zombo, Frank. Squad Bostick, Brandon. Cheadle, Justin Coleman, B.J. Datko, Andrew Harris, DuJuan Miller, Jordan Nixon, James Ross, Jeremy Benson, Cedric (Designated for Return) Bishop, Desmond Bulaga, Bryan Jones, Johnny. Perry, Nick	TECBDEDTCBDTCBDTDEDEDEDEDEDEDEDEDEDEDEDEDEDE	5-10 6-2 5-11 6-3 6-1 6-2 6-3 6-3 6-3 6-3 6-3 6-6 5-8 6-1 6-0 5-11 6-2 6-5 6-4 6-3	245 191 300 202 304 254 245 305 231 315 203 309 180 215 227 238 314 321 265	9/10/88 3/16/83 3/30/87 10/7/76 4/28/90 3/5/87 5/3/89 3/11/89 9/16/88 8/15/90 9/3/88 2/1/88 2/2/88 3/16/88 12/28/82 7/24/84 3/21/89 10/19/88 4/12/90	2 6 3 15 R 3 R R R R 1 1 1 R	Arkansas Louisiana Tech East Carolina Michigan Michigan State Central Michigan Newberry California Tennessee-Chattanooga Florida State Troy Southern California (Pa.) California Texas California lowa Marshall Southern California	Little Rock, Ark. Napoleonville, La. Pinetown, N.C. Fremont, Ohio Huber Heights, Ohio Aug. 27 (hamstring) Florence, S.C. Bakersfield, Calif. Chattanooga, Tenn. Fort Lauderdale, Fla. Brooksville, Fla. Largo, Md. New Haven, Conn. Elk Grove, Calif. Oct. 10 (foot) Aug. 27 (hamstring) Nov. 12 (hip) Aug. 27 (knee) Nov. 7 (wrist)
84 38 98 21 99 58 Practice S 48 65 9 77 26 91 23 10 Injured Re 32 55 75 67 53 33	White, Johnny. Williams, D.J. Williams, Tramon. Wilson, C.J. Woodson, Charles. Worthy, Jerel Zombo, Frank. Squad Bostick, Brandon. Cheadle, Justin Coleman, B.J. Datko, Andrew Harris, DuJuan Miller, Jordan Nixon, James Ross, Jeremy. Beserve Benson, Cedric (Designated for Return) Bishop, Desmond Bulaga, Bryan Jones, Johnny. Perry, Nick Saine, Brandon	TECBDEDBDELBTECGOBTCBTCBTCBTCBTCBTCBTCBTCBTCBTCBT	5-10 6-2 5-11 6-3 6-1 6-2 6-3 6-3 6-3 6-3 6-3 6-6 5-8 6-1 6-0 6-0 5-11 6-2 6-5 6-4 6-3 5-11	245 191 300 202 304 254 245 305 231 315 203 309 180 215 227 238 314 321 265 220	9/10/88 3/16/83 3/30/87 10/7/76 4/28/90 3/5/87 5/3/89 3/11/89 9/16/88 8/15/90 9/3/88 2/1/88 2/2/88 3/16/88 12/28/82 7/24/84 3/21/89 10/19/88 4/12/90 12/14/88	2 6 3 15 R 3 R R R R 1 1 1 8 6 3 1 1	Arkansas Louisiana Tech East Carolina Michigan Michigan State Central Michigan Newberry California Tennessee-Chattanooga Florida State Troy Southern California (Pa.) California Texas California lowa Marshall Southern California Ohio State	Little Rock, Ark. Napoleonville, La. Pinetown, N.C. Fremont, Ohio Huber Heights, Ohio Aug. 27 (hamstring) Florence, S.C. Bakersfield, Calif. Chattanooga, Tenn. Fort Lauderdale, Fla. Brooksville, Fla. Largo, Md. New Haven, Conn. Elk Grove, Calif. Oct. 10 (foot) Aug. 27 (hamstring) Nov. 12 (hip) Aug. 27 (knee) Nov. 7 (wrist) Oct. 15 (knee)
84 38 98 21 99 58 Practice S 48 65 9 77 26 91 23 10 Injured Re 32 55 75 67	White, Johnny. Williams, D.J. Williams, Tramon. Wilson, C.J. Woodson, Charles. Worthy, Jerel Zombo, Frank. Squad Bostick, Brandon. Cheadle, Justin Coleman, B.J. Datko, Andrew Harris, DuJuan Miller, Jordan Nixon, James Ross, Jeremy Benson, Cedric (Designated for Return) Bishop, Desmond Bulaga, Bryan Jones, Johnny. Perry, Nick	TECBDEDTCBDTCBDTDEDEDEDEDEDEDEDEDEDEDEDEDEDE	5-10 6-2 5-11 6-3 6-1 6-2 6-3 6-3 6-3 6-3 6-3 6-6 5-8 6-1 6-0 5-11 6-2 6-5 6-4 6-3	245 191 300 202 304 254 245 305 231 315 203 309 180 215 227 238 314 321 265	9/10/88 3/16/83 3/30/87 10/7/76 4/28/90 3/5/87 5/3/89 3/11/89 9/16/88 8/15/90 9/3/88 2/1/88 2/2/88 3/16/88 12/28/82 7/24/84 3/21/89 10/19/88 4/12/90	2 6 3 15 R 3 R R R R 1 1 1 R	Arkansas Louisiana Tech East Carolina Michigan Michigan State Central Michigan Newberry California Tennessee-Chattanooga Florida State Troy Southern California (Pa.) California Texas California lowa Marshall Southern California	Little Rock, Ark. Napoleonville, La. Pinetown, N.C. Fremont, Ohio Huber Heights, Ohio Aug. 27 (hamstring) Florence, S.C. Bakersfield, Calif. Chattanooga, Tenn. Fort Lauderdale, Fla. Brooksville, Fla. Largo, Md. New Haven, Conn. Elk Grove, Calif. Oct. 10 (foot) Aug. 27 (hamstring) Nov. 12 (hip) Aug. 27 (knee) Nov. 7 (wrist)
84 38 98 21 99 58 Practice S 48 65 9 77 26 91 23 10 Injured Re 32 55 75 67 53 33	White, Johnny. Williams, D.J. Williams, Tramon. Wilson, C.J. Woodson, Charles. Worthy, Jerel Zombo, Frank. Squad Bostick, Brandon. Cheadle, Justin Coleman, B.J. Datko, Andrew Harris, DuJuan Miller, Jordan Nixon, James Ross, Jeremy. Beserve Benson, Cedric (Designated for Return) Bishop, Desmond Bulaga, Bryan Jones, Johnny. Perry, Nick Saine, Brandon	TECBDEDBDELBTECGOBTCBTCBTCBTCBTCBTCBTCBTCBTCBTCBT	5-10 6-2 5-11 6-3 6-1 6-2 6-3 6-3 6-3 6-3 6-3 6-6 5-8 6-1 6-0 6-0 5-11 6-2 6-5 6-4 6-3 5-11	245 191 300 202 304 254 245 305 231 315 203 309 180 215 227 238 314 321 265 220	9/10/88 3/16/83 3/30/87 10/7/76 4/28/90 3/5/87 5/3/89 3/11/89 9/16/88 8/15/90 9/3/88 2/1/88 2/2/88 3/16/88 12/28/82 7/24/84 3/21/89 10/19/88 4/12/90 12/14/88	2 6 3 15 R 3 R R R R 1 1 1 8 6 3 1 1	Arkansas Louisiana Tech East Carolina Michigan Michigan State Central Michigan Newberry California Tennessee-Chattanooga Florida State Troy Southern California (Pa.) California Texas California lowa Marshall Southern California Ohio State	Little Rock, Ark. Napoleonville, La. Pinetown, N.C. Fremont, Ohio Huber Heights, Ohio Aug. 27 (hamstring) Florence, S.C. Bakersfield, Calif. Chattanooga, Tenn. Fort Lauderdale, Fla. Brooksville, Fla. Largo, Md. New Haven, Conn. Elk Grove, Calif. Oct. 10 (foot) Aug. 27 (hamstring) Nov. 12 (hip) Aug. 27 (knee) Nov. 7 (wrist) Oct. 15 (knee)
84 38 98 21 99 58 Practice S 48 65 9 77 26 91 23 10 Injured Re 32 55 75 67 53 33 51	White, Johnny. Williams, D.J. Williams, Tramon Wilson, C.J. Woodson, Charles. Worthy, Jerel Zombo, Frank Squad Bostick, Brandon. Cheadle, Justin Coleman, B.J. Datko, Andrew Harris, DuJuan Miller, Jordan Miller, Jordan Mixon, James Ross, Jeremy Beserve Benson, Cedric (Designated for Return) Bishop, Desmond Bulaga, Bryan Jones, Johnny, Perry, Nick Saine, Brandon Smith, D.J.	TECBDEDBDELBTECGOBTCBTCBTCBTCBTCBTCBTCBTCBTCBTCBT	5-10 6-2 5-11 6-3 6-1 6-2 6-3 6-3 6-3 6-3 6-3 6-6 5-8 6-1 6-0 6-0 5-11 6-2 6-5 6-4 6-3 5-11	245 191 300 202 304 254 245 305 231 315 203 309 180 215 227 238 314 321 265 220	9/10/88 3/16/83 3/30/87 10/7/76 4/28/90 3/5/87 5/3/89 3/11/89 9/16/88 8/15/90 9/3/88 2/1/88 2/2/88 3/16/88 12/28/82 7/24/84 3/21/89 10/19/88 4/12/90 12/14/88	2 6 3 15 R 3 R R R R 1 1 1 8 6 3 1 1	Arkansas Louisiana Tech East Carolina Michigan Michigan State Central Michigan Newberry California Tennessee-Chattanooga Florida State Troy Southern California (Pa.) California Texas California lowa Marshall Southern California Ohio State	Little Rock. Ark. Napoleonville, La. Pinetown, N.C. Fremont, Ohio Huber Heights, Ohio Aug. 27 (hamstring). Florence, S.C. Bakersfield, Calif. Chattanooga, Tenn. Fort Lauderdale, Fla. Brooksville, Fla. Largo, Md. New Haven, Conn. Elk Grove, Calif. Oct. 10 (foot) Aug. 27 (hamstring) Nov. 12 (hip) Aug. 27 (knee) Nov. 7 (wrist) Oct. 15 (knee)
84 38 98 21 99 58 Practice S 48 65 9 77 26 91 23 10 Injured Re 32 55 75 67 53 33 51 Reserve/P	White, Johnny. Williams, D.J. Williams, Tramon. Wilson, C.J. Woodson, Charles. Worthy, Jerel Zombo, Frank. Squad Bostick, Brandon. Cheadle, Justin Coleman, B.J. Datko, Andrew Harris, DuJuan Miller, Jordan Nixon, James Ross, Jeremy. Beserve Benson, Cedric (Designated for Return) Bishop, Desmond Bulaga, Bryan Jones, Johnny. Perry, Nick Saine, Brandon Smith, D.J.	TECBDEDBDELBTEGGTCGBTCCBTCCBTCCBTCCBTCCBTCCBTCCBTC	5-10 6-2 5-11 6-3 6-1 6-2 6-3 6-3 6-3 6-3 6-6 5-8 6-1 6-0 6-0 5-11 6-2 6-5 6-4 6-3 5-11 5-11	245 191 300 202 304 254 245 305 231 315 203 309 180 215 227 238 314 321 265 220 239	9/10/88 3/16/83 3/30/87 10/7/76 4/28/90 3/5/87 5/3/89 3/11/89 9/16/88 8/15/90 9/3/88 2/1/88 2/2/88 3/16/88 12/28/82 7/24/84 3/21/89 10/19/88 4/12/90 12/14/88 2/24/89	2 6 3 15 R 3 R R R R 1 1 1 R 1 8 6 3 3	Arkansas Louisiana Tech East Carolina Michigan Michigan State Central Michigan Newberry California Tennessee-Chattanooga Florida State Troy Southern California Texas California Iowa Marshall Southern California Ohio State Appalachian State	Little Rock, Ark. Napoleonville, La. Pinetown, N.C. Fremont, Ohio Huber Heights, Ohio Aug. 27 (hamstring) Florence, S.C. Bakersfield, Calif. Chattanooga, Tenn. Fort Lauderdale, Fla. Brooksville, Fla. Largo, Md. New Haven, Conn. Elk Grove, Calif. Oct. 10 (foot) Aug. 27 (hamstring) Nov. 12 (hip) Aug. 27 (knee) Nov. 7 (wrist) Oct. 15 (knee) Oct. 17 (knee)
84 38 98 21 99 58 Practice S 48 65 9 77 26 91 23 10 Injured Re 32 55 75 67 53 33 51	White, Johnny. Williams, D.J. Williams, Tramon Wilson, C.J. Woodson, Charles. Worthy, Jerel Zombo, Frank Squad Bostick, Brandon. Cheadle, Justin Coleman, B.J. Datko, Andrew Harris, DuJuan Miller, Jordan Miller, Jordan Mixon, James Ross, Jeremy Beserve Benson, Cedric (Designated for Return) Bishop, Desmond Bulaga, Bryan Jones, Johnny, Perry, Nick Saine, Brandon Smith, D.J.	TECBDEDBDELBTEGGTCGBTCCBTCCBTCCBTCCBTCCBTCCBTCCBTC	5-10 6-2 5-11 6-3 6-1 6-2 6-3 6-3 6-3 6-3 6-3 6-6 5-8 6-1 6-0 6-0 5-11 6-2 6-5 6-4 6-3 5-11	245 191 300 202 304 254 245 305 231 315 203 309 180 215 227 238 314 321 265 220	9/10/88 3/16/83 3/30/87 10/7/76 4/28/90 3/5/87 5/3/89 3/11/89 9/16/88 8/15/90 9/3/88 2/1/88 2/2/88 3/16/88 12/28/82 7/24/84 3/21/89 10/19/88 4/12/90 12/14/88	2 6 3 15 R 3 R R R R 1 1 1 8 6 3 1 1	Arkansas Louisiana Tech East Carolina Michigan Michigan State Central Michigan Newberry California Tennessee-Chattanooga Florida State Troy Southern California (Pa.) California Texas California lowa Marshall Southern California Ohio State	Little Rock, Ark. Napoleonville, La. Pinetown, N.C. Fremont, Ohio Huber Heights, Ohio Aug. 27 (hamstring) Florence, S.C. Bakersfield, Calif. Chattanooga, Tenn. Fort Lauderdale, Fla. Brooksville, Fla. Largo, Md. New Haven, Conn. Elk Grove, Calif. Oct. 10 (foot) Aug. 27 (hamstring) Nov. 12 (hip) Aug. 27 (knee) Nov. 7 (wrist) Oct. 15 (knee)

THE DOPE SHEET



THE DOPE SHEET

ROSTER BY POSITION

QUARTERBACK (2)

Graham Harrell
Aaron Rodgers

FULLBACK (1)

John Kuhn

RUNNING BACK (3)

Alex Green
James Starks
Johnny White

WIDE RECEIVER (6)

Jarrett Boykin
Randall Cobb
Donald Driver
Greg Jennings
James Jones
Jordy Nelson

TIGHT END (5)

Tom Crabtree
Jermichael Finley
Andrew Quarless
Ryan Taylor
D.J. Williams

OFFENSIVE LINE (7)

Don Barclay

Evan Dietrich-Smith

T.J. Lang

Marshall Newhouse

Jeff Saturday Josh Sitton

Greg Van Roten

DEFENSIVE LINE (6)

Mike Daniels
Mike Neal
Ryan Pickett
B.J. Raji
C.J. Wilson
Jerel Worthy

LINEBACKER (10)

Robert Francois
A.J. Hawk
Brad Jones
Jamari Lattimore
Terrell Manning
Clay Matthews

Erik Walden Frank Zombo

Vic So'oto

Dezman Moses

CORNERBACK (5)

Jarrett Bush

<u>Casey Hayward</u>

Davon House

Sam Shields

Tramon Williams

SAFETY (5)

Morgan Burnett M.D. Jennings <u>Jerron McMillian</u> <u>Sean Richardson</u>

Charles Woodson (also CB)

SPECIALIST (3)

Mason Crosby Brett Goode Tim Masthay

Rookies and first-year players are underlined

PRONUNCIATION GUIDE

PLAYERSDon Barclay.BAR-clayRobert Francois.Fran-swahBrett Goode.GEWDGraham HarrellHair-uhlJohn Kuhn.KOONTim Masthay.MASS-tayJerron McMillianJuh-ron Mick-mill-inRyan PickettPICK-ettAndrew QuarlessQUAR-lissB.J. Raji.Rah-jeeDerek SherrodSher-ROD

Josh Sitton Sitt-en

Vic So'otoSitt-enGreg Van RotenVan RO-tenTramon WilliamsTrah-mahnJerel WorthyJuh-rel

COACHES

James CampenKamp-enTom ClementsKlemm-intsJerry FontenotFon-tin-ohBen McAdooMack-ah-dooShawn SlocumSlow-kummMike TrgovacTer-guh-vac

TEAM STATISTICS/STARTERS

OF	EI	NSE	Ξ					Fir	st D	owns	s	Third	Fourth	То	tal Off	ense	Net	Rushi	ng	Net Passing			QB	Punts	Punts	Pen	Fumbles	2-pt	
Date/	Орр		_ 1	2	3	4	ОТ	Tot	Ru	Pa	Pe	Downs	Downs	PI	Yds	Avg	Att	Yds	ΤĎ	Att-Com-Int	Yds	TD	Sacked	No/Avg	NetAvg	No/Yds	No-Lost	Conv	Poss
9/9		SF	0	7	0	15	0	21	2	16	3	6-13	0-1	61	324	5.3	14	45	0	44-30-1	279	2	3	6/48.2	41.5	10/77	1-0	1-1	27:00
9/13		Chi	0	13	0	10	0	19	6	11	2	4-14	1-1	66	321	4.9	28	106	0	33-23-1	215	2	5	5/47.6	42.0	4/54	2-1	0-0	32:11
9/24	at	Sea	0	0	6	6	0	22	6	11	5	7-15	0-0	68	268	3.9	21	84	1	39-26-0	184	0	8	6/44.5	43.7	10/127	2-0	0-1	33:39
9/30		NO	7	14	0	7	0	30	5	21	4	4-8	1-1	66	421	6.4	25	102	0	41-31-1	319	4	0	2/41.0	39.0	7/43	1-1	0-0	24:32
10/7	at	Ind	7	14	0	6	0	21	6	11	4	4-13	0-0	61	356	5.8	24	149	1	32-20-1	207	3	5	7/45.1	43.3	9/89	0-0	0-1	24:44
10/14	at	Hou	14	7	7	14	0	25	5	16	4	5-14	0-1	70	427	6.1	31	99	0	37-24-0	328	6	2	5/34.2	30.4	4/51	0-0	0-0	27:59
10/21	at	StL	10	0	7	13	0	22	2	18	2	9-15	0-0	66	402	6.1	26	70	0	37-30-0	332	3	3	3/38.7	38.7	3/30	0-0	0-0	32:58
10/28		Jax	7	7	0	10	0	20	5	9	6	5-13	0-1	64	238	3.7	26	66	0	36-22-0	172	2	2	5/45.0	41.0	5/33	1-1	0-0	29:12
11/4		Ari	7	14	10	0	0	20	8	11	1	6-15	0-0	70	384	5.5	39	176	0	30-14-1	208	4	1	6/42.5	36.0	1/5	1-0	0-0	33:30
11/18	at	Det																											
11/25	at	NYG	i																										
12/2		Min																											
12/9		Det																											
12/16	at	Chi																											
12/23		Ten																											
12/30	at	Min																											
SEA	SON	l	52	76	30	81	0	200	45	124	31	50-120	2-5	592	3141	5.3	234	897	2	329-220-5	2244	26	29	45/43.5	39.8	53/504	8-3	1-3	30:05

DEF	EI	NSE	Ξ					F	rst D	own	s	Third	Fourth	Tota	al Offe	nse	Net	Rushi	ng	Net Passing			QB	Punts	Punts	Pen	Fumbles	2-pt	
Date/0	Орр		1	2	3	4	ОТ	To	Ru	Pa	Pe	Downs	Downs	PI	Yds	Avg	Att	Yds	ΤĎ	Att-Com-Int	Yds	TD	Sacked	No/Avg	NetAvg	No/Yds	No-Lost	Conv	Poss
9/9		SF	3	13	7	7	0	22	2 6	13	3	2-9	0-0	62	377	6.1	32	186	1	26-20-0	191	2	4	5/51.2	35.2	8/66	1-0	0-0	33:00
9/13		Chi	0	0	3	7	0	11	3	7	1	5-15	1-2	57	168	2.9	23	94	0	27-11-4	74	- 1	7	6/46.8	40.8	8/65	0-0	0-0	27:49
9/24	at	Sea	0	7	0	7	0	14	1 6	4	4	2-11	2-3	51	238	4.7	29	127	0	21-10-0	111	2	1	6/51.5	49.5	14/118	0-0	0-0	26:21
9/30		NO	7	7	10	3	0	25	5 1	23	1	9-17	1-1	75	474	6.3	19	45	0	54-35-0	429	3	2	3/36.0	36.0	10/72	0-0	0-0	30:28
10/7	at	Ind	0	3	16	11	0	28	8	16	4	8-20	0-1	89	464	5.2	30	119	1	55-31-1	345	2	4	5/44.6	40.8	9/100	1-0	1-2	35:16
10/14	at	Hou	0	10	7	7	0	23	3 6	16	1	5-12	0-0	69	321	4.7	28	90	2	38-22-3	231	0	3	4/51.5	45.8	7/69	1-0	0-0	32:01
10/21	at	StL	3	3	0	14	0	19	7	11	- 1	4-11	1-3	59	354	6.0	22	108	1	34-21-1	246	- 1	3	2/49.5	42.0	6/30	1-0	0-0	27:02
10/28		Jax	3	9	0	3	0	18	3 1	14	3	5-16	0-2	71	341	4.8	20	62	0	49-27-0	279	- 1	2	6/33.8	30.5	7/77	3-1	0-1	30:48
11/4		Ari	0	7	10	0	0	16	3	13	0	4-15	1-2	66	340	5.2	18	54	1	46-23-1	286	- 1	2	8/43.0	37.3	8/57	3-1	0-0	26:30
11/18	at	Det																											
11/25	at	NYG																											
12/2		Min																											
12/9		Det																											
12/16	at	Chi																											
12/23		Ten																											
12/30	at	Min																											
SEAS	SON		16	59	53	59	0	176	3 41	117	18	44-126	6-14	599	3077	5.1	221	885	6	350-200-10	2192	13	28	45/45.1	39.5	77/654	10-2	1-3	29:55

OFFEN	ICIVE.	CTAD	LEDC
OFFEI	131VE	SIAN	IENO

			Split End	3rd WR	<u>TE</u>	<u>LT</u>	<u>LG</u>	<u>C</u>	RG	<u>RT</u>	2nd TE	<u>Flanker</u>	<u>QB</u>	<u>RB</u>	<u>FB</u>	3rd TE
9/9		SF	G.Jennings	J.Jones	J.Finley	M.Newhouse	T.Lang	J.Saturday	J.Sitton	B.Bulaga		J.Nelson	A.Rodgers	C.Benson		
9/13		Chi	J.Jones		J.Finley	M.Newhouse	T.Lang	J.Saturday	J.Sitton	B.Bulaga	T.Crabtree	J.Nelson	A.Rodgers	C.Benson		
9/24	at	Sea	G.Jennings	J.Jones	J.Finley	M.Newhouse	T.Lang	J.Saturday	J.Sitton	B.Bulaga		J.Nelson	A.Rodgers	C.Benson		
9/30		NO	J.Jones		J.Finley	M.Newhouse	T.Lang	J.Saturday	J.Sitton	B.Bulaga	T.Crabtree		A.Rodgers	C.Benson	J.Kuhn	
10/7	at	Ind	J.Jones		J.Finley	M.Newhouse	T.Lang	J.Saturday	J.Sitton	B.Bulaga	T.Crabtree		A.Rodgers	C.Benson		D.Williams
10/14	at	Hou	J.Jones	R.Cobb	T.Crabtree	M.Newhouse	T.Lang	J.Saturday	J.Sitton	B.Bulaga		J.Nelson	A.Rodgers	A.Green		
10/21	at	StL	J.Jones	R.Cobb	J.Finley	M.Newhouse	T.Lang	J.Saturday	J.Sitton	B.Bulaga		J.Nelson	A.Rodgers	A.Green		
10/28		Jax	J.Jones		J.Finley	M.Newhouse	T.Lang	J.Saturday	J.Sitton	B.Bulaga	D.Williams	R.Cobb	A.Rodgers	A.Green		
11/4		Ari	J.Jones	R.Cobb	J.Finley	M.Newhouse	T.Lang	J.Saturday	J.Sitton	B.Bulaga		J.Nelson	A.Rodgers	J.Starks		
11/18	at	Det														
11/25	at	NYG														
12/2		Min														
12/9		Det														
12/16	at	Chi														

DEFENSIVE STARTERS LDE

Min

Det 12/16 at Chi 12/23 Ten 12/30 at Min

12/23 Ten 12/30 at Min

12/2

12/9

		LDE	IN I	<u>KDE</u>	LULB	DLD	IVILD	HULD	sra CB	LCB	HUD.	<u> </u>	<u> </u>	<u>sra s</u>
	SF	R.Pickett	B.Raji	C.Wilson	N.Perry	A.Hawk	D.Smith	C.Matthews		T.Williams	J.Bush	C.Woodson	M.Burnett	
	Chi	R.Pickett	B.Raji	J.Worthy	N.Perry	A.Hawk	D.Smith	C.Matthews		T.Williams	S.Shields	C.Woodson	M.Burnett	
at	Sea	R.Pickett	B.Raji	C.Wilson	N.Perry	A.Hawk	D.Smith	C.Matthews		T.Williams	S.Shields	C.Woodson	M.Burnett	
	NO	R.Pickett	B.Raji	C.Wilson	N.Perry	A.Hawk	D.Smith	C.Matthews		T.Williams	S.Shields	C.Woodson	M.Burnett	
at	Ind	R.Pickett	B.Raji	C.Wilson	E.Walden	A.Hawk	D.Smith	C.Matthews		T.Williams	S.Shields	C.Woodson	M.Burnett	
at	Hou	J.Worthy	R.Pickett	C.Wilson	N.Perry	A.Hawk	D.Smith	C.Matthews		T.Williams	S.Shields	C.Woodson	M.Burnett	
at	StL		R.Pickett	C.Wilson	E.Walden	A.Hawk	B.Jones	C.Matthews		T.Williams	C.Hayward	C.Woodson	M.Burnett	M.Jennings
	Jax	R.Pickett	B.Raji		E.Walden	A.Hawk	B.Jones	C.Matthews	D.House	T.Williams	C.Hayward	M.Burnett	M.Jennings	
	Ari	R.Pickett	B.Raji		E.Walden	A.Hawk	B.Jones	C.Matthews	D.House	T.Williams	C.Hayward	M.Burnett	M.Jennings	
at	Det													
at	NYG													
	at at at	Chi at Sea NO at Ind at Hou at StL Jax	SF R.Pickett Chi R.Pickett at Sea R.Pickett NO R.Pickett at Ind R.Pickett at Hou J.Worthy at StL Jax R.Pickett Ari R.Pickett at Det	SF R.Pickett B.Raji Chi R.Pickett B.Raji at Sea R.Pickett B.Raji at Ind R.Pickett B.Raji at Ind R.Pickett B.Raji at Hou J.Worthy R.Pickett at StL R.Pickett B.Raji Ari R.Pickett B.Raji at Det	SF R.Pickett B.Raji C.Wilson Chi R.Pickett B.Raji J.Worthy at Sea R.Pickett B.Raji C.Wilson NO R.Pickett B.Raji C.Wilson at Ind R.Pickett B.Raji C.Wilson at Hou J.Worthy R.Pickett C.Wilson at StL R.Pickett C.Wilson Ari R.Pickett B.Raji Ari R.Pickett B.Raji at Det	SF R.Pickett B.Raji C.Wilson N.Perry Chi R.Pickett B.Raji J.Worthy N.Perry at Sea R.Pickett B.Raji C.Wilson N.Perry NO R.Pickett B.Raji C.Wilson N.Perry at Ind R.Pickett B.Raji C.Wilson E.Walden at Hou J.Worthy R.Pickett C.Wilson N.Perry at StL R.Pickett C.Wilson E.Walden Ari R.Pickett B.Raji E.Walden at Det	SF R.Pickett B.Raji C.Wilson N.Perry A.Hawk Chi R.Pickett B.Raji J.Worthy N.Perry A.Hawk at Sea R.Pickett B.Raji C.Wilson N.Perry A.Hawk NO R.Pickett B.Raji C.Wilson N.Perry A.Hawk at Ind R.Pickett B.Raji C.Wilson E.Walden A.Hawk at Hou J.Worthy R.Pickett C.Wilson N.Perry A.Hawk at StL R.Pickett C.Wilson E.Walden A.Hawk Jax R.Pickett B.Raji E.Walden A.Hawk Ari R.Pickett B.Raji E.Walden A.Hawk at Det	SF R.Pickett B.Raji C.Wilson N.Perry A.Hawk D.Smith Chi R.Pickett B.Raji J.Worthy N.Perry A.Hawk D.Smith at Sea R.Pickett B.Raji C.Wilson N.Perry A.Hawk D.Smith NO R.Pickett B.Raji C.Wilson N.Perry A.Hawk D.Smith at Ind R.Pickett B.Raji C.Wilson N.Perry A.Hawk D.Smith at Hou J.Worthy B.Raji C.Wilson E.Walden A.Hawk D.Smith at Hou J.Worthy R.Pickett C.Wilson N.Perry A.Hawk D.Smith at StL R.Pickett C.Wilson E.Walden A.Hawk B.Jones Ari R.Pickett B.Raji E.Walden A.Hawk B.Jones Ari R.Pickett B.Raji E.Walden A.Hawk B.Jones at Det	SF R.Pickett B.Raji C.Wilson N.Perry A.Hawk D.Smith C.Matthews Chi R.Pickett B.Raji J.Worthy N.Perry A.Hawk D.Smith C.Matthews at Sea R.Pickett B.Raji C.Wilson N.Perry A.Hawk D.Smith C.Matthews NO R.Pickett B.Raji C.Wilson N.Perry A.Hawk D.Smith C.Matthews at Ind R.Pickett B.Raji C.Wilson N.Perry A.Hawk D.Smith C.Matthews at Hou J.Worthy R.Pickett C.Wilson N.Perry A.Hawk D.Smith C.Matthews at St. R.Pickett C.Wilson N.Perry A.Hawk D.Smith C.Matthews Ari R.Pickett B.Raji E.Walden A.Hawk B.Jones C.Matthews Ari R.Pickett B.Raji E.Walden A.Hawk B.Jones C.Matthews at Det	SF R.Pickett B.Raji C.Wilson N.Perry A.Hawk D.Smith C.Matthews Chi R.Pickett B.Raji J.Worthy N.Perry A.Hawk D.Smith C.Matthews at Sea R.Pickett B.Raji C.Wilson N.Perry A.Hawk D.Smith C.Matthews NO R.Pickett B.Raji C.Wilson N.Perry A.Hawk D.Smith C.Matthews at Ind R.Pickett B.Raji C.Wilson E.Walden A.Hawk D.Smith C.Matthews at Hou J.Worthy R.Pickett C.Wilson N.Perry A.Hawk D.Smith C.Matthews at StL R.Pickett C.Wilson E.Walden A.Hawk B.Jones C.Matthews Ari R.Pickett B.Raji E.Walden A.Hawk B.Jones C.Matthews Ari R.Pickett B.Raji E.Walden A.Hawk B.Jones C.Matthews D.House at Det	SF R.Pickett B.Raji C.Wilson N.Perry A.Hawk D.Smith C.Matthews T.Williams Chi R.Pickett B.Raji J.Worthy N.Perry A.Hawk D.Smith C.Matthews T.Williams at Sea R.Pickett B.Raji C.Wilson N.Perry A.Hawk D.Smith C.Matthews T.Williams NO R.Pickett B.Raji C.Wilson N.Perry A.Hawk D.Smith C.Matthews T.Williams at Ind R.Pickett B.Raji C.Wilson E.Walden A.Hawk D.Smith C.Matthews T.Williams at Hou J.Worthy R.Pickett C.Wilson N.Perry A.Hawk D.Smith C.Matthews T.Williams at StL R.Pickett C.Wilson N.Perry A.Hawk D.Smith C.Matthews T.Williams Ari R.Pickett B.Raji E.Walden A.Hawk B.Jones C.Matthews T.Williams Ari R.Pickett B.Raji E.Walden A.Hawk B.Jones C.Matthews T.Williams Ari R.Pickett B.Raji E.Walden A.Hawk B.Jones C.Matthews D.House T.Williams Ari R.Pickett B.Raji E.Walden A.Hawk B.Jones C.Matthews D.House T.Williams Ari R.Pickett B.Raji E.Walden A.Hawk B.Jones C.Matthews D.House T.Williams Ari R.Pickett B.Raji E.Walden A.Hawk B.Jones C.Matthews D.House T.Williams	SF R.Pickett B.Raji C.Wilson N.Perry A.Hawk D.Smith C.Matthews T.Williams J.Bush Chi R.Pickett B.Raji J.Worthy N.Perry A.Hawk D.Smith C.Matthews T.Williams S.Shields D.Smith C.Matthews T.Williams S.Shields N.Perry A.Hawk D.Smith C.Matthews T.Williams S.Shields N.Perry A.Hawk D.Smith C.Matthews T.Williams S.Shields N.Perry A.Hawk D.Smith C.Matthews T.Williams S.Shields A.Hawk D.Smith C.Matthews T.Williams S.Shields N.Perry A.Hawk B.Jones C.Matthews T.Williams C.Hayward Ari R.Pickett B.Raji E.Walden A.Hawk B.Jones C.Matthews D.House T.Williams C.Hayward Ari R.Pickett B.Raji E.Walden A.Hawk B.Jones C.Matthews D.House T.Williams C.Hayward A.Hawk D.Smith C.Matthews D.House T.Williams C.Hayward D.H	SF R.Pickett B.Raji C.Wilson N.Perry A.Hawk D.Smith C.Matthews T.Williams J.Bush C.Woodson C.Woodson R.Pickett B.Raji J.Worthy N.Perry A.Hawk D.Smith C.Matthews T.Williams S.Shields C.Woodson N.Perry A.Hawk D.Smith C.Matthews T.Williams S.Shields C.Woodson R.Pickett B.Raji C.Wilson N.Perry A.Hawk D.Smith C.Matthews T.Williams S.Shields C.Woodson A.Hawk D.Smith C.Matthews T.Williams S.Shields C.Woodson R.Pickett B.Raji C.Wilson N.Perry A.Hawk D.Smith C.Matthews T.Williams S.Shields C.Woodson R.Pickett C.Wilson N.Perry A.Hawk D.Smith C.Matthews T.Williams S.Shields C.Woodson R.Pickett C.Wilson N.Perry A.Hawk D.Smith C.Matthews T.Williams S.Shields C.Woodson R.Pickett C.Wilson R.Pickett C.Wilson N.Perry A.Hawk D.Smith C.Matthews T.Williams S.Shields C.Woodson R.Pickett R.Pickett C.Wilson R.Pickett R.Pickett C.Wilson R.Hawk B.Jones C.Matthews T.Williams C.Hayward M.Burnett R.Pickett B.Raji E.Walden A.Hawk B.Jones C.Matthews D.House T.Williams C.Hayward M.Burnett R.Pickett B.Raji E.Walden A.Hawk B.Jones C.Matthews D.House T.Williams C.Hayward M.Burnett R.Pickett Det	SF R.Pickett B.Raji C.Wilson N.Perry A.Hawk D.Smith C.Matthews T.Williams J.Bush C.Woodson M.Burnett C.Matthews T.Williams S.Shields C.Woodson M.Burnett M.Jennings C.Hayward M.Burnett M.Jennings Ari R.Pickett B.Raji E.Walden A.Hawk B.Jones C.Matthews D.House T.Williams C.Hayward M.Burnett M.Jennings at Det

INDIVIDUAL STATISTICS, OFFENSE

RUSHING	C.Benson	: A.Green	J.Sta	arks	J.Kuhn	J.White	: A.Rodgers
	No Yds Avg	Lq TD No Yds Ave	Lq TD No	Yds Avg Lq	TD No Yds A	va La TD No Yds Ava	Lq TD: No Yds Avq Lq TD
9/9 SF	9 18 2.0	4 0 : (Did Not I		(Inactive)		0.0 0 0 : (Not With Te	
9/13 Chi	20 81 4.1	11 0: 2 2 1.0	2 0:	(Inactive)	: 2 1 (0.5 1 0 : (Not With Te	eam) : 3 -6 -2.0 -2 0
9/24 at Sea	17 45 2.6	9 1: (Did Not I	Plav) :	(Inactive)	: 1 2 2	2.0 2 0 : (Not With Te	eam) : 2 17 8.5 16 0
9/30 NO	18 84 4.7	9 0 0 0 0.0	•	(Inactive)	: 1 5 5	5.0 5 0 : (Not With Te	eam) : 5 13 2.6 10 0
10/7 at Ind	7 20 2.9	9 0 10 63 6.3	41 0:	(Inactive)	: 2 9	1.5 7 1 : (Not With Te	
10/14 at Hou	(Injured Reserve			11 2.2 4	•	3.0 5 0 (Not With Te	
10/21 at StL	(Injured Reserve		15 0:	(Did Not Play)	3 16	5.3 9 0 : (Inactive	
10/28 Jax	(Injured Reserve		7 0:1	8 8.0 8	0 : (Inact		
11/4 Ari	(Injured Reserve			61 3.6 14			
11/18 at Det	(,	:	:		:	:	: : : : : : : : : : : : : : : : : : : :
11/25 at NYG		:	:		:		:
12/2 Min		:	:		:	:	<u>:</u>
12/9 Det		:	:				:
12/16 at Chi		:	:		:	:	<u>:</u>
12/23 Ten		:	:			:	:
12/30 at Min		:	:		:		
SEASON	71 248 3.5	11 1: 87 272 3.1	41 0:23	80 3.5 14	0:11 39 3	3.5 9 1: 0 0 0.0	0 0: 35 162 4.6 25 0
		46 32 90 283 3.1		759 4.1 40		3.1 18 11 20 72 3.6	

ADDITIONAL RUSHING: R.Cobb 1-28 vs. Chi (Sept. 13), 1-20 at Sea (Sept. 24), 1-19 at StL (Oct. 21), 3-29 vs. Ari (Nov. 4); G.Harrell 1-0 vs. NO (Sept. 30)

PASSING	A.Ro	odgers								G.H	arrell							
	<u>Att</u>	Com	Pct	Yds	Sk/Yd	TD	<u>Lg</u>	<u>Int</u>	Rtng	Att	Com	Pct	Yds	Sk/Yd	TD	Lg	<u>Int</u>	Rtng
9/9 SF	44	30	68.2	303	3/24	2	49	1	93.3				(Di	id Not Play)				
9/13 Chi	32	22	68.8	219	5/31	1	26t	1	85.3				(Di	id Not Play)				
9/24 at Sea	39	26	66.7	223	8/39	0	31	0	81.5				(Di	id Not Play)				
9/30 NO	41	31	75.6	319	0/0	4	20	1	119.9	0	0	0.0	0 `	0/0	0	0	0	-
10/7 at Ind	32	20	62.5	235	5/28	3	31t	1	103.0				(Di	id Not Play)				
10/14 at Hou	37	24	64.9	338	2/10	6	48t	0	133.8	0	0	0.0	0	0/0	0	0	0	-
10/21 at StL	37	30	81.1	342	3/10	3	52	0	132.2				(Di	id Not Play)				
10/28 Jax	35	22	62.9	186	2/14	2	31	0	95.7				(Di	id Not Play)				
11/4 Ari	30	14	46.7	218	1/10	4	72t	1	96.9				(Di	id Not Play)				
11/18 at Det													,					
11/25 at NYG																		
12/2 Min																		
12/9 Det																		
12/16 at Chi																		
12/23 Ten																		
12/30 at Min																		
SEASON	327	219	67.0	2383	29/166	25	72t	5	107.4	0	0	0.0	0	0/0	0	0	0	-
CAREER	2440	1600	65.6	19749 1	89/1185	157	93t	43	104.6	0	0	0.0	0	0/0	0	0	0	

<u>ADDITIONAL PASSING:</u> T.Masthay 1-1-0, 27 yards, 1 TD vs. Chi (Sept. 13), 1-0-0 vs. Jax (Oct. 28)

RECEIVING G.Jennings J.Nelson				elson	: J.Jones				: R.Cobb				J.Finley				D.Driver						
	No Yds	Avg Lg	TD: No '	Yds Avg	Lq TD :	No Yds	Avg	Lq	TD: No	yds c	Avq	Lq	TD:	No '	Yds	Avq	Lq '	TD:	No	Yds	Avq	Lq	TD
9/9 SF	5 34	6.8 10	0: 5	64 12.8	28 0:	4 81	20.3	49	1:	9 77	8.6	16	0 :	7	47	6.7	16	1:	0	0	0.0	Ō	0
9/13 Chi	ll)	nactive)	: 6	84 14.0	26 0 :	2 -1	-0.5	4	0 :	1 20	20.0	20	0 :	4	26	6.5	16	0 :	1	26	26.0	26t	1
9/24 at Sea	6 35	5.8 13	0: 2	19 9.5	13 0:	5 55	11.0	14	0:	1 -1	-1.0	-1	0:	4	60	15.0	31	0:	0	0	0.0	0	0
9/30 NO	1 9	9.0 9t	1: 8	93 11.6	18 1 :	5 56	11.2	20	2:	7 66	9.4	17	0 :	4	54	13.5	20	0 :	1	3	3.0	3	0
10/7 at Ind	(Ir	nactive)	: 2	29 14.5	19 0:	4 46	11.5	24	2:	4 82	20.5	31t	1 ;	3	11	3.7	6	0:	1	14	14.0	14	0
10/14 at Hou	l)	nactive)	: 9	121 13.4	41t 3:	3 33	11.0	18t	2:	7 102	14.6	24	0 :	2	12	6.0	11	0:	0	0	0.0	0	0
10/21 at StL	(Ir	nactive)	: 8	122 15.3	52 1	6 53	8.8	17	0 :	8 89	11.1	39t	2 :	2	31	15.5	18	0 :	1	2	2.0	2	0
10/28 Jax	(Ir	nactive)	:	(Inactive)	:	7 78	11.1	31	0:	5 28	5.6	14	1:	2	24	12.0	20	0:	2	10	5.0	6	1
11/4 Ari	(Ir	nactive)	: 0	0.0	0 0 :	4 61	15.3	28t	1 : :	3 37	12.3	21t	2 :	1	6	6.0	6	0 :	1	10	10.0	10	0
11/18 at Det			;		:				;				;					:					
11/25 at NYG			:		:				:				:					- :					
12/2 Min			:		:				:				:					:					
12/9 Det			:		:				:				:					:					
12/16 at Chi			i		:				:				:					:					
12/23 Ten			:		:				:				:					:					
12/30 at Min			÷		:				:				:					:					
SEASON	12 78	6.5 13	1 : 40	532 13.3	52 5	40 462	11.6	49	8 : 4	5 500	11.1	39t	6 :	29	271	9.3	31	1 :	7	65	9.3	26t	2
CAREER	401 6249	15.6 86t	50 208 3	063 14.7	93t 26 :2	27 3166	13.9	79t	28 : 7	875	12.5	61	7 : 1	166 2	089	12.6	62t	16 : 7	742 1	10125	13.6	85t	61

INDIVIDUAL STATISTICS, OFFENSE

RECEIVING	J.B	oykin	1			T.C	rabti	ree			.D.V	Villia	ms			R.T	aylo	r		:	С.В	enso	on		:	A.G	reer	ı		
	No	Yds	Avg	Lq	TD	: No	Yds	Avg	Lq	TD	: No	Yds	Avg	Lg	TD :	No	Yds	Avq	Lg	TD:	No	Yds	Avg	Lq	TD:	No	Yds	Avq	Lq '	ΓD
9/9 SF	_		nactive)	_	_	: 0	0		0	0	: 0	0	0.0	0	0	0	0	0.0	0	0 :	0	0	0.0	0	0:	_	(Did I	Not Pla	ay)	_
9/13 Chi		(Ir	nactive)			: 1	27	27.0	27t	1	: 1	6	6.0	6	0	0	0	0.0	0	0 :	4	35	8.8	17	0 :	0	0	0.0	0	0
9/24 at Sea		(Ir	nactive)			:	(Inacti	ve)		: 1	11	11.0	11	0	0	0	0.0	0	0 :	4	19	4.8	8	0:		(Did I	Not Pla	ay)	
9/30 NO		(Ir	nactive)			: 1	16	16.0	16	0	:	(Inactiv	e)		0	0	0.0	0	0 :	4	22	5.5	11	0 :	0	0	0.0	0	0
10/7 at Ind		(Ir	nactive)			: 1	6	6.0	6	0	: 2	20	10.0	12	0	0	0	0.0	0	0 :	2	21	10.5	18	0:	0	0	0.0	0	0
10/14 at Hou	0	0	0.0	0	0	: 2	62	31.0	48t	1	:	(Inactiv	e)		0	0	0.0	0	0 :	(In	jured I	Reserv	e - DF	R) :	1	8	8.0	8	0
10/21 at StL	0	0	0.0	0	0	: 0	0	0.0	0	0	: 0	0	0.0	0	0	0	0	0.0	0	0 :	(In	jured I	Reserv	e - DF	R) :	4	29	7.3	13	0
10/28 Jax	1	9	9.0	9	0	: 0	0	0.0	0	0	: 0	0	0.0	0	0	0	0	0.0	0	0 :	(In	jured I	Reserv	e - DF	R) :	4	28	7.0	12	0
11/4 Ari	2	7	3.5	6	0	: 1	72	72.0	72t	1	: 0	0	0.0	0	0	0	0	0.0	0	0 :	(In	jured I	Reserv	e - DF	R) :	2	25	12.5	19	0
11/18 at Det						:					:									:					:					
11/25 at NYG						:					:									:					:					
12/2 Min						:					:				:					:					:					
12/9 Det						:					:									:					:					
12/16 at Chi						:					:									:					:					
12/23 Ten						:					:									:					:					
12/30 at Min						:					:														:					
SEASON	3	16	5.3	9	0	: 6	183	30.5	72t	3	: 4	37	9.3	12	0	0	0	0.0	0	0 :	14	97	6.9	18	0:	11	90	8.2	19	0
CAREER	3	16	5.3	9	0	16	282	17.6	72t	4	. 6	50	8.3	12	0	1	4	4.0	4t	1 :	120	833	6.9	79	- 1	12	96	8.0	19	0

RECEIVING	J.S	tarks	;			J.K	uhn				. J.V	Vhite	į.		:	B.S	aine				:					:			
	No	Yds	Avg	Lq	TD	: No	Yds	Avg	Lq	TD	: No	Yds	Avg	Lq	TD :	No	Yds	Avq	Lq	TD	: <u>No</u>	Yds	Avg	Lq	TD	: No	Yds	Avg I	_g TD
9/9 SF		(Ir	nactive))		: 0	0	0.0	0	0	:	(Not	With T	eam)		0	0	0.0	0	0	:		_	_		:			
9/13 Chi		(Ìr	nactive)		: 3	23	7.7	16	0	:	(Not	With T	eam)		0	0	0.0	0	0	:					:			
9/24 at Sea		(Ìr	nactive)		: 3	25	8.3	10	0	:	(Not	With T	eam)	:	0	0	0.0	0	0	:					:			
9/30 NO		(Ìr	nactive)		: 0	0	0.0	0	0	:	(Not	With T	eam)		0	0	0.0	0	0	:					:			
10/7 at Ind		(Ìr	nactive)		: 1	6	6.0	6	0	:	(Not	With T	eam)	:	0	0	0.0	0	0	:					:			
10/14 at Hou	0	ò	0.0	0	0	: 0	0	0.0	0	0	:	(Not	With T	eam)	:	0	0	0.0	0	0	:					:			
10/21 at StL		(Did	Not Pla	ay)		: 1	16	16.0	16	0	:	` (1	Inactive	e) ´			(Injure	ed Res	erve)		:					:			
10/28 Jax	1	` 9	9.0	´´9	0	•	(Ir	active	e)		: 0	o`	0.0	0	0		(Injur	ed Res	erve)		:					:			
11/4 Ari	0	0	0.0	0	0	:	(Ìr	active	e)		: 0	0	0.0	0	0		(Injur	ed Res	serve)		:					:			
11/18 at Det						:			,		:						` ,		,		:					:			
11/25 at NYG						:					:				:						:					:			
12/2 Min						:					:										:					:			
12/9 Det						:					:				:						:					:			
12/16 at Chi						:					:										:					:			
12/23 Ten						:					:										:					:			
12/30 at Min						:					:										:					:			
SEASON	1	9	9.0	9	0	: 8	70	8.8	16	0	: 0	0	0.0	0	0	0	0	0.0	0	0	:					:			
CAREER	32	240	7.5	17	0	52	334	6.4	16	8	1	-3	-3.0	-3	0	10	69	6.9	22	0	:					:			

<u>RUSHING</u>	Α	.Greei	n								J.S	Stark	S								A.F	Rodg	ers						
	Fi	rst Ha	ılf		S	Seco	nd F	lalf			Fir	st Ha	ılf			Sec	ond l	Half	:	:	Fire	st Ha	alf		;	Sec	ond H	lalf	
	No Yd	s Avg	Lg	TD	No	Yds	Avg	Lg	TD	No	Yds	Avg	Lg	TD	No	Yds	Avg	Lg	TD	No	Yds	Avg	Lg	TD	No	Yds	Avg	Lg :	TD
9/9 SF		_	- (Did No	t Play)	_	_				_	_	(Inac	tive)		_	_		2	12	6.0	8	0	3	15	5.0	9	0
9/13 at Chi	1	2 2.0	2`	0	1	0	0.0	0	0					(Inac						0	0	0.0	0	0	3	-6	-2.0	-2	0
9/24 at Sea			(Did No	t Play)								(Inac	tive)					1	16	16.0	16	0	1	1	1.0	1	0
9/30 NO	0	0.0	0	0	0	0	0.0	0	0					(Inac	tive)					. 1	7	7.0	7	0	4	6	1.5	10	0
10/7 at Ind	3 1	3 4.3	9	0	7	50	7.1	41	0	:				(Inac						1	15	15.0	15	0	4	42	10.5	19	0
10/14 Hou	9 3	6 4.0	10	0	13	29	2.2	9	0	0	0	0.0	0	0	5	11	2.2	4	0	2	17	8.5	15	0	0	0	0.0	0	0
10/21 at StL	7 1	2 1.7	5	0	13	23	1.8	15	0	:			(Did No	t Plav	1)				: 0	0	0.0	0	0	2	0	0.0	1	0
10/28 at Jax	10 2	5 2.5	7	Ō	12	29	2.4	6	0		0	0.0	0	0	1	['] 8	8.0	8	0	2	5	2.5	4	Ō	1	-1	-1.0	-1	Ō
11/4 Ari	6 3	9 6.5	21	0	5	14	2.8	6	0	6	28	4.7	9	0	11	33	3.0	14	0	5	36	7.2	25	0	3	-3	-1.0	-1	0
11/18 Det																													
11/25 at NYG																				:									
12/2 at Min																													
12/9 Det																													
12/16 at Chi									:	:									:	:									
12/23 Ten																													
12/30 Min																				:									
SEASON	36 12	7 3.5	21	0	51	145	2.8	41	0	6	28	4.7	9	0	17	52	3.1	14	0	14	108	7.7	25	0	21	54	2.6	19	0

INDIVIDUAL STATISTICS, OFFENSE

PASSING		A.Rodo	gers																						
	Att	First H		Yds	Sk/Yd	TD	Lg	Int	Rtng			S Att	econd Com	Half Pct	Yds	Sk/\	'd T	D	Lg	<u>Int</u>	Rtn	α			
9/9 SF 9/13 Chi	20 21	15 14	75.0 66.7	131 128	2/17 4/30	1 0	28 21	0	108.5 83.0			24 11	15 8	62.5 72.7	172 91	1	<u>u .</u> /7 /1	1	49 26t	1	80. 89.	6			
9/24 at Sea 9/30 NO	15 22	12 17	80.0 77.3	86 165	8/39 0/0	0	14 20	0	90.6 137.3			24 19	14 14	58.3 73.7	137 154	(/0 /0	0	31	0	74. 92.	5			
10/7 at Ind 10/14 at Hou	17	11	64.7 71.4	122 187	0/0 0/0 1/6	2	31t	0	125.1 138.3			15	9	60.0 56.3	113	5/	28	1	26 48t	1 0	77.	9			
10/21 at StL	21 15	15 13	86.7	165	3/10	1	41t 52	0	134.7			16 22	17	77.3	151 177	(/4 /0	3	39t	0	127. 130.	3			
10/28 Jax 11/4 Ari	12 19	7 11	58.3 57.9	75 137	2/14 1/10	1 3	20 28t	0 1	104.5 98.0			23 11	15 3	65.2 27.3	111 81		/0 /0	1	31 72t	0	91. 88.				
11/18 at Det 11/25 at NYG																									
12/2 Min 12/9 Det																									
12/16 at Chi 12/23 Ten																									
12/30 at Min SEASON	162	115	71.0	1196	21/126	14	52	1	118.2			165	104	63.0	1187	8/4	10	11	72t	4	96.	7			
PASSING	(G.Harr	ell																						
	Att	First H		Vde	Sk/Yd	TD	lα	Int	Rtng			S Att	econd Com	Half Pct	Yds	Sk/\	<u>'d T</u>	D.	Lg	Int	Rtn	a			
9/9 SF 9/13 Chi	Att	Oom	100	(D	id Not Pl id Not Pl	ay)	-9		ııııg			Att	<u>oom</u>	100	143	(Did No	Play)	_	<u>-9</u>		11111	9			
9/24 at Sea 9/30 NO	0	0	0.0		id Not Pl 0/0		0	0				0	0	0.0	0	(Did No	Play)	0	0	0		_			
10/7 at Ind	0				id Not Pl		0	0	-			0	0			(Did No	Play)	0	0			-			
10/14 at Hou 10/21 at StL	U	0	0.0	(D	0/0 id Not Pl	ay)	U	U	-			U	U	0.0	0	(Did No	Play)	U	U	0		-			
10/28 Jax 11/4 Ari					id Not PI id Not PI	,										(Did No									
11/18 at Det 11/25 at NYG																									
12/2 Min 12/9 Det																									
12/16 at Chi 12/23 Ten																									
12/30 at Min SEASON	0	0	0.0	0	0/0	0	0	0	-			0	0	0.0	0	0/0)	0	0	0		_			
CLACOIT					0,0														_	_					
RECEIVING		nnings		-	0,0				J.Ne	Ison							.Jon	es							
		Half	5		Secon	d Hal		TD	First	Ison Half	<u>Lg</u>	TD	Secon			F	Jon irst l	Half	ı		ΓD I	Sec	ond H		TD
	G G.Je	Half s Avg	Lg 10		Secono lo Yds 2 13	d Hal		TD 0	First	Half	Lg 28 21	<u>TD</u> 0 0		<u>Avg</u> 7.7	lf <u>Lg</u> 9 26	TD N	irst <u>Yds</u>	Half S <u>Av</u>	g <u>l</u>		<u>FD</u> <u>I</u> 0 0	Sec No Y		Lg 49	1
RECEIVING	G G.Je First No Yd 3 2	Half s Avg	Lg 10	<u>TD</u> <u>N</u>	Secono lo Yds 2 13	d Hal	<u>Lg</u>	0	First No Yo 2 4 4 4 2	t Half ds <u>Avg</u> 41 20.5	28	0	No Yds 3 23	Avg 7.7 20.5 0.0	Lg 9	TD N 0 0 0	irst <u>yds</u> (Half S Av 0 0 5 -5 1 10	g ! .0 .0	Lg :	0	Sec No Y 4 1 3	ds <u>Ave</u> 81 20.	Lg 49 49 43 13	1 0 0
9/9 SF 9/13 Chi 9/24 at Sea	G G.Je First No Yd 3 2	Half s Avg 1 7.0 4 7.0	Lg 10	TD 0 (Inactive 0 1 (Inactive 1)	Secono lo Yds 2 13 /e) 4 21 0 0 /e)	d Hal Avg 6.5	Lg 9	0	First No You 2 4 4 4 2 2 2 2 2 2 2 2	t Half ds Avg 41 20.5 43 10.8 19 9.5 33 16.5 29 14.5	28 21 13	0 0 0 0	No Yds 3 23 2 41 0 0	7.7 20.5 0.0 10.0 0.0	Lg 9 26 0	F N N O O O O O O O O O O O O O O O O O	irst 2	Half S <u>Av</u> O 0 5 -5 1 10 3 9 6 6	g ! .0 .0 .5 .3	Lg 0 -5 14	0 0 0	Sec No Y 4 1 3 2 3	ds Ave 81 20.3 4 4.1 34 11.3 28 14.0 40 13.3	Lg 3 49 0 4 3 13 0 20 3 24	1 0 0
9/9 SF 9/13 Chi 9/24 at Sea 9/30 NO 10/7 at Ind 10/14 at Hou 10/21 at StL	G G.Je First No Yd 3 2	Half s Avg 1 7.0 4 7.0	Lg 10	TD 0 (Inactive 0 1 (Inactive (Inactive (Inacti	Secondo Yds 2 13 (/e) 4 21 0 0 (/e) (/e) (/e) (/e) (/e) (/e) (/e)	d Hal Avg 6.5	Lg 9	0	First No You 2 4 4 4 4 4 4 4 4 4 4 4 4 4 4 4 4 4 4	t Half ds Avg 41 20.5 43 10.8 19 9.5 33 16.5	28 21 13 18 19	0 0 0 0 0 2 1	No Yds 3 23 2 41 0 0 6 60 0 0 4 39 3 36	7.7 20.5 0.0 10.0 0.0 9.8	Lg 9 26 0 16 0	TD N 0 0 0 1 0 1 1 0 1 1 1 1 1 1 1 1 1 1 1 1	irst Yds Yds	Half 5 Av 0 0 5 -5 1 10 8 9 6 6 5 7	g ! .0 .0 .5 .3 .0 .5	L g -5 0 -5 14 14t 6t 9	0 0 0 2 1	Sec No Y 4 1 3 2 3 1 4	ds Ave 81 20.3 4 4.1 34 11.3 28 14.1 40 13.3 18 18.1 38 9.1	Lg 3 49 0 4 3 13 0 20 3 24 0 18t 5 17	1 0 0 0 1
9/9 SF 9/13 Chi 9/24 at Sea 9/30 NO 10/7 at Ind 10/14 at Hou 10/21 at Stl 10/28 Jax 11/4 Ari	G G.Je First No Yd 3 2	Half s Avg 1 7.0 4 7.0	Lg 10	TD 0 (Inactive 0 1 (Inactive (Inactive (Inacti	Secondary 13 (19) (19) (19) (19) (19) (19) (19) (19)	d Hal Avg 6.5	Lg 9	0	First No You 2 4 4 4 4 4 4 4 4 4 4 4 4 4 4 4 4 4 4	t Half ds Avg 41 20.5 43 10.8 19 9.5 33 16.5 29 14.5 82 16.4	28 21 13 18 19 41t	0 0 0 0 0	No Yds 3 23 2 41 0 0 6 60 0 0 4 39 3 36	7.7 20.5 0.0 10.0 0.0 9.8 12.0	Lg 9 26 0 16 0 16	TD N 0 0 0 1 0 1 0	irst Yds Yds	Half 2 Av 0 0 5 -5 1 10 3 9 6 6 5 7 7	2 g <u>!</u> .0 .0 .5 .3 .0 .5 .5	0 -5 14 14t 6t 9 10	0 0 0 2 1 1	Sec No Y 4 1 3 2 3 1 4	ds Ave 20.3 4 4.1 34 11.3 28 14.1 40 13.3 18 18.1	Lg 3 49 0 4 3 13 0 20 3 24 0 18t 5 17 0 31	1 0 0 0 1 1 0
9/9 SF 9/13 Chi 9/24 at Sea 9/30 NO 10/7 at Ind 10/14 at Hou 10/21 at StL 10/28 Jax 11/4 Ari 11/18 at Det 11/25 at NYG	G G.Je First No Yd 3 2	Half s Avg 1 7.0 4 7.0	Lg 10	TD 0 (Inactive 0 1 (Inactive (Inactive (Inacti	Secondo Yds 2 13 13 14 15 16 16 16 16 16 16 16 16 16 16 16 16 16	d Hal Avg 6.5	Lg 9	0	First No You 2 4 4 4 4 4 4 4 4 4 4 4 4 4 4 4 4 4 4	t Half ds Avg 41 20.5 43 10.8 19 9.5 33 16.5 29 14.5 82 16.4 86 17.2	28 21 13 18 19 41t 52	0 0 0 0 0 2 1 (Inact	No Yds 3 23 2 41 0 0 6 60 0 0 4 39 3 36 ive)	7.7 20.5 0.0 10.0 0.0 9.8 12.0	Lg 9 26 0 16 0 16 18	TD N 0 0 0 1 0 1 0	irst Yds Yds	Half 2 Av 0 0, 5 -5, 1 10, 3 9, 6 6, 7, 5 7, 2 12,	2 g <u>!</u> .0 .0 .5 .3 .0 .5 .5	0 -5 14 14t 6t 9 10	0 0 0 2 1 1 0	Sec No Y 4 1 3 2 3 1 4 6	ds Ave 81 20.3 4 4.1 34 11.3 28 14.1 40 13.3 18.1 8.1 8.6 11.1	Lg 3 49 0 4 3 13 0 20 3 24 0 18t 5 17 0 31	1 0 0 0 1 1 0
9/9 SF 9/13 Chi 9/24 at Sea 9/30 NO 10/7 at Ind 10/14 at Hot 10/28 Jax 11/4 Ari 11/18 at Det 11/25 at NYG 12/2 Min Det	G G.Je First No Yd 3 2	Half s Avg 1 7.0 4 7.0	Lg 10	TD 0 (Inactive 0 1 (Inactive (Inactive (Inacti	Secondo Yds 2 13 13 14 15 16 16 16 16 16 16 16 16 16 16 16 16 16	d Hal Avg 6.5	Lg 9	0	First No You 2 4 4 4 4 4 4 4 4 4 4 4 4 4 4 4 4 4 4	t Half ds Avg 41 20.5 43 10.8 19 9.5 33 16.5 29 14.5 82 16.4 86 17.2	28 21 13 18 19 41t 52	0 0 0 0 0 2 1 (Inact	No Yds 3 23 2 41 0 0 6 60 0 0 4 39 3 36 ive)	7.7 20.5 0.0 10.0 0.0 9.8 12.0	Lg 9 26 0 16 0 16 18	TD N 0 0 0 1 0 1 0	irst Yds Yds	Half 2 Av 0 0, 5 -5, 1 10, 3 9, 6 6, 7, 5 7, 2 12,	2 g <u>!</u> .0 .0 .5 .3 .0 .5 .5	0 -5 14 14t 6t 9 10	0 0 0 2 1 1 0	Sec No Y 4 1 3 2 3 1 4 6	ds Ave 81 20.3 4 4.1 34 11.3 28 14.1 40 13.3 18.1 8.1 8.6 11.1	Lg 3 49 0 4 3 13 0 20 3 24 0 18t 5 17 0 31	1 0 0 0 1 1 0
9/9 SF 9/13 Chi 9/24 at Sea 9/30 NO 10/7 at Ind 10/14 at Hou 10/21 at StL 10/28 Jax 11/4 Ari 11/18 Ari 11/125 at NYG 12/2 Min	G G.Je First No Yd 3 2	Half s Avg 1 7.0 4 7.0	Lg 10	TD 0 (Inactive 0 1 (Inactive (Inactive (Inacti	Secondo Yds 2 13 13 14 15 16 16 16 16 16 16 16 16 16 16 16 16 16	d Hal Avg 6.5	Lg 9	0	First No You 2 4 4 4 4 4 4 4 4 4 4 4 4 4 4 4 4 4 4	t Half ds Avg 41 20.5 43 10.8 19 9.5 33 16.5 29 14.5 82 16.4 86 17.2	28 21 13 18 19 41t 52	0 0 0 0 0 2 1 (Inact	No Yds 3 23 2 41 0 0 6 60 0 0 4 39 3 36 ive)	7.7 20.5 0.0 10.0 0.0 9.8 12.0	Lg 9 26 0 16 0 16 18	TD N 0 0 0 1 1 0 1	irst Yds Yds	Half 2 Av 0 0, 5 -5, 1 10, 3 9, 6 6, 7, 5 7, 2 12,	2 g <u>!</u> .0 .0 .5 .3 .0 .5 .5	0 -5 14 14t 6t 9 10	0 0 0 2 1 1 0	Sec No Y 4 1 3 2 3 1 4 6	ds Ave 81 20.3 4 4.1 34 11.3 28 14.1 40 13.3 18.1 8.1 8.6 11.1	Lg 3 49 0 4 3 13 0 20 3 24 0 18t 5 17 0 31	1 0 0 0 1 1 0
9/9 SF 9/13 Chi 9/24 at Sea 9/30 NO 10/7 at Ind 10/14 at Hou 10/21 at StL 11/4 Ari 11/18 at Det 11/25 at NYG 12/2 Min 12/9 Min 12/16 at Chi 12/23 Ten	<u>G</u> G.Jer First <u>No Yd</u> 3 2 2 1	Half s Avg 1 7.0 4 7.0	Lg 10	TD 0 (Inactive 0 1 (Inactive (Inactive (Inacti	Secono lo Yds 2 13 ye) 4 21 0 0 ye) ye) ye) ye) ye)	d Hal Avg 6.5	Lg 9	0 0 0	First No You 2 4 4 4 4 4 4 4 4 4 4 4 4 4 4 4 4 4 4	t Half ds Avg 41 20.5 43 10.8 19 9.5 33 16.5 29 14.5 82 16.4 86 17.2 0 0.0	28 21 13 18 19 41t 52	0 0 0 0 0 2 1 (Inact	No Yds 3 23 2 41 0 0 6 60 0 0 4 39 3 36 ive)	Avg 7.7 20.5 0.0 10.0 0.0 9.8 12.0	Lg 9 26 0 16 0 16 18	TD N 0 0 0 1 1 0 1	irst Yds Yds O O O O O O O O O	Half	g 1 .0 .0 .5 .5 .3 .0 .5 .5 .5 .0 .0 .3	Lg -5 -14 14t 6t 9 10 12 28t	0 0 0 2 1 1 0 0	Sec No Y 4 1 3 2 3 1 4 6 0	ds Ave 81 20.3 4 4.1 34 11.3 28 14.1 40 13.3 18.1 8.1 8.6 11.1	Lg 49 49 4 4 4 4 4 4 4 4 4 4 4 4 4 4 4 4	1 0 0 0 1 1 0 0 0
9/9 SF 9/13 Chi 9/24 at Sea 9/30 NO 10/7 at hou 10/21 at StL 10/28 Jax 11/4 Ari 11/18 at Det 11/25 at NYG 12/2 Min 12/19 Det 12/19 Ten 12/39 at Min	G G.Je First No Yd 3 2 2 1 1	Half s Avg 1 7.0 4 7.0 9 9.0	Lg 10 13 9t	TD N 0 (Inactiv 0 1 (Inactiv (Inactiv (Inactiv	Secondo Yds 2 13 //e) 4 21 0 0 //e) //e) //e) //e //e //e //e //e //e	d Hal Avg 6.5 5.3 0.0	<u>Lg</u> 9 9 0	0 0 0	First No Ye 4 2 2 5 5 0 J.Fin	t Half ds Avg 41 20.5 43 10.8 43 10.8 33 16.5 29 14.5 82 16.4 86 17.2 0 0.0	28 21 13 18 19 41t 52 0	0 0 0 0 2 1 (Inact	No Yds 3 23 2 41 0 0 0 6 60 0 0 4 39 3 36 ive) 0 0	Avg 7.7 20.5 0.0 10.0 0.0 9.8 12.0 0.0	Lg 9 26 0 16 18 0	FTD N 0 0 0 0 1 1 0 0 0 0 0 0 0 0 0 0 0 0 0 0	iirst Yds Yds	Half S Av O 0 0 5 -5 1 1 10 3 9 9 5 6 7 7 7 2 12 1 15	g ! .0 .0 .0 .5 .5 .5 .5 .0 .3 .2	Lg -5 -14 14t 6t 9 10 12 28t	0 0 0 2 1 1 0 0	Sec Y 4 1 3 2 3 1 4 6 0 0	ds Ave 81 20.3 4 4.1 3.3 4 11.3 18 18.1 38 9.3 66 11.0 0 0.0 0.0 0.0 12.9	Lg	1 0 0 0 1 1 0 0 0
9/9 SF 9/13 Chi 9/24 at Sea 9/30 NO 10/7 at Ind 10/14 at StL 10/28 Jax 11/4 Ari 11/18 at Det 11/25 at NYG 12/2 Min 12/9 Det 12/16 at Chi 12/23 Ten 12/39 at Min SEASON	G G.Je First No Yd 3 2 2 1 1 1 6 4 G R.Co First No Yd	Half s Avg 1 7.0 4 7.0 9 9.0 bb Half s Avg	Lg 10 13 9t 13	TD N (Inactiv	Secondo Yds 2 13 //e) 4 21 0 0 //e) //e) //e) //e //eb //eb //eb //eb	6.5 5.3 0.0	9 9 0	0 0 0	First No You State	t Half ds Avg 41 20.5 43 10.8 19 9.5 33 16.5 29 14.5 82 16.4 86 17.2 0 0.0 33 15.1 hley t Half ds Avg	28 21 13 18 19 41t 52 0	0 0 0 0 0 2 1 1 (Inact	No Yds 3 23 2 41 0 0 6 6 60 0 0 4 39 3 36 ive) 0 0 18 199 Secon No Yds	7.7 20.5 0.0 10.0 0.0 9.8 12.0 0.0	Lg 9 26 0 16 0 16 18 0 0	TD N 0 0 1 1 0 1 0 0 1 1 1 1 1 1 1 1 1 1 1	iirst Yds	Half S Av. 5 - 5 - 5 1 10 3 9 6 6 5 7 7 7 2 12 1 15 Ver Half S Av.	g !	0 0 -5 14 14t 6t 6t 9 10 112 28t	0 0 0 2 1 1 0 0 1	Sec Y 24 3	ds Ave 81 20.3 4 11.3 28 14.1 13.3 18.1 18.1 38 9.9 66 11.0 0 0.0 0 12.9 12.9 12.9 12.9 12.9 12.9 12.9 12.9	Lg Lg 3 49 49 49 49 49	1 0 0 0 1 1 1 0 0 0
9/9 SF 9/13 Chi 9/24 at Sea 9/30 NO 10/7 at Ind 10/14 at Hou 10/21 at StL 10/28 Jax 11/4 Art 11/18 at Det 11/25 at NYG 12/2 Min 12/16 at Chi 12/23 Ten 12/39 at Min SEASON RECEIVING	6 4 G R.Co First No Yd. 3 2 2 1 1 1 2 1 1 2 1 1 1 2 1 1 1 1 1 1 1	Half s Avg 1 7.0 4 7.0 9 9.0 Half s Avg 7 7.4 0 20.0	Lg 10 13 9t 13 13 Lg 12 20	TD N (Inactive Inactive Inacti	Secondary 1	5.7 5.7 d Hall Avg 6.5 5.3 0.0	9 0 9 0 f <u>La</u>	0 0 0 TD 0 0	First No Yo 2 2 33 J.Fin First No Yo 5 2	t Half ds Avg 41 20.5 43 10.8 43 10.8 9.5 33 16.4 86 17.2 0 0.0 33 15.1 hley t Half ds Avg ds Avg ds 6.4 17 8.5	28 21 13 18 19 41t 52 0	0 0 0 0 0 2 1 (Inact 0	No Yds 3 23 41 0 0 0 6 60 0 0 4 39 3 36 ive) 0 0 18 199 Secon No Yds 2 9	7.7 20.5 0.0 10.0 0.0 9.8 12.0 0.0 0.0 4.1 11.1 4.1 4.2 4.5 4.5	Lg 9 26 0 16 0 16 18 0 0 16 Lg 10 5	2 1 TD N 0 0 0 1 1 0 0 1 1 0 0 1 1 0 0 1 1 0 0 0 1 1 0 0 0 0 0 0 0 0 0 0 0 0 0 0 0 0 0 0	iirst 2 Yds 1	Half A V A V A V A V A V A V A V A V	gg !	0 -5 -14 4t 6t 9 10 12 28t	0 0 0 2 1 1 1 0 0 0 1	Sec Y 0 1 1 3 2 3 1 4 6 6 0 0 5 24 3 5 5 6 6 7 1 1 1 1 1 1 1 1 1 1 1 1 1 1 1 1 1	ds Ave 81 20.3 4 4.1 3.3 4 11.3 18 18.1 8.1 8.1 8.1 8.1 9.3 66 11.0 0 0.0 9 12.5 cond F ds Ave 9.0 0.26 26.2 6.1 1.1 1.1 1.1 1.1 1.1 1.1 1.1 1.1 1.1	Lg	1 0 0 0 1 1 1 0 0 0 0
9/9 SF 9/13 Chi 9/24 at Sea 9/30 NO 10/7 at Ind 10/14 at StL 10/28 Jax 11/4 Ari 11/18 at Det 11/25 at NYG 12/2 Min 12/9 Det 12/16 at Chi 12/23 at Min SEASON RECEIVING 9/9 SF 9/13 Chi 9/24 at Sea 9/30 NO	G G.Jel First No Yd 3 2 2 1 1 1 G R.Co First No Yd 5 3 1 2 1 1 2 4 3	Half s Avg 1 7.0 4 7.0 9 9.0 bb Half s Avg 7 7.4 0 20.0 4 8.5	Lg 10 13 9t 13 Lg 20 11 11 12 12 12 12 11 11 11 12 13 14 15 16 17 18 18 18 18 18 18 18	TD	Seconda Yds 2 13 (/e) 4 21 0 0 0 (/e) (/e) (/e) (/e) (/e) (/e) (/e) (/e)	5.7 d Hal Avg 6.5 5.3 0.0 4 Hal Avg 10.0 0.0 0.0 10.7	9 9 0 9 0 1 1 1 1 1 1 1 1 1 1	0 0 0 0	First No You 2 2 3 3 3 3 5 5 5 5 5 5 5 5 5 5 5 5 5 5	t Half ds Avg 41 20.5 43 10.8 19 9.5 33 16.5 29 14.5 82 16.4 86 17.2 0 0.0 33 15.1 hley t Half ds Avg 32 6.4 17 8.5 5 5.0 40 13.3	28 21 13 18 19 41t 52 0	0 0 0 0 0 0 2 1 ((Inact) 0	No Yds 3 23 2 41 0 0 6 60 0 0 0 4 39 3 36 ive) 0 0 18 199 Secon No Yds 2 15 2 9 3 55 1 14	7.7 20.5 0.0 10.0 0.0 9.8 12.0 0.0 0.0 4.5 4.5 4.5 4.5 4.5 4.5 4.5 4.5 4.5 4.5	Lg 9 26 0 16 0 0 16 18 0 0 26 Lg 10 5 31 14	2 1 1	iirst 2 Yds 15 15 15 15 15 15 15 1	Half Half S Aver S Aver Half S Aver S Aver Half S Aver	g ! .0 .0 .5 .5 .5 .5 .5 .5 .5 .0 .3 .2 .2	0 -5 14 4tt 6tt 9 10 12 28tt 28t	0 0 0 2 1 1 1 0 0 1	Sec Y 4 1 3 2 2 3 1 4 6 6 0 0 Sec Y 0 1 0 0 0 0	ds Avg 81 20.3 4 4.1 3.4 11.1 28 14.1 40 13.3 18 18.1 38 9.5 66 11.1 10 0 0.1 0.1 0 0.1	Lg	1 0 0 0 1 1 1 0 0 0 0
9/9 SF 9/13 Chi 9/24 at Sea 9/30 NO 10/7 at Ind 10/14 at Hou 10/21 at StL 10/28 Jax 11//4 At Jet 11/18 at Det 11/25 at NYG 12/2 Min 12/19 Det 12/16 at Chi 12/23 Ten 12/39 at Min SEASON RECEIVING 9/9 SF 9/13 Chi 9/24 at Sea 9/30 10/7 at Ind 10/14 at Hou	6 4 G R.Co First No Yd 3 2 1 1 1 1 1 1 1 1 1 1 1 1 1 1 1 1 1 1 1	Half S Avg 1 7.0 9 9.0 9 9.0 Half S Avg 7.4 0 20.0 1 -1.0 4 8.5 6 14.0	Lg 10 13 9t 13 12 20 -1 11 31t 24	TD	Secono lo Yds 2 13 /e) 4 21 0 0 0 /e) /e) /e) /e) /e) /e) /e) /e) /e) /e)	5.7 5.7 5.7 d Hall Avg 6.5 5.3 0.0 0.0 0.0 0.0 0.0 0.0 10.7 16.5 15.3	9 9 0 f La 16 0 0 17 26 21	0 0 0 0 0 0 0 0 0 0	First No You 2 4 4 4 4 4 4 4 4 4 4 4 4 4 4 4 4 4 4	t Half ds Avg 41 20.5 43 10.8 43 10.8 33 16.5 29 14.5 82 16.4 86 17.2 0 0.0 33 15.1 hley t Half ds Avg 32 6.4 17 8.5 5 5.0 40 13.3 5 2.5 12 6.0	28 21 13 18 19 41t 52 0	3 TD 0 0 0 0 2 1 1 0 0 0 0 0 0 0 0 0 0 0 0 0	No Yds 3 23 41 0 0 0 0 0 4 39 3 36 ive) 0 0 Secon No Yds 2 15 2 9 3 55 1 14 1 6 0 0 0	7.7 20.5 0.0 10.0 0.0 9.8 12.0 0.0 11.1 Md Hal Avg 4.5 4.5 18.3 14.0 0.0 0.0 0.0 0.0 0.0 0.0 0.0 0.0 0.0	Lg 9 26 0 16 0 16 18 0 0 16 18 10 5 31 14 6 6 0	2 1 1		Half S Aver	g ! 0.0 0.55 0.55 0.0 0.55 0.0 0.0 0.0 0.0	Lg 0 0 14 14t 6t 9 110 112 28t 28t	0 0 0 2 1 1 1 0 0 1 1 5	Sec Y 4 1 3 2 3 1 4 6 6 0 0 1 0 0 1 0 0 1 0 0 0 1 0 0 0 1 0 0 0 1 0 0 0 1 0 0 0 1 0 0 0 0 1 0 0 0 0 1 0	ds Ave 81 20.3 4 4.1 3.3 4 11.3 18 18.1 8.1 8.1 8.1 8.1 8.1 8.1 8.1 8.1	Lg	1 0 0 0 1 1 1 0 0 0 0 0 1 1 1 0 0 0 0 1 1 1 0
9/9 SF 9/13 Chi 9/24 at Sea 9/30 NO 10/7 at Ind 10/14 at Hou 10/21 at StL 10/28 Jax 11/4 Ari 11/18 at Det 11/25 at NYG 12/2 Min 12/9 Det 12/16 at Chi 12/23 Ten 12/39 at Min SEASON RECEIVING 9/9 SF 9/13 Chi 9/24 at Sea 9/30 NO 10/7 at Ind	6 4 G R.Co First No yd 1 1 1 1 2 2 1 1 1 1 2 4 3 2 4 4 5 2 2 2 4 4 5 2 2 4 4 4 5 2 2 4 4 5 2 2 4 4 5 2 2 4 4 5 2 2 4 4 5 2 2 4 4 5 2 2 4 4 5 2 4 4 5 2 2 4 4 5 2 2 4 4 5 2 4 4 5 2 2 4 4 5 2 4 4 5 2 2 4 4 5 2 4 4 5 2 2 4 4 5 2 2 4 4 5 2 2 4 4 5 4 5	Half s Avg 1 7.0 4 7.0 9 9.0 bb Half s Avg 7 7.4 0 20.0 1 -1.0 4 8.5 9 24.5	Lg 10 13 9t 13 13	TD	Secono lo Yds 2 13 /e) 4 21 0 0 0 /e) /e) /e) /e) /e) /e) /e) /e) /e) /e)	5.7 5.7 d Hall Avg 6.5 5.3 0.0 0.0 0.0 0.0 10.7 16.5 15.3 11.5	9 9 0 f Lg 16 0 0 17 26	0 0 0 0 0 0 0 0 0 0	First No Yo 5 2 2 1 3 3 4 2 2 2 2 2 2 2 2 2 2 2 2 2 2 2 2 2	t Half ds Avg 41 20.5 43 10.8 43 19.5 33 16.5 29 14.5 82 16.4 86 17.2 0 0.0 33 15.1 hley t Half ds Avg 32 6.4 17 8.5 5 5.0 40 13.3 5 2.5	28 21 13 18 19 41t 52 0 0 52 Lg 16 16 5 20 3	3 TD 1 0 0 0 0 0 1 0	No Yds 3 23 2 41 0 0 6 60 0 0 3 3 36 ive) 0 0 18 199 Secon No Yds 2 15 2 9 3 55 1 14 1 6	7.7 20.5 0.0 10.0 10.0 9.8 12.0 0.0 11.1 4d Hal Avg 7.5 4.5 18.3 14.0 6.0 0.0 0.0	Lg 9 26 0 16 0 0 16 18 0 0 16 18 0 0 16 18 10 5 31 14 6	2 1 1	iirst 2 Yds 1 2 2 3 2 2 3 2 2 3 2 2	Half S Avo 0 0 0 0 0 0 0 0 0 0 0 0 0 0 0 0 0 0 0	gg ! .0 .0 .0 .0 .0 .0 .0 .0 .0 .0 .0 .0 .0	0 0 -5 114 14t 6t 9 110 112 28t 28t 28t	0 0 0 2 1 1 1 0 0 1	Sec Y 4 1 3 2 3 1 4 6 0 0 Sec Y 0 1 0 0 0 1 0 1 0 1 1	ds Ave 81 20.3 4 4.1 3.3 4 11.3 28 14.1 3.3 8 19.3 66 11.0 0 0.0 0.0 0.0 0.0 0.0 0.0 0.0 0.0	Lg	1 0 0 0 1 1 1 0 0 0 0 1 1 1 0 0 0 0 1 1 1 0
9/9 SF 9/13 Chi 9/24 at Sea 9/30 NO 10/7 at Ind 10/14 at Hou 10/21 at StL 10/28 Jax 11/4 Ari 11/18 at Det 11/25 at NYG 12/2 Min 12/9 Det 12/16 at Chi 12/23 Ten 12/39 at Min SEASON RECEIVING 9/9 SF 9/13 Chi 9/24 at Sea 9/30 NO 10/7 at Ind 10/14 at Hou 10/21 at StL	6 4 G R.Co First No Yd 3 2 1 1 1 2 4 4 3 2 4 4 5 2 2 2 2 1	Half s Avg 1 7.0 4 7.0 9 9.0 Half s Avg 7 7.4 0 20.0 1 -1.0 4 8.5 9 24.5 6 14.0 0 10.0	Lg 10 13 9t 13 14 14 14 14 14	TD N (Inactive Control of the Contro	Secono lo Yds 2 13 /e) 4 21 0 0 0 /e) /e) /e) /e) /e) /e) /e) /e) /e) /e)	5.7 d Hal Avg 6.5 5.3 0.0 5.7 d Hal Avg 10.0 0.0 0.0 10.7 16.5 15.3 5.7	9 9 0 9 16 0 0 17 26 21 39t	0 0 0 0 0 0 0 0 0 0 0 0 0	First No Yo 5 1 1 3 4 2 2 2 1 1 2 2 1 1 2 2 1 1 2 2 1 1 2 2 1 1 2 2 2 1 1 2 1	t Half ds Avg 41 20.5 43 10.8 43 10.8 43 10.8 43 16.4 86 17.2 0 0.0 d	28 21 13 18 19 41t 52 0 0 52 52 52 20 3 11 18	3 TD 1 0 0 0 0 0 0 0 0 0 0 0 0 0	No Yds 3 23 41 0 0 0 6 60 0 0 0 4 39 3 36 ive) 0 0 8 econ No Yds 2 15 1 14 1 6 0 0 0 0 0 0 0	7.7 20.5 0.0 10.0 0.0 9.8 12.0 0.0 11.1 Md Hal Avg 7.5 4.5 4.5 14.0 6.0 0.0 4.0 4.0	Lg 9 26 0 16 10 16 18 0 0 26 14 14 6 0 0 0 0 0 0 0 0 0 0 0 0 0 0 0 0 0 0	2 1 1	iirst 2 Yds 1 2 2 3 3 2 2 1 1 1 1 2 1 1 1	Half S Aver S Aver Half S Aver S	g ! .0 .0 .0 .0 .0 .0 .0 .0 .0 .0 .0 .0 .0	g5 144 4tt 6t 9 10 112 28t	0 0 0 2 1 1 1 0 0 1 5	Sec Y 4 1 3 2 3 1 4 6 0 0 Sec Y 0 1 0 0 0 1 0 1 0 1	ds Ave 81 20.3 4 4.1 3.3 4 11.3 18 18.1 8.1 8.1 8.1 8.1 8.1 8.1 8.1 8.1	Lg Lg 3 49 49 3 49 3 20 3 24 5 18t 5 17 6 31 7 0 7 0 8 0 9 49 10 0 10	1 0 0 0 1 1 1 0 0 0 0 0 1 1 0 0 0 0 0 0
9/9 SF 9/13 Chi 9/24 at Sea 9/30 NO 10/7 at Ind 10/14 at StL 10/28 Jax 11/4 Ari 11/18 at Det 11/25 at NYG 12/2 Min 12/9 Det 12/16 at Chi 12/23 Ten 12/39 at Min SEASON RECEIVING 9/9 SF 9/13 Chi 9/24 at Sea 9/30 NO 10/7 at Ind 10/14 at Hou 10/21 at StL 11/22 Jax 11/4 Ari	6 4 G R.Co First No Yd 3 2 1 1 1 2 4 4 3 2 4 4 5 2 2 2 2 1	Half S Avg 1 7.0 4 7.0 9 9.0 9 9.0 Half S Avg 7 7.4 0 1 -1.0 4 8.5 9 24.5 6 10.0 1 5.5	13 9t 13 14 14 6	TD	Secono lo Yds 2 13 /e 2 13 /e 2 2 13 /e 2 2 2 34 /e 3 4 40 0 0 0 0 3 32 2 33 3 46 6 6 9 3 17	5.7 d Hal Avg 6.5 5.3 0.0 5.7 d Hal Avg 10.0 0.0 0.0 10.7 16.5 15.3 5.7	9 9 0 9 9 0 16 16 0 0 0 17 26 21 39 14	0 0 0 0 0 0 0 0 0 0 0 0 0	First No Yo 5 1 1 3 4 2 2 2 1 1 2 2 1 1 2 2 1 1 2 2 1 1 2 2 1 1 2 2 2 1 1 2 1	t Half ds Avg 41 20.5 43 10.8 19 9.5 33 16.5 29 14.5 82 16.4 86 17.2 0 0.0 33 15.1 hley t Half ds Avg 32 6.4 17 8.5 5 5.0 40 13.3 5 2.5 51 6.0 31 15.5 20 20.0	28 21 13 18 19 41t 52 0 52 16 16 16 5 20 3 11 18 20	3 TD 1 0 0 0 0 0 0 0 0 0 0 0 0 0	No Yds 23 23 41 0 0 0 0 0 0 1 4 39 3 36 ive) Secon No Yds 2 15 2 95 1 14 1 6 6 0 0 0 0 1 4 4	7.7 20.5 0.0 10.0 0.0 9.8 12.0 0.0 11.1 Md Hal Avg 7.5 4.5 4.5 14.0 6.0 0.0 4.0 4.0	Lg 9 26 0 16 0 16 18 0 0 26 14 6 0 0 5 31 14 6 6 0 0 4	2 1 1	iirst 2 Yds 1 2 2 3 3 2 2 1 1 1 1 2 1 1 1	Half S Aver Half S Aver S Aver Half S Aver S	g ! .0 .0 .0 .0 .0 .0 .0 .0 .0 .0 .0 .0 .0	28t	0 0 0 2 1 1 1 0 0 0 1	Sec Y 4 1 3 2 3 1 4 6 0 0 1 1 0 0 1 1 2	ds Ave 81 20.3 4 4.3 41.1 28 14.1 40 13.3 18 18.1 38 9.5 66 11.1 60 0 0.0 0 0.0 0 0.0 0 0.0 0	Lg Kg Kg Kg Kg Kg Kg Kg	1 0 0 0 1 1 1 0 0 0 0 0 1 1 0 0 0 0 0 0
9/9 SF 9/13 Chi 9/24 at Sea 9/30 NO 10/7 at Ind 10/14 at Hou 10/21 at StL 10/28 Jax 11/4 Ari 11/18 at Det 12/29 Min 12/9 Det 12/16 at Chi 12/23 Ten 12/39 at Min SEASON RECEIVING 9/9 SF 9/13 Chi 9/24 at Sea 9/30 NO 10/7 at Ind 10/14 at Hou 10/21 at StL 10/28 Jax 11/18 at Det	6 4 G R.Co First No Yd 3 2 1 1 1 2 4 4 3 2 4 4 5 2 2 2 2 1	Half S Avg 1 7.0 4 7.0 9 9.0 9 9.0 Half S Avg 7 7.4 0 1 -1.0 4 8.5 9 24.5 6 10.0 1 5.5	13 9t 13 14 14 6	TD	Secono lo Yds 2 13 /e 2 13 /e 2 2 13 /e 2 2 2 34 /e 3 4 40 0 0 0 0 3 32 2 33 3 46 6 6 9 3 17	5.7 d Hal Avg 6.5 5.3 0.0 5.7 d Hal Avg 10.0 0.0 0.0 10.7 16.5 15.3 5.7	9 9 0 9 9 0 16 16 0 0 0 17 26 21 39 14	0 0 0 0 0 0 0 0 0 0 0 0 0	First No Yo 5 1 1 3 4 2 2 2 1 1 2 2 1 1 2 2 1 1 2 2 1 1 2 2 1 1 2 2 2 1 1 2 1	t Half ds Avg 41 20.5 43 10.8 19 9.5 33 16.5 29 14.5 82 16.4 86 17.2 0 0.0 33 15.1 hley t Half ds Avg 32 6.4 17 8.5 5 5.0 40 13.3 5 2.5 51 6.0 31 15.5 20 20.0	28 21 13 18 19 41t 52 0 52 16 16 16 5 20 3 11 18 20	3 TD 1 0 0 0 0 0 0 0 0 0 0 0 0 0	No Yds 23 23 41 0 0 0 0 0 0 1 4 39 3 36 ive) Secon No Yds 2 15 2 95 1 14 1 6 6 0 0 0 0 1 4 4	7.7 20.5 0.0 10.0 0.0 9.8 12.0 0.0 11.1 Md Hal Avg 7.5 4.5 4.5 14.0 6.0 0.0 4.0 4.0	Lg 9 26 0 16 0 16 18 0 0 26 14 6 0 0 5 31 14 6 6 0 0 4	2 1 1	iirst 2 Yds 1 2 2 3 3 2 2 1 1 1 1 2 1 1 1	Half S Aver Half S Aver S Aver Half S Aver S	g ! .0 .0 .0 .0 .0 .0 .0 .0 .0 .0 .0 .0 .0	28t	0 0 0 2 1 1 1 0 0 0 1	Sec Y 4 1 3 2 3 1 4 6 0 0 1 1 0 0 1 1 2	ds Ave 81 20.3 4 4.3 41.1 28 14.1 40 13.3 18 18.1 38 9.5 66 11.1 60 0 0.0 0 0.0 0 0.0 0 0.0 0	Lg Kg Kg Kg Kg Kg Kg Kg	1 0 0 0 1 1 1 0 0 0 0 0 1 1 0 0 0 0 0 0
9/9 SF 9/13 Chi 9/24 at Sea 9/30 NO 10/7 at Ind 10/14 at StL 10/28 Jax 11/4 Ari 11/18 at Det 12/29 Det 12/16 at Chi 12/29 Min 12/29 Min 12/29 Min 12/29 Min 12/29 Min 12/29 Min 12/39 at Min SEASON RECEIVING 9/9 SF 9/13 Chi 9/24 at Sea 9/30 NO 10/7 at Ind 10/14 at Hod 10/21 at StL 10/28 Jax 11/4 Ari 11/18 at Det 11/25 at NYG	6 4 G R.Co First No Yd 3 2 1 1 1 2 4 4 3 2 4 4 5 2 2 2 2 1	Half S Avg 1 7.0 4 7.0 9 9.0 9 9.0 Half S Avg 7 7.4 0 1 -1.0 4 8.5 9 24.5 6 10.0 1 5.5	13 9t 13 14 14 6	TD	Secono lo Yds 2 13 /e 2 13 /e 2 2 13 /e 2 2 2 34 /e 3 4 40 0 0 0 0 3 32 2 33 3 46 6 6 9 3 17	5.7 d Hal Avg 6.5 5.3 0.0 5.7 d Hal Avg 10.0 0.0 0.0 10.7 16.5 15.3 5.7	9 9 0 9 9 0 16 16 0 0 0 17 26 21 39 14	0 0 0 0 0 0 0 0 0 0 0 0 0	First No Yo 5 1 1 3 4 2 2 2 1 1 2 2 1 1 2 2 1 1 2 2 1 1 2 2 1 1 2 2 2 1 1 2 1	t Half ds Avg 41 20.5 43 10.8 19 9.5 33 16.5 29 14.5 82 16.4 86 17.2 0 0.0 33 15.1 hley t Half ds Avg 32 6.4 17 8.5 5 5.0 40 13.3 5 2.5 51 6.0 31 15.5 20 20.0	28 21 13 18 19 41t 52 0 52 16 16 16 5 20 3 11 18 20	3 TD 1 0 0 0 0 0 0 0 0 0 0 0 0 0	No Yds 23 23 41 0 0 0 0 0 0 1 4 39 3 36 ive) Secon No Yds 2 15 2 95 1 14 1 6 6 0 0 0 0 1 4 4	7.7 20.5 0.0 10.0 0.0 9.8 12.0 0.0 11.1 Md Hal Avg 7.5 4.5 4.5 14.0 6.0 0.0 4.0 4.0	Lg 9 26 0 16 0 16 18 0 0 26 14 6 0 0 5 31 14 6 6 0 0 4	2 1 1	iirst 2 Yds 1 2 2 3 3 2 2 1 1 1 1 2 1 1 1	Half S Aver Half S Aver S Aver Half S Aver S	g ! .0 .0 .0 .0 .0 .0 .0 .0 .0 .0 .0 .0 .0	28t	0 0 0 2 1 1 1 0 0 0 1	Sec Y 4 1 3 2 3 1 4 6 0 0 1 1 0 0 1 1 2	ds Ave 81 20.3 4 4.3 41.1 28 14.1 40 13.3 18 18.1 38 9.5 66 11.1 60 0 0.0 0 0.0 0 0.0 0 0.0 0	Lg	1 0 0 0 1 1 1 0 0 0 0 0 1 1 0 0 0 0 0 0

	INDIVIDUAL STATISTI	ICS, DEFENSE
M.Burnett UT A Sk Int PD	J.Bush UT A Sk Int PD (Inactive) 0 0 0 0-0 0-0 0 0 0 0 0 0 0 0 0 0 0 0	R.Francois
12/16 at Chi 12/23 Ten 12/30 at Min SEASON 44 29 1-16 0-0 9 CAREER 139 56 2-19 4-0 24	6 1 0-0 0-0 0 5 3 2-11 0-0 0 68 20 1.5-13 3-42 26 5 3 2-11 0-0 0	0 0 0-0 0-0 0 56 19 1-12 0-0 0 24 6 0-0 4-37 12 15 8 0-0 2-1 3 573 232 11.591.5 8-114 34 24 6 0-0 4-37 12
D.House UT A Sk Int PD 9/9 SF (Inactive) 9/13 Chi (Inactive) 9/24 at Sea (Inactive) 9/30 NO (Inactive) 10/7 at Ind (Inactive) 10/14 at Hou (Inactive) 10/21 at StL 1 0 0-0 0-0 3 10/28 Jax 2 0 0-0 0-0 2 11/4 Ari 4 1 0-0 0-0 1 11/18 at Det 11/25 at NYG 12/2 Min 12/9 Det 12/16 at Chi 12/23 Ten 12/30 at Min	M.Jennings UT A Sk Int PD UT A Sk Int PD 0 0 0 0-0 0-0 0 0 0 0 0 0-0 0-0 0 0 0 0 0-0 0-	T.Manning C.Mathews J.Manning C.Mathews C.Ma
J.McMillian UT A Sk Int PD	P.Merling UT A Sk Int PD 0 3 0-0 0-0 0 0 0 1 0-0 0-0 0 1 1 0 0-0 0-0 0 0 0 0 0 0-0 0-0 0 (Inactive) (Not With Team)	M.Neal
B.Raji UT A Sk Int PD		D.Smith E.Walden T.Williams T.Williams D.Smith E.Walden T.Williams
SEASON 8 11 0-0 0-0 0 CAREER 87 77 10.5-65.5 0-0 6	0 0 0-0 0-0 0 17 5 0-0 1-0 7 0 0 0 0-0 0-0 0 71 14 0-0 7-68 30	35 7 2-13 0-0 4 : 22 14 1-5 1-2 4 : 37 5 0-0 2-38 15 61 19 2-13 1-11 6 : 91 62 7-50 1-2 7 : 226 49 2-13 22-411 102

INDIVIDUAL STATISTICS, DEFENSE

		C.V	Vilso	n			C.V	Voo	dson			J.V	/or	thy			:				:					:			
		UT	Α	Sk	Int	PD	UT	Α	Sk	Int I	PD	UT	Α	Sk	Int	PD	: <u>UT</u>	A	Sk	Int PD	: UT	Α	Sk	Int	PD	: <u>UT</u>	Α	Sk	Int PD
9/9	SF	<u>UT</u>	1	0-0	0-0	0	: 3	0	1.5-5.5	0-0	0	: 0	1	0-0	0-0	0	:		<u> </u>	<u></u>	:		<u> </u>			:		<u> </u>	<u></u>
9/13	Chi	i	(Inactive)		: 4	1	0-0	1-0	1	3	2	1-4	0-0	0	:				:					:			
9/24 at	_		2`	0-0	0-0	0	: 2	3	0-0	0-0	2	: 0	1	0-0	0-0	Ō	:				:					:			
9/30	NO		2	1-7	0-0	ñ	11	1	0-0	0-0	1	. 2	n	0-0	0-0	Ō	:									:			
10/7 at			3	0-0	0-0	n	: 8	,	0-0	0-0	i	: 1	n	0-0	0-0	n	:				:					:			
10/14 at	Но	_	1	1-2	0-0	1	: 3	'n	0-0	0-0	'n	: 3	2	1-10	0-0	n	:				÷					:			
10/14 at	StL		2	0.5-0		'n	: 5	1	0-0	0-0	n	: "	1	0-0	0-0	0	:				:					:			
10/21 at	Jax		3	0.5-0		0	: '	1/1	nactive)		U	: 0	0	0-0	0-0	0	:				:					:			
			J			0	:					: "	-			U	:				:					:			
11/4	Ari		- 1	0-0	0-0	U	:	(1	nactive))		:	(Inactiv	re)		:									:			
11/18 at							:					:					:				:					:			
11/25 at							:					:					:				:					:			
12/2	Mii	n					:					:					:				:					:			
12/9	De	t					:					:					:				:					:			
12/16 at	Chi	i					:					:					:				:					:			
12/23	Ter	n					:					:					:				:					:			
12/30 at	Mii	n					:					:					:				:					:			
SEASON		14	15	2.5-9	0-0	1	: 36	8 1	1.5-5.5	1-0	5	: 9	7	2-14	0-0	0	:				:					:			
CAREER	1	47	38	3.5-10	0-0	1			7-112.5 5			9	7	2-14	0-0	0	:				:					:			

QUARTERBACK SACKS (28-202)

9)/9		San Francisco:	(4-20)	C.Matthews 2.5-14.5, C.Woodson 1.5-5.5
9)/13		Chicago:	(7-52)	C.Matthews 3.5-29, M.Daniels 1-1, D.Smith 1-13, J.Worthy 1-4,
					E.Walden 0.5-5
9)/24	at	Seattle:	(1-19)	N.Perry 1-19
9)/30		New Orleans:	(2-17)	C.Matthews 1-10, C.Wilson 1-7
1	0/7	at	Indianapolis:	(4-17)	C.Matthews 1-0, M.Neal 1-9, N.Perry 1-8, D.Smith 1-0
1	0/14	at	Houston:	(3-24)	A.Hawk 1-12, C.Wilson 1-2, J.Worthy 1-10
1	0/21	at	St. Louis:	(3-9)	C.Matthews 1-9, D.Moses 1-0, E.Walden 0.5-0, C.Wilson 0.5-0
1	0/28		Jacksonville:	(2-24)	M.Burnett 1-16, B.Jones 1-8
1	1/4		Arizona:	(2-20)	M.Daniels 1-10, M.Neal 1-10
1	1/18	at	Detroit:	, ,	
1	1/25	at	N.Y. Giants:		
1	2/2		Minnesota:		
1	2/9		Detroit:		

DEFENSIVE FUMBLE STATISTICS

FORCED FUMBLES (5)

C.Woodson — (1) vs. San Francisco, Sept. 9 (M.Manningham) C.Matthews — (1) at Indianapolis, Oct. 7 (A.Luck) M.Burnett — (1) vs. Jacksonville, Oct. 28 (B.Gabbert) B.Jones — (1) vs. Jacksonville, Oct. 28 (R.Jennings) C.Hayward — (1) vs. Arizona, Nov. 4 (A.Roberts)

FUMBLE RECOVERIES (1)

M.Burnett — (1) vs. Jacksonville, Oct. 28 (R.Jennings)

12/30 Minnesota: SEASON TOTALS: (28-202) C.Matthews 9-62.5, C.Wilson 2.5-9, M.Daniels 2-11, M.Neal 2-19, N.Perry 2-27, D.Smith 2-13, J.Worthy 2-14, C.Woodson 1.5-5.5, M.Burnett 1-16, A.Hawk 1-12, B.Jones 1-8, D.Moses 1-0, E.Walden 1-5

QUARTERBACK HITS (88)

12/16 at

12/23

Chicago:

Tennessee:

```
9/9
               San Francisco:
                                            Ć.Matthews 5, N.Perry, 2, C.Woodson 2, J.Bush 1
9/13
                                            C.Matthews 5, M.Daniels 2, E.Walden 2, M.Burnett 1, A.Hawk 1, D.Moses 1, D.Smith 1, R.Pickett 1, J.Worthy 1
                     Chicago:
                                 (15)
9/24
       at
                      Seattle:
                                  (8)
                                            C.Matthews 3, E.Walden 3, N.Perry 1, R.Pickett 1
                                            C.Matthews 4, C.Wilson 1
9/30
                New Orleans:
                                  (5)
10/7
        at
                 Indianapolis:
                                 (16)
                                            C.Matthews 5, E.Walden 4, M.Neal 3, N.Perry 1, B.Raji 1, S.Shields 1, D.Smith 1
10/14
       at
                     Houston:
                                 (10)
                                            C.Matthews 5, J.Worthy 2, M.Neal 1, N.Perry 1, C.Wilson 1
                                            C.Matthews 3, E.Walden 3, B.Jones 1, C.Wilson 1
10/21
                    St. Louis:
                                  (8)
       at
10/28
                 Jacksonville:
                                            C.Matthews 3, M.Daniels 1, E.Walden 1
                                            E.Walden 4, C.Matthews 2, D.Moses 2, M.Neal 2, M.Daniels 1
11/4
                     Arizona:
11/18
                      Detroit:
                  N.Y. Giants:
11/25
       at
12/2
                  Minnesota:
12/9
                      Detroit:
12/16
       at
                     Chicago:
12/23
                  Tennessee:
                  Minnesota:
```

SEASON TOTALS: (88) C.Matthews 35, E.Walden 17, M.Neal 6, N.Perry 5, M.Daniels 4, D.Moses 3, C.Wilson 3, J.Worthy 3, R.Pickett 2, D.Smith 2, C.Woodson 2, M.Burnett 1, J.Bush 1, A.Hawk 1, B.Jones 1, B.Raji 1, S.Shields 1

PASSES DEFENSED (80)

9/9		San Francisco:	(0)	None
9/13		Chicago:	(9)	M.Burnett 2, J.McMillian 2, T.Williams 2, C.Matthews 1, S.Shields 1, C.Woodson 1
9/24	at	Seattle:	(6)	S.Shields 2, C.Woodson 2, C.Hayward 1, J.McMillian 1
9/30		New Orleans:	(11)	D.Smith 3, T.Williams 3, M.Burnett 1, C.Hayward 1, J.McMillian 1, S.Shields 1, C.Woodson 1
10/7	at	Indianapolis:	(15)	T.Williams 5, E.Walden 3, S.Shields 2, M.Burnett 1, C.Hayward 1, J.McMillian 1, D.Smith 1, C.Woodson 1
10/14	at	Houston:	(10)	C.Hayward 4, T.Williams 3, J.McMillian 1, S.Shields 1, C.Wilson 1
10/21	at	St. Louis:	(6)	D.House 3, M.Burnett 1, C.Hayward 1, C.Matthews 1
10/28		Jacksonville:	(12)	M.Burnett 3, C.Hayward 2, D.House 2, M.Jennings 2, T.Williams 2, C.Matthews 1
11/4		Arizona:	(11)	J.McMillian 3, C.Hayward 2, M.Jennings 2, M.Burnett 1, D.House 1, B.Jones 1, E.Walden 1
11/18	at	Detroit:		
11/25	at	N.Y. Giants:		
12/2		Minnesota:		
12/9		Detroit:		
12/16	at	Chicago:		
12/23		Tennessee:		

SEASON TOTALS: (80) T.Williams 15, C.Hayward 12, M.Burnett 9, J.McMillian 9, S.Shields 7, D.House 6, C.Woodson 5, M.Jennings 4, D.Smith 4, E.Walden 4, C.Matthews 3, B.Jones 1, C.Wilson 1

INDIVIDUAL STATISTICS, SPECIAL TEAMS

PUN	TI	NG	T.N	lastha	ıy					
			No	Yds	Avg	TB	<u>In20</u>	Lg	Bk	Net
9/9		SF	6	289	48.2	1	4	60	0	41.5
9/13		Chi	5	238	47.6	1	3	57	0	42.0
9/24	at	Sea	6	267	44.5	0	3	55	0	43.7
9/30		NO	2	82	39.0	0	1	47	0	39.0
10/7	at	Ind	7	316	45.1	0	4	58	0	45.1
10/14	at	Hou	4	171	42.8	0	3	55	1	30.4
10/21	at	StL	3	116	38.7	0	2	42	0	38.7
10/28		Jax	5	225	45.0	1	1	65	0	41.0
11/4		Ari	6	255	42.5	1	3	46	0	36.0
11/18	at	Det								
11/25	at	NYG								
12/2		Min								
12/9		Det								
12/16	at	Chi								
12/23		Ten								
12/30	at	Min								
SEASO	NC		44	1959	44.5	4	24	65	1	39.8
CARE	ER		170	7579	44.6	13	72	71	1	38.5

KICK	11)	٧G	M.C	rosby				
				•			ickof	
					ъ.	No.		ТВ
			FG	PAT	<u>Pts</u>	Ret	<u>TB</u>	Pct
9/9		SF	0/0	2/2	2	1	3	75.0
9/13		Chi	3/3	2/2	11	2	3	60.0
9/24	at	Sea	2/2	0/0	6	2	2	50.0
9/30		NO	0/0	4/4	4	3	2	40.0
10/7	at	Ind	0/2	3/3	3	0	5	100.0
10/14	at	Hou	0/0	6/6	6	3	4	57.1
10/21	at	StL	3/4	3/3	12	3	3	50.0
10/28		Jax	1/2	3/3	6	4	1	20.0
11/4		Ari	1/2	4/4	7	3	3	50.0
11/18	at	Det						
11/25	at	NYG						
12/2		Min						
12/9		Det						
12/16	at	Chi						
12/23		Ten						
12/30	at	Min						
SEASC	N		10/15	27/27	57	21	26	55.3
CAREE	ΞR		141/180	283/285	706	376	122	24.1

ONSIDE KICK RECOVERIES

OWN KICKS (1/1)

Success - J.Lattimore at StL (Oct. 21)

OPPONENT KICKS (0/1)

Failed – T.Williams at Hou (Oct. 14)

KICKOFF	R.C	Cobb				:				
RETURNS	No.	Yds	Avg	Lg	TD	. No	Yds	Avg	Lg	TD
9/9 SF	3	73	24.3	28	0	:		_	_	
9/13 Chi	1	21	21.0	21	0	:				
9/24 at Sea	1	23	23.0	23	0	:				
9/30 NO	3	88	29.3	34	0	:				
10/7 at Ind	3	95	31.7	35	0	:				
10/14 at Hou	3	86	28.7	46	0	:				
10/21 at StL	1	23	23.0	23	0	:				
10/28 Jax	2	57	28.5	29	0	:				
11/4 Ari	3	90	30.0	44	0	:				
11/18 at Det						:				
11/25 at NYG						:				
12/2 Min						:				
12/9 Det						:				
12/16 at Chi						:				
12/23 Ten						:				
12/30 at Min						:				
SEASON	20	556	27.8	46	0	:				
CAREER	54	1497	27.7	108t	1	<u> </u>				

ADDITIONAL KICKOFF RETURNS:

PUNT RETUR	NS	R.Co	obb Yds	Avg	FC	<u>Lg</u>	<u>TD</u> : N	lo	Yds	Avg	FC	Lg	TD
	SF	3	80	26.7	2	75t	1		100	Avg		=9	
	Chi	1	16	16.0	3	16	0 :						
	Sea	3	12	4.0	2	6	0 :						
9/30	VO.	0	0	0.0	1	0	0 :						
10/7 at I	nd	4	19	4.8	1	9	0 :						
10/14 at H	Hou	3	23	7.7	0	16	0 :						
10/21 at S	StL	1	15	15.0	1	15	0 :						
10/28	Jax	1	0	0.0	2	0	0 :						
11/4 A	Ari	3	46	15.3	2	28	0 :						
11/18 at [Det												
11/25 at 1	VYG						:						
12/2 I	Vlin						:						
12/9	Det						:						
12/16 at (Chi						:						
12/23	Гen						:						
12/30 at I	Vlin						:						
SEASON		19	211	11.1	14	75t	1 :						
CAREER		45	506	11.2	32	80t	2						

ADDITIONAL PUNT RETURNS: S.Shields 1-0 vs. Chi (Sept. 13)

SPECIAL TEAMS FUMBLE STATISTICS

FORCED FUMBLES (0)

FUMBLE RECOVERIES (1)

J.Bush — vs. Ari, Nov. 4 (P.Peterson)

BLOCKED KICKS

PACKERS (1) BLOCKED PUNTS
(1) vs. Jacksonville, Oct. 28 (D.House)

BLOCKED FIELD GOALS

BLOCKED PATs

OPPONENTS (1)

(1) at Houston, Oct. 14 (B.Braman)

DRIVE STATISTICS

PACKERS SCORING DRIVES (game-by-game)

	VEKO OCO			(yan	ie-by-g)	
<u>Date</u>	<u>Opponent</u>	<u>Plays</u>	<u>Yards</u>	Time	Result	Qtr	Scoring Play	Quarterback
9/9	San Francisco	10	80	6:30	TD	2	A.Rodgers 1 pass to J.Finley	A.Rodgers
9/9	San Francisco	5	76	2:36	TD	4	A.Rodgers 10 pass to J.Jones	A.Rodgers
9/13	Chicago	10	50	4:39	FG	2	M.Crosby 48 field goal	A.Rodgers
9/13	Chicago	12	80	6:04	TD	2	T.Masthay 27 pass to T.Crabtree	A.Rodgers
9/13	Chicago	6	31	1:07	FG	2	M.Crosby 35 field goal	A.Rodgers
9/13	Chicago	6	21	3:22	FG	4	M.Crosby 54 field goal	A.Rodgers
9/13	Chicago	1	26	0:05	TD	4	A.Rodgers 26 pass to D.Driver	A.Rodgers
9/24	at Seattle	13	70	6:53	FG	3	M.Crosby 29 field goal	A.Rodgers
9/24	at Seattle	11	66	4:36	FG	3	M.Crosby 40 field goal	A.Rodgers
9/24	at Seattle	16	81	6:02	TD	4	C.Benson 1 run	A.Rodgers
9/30	New Orleans	7	62	2:04	TD	1	A.Rodgers 12 pass to J.Jones	A.Rodgers
9/30	New Orleans	11	80	4:18	TD	2	A.Rodgers 9 pass to G.Jennings	A.Rodgers
9/30	New Orleans	13	92	6:08	TD	2	A.Rodgers 14 pass to J.Jones	A.Rodgers
9/30	New Orleans	7	57	3:25	TD	4	A.Rodgers 11 pass to J.Nelson	A.Rodgers
10/7	at Indianapolis	6	56	2:33	TD	1	J.Kuhn 2 run	A.Rodgers
10/7	at Indianapolis	8	65	2:46	TD	2	A.Rodgers 6 pass to J.Jones	A.Rodgers
10/7	at Indianapolis	3	66	2:00	TD	2	A.Rodgers 31 pass to R.Cobb	A.Rodgers
10/7	at Indianapolis	2	49	0:14	TD	4	A.Rodgers 8 pass to J.Jones	A.Rodgers
10/14	at Houston	7	67	2:04	TD	1	A.Rodgers 41 pass to J.Nelson	A.Rodgers
10/14	at Houston	6	56	2:22	TD	1	A.Rodgers 6 pass to J.Jones	A.Rodgers
10/14	at Houston	7	78	3:28	TD	2	A.Rodgers 21 pass to J.Nelson	A.Rodgers
10/14	at Houston	16	80	6:44	TD	3	A.Rodgers 1 pass to J.Nelson	A.Rodgers
10/14	at Houston	3	57	0:31	TD	4	A.Rodgers 48 pass to T.Crabtree	A.Rodgers
10/14	at Houston	4	27	2:18	TD	4	A.Rodgers 18 pass to J.Jones	A.Rodgers
10/21	at St. Louis	5	80	2:15	TD	1	A.Rodgers 3 pass to J.Nelson	A.Rodgers
10/21	at St. Louis	6	20	3:06	FG	1	M.Crosby 47 field goal	A.Rodgers
10/21	at St. Louis	12	80	6:56	TD	3	A.Rodgers 5 pass to R.Cobb	A.Rodgers
10/21	at St. Louis	10	37	4:25	FG	4	M.Crosby 23 field goal	A.Rodgers
10/21	at St. Louis	10	80	5:44	TD	4	A.Rodgers 39 pass to R.Cobb	A.Rodgers
10/21	at St. Louis	4	-2	0:18	FG	4	M.Crosby 48 field goal	A.Rodgers
10/28	Jacksonville	9	69	5:29	TD	1	A.Rodgers 5 pass to R.Cobb	A.Rodgers
10/28	Jacksonville	7	52	2:42	TD	4	A.Rodgers 4 pass to D.Driver	A.Rodgers
10/28	Jacksonville	6	49	2:27	FG	4	M.Crosby 25 field goal	A.Rodgers
11/4	Arizona	11	84	4:49	TD	1	A.Rodgers 13 pass to R.Cobb	A.Rodgers
11/4	Arizona	12	80	5:42	TD	2	A.Rodgers 21 pass to R.Cobb	A.Rodgers
11/4	Arizona	8	75	4:39	TD	2	A.Rodgers 28 pass to J.Jones	A.Rodgers
11/4	Arizona	4	2	0:45	FG	3	M.Crosby 33 field goal	A.Rodgers
11/4	Arizona	2	78	0:50	TD	3	A.Rodgers 72 pass to T.Crabtree	A.Rodgers

Scoring-	Drive Len	ıgth		
_	Pacl	kers	Oppo	onent
<u>Length</u>	<u>TD</u>	FG	TD	FG
(minus)	0	1	0	0
0—9	0	1	0	0
10—19	0	0	1	1
20-29	2	2	2	1
30-39	0	2	1	1
40-49	1	1	2	2
50-59	5	1	1	4
60-69	5	1	2	2
70—79	4	1	1	4
80—89	10	0	8	0
90—99	1	0	2	0
SEASON	28	10	20	15

Possessions at a glance

		Avg.	*3-Plays	Snaps/
Reg. Season	No.	<u>Snaps</u>	& Out	TD
Packers	108	5.5	20	21.1
Opponent	105	5.7	24	30.0
*—less if turnove	er, no fir	st downs or so	ore	

Game-Opening Drives

			_					
			Pac	kers		Opp	onen	t
Game	<u> </u>		<u>Pts</u>	FD	<u>Yds</u>	Pts	FD	Yds
9/9		SF	0	3	16	0	0	4
9/13		Chi	0	0	9	0	0	-1
9/24	at	Sea	0	1	13	0	0	3
9/30		NO	0	0	9	0	0	9
10/7	at	Ind	0	1	24	0	1	29
10/14	at	Hou	7	3	67	0	0	8
10/21	at	StL	0	0	3	0	1	26
10/28		Jax	0	0	2	0	1	13
11/4		Ari	0	0	-6	0	0	-7
11/18	at	Det						
11/25	at	NYG						
12/2		Min						
12/9		Det						
12/16	at	Chi						
12/23		Ten						
12/30	at	Min						
SEAS	NC		7	8	137	0	3	84

Second-Half Opening Drives

			Pac	kers		Opp	onen	t
<u>Game</u>			Pts Pts	FD	Yds	Pts	FD	Yds
9/9		SF	0	0	9	7	4	84
9/13		Chi	0	0	9	3	3	53
9/24	at	Sea	3	5	70	0	0	-16
9/30		NO	0	6	72	3	4	72
10/7	at	Ind	0	0	8	7	3	39
10/14	at	Hou	7	7	80	0	1	4
10/21	at	StL	7	5	80	0	1	8
10/28		Jax	0	1	12	0	0	-10
11/4		Ari	0	0	9	0	0	0
11/18	at	Det						
11/25	at	NYG						
12/2		Min						
12/9		Det						
12/16	at	Chi						
12/23		Ten						
12/30	at	Min						
SEASO	N		17	24	349	20	16	234

DRIVE STATISTICS

YARDS-GAINED ANALYSIS

	1st l	Down.		2nd	Down.		3rd E	own		4th E	own		Seas	on		By Q	uarter			By Ha	alf		
	Att	<u>Yds</u>	Avg	<u>Att</u>	<u>Yds</u>	Avg	Att	<u>Yds</u>	Avg	Att	<u>Yds</u>	Avg	<u>Att</u>	Yds	Avg	<u>1st</u>	2nd	3rd	<u>4th</u>	<u>1st</u>	2nd	OT	
Packers	265	1288	4.9	202	1065	5.3	120	755	6.3	5	33	6.6	592	3141	5.3	811	791	768	771	1602	1539	-	
Opponents	258	1355	5.3	201	973	4.8	126	644	5.1	14	105	7.5	599	3077	5.1	560	922	706	889	1482	1595	-	

DRIVE ENGINEERING

	Drives	Drives 6	ended by								Points
QB	Started	TD	FG	MFG	<u>PUNT</u>	BLK	DOWN	TO	SAF	CLK	Yielded
A.Rodgers	106	28	10	5	43	1	2	8	0	9	225
G.Harrell	2	0	0	0	1	0	1	0	0	0	0
Packers	108	28	10	5	44	1	3	8	0	9	225
Opponents	105	19	16	2	44	1	7	11	0	5	180

RED-ZONE EFFICIENCY

Packe	ers Opponent
Times Penetrated Opponent 20	22
Total Scores	20
Touchdowns	13
Field Goals-Attempts	7-7
Touchdown Percentage	.591
Scoring Percentage	.909
Turnovers	0
Downs	2
Missed Field Goals	0
Time Ran Out	0
Ended Not Trying To Score	0
Scores From Outside 20	15
Touchdowns9	6
Field Goals	9

AVERAGE FIELD POSITION

	<u>Packers</u>	Opponen
Drives Started	108	105
Average Field Position	GB31	OPP25
Drives Started in Plus Territory	13	6
Scores	8	6
Touchdowns	3	6
Field Goals	5	0
Missed Field Goals	1	0
Punts	0	0
Turnovers	0	0
Turnover on Downs	0	0
Ran Out Clock	1	0
Did Not Attempt to Score	3	0
Drives Started Inside/At Own 20	21	31

GOAL-TO-GO SITUATIONS

		,,,,,,,,,,,,,,,,,,,,,,,,,,,,,,,,,,,,,,,								
	Summary							GTG Plays		TD Pct 13 .520 10 .345
	<u>Total</u>	<u>TD</u>	Pct	FG	MFG	TO	CLK	<u>Plays</u>	TD	Pct
Packers	15	12	.800	1	0	1	1	25	13	.520
Opponents	13	10	.769	3	0	0	0	29	10	.345

MISCELLANEOUS

WEEKLY INACTIVES

9/9		San Francisco:	J.Boykin, M.Daniels, D.House, J.Lattimore, S.Richardson, B.Ross, J.Starks
9/13		Chicago:	J.Boykin, D.House, G.Jennings, T.Manning, S.Richardson, J.Starks, C.Wilson
9/24	at	Seattle:	J.Boykin, T.Crabtree, D.House, J.Lattimore, T.Manning, S.Richardson, J.Starks
9/30		New Orleans:	J.Boykin, D.House, T.Manning, P.Merling, S.Richardson, J.Starks, D.Williams
10/7	at	Indianapolis:	J.Boykin, M.Daniels, D.House, G.Jennings, T.Manning, S.Richardson, J.Starks
10/14	at	Houston:	D.House, G.Jennings, T.Manning, B.Raji, S.Richardson, G.Van Roten, D.Williams
10/21	at	St. Louis:	G.Jennings, N.Perry, B.Raji, S.Shields, G.Van Roten, J.White
10/28		Jacksonville:	G.Jennings, J.Kuhn, J.Nelson, N.Perry, S.Shields, C.Woodson
11/4		Arizona:	G.Jennings, J.Kuhn, N.Perry, S.Shields, C.Woodson, J.Worthy, F.Zombo
11/18	at	Detroit:	
11/25	at	N.Y. Giants:	
12/2		Minnesota:	
12/9		Detroit:	
12/16	at	Chicago:	
12/23		Tennessee:	
12/30	at	Minnesota:	
SEASO	N T	OTALS: D.House	(6), G.Jennings (6), S.Richardson (6), J.Boykin (5), T.Manning (5), J.Star

(2), J.Kuhn (2), J.Lattimore (2), B.Raji (2), G.Van Roten (2), D.Williams (2), C.Woodson (2), T.Crabtree (1), P.Merling (1), J.Nelson (1), B.Ross (1), J.White (1), C.Wilson (1), J.Worthy (1), F.Zombo (1)

		Packers	Packers
Oppo	<u>nent</u>	. In Lead	Trailing
9/9	SF	0:00	49:53
9/13	Chi	42:56	0:00
9/24	at Sea	8:44	27:38
9/30	NO	30:54	11:49
10/7	at Ind	42:58	4:09
10/14	at Hou	56:34	0:00
10/21	at StL	50:23	2:05
10/28	Jax	47:54	5:29
11/4	Ari	44:49	0:00
11/18	at Det		
11/25	at NYG		
12/2	Min		
12/9	Det		
12/16	at Chi		
12/23	Ten		
12/30	at Min		
SEAS	ON	. 325:12	101:03
SEAS	ON AVG	36:08	11:14

TIME SPENT IN THE LEAD

NON-OFFENSIVE SCORES

Packers (3): R.Cobb 75-yard punt return vs. SF, Sept. 9; T.Masthay 27-yard pass to T.Crabtree vs. Chi, Sept. 13 (fake field goal); D.Moses blocked punt recovery in end zone vs. Jax, Oct. 28

Opponent (1): D.Posey blocked punt recovery in end zone at Hou, Oct. 14

TWO-POINT CONVERSIONS

Packers (1-3): A.Rodgers-J.Nelson pass vs. SF (Sept. 9) Opponent (1-3): D.Brown run at Ind (Oct. 7)

PENALTIES AND REPLAY CHALLENGES

PENALTY STATISTICS

	Packers Packers	Opponent
Times Penalized after Offensive Gain	10	4
Gains Wiped Out, Offensive Penalties	112	23
Touchdowns Cost	1	0
Field Goals Cost	0	1
First Downs Lost	5	1
Intentional Grounding Penalties	0	0
Defensive Pass Interference, Times Flagged	5	6
Yards Given Up	114	123
Defensive 3rd/4th Down Flags (kept drive alive)	7	11
Kick/Punt Return Penalties	1	0
Return Yards Wiped Out	0	0

Touchdowns nullified — GREEN BAY (1): A.Rodgers 11-yard rush at Hou (Oct. 14) - OPPONENTS (0): None

2012 REPLAY CHALLENGES

PACKERS (4/7)

Date, Opp.	Initial Ruling Ruling
9/13 vs. Chi	Bears had legal number of players Reversed, 12 men on the field
9/24 at Sea	A.Rodgers 0 sack, fourth down Reversed, A.Rodgers 1 rush, first down
9/30 vs. NO	A.Rodgers incomplete pass to J.Nelson Upheld
9/30 vs. NO	D.Brees 8 pass to J.Graham, complete Upheld
10/28 vs. Jax	B.Gabbert 43 pass to C.Shorts, complete Reversed, incomplete
10/28 vs. Jax	B.Gabbert 25 pass to J.Blackmon, complete Reversed, incomplete
11/4 vs. Ari	L.Stephens-Howling 5 rush, was not down by contact Upheld

OPPONENTS (1/3)

Data Onn

Date	, Opp.	Initial Ruling	Ruling
9/9	vs. SF	A.Rodgers 4 pass to J.Finley	Upheld, complete
9/9	vs. SF	A.Smith 1 pass to F.Gore	Upheld, short of line to gain
11/4	vs. Ari	A.Rodgers 5 pass to J.Nelson, complete	Reversed, incomplete

REPLAY ASSISTANT (4/11) Initial Buling

Last two minutes of the half, overtime, turnovers and scoring plays

Date	<u>, Opp.</u>	niliai nullig nullig
9/9	vs. SF	K.Hunter 9 rush TD Reversed, down at Green Bay 1
9/9	vs. SF	R.Cobb 75 punt return TD Upheld, stayed inbounds
9/13	vs. Chi	J.Cutler pass intercepted by T.Williams
9/13	vs. Chi	J.Kuhn 1 rush, first down Upheld
9/13	vs. Chi	C.Woodson 6 INT return Reversed, down by contact at Chicago 47 (0 return)
9/24	at Sea	A.Rodgers 11 pass to G.Jennings TD Reversed, out of bounds at Seattle 2
9/24	at Sea	R.Wilson 24 pass to G.Tate TD Upheld
10/7	at Ind	A.Luck pass intercepted by T.WilliamsReversed, incomplete
10/7	at Ind	A.Luck 7 rush, first down Upheld
11/4	vs. Ari	A.Rodgers pass intercepted by W.Gay
11/4	vs. Ari	P.Peterson touched and muffed punt Upheld

2012 PENALTIES ACCEPTED (53)

OFFENSE (19)
Holding (7) — B.Bulaga vs. SF (Sept. 9), at StL (Oct. 21); T.Lang vs. Chi (Sept. 13); J.Saturday at Sea (Sept. 24); T.Crabtree vs. NO (Sept. 30), at Ind (Oct. 7); M.Newhouse at Hou (Oct. 14)

False Start (4) — M.Newhouse vs. SF (Sept. 9); B.Bulaga vs. SF (Sept. 9), at StL (Oct. 21); J.Finley vs. Ari (Nov. 4)

Illegal Use of Hands (3) — T.Lang vs. SF (Sept. 9); J.Sitton at Sea (Sept. 24), vs. NO (Sept. 30)

Pass Interference (2) — J.Jones vs. SF (Sept. 9); J.Finley at Hou (Oct. 14)

Delay of Game (1) — A.Rodgers vs. SF (Sept. 9)

Illegal Motion (1) — J.Finley at Ind. (Oct. 7)

Illegal Forward Pass (1) — A.Rodgers at Ind. (Oct. 7)

DEFENSE (26)

at StL (Oct. 14)

Rulina

Offsides (6) — J.Worthy at Sea (Sept. 24); B.Raji vs. NO (Sept. 30); C.Matthews at Ind (Oct. 7), at Hou (Oct. 14); R.Pickett vs. Jax (Oct. 28); E.Walden vs. Jax (Oct. 28)

Pass Interference (5) — J.Bush vs. SF (Sept. 9); D.Smith vs. Chi (Sept. 13); S.Shields at Sea (Sept. 24), at Ind (Oct. 7), at Hou (Oct. 14)

Unnecessary Roughness (4) -D.Smith at Sea (Sept. 24); B.Raji vs. NO (Sept. 30); N.Perry at Ind (Oct. 7); D.Moses

Holding (4) — C.Woodson vs. SF (Sept. 9), at Sea (Sept. 24), at Ind (Oct. 7); M.Neal vs. Jax (Oct. 28)

Roughing the Passer (2) — C.Matthews vs. SF (Sept. 9); E.Walden at Sea (Sept. 24)

Encroachment (2) — J.Worthy vs. NO (Sept. 30), at Ind (Oct. 7)

12 Men On The Field (1) — Team vs. Chi (Sept. 13)

Face Mask (1) — S.Shields at Ind (Oct. 7)

Personal Foul (1) — D.House vs. Jax (Oct. 28)

SPECIAL TEAMS (8)

Unnecessary Roughness (3) -D.Moses vs. Chi (Sept. 13); R.Francois at Sea (Sept. 24); J.Bush at Sea (Sept. 24)

False Start (2) — S.Shields vs. SF (Sept. 9); J.Bush vs. Jax (Oct. 28)

Ineligible Man Downfield (1) — B.Saine at Sea (Sept. 24)

Holding (1) — B.Bulaga vs. NO (Sept. 30)

Encroachment (1) — M.Daniels vs. NO

2012 SUPERLATIVES

LONGEST RETURNS

Packers

Type	Yards	Opp, Date	Player
Punt	75t	vs. SF, Sept. 9	R.Cobb
Kickoff	46	at Hou, Oct. 14	R.Cobb
Kickoff	44	vs. Ari, Nov. 4	R.Cobb
Interception	38	vs. Chi, Sept. 13	T.Williams
Kickoff.	35	at Ind Oct 7	R Cobb

No. of returns 20-plus yards in length: 23 (19 kickoffs, 2 interceptions, 2 punt) No. of returns 40-plus yards in length: 3 (2 kickoff, 1 punt)

Opponent

Type	<u>Yards</u>	Opp, Date	<u>Player</u>
Kickoff	38	vs. Chi, Sept. 13	D.Hester
Kickoff	35	vs. NO, Sept. 30	D.Sproles
Kickoff	32	at StL, Oct. 21	I.Pead
Kickoff	32	vs. NO, Sept. 30	D.Sproles
Kickoff	31	vs. Ari. Nov. 4	W.Powell

No. of returns 20-plus yards in length: 17 (15 kickoffs, 1 interception, 1 punt) No. of returns 40-plus yards in length: 0

LONGEST PLAYS FROM SCRIMMAGE

at Sea R.Cobb

Packe	ers		Opponent						
Yards	Opp.	<u>Play</u>	Yards	Opp.	Play				
72t	vs. Ari	A.Rodgers to T.Crabtree	80t	vs. NO	D.Brees to J.Morgan				
52	at StL	A.Rodgers to J.Nelson	56	at StL	S.Bradford to C.Givens				
49	vs. SF	A.Rodgers to J.Jones	41t	at Sea	R.Wilson to G.Tate				
48t	at Hou	A.Rodgers to T.Crabtree	40	vs. Ari	J.Skelton to A.Roberts				
41t	at Hou	A.Rodgers to J.Nelson	37	vs. Ari.	J.Skelton to R.Housler				

Long	g run:		Long	run:	
41	at Ind	A.Green	23t	vs. SF	F.Gore
28	vs. Chi	R.Cobb	21	vs. SF	F.Gore
25	vs. Ari	A.Rodgers	21	vs. Jax	R.Jennings
21	vs Δri	A Green			Ü

Desciving

No. plays 20-plus yards: 30 (25 pass, 5 run)
No. plays 40-plus yards: 6 (5 pass, 1 run)
No. plays 40-plus yards: 4 (4 pass, 0 run)

WEEKLY INDIVIDUAL STATISTICAL LEADERS

20

PACKERS WEEKLY LEADERS

						Rush				Receivii	ng				
			Scoring Passing	Carries		Yards	:	Receptio	ns:	Yards	:	Tackles	(Solo)	Sacks	
9/9		San Francisco:	3 tied with 6: A.Rodgers 3	303 : C.Benson	9	: A.Rodgers	27	R.Cobb	9 :	J.Jones	81 :	A.Hawk	17 (12)	: C.Matthews	2.5
9/13		Chicago:	M.Crosby 11: A.Rodgers 2	219 : C.Benson	20	: C.Benson	81 :	J.Nelson	6 :	J.Nelson	84 :	D.Smith	10 (6)	: C.Matthews	3.5
9/24	at	Seattle:	2 tied with 6 : A.Rodgers 2	223 : C.Benson	17	: C.Benson	45 :	G.Jennings	6 :	J.Finley	60 :	R.Pickett	10 (4)	: N.Perry	1
9/30		New Orleans:	J.Jones 12 : A.Rodgers 3	319 : C.Benson	18	: C.Benson	84 :	J.Nelson	8 :	J.Nelson	93 :	M.Burnett	13 (6)	2 tied with	1
10/7	at	Indianapolis:	J.Jones 12 : A.Rodgers 2	235 : A.Green	10	: A.Green	63 :	2 tied with	4 :	R.Cobb	82 :	M.Burnett	11 (8)	· 4 tied with	1
10/14	at	Houston:	J.Nelson 18 : A.Rodgers 3	338 : A.Green	22	: A.Green	65 :	J.Nelson	9 :	J.Nelson	121 :	A.Hawk	10 (8)	3 tied with	1
10/21	at	St. Louis:	2 tied with 12 : A.Rodgers 3	342 : A.Green	20	: A.Green	35 :	2 tied with	8 :	J.Nelson	122 :	E.Walden	12 (8)	2 tied with	1
10/28		Jacksonville:	4 tied with 6 : A.Rodgers	186 : A.Green	22	: A.Green	54 :	J.Jones	7 :	J.Jones	78	B.Jones	12 (9)	2 tied with	1
11/4		Arizona:	R.Cobb 12 : A.Rodgers 2	218 J.Starks	17	J.Starks	61	J.Jones	4:	T.Crabtree	72 :	B.Jones	9 (6)	: 2 tied with	1
11/18	at	Detroit:	:			:			:		:			:	
11/25	at	N.Y. Giants:	:	:		:	:		:		:			:	
12/2		Minnesota:	:	:		:	:		:		:			:	
12/9		Detroit:	:	:		:	:		:		:			:	
12/16	at	Chicago:	:	:		:	:		:		:			:	
12/23		Tennessee:	<u>:</u>	:		:	:		:		:			:	
12/30	at	Minnesota:	•	:		:	:		:		:			:	

OPPONENTS WEEKLY LEADERS

									Rush				Receivir	ng				
			Scoring	1	Passing	1	Carries	:	<u>Yards</u>	:	Reception	ns:	Yards	:	Tackles (\$	Solo)	Sacks	
9/9	;	San Francisco:	D.Akers	12:	Ale.Smith	211	F.Gore			112	M.Crabtree	7:	M.Crabtree	76:	N.Bowman	11 (8)	3 tied with	1
9/13		Chicago:	K.Davis	6:	J.Cutler	126	M.Bush	14:	M.Bush	54:	M.Forté	4:	M.Forté	49 :	L.Briggs	10 (7)	: J.Peppers	2
9/24	at	Seattle:	G.Tate	12:	R.Wilson	130	M.Lynch	25 :	M.Lynch	98 :	G.Tate	3:	G.Tate	68 :	K.Wright	11 (4)	: C.Clemons	4
9/30		New Orleans:	G.Hartley	9 :	D.Brees	446	P.Thomas	9 :	D.Sproles	20 :	M.Colston	9 :	M.Colston	153 :	C.Lofton	12 (9)	None	
10/7	at	Indianapolis:	A.Vinatieri	10:	A.Luck	362	D.Brown	17	D.Brown	84 :	R.Wayne	13 :	R.Wayne	212 :	J.Freeman	8 (4)	C.Redding	2
10/14	at	Houston:	A.Foster	12 :	M.Schaub	232	A.Foster	17	J.Forsett	47 :	A.Johnson	8 :	A.Johnson	75 :	G.Quin	8 (7)	. J.Watt	2
10/21	at	St. Louis:	G.Zuerlein	8 :	S.Bradford	255	S.Jackson	12	S.Jackson	57 :	B.Gibson	5 :	C.Givens	73 :	J.Laurinaitis	14 (13)	3 tied with	1
10/28		Jacksonville:	J.Scobee	9 :	B.Gabbert	303	R.Jennings	17	R.Jennings	59 :	C.Shorts	8 :	C.Shorts	116	2 tied with	7	2 tied with	1
11/4		Arizona:	2 tied with	6 :	J.Skelton	306	Stephens-Howling	17	Stephens-Howling	51 :	L.Fitzgerald	6 :	A.Roberts	86 :	C.Campbell	9 (6)	2 tied with	0.5
11/18	at	Detroit:		:				:		:		:					:	
11/25	at	N.Y. Giants:								:							:	
12/2		Minnesota:		:													:	
12/9		Detroit:		:				:		:		:		:			:	
12/16	at	Chicago:		:				:		:		:		:			:	
12/23		Tennessee:		:				:		:		:		:			:	
12/30	at	Minnesota:		:				:		:		:		:			:	

TURNOVER STATISTICS AND NOTES

I AI	P	acker Take Aways	s	P	ALYS acker Give Aways	s s			NFC	NFL	
		<u>Fum</u>			Fum			Cum	Rank	Rank	
SF	0	0	0	1	0	1	-1	-1	12t	21t	
CHI	4	0	4	1	1	2	+2	+1	6t	10t	
Sea	0	0	0	0	0	0	0	+1	8	12t	
NO	0	0	0	1	1	2	-2	-1	12	19t	
Ind	1	0	1	1	0	1	0	-1	11t	17t	
Hou	3	0	3	0	0	0	+3	+2	7 <u>t</u>	10t	
StL	1	0	1	0	0	0	+1	+3	7	10	
JAX	0	1	1	0	1	1	0	+3	6t	9t	
ARI	1	1	2	1	0	1	+1	+4	6	9	
BYE	-	-	-	-	-	-	-	-	6t	9t	
Det NYG											
MIN											
DET											
Chi											
TEN											
Min											
Total	10	2	12	5	3	8	+4	+4	6t	9t	
. 500		-		, ,					- 31		
		A 1.450	LIDS		4055		01.5				
HOM	E G	AWES	HOME GAMES UPPERCASED IN BOLD								

Takeaway Breakdown Total Interceptions Fumble Rec. Points off Turnovers Touchdowns Field Goals. Didn't attempt score	.10 5 .2 3 23 45 .2 6 .3 1
TOUCHDOWN RETURNS Packers (0): None	
Opponent (0): None	

2012 RECORD WHEN
When Record
+4 turnover margin0-0
+3 turnover margin1-0
+2 turnover margin1-0
+1 turnover margin2-0
even turnover margin 1-2
-1 turnover margin 0-1
-2 turnover margin 1-0
-3 turnover margin 0-0
-4 turnover margin 0-0
recording 0 takeaways1-2
recording 1 takeaway 2-1
recording 2 takeaways 1-0
recording 3 takeaways 1-0
recording 4 takeaways 1-0
recording 5 takeaways 0-0
recording 0 giveaways2-1
recording 1 giveaway 2-2
recording 2 giveaways 2-0
recording 3 giveaways 0-0
recording 4 giveaways 0-0
recording 5 giveaways 0-0
recording 0 interceptions 2-2
recording 1 interception 2-1
recording 2 interceptions 0-0
recording 3 interceptions 1-0
recording 4 interceptions 1-0
surrendering 0 interceptions3-1
surrendering 1 interception3-2
surrendering 2 interceptions0-0
surrendering 3 interceptions0-0
recovering 0 fumbles 4-3
recovering 1 fumble
recovering 2 fumbles 0-0
recovering 3 fumbles 0-0
losing 0 fumbles
losing 1 fumble3-0
losing 2 fumbles
iosing o lunibles

TAKEAWAY SUMMARY (12)

			······································
9/9		San Francisco:	None
9/13		Chicago:	T.Williams 2 (two interceptions), J.McMillian (interception), C.Woodson (interception)
9/24	at	Seattle:	None
9/30		New Orleans:	None
10/7	at	Indianapolis:	C.Hayward (interception)
10/14	at	Houston:	C.Hayward 2 (two interceptions), S.Shields (interception)
10/21	at	St. Louis:	C.Hayward 1 (interception)
10/28		Jacksonville:	M.Burnett (fumble recovery)
11/4		Arizona:	J.Bush (muffed punt recovery), E.Walden (interception)
11/18	at	Detroit:	
11/25	at	N.Y. Giants:	
12/2		Minnesota:	
12/9		Detroit:	
12/16	at	Chicago:	
12/23		Tennessee:	

12/23 Tennessee:
12/30 at Minnesota:
SEASON TOTALS: C.Hayward 4 (four interceptions), T.Williams 2 (two interceptions), M.Burnett 1 (fumble recovery), J.Bush 1
(muffed punt recovery), J.McMillian 1 (interception), S.Shields 1 (interception), E.Walden 1 (interception), C.Woodson 1 (interception)

Note: Only fumbles lost are credited. Fumbles in which the team maintained possession are not included.

GIVEAWAY SUMMARY (8)

9/9		San Francisco:	A.Rodgers (interception)
9/13		Chicago:	J.Finley (fumble), A.Rodgers (interception)
9/24	at	Seattle:	None
9/30		New Orleans:	G.Harrell (fumble), A.Rodgers (interception)
10/7	at	Indianapolis:	A.Rodgers (interception)
10/14	at	Houston:	None
10/21	at	St. Louis:	None
10/28		Jacksonville:	A.Rodgers (fumble)
11/4		Arizona:	A.Rodgers (interception)
11/18	at	Detroit:	
11/25	at	N.Y. Giants:	
12/2		Minnesota:	
12/9		Detroit:	
12/16	at	Chicago:	
12/23		Tennessee:	
12/30	at	Minnesota:	

SEASON TOTALS: A.Rodgers 6 (five interceptions, one fumble), J.Finley 1 (fumble), G.Harrell 1 (fumble)

Note: Only fumbles lost are credited. Fumbles in which the team maintained possession are not included.

TAKEAWAY POINTS

Pack	ers (23)		
Date	Opp.	Turnover	Result	Points
9/13	vs. Chi	Interception	FG	3
9/13	vs. Chi	Interception	TD	7
10/14	at Hou	Interception	TD	7
10/21	at StL	Interception	FG	3
11/4	vs. Ari	Interception	FG	3

Oppo	nent (4	45)		
Date	Opp.	Turnover	Result	Points
9/9	vs. SF	Interception	TD	7
9/13	vs. Chi	Interception	TD	7
9/30	vs. NO	Fumble	TD	7
9/30	vs. NO	Interception	FG	3
10/7	at Ind	Interception	TD	7
10/28	vs. Jax	Fumble	TD	7
11/4	vs. Ari	Interception	TD	7

PLAYER PARTICIPATION

IEL WEEK	-1		2			-	7	0	0	- 11	10	12	1.1	15	16	17	Coo	2007	Cate
IFL WEEK	1	2	3 at SEA	4 NO	5 - at IND	6	7	8	9 . ADI	11	12	13 <u>MIN</u>	14 DET	15	16 TEN	17	— Sea		
<u>layer</u> arclav. Don	<u>SF</u> SUB	<u>CHI</u> SUB	at SEA SUB	<u>NO</u> SUB	SUB	at HOU SUB	at STL SUB	<u>JAX</u> SUB	SUB	at DET	at NYG	IVIIIN	DET	at CHI	<u>TEN</u>	at MIN	GP G		0
enson, Cedric	RB	RB	RB	RB	RB	IR-DFR	IR-DFR	IR-DFR	IR-DFR										0
shop, Desmond				IR	IR			IR IR	1								J		J
rel, Diondre	IR DC	IR	IR			IR	IR DC		IR								-	-	•
,	PS	PS	PS	PS	PS	PS	PS	PSI	PSI								-	-	-
stick, Brandon	PS	PS	PS	PS	PS	PS	PS	PS	PS								-	-	_
ykin, Jarrett	INA	INA	INA	INA	INA	SUB	SUB	SUB	SUB										0
aga, Bryan	RT	RT	RT	RT	RT	RT	RT	RT	RT										0
rnett, Morgan	FS	FS	FS	FS	FS	FS	FS	SS	SS										0
sh, Jarrett	RCB	SUB	SUB	SUB	SUB	SUB	SUB	SUB	SUB								9	1	0
eadle, Justin	-	-	-	-	-	-	-	PS	PS								-	-	-
bb, Randall	SUB	SUB	SUB	SUB	SUB	3WR	3WR	WR	3WR								9	4	0
leman, B.J.	PS	PS	PS	PS	PS	PS	PS	PS	PS								-	-	-
ıbtree, Tom	SUB	2TE	INA	2TE	2TE	TE	SUB	SUB	SUB								8	4	0
sby, Mason	SUB	SUB	SUB	SUB	SUB	SUB	SUB	SUB	SUB								9	0	0
niels, Mike	INA	SUB	SUB	SUB	INA	SUB	SUB	SUB	SUB								7	0	0
ko, Andrew	PS	PS	PS	PS	PS	PS	PS	PS	PS								-	-	_
trich-Smith, Evan		SUB	SUB	SUB	SUB	SUB	SUB	SUB	SUB								9	0	0
ver, Donald	SUB	SUB	SUB	SUB	SUB	SUB	SUB	SUB	SUB										0
ley, Jermichael	TE	TE	TE	TE	TE	SUB	TE	TE	TE										0
ncois, Robert	SUB	SUB	SUB	SUB	SUB	SUB	SUB	SUB	SUB										0
ode, Brett	SUB	SUB	SUB	SUB	SUB	SUB	SUB	SUB	SUB								-		0
en, Alex	DNP	SUB	DNP	SUB	SUB	RB	RB	RB	SUB										2
							ND	ND	300								,		-
y, Lawrence	PS	PS	PS	PS	PS	PS	- DND	-	DND								-	- -	- 7
rell, Graham	DNP	DNP	DNP -	SUB	DNP	SUB	DNP -	DNP	DNP								2	0	I
rris, DuJuan	-	-		-	- -			PS	PS								-	-	_
wk, A.J.	BLB	BLB	BLB	BLB	BLB	BLB	BLB	BLB	BLB										0
ward, Casey	SUB	SUB	SUB	SUB	SUB	SUB	RCB	RCB	RCB										0
ıse, Davon	INA	INA	INA	INA	INA	INA	SUB	3CB	3CB										0
nings, Greg	WR	INA	WR	SUB	INA	INA	INA	INA	INA										0
nings, M.D.	SUB	SUB	SUB	SUB	SUB	SUB	38	FS	FS										0
ies, Brad	SUB	SUB	SUB	SUB	SUB	SUB	MLB	MLB	MLB										0
es, James	3WR	WR	3WR	WR	WR	WR	WR	WR	WR								9	9	0
ies, Johnny	IR	IR	IR	IR	IR	IR	IR	IR	IR								-	-	-
ın, John	SUB	SUB	SUB	FB	SUB	SUB	SUB	INA	INA								7	1 (0
ıg, T.J.	LG	LG	LG	LG	LG	LG	LG	LG	LG								9	9	0
timore, Jamari	INA	SUB	INA	SUB	SUB	SUB	SUB	SUB	SUB								7	0	0
nning, Terrell	SUB	INA	INA	INA	INA	INA	SUB	SUB	SUB								4	0	0
sthay, Tim	SUB	SUB	SUB	SUB	SUB	SUB	SUB	SUB	SUB								9	0	0
tthews, Clay	ROLB	ROLB	ROLB	ROLB	ROLB	ROLB	ROLB	ROLB	ROLB										0
Cabe, Mike	IR	_	-	-	_	-	-	-	_								_	_	_
Millian, Jerron	SUB	SUB	SUB	SUB	SUB	SUB	SUB	SUB	SUB								9	0	0
rling, Phillip	SUB	SUB	SUB	INA	-	-		-	-										0
ler, Jordan	-	-	-	-	_	_	_	PS	PS								-	-	_
ses, Dezman	SUB	SUB	SUB	SUB	SUB	SUB	SUB	SUB	SUB								9	0	0
al, Mike	SUS	SUS	SUS	SUS	SUB	SUB	SUB	SUB	SUB										0
son, Jordy	WR	WR	WR	SUB	SUB	WR	WR	INA	WR								-		0
whouse, Marshall		LT	LT	LT	LT	LT	LT	LT	LT										0
,	LI	-							PS								9	9	J
on, James			PS	PS	PS	PS	PS	PS									-	-	
ry, Nick	LOLB	LOLB	LOLB	LOLB	SUB	LOLB	INA	INA	INA										0
kett, Ryan	LDE	LDE	LDE	LDE	LDE	NT	NT	LDE	LDE								9	9	0
arless, Andrew	PUP	PUP	PUP	PUP	PUP	PUP	PUP	PUP	PUP								-	-	-
i, B.J.	NT	NT	NT	NT	NT	INA	INA	NT	NT										0
hardson, Sean	INA	INA	INA	INA	INA	INA	SUB	SUB	SUB										0
dgers, Aaron	QB	QB	QB	QB	QB	QB	QB	QB	QB								9	9	0
ss, Brandian	INA	PS	-	-	-	-	-	-	-								0	0	0
ss, Jeremy	-	-	-	-	-	-	PS	PS	PS								-	-	-
ne, Brandon	SUB	SUB	SUB	SUB	SUB	SUB	IR	IR	IR								6	0	0
urday, Jeff	C	C	C	C	C	C	C	C	C								9	9	0
tt, Chris	PS	PS	PS	PS	PS	PS	PS	-	_								_	_	_
errod, Derek	PUP	PUP	PUP	PUP	PUP	PUP	PUP	PUP	PUP								_	_	_
elds, Sam	SUB	RCB	RCB	RCB	RCB	RCB	INA	INA	INA								6	5	0
on, Josh	RG	RG	RG	RG	RG	RG	RG	RG	RG										0
ith, D.J.	MLB	MLB	MLB	MLB	MLB	MLB	IR	IR	IR										0
oto, Vic	IR	-	-	-		-	-	-	""								-	-	-
				INA		SUB	DNP	SUB	RB								3	1	1
ks, James	INA	INA	INA		INA														
or, Ryan	SUB	SUB	SUB	SUB	SUB	SUB	SUB	SUB	SUB								9	0	0
er, Marc	PS	-	-	-	_	-	-	-	-								-	-	-
derlin, Drew	-	-	-	-	-	-	PS	-	-								-	-	-
Roten, Greg	PS	PS	PS	PS	PS	INA	INA	DNP	DNP										2
den, Erik	SUS	SUB	SUB	SUB	LOLB	SUB	LOLB	LOLB	LOLB								-		0
ite, Johnny	-	-	-	-	-	-	INA	SUB	SUB										0
iams, D.J.	SUB	SUB	SUB	INA	3TE	INA	SUB	2TE	SUB								7	2	0
iams, Tramon	LCB	LCB	LCB	LCB	LCB	LCB	LCB	LCB	LCB										0
son, C.J.	RDE	INA	RDE	RDE	RDE	RDE	RDE	SUB	SUB										0
odson, Charles	SS	SS	SS	SS	SS	SS	SS	INA	INA										0
rthy, Jerel	SUB	RDE	SUB	SUB	SUB	LDE	SUB	SUB	INA										0
, 00101		PUP	PUP	PUP	PUP	PUP	PUP	PUP	INA				1						0
nbo, Frank	PUP																		

STARTERS IN BOLD AT POSITION; DNP — Did not play; INA — Inactive; IR— Injured reserve; IR-DFR — Injured reserve/Designated for return; PUP — Physically unable to perform; PS — Practice squad; PSI — Practice squad/Injured; SUB — Substitute; SUS — Reserve/Suspended; 2TE — started as second tight end; 3S — started as third safety; 3TE — started as third tight end; 3WR — started as third wide receiver

SEASON-HIGHS/W-L BREAKDOWN

INDIVIDUAL

Longest Scoring Run — 2, J.Kuhn, Oct. 7 at Indianapolis Longest Non-Scoring Run — 41, A.Green, Oct. 7 at Indianapolis

Longest Scoring Pass — 72, A.Rodgers to T.Crabtree, Nov. 4 vs. Arizona Longest Non-Scoring Pass — 52, A.Rodgers to J.Nelson, Oct. 21 at St. Louis

Longest Kickoff Return — 46, R.Cobb, Oct. 14 at Houston Longest Punt Return — 75, R.Cobb, Sept. 9 vs. San Francisco Longest Interception Return — 38, T.Williams, Sept. 13 vs. Chicago

Longest Punt — 65, T.Masthay, Oct. 28 vs. Jacksonville

Longest Field Goals — 54, M.Crosby, Sept. 13 vs. Chicago Most Field Goals Attempted — 4, M.Crosby, Oct. 21 at St. Louis Most Field Goals Made — 3, twice, most recently, M.Crosby, Oct. 21 at St. Louis

Most Touchdowns — 3, J.Nelson, Oct. 14 at Houston

Most Rushing Attempts — 22, twice, most recently A.Green, Oct. 28 vs. Jacksonville Most Rushing Yards — 84, C.Benson, Sept. 30 vs. New Orleans

Most Passing Attempts — 44, A.Rodgers, Sept. 9 vs. San Francisco Most Passing Yards — 342, A.Rodgers, Oct. 21 at St. Louis Most Touchdown Passes — 6, A.Rodgers, Oct. 14 at Houston

Most Receptions — 9, twice, most recently J.Nelson, Oct. 14 at Houston Most Receiving Yards — 122, J.Nelson, Oct. 21 at St. Louis

Most Total Yards from Scrimmage — 122, J.Nelson, Oct. 21 at St. Louis

Most Defensive Interceptions — 2, twice, most recently C.Hayward, Oct. 14 at Houston Most Tackles — 17, A.Hawk, Sept. 13 vs. Chicago Most Solo Tackles — 12, A.Hawk, Sept. 13 vs. Chicago Most Sacks — 3.5, C.Matthews, Sept. 13 vs. Chicago Most Passes Defensed — 5, T.Williams, Oct. 7 at Indianapolis

<u>TEAM</u>

Offensive Most...

First Downs — 30, Sept. 30 vs. New Orleans
Rushing Attempts — 39, Nov. 4 vs. Arizona
Rushing Yards — 176, Nov. 4 vs. Arizona
Pass Attempts — 44, Sept. 9 vs. San Francisco
Completions — 31, Sept. 30 vs. New Orleans
TDs Thrown — 6, Oct. 14 at Houston

TDs Thrown — 6, Oct. 14 at Houston
Ints. Thrown — 1, five times, most recently Nov. 4 vs. Arizona

Net Passing Yards — 332, Oct. 21 at St. Louis

Offensive Plays — 70, twice, most recently Nov. 4 vs. Arizona

Total Offense — 427, Oct. 14 at Houston
Time of Possession — 33:39, Sept. 24 at Seattle
Turnovers — 2, twice, most recently Sept. 30 vs. New Orleans
Fumbles — 1, four times, most recently Oct. 28 vs. Jacksonville
Fumbles Lost — 1, three times, most recently Oct. 28 vs. Jacksonville

Longest Scoring Drives

Plays — 16, twice, most recently Oct. 14 at Houston Yards — 92, Sept. 30 vs. New Orleans

Time — 6:56, Oct. 21 at St. Louis

Shortest Scoring Drives

Plays — 1, Sept. 13 vs. Chicago Yards — -3, Oct. 21 at St. Louis Time — 0:05, Sept. 13 vs. Chicago

Defensive Fewest...

First Downs Allowed — 11, Sept. 13 vs. Chicago Rushing Att. Allowed — 18, Nov. 4 vs. Arizona Rushing Yards Allowed — 45, Sept. 30 vs. New Orleans Pass Att. Allowed — 21, Sept. 24 at Seattle Pass Comp. Allowed — 10, Sept. 24 at Seattle Net Passing Yards Allowed — 74, Sept. 13 vs. Chicago Total Plays Allowed — 51, Sept. 24 at Seattle Total Yards Allowed — 168, Sept. 13 vs. Chicago

Defensive Most...

Takeaways — 4, Sept. 13 vs. Chicago Interceptions — 4, Sept. 13 vs. Chicago Fumbles Forced — 2, Oct. 28 vs. Jacksonville Fumbles Recovered — 1, twice, most recently Nov. 4 vs. Arizona Passes Defensed — 15, Oct. 7 at Indianapolis Sacks — 7, Sept. 13 vs. Chicago

2012	regular se	ason	2011	regular se	ason	2010 ו	egular sea	ison	1992-pr	esent	
Home	Road	Overall :	Home	Road	Overall	: Home	Road	Overall	· Home	Road	Overall
Overall4-1	2-2	6-3	8-0	7-1	15-1	7-1	3-5	10-6	126-39	85-81	209-120
On Grass4-1	1-0	5-1	8-0	3-1	11-1	· 7-1	1-2	8-3	126-39	47-32	173-71
On Artificial Surfaces	1-2	1-2	0-0	4-0	4-0	: 0-0	2-3	2-3	: 0-0	36-49	36-49
In Open-Air Stadiums	0-1	4-2	8-0	3-1	10-1	7-1	2-3	9-4	126-39	51-50	178-89
In Indoor Stadiums0-0	2-1	2-1	0-0	3-0	3-0	: 0-0	1-2	1-2	: 0-0	31-30	31-30
vs. Division Opponents1-0	0-0	1-0	3-0	3-0	6-0	3-0	1-2	4-2	57-13	37-33	95-46
vs. NFC	1-1	4-2	6-0	6-0	12-0	: 6-0	2-4	8-4	98-26	63-59	161-85
vs. AFC	1-1	2-1	2-0	1-1	3-1	1-1	1-1	2-2	28-13	20-22	48-35
When scoring first	1-1	4-1	6-0	2-0	8-0	5-1	2-4	7-5	86-15	52-33	138-48
When Opponent scored first1-1	1-1	2-2	2-0	5-1	7-1	2-0	1-1	3-1	39-24	31-48	70-72
In overtime	0-0	0-0	0-0	0-0	0-0	0-1	0-1	0-2	· 5-3	1-5	6-8
When leading after first quarter	2-1	4-1	8-0	2-0	10-0	3-1	1-2	4-3	72-11	46-21	118-32
When leading at halftime4-0	2-1	6-1	8-0	4-0	12-0	5-0	3-3	8-3	99-8	66-25	165-33
When leading after third quarter3-0	2-1	5-1	8-0	7-0	15-0	6-0	3-4	9-4	104-5	77-21	181-26
When trailing after first quarter	0-0	0-1	0-0	3-1	3-1	1-0	2-0	3-0	24-21	14-37	38-58
When trailing at halftime0-1	0-1	0-2	0-0	3-1	3-1	2-0	0-1	2-1	18-26	14-50	32-76
When trailing after third quarter	0-1	1-2	0-0	0-1	0-1	0-1	0-1	0-2	: 14-31	3-60	17-91
When tied at halftime	0-0	0-0	0-0	0-0	0-0	0-1	0-1	0-2	9-5	3-6	12-11
On Thursday	0-0	1-0	1-0	1-0	2-0	: 0-0	0-0	0-0	: 3-0	4-5	7-5
On Friday	0-0	0-0	0-0	0-0	0-0	: 0-0	0-0	0-0	: 0-0	1-0	1-0
On Saturday	0-0	0-0	0-0	0-0	0-0	: 0-0	0-0	0-0	: 1-0	2-0	3-0
On Sunday/Early Games	1-1	3-1	3-0	1-1	4-1	3-1	2-3	5-4	83-23	37-42	120-65
On Sunday/Late Afternoon Games	0-0	1-1	2-0	4-0	6-0	2-0	1-0	3-0	20-10	18-17	38-26
On Sunday/Night Games	1-0	1-0	1-0	1-0	2-0	2-0	0-1	2-1	: 10-2	9-2	19-4
On Monday	0-1	0-1	1-0	0-0	0-0	: 0-0	0-1	0-1	10-5	11-15	21-20
When Packers had 100-yard rusher	0-0	0-0	0-0	0-0	0-0	0-0	0-1	0-1	33-8	25-8	58-16
When Packers had 100-yard receiver	2-0	2-0	5-0	4-0	9-0	5-1	1-2	6-3	56-14	34-28	90-42
When Packers had 300-yard passer	2-0	3-1	4-0	5-0	9-0	1-1	1-2	2-3	28-12	27-15	55-27
When Opponent had 100-yard rusher	0-0	0-1	3-0	1-0	4-0	: 1-0	1-1	2-1	: 121-17	16-23	37-40
When Opponent had 100-yard receiver 2-0	0-1	2-1	4-0	4-0	8-0	2-1	0-1	2-2	: 38-13	23-29	61-42
When Opponent had 300-yard passer	0-1	3-1	4-0	4-0	8-0	2-0	0-1	2-1	: 19-7	13-15	32-22
		:				:			:		

TRANSACTIONS BY DATE

3/23 Signed DT Daniel Muir and C Jeff Re-signed CB Jarrett Bush 3/26 3/30 Signed DE Anthony Hargrove Released T Chad Clifton; Re-signed 4/23 LB Erik Walden 4/26 Released S Nick Collins Signed RB Du'ane Bennett, C/G Tommie Draheim, TE Cameron Ford, T Mike McCabe, WR Dale Moss and CB Dion Turner Signed LB Dezman Moses and WR Marcus Rivers Signed G/T Don Barclay, G Jaymes Brooks, TE Eric Lair and RB Marc Tyler Signed FB Nic Cooper and S Sean 5/8 Richardson 8/27 Signed QB B.J. Coleman and S Jerron McMillian Signed DT Mike Daniels, T Andrew 5/11 Datko, CB Casey Hayward, LB Terrell Manning and DE Jerel Worthy 5/14 Signed T Shea Allard, WR Jarrett Boykin, G Grant Cook, WR Curenski Gilleylen, CB Otis Merrill and LB Nick Perry; Waived T Chris Campbell

Signed DE Phillip Merling; Waived TE

Claimed S Micah Pellerin off waivers

Signed G Greg Van Roten; Waived

G Grant Cook; Released S Charlie

from Indianapolis Colts; Waived WR

Cameron Ford and QB Nick Hill

Signed TE Brandon Bostick

Signed TE DeMarco Cosby

Marcus Rivers

Peprah

5/23

5/30

6/25

7/30

6/25/12

Waived

- 8/3 Signed P Tim Masthay to contract extension
 8/8 Signed G/T Reggie Wells: Claimed
- 8/8 Signed G/T Reggie Wells; Claimed WR Andrew Brewer off waivers from Philadelphia Eagles; Placed G Jaymes Brooks (hamstring) on reserve/physically unable to perform list; Placed T Mike McCabe (hip) on injured reserve
- 8/12 Signed RB Cedric Benson; Placed TE Eric Lair (knee) on injured reserve 8/14 Signed G T.J. Lang to contract exten-

sion

- 8/24 Waived WR Andrew Brewer, S Micah Pellerin, T Herb Taylor and CB Dion Turner; Released DE Anthony Hargrove
 - Waived FB Jon Hoese and DE Jarius Wynn; Placed TE Andrew Quarless (knee) and LB Frank Zombo (hamstring) on physically unable to perform; Placed RB Du'ane Bennett (knee), LB Desmond Bishop (hamstring), TE DeMarco Cosby (hamstring), G Ray Dominguez (ankle), DE Johnny Jones (knee) and WR Shaky Smithson (ankle) on injured reserve
- 8/31 Waived T Shea Allard, WR Diondre Borel, TE Brandon Bostick, QB B.J. Coleman, FB Nic Cooper, T Andrew Datko, C/G Tommie Draheim, C/G Sampson Genus, WR Curenski Gilleylen, WR Tori Gurley, DE Lawrence Guy, S Anthony Levine, CB Otis Merrill, WR Dale Moss, RB Marc Tyler and G Greg Van

Roten; Released DT Daniel Muir and G/T Reggie Wells; Placed T Derek Sherrod (leg) on physically unable to perform; Placed LB Vic So'oto (ankle) on injured reserve

9/2 Signed WR Diondre Borel, TE Brandon Bostick, QB B.J. Coleman, T Andrew Datko, DE Lawrence Guy, G Chris Scott, RB Marc Tyler and G Greg Van Roten to practice squad

9/10 Activated LB Erik Walden from reserve/suspended list; Waived CB Brandian Ross

9/11 Signed CB Brandian Ross to practice squad; Waived RB Marc Tyler from practice squad

9/19 CB Brandian Ross signed by Oakland Raiders from practice squad

9/20 Signed CB James Nixon to practice squad 10/6 Activated DE Mike Neal from exempt

status; Released DE Phillip Merling
10/10 Placed RB Cedric Benson on injured
reserve (foot) - designated for return
10/13 Signed G Greg Van Roten to active
roster

10/15 Claimed RB Johnny White off waivers from Buffalo Bills; Placed RB Brandon Saine on injured reserve (knee)

0/17 Placed LB D.J. Smith on injured reserve (knee); Signed WR Jeremy Ross and DE Drew Vanderlin to practice squad

10/23 Signed DT Jordan Miller to practice squad; Waived G Chris Scott and DE Drew Vanderlin from practice squad 10/24 Placed WR Diondre Borel on the practice squad/injured list; Signed G Justin Cheadle and RB DuJuan Harris to practice squad

11/3 Activated LB Frank Zombo from reserve/physically unable to perform list

11/7 Activated TE Andrew Quarless from reserve/physically unable to perform list; Placed LB Nick Perry on injured reserve (wrist)

11/12 Placed T Bryan Bulaga on injured reserve (hip); Signed LB Vic So'oto

TRANSACTIONS BY PLAYER

Allard, She	a - T
5/14/12	Signed
8/31/12	
Barclay, Do	on - G/T
5/7/12	
Bennett, Di	ı'ane - RB
5/3/12	Signed
8/27/12	Placed on injured reserve (knee)
Benson, Ce	dric - RB
8/12/12	Signed
10/10/12	Placed on injured reserve (foot);
	designated for return
	smond - LB
8/27/12	Placed on injured reserve
	(hamstring)
Borel, Dion	
8/31/12	Waived
9/2/12	Signed to practice squad
10/24/12	
Bostick, Br	
	Signed
8/31/12	Waived
9/2/12 Povkin las	Signed to practice squad
Boykin, Jar 5/14/12	Signed
Brewer, An	drew - WR
8/8/12	Claimed off waivers from
0/0/12	Philadelphia Eagles
8/24/12	Waived
Brooks, Jay	/mes - G
5/7/12	Signed
8/8/12	Placed on reserve/physically
	unable to perform (hamstring)
Bulaga, Bry	
	Placed on injured reserve (hip)
Bush, Jarre	
3/26/12	Re-signed
Campbell,	Chris - I
5/14/12	Waived
Cheadle, J	
10/24/12	Signed to practice squad
Clifton, Cha	
Coleman, E	Released
5/10/12	Signed
8/31/12	Waived
	Signed to practice squad
Collins, Nic	
4/26/12	Released
Cook, Gran	
5/14/12	Signed
CIDEIAD	Maired

```
Cooper, Nic - FB
5/8/12 Sign
8/31/12 Waiv
                    Signed
Waived
Cosby, DeMarco - TE
7/30/12 Signed
8/27/12 Placed on
                    Signed
Placed on injured reserve (hamstring)
Daniels, Mike - DE
5/11/12 Signed
                    Signed
Datko, Andrew - T
5/11/12 Signe
8/31/12 Waive
                    Signed
Waived
     9/2/12
                     Signed to practice squad
Dominguez, Ray - G
8/27/12 Placed on injured reserve (ankle)
Draheim, Tommie - C/G
5/3/12 Signed
                    Signed
Waived
   8/31/12
Ford, Cameron - TE
                    Signed
Waived
   5/3/12
5/23/12
Genus, Sampson - C/G
8/31/12 Waived
Gilleylen, Curenski - WR
   5/14/12
                    Signed
Waived
   8/31/12
Gurley, Tori - WR
8/31/12 Waived
Guy, Lawrence - DE
8/31/12 Waived
9/2/12 Signed to practice squad
Hargrove, Anthony - DE
3/30/12 Signed
8/24/12 Released
Harris, DuJuan - RB
10/24/12 Signed to practice squad Hayward, Casey - CB
5/11/12 Signed
Hill, Nick - QB
5/23/12 Waived
5/23/12
Hoese, Jon - FB
8/27/12 Waived
Jones, Johnny - DE
8/27/12 Placed on injured reserve (knee)
Lair, Eric - TE
5/7/12 Si
                    Signed
Placed on injured reserve (knee)
   8/12/12
Lang, T.J. - G
8/14/12 Signed contract extension
Levine, Anthony - S
8/31/12 Waived
ö/31/12 Waived

Manning, Terrell - LB

5/11/12 Signed
```

•	5 D 1	PLATER
	Masthay, Ti	m - P
	8/3/12	Signed contract extension
	McCabe, Mi 5/3/12	Signed
	8/8/12	Placed on injured reserve (hip)
)	McMillian,	
	5/10/12	Signed
	Merling, Ph	
	5/23/12	Signed
	10/6/12	Released
	Merrill, Otis 5/14/12	Signed
	8/31/12	Waived
	Miller, Jord	
		Signed
	Moses, Dez	
	5/4/12	Signed
	Moss, Dale	- WR
	5/3/12 8/31/12	Signed Waived
	Muir, Danie	I - NT
	3/23/12	Signed
	8/31/12	Released
	Neal, Mike	
	10/6/12	Activated from exempt status
	Nixon, Jam	
	9/20/12 Pellerin, M i	Signed to practice squad
	6/1/12	Claimed off waivers from
	0, .,	Indianapolis Colts
	8/24/12	Waived
	Peprah, Cha	
	6/25/12	Released
	Perry, Nick	
	5/14/12 11/7/12	Signed Placed on injured reserve (wrist)
	Quarless, A	ndrew - TF
	8/27/12	Placed on reserve/physically
		unable to perform (knee)
	11/7/12	Activated from reserve/physically
	B	unable to perform
	Richardson,	Sean - S
	5/8/12 Rivers, Mar	Signed
	5/4/12	Signed
	6/1/12	Waived
	Ross, Brand	lian - CB
	9/10/12	Waived
	9/11/12	Signed to practice squad
	9/19/12	Signed by Oakland Raiders
	Ross, Jeren 10/17/12	ny - wk Signed to practice squad
	10/11/12	orgined to practice squad

Saine, Bran	don - RR
10/15/12	Placed on injured reserve (knee)
Saturday, J	
3/23/12	Signed
Scott, Chris	Cianad to practice equal
9/2/12 10/23/12	Signed to practice squad Waived from practice squad
Sherrod, De	
8/31/12	Placed on reserve/physically
0/31/12	unable to perform (leg)
Smith. D.J.	
10/17/12	Placed on injured reserve (knee)
Smithson, S	
8/27/12	Placed on injured reserve (ankle)
So'oto, Vic	
8/31/12	Placed on injured reserve (ankle)
11/12/12	Signed
Taylor, Herl	b - Ť
8/24/12	Waived
Turner, Dio	
5/3/12	Signed
8/24/12	Waived
Tyler, Marc	- RB
5/7/12	Signed
8/31/12	Waived
9/2/12	Signed to practice squad
9/11/12	Waived from practice squad
Vanderlin, I 10/17/12	Signed to practice squad
10/17/12	Waived from practice squad
Van Roten,	
6/25/12	Signed
8/31/12	Waived
9/2/12	Signed to practice squad
10/13/12	Signed to active roster
Walden, Eri	
4/23/12	Re-signed
9/10/12	Activated from reserve/suspended list
Wells, Reg	
8/8/12	Signed
8/31/12	Waived
White, Johr	iny - RB
	Claimed off waivers from Buffalo Bills
Worthy, Jer	
5/11/12 Wynn Jariu	Signed
Wynn, Jariu	
8/27/12 Zombo, Fra	Waived
	Placed on reserve/physically

Placed on reserve/physically unable to perform (hamstring) Activated from reserve/physically

unable to perform

8/27/12

11/3/12

THE LAST TIME

Regular-Season Games Only

RUSHING

200 Yards Rushing, Individual

BY PACKERS — Ahman Green, Dec. 28, 2003, vs. Denver (218 yards) BY OPPONENT — Shaun Alexander, Nov. 27, 2006, at Seattle (201 yards)

100 Yards Rushing, Individual
BY PACKERS — Brandon Jackson, Oct. 10, 2010, at Washington (115 yards)
BY OPPONENT — Frank Gore, Sept. 9, 2012, vs. San Francisco (112 yards)

100 Yards Rushing, Individual, One Half
BY PACKERS — Ryan Grant, Oct. 25, 2009, at Cleveland (100 yards in second half)

BY OPPONENT — Adrian Peterson, Oct. 23, 2011, at Minnesota (106 yards in second half)

100 Yards Rushing and Receiving, Individual
BY PACKERS — Never
BY OPPONENT — Darrin Nelson, Nov. 13, 1983, at Minnesota (119 yards rushing, 137 receiving)

Two 100-Yard Rushers
BY PACKERS — Ryan Grant (106 yards) and DeShawn Wynn (106), Dec. 28, 2008, vs. Detroit

BY OPPONENT - Tony Dorsett (149 yards) and Robert Newhouse (101), Nov. 12, 1978, vs. Dallas at Milw.

Two 100-Yard Rushers and Two 100-Yard Receivers
BY PACKERS — Ryan Grant (106 yards) and DeShawn Wynn (106), Dec. 28, 2008, vs. Detroit, Donald Driver (111 yards) and Greg Jennings (101 yards), Dec. 28, 2008, vs. Detroit* BY OPPONENT — Never

*First time in NFL history

Four Touchdowns Rushing, Individual
BY PACKERS — Dorsey Levens, Jan. 2, 2000, vs. Arizona (8, 1, 5, 1 yards)
BY OPPONENT — DeAngelo Williams, Nov. 30, 2008, vs. Carolina (1, 1, 1, 1 yards)

Three Touchdowns Rushing, Individual
BY PACKERS — Ahman Green, Oct. 20, 2002, vs. Washington (24, 2, 8 yards)
BY OPPONENT — DeAngelo Williams, Nov. 30, 2008, vs. Carolina (1, 1, 1, 1 vards)

Two Touchdowns Rushing, Individual
BY PACKERS — Ryan Grant, Dec. 11, 2011, vs. Oakland (47, 6 yards)
BY OPPONENT — Arian Foster, Oct. 14, 2012, at Houston (1, 1 yards)

PASSING

400 Yards Passing, Individual
BY PACKERS — Matt Flynn, Jan. 1, 2012, vs. Detroit (480 yards)
BY OPPONENT — Drew Brees, Sept. 30, 2012, vs. New Orleans (446 yards)

300 Yards Passing, Individual

BY PACKERS — Aaron Rodgers, Oct. 21, 2012, at St. Louis (342 yards) BY OPPONENT — John Skelton, Nov. 4, 2012, vs. Arizona (306 yards)

Six Touchdown Passes, Individual
BY PACKERS — Aaron Rodgers, Oct. 14, 2012, at Houston (41, 6, 21, 1, 48, 18

BY OPPONENT — Tommy Kramer, Sept. 28, 1986, at Minnesota (23, 13, 36, 2, 17, 7 yards)

Five Touchdown Passes, Individual
BY PACKERS — Aaron Rodgers, Oct. 14, 2012, at Houston (41, 6, 21, 1, 48, 18 yards)

BY OPPONENT — Matthew Stafford, Jan. 1, 2012, vs. Detroit (8, 13, 2, 5, 12 yards)

Four Touchdown Passes, Individual
BY PACKERS — Aaron Rodgers, Nov. 4, 2012, vs. Arizona (13, 21, 28, 72 yards)
BY OPPONENT — Matthew Stafford, Jan. 1, 2012, vs. Detroit (8, 13, 2, 5, 12 yards)

Three Touchdown Passes, Individual
BY PACKERS — Aaron Rodgers, Nov. 4, 2012, vs. Arizona (13, 21, 28, 72 yards)
BY OPPONENT — Drew Brees, Sept. 30, 2012, vs. New Orleans (20, 6, 80 yards)

Six Interceptions Thrown, Individual
BY PACKERS — Tom O'Malley, Sept. 17, 1950, vs. Detroit
BY OPPONENT — Don Horn, Sept. 26, 1971, vs. Denver at Milw.

Five Interceptions Thrown, Individual
BY PACKERS — Brett Favre, Oct. 30, 2005, at Cincinnati
BY OPPONENT — Rich Gannon, Oct. 28, 1990, vs. Minnesota at Milw.

Four Interceptions Thrown, Individual
BY PACKERS — Brett Favre, Dec. 25, 2005, vs. Chicago
BY OPPONENT — Jay Cutler, Sept. 13, 2012, vs. Chicago

RECEIVING

10 or More Receptions, Individual
BY PACKERS — Donald Driver, Nov. 22, 2007, at Detroit (10 receptions)
BY OPPONENT — Reggie Wayne, Oct. 7, 2012, at Indianapolis (13 receptions)

200 Yards Receiving, IndividualBY PACKERS — Javon Walker, Sept. 26, 2004, at Indianapolis (200 yards)
BY OPPONENT — Reggie Wayne, Oct. 7, 2012, at Indianapolis (212 yards)

100 Yards Receiving, Individual
BY PACKERS — Jordy Nelson, Oct. 21, 2012, at St. Louis (122 yards)
BY OPPONENT — Cecil Shorts, Oct. 28, 2012, vs. Jacksonville (116 yards)

100 Yards Receiving, One Half, Individual
BY PACKERS — James Jones, Oct. 9, 2011, at Atlanta (132 yards in second

BY OPPONENT — Reggie Wayne, Oct. 7, 2012, at Indianapolis (108 yards in second half)

Two 100-Yard Receivers

BY PACKERS — Jordy Nelson (121 yards) and Randall Cobb (102 yards), Oct. 14, 2012, at Houston

BY OPPONENT — Calvin Johnson (244 yards) and Brandon Pettigrew (116), Jan. 1, 2012, vs. Detroit

Four Touchdown Receptions, Individual
BY PACKERS — Sterling Sharpe, Nov. 24, 1994, at Dallas (1, 36, 30, 5 yards)
BY OPPONENT — Never

Three Touchdown Receptions, Individual
BY PACKERS — Jordy Nelson, Oct. 14. 2012, at Houston (41, 21, 1 yards)
BY OPPONENT — Vincent Jackson, Nov. 6, 2011, at San Diego (23, 5, 29 yards)

Two Touchdown Receptions, Individual
BY PACKERS — Randall Cobb, Nov. 4, 2012, vs. Arizona (13, 21 yards)
BY OPPONENT — Golden Tate, Sept. 24, 2012, at Seattle (41, 24 yards)

INTERCEPTIONS

Four Interceptions, Individual BY PACKERS — Willie Buchanon, Sept. 24, 1978, at San Diego BY OPPONENT — Never

Three Interceptions, Individual

BY PACKERS — Tom Flynn, Oct. 28, 1984, vs. Detroit BY OPPONENT — Vencie Glenn, Dec. 27, 1992, at Minnesota

Two Interceptions, Individual
BY PACKERS — Casey Hayward, Oct. 14, 2012, at Houston
BY OPPONENT — Jason David, Nov. 24, 2008, at New Orleans

Interception Returned for Touchdown
BY PACKERS — Clay Matthews, Dec. 4, 2011, at N.Y. Giants (38 yards)
BY OPPONENT — Kyle Arrington, Dec. 19, 2010, at New England (36 yards)

TOUCHDOWNS

Five Touchdowns, Individual
BY PACKERS — Paul Hornung, Dec. 12, 1965, at Baltimore (2-, 9-, 3-yard runs; 50-, 65-yard receptions) BY OPPONENT — Never

Four Touchdowns, Individual

BY PACKERS — Dorsey Levens, Jan. 2, 2000, vs. Arizona (8-, 1-, 5-, 1-yard runs)

BY OPPONENT — DeAngelo Williams, Nov. 30, 2008, vs. Carolina (1-, 1-, 1-, 1-yard runs)

Three Touchdowns, Individual
BY PACKERS —Jordy Nelson, Oct. 14, 2012, at Houston (41-, 21-, 1-yard receptions)

BY OPPONENT — Vincent Jackson, Nov. 6, 2011, at San Diego (23-, 5-, 29-yard receptions)

THE LAST TIME

FIELD GOALS/PATs

Five Field Goals Made, Individual

BY PACKERS — Ryan Longwell, Sept. 24, 2000, at Arizona (38, 47, 48, 37, 22 yards)

BY OPPONENT — Jason Hanson, Nov. 27, 2003, at Detroit (42, 28, 49, 46, 32 yards)

Four Field Goals Made, Individual
BY PACKERS — Mason Crosby, Dec. 11, 2011, vs. Oakland (34, 38, 49, 33 yards)
BY OPPONENT — Ryan Succop, Dec. 18, 2011, at Kansas City (19, 32, 46, 20 yards)

60-Yard Field Goal

BY PACKERS — Never

BY OPPONENT — David Akers, Sept. 9, 2012, vs. San Francisco (63 yards)

50-Yard Field Goal
BY PACKERS — Mason Crosby, Sept. 13, 2012, vs. Chicago (54 yards)
BY OPPONENT — Greg Zuerlein, Oct. 21, 2012, at St. Louis (50 yards)

BY PACKERS — Johnny Jolly, Sept. 27, 2009, at St. Louis (48-yard Josh Brown attempt)

BY OPPONENT — Jay Ratliff, Nov. 7, 2010, vs. Dallas (54-yard Mason Crosby attempt)

<u>Two-Point Conversion</u> BY PACKERS — Jordy Nelson, Sept. 9, 2012, vs. San Francisco (pass from Aaron Rodgers)

BY OPPONENT — Donald Brown, Oct. 7, 2012, at Indianapolis (rush)

Point After Touchdown Missed BY PACKERS — Mason Crosby, Dec. 11, 2011, vs. Oakland (blocked, fifth attempt)

BY OPPONENT — John Kasay, Oct. 3, 2005, at Carolina (blocked, second attempt)

Blocked Point After Touchdown

BY PACKERS — Cullen Jenkins, Oct. 3, 2005, at Carolina (John Kasay, second

BY OPPONENT — Desmond Bryant, Dec. 11, 2011, vs. Oakland (Mason Crosby, fifth attempt)

PUNTING

70-Yard Punt
BY PACKERS — Tim Masthay, Dec. 18, 2011, at Kansas City (71 yards)
BY OPPONENT — Jon Ryan, Sept. 24, 2012, at Seattle (73 yards)

60-Yard Punt BY PACKERS — Tim Masthay, Oct. 28, 2012, vs. Jacksonville (65 yards) BY OPPONENT — Dave Zastudil, Nov. 4, 2012, vs. Arizona (65 yards)

Blocked Punt

BY PACKERS — Davon House, Oct. 28, 2012, vs. Jacksonville (Bryan Anger, punter)

BY OPPONENT — Bryan Braman, Oct. 14, 2012, at Houston (Tim Masthay, punter)

10 Punts, Individual
BY PACKERS — Jon Ryan, Nov. 19, 2006, vs. New England (10 punts; 459 yards)
BY OPPONENT — Chris Kluwe, Dec. 21, 2006, vs. Minnesota (10 punts; 434 vards)

No Punts
BY PACKERS — Dec. 17, 1989, at Chicago BY OPPONENT — Nov. 22, 1981, at Tampa Bay

OTHER SPECIAL TEAMS

Kickoff Returned for Touchdown
BY PACKERS — Randall Cobb, Sept. 8, 2011, vs. New Orleans (108 yards)
BY OPPONENT — Jerry Azumah, Dec. 7, 2003, vs. Chicago (88 yards)

Punt Returned for Touchdown
BY PACKERS — Randall Cobb, Sept. 9, 2012, vs. San Francisco (75 yards)
BY OPPONENT — Darren Sproles, Sept. 8, 2011, vs. New Orleans (72 yards)

Blocked (Opponent) Field Goal Returned for Touchdown

BY PACKERS — Willie Buchanon, Dec. 17, 1972, at New Orleans (57 yards) BY OPPONENT — Shawn Springs, Nov. 1, 1999, vs. Seattle (61 yards)

BIOCKED Punt Returned for Touchdown
BY PACKERS — Dezman Moses, Oct. 28, 2012, vs. Jacksonville (0 yards; Bryan Anger, punter)
BY OPPONENT — DeVier Posey, Oct. 14, 2012, at Houston (0 yards; Tim

Masthay, punter)

Recovered Own Onside Kick Attempt

BY PACKERS — Jamari Lattimore, Oct. 21, 2012, at St. Louis (Mason Crosby,

BY OPPONENT — Darrell Stuckey, Nov. 6, 2011, at San Diego (Nick Novak, kicker)

OTHER DEFENSE

Shutout Posted
BY PACKERS — Oct. 31, 2010, at N.Y. Jets (9-0)
BY OPPONENT — Nov. 19, 2006, vs. New England (35-0)

Fumble Returned for Touchdown
BY PACKERS — Erik Walden, Dec. 11, 2011, vs. Oakland (5 yards)
BY OPPONENT — Jermaine Phillips, Sept. 28, 2008, at Tampa Bay (38 yards)

Safety Scored BY PACKERS — - Team, Jan. 3, 2010, at Arizona (Reggie Wells penalized for holding in the end zone)

BY OPPONENT — Rolando McClain, Dec. 11, 2011, vs. Oakland (Matt Flynn tackled)

<u>Five Sacks, Individual</u>
BY PACKERS — Vonnie Holliday, Dec. 22, 2002, vs. Buffalo
BY OPPONENT — Antwan Odom, Sept. 20, 2009, vs. Cincinnati

Four Sacks, Individual
BY PACKERS — Kabeer Gbaja-Biamila, Jan. 2, 2005, at Chicago
BY OPPONENT — Chris Clemons, Sept. 24, 2012, at Seattle

Three Sacks, Individual

BY PACKERS — Clay Matthews, Sept. 13, 2012, vs. Chicago (3.5 sacks) BY OPPONENT — Chris Clemons, Sept. 24, 2012, at Seattle (4.0 sacks)

MISCELLANEOUS

No Penalties
BY PACKERS — Dec. 25, 2011, vs. Chicago BY OPPONENT — Dec. 14, 1997, at Carolina

Game Without Touchdown

BY PACKERS — Dec. 12, 2010, at Detroit BY OPPONENT — Oct. 16, 2011, vs. St. Louis

50 Points, Game

BY PACKERS — 52, Oct. 9, 2005, vs. New Orleans BY OPPONENT — 51, Nov. 24, 2008, at New Orleans

40 Points, Game
BY PACKERS — 42, Oct. 14, 2012, at Houston
BY OPPONENT — 41, Jan. 1, 2012, vs. Detroit

500 Yards Total OffenseBY PACKERS — 550, Jan. 1, 2012, vs. Detroit
BY OPPONENT — 575, Jan. 1, 2012, vs. Detroit

Green Bay 17, Denver 17, Sept. 20, 1987, at Milwaukee

GREEN BAY, Wis. — With the arrival of Randy Moss and a few other additions in the offseason, quarterback Alex Smith knew the San Francisco 49ers were serious about beefing up their passing game.

And while the 49ers aren" going to stray completely from the defense and running game-based formula that got them to the NFC Championship game last season, Smith hoped he gave future opponents a few things to think about with his play in Sunday's 30-22 victory over the Green Bay Packers at Lambeau Field.

Smith was 20 of 26 for 211 yards with two touchdowns and no interceptions, spreading the ball around to six different receivers — including Moss and fellow offseason addition Mario Manningham.

Smith got Moss involved early on, finding him wide open in the end zone for a 14-yard touchdown in the second quarter

Things went so well for San Francisco that when David Akers tried a 63-yard field goal at the end of the first half, it bounced off the crossbar and Facing a Packers team that lost only once in the 2011 regular season was a tough opening road test, the 49ers were more than ready.

Still, the most impressive part of Sunday's effort was on defense, where the 49ers smothered quarterback Aaron Rodgers and the Packers offense then kept going through the uprights to tie an NFL record.

for three quarters, then made one last stand to stop a late rally to seal the win.

The 49ers took a 16-point lead into the fourth quarter, then twice let Rodgers and the Packers cut the lead to 8. But the defense held firm on a potential game-tying drive in the final minutes.

get them back to the Super Bowl after coming up short in the playoffs last season.

Rodgers finished 30 of 44 for 303 yards with two touchdowns and an interception, but the Packers couldn't really move the ball before the fourth It was a harsh reality check for the Packers, who came into their opener with hopes that a rebuilt defense and improved running game could help

Rodgers also finished the game as the Packers' leading rusher, with new addition Cedric Benson gaining just 18 yards on nine carries.

OFFICIALS — Referee: David White (128); Umpire: Mike Hannon (44); Head Linesman: Ed Schmid (91); Line Judge: Greg Nowak (137); Side Judge: Barry Wilson (130); Field Judge: Rusty Spindel (105); Back Judge: Peter Shafer (94); Replay Official: Carl Madsen

STARTING LINEUPS

	fense	79 R.Pickett	B.Raji	C.Wilson	N.Perry	A.Hawk	D.Smith	C.Matthews	T.Williams	J.Bush	C.Woodson	M Burnett
ers	മ്	79	90	86	53	20	21	52	38	24	21	42
Green Bay Packers		E										
Green	Offense	85 G.Jennings	M.Newhouse	T.Lang	J.Saturday	J.Sitton	B.Bulaga	J.Finley	J.Nelson	Ja.Jones	A.Rodgers	C Benson
		82	75	70	63	71	75	88	87	83	12	33
		WR	L	ГĠ	ပ	RG	R	旦	WR	3WR	QB	BB
	ense	91 R.McDonald	J.Smith	A.Brooks	N.Bowman	P.Willis	Ald.Smith	C.Rogers	T.Brown	D.Whitner	D.Goldson	C Culliver
Sic	Def	9	6	55	23	25	8	22	25	8	88	20
isco 49		LDT	RDT	0LB	EB	EB	0LB	FCB	RCB	SS	S	3CB
San Franc	nse	M.Crabtree	J.Staley	M.Iupati	J.Goodwin	5 A.Boone	3 A.Davis	5 V.Davis) K.Williams	l A.Smith	RB 21 F.Gore FS 38	B Miller
	Offe	15	74	77	56	2	76	80	=	÷	7	4

GREEN BAY SUBSTITUTIONS— K 2 M Crosby, P 8 T.Masthay, WR 18 R.Cobb, S 22 J.McMillian, CB 29 C.Hayward, FB 30 J.Kuhn, RB 33 B.Saine, CB 37 S.Shields, S 43 M.Jennings, LB 49 R.Francois, LB 54 D.Moses, LB 55 T.Manning, LB 59 B.Jones, LS 61 B.Goode, C/G 62 E.Dierich-Smith, G/T 67 D.Bardasy, WR 80 D.Driver, TE 82 R.Taylor, TE 83 T.Crabtree, TE 84 D.Williams, DE 94 J.Merling, DE 99 J.Worthy. <u>DID NOT PLAY</u>— QB 6 G.Harrell, RB 20 A.Green. <u>INACTIVES</u>— WR 11 J.Boykin, S 28 S.Richardson, CB 31 D.House, CB 39 B. Ross, RB 44 J.Starks, LB 57 J.Lattinore, DE 76 M.Daniels.

D. Akers		·	(40) (43) (63)	(63	· ·		Ħ	D.	OALS	(made	FIELD GOALS (made () & missed)	<u> </u>								
i i	C			. ,								N		n		4		O		otal
VISITOR: HOME:	San F Green	ranc n Bay	san Francisco 49ers Green Bay Packers	Jers rs							mo	73		0		15		00		30 25
Team	Otr Tin	9	Play) De	script	jon (Ext	'a Po	int) (Play Description (Extra Point) (Drive Info)	(o)						>	Visitor		Home
49ers	2 4:35	, 유 c		0SS 1	4 yd. r	ass f	rom	A.Sm	ith (D.	Akers kic	D. Wels 40 yu. rielu dodi (3-00, 4-10) Moss 14 yu. pass from A. Smith (D. Akers kick) (9-92, 5:10). Finlow, 14 yu. pass from A. Bordens M. Croshy, kick) (10-80, 6).	30						/== :::		0 ^
49ers		o ro	D.A	ers 4	yu. pa 13 yd. F	eld (Soal	(10-5)	5, 3:4	7)	D.Akers 43 yd. Field Goal (10-55, 3:45)							: :		7
49ers		0 9	D.Ak	ers 6	33 yd. F	Field (30al	(4-17 Smit	, 0:18 , (D A	kers kick	D.Akers 63 yd. Field Goal (4-17, 0:18)							::	′o m	7
Packers		19,	. S. S.	bb 7:	5 yd. p	in t	eturn	A.R	odger	s-J.Nelsor	F Cons 25 Jd. grant return (A. March 1972) 1							: :		5 4
49ers Packers	4 4 5.64	<u>ب</u> بح	P. G.	re 23	2 2 2 2 2 2 2 3	n (U.	AKer. fron	S KICK) (1-Z	3, U:U9) (M Crost	F.Gore Z3 yg. run (D.Akers Kick) (1-Z3, U.O9)	2.36)	:					ō ₹		22
r dunei s	ţ.	,	08.0	S	yd.	pass	5	É	c inflor	(M:0103	oy mony (o ro, r	(00:3						:	,	1
					GRE	EN E	34	, DE	FEN	SIVES	GREEN BAY DEFENSIVE STATISTICS (official)	(offic	ial)							
	5	۷	Ⅱ	S	징	QBH FF	띮	罡	nt PI	ō		5	۷	틴	S		QBH FF	田田	<u>=</u>	PD
A.Hawk	12	2	-) _	0-0	0	0		0-0	_	C.Woodson	က	0	-	3 15			_	5	0
D.Smith	6	0	0	6	0-0	0	0	0	9-		P.Merling	0	က	0	က	9	_	0	3	0
N.Perny	7	2	0	6		2	0	0	9-	0 B.	B.Raji	-	-	0	7	0-0	_	0	3	0
M.Burnett	2	4	0	9	0-0	0	0	0	9-	0 R.	R.Pickett	0	2	0	7	9	_	0	5	0
J.Bush	4	-	0	2	0-0	_	0	0	0-0	0 J.I	J.McMillian	-	0	0	-	0-0	_	0	5	0
T.Williams	4	0	0	4		0	0	0	9-	S	S.Shields	-	0	0	-	9	_	0	3	0
C.Matthews	က	-	က	4 25		2	0	0	9-	0 D.	J.Moses	0	-	0	-	0-0	_	0	3	0
C.Wilson	က	-	0	4	0-0	0	0	0	0-0	0.L	J.Worthy	0	-	0	-	9	_	0	0-0	0
										ĭ	Fotals	20	55	2	72 4-	4-20		-	3	0

	Sa	San Francisco 49ers	cisco	49ers						9	reen	Green Bay Packers	ckers				
RUSHING	•	ΑΤ	YDS	۷	AVG	LG		욘	RUSHING		ATT	YDS	Ψ.	AVG	ro P	P	_
F.Gore		16	112		7.0	23†		-	A. Rodners		75	27		5.4	6		_
K.Hunter		6	4		4.6	00		0	C.Benson		0	· —	28	2.0	4	, _	
C Kaenernick		-	17	-	17.0	17		-									
A Smith		. الر	C.		9 6	. LC											
K Williams		· -	9 6		0 0	יי כ		0 0									
Total		- 68	186		0 00	23‡		· -	Total		14	Α	45	3.5	σ		_
		1	2		9	i						-		į	•		,
PASSING ATT		CMP YDS	S SK/YD		5 L	LG LG	z	Ħ	PASSING	ATT C	MP Y	CMP YDS SK/YD	ZYD.	TD LG	Z	H	
		20 211	1 4/20		6	20	0 125 6	9	A Rodnere	44	30	303 3	3/94	2	49 1	03.3	_
	200					000	100	105.6	Total				2/0/2			000	
	_			5			>	5.	ınıaı	‡						0.00	_
PASS RECEIVING		9	YDS	•	AVG	5	_	욘	PASS RECEIVING	ğ	9	Ž	5	AVG	១	F	_
M.Crabtree		۲.	76		10.9	50		0	R.Cobb		o I			9.0	9	_	0
K.Moss		4 4	4 6		200	750		- 0	J.Finley		~ L	40	74/	7.0	92		_ <
W.Maffffffgllafff		4 c	200			- 6		>+	J.Nelson		ΩL	o c		0.0	200		> 0
P.Davis B.Miller		o —	3 5		15.0	15		-0	d.Jones		o 4	r) 00	2 <u>e</u>	20.3	9		>
F.Gore		-	-		1.0	-		0									
Total		50	211	Ť	9.0	29		2	Total		30	303		10.1	49		2
INTERCEPTIONS		9	YDS		AVG	5 E		<u>و</u>	INTERCEPTIONS	<u>s</u>	8	YDS		AVG	ГG	5	0
N.Bowman Total			= -		1.0	= =		0 0	Total		0		0	0.0	0	_	0
PUNTING NC	>	۲DS کقتر	AVG	NET SE S	E c		N20	<u>ი</u>	PUNTING T Maethay		VDS	AVG	NET #	ᄪ	N20	5	4B C
	ο ro		51.2	35.2	N 01		ာ က	9 5	Total	9	289	46.2	41.5	. rvi	1 4	8 8	
		2		ç	Ĺ	-	(f			,		9	8	-	í	
OKNS	Ş	YDS	-	A V G	ب د	' دُ	<u>ت</u> و	2 9	PUNT RETURNS	ž	YDS		AVG	ပ္	ָבַ בַּ	₽`	
K.Williams	- ,	20		20.0	o	. 4	20	0 0	K.Cobb	n	00	80	7.97	7	/2t		_
(out of bounds)		0 0		0.0	0 0		-	0 0									
(r back)		0 8	•	0.0	0 (•	- 9	0 (•			!	•	İ		
Keturns	_	50		50.0	n	. 4	50	0	Returns	m	∞	80	26.7	2	75t	_	_
KICK RETURNS	9	YDS		AVG	S	ĭ	ت ا	2	KICK RETURNS	8	Ϋ́		Ŋ	S	LG	2	_
K.Hunter	-	31	Ċ	31.0	0	(.,	31	0	R.Cobb	က	73		24.3	0	28		0
(ťback)	က	0	_	0.0	0		0	0									
Returns	-	31	Ġ	31.0	0	(T)	31	0	Returns	က	7	73	24.3	0	28	_	0
FIIMBLES	<u> </u>	Own Firm Lost Rec Vds		5	Opp Per Ber	V V V		Out	FIMBLES	Own	/n	Rec Vde	Ę	Opp PF Ber	20	Out	+ 0
ш	-	0 0			0			-		-	0	0		0 0	0	0	. 0
			•	,					C.Woodson	0 -	0	0	0	- 0	0	0	0
Total		0	0	0	0	0	0		Total		0	0	0	1	0	0	0
								_									

Visitor	Home	Visitor	Home
49ers	Packers	49ers	Packers
TOTAL FIRST DOWNS22	21	FGs - PATs had blocked	0-0
By Rushing6	2	Net Punting Average35.2	41.5
By Passing13	16	TOTAL RETURN YARDS (not inc. kickoffs) 31	80
By Penalty 3	က	No. and Yards Punt Returns	3-80
THIRD-DOWN EFFICIENCY	6-13-46%	No. and Yards Kickoff Returns1-31	3-73
FOURTH-DOWN EFFICIENCY0-0-0%	0-1-0%	: No. and Yards Interception Returns1-11	0-0
TOTAL NET YARDS377	324	PENALTIES Number and Yards8-66	10-77
Total Offensive Plays62	61	FUMBLES Number and Lost1-0	1-0
Average gain per offensive play6.1	5.3	TOUCHDOWNS	က
NET YARDS RUSHING186	45	Rushing1	0
Total Rushing Plays	14	. Passing 2	2
Average gain per rushing play5.8	3.2	Returns 0	-
Tackles for a loss-number and yards0-0	0-0	EXTRA POINTS Made-Attempts3-3	3-3
NET YARDS PASSING191	279	Kicking Made-Attempts	2-5
Times thrown - yards lost att. to pass	3-24	: Passing Made-Attempts0-0	Ξ
Gross yards passing211	303	FIELD GOALS Made-Attempts3-3	0-0
PASS ATT-COMP-INT26-20-0	44-30-1	RED-ZONE EFFICIENCY	-2-100%
Average gain per pass play 6.4	5.9	GOAL-TO-GO EFFICIENCY 1-1-100% 1-1-100%	-1-100%
KICKOFFS Number-In EZ-Touchbacks6-5-3	4-4-3	: SAFETIES	0
PUNTS Number and Average5-51.2	6-48.2	FINAL SCORE30	22
Had Blocked0	0	TIME OF POSSESSION33:00	27:00

GREEN BAY 23, CHICAGO 10

		efense	9 R.Pickett	90 B.Raji	9 J.Worthy	3 N.Perry) A.Hawk	I D.Smith	2 C.Matthews	3 T.Williams	7 S.Shields	I C.Woodson	2 M.Burnett
	Kers	ш	2	6	6	22	2	ú	25	88	in in	7	4
	Green Bay Packers		LDE	Þ	RDE	LOLB	BLB	MLB	ROLB	LCB	RCB	SS	S
	Green	Offense	J.Jones	T.Crabtree	M.Newhouse	T.Lang	J.Saturday	J.Sitton	B.Bulaga	J.Finley	J.Nelson	A.Rodgers	C.Benson
			83	83	74	20	63	7	75	88	87	15	32
2			WR	世	L	P@	ပ	RG	RT	出	WR	QB	RB
SI AR HING LINEURS													
		nse	I.Idonije	69 H.Melton	S.Paea	J.Peppers	L.Briggs	B.Urlacher	N.Roach	T.Jennings	C.Tillman	M.Wright	C.Conte
		Defe	7	69	92	8	22	54	53	26	33	21	47
	Chicago Bears	_		DT									
	Chicag	ffense	B.Marshall	M.Spaeth	J.Webb	C.Spencer	R.Garza	L.Louis			D.Hester		
		ō	15	83	73	9	63	9	72	87	23	9	22
			WR	旦	느	ГĠ	ပ	BG	RI	出	WR	OB OB	88

	Total 10 23	Home 13 13 13 13 13 13 14 16 16 16 16 16 16 16 16 16 16 16 16 16
_	000	E 0 0 0 0 0 0 0 0 0 0 0 0 0 0 0 0 0 0 0
) (54	O	Nisitor
(48) (35) (54)	4	OBH FF 0 0 0 0 0 0 0 0 0 0 0 0 0 0 0 0 0 0
4)	*** *	Sok 00 00 00 00 00 00 00 00 00 00 00 00 00
		E 88 2 7 - 1 - 1 - 1 - 1 - 1 - 1 - 1 - 1 - 1 -
	ल ∞ O	 000000 6
		255
	u lo €	00 0 0 0 41
FIELD GOALS (made () & missed) M.Crosby	- 00	Charles Char
IS		point) (D 5-50, 4:3) Mastray 3 Mastray 3 Mastray 3 Mastray 3 Mastray 3 Mastray 3 Mastray 6 Mastr
705		Marchapta Description (Extra Point) (Dri McGrosby 48 yd. Fleid Goal (10-50, 4:39) McGrosby 48 yd. Fleid Goal (10-50, 4:39) McGrosby 59 yd. Fleid Goal (10-52, 1:27) McGrosby 54 yd. Fleid Goal (10-52, 1:28) McGrosby 54 yd. Fleid Goal (10-52, 1:24) McGrosby 54 yd. Fleid
ELD		xtra F from 1 fr
田		escription (E) yy 48 yd Felid Ceyry 48 yd Felid Ceyry 24 pass 2 yd. Felid Ceyry 35 yd. Felid Ceyry 55 yd. Felid Ceyry 55 yd. pass from 21 yd. pass 17
		OB DE COMPANY OF THE
		CAR Sep 488 sep 488 sep 488 sep 488 sep 488 sep 54 sep 55 sep 56
(45)	kers	Taylor Coros Crabt Cross Crabt Cross Crabt Cross
	Chicago Bears Green Bay Packers	<u>I</u> = 4000
	ago l en Ba	TIM
	Chic	100000444 10000000000000000000000000000
R.Gould	VISITOR: HOME:	Team Packers Packers Packers Bears Packers Packers Packers Bears C.Mathews M.Burnett C.Wodson A.Hawk E.Waiden J.Worthy B.Raji

GREEN BAY, Wis. — The Green Bay Packers rattled and robbed Jay Cutler while Aaron Rodgers and Co. sputtered at times against the stout		Chicac	Chicago Bears					Green B	Green Bay Packers	ers			
Dhicago Bears defense.	RUSHING	ΑΤ	YDS	AVG	ГG	₽	RUSHING	ATT	YDS	AVG	ГG	₽	
So with all those stars on the field for the NFL's most storied rivalry, the biggest play of the day was a gutsy call for a perfectly executed fake field	M.Bush	14	24	3.9	œ	0	C.Benson	50	8	4.1	Ξ	0	
	M.Forté	7	31	4.4	∞	0	R.Cobb	-	58	28.0	58	0	
With the Darber fazion a Att and Of from the Chicago 23 and lined us for a field and late in the canond augster number Tim Marthau flined the	J.Cutler	-	15	12.0	15	0	A.Green	2	2	1:0	2	0	
while is assess acount at an area of the control of	A.Allen	-	ဇှ	-3.0	ကု	0	J.Kuhn	2	-	0.5	-	0	
and the darking the first of the darkee, who streamed find the end zone.							A.Rodgers	က	9	-5.0	-5	0	
THE PACKETS DEFENSE DID THE FEST.	Total	23	94	4.1	12	0	Total	28	106	3.8	28	0	
Cutler threw four interceptions, including a pair to Tramon Williams. Facing a fierce pass rush all night, Cutler was sacked seven times, including	DASSING ATT	SUN OND	CK/VD	£	2	4	DASSING ATT	Z dM	מאאס אחע פוויס	E	2	1	
3.5 for Clay Matthews. New Bears wide receiver Brandon Marshall was held to two catches for 24 yards.	27	1.			20	28.2	33	200	10 5/31	, -	1 +90	25.3	
It was an impressive rebound for the Packers from an unsettling season-opening loss to San Francisco.		-	10/1	-	1	i		7 -	200		- 0	20.00	
Thursday's game was a huge step backward for the Bears, who were filled with confidence after steamrolling Indianapolis in their opener.	Total 27	11 126	5 7/52	-	22 4	28.2	Total 33	23	246 5/31	- 0	271 1	2000	
	NIVI DECENNIN	2	٠,	- 0		F	C DECEIVING	2 2	, אר		-	F	
The funchdown want to Donald Driver who harely played in the lose to San Francisco	M.Forté	9	64	200	32	<u> </u>	.I Nelson	^ی و	3 ₹	4	38	<u> </u>	
Cities them a label and the Board of the Board of the Board of the Board of the Board on India and the Board on India and the Board of	B.Marshall	2	24	12.0	14	0	C.Benson	4	32	89.	17	0	
	E.Bennett	CV T	22	10.5	Ęŧ	0 +	J.Finley	40	58	6.5	9 5	00	
mannions are transfer associated manner of what Hitle offices the Doors could muster before Institute the come is the third ansates to	A. leffery		7	7.0	117		J. Jones	00	3-		0 4	00	
the beats could inuster before leaving the ga	M.Spaeth		- 4	0.4	- 4	0	T.Crabtree	1 —	27	27.0	271	-	
				!			D.Driver	-	56	26.0	26t	-	
Marshall missed a huge opportunity early in the third, when Cutler found him streaking wide open in the end zone but the wide receiver couldn't							R.Cobb	-	20	20.0	20	0	
naul it in, and the Bears had to settle for a 45-yard field goal by Robbie Gould that cut the lead to 13-3.	F	Ţ	9	,	ć	,	D.Williams	- 8	9 9	0.0	9 [0	
	lotal	=	150	3.1	7.7	_	lotal	23	246	10./	77.	7	
	INTERCEPTIONS	9	YDS	AVG	១	욘	INTERCEPTIONS	9	YDS	AVG	១	2	
(118); Side Judge: Guy Irawick (120); Held Judge: George Irout (122); Back Judge: Aaron Schrein (98); Replay Official: Earnie Frantz	T.Jennings	-	50	20.0	20	0	T.Williams	2	38	19.0	38	0	
	•						C.Woodson	-	0	0.0	0	0	
STARTING LINEUPS							.I McMillian	-	0	0.0	0 0	0	
Chicago Bears Green Bay Packer	Total	-	20	20.0	20	С	Total	4	88	2.0	8	· C	
	-		,	2	2			-	2	9	3		
15 B.Marshall LE 71 I.Idonije WR 89 J.Jones LDE 79	Ž	_			3 IN20	ច្ច :	PUNTING				B IN20	១ !	
M.Spaeth DT 69 H.Melton TE 83 T.Crabtree NT 90	A.Podlesn 6		46.8	8.0.8	_ ,	5 4 7	I.Masthay 5	238		42.0	 	2/	
73 J.Webb NT 92 S.Paea LT 74 M.Newhouse RDE 99		781	46.8	40.8	_	54	lotal	238	47.6	42.0		2/	
67 C.Spencer RE 90 J.Peppers LG 70 T.Lang LOLB 53	PUNT RETURNS NO	S YDS	AVG	5 C	Ľ	2	PUNT RETURNS NO	ADS (AVG	5 E	១	욘	
63 R.Garza WLB 55 L.Briggs C 63 J.Saturday BLB 50	D.Hester	2	4.0	_	7	0	R.Cobb 1	16	16.0	က	16	0	
L.Louis MLB 54 B.Urlacher RG 71 J.Sitton MLB 51	(ont of bounds)	-	0.0	0	0	0	S.Shields 1	0	0.0	0	0	0	
72 G.Carimi SLB 53 N.Roach RT 75 B.Bulaga ROLB 52	(t'back)	-	0.0	0	0	0	(t'back) 1	0	0.0	0	0	0	
LCB 26 T.Jennings TE 88 J.Finley LCB 38	Returns	2	4.0	_	7	0	Returns 2	19	8.0	က	16	0	
23 D.Hester RCB 33 C.Tillman RCB 37	KICK RETURNS NO	N YDS	_	S	Ľ	2	KICK RETURNS NO	YDS	AVG	S	LG	5	
6 J.Cutler SS 21 M.Wright QB 12 A.Rodgers SS 21 o					88						2		
22 M.Forté FS 47 C.Conte RB 32 C.Benson FS	(t'back)	. ~	0.0	0	8 0	0 0	(t'hack)		0.0		2	0 0	
	Returns	57.	28.5	0 0	8	· C	Betiirns 1		21.0	0	2	0 0	
GREEN BAY SUBSTITUTIONS — K 2 M.Crosby, P 8 T.Masthay, WR 18 R.Cobb, RB 20 A.Green, S 22 J.McMillian, CB 24 J.Bush, CB 29		5 6	9	, ç	8	· =		2 5		· 5	1	ċ	
0	FIIMBLES Film	Firm Lost Rec Vds	Vds TD	H P	. Vds	I Res	FIIMBLES Firm!	Set Ber	Vds TD	H P	, Vde	The Car	
2/G 62 E.Dietrich-Smith, G/T 67 D.Barclay, DE 76 M.Daniels, WR 80 D.Driver, TE 82 R.Taylor, TE 84 D.Williams, LB 93 E.Walden, DE 94 P.Merling.		0	0	: -	-	0	-	0	0	0	0	0	
DID NOT PLAY: 0.0 B 6 G. Harrell. INACTIVES — WR 11 J.Boykin, S 28 S.Richardson, CB 31 D.House, RB 44 J.Starks, LB 56 T.Manning, WR							J.Finley 1	1	0 0	0	0 0	0 0	
35 G.Jennings, DE 98 C.Wilson.	Total 0	0 0	0 0	-	_	0 0	Total 2	-	0 0	0	0 0	0 0	
Change of Abram 2 1800 C 1919													

Visitor	Home	Visitor	Home
Bears P	Packers	Bears	Packers
TOTAL FIRST DOWNS11	19	FGs - PATs had blocked0-0	0-0
By Rushing	9	Net Punting Average40.8	42.0
By Passing7	Ξ	TOTAL RETURN YARDS (not inc. kickoffs) 28	54
By Penalty	2	No. and Yards Punt Returns2-8	2-16
THIRD-DOWN EFFICIENCY 5-15-33% 4-	4-14-29%	No. and Yards Kickoff Returns2-57	1-21
FOURTH-DOWN EFFICIENCY 1-2-50% 1-	1-1-100%	No. and Yards Interception Returns1-20	4-38
TOTAL NET YARDS168	321	PENALTIES Number and Yards8-65	4-54
Total Offensive Plays57	99	FUMBLES Number and Lost0-0	2-1
Average gain per offensive play2.9	4.9	TOUCHDOWNS	2
NET YARDS RUSHING 94	106	Rushing0	0
Total Rushing Plays	28	Passing	2
Average gain per rushing play4.1	3.8	Returns 0	0
Tackles for a loss-number and yards3-6	1-1	EXTRA POINTS Made-Attempts1-1	2-2
NET YARDS PASSING74	215	Kicking Made-Attempts1-1	2-2
Times thrown - yards lost att. to pass	5-31	FIELD GOALS Made-Attempts1-1	3-3
Gross yards passing126	246	RED-ZONE EFFICIENCY 0-0-0-0%	1-3-33%
PASS ATT-COMP-INT27-11-4	33-23-1	GOAL-TO-GO EFFICIENCY0-0-0-0%	%0-0-0
Average gain per pass play2.2	5.7	SAFETIES	0
KICKOFFS Number-In EZ-Touchbacks 3-3-2	5-4-3	FINAL SCORE10	23
PUNTS Number and Average6-46.8	5-47.6	TIME OF POSSESSION27:49	32:11
Had Blocked0	0		

SEATTLE — M.D. Jennings was convinced he had the ball pinned to his chest the entire time and would be awarded an interception to cap Green **SEATTLE 14, GREEN BAY 12** Bav's comeback victory.

A crew of replacement officials had other views — the ones that counted

The result is a bizarre ending that gave the Seattle Seahawks a 14-12 victory Monday night that capped a tough weekend for the replacement refs. Russell Wilson threw a disputed 24-yard touchdown pass to Golden Tate on the final play of the game, a game that finally ended 10 minutes later

when both teams were brought back on the field for the extra point.

Wilson scrambled from the pocket and threw to the corner of the end zone as the clock expired. Tate shoved Green Bay's Sam Shields out of the way, then wrestled with Jennings for possession. It was ruled on the field as a touchdown and after a lengthy review, referee Wayne Elliott came out from under the hood and announced "the ruling on the field stands" and CenturyLink Field erupted in celebration.

The Packers shook off a disastrous first half when Aaron Rodgers was sacked eight times and completely controlled possession in the final 30 minutes. Green Bay ran 41 offensive plays in the second half, got field goals of 29 and 40 yards from Mason Crosby and Cedric Benson's 1-yard TD run with 8:44 left to take a 12-7 lead.

Rodgers finished 26 of 39 for 223 yards and no turnovers.

Rodgers converted three third-down conversions on the Packers' touchdown drive to take the lead. He hit Jermichael Finley for 14 yards on third-and-10 at the start of the drive deep in the Packers end. He followed with a third-and-10 completion to James Jones for 13 yards, getting rid of the ball before the blitz arrived.

first down. On third down, Rodgers rolled out and attempted to run, but was stopped short by inches. McCarthy challenged the spot and the call was reversed on the challenge with Rodgers given the first lead with 8:44 left. Green Bay appeared to take the lead on an 11-yard TD pass to Greg Jennings, but he stepped out before reaching the end zone and was short of the

Seattle (2-1) won its second straight, while Green Bay (1-2) and saw its streak of wins in six straight road openers snapped.

OFFICIALS — Referee: Wayne Elliott (28); Umpire: Marc Harrod (46); Head Linesman: Mike Peek (77); Line Judge: Tommy Keeling (59); Side Judge: Lance Easley (26); Field Judge: Richard Simmons (102); Back Judge: Derrick Rhone-Dunn (84); Replay Official: Howard Slavin

STARTING LINEUPS

columpton of the column of the	Seattle Seattawks	Offense Defense	LDE 79	76 R.Okung LDT 99 A.Branch	RDT 92	M.Unger RDE 91	J.Moffitt 0LB 56	B.Giacomini 0LB 50	3CB 23	G.Tate LCB 25	RCB 39	M.Robinson SS 31	FS 29
			WR	1	PT	ပ	RG	RT	丑	WR	QB	8	ag BB
	n	Defense	79 R.Pickett	90 B.Raji	98 C.Wilson	53 N.Perny	50 A.Hawk	51 D.Smith	52 C.Matthews	38 T.Williams	37 S.Shields	21 C.Woodson	42 M.Burnett
and and an	B Packer			N									
0 200	Green Day	Offense	85 G.Jennings	74 M.Newhouse	70 T.Lang	63 J.Saturday	71 J.Sitton	75 B.Bulaga	88 J.Finley	87 J.Nelson	89 J.Jones	12 A.Rodgers	32 C.Benson
			WR	L	F@	ပ	BG	RI	世	WR	3WR	89	88

GREEN BAY SUBSTITUTIONS — K 2 M.Crosby, P 8 T.Masthay, WR 18 R.Cobb, S 22 J.McMillan, CB 24 J.Bush, CB 29 C.Hayward, FB 30 J.Kuhn, RB 33 B.Saine, S 43 M.Jennings, LB 49 R.Francois, LB 54 D.Morses, LB 59 B.Jones, LS 61 B.Goode, C/G 62 E.Dietrich-Smith, G/T 67 D.Bardes, DF 78 M.Daniels, WR 80 D.Driver, TE 82 R.Taylor, TE 84 D.Willams, LB 93 E.Walden, DE 94 P.Merling, DE 99 J.Worfty. DD NOT PLAY — OB 6 b. Harrell, RB 20 A.Green. INACTIVES — WR 11 J.Boykin, S 28 S.Richardson, CB 31 D.House, RB 44 J.Starks, LB 56 T.Manning, LB 57 J.Lattimore, TE 83 T.Crabtree.

		To	Hom
		L 000	Visitor 0 3 3 4 1 2 1 2 1 2 1 2 1 2 1 2 1 2 1 2 1 2 1
		4 6	
		6 000	Visi
6	1	⊘ 0 ∠	Usitor (6-73, 3:02). Visitor (6-46, 0:46).
) & misse		- 00	cick) (5-73, 3 (100) (10
FIELD GOALS (made () & missed)			ve Infischka
FIELD GO			ption (Extra Point) (Dri pass from R.Wilson (S.Hau yd. Field Goal (13-70, 6:53) yd. Field Goal (11-66, 4:36) 1. run (pass failed) (16-81, pass from R.Wilson (S.Han
			scription (1 yd. pass fr. 7 29 yd. Field 7 40 yd. Field 11 yd. run (1 yd. run
	(29) (40)	Green Bay Packers Seattle Seahawks	
		Green Ba Seattle Si	Otr Time 2 6:22 3 8:07 3 1:14 4 8:44 0:00
	.by	ë	
	M.Crosby	VISITOR: HOME:	Team Seahawks Packers Packers Packers Saahawke

a 7 7 7 4 1 4 1 4 1 4 1

4 1 2 **[a]**

GREEN BAY DEFENSIVE STATISTICS (official)

	5	۷	띰	븨	쏤	QBH	出	띮	빌	o		5	۷	티		성	QBH	띮	띮	ᆵ	٥
R.Pickett	4	9	0 10 0	10	9	1 0 0	0	0	0-0	0	C.Wilson	2 2 0 4 0	7	0	4	오	0 0 0	0	0	2	0
A.Hawk	∞	0	0	00	9	0	0	0	0-0	0	M.Burnett	0	4	0	4	오	0	0	0	2	0
N.Perny	2	9	-	00	19	-	0	0	0-0	0	J.McMillian	2	0	0	2	오	0	0	0	2	-
E.Walden	4	က	0	7	9	က	0	0	0-0	0	T.Williams	-	-	0	2	오	0	0	0	2	0
D.Smith	2	_	-	9	9	0	0	0	0-0	0	C.Hayward	-	0	0	-	오	0	0	0	2	-
C.Matthews	4	2	0	9	9	က	0	0	0-0	0	P.Merling	-	0	0	-	오	0	0	0	2	0
B.Raji	2 4	4	0	9	오	0	0	0	0-0	0	J.Worthy	0	-	0	-	오	0	0	0	2	0
C.Woodson	2	က	0	2	9	0	0	0	0-0	2	Totals	42	33	7	75 1	9	œ	0	0	3	9
S.Shields	4	0	0	4	오	0	0	0	0-0	2											

_										
욘		0	RT 99.3 99.3	P ~000000 ~	P 0	LG 73	£ °°°	P ° ° °	Out 0 0 0 0	
			<u>z</u> 0 0			0 m m	# 10 G 15	45 - 0 -	•	
2	12 17	12	_	414 414 414 414 414 414 414 414 414 414	LG	3 3 3	LG	20 27 0 22 0 22 0 22 0 22 0 22 0 22 0 2	Yds 0	
			LG 414 414			E 0 0	0 000	ပ္	Opp 0 0	
s AVG	3.9 6.0 11.0	4.4	2 2 4	AVG 22.7 22.0 10.0 9.0 8.0 1.0 13.0	AVG 0.0	NET 49.5 49.5	ш	ш	Opp FF Rec	
Seattle Seahawks ATT YDS A	1 2 8 5	27	SK/YD 1/19 1/19	688 112 10 10 130	S 0	_	AVG 2.5 0.0 2.5	AVG 21.0 0.0 21.0	P 0	
Seaha YDS		72		ADX 688 682 122 120 9 9 9 8 8 8 130	YDS	AVG 51.5 51.5		-	γds 0	
# -	333	59	YDS 130 130	8 .84 0	9 °		YDS 5 0 5	YDS 42 0 42	Own Bec	
Seatt		N	CMP YDS 10 130 10 130	Ż	Ż	YDS 309 309		,	Own Fum Lost Rec Yds 0 0 0 0	
			ATT 21 21 21	o o	"	Q ⁹	ž	8 2 2 2	J 0 0	
			⋖	PASS RECEIVING 5. Tate 5. Tate C. Martin C. Martin A. McCoy B. Obomanu M. Lynch	NTERCEPTIONS Total	_	RNS	SNS	ш	
	i log		C5	⊒ ⊒	EPT	(5	11. to the second of the sec	CICK RETURNSWashington (Tback) Returns	Ω	
Ž	M.Lynch R.Wilson Washington		Son	S RI e e e c Coy oman nch	E C	E =	UNT RETUWashington downed)	CICK RETU Washington Tback)	BLE mas	
RUSHING	M.Lynch R.Wilson L.Washin	Fotal	PASSING R.Wilson Total	PASS REC G.Tate Z.Miller S.Rice C.Martin A.McCoy B.Obomanu M.Lynch	Total	PUNTING J.Ryan Total	PUNT RETURNS L.Washington (downed) Returns	KICK F L.Washi (t'back) Returns	FUMBLES E.Thomas Total	
			•							-
욘	-000	- 0	RT 81.5 81.5	P 000000000	6 0	LG 55 55	₽°°°	6 000	Out 0 0 0 0 0 0 0 0 0 0 0 0 0 0 0 0 0 0 0	
						0 8 8				
ت ا	20 19	20	Z°°	2 845008515	٥ <mark>اد</mark>	1N20 3	LG	23 0 23 23 23 23 23 23 23 23 23 23 23 23 23	Xds	
			2 ≅ ≅			9 00	2002	ပ္ ၀၀၀	Opp Rec 0	
s AVG	20.0	4.0	6 0 0	A 8.35.1.0 8.88 8.30 0.1.0 8.6 6.10 8.6 8.6 9.6 6.10 8.6 8.6 9.6 8.6 9.6 8.6 9.6 9.6 9.6 9.6 9.6 9.6 9.6 9.6 9.6 9	AVG 0.0	NET 43.7 43.7	Ľ.	ii.	F-000	
cker			8/39 8/39 8/39			2 4 4	AVG 4.0 0.0 4.0	AVG 23.0 0.0 23.0 23.0	£ 0000	
/ Pac YDS	45 20 17	84		XDX 35 35 55 60 19 19 11 11 223	YDS 0	AVG 44.5 44.5	⋖	4 %		
Ba			YDS 223 223	008448810	•	•	YDS 12 0 12	YDS 23 0	Own 1 1 1 2	
Green Bay Packers ATT YDS AN	7	21	CMP 26 26	0 0 0 0 0 0 0 0 0 0	9 °	YDS 267 267		•	Own Fum Lost Rec Yds 1 0 1 0 1 0 0 0 1 0 0 0 1 0 0 2 0 2 0 2	
			ATT C 39 39	(5		9 9	δ _{ω + ω}	8	20 3 20 0 2	
			A	ONIX.	SNC	Z	SNE	S	3	
ر _ا			_	PASS RECEIVING 3.Jennings J.Jones J.Finley C.Benson J.Kuhu J.Welson D.Williams S.Cobb	INTERCEPTIONS Total	/ 5	PUNT RETURNS R.Cobb (downed) Returns	CICK RETURNS 3.Cobb t'back) seturns	Ø	
RUSHING	C.Benson R.Cobb A.Rodgers		PASSING A.Rodgers Total	PASS REG G.Jennings G.Jennings J.Jones J.Finley G.Benson J.Kuhn J.Nelson D.Williams R.Cobb	RCE	PUNTING T.Masthay Total	Cobb downed)	# 6 (* Si	FUMBLES R.Cobb C.Benson J.Saturday Fotal	
一方	C.Benso R.Cobb A.Rodge	Fotal	PASS A.Rodç Total	PASS R G.Jennin, J.Jones J.Finley C.Benson J.Kuhn D.William R.Cobb	NTE Fotal	C.Mas	PUNT F R.Cobb (downed Returns	KICK F R.Cobb (t'back) Returns	FUMBL R.Cobb C.Benso J.Saturd Total	
ڲ	1 1 2 1 2	0	- 0	3 ,1745,5500	Z.O	7 = 0	⊼ ≈ 5 %	⋜ ⊬ ∓ %	1 2 3 3 2 5	

Visitor Home	: Visitor	Home
Packers Seahawks	Packers St	Seahawks
TOTAL FIRST DOWNS	: FGs - PATs had blocked	0-0
By Rushing 6	Net Punting Average43.7	49.5
By Passing11 4	: TOTAL RETURN YARDS (not inc. kickoffs) 12	2
By Penalty	No. and Yards Punt Returns3-12	2-2
THIRD-DOWN EFFICIENCY 7-15-47% 2-11-18%	No. and Yards Kickoff Returns1-23	2-42
FOURTH-DOWN EFFICIENCY 0-0-0% 2-3-67%	. No. and Yards Interception Returns0-0	0-0
TOTAL NET YARDS	PENALTIES Number and Yards10-127	14-118
Total Offensive Plays68 51	: FUMBLES Number and Lost2-0	0-0
Average gain per offensive play3.9 4.7	TOUCHDOWNS	2
NET YARDS RUSHING 84 127	. Rushing1	0
Total Rushing Plays21	. Passing	2
Average gain per rushing play4.0	Returns 0	0
Tackles for a loss-number and yards3-9	: EXTRA POINTS Made-Attempts	2-5
NET YARDS PASSING184 111	Kicking Made-Attempts0-0	2-5
Times thrown - yards lost att. to pass	: Passing Made-Attempts0-1	0-0
Gross yards passing	FIELD GOALS Made-Attempts2-2	9-0
PASS ATT-COMP-INT39-26-0 21-10-0	RED-ZONE EFFICIENCY1-2-50%	0-1-0%
Average gain per pass play	GOAL-TO-GO EFFICIENCY 1-1-100%	%0-0-0
KICKOFFS Number-In EZ-Touchbacks 4-3-2 2-1-1	SAFETIES	0
PUNTS Number and Average6-44.5 6-51.5	: FINAL SCORE12	14
Had Blocked 0 0	TIME OF POSSESSION33:39	26:21

GREEN BAY, Wis. — Garrett Hartley missed a field goal in a wild ending at Lambeau Field, where the New Orleans Saints (0-4) blew a fourthquarter lead and lost to the Green Bay Packers 28-27 on Sunday

Soon after, Packers fans were howling about what appeared to be yet another bad call — this time by the regular officials, not the replacements. Aaron Rodgers threw a go-ahead touchdown to Jordy Nelson in the fourth quarter.

Darren Sproles appeared to fumble the ensuing kickoff but officials ruled that he was down by contact. Replays showed that the ball clearly came out but the Packers were out of replay challenges, leaving Packers fans screaming at the officials for the second week in a row.

Drew Brees then led the Saints into field goal range, and Hartley hit a 43-yard attempt — but the Saints were called for holding, forcing Hartley to line up a 53-yarder. The Packers then were called for encroachment, leaving Hartley to try a 48-yarder and he missed it wide left.

With the Packers leading 21-14 in the third quarter, fans — and head coach Mike McCarthy — were on the officials again when McCarthy chal-Rodgers threw for 319 yards with four touchdowns and an interception for the Packers (2-2).

The Packers committed a personal foul on a Saints field goal attempt later in the drive, giving New Orleans first-and-goal on the 1. But the defense lenged a catch by Jimmy Graham but it wasn't overturned.

Rodgers marched the Packers down the field again but needed attention from the team's training staff after a face mask by New Orleans' Malcolm Jenkins. Rodgers came out of the game for one play and backup quarterback Graham Harrell came in — then tripped and fumbled as he tried to hand held, forcing a 20-yard field goal by Hartley to cut the lead to 21-17 with 9:41 left in the third quarter.

Brees then found Joseph Morgan wide open behind the defense, and Morgan shed tackling attempts from the Packers' Sam Shields and Tramon it off, allowing the Saints to get the ball back in the middle of a scrum.

Things then got even worse for the Packers, as Rodgers then threw an interception to Patrick Robinson on a deep throw intended for Nelson. Brees Williams on his way to an 80-yard touchdown and a 24-21 lead with 3:49 left in the third quarter.

then completed a pair of third-and-long situations, and the Saints drove for a 27-yard field goal by Hartley to take a 27-21 lead with 13:04 remaining. With the Packers trailing by 6, Rodgers threw an 11-yard strike to Nelson as the Saints' Corey White tried to wrap his arms around the ball at the same time as Nelson — briefly re-creating a scene eerily similar to the controversial game-ender in Seattle on Monday. This time, though, Nelson clearly came away with the ball and spiked it emphatically.

OFFICIALS — Referee: Jeff Triplette (42); Umpire: Jeff Rice (44); Head Linesman: Phil McKinnely (110); Line Judge: Jeff Bergman (32); Side Judge: Dave Wyant (16); Field Judge: Barry Anderson (20); Back Judge: Steve Freeman (133); Replay Official: Jim Lapetina

STARTING LINEUPS

	ense	R. Pickett	90 B.Raji	J.Wilson	N.Perny	A. Hawk	D.Smith	3.Matthews	r.Williams	S.Shields	J.Woodson	M.Burnett
ers	Def	6/	06	86	23	20	51	25	38	37	2	45
Bay Packers		LDE	F	RDE	LOLB	BLB	MLB	ROLB	LCB	RCB	SS	S
Green	Offense	J.Jones	M.Newhouse	T.Lang	J.Saturday	J.Sitton	B.Bulaga	J.Finley	T.Crabtree	A.Rodgers	C.Benson	J.Kuhn
		83	74	20	63	7	75	88	83	12	32	30
		WR	۱	Pe	ပ	RG	RT	世	ш	OB	RB	FB
										uo		50
	nse	C.Jordan	77 B.Bunkley	S.Ellis	W.Smith	S.Shanle	C.Lofton	W.Herrin	J.Greer	P.Robins	R.Harper	M.Jenkin
ts	Defe	94	77	86	9	28	20	54	33	21	4	27
ans Sain		Ш	DI	DI	Æ	SLB	MLB	WLB	CB	RCB	SS	S
New Orleans Saints	Offense	12 M.Colston	74 J.Bushrod	66 B.Grubbs	60 B.de la Puente	73 J.Evans	64 Z.Strief	80 J.Graham	85 D.Thomas	9 D.Brees	45 J.Collins	43 D.Sproles
		WR	۱	Pe	ပ	RG	H	世	世	89	巴	88

S

GREEN BAY SUBSTITUTIONS — K 2 M.Crosby, QB 6 G.Harrell, P 8 T.Masthay, WR 18 R.Cobb, RB 20 A.Green, S 22 J.McMillian, CB 24.Jush, CB 29 C.Hayward, RB 33 B.Saine, S 43 M.Jennings, LB 49 R.Fancois, LB 54 D.Moses, LB 57 J.Lattimore, LB 59 B.Jones, LS 61 B.Goode, C/G 62 E.Dietrich-Smith, G/T 67 D.Barclay, DE 76 M.Daniels, WR 80 D.Driver, TE 82 R.Taylor, WR 85 G.Jennings, WR 87 J.Nelson, LB 93 E.Walden, DE 99 J.Worthy. INACTIVES — WR 11 J.Boykin, S 28 S.Richardson, CB 31 D.House, RB 44 J.Starks, LB 56 T.Manning, TE 84 D.Williams, DE 99 P.Merling.

, and a second s																						
								Ⅱ	DGG	DAL	S (ma	FIELD GOALS (made () & missed)										
G.Hartley			(20)	(20) (27) 48WL	48W	_						1										
												-	8		က		4	_	0	<u>–</u> i	Tota	_
VISITOR: HOME:	Nev Gre	v Or	rlean Bay F	New Orleans Saints Green Bay Packers	ıts .s							7 7	14		60		73	m h		00	27	8 🗸
Team	Į.	Ĕ	ø	Plav	Des	cripti	on (Extr	a Po	int	Play Description (Extra Point) (Drive Info	(ojul							Visitor		Home	•
Packers	-	:05	ı	J.Jon	es 12	yd. p.	ass 1	rom	A.Rod	gers	(M.Cre	<u></u>	(+(:	:		:	-		_	-	
Saints	ب	.33		M.Co	Iston	20 vd	. pas	s froi	m D.B	3rees	(G.Har	ė	29)	:	:		-	-	:	7	-	_
Packers		14:15	J.C	G.Jer	nings	s 9 yd.	. pas	s fror	n A.R	odge	rs (M.t	G.Jennings 9 yd. pass from A.Rodgers (M.Crosby kick) (11-80, 4:18	4:18)	i	:	:	:		-	_	7-6	
Packers		20		J.Jon	les 14	4 yd. p	ass 1	from ,	A.Rod	lgers	(M.Cr	J.Jones 14 yd. pass from A.Rodgers (M.Crosby kick) (13-92, 6:08)	(80)	:	-	-	-		-	~;	20	
Saints	5	:27		g:	selo	6 yd. 1	pass	from .	D.Bre) Ses	3.Hartl	D.Sproles 6 yd. pass from D.Brees (G.Hartley kick) (12-80, 4:2:	3)	:	1	:	-		:	41	22	
Saints		4		G.Ha	rtley ?	20 yd.	Fie	d Goal	15-	72, 5	13)			:	:	:	:	-	:	_;	N 0	
Saints		49		J.Moi	rgan	80 yd.	pass	s fron	n D.Bı	rees (G.Han	tley kick) (4-92, 1:2	: =	:	1	1	-	-	1	24	7	_
Saints	4	3:07		G.Haı	riley :	27 yd.	Field	d Goal	Ę	57, 4	31)	G.Harriey 27 yd. Field Goal (11-57, 4:31)	:	:	1	:	-	-	:	27	2	_
Packers	4 7	8		J.Nel	J.Nelson 1	1 yd.	pass	from	Á.Ro	dgers	s (M.C	11 yd. pass from A.Rodgers (M.Crosby kick) (7-57, 3:25)	:25)	i	-	:	-		:	27	55	m
					ان	REE	Z	BAY	DE	E	SIVE	GREEN BAY DEFENSIVE STATISTICS (official)	(offic	ial)								
	5	4	F	F	Š	š	3H.F	비	田田	nt P	۵		5	۷	표		Sck	QBH FF	出	뜐	nt PI	
M.Burnett	9	, -	_	0	3	0 0 0-0	0	0	0	0-0	_	J.McMillian	-	2	0	က	0-0	0	0	0	0-0	_
C.Woodson	Ξ		_	0	2	0-0	0	0	0	0-0	_	C.Wilson	-	2	-	က	1-7	-	0	0	9	0
T.Williams	7		2	0	0	으 으	0	0	0	0-0	က	R.Pickett	0	က	0	က	0-0	0	0	0	0-0	0
C.Hayward	9	- 4	2	~	9	으	0	0	0	0-0	_	M.Jennings	2	0	0	2	0-0	0	0	0	으	0
C.Matthews	5	- 4	2	2	7 1-1	10	41	0	0	0-0	0	E.Walden	2	0	0	2	0-0	0	0	0	0-0	0
D.Smith	4		. 2	_	9	으 으	0	0	0	0-0	က	J.Worthy	2	0	0	2	0-0	0	0	0	9	0
A.Hawk	5		0	0	5	0-0	0	0	0	0-0	0	B.Raji	-	-	0	2	0-0	0	0	0	9	0
S.Shields	4		_	0	5	으 으	0	0	0	0-0	_	M.Daniels	0	-	0	-	0-0	0	0	0	2	0
N.Perry	4	_	0	0	4	2	0	0	0	0-0	0	Totals	9	56	4	87 2	2-17	2	0	0	5	Ξ

	New O	rlea	Saints					G	reen B	Green Bay Packers	ers				
RUSHING	ΑT	YDS	s AVG	G	r P	욘	RUSHING		ATT	YDS	AVG	5 P	Œ	욘	
D Sproles	7.	20		4.0	6	c	C Benson		~	84	4.7		6	0	
P.Thomas	o 6.	4		9	9 9	0 0	A Bodners		. וכ	- e:	2 6	_		0 0	
Mingram	י רכ	=		2.5	o cr	0 0	.l Kuhn		, -		2 2	•	י ע	· C	
9	•			ļ.	•	,	G.Harrell		-	0	0.0		0	0	
Total	19	45		2.4	6	0	Total		25	102	4.1	-	0	0	
PASSING ATT D.Brees 54 Total 54	CMP 35 35	YDS SK 446 2/ 446 2/	SKYD TD 2/17 3 2/17 3	80t 80t	≧ ° °	RT 109.0 109.0	PASSING A' A.Rodgers Total	ATT C	CMP YDS 31 319 31 319	7DS SK/YD 319 0/0 319 0/0	О Б ^{4 4}	9 88	<u>z</u>	RT 119.9 119.9	
PASS RECEIVING M.Cóstson M.Cóstson L.Moore L.Moore D.Sproles P. Thomas J.Morgan J.Collins D.Henderson M.Ingam M.Ingam	00077011111	XDX 153 153 164 164 164 164 164 164 164 164 164 164	AVA 741 000 000 000 000 000 000 000 000 000 0	Q ටම්බින්ඩ්ටටටටට 	7 2227272727272727272727272727272727272	P -00-0-0000	PASS RECEIVING Juleison Juleison Juleison Juleison Juleison Caburee Guernings Duver	G	S O ∞ ν α 4 4	YDS 93 93 66 66 54 22 22 16 9 3	A A A A A A A A A A		200277788 33394	D +0%000+0 4	
lotal	3	-		-	3	,	Ottal		5	5	5	4	2	-	
INTERCEPTIONS P.Robinson	8 -	YDS	٨	5 0.0	5 0	<u>د</u> ٥	INTERCEPTIONS	"	9	YDS	AVG	_	LG	2	
Total	-	-	0	0.0	0	0	Total		0	0	0.0		0	0	
PUNTING NO T.Morstead 3 Total 3	YDS 108	AVG 36.0 36.0	36.0	9 000	IN20 1 1	LG 48 48 48	PUNTING N T.Masthay Total	NO 2	YDS A	AVG 41.0 41.0	39.0 39.0 39.0	≗ •••	N20 1 1	LG 47 47	
PUNT RETURNS N D.Sproles (out of bounds) Returns	8	YDS 4 0 4	AVG 4.0 0.0 4.0	<u>n</u> 000	Q 4 0 4	٥٥٥	PUNT RETURNS R.Cobb (out of bounds) Returns	0 2 0	YDS	AVG 0.0 0.0	<u>7</u> -0-	_	5 000	6 000	
KICK RETURNS N D.Sproles (t'back) Returns	NO XI	91 0	AVG 30.3 0.0 30.3	5000	35 35 35	P 000	KICK RETURNS R.Cobb (t'back) Returns	9 ~ ~ ~	YDS 88 0	AVG 29.3 0.0 29.3	1 0 0 0 0		34 0 4k	£ ° ° ° °	
FUMBLES Fum W.Smith 0 Total 0	Lost 0 0	Own Rec Yds 0 0	57 0 0 0	Opp 1 1	Yds T	Out 10 Bds 0 0	FUMBLES Fu G.Harrell Total	— Ā	Own Fum Lost Rec Yds 1 1 0 -6 1 1 0 -6	F	Opp D FF Rec 0 0 0	9c Yds 0 0 0 0		Out TDBds 0 0 0 0	

Visitor	Home	Visitor	Home
Saints	Packers	Saints	Packers
TOTAL FIRST DOWNS	30	FGs - PATs had blocked0-0	0-0
By Rushing1	2	Net Punting Average36.0	39.0
By Passing	21	TOTAL RETURN YARDS (not inc. kickoffs)4	0
By Penalty	4	No. and Yards Punt Returns1-4	0-0
THIRD-DOWN EFFICIENCY 9-17-53%	: 4-8-50%	No. and Yards Kickoff Returns3-91	3-88
FOURTH-DOWN EFFICIENCY 1-1-100% 1	1-1-100%	No. and Yards Interception Returns1-0	0-0
TOTAL NET YARDS474	421	PENALTIES Number and Yards10-72	7-43
Total Offensive Plays75	99	FUMBLES Number and Lost0-0	7
Average gain per offensive play6.3	6.4	TOUCHDOWNS3	4
NET YARDS RUSHING 45	102	Rushing0	0
Total Rushing Plays	25	Passing 3	4
Average gain per rushing play2.4	4.1	Returns 0	0
Tackles for a loss-number and yards1-1	0-0	EXTRA POINTS Made-Attempts3-3	4-4
NET YARDS PASSING 429	319	Kicking Made-Attempts3-3	4-4
Times thrown - yards lost att. to pass	0-0	FIELD GOALS Made-Attempts2-3	0-0
Gross yards passing 446	319	RED-ZONE EFFICIENCY 2-4-50%	4-5-80%
PASS ATT-COMP-INT54-35-0	41-31-1	GOAL-TO-GO EFFICIENCY 1-2-50%	1-2-50%
Average gain per pass play7.7	7.8	SAFETIES	0
KICKOFFS Number-In EZ-Touchbacks 6-6-3	5-4-2	FINAL SCORE	28
PUNTS Number and Average3-36.0	2-41.0	TIME OF POSSESSION30:28	29:32
Had Blocked0	0		

INDIANAPOLIS -- Mike McCarthy and Aaron Rodgers never saw this one coming.

Green Bay had an 18-point halftime lead and seemed to be in control Sunday afternoon.

Then, suddenly, Andrew Luck, Reggie Wayne and the rest of the emotionally charged Colts turned things around on one of the league's marquee

Playing for an ailing coach Chuck Pagano, Luck rallied the Colts in the second half, throwing for a career-high 362 yards and a 4-yard TD pass to Wayne with 35 seconds to go, giving Indy a stunning 30-27 victory.

Green Bay (2-3) faces an uphill climb in the NFC North.

They're still struggling to find an offensive rhythm, though it looked as if they might break out of their funk in the first half when Rodgers was 11 of 17 for 122 yards with two touchdown passes to take a 21-3 lead.

But nothing worked in the second half.

Mason Crosby missed a 52-yard field goal in the third quarter and a 51-yarder to the left with 3 seconds left in the game -- a kick that could have

Rodgers finished 21 of 33 for 243 yards with three touchdowns, an interception and a big dose of frustration. The Colts dominated the second half.

Luck threw an 8-yard TD pass to Dwayne Allen and set up Adam Vinatieri for a 50-yard field goal to make it 21-13 midway through the third quarter. He then ran it in from 3 yards with 18 seconds left to go in the quarter to get the Colts within 21-19.

A few minutes later, Vinatieri hit a 28-yard field goal to give Indy its first lead, 22-21.

But Rodgers got Green Bay's offense back in sync in a hurry.

Alex Green ran 41 yards on the Packers' first play, and Rodgers threw an 8-yard TD pass to James Jones on the next one to give the Packers a 27-20 lead with 4:30 to go.

All the Packers had to do was stop Luck one more time to clinch it.

Luck and Wayne wouldn't allow it.

OFFICIALS — Referee: Walt Anderson (66); Umpire: Butch Hannah (40); Head Linesman: Sleve Stelljes (22); Line Judge: Byron Boston (18); Side Judge: Michael Banks (72); Fleid Judge: David Meslow (118); Back Judge: Billy Smith (2); Replay Official: Tom Sifferman

Indianapolis Colts nase nase Defense Defense OC Redding ON IT 99 AJohnson ON IT 99 R-Mathis MIKE 53 K.Conner WILL 50 J.Freeman RISH 93 D.Freeney CE 32 C.Aughin RICA 2. J.Powers 3. 28 T.Zbikowski 41 A.Ra** J.Linkenbach A.Shipley M.M.GGlynn W.Justice C.Fleener D.Avery A.Luck D.Brown R.Wayne A.Castonzo Offense 87 74 77 72 62 69 69 80 111 112 31 WR LC C C C C C C C WR WR WR TE TE STARTING LINEUPS w/alt Anderso. witchael Banks (72); Fib. Green Bay Packers nes Defense To B. Raji RDE 98 C.Wilson LOLB 91 D.Smith 148 51 D.Smith 78 52 C.Matthews 78 T.Williams 79 S.Shielder 79 S.Shielder 70 S.Shielder 70 S.Shielder C.Woodson M.Burnett 79 98 93 51 51 21 78 LDE NT RDE LOLB BLB MLB ROLB LCB LCB SS SS Offense 89 JJones 74 M.Newhouse 70 T.Lang 63 J.Saturday 71 J.Sitton 75 B.Bulaga 88 J.Finley 83 T.Crabtree 11 Z. A.Rodgers 32 C.Benson 84 D.Williams 84 D.Williams

DE C.Hayward, FB 30 J.Kuhn, RB 33 B.Saine, S. 43 M.Jennings, LB 49 R.Francous, In D. 43 N.Perry, LB 54 D.Moses, LB 57 J.Lattimore, LB 59 B.Jones, LB 58 B.Saine, S. 84 M.Jennings, LB 49 R.Francous, LB 53 W.Perry, LB 54 D.Moses, LB 57 J.Lattimore, LB 59 B.Jones, LB 58 B.Jones, LB 59 D.Morthy, DID NOT PLAY — QB 6 G.Harrell. INACTIVES — WR 11 J.Boykin, S 28 S.Richardson, CB 31 D.House, RB 44 J.Starks, LB 56 T.Manning, DE 76 M.Daniels, WR 85 G.Jennings. GREEN BAY SUBSTITUTIONS — K 2 M.Crosby, P 8 T.Masthay, WR 18 R.Cobb, RB 20 A.Green, S 22 J.McMillian, CB 24 J.Bush, CB 29

		5	0	5			_	FEL	D G	ALS	S (ma	FIELD GOALS (made () & missed)										
M.Crosby			52	52WR 51WL	1WL							A.Vinatieri					(24	(24) 53WL (50) (28)	/L (5(0) (28	_	
												-	7		က		4		0	<u>_</u>	•	_
VISITOR:	Gre	en E	3ay F	Green Bay Packers	s							7	14		0		9		1	0	27	12
HOME:	Indi	ana	polis	ndianapolis Colts								0	က		16		Ξ			0	(,,	0
Team	ŧ	Ĕ	m	Play	Desc	cripti	on (Extr	a Poi	nt) (Drive	Play Description (Extra Point) (Drive Info)							Visito	ō	Home	9
Packers		20.	1	J.Kuh	in 2 yo	J.Kuhn 2 yd. run (M.Crosby kick) (6-56, 2:33)	S.	Srosb	y kick	9)	56, 2:	33)	-	:	1	-	-	:	:	_		0
Packers		2:25		J.Jon	es 6 y	d. pa	ss fr	om A.	Rodge	ers (i	M.Cro	J.Jones 6 yd. pass from A.Rodgers (M.Crosby kick) (8-65, 2:46)		:	:	-	-		:	4:		0 0
Colts	20	76		A.Vin	atieri ,	24 yd.	. FIEL	d G08	(8-6 Bod-	3, 3.	(N)	A.Vinatieri 24 yd. Field Goal (8-63, 3:09)	:	:				-	:	4 5		η c:
Colts		1:06		D.Alle	. 8 L	d. pas	s fro	m A.I	, ACK	A.Vir	natieri	kick) (5-39, 2:13)	: :	: :						121	_	0
Colts		42		A.Vin	atieri	A.Vinatieri 50 vd. Field Goal (8-38, 2:26)	. Fiel	d Goa	(8-3)	8, 2:	56)			:	:	:	:	-	:	7	_	က
Colts		8		A.Luc	£3 √	d. ru	(pas	s failt	9) (pc	-28	2:59)		-	- 1	:	-	:	:	:	7	_	6
Colts		9		A.Vina	atieri	A.Vinatieri 28 yd. Field Goal (8-75, 3:23)	, Fie	d Goa	1 (8-7	5,3	: 33		-	- 1	:	-	:	:	:	7	CV.	2
Packers	4.	4:30		J.Jon	es 8 y	d. pa	ss fr	om A.	Rodg	ers (j	pass f	J.Jones 8 yd. pass from A.Rodgers (pass failed) (2-49, 0:14)		1	-		-		:	27	C/1 C	22
Colts	4 0.	32		R.Wa	yne 4	yd. p	ass 1	rom /	Y. Luck	(D.1	Srown	R.Wayne 4 yd. pass from A.Luck (D.Brown run) (13-80, 3:55) .		:	:			:	:	17	"	2
					G	RE	ä	3AY	DEF		SIVI	GREEN BAY DEFENSIVE STATISTICS (official)	(offic	jaj	_							
	5	4	F	디디	တ	Sck QBH FF	SH F		FR	nt P			5	۷	Έ		Sck	QBH FF	出	딾	티	۵
M.Burnett	10	-	_	1	9	0	_	0	0	0-0	_	C.Matthews	2	-	-	က	9	2	.	0	0-0	0
C.Woodson	00	- 4	2	0 10	0	0	_	0	Ó	0-0	_	E.Walden	2	-	0	က	9	4	0	0	0-0	က
D.Smith	80	٦	0	2 8	2~	0	_	0	Ó	0-0	_	C.Hayward	2	0	0	2	9	0	0	0	9	-
A.Hawk	9	- 4	٠	-8	S-0-0	0	_	0	Ó	o	0	M.Neal	-	0	-	-	6-1	က	0	0	9-0	0
S.Shields	5	- 4	٠	7	20 -0	0	_	0	Ó	0-0	2	B.Raji	-	0	0	-	9-0	-	0	0	9-0	0
N.Perny	4	,	m	2 7	4-8	φ.	_	0	Ó	0-0	0	J.Worthy	-	0	0	-	0-0	0	0	0	0-0	0
T.Williams	9	_		-6	90.0	0	_	0	Ó	0-0	2	J.McMillian	0	-	0	-	0-0	0	0	0	0-0	_
C.Wilson	2	.,,	3	0 5	2	0	_	0	Ö	0-0	0	D.Moses	0	-	0	-	0-0	0	0	0	0-0	0
R.Pickett	0	٠,		0 5	9-0-0	0	_	0	Ö	0-0	0	Totals	28	52	6	80 4-	4-17	16	-	0	<u></u>	2

RUSHING	•	ΑT	YDS	AVG	Ľ	욘	RUSHING		ATT	YDS	AVG	Ľ	2
A Green		10	63	9	41	C	D Brown		17	84	4 9	14	0
A Rodners		. rc	27	11.4	6	0	Aliick		و :	24	4.0	6	· -
		1 0			2	0	NO DELICATION OF THE PERSON OF		0 (7 7	9 0	1 0	- 0
C.Dellsoll		- 0	0 0	2.7 2.2	ו מ	> +	V.Dallalu		0 1	_ <	0.0	~ 0	0
J.Nulli		7 ;	ָ ת	υ. Ω	- :		IIIIIIIIIIIIIIIIIIIIIIIIIIIIIIIIIIIIII		- ;	O	0.0	>	>
lotal		54	149	2.9	41	-	lotal		30	119	4.0	4	-
PASSING	ATT CMP	IP YDS	SK/YD	2	II II	L RT	PASSING	ATT	CMP YDS	S SK/YD	P	II II	Ħ
A.Rodaers		20 235		e	311	103.0	A.Luck	22	31 362		2		80
Total	32 2	20 235		3	31t .	103.0	Total	22	31 36		2	30 1	81.0
PASS RECEIVING	<u>5</u>	9	YDS	AVG	D D	5	PASS RECEIVING	JNG	9	YDS	AVG	9	2
R Cohh		Ψ	83	20.5	31	-	R Wayne		~	212	16.2	30	-
l lones			46.0	1 1 2	5 6	- 0	C Flooner		2 14	1 -	0 C	2 0	- <
LEinlow		۰ ۵	? =	2 -	1 4	1 0	O'I Icollo		> <	- 0	9 0	2 -	7
J. Nolege		o c	- 6	0.4	9 9	> 0	T.Allell		4 c	2 0	ה כ ה	- 6	- 0
J.Nelson		7	82	τ. Ω	20	0	I.HIITON		20	3/	2.3	97	0
C.Benson		2	21	10.5	<u>~</u>	0	D.Avery		က	22	7.3	10	0
D.Williams		2	20	10.0	12	0	D.Brown		2	00	4.0	2	0
D.Driver		-	14	14.0	14	0	V.Ballard		-	4	4.0	4	С
T.Crabtree		-	9	0.9	9	0					:		•
J.Kuhn		-	9	0.9	9	0							
Total		20	235	11.8	31t	က	Total		31	362	11.7	30	2
INTERCEPTIONS	S	o N	YDS	AVG	อ 🤈	₽ °	INTERCEPTIONS	SNS	9 ⁻	YDS	AVG	ے ا	₽°
C.Haywalu Tatal		- +	> <	0.0	0 0	> <	J.rowers			0	0.0	> 0	0 0
ıotai		-	0	0.0	>	0	i otal		-	0	0.0	0	0
PUNTING T Masthay	NO Y	YDS A	AVG N	NET TB	3 IN20	LG 58	PUNTING	8 u		AVG P	NET TB	3 IN20	LG
Total						28 28	Total	ດ	523				47
PUNT RETURNS	S	VDS	AVG	Ë	_		PINT BETIIBNS	ON SN	VDS	ΔVG	Ë	_	£
B Cohh		9 9	, «	-)°		Hites				•	2 ~	> د
Returns	4	19	. 4		0	0	Returns	1 6	5 5	6.5	o co		0
KICK RETURNS	2	YDS	AVG	Б Б	5		KICK RETURNS	2	ζ	A	Œ.	ت ا	P
R.Cobb	က	92	31.7	0	35	0	(ťback)	2	0	0.0	0	0	0
(ťback)	4	0	0.0	0	0								
Returns	က	92	31.7	0	35		Returns	0	0	0.0	0	0	0
		Own		Opp	_	Out			Own		ddO	_	Ont
	umLos	Fum Lost Rec Yds	ds TD	FF Rec	yds:	TD Bds	FUMBLES	Fum	Fum Lost Rec Yds	Yds TD	出	Yds	TDBds
C.Matthews			0	-	0 0	0	A.Luck	-		0	0	0	0
Total		0	0	1	0	0	Total	-	0	0	C	0	-

Visitor	Home	Visitor	Home
Packers	Colts	Packers	Colts
TOTAL FIRST DOWNS21	28	: FGs - PATs had blocked0-0	0-0
By Rushing	80	Net Punting Average43.3	40.8
By Passing	16	: TOTAL RETURN YARDS (not inc. kickoffs). 19	13
By Penalty	4	No. and Yards Punt Returns	2-13
THIRD-DOWN EFFICIENCY 4-13-31% 8	8-20-40%	No. and Yards Kickoff Returns3-95	0-0
FOURTH-DOWN EFFICIENCY0-0-0-0%	0-1-0%	: No. and Yards Interception Returns1-0	1 -0
TOTAL NET YARDS356	464	PENALTIES Number and Yards9-89	9-100
Total Offensive Plays61	88	: FUMBLES Number and Lost0-0	1-0
Average gain per offensive play 5.8	5.2	TOUCHDOWNS 4	က
NET YARDS RUSHING149	119	. Rushing1	-
Total Rushing Plays	30	. Passing	2
Average gain per rushing play6.2	4.0	EXTRA POINTS Made-Attempts3-4	2-3
Tackles for a loss-number and yards2-6	3-6	: Kicking Made-Attempts3-3	Ξ
NET YARDS PASSING207	345	Passing Made-Attempts0-1	-0
Times thrown - yards lost att. to pass 5-28	4-17	: Rushing Made-Attempts	-
Gross yards passing235	362	FIELD GOALS Made-Attempts0-2	3-4
PASS ATT-COMP-INT32-20-1	55-31-1	RED-ZONE EFFICIENCY 3-3-100%	3-2-60%
Average gain per pass play5.6	5.8	GOAL-TO-GO EFFICIENCY	3-4-75%
KICKOFFS Number-In EZ-Touchbacks 5-5-5	7-7-4	SAFETIES	0
PUNTS Number and Average7-45.1	5-44.6	: FINAL SCORE	30
Had Blocked0	0	TIME OF POSSESSION24:44	35:16

HOUSTON — Aaron Rodgers and the Green Bay Packers finally put it all together.

The reigning MVP set a career high and tied a franchise record with six touchdown passes and the Packers played their best game so far this season, beating previously unbeaten Houston 42-24 on Sunday night.

Jordy Nelson caught three touchdown passes and James Jones had two, including a beautiful, diving one-hander in the fourth quarter for the Packers (3-3). Tom Crabtree had the other, a 48-yarder that Rodgers threw just before taking a hit from Texans' outside linebacker Brooks Reed. Rodgers completed 24 of 37 passes for 338 yards. He tied Matt Flynn's franchise record for TD passes in a game, set in last year's regular-season

finale against Detroit with Rodgers resting on the sideline in advance of the playoffs.

Arian Foster scored two touchdowns, but ran for only 29 yards for the Texans (5-1).

Houston defensive end J.J. Watt sacked Rodgers, and fired up the fans by mimicking Rodgers" "championship belt" pose after the play. Watt came into the game with 7½ sacks, just behind Green Bay's Clay Matthews, who led the league with eight.

That didn't faze Rodgers, who eluded a rush from Connor Barwin and completed a 24-yard pass to Randall Cobb, who had seven catches for 102 yards. Jones made a diving, fingertip catch in the end zone just before the end of the first quarter for a 14-0 lead.

Foster finished a five-minute drive with a short touchdown run, but the Packers had a quick answer. Rodgers found Nelson with a 21-yard touch and the standard found the found foundation of the foundation of the standard foundations.

down to cap a smooth drive that took less than four minutes. Rodgers completed 15 of 21 passes for 187 yards and was only sacked once in the first half. He connected with six receivers, and didn't miss

Greg Jennings, who sat out again with a groin injury.

Trailing 28-10, Texans rookie receiver Keshawn Martin made two first-down catches late in the third quarter and Foster scored again. Cobb returned the ensuing kickoff to the Packers' 43, and Rodgers went back to work. On third down, he scrambled to his right and threw to Crabtree, who was wide open and waltzed into the end zone to give the Packers a 35-17 lead.

Sam Shields intercepted Schaub and fans started filing for the exits, with more than 14 minutes remaining.

OFFICIALS — Referee: Jerome Boger (23); Umpire: Tony Michalek (115); Head Linesman: Ed Camp (134); Line Judge: Tom Stephan (68);

Side Judge: Joe Larrew (73); Field Judge: Dyrol Prioleau (109); Back Judge: Tony Steratore (112); Replay Officiat: Mark Burns STARTING LINEUPS

	80 A.Johnson DE	76 D.Brown DE	74 W.Smith SLB	55 C.Myers ILB	62 A.Caldwell WLB	75 D.Newton CB	81 O.Daniels S	88 G.Graham LCB	8 M.Schaub RCB	86 J.Casey SS	23 A.Foster FS
Defense											
Offense	89 J.Jones	74 M.Newhouse	70 T.Lang	63 J.Saturday	71 J.Sitton	75 B.Bulaga	83 T.Crabtree	87 J.Nelson	12 A.Rodgers	20 A.Green	18 R.Cobb
	Defense	Offense Defense Offense 89 J.Jones LDE 99 J.Worthy WR 80 A.Johnson DE	Offense Defense Offense 89 J.Jones LDE 99 J.Worthy WR 80 A.Johnson DE 74 M.Newhouse NT 79 R.Pickett LT 76 D.Brown DE	Offense Defense Offense 89 J.Jones UP 39 J.Worthy WR 80 A.Johnson DE 74 M.Newhouse NT 79 R.Pickett LT 76 D.Brown DE 70 T.Lang 70 T.Lang RDE 98 C.Wilson LG 74 W.Smith SLB	Offense Defense Offense Offense 89 Julones LDE 99 J.Worthy WR 80 A.Johnson DE 74 M.Newhouse NT 79 R.Pickett LT 76 D.Brown DE 70 T.Lang RDE 98 C.Wilson LG 74 W.Smith SLB 63 J.Saturday LOLB 53 N.Perry C 55 C.Myers ILB	Offense Defense Offense Offense 89 JJones LDE 99 JJWorthy WR 80 AJohnson DE 74 M.Newhouse NT 79 R.Pickett LT 76 D.Brown DE 70 T.Lang RDE 98 C.Wilson LG 74 W.Smith SLB 63 J.Saturday LDLB 53 D.Brown C 55 C.Myers ILB 71 J.Sitton BLB 50 A.Hawk RG 62 A.Caldwell WLB	Offense Offense Offense Offense 89 JJones UP 39 JWorthy WR 80 A-Johnson DE 74 M.Newhouse NT 79 R-Pickett LT 76 D Brown DE 70 T.Lang RDE 98 C-Wilson LG 74 W-Smith SLB 63 JSaturday LOLB 53 M-Perry C 55 C-Myers ILB 71 JSitton BLB 50 A-Hawk RG 62 A-Caldwell WLB 75 BBulaga MLB 51 D.Smith RT 75 D.Newton CB	Offense Defense Offense Offense 89 J.Jones LDE 99 J.Worthy WR 80 A.Johnson DE 74 M.Newhouse NT 79 R.Pickett LT 76 D.Brown DE 70 T.Lang RDE 98 C.Willson LG 74 W.Smith SLB 63 J.Saturday LOLB 53 N.Perry C 55 C.Myers ILB 71 J.Sitton BLB 50 A.Hawk RG 62 A.Caldwell WLB 75 B.Bulaga MLB 51 D.Smith CB SC A.Mathews CB 83 T.Graptree ROLB 52 C.Matthews TE 81 D.Danniels S	Offense Defense Offense Offense 89 JJones LDE 99 JWorthy WR 80 AJohnson DE 74 Mnewhouse NT 79 R.Pickett LT 76 D.Brown DE 70 T.Lang RDE 98 C.Willson LG 74 W.Smith DE 63 J.Saturday LOLB 53 N.Perry C 55 C.Myers ILB 71 J.Sitron BLB 50 A.Hawk RG 62 A.Caldwell WLB 75 B.Bulaga MLB 51 D.Smith RR 75 D.Newton CB 83 T.Crabter ROLB 52 C.Matthwan CB S 87 J.Nislon LOB 38 T.Williams TE 88 G.Garham LCB	Offense Offense Offense 89 JJones UP 39 JWorthy WR 80 AJOhnson DE 74 M.Newhouse NT 79 R-Protect LT 76 D Brown DE 70 T.Lang RDE 98 C.Wilson C 55 C.Myers LB 63 J.Saturday LOB 53 C.Myers LB RB 65 C.Myers LB 71 J.Sitron BLB 50 A-Lawk RG 62 A-Caldwell WLB 75 B.Bulaga MLB 51 O.Jmith RT 75 D.Newton CB 87 J.Aleson LCB 38 T.Williams TE 81 O.Daniels S 12 A.Rodgers RCB 37 S.Sinleds 08 R.Schaub RCB RARGhaup RCB	WR 89 Judonss Defense Defense Defense Defense WR 89 Judonss LDE 99 Judonthy WR 80 AJohnson DE 99 Judatt LG 70 T.Lang NT 79 RPickett LT 76 DBrwn DE 94 ASmith C 63 J.Saturday LOLB 53 NIPerry C 55 C.Myers LLB 58 BRed G RG 71 J.Siton BLB 50 A.Hawk RG 62 A.Caldwell WLB 51 D.Smith RT 75 D.Newton CB BW.Calmy RT 78 BBulaga MLB 51 D.Smith RT 75 D.Newton CB 21 B.MCCalm WR 87 J.Nelson LCB 38 T.Milliams TE 88 G.Graham LD 25 K.Jackson DB 12 A.Rodgers RGB 37 S.Nilliams DB 8 B.Graham S 4 J.Joseph RB 20 A.Green RGB 37 S.Nilliams RB 8 G.Graham LB 25 K.Jackson RB 37 A.Rodgers RGB 37 S.Nilliams RB 8 B.Graham LB 24 J.Joseph RB 20 A.Green RGB 27 C.Mackson RB 8 D.Daniels S 38 J.Joseph

GREEN BAY SUBSTITUTIONS— K 2 M.Crosby, 0B 6 G.Harrell, P 8 T.Masthay, WR 11 J.Boykin, S 22 J.McMillian, CB 24 J.Bush, CB 29 C.Hayward, FB 30 J.Kuhn, RB 33 B.Saine, S 43 M.Jennings, RB 44 J.Starks, LB 49 R.Francois, LB 54 D.Moses, LB 57 J.Lattimore, LB 59 B.Jones, LS 61 B.Goode, C/G 62 E.Dietrich-Smith, G/T 67 D.Barclay, DE 76 M.Daniels, WR 80 D.Driver, TE 82 R.Taylor, TE 88 J.Finley, LB 93 E.Walden, DE 96 M. Meal INACTIVES— S 28 S.Richardson, CB 31 D.House, LB 56 T.Manning, G 64 G.Van Roten, TE 84 D.Williams, WR 85 G.Jennings, DT 90

FIELD GOALS (made () & missed)

	Total 42 24	Home 0 0 7 7 10 11 17 17 24		입	0 0	-	0	-	0	0 0	0	0 0	7 4	17 10
	-	Ĭ			9	2	5	9	9	5	9	0-0	2-37	3-37
	000	Visitor 7 7 14 14 14 15 15 15 15 15 15 15 15 15 15 15 15 15		뜐	0	0	0	0	0	0	0	0	0	0
		Visito (1) (1) (1) (1) (1) (1) (1) (1) (1) (1)		OBH FF	0	0	0	0	0	0	0	0	0	0
-	4 14 ≻			宮田	0	2	0	0	0	0	0	0	0	10
51				Sck	0-0	1-2	0-0	0-0	0-0	0-0	0-0	0-0	0-0	3-24
				티	က	က	2	2	2	2	-	-	0	72
	⊗ ~ ~			틴	0	0	-	0	0	0	0	0	0	2
			ja j	Ø	-	-	0	0	0	2	0	-	0	20
_	1 0 2 1 1 1 1 1 1 1 1 1 1	2) 2) 8:28) 8:44) 0:31)	(official	5	2	2	2	2	2	0	-	0	0	25
S.Graham	1 40	Play Description (Extra Point) (Drive Info) Misloan 14'0 Lass from A Rodgers (McDrosby kick) (7-67, 2.04) Julones 6 yr. pass from A Rodgers (McDrosby kick) (6-56, 2.22) Julones 6 yr. pass from A Rodgers (McDrosby kick) (6-56, 2.22) Julosen 14'0 Lass from A Rodgers (McDrosby kick) (7-78, 3:28) Straham 51 yd. pass from A Rodgers (McDrosby kick) (16-80, 6:44) A Rosler 14'0 Linn (S. Graham kick) (9-65, 3:48) Julones 19'd, Lun (S. Graham kick) (9-65, 3:48) Locative 48'd, Lass from A Rodgers (McDrosby kick) (16-80, 6:44) Julones 18'd, pass from A Rodgers (McDrosby kick) (4-27, 2:18) D. Posey blocked punt recovery in end zone (S. Graham kick)	GREEN BAY DEFENSIVE STATISTICS (R.Pickett	C.Wilson	B.Jones	J.McMillian	J.Bush	E.Walden	N.Perry	D.Moses	C.Hayward	Totals
		(M.C.	S		0	0	0	က	0	0	-	0	0	0
		Play Description (Extra Point) (D. J.Nebola 14 yd. pass from A Rodgers (J. J.Nebola 14 yd. pass from A Rodgers (M. A. Foster 1 vd. run (S. Garlam kick) (9-8 J. Meson 21 yd. pass from A Rodgers (R. S. Graham 51 yd. Field Goal (8-47, 4:30 J. Neson 1 yd. pass from A Rodgers (M. A. Foster 1 yd. run (S. Garlam kick) (9-8 J. A. Loster 1 yd. run (S. Garlam kick) (9-8 J. C. Chaffred 43 yd. pass from A Rodgers (J. J. Jones 18 yd. pass from A Rodgers (M. J. Jones 18 yd. pass from A Rodgers (D. P. A. Jones 18 yd. pass from A Rodgers (D. P. Cosey blocked punt recovery in end z	EE.		0-0	0-0	0-0	0-0	0-0	0-0	1-0	0-0	0-0	0-0
		ttra DM A.R. A.B. A.B. A.B. Oal (oal) Oal Oal (oal) Oal (oal) Oal (oal) Oal (oal) Oal (oal) Oal (oal) Oal) Oal (oal) Oal (oal) Oal (oal) Oal (oal) Oal (oal) Oal (oal) Oal) Oal (oal) Oal) Oal (oal) Oal) Oal (oal) Oal) Oal) Oal) Oal) Oal) Oal) Oal) O	չ	뚠	0	0	0	0	0	0	0	0	0	0
		ss from from from from from from from from	B/	비	0	0	0	0	0	0	0	0	0	0
		d. pass run d. pass yd. F. pass yd. F. pass run run yd. pass yd. p		OBH FF	0	0	0	0	2	2	0	0	0	0
		escri n 41 y n 41 y o 21 y n 21 y n 51 n 1 yd r 1 yd r 1 yd r 1 yd r 1 yd r 1 yd r 1 yd	GR		1-12	0-0	9	0-0	0-0	1-10	9	0-0	9	0-0
	kers	Aleso Velso Velso Sraha Velso Velso Velso Velso Pose		Ħ	10	œ	00	9	2	2	4	က	က	က
	Green Bay Packers Houston Texans			틴	2	0	0	0	-	-	0	0	0	0
	n Bay ton T	Time 11:34 0:24 10:13 6:45 2:15 8:16 0:17 14:46 12:16		Ø	2	0	7	0	-	2	-	0	0	-
	Greel			5	∞	∞	-	9	4	က	က	က	က	2
		<u>t</u> 0000000000000000000000000000000000												
	VISITOR: HOME:	Team Packers Packers Packers Packers Texans Packers Packers Packers Packers Packers Packers			A.Hawk	M.Jennings	M.Burnett	T.Williams	C.Matthews	J.Worthy	S.Shields	D.Smith	C.Woodson	M.Daniels

0

0-0

0

3 0-0 1

2

M.Neal

	ত	Green Bay Packers	ay Pa	ckers	,,						Hous	Houston Texans	exans			
RUSHING	-	ATT	YDS		AVG	_	ر ت	₽	RUSHING		ATT	YDS		AVG	ro P	2
A.Green		22	65		3.0		10	0	J.Forsett		7	,	47	6.7	17	0
A.Rodaers		2	17		8.5		15	0	A.Foster		17		56	1.7		2
. I Starks		ĸ	÷	_	2.0		4	_	R Tate		c		14	4.7	-	ı C
J.Kuhn		2	. ~	. 9	30		. 73	0	M.Schaub		· -			0.0	0	0
Total		31	66		3.2		15	0	Total		28		06	3.2	17	2
×		>		_	_	5		늄	PASSING		CMP		SK/YD	TD LG	_	
A.Rodgers 37		24 33	338 2/	2/10	7	48t	0	133.8	M.Schaub	33	20	232	3/24	0 0	- 5	56.6
Total 37		24 33	338 2/	2/10	7 9	48t	0	0 133.8	Total	38 0	22		3/24	0 0	27 3	45.4
PASS RECEIVING		9	YDS		AVG	_	ار ا	2	PASS RECEIVING	VING	8		YDS	AVG	Ľ	5
J.Nelson		0	121		13.4	4,	41t	က	A.Johnson		∞ α		75	4.6	15	0
R.Cobb J.Iones		~ cc	33		0.4-	-	† * ₹	> ~	O.Danlels G.Graham		າ ແ		5.5		17	o c
T.Crabtree		2	62		31.0	- 4	48t	1 —	K.Walter		0 0		28 2	14.0	- 91	0
J.Finley		2	77		0.9		=	0	J.Casey		2		27	13.5	15	0
A.Green		-	~	~	8.0		∞	0	K.Martin		7 7		24	12.0	4 5	0 0
									J.roi seu A.Foster				<u> </u>	12.0	<u> </u>	o
Total		24	338		14.1	4	181	9	Total		22	2	255	11.6	27	0
INTERCEPTIONS		9 9	YDS	_	AVG	٦,	ප ු ද	<u>و</u>	INTERCEPTIONS	SNC	9		YDS	AVG	ГG	2
S.Shields		v L	ò 0		0.0		0 0	00								
Total		က	37		12.3		50	0	Total		0		0	0.0	0	0
PUNTING NO T.Masthay 4		YDS ,	AVG 42.8	30.4	-	_	N20 3	5 2	PUNTING D.Jones	N 4	YDS 206	AVG 51.5		NET TB 45.8 0	IN20 0	LG
(blocked) Total	- 2	171	34.2	300	30.4	0	o 60	22	Total	4	206	51.5		45.8 0	0	22
PUNT RETURNS I R.Cobb (out of bounds) Returns	9 ~ − ~	YDS 23		AVG 7.7 0.0	<u>n</u> 000		a 5 0 5	٤٠٠٠	PUNT RETURNS K.Martin (downed) Returns	NS NO	7	1	AVG 19:0	5000	2 0000	P • • •
ETURNS	9	YDS	-	AVG	5		٦	5	KICK RETURNS	ž	•	YDS	AVG	5	ГG	₽
R.Cobb	က +	88		28.7	0 0		46	00	K.Martin			65	21.7	00	स्र	0
(t back) Returns	- ო	98		28.7	0 0		46	00	(t back) Returns	,	4 ω	65	21.7	00	3.0	00
FUMBLES Fun	n Los	Own Fum Lost Rec Yds		₽	Opp FF Rec		Yds TI	Out TD Bds	FUMBLES	FumL	Own Fum Lost Rec Yds	n Sc Yds	-	9 %	Yds	Out TDBds
Total (0	0 0	0	0	0	0	0	0 0	M.Schaub Total		0 0	- 1	0 0	0 0	00	00
					Visitor	į	Home	ě						Visitor		Home

ST. LOUIS — Aaron Rodgers never worried about topping himself. A second straight turnover-free performance on the road witnessed by thousands of cheeseheads was perfectly satisfying.

The Green Bay Packers' quarterback threw for 342 yards and three touchdowns in a 30-20 victory over the St. Louis Rams on Sunday. A week Rodgers set a couple firsts anyway, reaching 150 touchdown passes with the fewest interceptions in NFL history. Rodgers has thrown 42 intercepearlier, the numbers were a lot gaudier when he tied the franchise record with six touchdown passes and no picks.

tions, beating the record set by Dan Marino with 150 TDs and 69 picks.

He hit 81.1 percent of his passes, going 30 for 37 to set a single-game franchise record with a minimum of 35 attempts. The Packers were a season-best 9-for-15 on third-down conversions.

Randall Cobb caught two touchdown passes and Jordy Nelson had eight receptions for a season-best 122 yards and a TD for the Packers (4-3), who handed the Rams (3-4) their first home loss. Rodgers was sacked three times in the first half, but got the ball out a lot quicker the rest of the way and was 30 for 37 for 342 yards.

The Packers' depleted defense clamped down on Sam Bradford, too, allowing 342 yards, but limiting the damage. Rookie Casey Hayward made

his first start in place of injured Sam Shields and intercepted his fourth pass in three games.

The Packers, who were 15-1 last season, are above .500 for the first time after alternating losses and wins the first six weeks. A week earlier, they

ended the Texans' unbeaten start.

After dominating in time of possession in the first half, holding the ball for more than 18 minutes, the Rams ran just seven plays in the third quarter and were held to minus-7 yards while the Packers had 129 yards and 11:39 in time of possession.

Nelson wrapped up his second straight 100-yard game early in the third quarter, often picking on rookie cornerback Janoris Jenkins. Cobb threw

a nice fake on Jenkins in the end zone on a 5-yard catch that put the Packers up 17-6 midway through the third, capping a 12-play, 80-yard drive to

OFFICIALS — Referee: Bill Vinovich (52); Umpire: Darrell Jenkins (76); Head Linesman: Dana MoKenzie (8); Line Judge: John Hussey (35); Side Judge: Don Carlsen (39); Field Judge: Jon Lucivansky (89); Back Judge: Rob Vernatchi (75); Replay Official: Tommy Moore open the half that lasted nearly seven minutes.

STARTING LINEUPS

	11 B.Gibson LDE	68 J.Barksdale LDT	66 Sh.Smith RDT	59 R.Turner RDE	62 H.Dahl MLB	79 B.Richardson WLB	88 L.Kendricks CB	18 A.Pettis LCB	8 S.Bradford RCB	39 S.Jackson SS	13 C Givens
Defense	NT 79 R.Pickett	RDE 98 C.Wilson	LOLB 93 E.Walden	BLB 50 A.Hawk	MLB 59 B.Jones	ROLB 52 C.Matthews	LCB 38 T.Williams	RCB 29 C.Hayward	SS 21 C.Woodson	FS 42 M.Burnett	S 43 M Jannings
Offense											
	Defense	Offense Defense Offense 89 JJones NT 79 R.Pickett WR 11 B.Gibson LDE	Offense Defense Offense Offense 89 JJones NT 79 R.Pickett WR 11 B.Gibson LDE 74 M.Newhouse RDE 98 C.Wilson LT 68 J.Barksdale LDT	Offense Defense Offense 89 JJones NT 79 R.Pickett WR 11 B.Gibson LDE 74 M.Newhouse RDE 98 G.Wilson LT 68 J.Barksdale LDT 70 T.Lang LDB 93 G.Walden LG 66 Sh.Smith RDT	Offense Defense Offense Offense 89 JJones NT 79 R-Pickett NR Pickett LDE 74 M.Newhouse RDE 98 C.Wilson LT 68 J.Barksdale LDT 70 T.Lang LOLB 39 E.Walden LG 66 Sh.Smith RDT 63 J.Saturday BLB 50 A.Hawk C 59 R.Turner RDE	Offense Defense Offense Offense 89 JJones NT 79 R.Pickett WR 11 B.Gibson LDE 74 M.Newhouse RDE 98 C.Wilson LT 68 J.Barksdale LDT 70 T.Lang LOLB 93 E.Walden LG 66 Sh.Smith RDT 63 J.Saturday BLB 50 A.Hawk C 59 R.Tumer RDE 71 J.Sitton MLB 59 B.Jones RG 62 H.Jahle MLB	Offense Defense Offense Offense 89 JJones NT 79 R.Pickett WR 11 B.Gibson LDE 74 M.Newhouse RDE 98 C.Wilson LT 68 JBarksdale LDT 70 T.Lang LOLB 93 E.Walden LG 66 Sh.Smith RDT 63 J.Saturday BLB 50 A.Hawk C 59 R.Tuner RDE 71 J.Sitton MLB 59 B.Jones RG 62 H.Dahl MLB 75 B.Bulaga ROLB 62 C.Matthews RT 79 B.Richardson WLB	Offense Defense Offense Offense 89 JJones NT 79 R.Pickett WR 11 B.Gibson LDE 74 M.Newhouse RDE 98 E.Walden LT 68 J.Barksdale LDT 70 T.Lang LDLB 93 E.Walden C 55 R.Turner RDT 63 J.Saturday BLB 50 A.Hawk C 59 R.Turner RDE 71 J.Sifton MLB 59 B.Jones RG 62 H.Dahl MLB 75 B.Bulaga RDL 52 C.Walthews RT 79 B.Richardson WLB 88 J.Finley LCB 33 T.Walthams TE 88 L.Kandricks CB	Offense Defense Offense Offense 89 JJones NT 79 R-Pickett WR 11 B.Gibson LDE 74 M.Newhouse RDE 98 C.Wilson LT 68 JBanfsdale LDT 70 T.Lang LOLB 93 E.Walden C 65 Sh.Smith RDT 63 J.Saturday BLB 50 A.Hawk C 59 R.Tumer RDE 71 J.Sitron MLB 59 B.Jones RG 62 H.Jahl MLB 75 B.Bulaga ROLB 52 C.Matthews RT 79 B.Richardson WLB 87 J.Nelson RCB 29 C.Hayward WR 18 R.Kendricks CB 87 J.Nelson RCB 29 C.Hayward WR 18 R.Hendricks CB	Offense Defense Offense 89 JJones NT 79 R.Pickett WR 11 B.Gibson LDE 70 T.Lang LOLB 93 E.Walden LG 66 Sh.Smith RDT 62 J.Saturday B.B 50 A.Hawk C 59 R.Tumer RDT 71 J.Sitton MLB 59 B.Jones RG 62 H.Dahl MLB 75 B.Bulaga ROLB 52 C.Matthews RT 79 B.Richardson WLB 87 J.Melson RGB 29 C.Hayward WR 18 A.Pettis CB 87 J.Nelson RGB 29 C.Hayward WR 18 A.Pettis LCB 87 J.Aleslon RGB 8. S. S. 21 C.Woodsson RB 8. B.Bardiord RGB	ofense Offense 79 R.Plokett WR 1 B.Gibson 79 R.Plokett LT 68 J.Barksal 80 S.Vilison LG 66 Sh.Smith 50 A.Hawk C 59 R.Turner 59 B.Jonnes RG 20 R.Turner 50 C.Matthews RT 79 B.Richard 81 T.Williams TE 88 Likohard 92 C.Hayward WR 18 A.Pettis 22 C.Madrovard WB 8 S.Bardofrod 24 C.Woodson QB 8 S.Bardofrod 24 C.Woodson QB 8 S.Jandfoor 25 M.Burnett RB 39 S.Jackson 25 M.Burnett RB 39 S.Jackson

GREEN BAY SUBSTITUTIONS — K 2 M.Crosby, P 8 T.Masthay, WR 11 J.Boykin, S 22 J.McMillan, CB 24 J.Bush, S 28 S.Richardson, FB 30 J.Kuhn, CB 31 D.House, LB 49 R.Francois, LB 54 D.Moses, LB 56 T.Manning, LB 57 J.Lattimore, LS 61 B.Goode, C/G 62 E.Dietrich-Smith, G/T 67 D.Bardsy, DF 78 M.Daniels, WR 80 D.Driver, TE 82 R.Taylor, TE 83 T.Crabtree, TE 84 D.Williams, DE 96 M.Meal, 99 J.Worthy, DID NOT PLAY — 0B 6 G.Harrell, RB 44 J.Starks. INACTIVES — RB 34 J.White, CB 37 S.Shields, LB 53 M.Perry, G 64 G.Van Roten, WR 85 G.Lennings, DT 90 B.Raji.

		Total 30 20 20	Home 33 6 6 6	<u> </u>	13		Int PD	0-0-0	0 0		0-0		0-0-0	0-0	1-0
		- 100	10000	20 20 21 20 21	303		FR	0	0	0	0	0	0	0	÷
		0	Visito	: : :	: : :			0	0	0	0	0	0	0	0
	(50) (43)						QBH FF	0	_	0	0	0	0	0	&
	(20)	4 1€ 4					Sck	9-0	0-9-0	2	9	우	9	9-0	3-9
							H	က	3	2	-	-	-	-	7
		6 ∨ ∞					틴	0	0	0	0	0	0	0	က
						ial)	۷	0	2	-	0	0	0	-	23
		0 0 €	6 6			offii	5	က	-	-	-	-	-	0	48
EIELD GOALS (made () & missed)	G.Zuerlein	- 10 €	Play Description (Extra Point) (Drive Info) 6 Zuerlin 50 4/- Fled Goal (7-23, 333) 1. Allston 3 yd. pass from 6 Aforgers (M.Crosby kick) (5-80, 2:15) M.Crosby 47 yd. Fled Goal (6-20, 3:06) 6 Zuerlind 49 40, Fled Goal (16-26, 5:22) K.Cobb 5 yd. pass from A Rodgers (M.Crosby kick) (12-80, 6:56)	M.Crosby 23 yd. Field Goal (10-37, 4:25) S.Jackson 6 yd. trul (G.Zuhelha ikkk) (6-80, 3:02) A.Datobh 39 yd nass from A Rodners (M. Crosby kick) (10-80, 5:44)	M.Grosby 48 yd. Fleid Goal (4-2, 0:18) A.Pettis 3 yd. pass from S.Bradford (G.Zuerlein kick) (10-77, 1:34)	GREEN BAY DEFENSIVE STATISTICS (official)		M.Jennings	C.Wilson	J.McMillian	D.House	D.Moses	M.Neal	J.Worthy	Totals
Ü	3		3:03 3:03 3:06) 3:06) (M.C.	.4. × × × × × × × × × × × × × × × × × ×	(G.2)	SNE	Int PD	0	0	0	-	0	-	0	0
Š	5		Play Description (Extra Point) (Drive I Szucheins Oby Leild Gall (7-23, 303) (2.2. Szucheins Oby W. Fleild Gall (7-23, 303) (2.2. Szucheins 43 yd., pass from A Rodgers (McTosby 47 yd. Fleild Gaal (6-20, 3:06) (2.2. Szucheinel 43 yd., Pleild Gall (12-65, 3:22) (2.2. Szuchein 43 yd., pass from A Rodgers (M. Crosb S. V. Dass from A Rodgers (M. Crosb)	10-37 ein kic	42, radfor	Ë		0-0	0-0	0-0	0-0	0-0	1-0	0-0	0-0
<u> </u>	3		Goal Goal Goal Goal A.R.	Soal (Zuerl m A F	Soal (Ą	띮	0	0	0	0	0	0	0	0
ū			Field (Field (Fi	ield (G	ield (N B	QBH FF	0	0	0	0	0	0	0	0
	(8		d. par. 7 yd. 1 3 yd. 1 ag yd.	yd. F	yd. F	끭	g	က	0	_	0	0	0	0	0
	(47) 58WR (23) (48)		Desci lein 5 on 3 y sby 47 lein 4	sby 23 son 6	sby 48 s 3 yd	<u>ত</u>	Sck	0.5-0	9	9	9	9	9	0-0	9
	WR (Green Bay Packers St. Louis Rams	Jay I. Zuer I. Zuer I. Zuer I. Zuer I. Zuer I. Zuer I. Cobi	A.Cro	A.Cro		빍	12	6	∞	7	9	2	4	4
	7) 58	ay Pa s Rar					빔	_	0	0	0	0	0	_	0
	4	en B Loui	Time 7:38 5:23 2:17 0:40 8:04	3:50	149		Α	4	_	9	_	_	~	_	_
000		Gre St.	2	444	44		5	80	۵	2	9	נט	က	(")	(r)
Godenings, Dr. 30 Danaji	M.Crosby	VISITOR: HOME:	Team Rams Packers Packers Rams Packers	Packers Rams Packers	Packers Rams			E.Walden	A.Hawk	B.Jones	M.Burnett	C.Woodson	C.Hayward	R.Pickett	T.Williams

0-0 0 0 က

1-9 4

2 2

C.Matthews

ouis Rams	YDS	4.8	8 36 4.5 11	14 140	0	22 108 4.9 19	OT CAN SUC SMO	21 255 3/9 1 56 1	-	CT 51 5VA SUV ON	5 60 120 45	26 65	73 24.3		31 15.5	17 8.5	5 2.5	255 12.1 5	NO YDS AVG LG TD	0 0.0 0	2 99 49.5 42.0 0 1 55 2 99 48.5 42.0 0 1 55 2 99 48.5 42.0 0 1 55	NO YDS AVG FC LG TD 0 0.0 3 0 0 0 0.0 3 0 0	4	82 27.3 0 32	opp of cr	rumLost Rec Yds ID FF Rec Yds IDBds
_	_	0 S.Jackson	_	_		0 Total	TT DASSING T	S.Bradford	Total	TD PASS RECEIVING	_	SSmith	_	0 D.Richardson		_		_	TD INTERCEPTIONS	0 Total	LG PUNTING NO 42 J.Hekker 2 42 Total 2	PUNT RETURNS 0 A.Pettis 0 Returns	KICK RETURNS C.Givens I.Pead (Tback)	U Keturns	Out Bds FUMBLES Fun	
			19			- 61	N C	0	52 0 132.2			39	17	. 2	18	16	2	52	LG	00	TB IN20 L	Г С 15 Т		23	Yds TD	2
ē	4		19 19.0		00		מד מאאס	3/10 3	3/10 3	VDS AVG			•	29 7.3		16 16.0	2 2.0	342 11.4	٨	0.0	AVG NET T 38.7 38.7 38.7 38.7	AVG FC 15.0 1 15.0 1	L.	23.0	Opp Vds TD FF Rec	2
Green Ba	ATT	50	-	c	0 0	26	ATT CMD VDC	30	37 30 342	CN		o «		9 4	2	-	-	30	ON SNC		NO YDS A 3 116 3 116 3	NS NO YDS 15 15 15 15 15 15 15 15 15 15 15 15 15	δ - 4 ·	52	Own Fum Lost Bec Yds	
	RUSHING	A.Green	R.Cobb	.l.Kuhn	A Rodoers	Total	DACCING	A.Rodaers	Total	PASS RECEIVING	I Melson	R Cobb	.l.lones	A.Green	J.Finlev	J.Kuhn	D.Driver	Total	INTERCEPTIONS	Total	PUNTING T.Masthay Total	PUNT RETURNS R.Cobb Returns	KICK RETURNS R.Cobb (t'back)	SIIIIIS	FUMBLES	

Visitor	Home	Visitor	Home
Packers	Rams	Packers	Rams
TOTAL FIRST DOWNS 22	19	: FGs - PATs had blocked0-0	0-0
By Rushing 2	7	Net Punting Average38.7	42.0
By Passing18	Ξ	: TOTAL RETURN YARDS (not inc. kickoffs)15	0
By Penalty 2	-	No. and Yards Punt Returns1-15	0-0
THIRD-DOWN EFFICIENCY 9-15-60% 4-11-36%	-11-36%	No. and Yards Kickoff Returns	3-82
FOURTH-DOWN EFFICIENCY0-0-0%	1-3-33%	: No. and Yards Interception Returns1-0	0-0
TOTAL NET YARDS 402	354	PENALTIES Number and Yards3-30	6-30
Total Offensive Plays66	29	: FUMBLES Number and Lost0-0	1-0
Average gain per offensive play6.1	0.9	TOUCHDOWNS3	2
NET YARDS RUSHING 70	108	: Rushing0	-
Total Rushing Plays	22	. Passing3	-
Average gain per rushing play2.7	4.9	EXTRA POINTS Made-Attempts3-3	2-5
Tackles for a loss-number and yards4-9	1-5	: Kicking Made-Attempts	2-5
NET YARDS PASSING 332	246	FIELD GOALS Made-Attempts3-4	2-5
Times thrown - yards lost att. to pass 3-10	3-9	: RED-ZONE EFFICIENCY 2-3-67%	2-3-67%
Gross yards passing 342	255	GOAL-TO-GO EFFICIENCY	-1-100%
PASS ATT-COMP-INT37-30-0	34-21-1	SAFETIES	0
Average gain per pass play8.3	9.9	: FINAL SCORE	20
KICKOFFS Number-In EZ-Touchbacks 7-6-3	5-5-4	TIME OF POSSESSION32:58	27:02
PUNTS Number and Average3-38.7	2-49.5		

GREEN BAY, Wis. — After three tough weeks on the road, the Green Bay Packers were finally supposed to have it easy. They were at Lambeau Field, their offense was clicking and, best of all, they had the Jacksonville Jaguars, the NFL's worst team. So much for that.

GREEN BAY 24, JACKSONVILLE 15

Looking flat and out of sync much of the afternoon Sunday, the Packers needed another score from special teams, a 4-yard touchdown pass from

Aaron Rodgers to Donald Driver in the fourth quarter and a makeup field goal by Mason Crosby to hold off the Jaguars in a 24-15 win. It was the third straight win for the Packers (5-3) and their 16th in their last 17 games at Lambeau.

The Packers were without their two best receivers, with Jordy Nelson joining Greg Jennings on the inactive list with a hamstring injury. Charles Woodson also was on the sidelines, with a broken collarbone.

But the Packers are better equipped than most teams to overcome injuries, particularly now that Randall Cobb has emerged to join James Jones as a big-play threat.

Still clinging to a 14-12 lead after Crosby's 32-yard field goal attempt bonked off the upright with less than two minutes left in the third quarter,

The Jaguars marched to the Green Bay 12, only to stall on back-to-back incompletions by Blaine Gabbert. Josh Scobee kicked his third field goal of the day, but then booted the kickoff out of bounds, giving the Packers the ball at their own 40 with less than 7 minutes left. the Packers finally found their rhythm on a seven-play, 52-yard drive that ended with Rodgers' TD pass to Driver

A quick three-and-out gave the Jaguars the ball back with a chance to make things interesting. After Gabbert's first two passes to Justin Blackmon from midfield fell incomplete, they finally connected on the third try for a 6-yard gain. They went for it on fourth down, but the only player who got near the ball was Green Bay cornerback Tramon Williams.

The Packers padded their lead with 28 seconds left on Crosby's 25-yard field goal, set up by a 38-yard pass interference call on Jaguars cornerback

OFFICIALS — Referee: Carl Cheffers (51); Umpire: Undrey Wash (96); Head Linesman: Kent Payne (79); Line Judge: Thomas Symonette (100); Side Judge: Laird Hayes (125); Field Judge: Jimmy Buchanan (86); Back Judge: Todd Prukop (30); Replay Official: Charles Stewart William Middleton four plays earlier.

M.Burnett M.Jennings C.Matthews Defense P R-Pickett 90 B.Raji 93 E.Walden 50 A.Hawk 50 B.Jones 52 C.Matthe 38 T.William 42 M.Burne 43 M.Jenni 31 D.Housi T.Williams C.Hayward **Green Bay Packers** J.Jones M.Newhouse T.Lang J.Saturday J.Sitton B.Bulaga J.Finley R.Cobb A.Rodgers A.Green D.Williams Offense 88 77 71 71 71 72 88 88 88 88 88 88 88 88 88 STARTING LINEUPS W.Middleton D.Landry C.Prosinski A.Lane J.Stanford P.Posluszny R.Allen T.Alualu C.Mosley A.Ross Defense Jacksonville Jaguars MLB MLB OULB LCB RCB SS SS C.Shorts E.Monroe M.Brewster B.Meester U.Nwaneri C.Bradfield M.Lewis B.Gabbert R.Jennings M.Thomas J.Blackmon Offense 84 C.Shor' 75 E.Morn 63 B.Mer 77 U.Nwe 78 C.Brai 89 M.Len 80 M.Th 11 B.Gai 23 R.Je 14 J.Ble

GREEN BAY SUBSTITUTIONS—K 2 M.Crosby, P 8 T.Masthay, WR 11 J.Boykin, S 22 J.McMillian, CB 24 J.Bush, S 28 S.Richardson, RB 34 J.White, RB 44 J.Starks, LB 49 R.Francois, LB 54 D.Moses, LB 56 T.Manning, LB 57 J.Lattimore, LS 61 B.Goode, C/G 62 E.Dietrich-Smith, G/T 67 D.Bardsy, DE 76 M.Daniels, WR 80 D.Driver, TE 82 R.Taylor, TE 83 T.Chantine, DE 96 M.Neal, 98 DE C.Wilson, 99 J.Monthy.

<u>DID NOT PLAY</u> — 08 6 G.Harrell, G 64 G.Van Roten. INACTIVES — DB 21 C.Woodson, FB 30 J.Kuhn, CB 37 S.Shields, LB 53 N.Perry, WR 85 G.Jennings, WR 87 J.Nelson.

	Total 15 24	Home 0 0 0 1 1 4 1 4 1 4 1 4 1 4 1 4 1 4 1 4		Int PD		0-0			0-0			•	
	000	Visitor 12		Æ	0	0	0	0	0	0	0	-	
25)		Visitor 3 3 3 3 3 3 3 3 3 3 3 3 3 3 3 3 3 3 3		OBH FF	0	0	0	0	0	0	0	7	
32RU (25)	4 I∞ 0			Ö	0	0	0	-	0	0	-	2	
ĸ	-			Sc	9	0-0	0-0	0-0	0-0	0-0	0-0	74 2-24	
				H	က	2	2	-	-	-	0	74	
	m 00			턴	0	0	0	0	0	0	0	2	
		<u></u>	5	V	2	0	0	0	_	_	0	26	
	0 6 ~	#	,	5	-	2	2	-	0	0	0	48	
FIELD GOALS (made () & missed) M.Crosby	107	Play Description (Extra Point) (Drive Into) J. Scobee 38 4/1. Field Goal (7-46, 3:36) R. Cobb 29 4/1. pass from A Rodgers (M.Crossy kick) R. Cobb 29 4/1. pass from A Rodgers (M.Crossy kick) J. Scobee 22 9/4. Field Goal (7-65, 1:32) G. Whimper 1 yd. pass from B. Gabbert (pass failed) (5-13, 0:35) G. Whimper 1 yd. pass from B. Gabbert (pass failed) (5-13, 0:35) J. Scobee 32 yd. Field Goal (1-66, 5:46) M. Crosby 25 yd. Field Goal (1-66, 5:46) GREEN BAY DEFENSIVE STATISTICS (ortficial)			B.Raji	D.House	J.McMillian	E.Walden	D.Moses	M.Neal	M.Daniels	Totals	
rs (r		(M.C (M.C (M.C (M.C (M.C (M.C (M.C)		nt D	0	က	0	2	0	2	2	-	0
GOA		Play Description (Extra Point) (D 1,500be 38 44. Fled Goal (7-46, 3:36) 1,500be 39, 44. Fled Goal (7-65, 3:36) 1,500be 22 yd. Fled Goal (7-65, 1:32) 2, Whimper 1 yd. pass from 8, Gabbert D, Driver 4 yd. pass from 8, Gabbert D, Scobbe 32 yd. Fled Goal (1-66, 5:48) M.Crosby 25 yd. Fled Goal (1-166, 2:27)			0-0	0-0	0-0	0-0	0-0	0-0	0-0	0-0	0-0
		xtra loal (joal (joa) (joal (j		뜐	0	-	0	0	0	0	0	0	0
區		ield Gield Gield Gent Gent Gent Gent Gent Gent Gent Gent		ᇤ	-	_	0	0	0	0	0	0	0
		iptic yd. F yd. F yd. F 1 yd. yd. F yd. F		Sck QBH FF	0	0	0	0	0	0	0	က	0
(35)	çο	5 yd 38 blo 38 blo 39 22 blo 30 blo 3	5	S	-	1-16	9	9	0-0	2	9	9	9
(38) (22) (32)	aguar	Scob Scob Mose Scob Scob Whin Scob Scob		Ļ	12	Ξ	6	7	7	2	5	4	4
(38)	Jacksonville Jaguars Green Bay Packers	,		ᆮ	2	_	0	_	0	0	0	_	0
	kson en Bä	Time 8:23 2:54 8:45 1:03 0:17 0:17 0:28		V	က	2	9	_	2	_	_	0	က
	Jac Gre			5	6	6	က	9	2	4	4	4	_
J.Scobee	VISITOR: HOME:	Team Jaguars Jaguars Packers Jaguars Jaguars Packers Packers			B.Jones	M.Burnett	A.Hawk	M.Jennings	R.Pickett	C.Hayward	T.Williams	C.Matthews	C.Wilson

	6	0	0	0	0	늄	95.7	33.1 93.1	5	0	-	0	0	-	0	0	2	5	0	LG	65	٥ و	0 0	0	2	0	0	0	0	Ort	n <	0	0	
'						_	95	? ? ?	,									•				_								out out	<u></u>	0	0	
	<u>ت</u>	7	œ	4	œ	≤	0 0	0	g	31	4	12	20	9	6	6	31	P	0	IN20 1	-	L O	0 0	0	LG	29	0	0 8	53	,		0	0	
						P	33	3 6											_	<u> –</u>	-	ე ∾	0 0	2 0	ပ	0	0	0 0	0			· -	0	
rs.	AVG	2.5	8.0	.3	2.5	6	~	5 0	AVG	Ξ.	5.6	7.0	12.0	5.0	9.0	9.0	8.5	AVG	0.0	NET 41.0	41.0	Œ			II.					ddo L	_ _	· -	-	
acke		54	∞	4	99	SK/YD	2/14	2/14	YDS	28	28	28	24	10	6	6	186	YDS	0	_		AVG 0.0	0.0	0.0	AVG	28.5	0.0	0.0	28.5	F	<u> </u>	0	0	
3ay P	YDS	_,			_		186	186	7			- 4					÷	¥		AVG 45.0	45.0		0.	0		7	0	0 ^	_	- 5	2 0	0	0	
Green Bay Packers	H	22	-	က	56	CMP YDS	22 1		9	7	2	4	2	2	-	-	22	9	0	YDS 225	225	YDS			YDS	22	_	- [2,	Own	֓֞֓֓֓֓֓֓֓֓֓֓֓֓֓֓֓֓֓֓֓֓֓֓֓֓֓֓֡֓֓֡֓֓֓֓֓֡֓֓֡		0	
φ,	•						35	36													5 2	۹ - گ			9	5	-	2 0	7	-	5 -	- 0	0	
						ATT	(C)	က	VING									ONS		ο Σ										i	2	_		
9	<u>ত</u>			Ş		<u>5</u>	s :	>-	PASS RECEIVING									NTERCEPTIONS		<u> </u>		PUNT RETURNS			KICK RETURNS		ont of bounds)			ć	3.	۰ +		
	RUSHING	A.Green	J.Starks	A.Rodgers	Fotal	PASSING	A.Rodgers	ı.ıvidsillay Fotal	SS B	J.Jones	R.Cobb	A.Green	J.Finley	D.Driver	J.Starks	J.Boykin	Fotal	TERC	otal	PUNTING F.Masthay	ਬ	PUNT R R.Cobb	(downed)	Returns	CK R	R.Cobb	it of bo	(Tback)	returns	O I OMIT	A Dodgere	M.Burnett	3.Jones	
-	2	A.G	J.S	A.F	Tot	PA	A.F	1 to	PA	J.L	R.C	A.G	J.F.	D.C	J.S	J.B	Tot	Ż	Tol	. ≥	Total	P. 0.8	9 (9	Ret	호	B.C	0)	£ 6	ž	_	2 ~	¥ ×	B.J	
-	ο,				_																													1
		0	0	0	0	F	9.0	9.0	₽	0	0	0	0	0	0	0 1		5	0	LG	57	P °	0 0	0	₽	0	0	0 0	>	or t	ה מ	0	-	
		0	0	0	0	F R	9.08 0	9.08 0	5	0	0	0	0	0	0	0 1		Ω	0		0 57		0 0	00		0	0	0 0		ort P	c	0	0	
	ַב פֿי	21 0	2 0	0	21 0	Z	0	0	LG TD	35 0	24 0	36 0	12 0	16 0	16 0	0 2	36	LG TD	0 0	1N20 LG 0 57 0 57	0 57	LG TD	00	0		25 0	18 0	0 0	72	Out	c		0 0	
-	_				21 (Z	36 0 80.6	36 0 80.6	, LG TD	5 35 0	3 24 0	36 0	3 12 0	5 16 0) 16 0	7 0		re Fe			1 0 57		0 0	2 0 0				0 0 0	52	F			0 0 0 1	
ars	_			0.0 0.0	3.1 21 (TD LG IN	0	0	AVG LG TD	14.5 35 0	9.3 24 0	16.8 36 0	4.8 12 0	10.5 16 0	16.0 16 0	7.0 7 0.7			0.0 0 0.0	TB IN20	0 0	2 LG	0 0	2 0 0	FC LG	0	0	0 0	0 25	F			0 0 0 0	
Jaguars	AVG	3.5		0.0	62 3.1 21 (TD LG IN	1 36 0	1 36 0					19 4.8 12 0	21 10.5 16 0	16 16.0 16 0	7 7.0 7 0	11.2	AVG LG		NET TB IN20 30.5 1 0	30.5 1 0		0.0 0 0 0	0.0 2 0 0	FC LG	0	0	0 0	52	F			0 0 0 0 0 0	
wille Jaguars	AVG	3.5	1.5	0.0		SK/YD TD LG IN	2/24 1 36 0	2/24 1 36 0	YDS AVG LG TD						16 16.0 16 0	7 7.0 7		re Fe		TB IN20	0 0	AVG FC LG 0.0 2 0	0.0 0 0 0 0	0 0.0 2 0 0	AVG FC LG	24.5 0	17.5 0	0.0	27.0 0.12	Opp at a			0 0 0 0 0 0 0 1	
ksonville Jaguars	YDS AVG L	3.5	1.5	0.0		SK/YD TD LG IN	303 2/24 1 36 0	303 2/24 1 36 0							1 16 16.0 16 0	7 7.0 7 0	11.2	AVG LG		AVG NET TB IN20 40.6 30.5 1 0	33.8 30.5 1 0	2 LG	0 0 0 0 0 0	0 0.0 2 0 0	FC LG	24.5 0	0	0.0	27.0 0.12	Opp at a			0 0 0 0 0 0 0 0	
onville Jagua	YDS AVG L	59 3.5	1.5	0.0	62	CMP YDS SK/YD TD LG IN	27 303 2/24 1 36 0	27 303 2/24 1 36 0	NO YDS	8 116					1 16 16.0 16 0	0 2 0.0 2	303 11.2	YDS AVG LG		YDS AVG NET TB IN20 203 40.6 30.5 1 0	30.5 1 0	AVG FC LG 0.0 2 0	0 00 0	1 0 0.0 2 0 0	AVG FC LG	24.5 0	17.5 0	0.0	27.0 0.12	Opp at a			1 0 0 0 0 0 0 0 0 1	
Jacksonville Jaguars	YDS AVG L	59 3.5	1.5	0.0	62	SK/YD TD LG IN	303 2/24 1 36 0	303 2/24 1 36 0	NO YDS	8 116					1 16 16.0 16 0	1 7 7.0 7 0	303 11.2	NO YDS AVG LG		YDS AVG NET TB IN20 203 40.6 30.5 1 0	203 33.8 30.5 1 0	NO YDS AVG FC LG		1 0 0.0 2 0 0	NO YDS AVG FC LG	24.5 0	17.5 0	0.0	27.0 0.12	Opp of the second			1 0 0 0 0 0 0 0 0 1	
Jacksonville Jagua	ATT YDS AVG	17 59 3.5	2 3 1.5	1 0 0.0	62	ATT CMP YDS SK/YD TD LG IN	49 27 303 2/24 1 36 0	27 303 2/24 1 36 0	NO YDS	8 116	9 29	4 67	s 4 19	2 21	1 16		27 303 11.2	NO YDS AVG LG		NO YDS AVG NET TB IN20 5 203 40.6 30.5 1 0 1 0 - 0.0 0	6 203 33.8 30.5 1 0	TURNS NO YDS AVG FC LG 1 0 0.0 2 0	ids) 1 0	1 0 0.0 2 0 0	NO YDS AVG FC LG	2 49 24.5 0	2 35 17.5 0	0.0	27.0 0.12	Own Opp	G C C C C C C C C C C C C C C C C C C C		ck 1 0 0 0 0 0 0 0 0 1	
Jacksonville Jagua	ATT YDS AVG L	s 17 59 3.5	2 3 1.5	0.0	62	CMP YDS SK/YD TD LG IN	27 303 2/24 1 36 0	27 303 2/24 1 36 0	YDS	8 116			s 4 19		1 16	7	303 11.2	YDS AVG LG		YDS AVG NET TB IN20 203 40.6 30.5 1 0	6 203 33.8 30.5 1 0	YDS AVG FC LG 0 0.0 2 0	ids) 1 0		ETURNS NO YDS AVG FC LG	2 49 24.5 0	ock 2 35 17.5 0	4 84 210 0	27.0 0.12	Opp at a		R.Jennings 1 1 0 0 0 0 0 0 0 0 0	M.Spurlock 1 0 0 0 0 0 0 0 0 1	

Visitor Home	Visitor	Home
Jaguars Packers	Jaguars	Packers
TOTAL FIRST DOWNS	FGs - PATs had blocked0-0	0-0
By Rushing 1 5	Net Punting Average30.5	41.0
By Passing14 9	: TOTAL RETURN YARDS (not inc. kickoffs)0	0
By Penalty 3 6	No. and Yards Punt Returns	1-0
THIRD-DOWN EFFICIENCY 5-16-31% 5-13-38%	: No. and Yards Kickoff Returns	2-57
FOURTH-DOWN EFFICIENCY0-2-0% 0-1-0%	. No. and Yards Interception Returns0-0	0-0
TOTAL NET YARDS341 238	: PENALTIES Number and Yards7-77	5-33
Total Offensive Plays 71 64	FUMBLES Number and Lost3-1	1-1
Average gain per offensive play4.8	TOUCHDOWNS	က
NET YARDS RUSHING62 66	. Rushing0	0
Total Rushing Plays20	Passing1	2
Average gain per rushing play3.1 2.5	: Blocked Punt0	-
Tackles for a loss-number and yards1-2	EXTRA POINTS Made-Attempts0-1	3-3
NET YARDS PASSING	: Kicking Made-Attempts0-0	3-3
Times thrown - yards lost att. to pass 2-24	: Passing Made-Attempts0-1	0-0
Gross yards passing	FIELD GOALS Made-Attempts3-3	1-2
PASS ATT-COMP-INT	: RED-ZONE EFFICIENCY	2-4-50%
Average gain per pass play5.5 4.5	GOAL-TO-GO EFFICIENCY	2-2-100%
KICKOFFS Number-In EZ-Touchbacks 5-2-2 5-3-1	SAFETIES	0
PUNTS Number and Average6-33.8 5-45.0	FINAL SCORE15	24
,	SU-US	20.12

Packers coach Mike McCarthy gave his banged-up team the whole week off after the Packers beat Arizona 31-17 Sunday. Less than a minute after Arizona kicked a 20-yard field goal to pare what had been a 17-point lead to a touchdown, Tom Crabtree chugged 72 yards for a late third-quarter GREEN BAY, Wis.— The Green Bay Packers had a powerful incentive to beat the Arizona Cardinals. score that sealed the victory.

Green Bay (6-3) takes a four-game winning streak into the bye, which it desperately needs. Greg Jennings, Charles Woodson and Cedric Benson headline a laundry list of injured Packers, and three more got hurt against Arizona. Clay Matthews tweaked his hamstring, Bryan Bulaga hurt his hip and Jordy Nelson, who missed last week's game and much of practice this week with a bad hamstring, injured his ankle.

The Packers are second in the NFC North behind Chicago, with five of their last seven games against division opponents.

Criticized all year for their anemic efforts on the ground, the Packers broke free for 176 yards, their most since gaining 202 against Cleveland on Oct. 25, 2009. Four players — Aaron Rodgers, Randall Cobb, James Starks and Alex Green — had 25-plus yards rushing, the first time that's happened since 2003.

All that running must have left them tired, however, because the Packers came out sluggish in the second half. They failed to pick up a first down The Cardinals caught a break when LaRod Stephens-Howling was tripped up behind the line of scrimmage only to land on a Packer instead of on any of their first four drives, and got only a 33-yard field goal from Mason Crosby despite getting the ball at their own 48, Arizona's 17 and midfield.

the ground. He got up and kept going for a 5-yard gain, and the ruling was upheld on review because officials said only his wrist had hit the ground. On the next play, Larry Fitzgerald shook off tackles by Tramon Williams, M.D. Jennings and Dezman Moses for a 31-yard touchdown that cut

Green Bay's lead to 24-14.

With Matthews in the locker room with a hamstring injury, John Skelton went 7 of 9 as he moved the Cardinals 74 yards to the Green Bay 2. But Stephens-Howling was stuffed on third-and-1, forcing Anizona to settle for a 20-yard field goal that cut the lead to 24-17.

Two plays later Crabtree caught the ball at the Green Bay 45 and rumbled up field, glancing over his shoulder to make sure Paris Lenon and William Gay weren't going to catch him.

They didn't — barely — and Crabtree tumbled into the end zone.

OFFICIALS — Referee: Walt Coleman (65), Umpire: Roy Ellison (81); Head Linesman: Jerry Bergman (91); Line Judge: Michael Spanier (90); Side Judge: Rick Patterson (15); Field Judge: Greg Gautreaux (80); Back Judge: Greg Yette (38); Replay Official: Bill Spyksma

	ers	Defense	79 R.Pickett	90 B.Raji	93 E.Walden	50 A.Hawk	59 B.Jones	52 C.Matthews	38 T.Williams	29 C.Hayward	42 M.Burnett	43 M.Jennings	31 D.House
	Bay Packers				LOLB							S	CB
	Green	Offense	J.Jones	M.Newhouse	T.Lang	J.Saturday	J.Sitton	B.Bulaga	J.Finley	R.Cobb	A.Rodgers	J.Starks	J.Nelson
			88	74	70	63	7	75	88	9	12	44	87
UPS			WR	L	D D	ပ	RG	R	出	WR	0B	RB	WR
STARTING LINEUPS			Campbell	Jockett	Schofield	enon	Washington	S.Acho	Peterson	Gay	Vilson	Shodes	.Fleming
		ense	 0.0	0.0	0.5	Ξ.		S./	Α.	Š	Ä.	25 K.F	\neg
	s	De	6	6	2(5	28		21 F				
	rdina		DE	DT	LOLB	<u>B</u>	ILB	ROLE	CCB	RCB	SS	S	CB
	Arizona Cardinals	Offense	11 L.Fitzgerald	74 D.Batiste	71 D.Colledge	63 L.Sendlein	72 R.Ohrnberger	70 B.Massie	84 R.Housler	85 E.Doucet	19 J.Skelton	36 L Stephens-Howling	12 A.Roberts
			WR	5	F@	ပ	BG	R	世	WR	89	88	WR

GREEN BAY SUBSTITUTIONS — K 2 M.Crosby, P 8 T.Masthay, WR 11 J.Boykin, RB 20 A.Green, S 22 J.McMillian, CB 24 J.Bush, S 28 S.Richardson, RB 34 J.White, LB 49 R.Francois, LB 54 D.Moses, LB 56 T.Manning, LB 57 J.Lattimore, LS 61 B.Goode, C/G 62 E.Dietrich-Smith, G/T 67 D.Bardsy, DE 76 Monaleis, WR 80 D.Driver, TE 82 R.Taylor, TE 83 T.Crabtree, TE 84 D.Williams, DE 96 M.Neal, 98 DE C.Wilson. DID NOT PLAY — 08 6 G.Harrell, G 94 G.Na Roten. INACTIVES — DB 21 C.Woodson, FB 30 J.Kuhn, CB 37 S.Shields, LB 53 N.Perry, LB 58 F.Zombo, WR 85 G.Jennings, DE 99 J.Worthy.

J.Feely				(20)	<u> </u>			H	Ď	GOAL	S.	FIELD GOALS (made () & missed) M.Crosby	missed) M.Crosby					440	44WL (33)	<u>~</u>			
VISITOR: HOME:	Ariz Gre	zona en L	a Cal Bay	Arizona Cardinals Green Bay Packers	LS S								7	6		w 1000		4 00		O	L 000	Total 17 31	
Team Packers Cardinals Packers	-1	Time 5:31 13:26 7:44	9 9	R.Cobb L.Steph R.Cobb	bb 1	Play Description (Extra Point) (I R.Cobb 13 yd. pass from A.Rodgers (L.Stephens-Howling 1 yd. run (J.Feel) R.Cobb 21 yd. pass from A.Rodgers (pass wling pass	from to the first from the front front front from the front front front from the front front front front from the front	A.R.C A.R.C A.R.C	oint) odgers (J.Fet	Skie	Play Description (Extra Point) (Drive Info) R.Obb 13 yd. pass from A.Rodgers (M.Crosby kick) (11-84 S.Explems-Howing 1 yd. run (J.Feley Kick) (3-43, 1-27). R.Obb 21 yd. pass from A.Rodgers (M.Crosby Kick) (12-80)	(11-84, 4 :27). (12-80, 5	I, 4:49)						Visitor	1 0 ~ ~	Home 7 7 14	
Packers Packers Cardinals		33.12	. 2	M.S. P.F. P.F.	osby	1.Jones 28 yd. pass from A.Rodgers (1 M.Crosby 33 yd. Field Goal (4-2, 0:45) L.Fitzgerald 31 yd. pass from J.Skeltor Fredion of Field Coal (41, 74, 74, 74, 74, 74, 74, 74, 74, 74, 74	d. Fie	from sld Go pass f	al (4	odger: -2, 0:4 J.Skel	s (M. 45) ton (.	J.Jones 28 vd. pass from A.Rodgers (M.Crosby kick) (8-75, 4:39) M.Crosby 33 yd. Field Goal (4-2, 0:45) W. T. Grogerald 31, pass from J.Skelton (J.Feely kick) (8-87, 2:55) I. Chill Chill Child (1-4)) (8-75, 4: (8-87, 2:	39) 55)							V V 4 T	2242	
Packers		8.0		T.Cr.	abtre	72. y	d. P. g.	ass fr	om A	Rodg)	T.Crabtree 72 yd. pass from A.Rodgers (M.Crosby kick) (2-78, 0:50)	ick) (2-78,	0:20)						: :	1	7.52	
						GRE	H	BA	V D	HE	NSI	GREEN BAY DEFENSIVE STATISTICS (official)	ISTICS	(offic	(jal								
	5		A	딉	<u>ы</u>	Sck QBH FF	핆		띮	Ħ	O.			5	. ·	Ē		-:	QBH FF		띮	nt PD	
B.Jones	9		က	.	6	9	0	0	0	0-0	-	J.McMillian	lian	က	0	0	က	0-0	0	0	0	9	
M.Burnett	9		_	0	7	0-0	0	0	0	0-0	-	M.Daniels	sis	2	-	-	ა _	-10	-	0	0	0 00	_
C.Hayward	5		_	0	9	0-0	0	-	0	0-0	2	C.Wilson	_	2	-	0	က	0-0	0	0	0	2	_
D.House	4		_	0	2	0-0	0	0	0	0-0	-	M.Jennings	ngs	-	5	0	က	0-0	0	0	0	2 2	٠.
A.Hawk	က		_	0	4	9	0	0	0	0-0	0	M.Neal		2	0	-	2	유	2	0	0	0 0-0	_
E.Walden	2		2	-	4	0-0	4	0	0	1-2	-	T.Williams	ns	2	0	0	2	0-0	0	0	0	2	_
R.Pickett	_		က	0	4	0-0	0	0	0	0-0	0	C.Matthews	ews	0	0	0	0	0-0	2	0	0	2	_
D.Moses	0	_	4	.	4	으	2	0	0	0-0	0	Totals		33	20	ις ·	59 2-20	-20	Ξ	-		1-2 11	

	RUSHING	Ari	Arizona Cardinals ATT YDS A	Cardii	inals	s AVG	_	ر ت		_	RUSHING	G	reen E	Green Bay Packers ATT YDS A	ckers	rs AVG	ר		2
	L.Stephens-Howling W.Powell		<u>+</u> -	51		3.0		± 60	-0		J.Starks A.Green		1 1	61	- c	3.6	14	_	00
										4 4	A.Rodgers R.Cobb		ထက	33	ကတ	4.1 9.7	25		00
	Total		8	24	_	3.0		=		_	otal		33	176	9	4.5	22		0
	PASSING ATT J.Skelton 46 Total 46		CMP YDS 23 306 23 306		0	요	5 4 4	<u> </u>	RT 69.7 69.7		PASSING A A.Rodgers Total	ATT C	CMP YDS 14 218 14 218		SKYD 1/10	6 ⁴ ⁴	LG 72t 72t	<u>z</u>	RT 96.9 96.9
	PASS RECEIVING	_	Q ^G	YDS	4	AVG		5 t	₽ -		PASS RECEIVING	ត្វ	8 8	YDS	-	AVG	LG		유 -
_	M.Floyd		2 0	80		16.0		37	۔ ں		R.Cobb		rσ	37		12.3	21t		- 2
	R.Housler		2	55		11.0		22	<u> </u>		A.Green		0 0	23	25	12.5	19	.	0
	L.Stephens-Howling		t C) :	8 00 (0.4		5 4 .	، ں ر		T.Crabtree		ν -	7	72	72.0	72t	o +-	o -
	A.Sherman		- ;	n		3.0		က			D.Driver J.Finley				0 9	10.0	9	0 10	00
	Total		23	306		13.3		40	,-	_	Lota		4	218	∞	15.6	72t	_	4
	INTERCEPTIONS W.Gay Total	_	0	YDS		AVG 6.0	_	ග ග ග	P °°		INTERCEPTIONS E.Walden Total	S	8	YDS	-	AVG 2.0 2.0	LG	5 0 0	₽°°
	PUNTING NO D.Zastudil 8 Total 8		YDS A 344 4 344 4	AVG 43.0 43.0	NET 37.3 37.3	_ ლ ლ	E 0 0	N20 4 4	LG 65 65		PUNTING I T.Masthay Total	0 0 9	YDS 255 255	AVG 42.5 42.5	NET 36.0		<u>e</u>	3 3 3	LG 46 46
	PUNT RETURNS N P.Peterson	ŏ 4	YDS	Ā	AVG 4.8	연	ω-	ე _	₽°		PUNT RETURNS R.Cobb	٥°	YDS	1	AVG 15.3	<u>ნ</u> ∼	_ «	5 6	<u>و</u>
	(ťback)	-	0		0.0	_	0	0	_	0	downed)	- ~		00	0.0	00		00	00
	Returns	4	19		4.8	-	_	Ξ	_	0	Seturns	1 ო	4	_	15.3	7		28 28	0
	KICK RETURNS N	9 °	YDS	4 °	AVG	S c	0.0	5	P °	_	KICK RETURNS	8,	YDS	-	AVG	ნ .	۱,	ے د	P ^c
	(t'back)	ာကေ	0 6	4 C	0.0	- 0 6	000	0 5			(t'back)	o — c	n c		0.0	000		105	000
		0	ء و	1	2	Ċ	ء ج	5	•	_	e i i i i i i i i i i i i i i i i i i i	0			0.0		٠	Ė	÷
	FUMBLES Fum P.Peterson 2 A.Roberts 1 P.Lenon 0	n Lost 2 1 1 0 0 0			<u></u>	F-00-		Yds T	70 Bds 0 0 1 0		LES I	Fum Lost Rec 1 0 0 0 0 1	st Rec	× 48	P 000	F 0 0 -	8 0 0 0 0 0 0 0 0 0 0 0 0 0 0 0 0 0 0 0	-	Bds 0 0 0
	Total 3		-	0	0	-	0	0		<u></u>	J.Bush Total	0 -	00	0 0	0 0	0 -		0 0	0 0

Visitor Ho	Home		Visitor	Home
Cardinals Packers	ers :	Car	Cardinals	Packers
TOTAL FIRST DOWNS16	20 : FG	FGs - PATs had blocked	0-0	0-0
By Rushing	 8	Net Punting Average	37.3	36.0
By Passing13	=======================================	TOTAL RETURN YARDS (not inc. kickoffs) 25	s)25	48
By Penalty		No. and Yards Punt Returns	4-19	3-46
THIRD-DOWN EFFICIENCY	: %01	No. and Yards Kickoff Returns	3-61	3-90
FOURTH-DOWN EFFICIENCY 1-2-50% 0-0-0%	: %0.	No. and Yards Interception Returns	9-1:-:	1-2
TOTAL NET YARDS340	384 : PE	PENALTIES Number and Yards	8-57	1-5
Total Offensive Plays 66	70 : P	FUMBLES Number and Lost	3-1	1-0
Average gain per offensive play5.2	5.5 TC	TOUCHDOWNS	2	4
NET YARDS RUSHING 54	176	Rushing	-:	0
Total Rushing Plays18	39	Passing	-:	4
Average gain per rushing play3.0	4.5 : E	EXTRA POINTS Made-Attempts	2-2	4-4
Tackles for a loss-number and yards2-3	2-2	Kicking Made-Attempts	2-2	4-4
NET YARDS PASSING	208 : FI	FIELD GOALS Made-Attempts	3-3	1-2
Times thrown - yards lost att. to pass 2-20	-10 : RE	RED-ZONE EFFICIENCY1	. 1-2-50%	1-3-33%
Gross yards passing	218 : 6	GOAL-TO-GO EFFICIENCY1-1	1-1-100%	1-2-50%
PASS ATT-COMP-INT		SAFETIES	0 ::	0
Average gain per pass play6.0	6.7 FI	FINAL SCORE	17	31
KICKOFFS Number-In EZ-Touchbacks 4-3-1 6-	6-4-3 : TI	TIME OF POSSESSION	. 26:30	33:30
PUNTS Number and Average8-43.0 6-4	6-42.5			

National Football League Game Summary

NFL Copyright © 2012 by The National Football League. All rights reserved. This summary and play-by-play is for the express purpose of assisting media in their coverage of the game; any other use of this material is prohibited without the written permission of the National Football League.

Updated: 11/6/2012

Date: Sunday, 11/4/2012 Arizona Cardinals at Green Bay Packers Start Time: 12:02 PM CST

at Lambeau Field, Green Bay, WI

— Game Day Weather –

Game Weather: Mostly Cloudy

Temp: 39° F (3.9° C) Humidity: 57%, Wind: Northeast 7 mph

Played Outdoor on Turf: DD GrassMaster

Wind Chill: 34

Officials

Referee: Coleman, Walt (65) Umpire: Ellison, Roy (81) Head Linesman: Bergman, Jerry (91) Line Judge: Spanier, Michael (90) Side Judge: Patterson, Rick (15) Field Judge: Gautreaux, Greg (80)

Back Judge: Yette, Greg (38) Replay Official: Spyksma, Bill

- Lineups

	Ar	izona Cardinals					Green E	Bay Packers		
	Offense			Defense			Offense			Defense
WR	11 L.Fitzgerald	DE	93	C.Campbell	WR	89	Ja.Jones	LDE	79	R.Pickett
WR	85 E.Doucet	DT	90	D.Dockett	WR	18	R.Cobb	NT	90	B.Raji
LT	74 D.Batiste	LOLB	50	O.Schofield	LT	74	M.Newhouse	LOLB	93	E.Walden
LG	71 D.Colledge	ILB	51	P.Lenon	LG	70	T.Lang	BLB	50	A.Hawk
С	63 L.Sendlein	ILB	58	D.Washington	С	63	J.Saturday	MLB	59	B.Jones
RG	72 R.Ohrnberger	ROLB	94	S.Acho	RG	71	J.Sitton	ROLB	52	C.Matthews
RT	70 B.Massie	LCB	21	P.Peterson	RT	75	B.Bulaga	LCB	38	T.Williams
TE	84 R.Housler	RCB	22	W.Gay	TE	88	J.Finley	RCB	29	C.Hayward
WR	12 A.Roberts	SS	24	A.Wilson	WR	87	J.Nelson	SS	42	M.Burnett
QB	19 J.Skelton	FS	25	K.Rhodes	QB	12	A.Rodgers	FS	43	M.Jennings
RB	36 L.Stephens-Howli	ing CB	23	J.Fleming	RB	44	J.Starks	СВ	31	D.House

Substitutions — Substitutions

K 3 J.Feely, P 9 D.Zastudil, WR 15 M.Floyd, CB 27 M.Adams, RB 29 A.Smith, S 31 J.Bethel, RB 33 W.Powell, FB 35 A.Sherman, S 39 J.Sanders, S 49 R.Johnson, LB 54 Q.Groves, LB 55 S.Bradley, LB 56 R.Walker, LB 59 Z.Nash, T 67 P.McQuistan, T 76 N.Potter, DT 79 D.Carter, TE 81 J.Dray, LS 82 M.Leach, TE 87 J.King, DE 91 V.Holliday, DT 92 D.Williams, DT 98 N.Eason

K 2 M.Crosby, P 8 T.Masthay, WR 11 J.Boykin, RB 20 A.Green, S 22 J.McMillian, CB 24 J.Bush, S 28 S.Richardson, RB 34 J.White, LB 49 R.Francois, LB 54 D.Moses, LB 56 T.Manning, LB 57 J.Lattimore, LS 61 B.Goode, C/G 62 E.Dietrich-Smith, G/T 67 D.Barclay, DE 76 M.Daniels, WR 80 D.Driver, TE 82 R.Taylor, TE 83 T.Crabtree, TE 84 D.Williams, DE 96 M.Neal, DE 98 C.Wilson

Did Not Play — Did Not Play -

QB 14 R.Lindley QB 6 G.Harrell, G 64 G.Van Roten

——— Not Active ——— Not Active —

QB 4 K.Kolb, WR 17 L.Byrd, CB 28 G.Toler, LB 57 J.Westerman, G 64 S.Kelemete, G 68 A.Snyder, TE 86 T.Heap

DB 21 C.Woodson, FB 30 J.Kuhn, CB 37 S.Shields, LB 53 N.Perry, LB 58 F.Zombo, WR 85 G.Jennings, DE 99 J.Worthy

	Field	Goals	(made (()	&	missed) _
--	-------	-------	---------	-----	---	--------	-----

J.Feely	(20)	M.Crosby			44WL (33)		
		1	2	3	4	ОТ	Total
VISITOR:	Arizona Cardinals	0	7	10	0	0	17
HOME:	Green Bay Packers	7	14	10	0	0	31

- Scoring Plays -

Team	Qtr	Time	Play Description (Extra Point) (Drive Info)	Visitor	Home
Packers	1	5:31	R.Cobb 13 yd. pass from A.Rodgers (M.Crosby kick) (11-84, 4:49)	0	7
Cardinals	2	13:26	L.Stephens-Howling 1 yd. run (J.Feely kick) (3-43, 1:27)	7	7
Packers	2	7:44	R.Cobb 21 yd. pass from A.Rodgers (M.Crosby kick) (12-80, 5:42)	7	14
Packers	2	1:54	Ja.Jones 28 yd. pass from A.Rodgers (M.Crosby kick) (8-75, 4:39)	7	21
Packers	3	13:12	M.Crosby 33 yd. Field Goal (4-2, 0:45)	7	24
Cardinals	3	8:21	L.Fitzgerald 31 yd. pass from J.Skelton (J.Feely kick) (8-87, 2:55)	14	24
Cardinals	3	0:50	J.Feely 20 yd. Field Goal (11-74, 5:11)	17	24
Packers	3	0:00	T.Crabtree 72 yd. pass from A.Rodgers (M.Crosby kick) (2-78, 0:50)	17	31
D : I A.I. I	70 50			т:.	2.14

Paid Attendance: 70,504 Time: 3:14

Final Individual Statistics

	Ariz	ona C	Cardir	nals							Gre	en Ba	y Pac	kers			
RUSHING			ATT	YDS	AVG	LG	TD	RUSH	IING				ATT	YDS	AVG	LG	TD
L.Stephens-Howling			17	51	3.0	11	1	J.Starl	KS				17	61	3.6	14	0
W.Powell			1	3	3.0	3	0	A.Gree	en				11	53	4.8	21	0
								A.Rod	gers				8	33	4.1	25	0
								R.Cob	b				3	29	9.7	12	0
Total			18	54	3.0	11	1	Total					39	176	4.5	25	0
PASSING	ATT	СМР	YDS	SK/YD	TD L	G IN	RT	PASS	ING		ATT	СМР	YDS	SK/YD	TD L	.G IN	RT
J.Skelton	46	23	306	2/20	1 4	0 1	69.7	A.Rod	gers		30	14	218	1/10	4 7	72 1	96.9
Total	46	23	306	2/20	1 4	0 1	69.7	Total			30	14	218	1/10	4	72 1	96.9
PASS RECEIVING		TAR	REC	YDS	AVG	LG	TD	PASS	RECE	IVING		TAR	REC	YDS	AVG	LG	TD
L.Fitzgerald		12	6	74	12.3	31	1	Ja.Jon	es			7	4	61	15.3	28	1
M.Floyd		7	5	80	16.0	37	0	R.Cob	b			9	3	37	12.3	21	2
R.Housler		9	5	55	11.0	22	0	A.Gree	en			4	2	25	12.5	19	0
A.Roberts		7	4	86	21.5	40	0	J.Boyk	kin			2	2	7	3.5	6	0
L.Stephens-Howling		4	2	8	4.0	14	0	T.Crab	otree			2	1	72	72.0	72	1
A.Sherman		1	1	3	3.0	3	0	D.Driv	er			2	1	10	10.0	10	0
E.Doucet		4	0	0	0.0	0	0	J.Finle	ey .			2	1	6	6.0	6	0
J.King		1	0	0	0.0	0	0	J.Nels	on			1	0	0	0.0	0	0
Total		45	23	306	13.3	40	1	Total				29	14	218	15.6	72	4
INTERCEPTIONS			NO	YDS	AVG	LG	TD	INTE	RCEP	TIONS			NO	YDS	AVG	LG	TD
W.Gay			1	6	6.0	6	0	E.Wal	den				1	2	2.0	2	0
Total			1	6	6.0	6	0	Total					1	2	2.0	2	0
PUNTING	NO	YDS	AVG	NET	ТВ	IN20	LG	PUNT	ING		NO	YDS	AVG	NET	ТВ	IN20	LG
D.Zastudil	8	344	43.0	37.3	0	4	65	T.Mas	thay		6	255	42.5	36.0	1	3	46
Total	8	344	43.0	37.3	0	4	65	Total			6	255	42.5	36.0	1	3	46
PUNT RETURNS		NO	YDS	AVG	FC	LG	TD	PUNT	RETU	JRNS		NO	YDS	AVG	FC	LG	TD
P.Peterson		4	19	4.8	1	11	0	R.Cob	b			3	46	15.3	2	28	0
[TOUCHBACK]		1	0	0.0	0	0	0	[DOW	NED]			1	0	0.0	0	0	0
								[OUT	OF BO	UNDS]		2	0	0.0	0	0	0
Total		4	19	4.8	1	11	0	Total				3	46	15.3	2	28	0
KICKOFF RETURNS		NO	YDS	AVG	FC	LG	TD	KICK	OFF R	ETURNS		NO	YDS	AVG	FC	LG	TD
W.Powell		3	61	20.3	0	31	0	R.Cob	b			3	90	30.0	0	44	0
[TOUCHBACK]		3	0	0.0	0	0	0	[TOUC	CHBAC	K]		1	0	0.0	0	0	0
Total		3	61	20.3	0	31	0	Total				3	90	30.0	0	44	0
Arizona Card	inals																
FUMBLES				FUM		01	WN-REC	YDS	TD	FORCED	OPP	-REC	YDS	TD	OUT-	BDS	
P.Peterson				2	. 1		1	0	0	0		0	0	0		0	
A.Roberts				1	. 0		0	0	0	0		0	0	0		1	
P.Lenon				0			0	0	0	1		0	0	0		0	
Total				3	1		1	0	0	1		0	0	0		1	
Green Bay Pa	ackers																
FUMBLES					LOST		WN-REC		TD	FORCED	OPP	-REC	YDS	TD	OUT-		
J.Starks				1			0		0	0		0	0	0		0	
A.Rodgers				0			1		0	0		0	0	0		0	
C.Hayward				0			0		0	1		0	0	0		0	
J.Bush				0			0		0	0		1	0	0		0	
Total				1	. 0		1	0	0	1		1	0	0		0	

Final Team Statistics

	Visitor Cardinals	Home Packers
TOTAL FIRST DOWNS	16	20
By Rushing	3	8
By Passing	13	11
By Penalty	0	1
THIRD DOWN EFFICIENCY	4-15-27%	6-15-40%
FOURTH DOWN EFFICIENCY	1-2-50%	0-0-0%
TOTAL NET YARDS	340	384
Total Offensive Plays (inc. times thrown passing)	66	70
Average gain per offensive play	5.2	5.5
NET YARDS RUSHING	54	176
Total Rushing Plays	18	39
Average gain per rushing play	3.0	4.5
Tackles for a loss-number and yards	2-3	2-2
NET YARDS PASSING	286	208
Times thrown - yards lost attempting to pass	2-20	1-10
Gross yards passing	306	218
PASS ATTEMPTS-COMPLETIONS-HAD INTERCEPTED	46-23-1	30-14-1
Avg gain per pass play (inc.# thrown passing)	6.0	6.7
KICKOFFS Number-In End Zone-Touchbacks	4-3-1	6-4-3
PUNTS Number and Average	8-43.0	6-42.5
Had Blocked	0	0
FGs - PATs Had Blocked	0-0	0-0
Net Punting Average	37.3	36.0
TOTAL RETURN YARDAGE (Not Including Kickoffs)	25	48
No. and Yards Punt Returns	4-19	3-46
No. and Yards Kickoff Returns	3-61	3-90
No. and Yards Interception Returns	1-6	1-2
PENALTIES Number and Yards	8-57	1-5
FUMBLES Number and Lost	3-1	1-0
TOUCHDOWNS	2	4
Rushing	1	0
Passing	1	4
EXTRA POINTS Made-Attempts	2-2	4-4
Kicking Made-Attempts	2-2	4-4
FIELD GOALS Made-Attempts	1-1	1-2
RED ZONE EFFICIENCY	1-2-50%	1-3-33%
GOAL TO GO EFFICIENCY	1-1-100%	1-2-50%
SAFETIES	0	0
FINAL SCORE	17	31
TIME OF POSSESSION	26:30	33:30

Ball Possession And Drive Chart

Arizona Cardinals

#	Time Recd	Time Lost	_	How Ball Obtained	Drive Began	# Play	Yds Gain	Yds Pen	Net Yds	1st Down	Last Scrm	How Given Up
1	15:00	13:26	1:34	Kickoff	ARZ 16	3	-7	0	-7	0	ARZ 9	Punt
2	12:11	10:20	1:51	Missed FG	ARZ 34	5	20	0	20	1	GB 46	Punt
3	5:31	1:02	4:29	Kickoff	ARZ 20	9	27	-5	22	2	ARZ 42	Punt
4	14:53	13:26	1:27	Interception	GB 43	3	43	0	43	2	* GB 1	Touchdown
5	7:44	6:33	1:11	Kickoff	ARZ 22	3	3	-5	-2	0	ARZ 20	Punt
6	1:54	0:23	1:31	Kickoff	ARZ 20	7	20	0	20	2	ARZ 40	Punt
7	14:03	13:57	0:06	Punt	ARZ 20	1	0	0	0	0	ARZ 20	Interception
8	13:12	12:14	0:58	Kickoff	ARZ 27	3	3	0	3	0	ARZ 30	Punt
9	11:16	8:21	2:55	Punt	ARZ 13	8	87	0	87	4	GB 31	Touchdown
10	6:01	0:50	5:11	Punt	ARZ 24	11	74	0	74	4	* GB 2	Field Goal
11	15:00	13:29	1:31	Kickoff	ARZ 20	3	8	0	8	0	ARZ 28	Punt
12	11:06	9:34	1:32	Punt	ARZ 25	3	2	0	2	0	ARZ 27	Punt
13	4:34	2:20	2:14	Punt	ARZ 18	8	60	-12	48	1	GB 34	Downs

(316) Average ARZ 24

Green	Ray	Dac	Vorc
Green	Dav	Paci	Kers

	,		_									
#	Time Recd	Time Lost	_	How Ball Obtained	Drive Began	# Play	Yds Gain	Yds Pen	Net Yds	1st Down	Last Scrm	How Given Up
1	13:26	12:11	1:15	Punt	ARZ 20	4	-6	0	-6	0	ARZ 26	Missed FG
2	10:20	5:31	4:49	Punt	GB 16	11	89	-5	84	5	* ARZ 13	Touchdown
3	1:02	14:53	1:09	Punt	GB 17	4	23	0	23	1	GB 40	Interception
4	13:26	7:44	5:42	Kickoff	GB 20	12	75	5	80	6	ARZ 21	Touchdown
5	6:33	1:54	4:39	Punt	GB 25	8	75	0	75	4	ARZ 28	Touchdown
6	0:23	0:00	0:23	Punt	GB 15	1	-1	0	-1	0	GB 15	End of Half
7	15:00	14:03	0:57	Kickoff	GB 48	3	4	5	9	0	ARZ 43	Punt
8	13:57	13:12	0:45	Interception	ARZ 17	4	2	0	2	0	* ARZ 15	Field Goal
9	12:14	11:16	0:58	Punt	50	3	2	0	2	0	ARZ 48	Punt
10	8:21	6:01	2:20	Kickoff	GB 21	3	9	0	9	0	GB 30	Punt
11	0:50	0:00	0:50	Kickoff	GB 22	2	78	0	78	1	GB 28	Touchdown
12	13:29	11:06	2:23	Punt	GB 31	3	9	0	9	0	GB 40	Punt
13	9:34	4:34	5:00	Punt	GB 18	7	26	5	31	2	GB 49	Punt
14	2:20	1:50	0:30	Downs	GB 35	4	4	15	19	1	ARZ 46	Punt
15	1:50	0:00	1:50	Muffed Punt	ARZ 2	3	-3	0	-3	0	* ARZ 4	End of Game

(579) Average GB 39

^{*} inside opponent's 20

Time of	Possession by Quarter	1st	2nd	3rd	4th	ОТ	Total
Visitor	Arizona Cardinals	7:54	4:09	9:10	5:17		26:30
Home	Green Bay Packers	7:06	10:51	5:50	9:43		33:30

Cardinals: 6 - ARZ 21

Packers: 4 - GB 28

Kickoff Drive No.-Start Average

Final Defensive Statistics

Arizona Cardinals			R	egular	Defens	ive Pl	ays					S	pecial '	Team	ıs			Misc		
	TKL	AST	СОМВ	SK	/ YDS	TFL	Q	IN	PD	FF	FR	TKL	AST	FF	FR	BL	TKL	AST	FF	FR
C.Campbell	6	3	9	0.5	5	0	1	0	0	0	0	0	0	0	0	0	0	0	0	0
D.Washington	4	3	7	0	0	0	0	0	0	0	0	0	0	0	0	0	0	0	0	0
P.Lenon	5	1	6	0	0	1	0	0	0	1	0	0	0	0	0	0	0	0	0	0
D.Dockett	2	4	6	0.5	5	0	1	0	0	0	0	0	0	0	0	0	0	0	0	0
K.Rhodes	5	0	5	0	0	0	0	0	0	0	0	0	0	0	0	0	0	0	0	0
A.Wilson	2	3	5	0	0	0	0	0	0	0	0	0	0	0	0	0	0	0	0	0
O.Schofield	4	0	4	0	0	0	0	0	0	0	0	0	0	0	0	0	0	0	0	0
D.Williams	4	0	4	0	0	0	0	0	0	0	0	0	0	0	0	0	0	0	0	0
P.Peterson	3	1	4	0	0	0	0	0	1	0	0	0	0	0	1	0	0	0	0	0
J.Fleming	3	0	3	0	0	0	0	0	0	0	0	0	0	0	0	0	0	0	0	0
Q.Groves	2	1	3	0	0	0	1	0	0	0	0	0	0	0	0	0	0	0	0	0
S.Acho	2	0	2	0	0	0	0	0	0	0	0	0	0	0	0	0	0	0	0	0
D.Carter	1	0	1	0	0	0	0	0	0	0	0	0	0	0	0	0	0	0	0	0
V.Holliday	0	0	0	0	0	0	1	0	0	0	0	0	0	0	0	0	0	0	0	0
M.Adams	0	0	0	0	0	0	0	0	1	0	0	1	0	0	0	0	0	0	0	0
W.Gay	0	0	0	0	0	0	0	1	1	0	0	0	0	0	0	0	0	0	0	0
J.Bethel	0	0	0	0	0	0	0	0	0	0	0	2	0	0	0	0	0	0	0	0
D.Zastudil	0	0	0	0	0	0	0	0	0	0	0	1	0	0	0	0	0	0	0	0
A.Smith	0	0	0	0	0	0	0	0	0	0	0	1	0	0	0	0	0	0	0	0
S.Bradley	0	0	0	0	0	0	0	0	0	0	0	1	0	0	0	0	0	0	0	0
R.Housler	0	0	0	0	0	0	0	0	0	0	0	0	0	0	0	0	1	0	0	0
Total	43	16	59	1	10	1	4	1	3	1	0	6	0	0	1	0	1	0	0	0

TKL = Tackle AST = Assist COMB = Combined QH=QB Hit IN = Interception PD = Pass Defense FF = Forced Fumble FR = Fumble Recovery

Green Bay Packers			R	egular	Defens	ive Pla	ays					S	pecial ⁻	Геат	S			Misc		
	TKL	AST	СОМВ	SK	/ YDS	TFL	QН	IN	PD	FF	FR	TKL	AST	FF	FR	BL	TKL	AST	FF	FR
B.Jones	6	3	9	0	0	1	0	0	0	0	0	0	0	0	0	0	0	0	0	0
M.Burnett	6	1	7	0	0	0	0	0	0	0	0	0	0	0	0	0	0	0	0	0
C.Hayward	5	2	7	0	0	0	0	0	2	1	0	0	0	0	0	0	0	0	0	0
D.House	5	0	5	0	0	0	0	0	1	0	0	1	0	0	0	0	0	0	0	0
J.McMillian	3	1	4	0	0	0	0	0	1	0	0	1	0	0	0	0	0	0	0	0
A.Hawk	3	1	4	0	0	0	0	0	0	0	0	0	0	0	0	0	0	0	0	0
C.Wilson	2	1	3	0	0	0	0	0	0	0	0	0	0	0	0	0	0	0	0	0
M.Jennings	1	2	3	0	0	0	0	0	1	0	0	1	0	0	0	0	0	0	0	0
M.Neal	2	0	2	1	10	2	1	0	0	0	0	0	0	0	0	0	0	0	0	0
M.Daniels	2	0	2	1	10	1	1	0	0	0	0	0	0	0	0	0	0	0	0	0
E.Walden	1	1	2	0	0	1	3	1	1	0	0	0	0	0	0	0	0	0	0	0
T.Williams	1	1	2	0	0	0	0	0	0	0	0	0	0	0	0	0	0	0	0	0
D.Moses	0	2	2	0	0	0	1	0	1	0	0	0	0	0	0	0	0	0	0	0
R.Pickett	0	2	2	0	0	0	0	0	0	0	0	0	0	0	0	0	0	0	0	0
C.Matthews	0	0	0	0	0	0	1	0	0	0	0	0	0	0	0	0	0	0	0	0
S.Richardson	0	0	0	0	0	0	0	0	0	0	0	2	0	0	0	0	0	0	0	0
B.Goode	0	0	0	0	0	0	0	0	0	0	0	1	0	0	0	0	0	0	0	0
T.Manning	0	0	0	0	0	0	0	0	0	0	0	0	1	0	0	0	0	0	0	0
J.Bush	0	0	0	0	0	0	0	0	0	0	0	0	0	0	1	0	0	0	0	0
D.Driver	0	0	0	0	0	0	0	0	0	0	0	0	0	0	0	0	1	0	0	0
A.Rodgers	0	0	0	0	0	0	0	0	0	0	0	0	0	0	0	0	0	0	0	1
Total	37	17	54	2	20	5	7	1	7	1	0	6	1	0	1	0	1	0	0	1

First Half Summary

PERIOD SCORES

TIME OF POSSESSION

		——— Scuring Flays —	
		Scoring Plays	
Packers	7 14 = 21	Packers	17:57
Cardinals	0 7 = 7	Cardinals	12:03

Team	Qtr	Time	Play Description (Extra Point) (Drive Info)	Visitor	Home
Packers	1	5:31	R.Cobb 13 yd. pass from A.Rodgers (M.Crosby kick) (11-84, 4:49)	0	7
Cardinals	2	13:26	L.Stephens-Howling 1 yd. run (J.Feely kick) (3-43, 1:27)	7	7
Packers	2	7:44	R.Cobb 21 yd. pass from A.Rodgers (M.Crosby kick) (12-80, 5:42)	7	14
Packers	2	1:54	Ja.Jones 28 yd. pass from A.Rodgers (M.Crosby kick) (8-75, 4:39)	7	21

	Arizona Cardinals	Green Bay Packers
TOTAL FIRST DOWNS	7	16
First Downs Rushing-Passing-by Penalty	2 - 5 - 0	7 - 9 - 0
THIRD DOWN EFFICIENCY	2-7-29%	5-6-83%
TOTAL NET YARDS	106	253
Total Offensive Plays	30	39
NET YARDS RUSHING	33	126
NET YARDS PASSING	73	127
Gross Yards Passing	93	137
Times thrown-yards lost attempting to pass	2-20	1-10
Pass Attempts-Completions-Had Intercepted	17 - 7 - 0	19 - 11 - 1
Punts-Number and Average	5 - 43.6	0 - 0
Penalties-Number and Yards	4 - 20	1 - 5
Fumbles-Number and Lost	0 - 0	1 - 0
Red Zone Efficiency	1-1-100%	1-1-100%
Average Drive Start	ARZ 28	GB 29

	Aı	rizona (Cardin	als						Gre	en Bay	Packe	ers				
RUSHING			ATT	YDS	AVG	;	LG	TD	RUSHING			ATT	YDS	AVG	3	LG	TD
L.Stephens-Howling			10	30	3.0)	6	1	A.Green			6	39	6.5	5	21	0
W.Powell			1	3	3.0)	3	0	A.Rodgers			5	36	7.2	2	25	0
									J.Starks			6	28	4.7	7	9	0
									R.Cobb			2	23	11.5	5	12	0
Total			11	33	3.0)	6	1	Total			19	126	6.6	5	25	0
PASSING	ATT	СМР	YDS	SK/YD	TD	LG	IN	RT	PASSING	ATT	СМР	YDS	SK/YD	TD	LG	IN	RT
J.Skelton	17	7	93	2/20	0	40	0	59.2	A.Rodgers	19	11	137	1/10	3	28	1	98.0
Total	17	7	93	2/20	0	40	0	59.2	Total	19	11	137	1/10	3	28	1	98.0
PASS RECEIVING		TAR	REC	YDS	AVG	ì	LG	TD	PASS RECEIVING		TAR	REC	YDS	AVG	ì	LG	TD
L.Fitzgerald		6	3	27	9.0)	12	0	Ja.Jones		5	4	61	15.3	3	28	1
A.Roberts		2	1	40	40.0)	40	0	R.Cobb		5	2	34	17.0)	21	2
L.Stephens-Howling		2	1	14	14.0)	14	0	A.Green		3	2	25	12.5	5	19	0
M.Floyd		1	1	9	9.0)	9	0	D.Driver		2	1	10	10.0)	10	0
R.Housler		2	1	3	3.0)	3	0	J.Finley		1	1	6	6.0)	6	0
E.Doucet		4	0	0	0.0)	0	0	J.Boykin		1	1	1	1.0)	1	0
									T.Crabtree		1	0	0	0.0)	0	0
									J.Nelson		1	0	0	0.0)	0	0
Total		17	7	93	13.3	3	40	0	Total		19	11	137	12.5	5	28	3

Arizona Cardinals			R	egular	Defens	ive Pl	ays					Spe	cial Te	ams				Misc		
	TKL	AST	СОМВ	SK	/ YDS	TFL	Q	IN	PD	FF	FR	TKL	AST	FF	FR	BL	TKL	AST	FF	FR
C.Campbell	4	2	6	0.5	5	0	1	0	0	0	0	0	0	0	0	0	0	0	0	0
D.Washington	3	2	5	0	0	0	0	0	0	0	0	0	0	0	0	0	0	0	0	0
K.Rhodes	4	0	4	0	0	0	0	0	0	0	0	0	0	0	0	0	0	0	0	0
J.Fleming	3	0	3	0	0	0	0	0	0	0	0	0	0	0	0	0	0	0	0	0
Total	14	4	18	0.5	5	0	1	0	0	0	0	0	0	0	0	0	0	0	0	0

First Half Summary

Green Bay Packers			R	egular	Defens	ive Pla	ays					S	Special '	Team	าร			Misc		
	TKL	AST	СОМВ	SK	/ YDS	TFL	QН	IN	PD	FF	FR	TKL	AST	FF	FR	BL	TKL	AST	FF	FR
C.Hayward	3	2	5	0	0	0	0	0	0	0	0	0	0	0	0	0	0	0	0	0
B.Jones	2	3	5	0	0	0	0	0	0	0	0	0	0	0	0	0	0	0	0	0
M.Burnett	3	1	4	0	0	0	0	0	0	0	0	0	0	0	0	0	0	0	0	0
A.Hawk	2	0	2	0	0	0	0	0	0	0	0	0	0	0	0	0	0	0	0	0
Total	10	6	16	0	0	0	0	0	0	0	0	0	0	0	0	0	0	0	0	0

First Quarter Play By Play 11/4/2012

GB wins the coin toss and elects to defer. ARZ elects to Receive, and GB elects to defend the south goal.

M.Crosby kicks 58 yards from GB 35 to ARZ 7. W.Powell to ARZ 16 for 9 yards (S.Richardson).

Arizona Cardinals at 15:00	0. (1st play from	scrimmage 14:54)

1-10-ARZ 16	(14:54) J.Skelton pass short right to R.Housler to ARZ 19 for 3 yards (M.Burnett, B.Jone	s).

- 2-7-ARZ 19 (14:13) J.Skelton pass incomplete deep right to L.Fitzgerald [E.Walden].
- 3-7-ARZ 19 (14:08) (Shotgun) J.Skelton sacked at ARZ 9 for -10 yards (M.Neal).
- 4-17-ARZ 9 (13:38) D.Zastudil punts 39 yards to ARZ 48, Center-M.Leach. R.Cobb pushed ob at ARZ 20 for 28 yards (D.Zastudil). ARZ-R.Johnson was

injured during the play.

Green Bay Packers at 13:26

- 1-10-ARZ 20 (13:26) (Shotgun) A.Rodgers sacked at ARZ 30 for -10 yards (sack split by C.Campbell and D.Dockett).
- 2-20-ARZ 30 (12:59) (Shotgun) J.Starks right end to ARZ 26 for 4 yards (D.Washington, C.Campbell).
- 3-16-ARZ 26 (12:22) (Shotgun) A.Rodgers pass incomplete deep left to R.Cobb.
- 4-16-ARZ 26 (12:15) M.Crosby 44 yard field goal is No Good, Wide Left, Center-B.Goode, Holder-T.Masthay.

Arizona Cardinals at 12:11

1-10-ARZ 34	(12:11) I Stephens	s-Howling right end to	ΔR7 35 for 1	vard (A Hawk)

2-9-ARZ 35 (11:33) (Shotgun) J.Skelton pass short left to L.Stephens-Howling pushed ob at ARZ 49 for 14 yards (D.House).

Ρ1

R2

R3

R4

P5

Р3

1-10-ARZ 49 (11:16) L.Stephens-Howling right end to GB 46 for 5 yards (C.Hayward).

2-5-GB 46 (10:38) (Shotgun) J.Skelton pass incomplete short middle to R.Housler.

3-5-GB 46 (10:33) (Shotgun) J.Skelton pass incomplete short left to L.Fitzgerald.

4-5-GB 46 (10:27) D.Zastudil punts 30 yards to GB 16, Center-M.Leach, fair catch by R.Cobb.

Green Bay Packers at 10:20

	1-10-GB 16	(10:20) (Shotgun) A	A.Green left guard to GB	19 for 3 yards (O.Schofield).
--	------------	---------------------	--------------------------	-------------------------------

2-7-GB 19 (9:54) (No Huddle, Shotgun) A.Rodgers pass short middle to Ja.Jones to GB 28 for 9 yards (J.Fleming). P1

1-10-GB 28 (9:23) (No Huddle, Shotgun) A.Rodgers right guard to ARZ 47 for 25 yards (P.Peterson).

1-10-ARZ 47 (8:41) (No Huddle, Shotgun) A.Rodgers pass short middle to J.Finley to ARZ 41 for 6 yards (K.Rhodes).

2-4-ARZ 41 (8:07) (No Huddle, Shotgun) A.Green left end pushed ob at ARZ 20 for 21 yards (K.Rhodes).

(7:45) (No Huddle, Shotgun) A.Rodgers left end to ARZ 18 for 2 yards (D.Washington). 1-10-ARZ 20

(6:26) (No Huddle, Shotgun) A.Rodgers left end to ARZ 8 for 1 yard (S.Acho).

2-8-ARZ 18 (7:10) (No Huddle, Shotgun) A.Rodgers pass incomplete short left to A.Green [V.Holliday].

3-8-ARZ 18 (7:06) (Shotgun) A.Rodgers up the middle to ARZ 9 for 9 yards (K.Rhodes).

2-8-ARZ 8 (5:39) (Shotgun) A.Rodgers pass short left to J.Nelson to ARZ 3 for 5 yards (J.Fleming).

Arizona challenged the pass completion ruling, and the play was REVERSED.

(Shotgun) A.Rodgers pass incomplete short left to J.Nelson.

3-8-ARZ 8 (5:39) (Shotgun) PENALTY on GB-J. Finley, False Start, 5 yards, enforced at ARZ 8 - No Play.

3-13-ARZ 13 (5:36) (Shotgun) A.Rodgers pass short middle to R.Cobb for 13 yards, TOUCHDOWN.

M.Crosby extra point is GOOD, Center-B.Goode, Holder-T.Masthay.

PENALTY on ARZ-P.Peterson, Defensive Offside, 5 yards, enforced between downs.

ARZ 0 GB 7, 11 plays, 84 yards, 4:49 drive, 9:29 elapsed

M.Crosby kicks 67 yards from GB 40 to ARZ -7. W.Powell, Touchback.

Arizona Cardinals at 5:31

1-9-ARZ 9

1-10-ARZ 20	(5:31) L.Stephens-Howling right end to ARZ 24 for 4 yards (B.Jones).	
2-6-ARZ 24	(4:52) (Shotgun) L.Stephens-Howling left tackle to ARZ 29 for 5 yards (B.Jones).	
3-1-ARZ 29	(4:13) L.Stephens-Howling right tackle to ARZ 30 for 1 yard (J.McMillian, B.Jones).	R2
<u>1-10-ARZ 30</u>	(3:31) J.Skelton pass incomplete short middle to L.Stephens-Howling.	

2-10-ARZ 30 (3:26) L.Stephens-Howling up the middle to ARZ 33 for 3 yards (B.Jones; C.Wilson).

Timeout #1 by ARZ at 02:41.

3-7-ARZ 33 (2:41) (Shotgun) PENALTY on ARZ-R.Ohrnberger, False Start, 5 yards, enforced at ARZ 33 - No Play.

3-12-ARZ 28 (2:41) (Shotgun) J.Skelton pass short right to L.Fitzgerald to ARZ 40 for 12 yards (M.Burnett).

1-10-ARZ 40 (1:59) L.Stephens-Howling left end to ARZ 42 for 2 yards (A.Hawk, R.Pickett).

2-8-ARZ 42 (1:19) (Shotgun) J.Skelton pass incomplete short right to E.Doucet.

3-8-ARZ 42 (1:15) (Shotgun) J.Skelton pass incomplete deep left to L.Fitzgerald.

4-8-ARZ 42 (1:10) D.Zastudil punts 41 yards to GB 17, Center-M.Leach, out of bounds.

Green Bay Packers at 1:02

1-10-GB 17 (1:02) (Shotgun) A.Rodgers pass incomplete short left to Ja.Jones.

2-10-GB 17 (:59) (No Huddle, Shotgun) A.Rodgers pass short left to Ja.Jones pushed ob at GB 34 for 17 yards (J.Fleming).

1-10-GB 34 (:33) (No Huddle, Shotgun) A.Green up the middle to GB 40 for 6 yards (A.Wilson; D.Washington).

END OF QUARTER		Time	F	irst D	owns		Effici	encies
	Score	Poss	R	P	\mathbf{X}	T	3 Down	4 Down
Arizona Cardinals	0	7:54	1	2	0	3	2/5	0/0
Green Bay Packers	7	7:06	3	3	0	6	2/3	0/0

P6

Play By Play Second Quarter 11/4/2012

Green Bay Packers continued.

2-4-GB 40 (15:00) (Shotgun) A.Rodgers pass short right intended for R.Cobb INTERCEPTED by W.Gay at GB 49. W.Gay pushed ob at GB 43 for 6 yards

(D.Driver).

The Replay Assistant challenged the runner was down by contact ruling, and the play was Upheld.

Arizona Cardinals at 14:53

1-10-GB 43 (14:53) J.Skelton pass deep middle to A.Roberts to GB 3 for 40 yards (C.Hayward).

1-3-GB 3 (14:13) L.Stephens-Howling left tackle to GB 1 for 2 yards (C.Hayward; M.Jennings).

2-1-GB 1 (13:32) N.Potter reported in as eligible. L.Stephens-Howling right end for 1 yard, TOUCHDOWN.

J.Feely extra point is GOOD, Center-M.Leach, Holder-D.Zastudil.

ARZ 7 GB 7, 3 plays, 43 yards, 1:27 drive, 1:34 elapsed

J.Feely kicks 67 yards from ARZ 35 to GB -2. R.Cobb, Touchback.

Green Bay Packers at 13:26

1-10-GB 20	(13:26) (Shotgun) R.Cobb right end to GB 31 for 11 yards (C.Campbell).	R7

R8

R9

R10

P11

P13

P14

P15

P16

1-10-GB 31 (12:45) J.Starks left end to GB 34 for 3 yards (P.Lenon; D.Dockett).

2-7-GB 34 (12:09) R.Cobb right end to GB 46 for 12 yards (C.Campbell).

<u>1-10-GB 46</u> (11:25) J.Starks right end pushed ob at ARZ 45 for 9 yards (D.Washington).

2-1-ARZ 45 (10:53) J.Starks right end to ARZ 42 for 3 yards (C.Campbell).

1-10-ARZ 42 (10:18) J.Starks right end to ARZ 38 for 4 yards (D.Carter, P.Peterson).

2-6-ARZ 38 (9:37) A.Rodgers pass incomplete short left to R.Cobb.

3-6-ARZ 38 (9:32) (Shotgun) A.Rodgers pass incomplete deep middle to R.Cobb.

PENALTY on ARZ-S.Acho, Defensive Offside, 5 yards, enforced at ARZ 38 - No Play.

Timeout #1 by GB at 09:27.

3-1-ARZ 33 (9:27) A.Green up the middle to ARZ 31 for 2 yards (K.Rhodes).

1-10-ARZ 31 (8:45) (Shotgun) A.Rodgers pass incomplete short right to T.Crabtree.

2-10-ARZ 31 (8:42) A.Rodgers pass incomplete short left to D.Driver.

Timeout #2 by GB at 08:37.

3-10-ARZ 31 (8:37) (Shotgun) A.Rodgers pass short middle to D.Driver to ARZ 21 for 10 yards (S.Acho).

1-10-ARZ 21 (7:50) (No Huddle, Shotgun) A.Rodgers pass deep right to R.Cobb for 21 yards, TOUCHDOWN.

M.Crosby extra point is GOOD, Center-B.Goode, Holder-T.Masthay.

ARZ 7 GB 14, 12 plays, 80 yards, 1 penalty, 5:42 drive, 7:16 elapsed

M.Crosby kicks 64 yards from GB 35 to ARZ 1. W.Powell to ARZ 22 for 21 yards (J.McMillian).

Arizona Cardinals at 7:44, (1st play from scrimmage 7:37)

1-10-ARZ 22 (7:37) W.Powell up the middle to ARZ 25 for 3 yards (R.Pickett; E.Walden)

2-7-ARZ 25 (6:56) J.Skelton pass incomplete deep middle to A.Roberts.

3-7-ARZ 25 (6:51) (Shotgun) J.Skelton pass incomplete short left to E.Doucet [C.Matthews].

4-7-ARZ 25 (6:51) (Punt formation) PENALTY on ARZ-D.Zastudil, Delay of Game, 5 yards, enforced at ARZ 25 - No Play.

4-12-ARZ 20 (6:45) D.Zastudil punts 63 yards to GB 17, Center-M.Leach. R.Cobb to GB 25 for 8 yards (J.Bethel).

Green Bay Packers at 6:33

1-10-GB 25 (6:33) J.Starks left guard to GB 30 for 5 yards (P.Lenon). FUMBLES (P.Lenon), touched at GB 34, recovered by GB-A.Rodgers at C

A.Rodgers to GB 32 for no gain (O.Schofield). 2-3-GB 32 (5:43) A.Rodgers pass short left to A.Green to

(5:43) A.Rodgers pass short left to A.Green to GB 38 for 6 yards (C.Campbell).

1-10-GB 38 (5:04) A.Green right end to GB 40 for 2 yards (D.Williams).

2-8-GB 40 (4:19) A.Green right guard to GB 45 for 5 yards (O.Schofield, D.Washington).

3-3-GB 45 (3:39) (Shotgun) A.Rodgers pass short left to Ja.Jones pushed ob at ARZ 48 for 7 yards (J.Fleming).

 $\underline{\text{1-10-ARZ 48}} \hspace{1cm} \text{(3:12) A.Rodgers pass short left to A.Green to ARZ 29 for 19 yards (A.Wilson)}.$

1-10-ARZ 29 (2:27) A.Rodgers pass short right to J.Boykin to ARZ 28 for 1 yard (P.Peterson).

Two-Minute Warning

2-9-ARZ 28 (2:00) (Shotgun) A.Rodgers pass deep left to Ja.Jones for 28 yards, TOUCHDOWN.

M.Crosby extra point is GOOD, Center-B.Goode, Holder-T.Masthay.

ARZ 7 GB 21, 8 plays, 75 yards, 4:39 drive, 13:06 elapsed

M.Crosby kicks 71 yards from GB 35 to ARZ -6. W.Powell, Touchback.

_	C P P L					
	4-20-ARZ 40	(:29) D.Zastudil punts 45 yards to GB 15, Center-M.Leach, fair catch by R.Cobb.				
	3-20-ARZ 40	(:33) (Shotgun) J.Skelton pass incomplete short middle to E.Doucet.				
	2-20-ARZ 40	(:37) (Shotgun) J.Skelton pass incomplete deep right to E.Doucet (M.Jennings).				
		Timeout #2 by ARZ at 00:37.				
	<u>1-10-50</u>	(:44) (No Huddle, Shotgun) J.Skelton sacked at ARZ 40 for -10 yards (M.Daniels).				
	2-4-ARZ 41	(1:07) (Shotgun) J.Skelton pass short right to M.Floyd to 50 for 9 yards (D.House, M.Burnett).	P7			
	<u>1-10-ARZ 35</u>	(1:14) (No Huddle, Shotgun) L.Stephens-Howling up the middle pushed ob at ARZ 41 for 6 yards (M.Burnett).				
	2-1-ARZ 29	(1:36) (No Huddle, Shotgun) J.Skelton pass short left to L.Fitzgerald to ARZ 35 for 6 yards (C.Hayward).	P6			
	1-10-ARZ 20	(1:54) (Shotgun) J.Skelton pass short right to L.Fitzgerald to ARZ 29 for 9 yards (J.McMillian, C.Hayward).				

Green Bay Packers at 0:23

1-10-GB 15 (:23) A.Rodgers kneels to GB 14 for -1 yards.

END OF QUARTER		Time	First Downs				Efficiencies	
	Score	Poss	R	P	\mathbf{X}	T	3 Down	4 Down
Arizona Cardinals	7	4:09	1	3	0	4	0/2	0/0
Green Bay Packers	21	10:51	4	6	0	10	3/3	0/0

Play By Play Third Quarter 11/4/2012

GB elects to Receive, and ARZ elects to defend the North goal.

J.Feely kicks 61 yards from ARZ 35 to GB 4. R.Cobb pushed ob at GB 48 for 44 yards (M.Adams).

Green Bay Packers at 15:00, (1st play from scrimmage 14:51)

1-10-GB 48	(14:51)	(Shotgun) A	A Green right	guard to ARZ	48 for 4 v	ards (O.Schofield).

2-6-ARZ 48 (14:22) (No Huddle, Shotgun) A.Rodgers pass incomplete deep middle to J.Finley. ARZ-O.Schofield was injured during the play.

3-6-ARZ 48 (14:14) (Shotgun) PENALTY on ARZ-Q. Groves, Neutral Zone Infraction, 5 yards, enforced at ARZ 48 - No Play.

3-1-ARZ 43 (14:14) (Shotgun) A.Rodgers pass incomplete short right to Ja.Jones (P.Peterson).

4-1-ARZ 43 (14:11) T.Masthay punts 43 yards to end zone, Center-B.Goode, Touchback.

Arizona Cardinals at 14:03

1-10-ARZ 20 (14:03) J.Skelton pass short right intended for R.Housler INTERCEPTED by E.Walden (C.Hayward) at ARZ 19. E.Walden to ARZ 17 for 2 yards (R.Housler).

Green Bay Packers at 13:57

1-10-ARZ 17 (13:57) (Shotgun) A.Green left end to ARZ 15 for 2 yards (C.Campbell; D.Dockett).

2-8-ARZ 15 (13:25) (Shotgun) A.Rodgers pass incomplete short right to A.Green.

3-8-ARZ 15 (13:20) (Shotgun) A.Rodgers pass incomplete short left to Ja.Jones.

4-8-ARZ 15 (13:16) M.Crosby 33 yard field goal is GOOD, Center-B.Goode, Holder-T.Masthay.

ARZ 7 GB 24, 4 plays, 2 yards, 0:45 drive, 1:48 elapsed

M.Crosby kicks 69 yards from GB 35 to ARZ -4. W.Powell to ARZ 27 for 31 yards (M.Jennings, T.Manning).

Arizona Cardinals at 13:12, (1st play from scrimmage 13:05)

1-10-ARZ 27	13:05) L.Stephens-Howling right tackle to ARZ 30 for 3 yards (C.Wilson)).

2-7-ARZ 30 (12:31) J.Skelton pass incomplete deep left to L.Fitzgerald.

3-7-ARZ 30 (12:25) (Shotgun) J.Skelton pass incomplete short right to R.Housler.

4-7-ARZ 30 (12:20) D.Zastudil punts 20 yards to 50, Center-M.Leach, out of bounds.

Green Bay Packers at 12:14

1-10-50	(12:14) A.Green right guard to ARZ 48 for 2 yards (D.Washington, Q.Groves).

2-8-ARZ 48 (11:43) (No Huddle, Shotgun) A.Rodgers pass incomplete short right to R.Cobb.

3-8-ARZ 48 (11:36) (No Huddle, Shotgun) A.Rodgers pass incomplete short middle [Q.Groves].

4-8-ARZ 48 (11:26) T.Masthay punts 35 yards to ARZ 13, Center-B.Goode. P.Peterson MUFFS catch, and recovers at ARZ 13. P.Peterson to ARZ 13 for no

P8

P9

P10

P11

gain (D.House).

Arizona Cardinals at 11:16

1-10-ARZ 13	(11:16) (Shotgun) J.Skelton pass short middle t	to M.Floyd to ARZ 30 for 17	yards (M.Burnett).
-------------	---	-----------------------------	--------------------

1-10-ARZ 30 (10:41) (Shotgun) J.Skelton pass incomplete deep left [E.Walden].

2-10-ARZ 30 (10:33) (Shotgun) J.Skelton pass incomplete short left to R.Housler (J.McMillian).

3-10-ARZ 30 (10:29) (Shotgun) J.Skelton pass short right to R.Housler to ARZ 41 for 11 yards (C.Hayward) [E.Walden].

1-10-ARZ 41 (9:54) J.Skelton pass deep middle to A.Roberts to GB 36 for 23 yards (M.Burnett).

1-10-GB 36 (9:13) J.Skelton pass incomplete short middle to J.King (D.Moses).

2-10-GB 36 (9:09) (Shotgun) L.Stephens-Howling up the middle to GB 31 for 5 yards (C.Wilson).

Green Bay challenged the runner was down by contact ruling, and the play was Upheld. (Timeout #1.) (8:30) (Shotgun) J.Skelton pass short middle to L.Fitzgerald for 31 yards, TOUCHDOWN.

J.Feely extra point is GOOD, Center-M.Leach, Holder-D.Zastudil.

ARZ 14 GB 24, 8 plays, 87 yards, 2:55 drive, 6:39 elapsed

J.Feely kicks 66 yards from ARZ 35 to GB -1. R.Cobb to GB 21 for 22 yards (A.Smith).

Green Bay Packers at 8:21, (1st play from scrimmage 8:14)

1-10-GB 21	(8:14) A.Rodgers pass short right to J.Boykin to GB 27 for 6 yards (P.Peterson)	١.

2-4-GB 27 (7:36) J.Starks right end to GB 30 for 3 yards (C.Campbell).

3-1-GB 30 (6:57) A.Green up the middle to GB 30 for no gain (D.Williams).

4-1-GB 30 (6:09) T.Masthay punts 46 yards to ARZ 24, Center-B.Goode, fair catch by P.Peterson.

Arizona Cardinals at 6:01

3-5-GB 31

1-10-ARZ 24	(6:01) L.Stephens-Howling right end pushed ob at ARZ 35 for 11 yards (A.Hawk).	R12

 $\underline{\text{1-10-ARZ 35}} \hspace{1cm} \text{(5:27) (Shotgun) J.Skelton pass incomplete short left to L.Stephens-Howling.} \\$

2-10-ARZ 35 (5:23) J.Skelton pass short left to R.Housler to ARZ 45 for 10 yards (B.Jones, D.Moses).

1-10-ARZ 45 (4:45) L.Stephens-Howling left tackle to 50 for 5 yards (B.Jones).

Arizona Cardinals vs Green Bay Packers at Lambeau Field

ſ		ARZ 17 GB 24, 11 plays, 74 yards, 5:11 drive, 14:10 elapsed	
	4-1-GB 2	(:53) J.Feely 20 yard field goal is GOOD, Center-M.Leach, Holder-D.Zastudil.	
	3-1-GB 2	(1:36) L.Stephens-Howling right guard to GB 2 for no gain (M.Daniels, A.Hawk).	
	2-10-GB 11	(2:20) (Shotgun) J.Skelton pass short right to L.Fitzgerald to GB 2 for 9 yards (T.Williams).	
	<u>1-10-GB 11</u>	(2:24) (Shotgun) J.Skelton pass incomplete short middle to M.Floyd.	
		Timeout #1 by ARZ at 02:24.	
	2-7-GB 25	(3:07) J.Skelton pass short left to A.Roberts to GB 11 for 14 yards (M.Burnett, J.McMillian).	P15
	<u>1-10-GB 28</u>	(3:49) J.Skelton pass short right to A.Sherman to GB 25 for 3 yards (J.McMillian).	
	2-5-50	(4:11) J.Skelton pass short left to R.Housler ran ob at GB 28 for 22 yards (B.Jones).	P14

P17

J.Feely kicks 67 yards from ARZ 35 to GB -2. R.Cobb to GB 22 for 24 yards (J.Bethel).

Green Bay Packers at 0:50, (1st play from scrimmage 0:46)

1-10-GB 22 (:46) A.Green left guard to GB 28 for 6 yards (P.Lenon, A.Wilson).

 $\hbox{2-4-GB 28} \hspace{1.5cm} \textbf{(:07) (Shotgun) A.Rodgers pass deep middle to T.Crabtree for 72 yards, TOUCHDOWN.} \\$

M.Crosby extra point is GOOD, Center-B.Goode, Holder-T.Masthay.

ARZ 17 GB 31, 2 plays, 78 yards, 0:50 drive, 15:00 elapsed										
END OF QUARTER		Time	F	irst D	owns		Effici	encies		
	Score	Poss	R	P	\mathbf{X}	T	3 Down	4 Down		
Arizona Cardinals	17	9:10	1	7	0	8	2/4	0/0		
Green Bay Packers	31	5:50	0	1	0	1	0/4	0/0		

Fourth Quarter **Play By Play** 11/4/2012

Arizona Cardinals continued.

M.Crosby kicks 74 yards from GB 35 to ARZ -9. W.Powell, Touchback.

Arizona	Cardina	le of 15	.00
Arizona	Cardina	เรลเเว	:111

1-10-ARZ 20	15:00) L.Stephens-Howling left end to ARZ 19 for -1 yards (B.Jones, D.Moses)).

- 2-11-ARZ 19 (14:21) (Shotgun) J.Skelton pass incomplete short right to L.Fitzgerald.
- 3-11-ARZ 19 (14:15) (Shotgun) J.Skelton pass short middle to R.Housler to ARZ 28 for 9 yards (M.Jennings).
- 4-2-ARZ 28 (13:40) D.Zastudil punts 41 yards to GB 31, Center-M.Leach, downed by ARZ-J.Bethel.

Green Bay Packers at 13:29

1-10-GB 31	(13.20)	J.Starks left end to	GR 36 for 5	varde (D Dockett)
1-10-GD 31	(15:29)	J.Starks left end to	GD 30 101 3	varus (D.Dockett).

- 2-5-GB 36 (12:46) J.Starks left end to GB 40 for 4 yards (P.Lenon, D.Washington).
- 3-1-GB 40 (12:05) J.Starks right end to GB 40 for no gain (D.Williams).
- 4-1-GB 40 (11:18) T.Masthay punts 46 yards to ARZ 14, Center-B.Goode. P.Peterson to ARZ 25 for 11 yards (S.Richardson).

Arizona Cardinals at 11:06

- 1-10-ARZ 25 (11:06) (Shotgun) J.Skelton pass incomplete deep right to M.Floyd (D.House) [D.Moses].
- 2-10-ARZ 25 (11:01) (Shotgun) J.Skelton pass short right to M.Floyd to ARZ 33 for 8 yards (D.House).
- 3-2-ARZ 33 (10:22) (Shotgun) J.Skelton pass short right to L.Stephens-Howling to ARZ 27 for -6 yards (E.Walden).
- 4-8-ARZ 27 (9:50) D.Zastudil punts 65 yards to GB 8, Center-M.Leach. R.Cobb to GB 18 for 10 yards (S.Bradley).

Green Bay Packers at 9:34

1-10-GB 18	(9:34) J.Starks right end pushed ob at GB 32 for 14 yards (D.Williams).	R18
------------	---	-----

- (8:49) J.Starks right tackle to GB 35 for 3 yards (P.Lenon, A.Wilson). 1-10-GB 32
- 2-7-GB 35 (8:04) J.Starks left end to GB 34 for -1 yards (P.Lenon).
- 3-8-GB 34 (7:22) (Shotgun) PENALTY on ARZ-Q. Groves, Neutral Zone Infraction, 5 yards, enforced at GB 34 - No Play.
- 3-3-GB 39 (6:59) (Shotgun) A.Rodgers pass short left to R.Cobb to GB 42 for 3 yards (K.Rhodes).

P19

- 1-10-GB 42 (6:29) A.Rodgers pass incomplete deep right to R.Cobb (M.Adams).
- 2-10-GB 42 (6:23) J.Starks right end to GB 43 for 1 yard (C.Campbell).
- 3-9-GB 43 (5:38) (Shotgun) R.Cobb left end to GB 49 for 6 yards (Q.Groves, D.Dockett).
- 4-3-GB 49 (4:45) T.Masthay punts 41 yards to ARZ 10, Center-B.Goode. P.Peterson to ARZ 18 for 8 yards (B.Goode).

Arizona Cardinals at 4:34

- 1-10-ARZ 18 (4:34) (Shotgun) J.Skelton pass short middle to L.Fitzgerald to ARZ 25 for 7 yards (M.Jennings; T.Williams).
 - PENALTY on ARZ-R.Ohrnberger, Personal Foul, 12 yards, enforced at ARZ 25.
- 2-15-ARZ 13 (4:24) (Shotgun) J.Skelton pass short middle to M.Floyd to ARZ 22 for 9 yards (D.House).
- 3-6-ARZ 22 (3:58) (Shotgun) J.Skelton pass incomplete short left to A.Roberts.
- 4-6-ARZ 22 (3:53) (Shotgun) J.Skelton pass deep right to M.Floyd to GB 41 for 37 yards (D.House).
- (3:19) (Shotgun) J.Skelton pass short left to A.Roberts to GB 27 for 14 yards (C.Hayward). FUMBLES (C.Hayward), ball out of bounds at GB 32.

P16

X20

- 1-10-GB 41
- 2-1-GB 32 (3:08) (No Huddle, Shotgun) J.Skelton pass incomplete short middle to L.Fitzgerald.
- 3-1-GB 32 (3:03) (No Huddle, Shotgun) L.Stephens-Howling up the middle to GB 34 for -2 yards (M.Neal).
- 4-3-GB 34 (2:24) (Shotgun) J.Skelton pass incomplete short middle to A.Roberts (C.Hayward). Yard marker changed due to change of possession.

Green Bay Packers at 2:20

- 1-10-GB 35 (2:20) J.Starks right end to GB 34 for -1 yards (Q.Groves).
 - PENALTY on ARZ-Q.Groves, Horse Collar Tackle, 15 yards, enforced at GB 34.

1-10-GB 49 (2:14) J.Starks left tackle to ARZ 48 for 3 yards (A.Wilson).

Timeout #2 by ARZ at 02:09.

- 2-7-ARZ 48 (2:09) J.Starks left end to ARZ 46 for 2 yards (D.Dockett).
 - Timeout #3 by ARZ at 02:04.
- 3-5-ARZ 46 (2:04) (Shotgun) A.Rodgers pass incomplete deep right to R.Cobb.

Two-Minute Warning

4-5-ARZ 46 (2:00) T.Masthay punts 36 yards to ARZ 10, Center-B.Goode. P.Peterson MUFFS catch, RECOVERED by GB-J.Bush at ARZ 2.

The Replay Assistant challenged the kick touched ruling, and the play was Upheld.

Green Bay Packers at 1:50

- 1-2-ARZ 2 (1:50) A.Rodgers kneels to ARZ 3 for -1 yards.
- 2-3-ARZ 3 (1:10) A.Rodgers kneels to ARZ 4 for -1 yards.

Arizona Cardinals vs Green Bay Packers at Lambeau Field

3-4-ARZ 4 (:36) A.Rodgers kneels to ARZ 5 for -1 yards.

END OF QUARTER		Time	First Downs				Efficiencies		
	Score	Poss	R P		\mathbf{X}	T	3 Down	4 Down	
Arizona Cardinals	17	5:17	0	1	0	1	0/4	1/2	
Green Bay Packers	31	9:43	1	1	1	3	1/5	0/0	

Miscellaneous Statistics Report

Arizona Cardinals vs Green Bay Packers 11/4/2012 at Lambeau Field

Ten Longest Plays for Arizona Cardinals

Yards	Qtr	Play Start	Play Description
40	2	1-10-GB 43	(14:53) J.Skelton pass deep middle to A.Roberts to GB 3 for 40 yards (C.Hayward).
37	4	4-6-ARZ 22	(3:53) (Shotgun) J.Skelton pass deep right to M.Floyd to GB 41 for 37 yards (D.House).
31	3	3-5-GB 31	(8:30) (Shotgun) J.Skelton pass short middle to L.Fitzgerald for 31 yards, TOUCHDOWN.
23	3	1-10-ARZ 41	(9:54) J.Skelton pass deep middle to A.Roberts to GB 36 for 23 yards (M.Burnett).
22	3	2-5-50	(4:11) J.Skelton pass short left to R.Housler ran ob at GB 28 for 22 yards (B.Jones).
17	3	1-10-ARZ 13	(11:16) (Shotgun) J.Skelton pass short middle to M.Floyd to ARZ 30 for 17 yards (M.Burnett).
14	1	2-9-ARZ 35	(11:33) (Shotgun) J.Skelton pass short left to L.Stephens-Howling pushed ob at ARZ 49 for 14 yards (D.House).
14	3	2-7-GB 25	(3:07) J.Skelton pass short left to A.Roberts to GB 11 for 14 yards (M.Burnett, J.McMillian).
12	1	3-12-ARZ 28	(2:41) (Shotgun) J.Skelton pass short right to L.Fitzgerald to ARZ 40 for 12 yards (M.Burnett).
11	3	3-10-ARZ 30	(10:29) (Shotgun) J.Skelton pass short right to R.Housler to ARZ 41 for 11 yards (C.Hayward) [E.Walden].

Ten Longest Plays for Green Bay Packers

Yards	Qtr	Play Start	Play Description
72	3	2-4-GB 28	(:07) (Shotgun) A.Rodgers pass deep middle to T.Crabtree for 72 yards, TOUCHDOWN.
28	2	2-9-ARZ 28	(2:00) (Shotgun) A.Rodgers pass deep left to Ja.Jones for 28 yards, TOUCHDOWN.
25	1	1-10-GB 28	(9:23) (No Huddle, Shotgun) A.Rodgers right guard to ARZ 47 for 25 yards (P.Peterson).
21	1	2-4-ARZ 41	(8:07) (No Huddle, Shotgun) A.Green left end pushed ob at ARZ 20 for 21 yards (K.Rhodes).
21	2	1-10-ARZ 21	(7:50) (No Huddle, Shotgun) A.Rodgers pass deep right to R.Cobb for 21 yards, TOUCHDOWN.
19	2	1-10-ARZ 48	(3:12) A.Rodgers pass short left to A.Green to ARZ 29 for 19 yards (A.Wilson).
17	1	2-10-GB 17	(:59) (No Huddle, Shotgun) A.Rodgers pass short left to Ja.Jones pushed ob at GB 34 for 17 yards (J.Fleming).
14	4	1-10-GB 18	(9:34) J.Starks right end pushed ob at GB 32 for 14 yards (D.Williams).
14	4	1-10-GB 35	(2:20) J.Starks right end to GB 34 for -1 yards (Q.Groves).
13	1	3-13-ARZ 13	(5:36) (Shotgun) A.Rodgers pass short middle to R.Cobb for 13 yards, TOUCHDOWN.

Touchdown Sco	ring Information	Offense	Defense	Special Teams
VISITOR	Arizona Cardinals	2	0	0
HOME	Green Bay Packers	4	0	0

Player Scoring Information

Club	Player	TD	Rush TD	Rec K	O TD	Punt In	t TD	Fum TD	Misc TD	FG	ХP	2Pt Rush	2Pt Rec	Sfty	Points
ARZ	L.Stephens-Howling	0	1	0	0	0	0	0	0	0	0	0	0	0	6
ARZ	L.Fitzgerald	0	0	1	0	0	0	0	0	0	0	0	0	0	6
ARZ	J.Feely	0	0	0	0	0	0	0	0	1	2	0	0	0	5
GB	R.Cobb	0	0	2	0	0	0	0	0	0	0	0	0	0	12
GB	M.Crosby	0	0	0	0	0	0	0	0	1	4	0	0	0	7
GB	Ja.Jones	0	0	1	0	0	0	0	0	0	0	0	0	0	6
GB	T.Crabtree	0	0	1	0	0	0	0	0	0	0	0	0	0	6

Possession Detail	First H	alf	Second	Half	Game		
	Visitor	Home	Visitor	Home	Visitor	Home	
Largest Lead	0	14	0	17	0	17	
Drives Leading	0	3	0	9	0	12	
Time of Possession Leading	0:00	6:11	0:00	15:33	0:00	21:44	
Largest Deficit	-14	0	-17	0	-17	0	
Drives Trailing	4	0	7	0	11	0	
Time of Possession Trailing	8:38	0:00	14:27	0:00	23:05	0:00	
Times Score Tied Up		1		0		1	
Lead Changes		2		0		2	

Playtime Percentage

Percent of playtime per player on offense, defense and special teams

Percent of playtime per player on offense, defense and special teams Arizona Cardinals Green Bay Packers											
	Offense		Defense Special		Teams		Offense		Defense	Special Teams	
D Colledge	G	66 100%		3	9%	J Sitton	G	71 100%		6	18%
R Ohrnberger	G	66 100%		3	9%	T Lang	G	71 100%		6	18%
B Massie	Т	66 100%		3	9%	M Newhouse	Т	71 100%		6	18%
L Sendlein	С	66 100%				J Saturday	С	71 100%			
J Skelton	QB	66 100%				A Rodgers	QB	71 100%			
L Fitzgerald	WR	64 97%				J Jones	WR	71 100%			
A Roberts	WR	55 83%				R Cobb	WR	57 80%		12	36%
L Stephens-Howling	RB	51 77%				E Dietrich-Smith	G	50 70%		6	18%
R Housler	TE	49 74%				A Green	RB	41 58%			
N Potter	Т	49 74%				J Finley	TE	35 49%			
M Floyd	WR	39 59%				T Crabtree	TE	32 45%		5	15%
J King	TE	27 41%		3	9%	D Driver	WR	24 34%			
A Sherman	FB	21 32%		14	42%	J Boykin	WR	23 32%		15	45%
E Doucet	WR	19 29%		10	30%	J Starks	RB	23 32%			
D Batiste	T	18 27%		3	9%	B Bulaga	Т	21 30%		2	6%
W Powell	RB	3 5%		6	18%	R Taylor	TE	20 28%		30	91%
J Dray	TE	1 2%		6	18%	D Williams	TE	16 23%		6	18%
P Peterson	CB		71 100%	12	36%	J Nelson	WR	13 18%			
D Washington	LB		71 100%	10	30%	E Walden	LB		66 100%	3	9%
K Rhodes	FS		71 100%	6	18%	M Burnett	FS		66 100%	3	9%
P Lenon	LB		71 100%	6	18%	B Jones	LB		66 100%		
A Wilson	SS		71 100%	6	18%	T Williams	СВ		64 97%		
W Gay	CB		71 100%			C Hayward	СВ		62 94%	8	24%
S Acho	LB		67 94%	22	67%	M Jennings	SS		57 86%	17	52%
C Campbell	DE		61 86%	9	27%	D House	СВ		44 67%	14	42%
D Dockett	DT		61 86%	6	18%	D Moses	LB		43 65%	23	70%
Q Groves	LB		37 52%	24	73%	B Raji	NT		42 64%	3	9%
J Fleming	CB		32 45%	6	18%	A Hawk	LB		38 58%	3	9%
O Schofield	LB		32 45%	4	12%	J McMillian	FS		37 56%	13	39%
D Williams	NT		21 30%			C Matthews	LB		35 53%		
M Adams	CB		15 21%	18	55%	R Pickett	DT		30 45%		
D Carter	NT		12 17%	17	52%	M Neal	DE		25 38%	3	9%
V Holliday	DE		12 17%	2	9%	M Daniels	DE		20 30%	7	21%
N Eason	DT		3 4%	3	9% 9%	C Wilson	DE		19 29%	9	27%
Z Nash	LB		2 3%	3	9% 73%	J Lattimore	LB		8 12%	24	73%
J Bethel	FS LB			24 24	73% 73%	J Bush	СВ		4 6%	23	70%
S Bradley J Sanders	FS			24	73%	R Francois	LB			27	82%
R Walker	LB			24	73%	S Richardson	SS			21	64%
R Johnson	SS			24	73%	T Manning	LB			12	36%
D Zastudil	ээ Р			2 4 11	33%	T Masthay	Р			12	36%
M Leach	LS			11	33%	M Crosby	K			12	36%
A Smith	RB			8	24%	B Goode	LS			12	36%
J Feely	K			7		J White	RB			10	30%
P McQuistan	T			3		D Barclay	G			10	30%
r incquistan	•			3	270	/	-			-•	



67 Don Barclay, G/T, Rookie, West Virginia

2012 Season: One of four non-drafted rookie free agents to make the club's opening-day roster in 2012. Has appeared in each game on special teams after making the team on the strength of a preseason that saw him display versatility at both the guard and tackle positions.

▶vs. San Francisco 49ers (9/9): Made his NFL debut, appearing on special teams as a member of the kickoff return unit.

▶vs. Chicago Bears (9/13): Played in the game on special teams, appearing on both the kickoff return unit and as part of the placement protection... Had a role in the game's most memorable play, a fake FG attempt late in the second quarter...On the play, he pulled from the left side of the line of scrimmage, serving as a lead blocker for TE Tom Crabtree who was on the receiving end of a shovel pass from P Tim Masthay...Led Crabtree through the hole before helping C/G Evan Dietrich-Smith drive S Chris Conte well away from the play and allowing Crabtree a clear path to the end zone for a 27-yard TD that put Green Bay ahead 10-0.

►at Seattle Seahawks (9/24) - vs. Arizona Cardinals (11/4): Played in each game on special teams.

32 Cedric Benson, RB, 8th Year, Texas

2012 Season: Veteran runner who had become a focal point in the team's offense before suffering a foot injury in the first half at Indianapolis in Week 5 that will sideline him for a significant period of time...Placed on injured reserve - designated for return, Oct. 10...Was initially signed Aug. 12 and emerged from training camp as the lead back in the Green Bay offense, having carried 71 times for 248 yards (3.5 avg.) and a TD and also caught 14 passes for 97 yards (6.9 avg.) through four-plus games.

▶vs. San Francisco 49ers (9/9): Made his Packers debut, getting the start on offense and finishing the game with 18 yards on nine carries (2.0 avg.)

▶vs. Chicago Bears (9/13): Had a productive day against his original team, carrying 20 times for 81 yards (4.1 avg.) and adding four receptions for 35 yards (8.8 avg.)...Became the first Packers RB to exceed the 20-carry mark in a game since Brandon Jackson (22) did so at New England on Dec. 19, 2010.

► at Seattle Seahawks (9/24): Carried 17 times for 45 yards (2.6 avg.) and a TD...Scored the offense's lone TD, his first as a Packer, on a 1-yard plunge in the fourth quarter...Also caught four passes for 19 yards (4.8 avg.).

▶vs. New Orleans Saints (9/30): Provided an excellent balance for what was an especially productive day on offense, carrying 18 times for a season-high 84 yards (4.7 avg.)...Also made four catches out of the backfield for 22 yards (5.5 avg.).

▶at Indianapolis Colts (10/7): Started the game at RB but suffered an injury early in the second quarter when his foot got caught under LB Moise Fokou on a tackle following a 3-yard carry...Did not return following the injury, but carried seven times for 20 yards (2.9 avg.) and caught two passes for 21 yards (10.5 avg.) prior to going down...Accounted for 30 of 56 yards on the Packers' first scoring drive late in the first quarter, one that culminated with a 2-yard TD plunge by FB John Kuhn.

11 Jarrett Boykin, WR, Rookie, Virginia Tech

2012 Season: Non-drafted rookie free agent who earned a contract offer after first appearing as a tryout player at the team's rookie orientation camp May 11-13...One of four non-drafted rookies to make the team's opening-day roster after leading the team with 13 catches for 166 yards (12.8 avg.) and a TD in the preseason...Initially a healthy scratch for each of the first five games of the regular season, but has been active in Weeks 6-9 and played in all four games on both offense and special teams...For the season, has three catches for 16 yards (5.3 avg.)

▶vs. San Francisco 49ers (9/9): Listed as a gameday inactive for his first professional game.

▶vs. Chicago Bears (9/13) - at Indianapolis Colts (10/7): Inactive.

▶at Houston Texans (10/14): Made his NFL debut, appearing both on offense and special teams, but did not record any statistics.

▶at St. Louis Rams (10/21): Was again active for the game...Saw five plays on offense and nine on special teams, but did not record any statistics.

▶vs. Jacksonville Jaguars (10/28): Appeared on both offense and special teams, seeing extended action from scrimmage with both WR Greg Jennings (groin) and WR Jordy Nelson (hamstring) sidelined by injuries... Appeared on 22 offensive plays and saw his first career reception come on a 9-yard play in the second quarter.

▶vs. Arizona Cardinals (11/4): Played on both offense and special teams... Nelson returned to the starting lineup but exited in the first quarter with an ankle injury and did not return...Again saw increased playing time and finished with a season-high two catches for 7 yards (3.5 avg.).

75 Bryan Bulaga, T, 3rd Year, Iowa

2012 Season: Young veteran and entrenched starter at RT who opened each of the first nine games at RT...Suffered a hip injury in the first half of the team's Week 9 contest vs. Arizona and was sidelined for the remainder of the game...Upon further evaluation, the injury was deemed seasonending and he was placed on injured reserve, Nov. 12.

▶vs. San Francisco 49ers (9/9): Started at RT against the talented 49ers front seven and was part of a line that allowed QB Aaron Rodgers time to complete 30-of-44 attempts for 303 yards and two TDs, while being sacked three times during the game.

▶vs. Chicago Bears (9/13): Started at RT and appeared on all 68 offensive plays, also appearing on special teams...Had a hand in the game's most memorable play, a 27-yard TD pass from P Tim Masthay to TE Tom Crabtree on a fake field goal attempt in the second quarter...On the play, blocked out on the wing against WR Eric Weems, helping to create the large lane used by Crabtree on his way to the end zone.

▶at Seattle Seahawks (9/24): Overcame what was a challenging first half for the offense as part of a line that helped produce three scoring drives and did not yield a sack in the second half.

▶vs. New Orleans Saints (9/30): Turned in a solid bounce-back performance as part of an offensive line that helped produce 421 yards of total offense, 30 first downs and four TD drives during the game...Protection unit was particularly proficient, allowing Rodgers to complete 31-of-41 passes for 319 yards and four TD passes, while pitching a shutout in the sack department

▶at Indianapolis Colts (10/7): Started at RT on what was an uneven day for the offense...Helped produce three TD drives and 179 yards of offense before halftime, staking the team to a 21-3 lead.

▶at Houston Texans (10/14): Part of an OL that turned in an outstanding all-around performance against what was the NFL's No. 3-ranked yardage defense entering the game...Helped the offense produce 427 yards, including 338 passing yards and a franchise-record-tying six TD passes from Rodgers...Rodgers became only the fourth QB in NFL history to post 330 yards, six TDs and no INTs and was sacked only twice by a noted Texans pass rush.

▶at St. Louis Rams (10/21): Spent much of the game matched against standout Rams DE Chris Long, who he limited to just one assisted tackle and no sacks according to the game statistics...Helped clear the way for an offense that rolled up 402 total yards on 66 plays, allowing Rodgers to complete 30-of-37 attempts for 342 yards and three TDs with no INTs.

▶vs. Jacksonville Jaguars (10/28): Started at RT...Part of the OL that allowed Rodgers to complete 22-of-35 attempts for 186 yards and two TDs, the second of which moved him past QB Bart Starr for the second-most TD passes (153) in franchise history.

▶vs. Arizona Cardinals (11/4): Started at RT...Suffered a hip injury on a second-quarter 12-yard carry by WR Randall Cobb, who'd lined up in the backfield on the play...Did not return to the game.

42 Morgan Burnett, S, 3rd Year, Georgia Tech

2012 Season: Third-year defender on the back end who has started every game and ranks No. 2 on the team with 73 tackles (44 solo), a sack, a forced fumble and a fumble recovery to go with nine passes defensed.

▶vs. San Francisco 49ers (9/9): Started at FS and finished with six tackles (two solo).

▶vs. Chicago Bears (9/13): Posted six tackles (four solo) for the second

consecutive week, also adding his first two passes defensed of the young season...Part of a secondary that collected four INTs and helped limit Chicago to just 74 net passing yards during the game.

- ▶at Seattle Seahawks (9/24): Finished with four assisted tackles.
- ▶vs. New Orleans Saints (9/30): Finished as the team's leading tackler with 13 stops (six solo) and a pass defensed during the game...Made a key tackle for loss on a short pass from QB Drew Brees to RB Mark Ingram on a first-down play from the Green Bay 1-yard line in the third quarter... The subsequent two plays were incomplete passes and New Orleans was forced to attempt a FG on fourth down.
- ▶at Indianapolis Colts (10/7): Led the defense with 11 tackles (10 solo) and added a pass defensed.
- ►at Houston Texans (10/14): Finished with eight tackles (one solo) as part of a defense that held Houston to 321 total yards and 17 points, well below their per game averages of 371.8 and 29.8 entering Week 6..
- ►at St. Louis Rams (10/21): Started and appeared on all 60 defensive plays, finishing with seven tackles (six solo) and a pass defensed.
- ▶vs. Jacksonville Jaguars (10/28): Inherited an increased responsibility with veteran S Charles Woodson sidelined with a collarbone injury...Started at SS instead of his customary FS position...Had one of the most complete performances of his young career, finishing with 11 tackles (nine solo), a sack, both a forced and recovered fumble and three passes defensed during the game...Notched the second sack of his career when he came free on a blitz early in the third quarter and dropped QB Blaine Gabbert for a 16-yard loss, also forcing a fumble that Gabbert recovered on his way to the ground...Earlier in the game, recovered the defense's first fumble of the season when he pounced on a loose ball that LB Brad Jones punched free from RB Rashad Jennings.
- ►vs. Arizona Cardinals (11/4): Led the secondary with seven tackles (six solo) and a pass defensed.

24 Jarrett Bush, CB, 7th Year, Utah State

- **2012 Season:** Veteran special teams ace whose streak of 81 consecutive games played ranks second on the roster behind K Mason Crosby's 96... Has played in all 16 games for four straight seasons (2008-11)...A member of each of the core special teams units, he is the club's leading tackler in the third phase, having posted eight stops thus far...Has also made seven tackles (six solo) on defense.
- ▶vs. San Francisco 49ers (9/9): Started at CB and finished with five tackles (four solo), also recording a tackle on in kickoff coverage on special teams. ▶vs. Chicago Bears (9/13): Returned to his role on special teams, where he tallied another tackle on the kickoff team...Also helped limit WR Devin Hester to just two punt returns for 8 yards (4.0 avg.), as a member of the coverage unit that landed three kicks inside the 20-yard line.
- ▶at Seattle Seahawks (9/24): Appeared in the game, mostly on special teams, finishing with one coverage tackle...Also downed a second-quarter punt by P Tim Masthay at Seattle's 1-yard line.
- ▶vs. New Orleans Saints (9/30): Played on special teams and was credited with a tackle in kickoff coverage...Helped contain dangerous returner RB Darren Sproles to just one punt return for 4 yards and three kickoff returns for 91 yards (30.3 avg.).
- ▶at Indianapolis Colts (10/7): Played on special teams, recording a tackle in punt coverage where he helped limit the Colts to just two returns for 13 yards (6.5 avg.) on seven punts, four of them secured inside the Indianapolis 20-vard line.
- ▶at Houston Texans (10/14): Appeared both on special teams and 20 plays on defense following an injury to CB Sam Shields...Finished with two solo tackles on defense...Also downed a Masthay punt at the Houston 3-yard line in the first quarter.
- ▶at St. Louis Rams (10/21): Played exclusively on special teams where he recorded a tackle on the kickoff coverage unit...Also played a role in the Packers' recovery of a surprise onside kick in the first quarter...On the play, wiped out CB Trumaine Johnson in the air after he'd leapt to receive the ball, teaming with S M.D. Jennings to jar it loose and allow LB Jamari Lattimore to come up with it for Green Bay...Possession resulted in a 47-yard FG by K Mason Crosby.
- ▶vs. Jacksonville Jaguars (10/28): Finished with a team-high two special

teams tackles, adding both stops as a member of the kickoff coverage team.

▶vs. Arizona Cardinals (11/4): Keyed a special teams coverage effort that helped the Packers win the field-position battle by 263 yards during the game (579-316) and limited talented return man CB Patrick Peterson to just four punt returns for 19 yards (4.8 avg.)...Was the first man down on a punt near the end of the fourth quarter, recovering the football after Peterson had muffed the catch...Made the recovery at the Arizona 2-yard line, but the Packers, already holding a 31-17 advantage, kneeled on the ball to run out the remaining clock and end the game.

18 Randall Cobb, WR, 2nd Year, Kentucky

- **2012 Season:** Dynamic young target who has evolved into a greater role in the offense in his second season...Has been used as both a runner and receiver early in 2012, having already set new career highs with his now team-leading 45 catches for 500 yards (11.1 avg.) and six TDs in addition to six carries for 96 yards (16.0 avg.)...Also serves as the team's primary returner in the kicking game, with 19 punt returns for 211 yards (11.1 avg.) and a TD, and 20 kickoff returns for 556 yards (27.8 avg.)...Scored on a 75-yard punt return vs. San Francisco in the season opener, becoming the first player in NFL history to score on a kick return (punt or kickoff) in Week 1 each of his first two seasons in the league...Punt return average ranks seventh in the NFL and his kickoff return average is tied for ninth.
- ▶vs. San Francisco 49ers (9/9): Opened the season with a bang for the second consecutive year with a leading performance on both offense and special teams...Followed his NFL-record 108-yard kickoff return for a TD in last season's opener vs. New Orleans with a fourth-quarter punt return that he took 75 yards for a TD, his third return in just his 17th career regularseason game...Is now tied for second in team history for career kick return TDs (Travis Williams, six), having taken two punts and one kickoff back for scores...According to the Elias Sports Bureau, he became the first player in NFL history to score on a kick return (punt or kickoff) in Week 1 each of his first two seasons in the league. On the play, eluded defenders to the outside and then raced up the right sideline past P Andy Lee on his way to the end zone...Offensively, posted a new career high with his nine catches for 77 yards.
- ▶vs. Chicago Bears (9/13): Finished with one catch for 20 yards to go with one carry for 28 yards, the longest rush of his career...Also had a 16-yard punt return.
- ►at Seattle Seahawks (9/24): Made one catch for a loss of 1 yard and carried once for 20 yards, his second 20-plus-yard rush in as many weeks...Was limited in the return game, having his three punt returns go for just 12 yards (4.0 avg.) and his only returnable kickoff netting 23 yards.
- ▶vs. New Orleans Saints (9/30): Finished second on offense with both his seven catches and 66 yards (9.4 avg.), seeing extended action in the second half after WR Greg Jennings left the game with a groin injury.
- ▶at Indianapolis Colts (10/7): Again saw increased action with Jennings sidelined due to injury and finished with four catches for a team-leading and career-high 82 yards (20.5 avg.) and a TD, his first receiving score of the season...Scored on a 31-yard play in the second quarter that extended the Green Bay lead to 21-3 (following PAT), after running a slant in front of CB Jerraud Powers out of the right slot, catching a bullet from Rodgers and cruising untouched into the end zone...Also had four punt returns for 19 yards (4.8 avg.) and three kickoff returns for 95 yards (31.7 avg.), including a season-long 35 yarder.
- ▶at Houston Texans (10/14): Posted a 211-yard all-purpose performance, highlighted by a career-high 102 receiving yards on seven catches (14.6 avg.), the first time he'd eclipsed the century mark from scrimmage in his career...Made some of his catches on second-reaction plays, when he adjusted his route and worked his way back into QB Aaron Rodgers' field of vision to make plays downfield...Had three catches for 46 yards on the methodical 16-play, 80-yard TD drive that opened the second half and put the Packers ahead 28-10...Also had three punt returns for 23 yards (7.7 avg.) and three kickoff returns for 86 yards (28.7 avg.), including a season-long 46-yarder late in the third quarter that ignited another TD drive.
- ►at St. Louis Rams (10/21): Followed up his career-high yardage output with another outstanding effort at St. Louis, catching eight passes for 89 yards

(11.1 avg.) and scoring two TDs, the first multi-TD receiving outing of his career...First TD was a 5-yard catch in the back of the end zone that finished an impressive 12-play, 80-yard drive, spanning 6:56 to open the second half...Later converted two first downs with 11- and 8-yard catches on a fourth-quarter drive, capping the series with a 39-yard TD catch from Rodgers...TD came on a defensive-offsides free play where he sprinted into the QB's field of vision and hauled in the pass in the end zone for the longest scoring reception of his career...Had his first carry since Week 3, a 19-yard carry off of left tackle in the first quarter...Also returned one punt for 15 yards and one kickoff for 23 yards.

▶vs.Jacksonville Jaguars (10/28): Finished with five catches for 28 yards (5.6 avg.) and his fourth TD of the season...TD came from 5 yards out when he mirrored a rolling Rodgers along the back line of the end zone, opening the Packers' scoring on their second drive of the game in the first quarter... Also had two kickoff returns for 57 yards (28.5 avg).

▶vs. Arizona Cardinals (11/4): Turned in another electrifying performance as he continues to help propel the offense in the face of injuries to key contributors...Started as the No. 3 WR with Nelson returning to the lineup, and finished with three catches for 37 yards (12.3 avg.) and two TDs, his second multi-TD outing in three weeks and third consecutive game with a score...First TD opened the game's scoring on the offense's second drive of the first quarter...With the team facing third-and-13 from the Arizona 13-yard line, he caught a screen off a quick slant from the outside, following blocks by WR Donald Driver and TE Jermichael Finley all the way inside the 5-yard line where he spun away from S Adrian Wilson and crashed into the end zone...Two drives later, beat CB William Gay to the outside along the right sideline and hauled in a lofted pass from Rodgers over his shoulder in the end zone for a 21-yard TD that put the Packers back in front 14-7 in the second guarter...Also lined up in the backfield on a handful of plays. carrying the ball three times for 29 yards (9.7 avg.), contributing to a rushing output of 176 yards on 39 carries (4.5 avg.), the most on the ground by the Packers in more than three years (Oct. 25, 2009)...On special teams, returned three kickoffs for 90 yards (30.0 avg.), including a 44-yarder to open the second half and had three punt returns for 46 yards (15.3 avg.), highlighted by a 28-yard return in the first quarter.

83 Tom Crabtree, TE, 3rd Year, Miami (Ohio)

2012 Season: Reserve tight end used mostly for his ability as a blocker, has appeared in eight of nine games with three starts...Suffered a shoulder injury in the preseason that was aggravated in Week 2 and forced him to miss the first game of his career at Seattle in Week 3...For the season, has six receptions and has already set new career highs with both 183 receiving yards (30.5 avg.) and three TDs.

- ▶vs. San Francisco 49ers (9/9): Appeared in the game on special teams and on offense, but did not record any statistics.
- ▶vs. Chicago Bears (9/13): Had the leading role in the game's most memorable play, a 27-yard TD off of a shovel pass on a fake field goal late in the second quarter...On the play, lined up at his normal position on the left end of the line of scrimmage...At the snap, turned to the inside of the formation to collect the pass from P Tim Masthay, before cutting up the field through the right side of the line behind a series of blocks from C/G Evan Dietrich-Smith, G/T Don Barclay and T Bryan Bulaga and racing untouched into the end zone...The play converted a fourth-and-26 from the 27-yard line and marked the second regular-season TD reception of his career.
- ►at Seattle Seahawks (9/24): Was limited during the practice week with a lingering shoulder injury and was listed as a gameday inactive for the first time in his career, breaking a streak of 39 consecutive games played dating back to the 2010 season opener.
- ▶vs. New Orleans Saints (9/30): Returned to action and got the start as part of a two-tight end set...Finished with one catch for 16 yards.
- ▶at Indianapolis Colts (10/7): Started as part of a three-TE set and finished with one catch for 6 yards.
- ▶at Houston Texans (10/14): Made another impactful scoring play in primetime, this time a career-long 48-yard reception resulting in a TD that put the Packers ahead 35-17 in the fourth quarter...On the play, a third-and-1, ran through an attempted jam by S Glover Quin, while the Texans rushed seven defenders at QB Aaron Rodgers...Turned to see Rodgers throw a

perfect strike as he was being hit, and caught the ball at the 32-yard line, running untouched the rest of the way for the score...Also made a key 14-yard reception on a shovel pass in the first quarter, running over S Troy Nolan and fighting his way to the Houston 6-yard line to set up a TD pass from Rodgers to WR James Jones on the following play.

- ►at St. Louis Rams (10/21): Appeared on 29 offensive plays, but did not record any statistics.
- ▶vs. Jacksonville Jaguars (10/28): Played on offense but did not record any statistics.

▶vs. Arizona Cardinals (11/4): Once again took advantage of an opportunity to make arguably the game's most impactful play...Was on the receiving end of a 72-yard TD pass from Rodgers to extend the Packers' lead to 31-17 on the final play of the third quarter, thwarting what was beginning to look like an Arizona comeback...On the play, lined up in the backfield in front of Rodgers who took the snap from the shotgun...Emerged through the line as if he was lead blocking for RB Alex Green, freezing LB Paris Lenon, who he then passed on a seam route, entering into a secondary void of defenders...Caught a perfect throw from Rodgers at the 43-yard line and outran the rest of the defense to the end zone for what was a career-long 72-yard catch, the longest pass play by the Packers through nine games of the 2012 season...Play marked the longest TD reception by a Green Bay TE since Paul Coffman's 78-yard catch at Miami on Oct. 28, 1979, and combining his 48-yard TD at Houston, he became the first Packers TE since the AFL-NFL merger in 1970 to have two catches of 45-plus yards in the same season.

2 Mason Crosby, K, 6th Year, Colorado

2012 Season: Veteran specialist who has gone 10-for-15 on FG attempts and converted each of his 27 PAT tries...Has also already boomed 26 touchbacks, which is tied for 8th most in the NFL.

- ▶vs. San Francisco 49ers (9/9): Did not attempt a FG, but did make both of his PAT tries and boomed three touchbacks on his four kickoffs.
- ▶vs. Chicago Bears (9/13): Converted each of his first three FG attempts on the young season, boasting makes of 48, 35 and 54 yards during the game...The 54-yarder came early in the fourth quarter and marked the longest FG by a Packer in Lambeau Field history, besting the previous record of 53 yards...Also had a hand in the game's most memorable play, a fake FG late in the second quarter that resulted in a 27-yard TD pass from P Tim Masthay to TE Tom Crabtree...On the fake, released out to the left side of the field mocking a potential pass pattern...Drew CB Charles Tillman away from the shovel pass inside to Crabtree, thus creating one less defender in the pursuit of the ball...Also hit three of his five kickoffs for touchbacks and was successful on all three PAT attempts.
- ►at Seattle Seahawks (9/24): Converted both of his FG tries during the game, htiting from both 29 and 40 yards in the third quarter to pull the Packers to within a point at 7-6 after being shut out in the first half...Also kicked two of his four kickoffs for touchbacks.
- ▶vs. New Orleans Saints (9/30): Did not attempt a FG, but was good on all four of his PATs...Was efficient in the kickoff game, helping to limit explosive return man Darren Sproles to just 91 yards on three returns (30.3 avg.), also hitting two touchbacks.
- ▶at Indianapolis Colts (10/7): Had his most challenging day as a professional, missing both FG attempts on the afternoon, including a 51-yarder he pulled wide left that would have tied the score 30-30 with :03 remaining in regulation...First miss was a 52-yarder he pushed wide to the right late in the third quarter...Did have a productive day on kickoffs, hitting five touchbacks without allowing a return.
- ▶at Houston Texans (10/14): Did not officially attempt a FG (had a make negated by a defensive penalty), but was successful on each of his six PAT tries and also hit four touchbacks on kickoffs.
- ▶at St. Louis Rams (10/21): Tied his season high with three successful FG tries, converting from 47, 23 and 48 yards out...Marked his 19th career game with three or more FGs...Missed a 58-yard try before halfitme that would have tied the franchise record kick he made at Minnesota in Week 7 of 2011...Successfully executed a surprise onside kick on the kickoff that followed the Packers' first TD in the first quarter...Bounced a high kick off the turf that was bobbled by CB Trumaine Johnson and eventually recov-

ered by LB Jamari Lattimore at the Rams' 49-yard line...Capped the ensuing possession with a 47-yard field goal...Has now succeeded on four of his last five onside kicks dating back to the 2009 playoffs...Also converted each of his PAT tries and had three touchbacks on traditional kickoffs.

▶vs. Jacksonville Jaguars (10/28): Was 1-for-2 on FG attempts, missing a 32-yard FG off the right upright in the third quarter, his first miss inside of 50 yards in 2012...Later converted from 25 yards late in the fourth quarter to extend the Green Bay lead to 24-15 with less than a minute remaining in the game.

▶vs. Arizona Cardinals (11/4): Missed his first FG attempt, a 44-yarder, wide to the left in the first quarter, but rallied to make a 33-yarder early in the third...Converted all four PAT attempts and hit three touchbacks, contributing to a field position battle that the Packers won by more than 260 yards during the game (579-316).

Streaks & Milestones

- Has 13 FGs of 50 yards or more in his career, and 19 games with three or more FGs.
- Reached 700 points after 89 career games, the second-fastest player to hit the 700-point mark in club history behind only RB Paul Hornung (87 contests).
- In his career, is 141-of-180 (78.3) on FGs, and 283-of-285 on PATs (99.3).

76 Mike Daniels, DE, Rookie, Iowa

2012 Season: Young defender who has appeared as an interior pass rusher in the team's various sub-packages as a rookie...For the season, has appeared in seven games and posted eight tackles (five solo), and two sacks.

▶vs. San Francisco 49ers (9/9): Listed as a gameday inactive for his first NFL game.

- ▶vs. Chicago Bears (9/13): Made his NFL debut against the division-rival Bears, appearing on 14 plays and finishing with one solo tackle that was also his first career sack...Play came in the fourth quarter when he fought off a block from veteran C Roberto Garza and wrapped up QB Jay Cutler as he stepped forward in the pocket for a 1-yard loss.
- ►at Seattle Seahawks (9/24): Appeared in the game on defense, but did not record any statistics.
- ▶vs. New Orleans Saints (9/30): Appeared on both defense and special teams, recording an assisted tackle on defense.
- ▶at Indianapolis Colts (10/7): Returned to the inactive list following the activation of DE Mike Neal from reserve/suspended.
- ▶at Houston Texans (10/14): Was once again active with starting NT B.J. Raji sidelined by an ankle injury...Appeared on 20 plays and posted a careerhigh three tackles (two solo).
- ▶at St. Louis Rams (10/21): Saw 17 defensive snaps but did not record any statistics.
- ▶vs. Jacksonville Jaguars (10/28): Played 12 defensive snaps, most of which came after fellow rookie DE Jerel Worthy left the game with a concussion. ▶vs. Arizona Cardinals (11/4): Part of the rotation up front with Worthy inactive for the game due to the effects of his concussion...Appeared on 20 plays and finished with three tackles (two solo) and his second sack of the season...Sack came late in the second quarter when he executed a twist with LB Clay Matthews, looping around the outside of the protection and closing quickly on QB John Skelton, dropping him for a 10-yard loss to help stall a two-minute drive before halftime.

62 Evan Dietrich-Smith, C/G, 3rd Year, Idaho State

2012 Season: The primary reserve at each of the three interior OL positions, he has appeared in every game, mostly on special teams, but also as a reserve on offense...Saw his most extended scrimmage action in Week 9 vs. Arizona as the first man off the bench when RT Bryan Bulaga suffered an injury and did not return.

▶vs. San Francisco 49ers (9/9): Appeared in the game exclusively on special teams

▶vs. Chicago Bears (9/13): Participated on special teams, playing an integral role in the game's most memorable play, a 27-yard TD pass on a fake field goal attempt late in the second quarter...As part of the protection unit on

the play, blocked out on S Chris Conte, driving the DB away from the line of scrimmage and helping to create the wide lane used by TE Tom Crabtree as he raced into the end zone to give the Packers a 10-0 lead (following PAT).

►at Seattle Seahawks (9/24) - at Indianapolis Colts (10/7): Played on special teams

►at Houston Texans (10/14): Played on special teams and also saw his first scrimmage action of the season, entering the game as an extra lineman for four plays on offense.

►at St. Louis Rams (10/21): Appeared in the game on special teams as a member of the placement protection units.

▶vs. Jacksonville Jaguars (10/28): Played on special teams and also saw four plays as an extra blocker on offense, including a 6-yard gain by RB Alex Green to convert a third-and-1 in the third quarter.

▶vs. Arizona Cardinals (11/4): Saw his extensive action on offense to this point in the season, coming in as the top reserve of front after RT Bryan Bulaga suffered a hip injury early in the second quarter and did not return... Substituted at LG with regular starter T.J. Lang kicking out to RT in place of Bulaga...Helped keep the offense on track to the tune of 384 yards and five scoring drives (four TDs, one FG), including 176 rushing yards, the most by the team since Oct. 25, 2009 (at Cleveland).

80 Donald Driver, WR, 14th Year, Alcorn State

2012 Season: All-time leading receiver in franchise history, has played in each game and made seven catches for 65 yards (9.3 avg.) and two TDs. ►vs. San Francisco 49ers (9/9): Appeared in the game on offense, but did not record any statistics.

▶vs. Chicago Bears (9/13): Played in the game on offense and caught a 26-yard TD from QB Aaron Rodgers in the fourth quarter that extended the Green Bay lead to 23-3...The scoring play was his lone reception of the game and marked the 60th receiving TD of his career.

►at Seattle Seahawks (9/24): Appeared in the game on offense, but did not record any statistics.

▶vs. New Orleans Saints (9/30): Finished with one catch for 3 yards.

▶at Indianapolis Colts (10/7): Game marked his 197th in a Green Bay uniform, moving him past QB Bart Starr for No. 2 all-time in team history behind QB Brett Favre (255)...Made one catch for 14 yards, a key play that came with :25 remaining in the fourth quarter...The catched moved the Packers to the Indianapolis 33-yard line for a 51-yard FG attempt to tie the game near the end of regulation.

►at Houston Texans (10/14): Appeared in the game but did not record any statistics.

▶at St. Louis Rams (10/21): Finished with one catch for two yards.

▶vs. Jacksonville Jaguars (10/28): Saw extended action in his 200th career game with both WR Greg Jennings (groin) and WR Jordy Nelson (hamstring) sidelined with injuries...Finished with two catches for 10 yards (5.0 avg.), including a 4-yard TD in the fourth quarter that gave the Packers a two-possession, 21-12 lead...Scoring play marked the 62nd overall TD of his career, tying him with RB Paul Hornung for fifth all-time for the most overall TDs in franchise history...Also joined Favre as just the second player in club annals to reach the 200-games played mark, also becoming just the 22nd WR in NFL history to accomplish the feat.

▶vs. Arizona Cardinals (11/4): Finished with one catch for 10 yards...The reception gave him an even 5,000 career receiving yards at Lambeau Field, the only player in franchise history to achieve that feat at the stadium...Also made a block on CB William Gay to help spring WR Randall Cobb's 13-yard TD catch on a quick screen play in the first quarter.

Streaks & Milestones

- Sits atop the franchise record book for the most receptions (742) and the most receiving yards (10,125) in team history. Also ranks No. 1 in franchise history for the most 1,000-yard seasons with seven, highlighted by six straight from 2004-09, also a team record.
- Has caught 50-plus passes in a season a franchise-record nine times in his career (2002-10), topping WRs James Lofton and Sterling Sharpe (seven each).
- Ranks No. 2 in team history for most games played with 201, trailing only QB Brett Favre (255).
- With 61 career TD receptions, ranks No. 3 in franchise annals behind only

Don Hutson (99) and Sharpe (65).

- Has played in all 16 games in eight of his 13 seasons in the NFL.
- Is tied for fourth in club history with 22 career 100-yard receiving games.
- Reached 50 catches for nine consecutive seasons (2002-10) a team record – and had over 1,000 yards receiving in six straight seasons (2004-09).
- Ranks first in receptions (363) and yards (5,000) at Lambeau Field.
- Ranks No. 2 all-time in team history for total yards from scrimmage (10,342; 217 rush, 10,125 rec.), trailing only RB Ahman Green (11,048; 8,322 rush, 2,726 rec.).

88 Jermichael Finley, TE, 5th Year, Texas

2012 Season: Athletic tight end who has played in all nine games with eight starts and ranks fourth on the team with 29 catches for 271 yards (9.3 avg.) and a TD.

▶vs. San Francisco 49ers (9/9): Started at TE and finished with seven catches for 47 yards (6.7 avg.) and a TD...Capped 10-play, 80-yard drive to score the team's first TD of the young season, catching a 1-yard slant between two defenders in the end zone in the second quarter.

▶vs. Chicago Bears (9/13): Collected four catches for 26 yards (6.5 avg.).

▶at Seattle Seahawks (9/24): Finished with four catches for a team-high 60 yards (15.0 avg.)...Two of his catches converted key third downs on a pair of second-half scoring drives, including his game-long 31-yarder that continued a march toward the offense's first FG in the third quarter.

▶vs. New Orleans Saints (9/30): Was particularly productive with his limited opportunities, finishing with 54 yards on four catches (13.5 avg.), seeing each of his receptions move the chains for first downs.

▶at Indianapolis Colts (10/7): Finished with three catches for 11 yards (3.7 average)...Suffered a shoulder injury diving for a deep throw near the side-line in the third guarter and did not return.

▶at Houston Texans (10/14): Missed much of the practice week rehabilitating the injured shoulder but returned in time to play in the game...Saw more monitored reps and finished with two catches for 12 yards (6.0 avg.).

▶at St. Louis Rams (10/21): Started and finished with two catches for 31 yards (15.5 avg.), making a pair of catches on a 2-minute drive late in the first half that helped set up a 58-yard FG attempt by K Mason Crosby.

▶vs. Jacksonville Jaguars (10/28): Started and finished with two catches for 24 yards (12.0 avg.)...Had his game-long 20-yard catch in the first quarter, a play that gave the Packers first-and-goal from the Jacksonville 5-yard line...The offense would score the game's first TD on a pass from QB Aaron Rodgers to WR Randall Cobb on the following play.

▶vs. Arizona Cardinals (11/4): Started at TE and posted one catch for 7 yards... Made a good block on LB Paris Lenon to help spring WR Randall Cobb's 13-yard TD on a WR screen that opened the game's scoring in the first quarter.

49 Robert Francois, LB, 3rd Year, Boston College

2012 Season: Versatile backup linebacker and special teams performer, has played in all eight games as a core player on special teams and ranks second on the team with seven coverage tackles.

▶vs. San Francisco 49ers (9/9): Appeared in the game on special teams and was credited with a tackle on the punt coverage team.

▶vs. Chicago Bears (9/13): Appeared in the game on special teams and recorded a tackle on the punt team when he wrapped up and carried the dangerous WR Devin Hester out of bounds on a fourth-quarter punt return that went for only 1 yard.

►at Seattle Seahawks (9/24): Played in the game on special teams and was credited with one coverage tackle.

▶vs. New Orleans Saints (9/30): Appeared in the game on special teams, but did not record any statistics.

▶at Indianapolis Colts (10/7): Helped lead the coverage units, notching a tackle on the punt team as part of a unit that limited Indianapolis to just two returns for 13 yards (6.5 avg.) on seven kicks.

►at Houston Texans (10/14): Led the way on the coverage units with two jarring tackles as a member of the kickoff team, twice dropping returner Keshawn Martin inside the Houston 20-yard line.

▶at St. Louis Rams (10/21): Played on special teams but did not record any

statistics.

▶vs. Jacksonville Jaguars (10/28): Performed well in his usual role on special teams, recording a tackle on kickoff coverage...Was also part of the punt return/rush unit that blocked P Bryan Anger's second-quarter attempt allowing LB Dezman Moses to recover the ball in the end zone...Rushed off the left edge, teaming with LB Jamari Lattimore to occupy blockers, freeing up CB Davon House to streak into the backfield...Marked the Packers' first punt block since the 2003 season and the first they'd returned for a TD since 1990.

►vs. Arizona Cardinals (11/4): Played on special teams, but did not record any statistics.

61 Brett Goode, LS, 5th Year, Arkansas

2012 Season: Reliable long snapper who has performed the job for the past four-plus seasons, having appeared in all 73 regular-season games and six playoff contests since joining the club.

►vs. San Francisco 49ers (9/9): Snapped for each of Masthay's six punts, four of which were down inside the 20-yard line.

▶vs. Chicago Bears (9/13): Snapped for all three of Crosby's successful FG attempts, including his 54-yarder in the fourth quarter that set a new team record for a FG by a Packers kicker at Lambeau Field...Also centered the game's highlight play, a fake field goal attempt in the second quarter that resulted in a 27-yard TD pass from Masthay to TE Tom Crabtree...On the play, snapped the ball to the holder Masthay and then threw a cut-block that wiped out DE Israel Idonije, allowing a clear path for Crabtree to take the shovel pass from Masthay and dart up the field for the score.

►at Seattle Seahawks (9/24): Centered both of Crosby's successful thirdquarter FGs and all six of Masthay's punts, three of which were downed inside the 20-yard line.

▶vs. New Orleans Saints (9/30): Snapped for all four PATs and both punts during the game...Was on the front end of a successfully executed trick play for the second time in three weeks when his direct snap to FB John Kuhn on a second-quarter fake punt on a fourth-and-1 resulted in a 5-yard gain that extended an eventual TD drive.

▶at Indianapolis Colts (10/7): Delievered snaps for each of Crosby's unsuccessful second-half FG tries and also all seven of Masthay's punts.

▶at Houston Texans (10/14): Snapped for each of Crosby's six PAT tries in addition to Masthay's five punt attempts (one blocked).

▶at St. Louis Rams (10/21): Centered all four of Crosby's FG attempts, three of which he converted to mark a new season high...Also snapped for Masthay's three punts, and was part of a coverage team that forced all three to be fair caught, two of them inside the 20-yard line.

▶vs. Jacksonville Jaguars (10/28): Snapped for each of Masthay's five punts and also both of Crosby's FG attempts...Also delivered a shotgun snap to Masthay after the FG unit audibled out of the traditional FG formation... Masthay attempted a deep pass that fell incomplete.

▶vs. Arizona Cardinals (11/4): Delivered snaps for each of Masthay's six punts, three of which were downed inside the 20-yard line, and also both of Crosby's two FG attempts and all four PATs...Also recorded his first coverage tackle of the season when he brought down explosive return man CB Patrick Peterson following an 8-yard punt return in the fourth quarter.

20 Alex Green, RB, 2nd Year, Hawaii

2012 Season: Young runner who has come back from the knee injury that prematurely ended his rookie season in 2011 and assumed lead RB duties following a significant foot injury to Cedric Benson...For the season, has carried 87 times for a team-leading 272 yards (3.1 avg.) and made 11 catches for 90 yards (8.2 avg.).

▶vs. San Francisco 49ers (9/9): Dressed for the game, but did not play.

▶vs. Chicago Bears (9/13): Made his season debut, his first regular-season action since Week 7 of 2011, and carried twice for 2 yards (1.0 avg.).

▶at Seattle Seahawks (9/24): Dressed for the game, but did not play.

►vs. New Orleans Saints (9/30): Played on special teams, but did not record any statistics.

▶at Indianapolis Colts (10/7): Saw extended action after Benson suffered a foot injury in the second quarter...Finished with career highs in carries (10) and yards (63), and ripped off his career-long 41-yard run to set up a go-

ahead TD late in the fourth quarter...On the play, took a handoff from QB Aaron Rodgers on the first play of the drive...Followed a lead block from TE Ryan Taylor through the hole off LG and then put a move on S Tom Zbikowski in the open field before cutting back to the right past S Antoine Bethea and racing up the sideline where he was pushed out of bounds at the Indianapolis 8-yard line...Set up a TD pass from Rodgers to James Jones on the next play that gave Green Bay a 27-22 lead with 4:34 remaining...Marked the longest run by a Packer since RB Ryan Grant's 80-yarder vs. Oakland on Dec. 11, 2011.

- ▶at Houston Texans (10/14): Made the first start of his NFL career and acquitted himself very well against a talented Texans defense that entered the game ranked No. 3 in the NFL in yards allowed...Carried 22 times for 65 yards (3.0 avg.), providing the needed balance to offset a Rodgers-led passing game that racked up 338 yards and six TDs during the game... Also added one catch for 8 yards...Made an excellent pick-up of a blitz by LB Bradie James in the fourth quarter on what was a seven-man pressure, allowing Rodgers time to find TE Tom Crabtree for a 48-yard TD pass that extended the Packers lead to 35-17.
- ▶at St. Louis Rams (10/21): Started for the second consecutive week and had a challenging day against St. Louis' active front...Finished with 20 carries for 35 yards (1.8 avg.), often meeting penetrating Rams defenders in the backfield...Did make marked contributions in the passing game where he had a career-high four catches for 29 yards (7.3 avg.).
- ▶vs. Jacksonville Jaguars (10/28): Started at RB and once again had trouble finding consistent running lanes, carrying 22 times for 54 yards (2.5 avg.)...Added four catches for 28 yards (7.0 avg.).
- ▶vs. Arizona Cardinals (11/4): Contributed to a balanced rushing attack that churned out 176 yards on 39 attempts, adding 11 carries of his own for 53 yards (4.8 avg.)...Team rushing total was the most by the Packers since Oct. 25, 2009, at Cleveland and he was among four players to have 25-plus rushing yards, a first for the Packers since Nov. 2, 2003, at Minnesota... Also chipped in two receptions for 25 yards (12.5 avg.), including a season-long 19-yarder.

6 Graham Harrell, QB, 1st Year, Texas Tech

2012 Season: The team's primary backup behind reigning league MVP QB Aaron Rodgers...Has appeared in two games thus far, but has yet to attempt a pass...Made his NFL debut in Week 4 vs. New Orleans when Rodgers was briefly sidelined...Played extensively in all four of the team's exhibition contests, completing 45-of-78 attempts for 484 yards with three TDs and two INTs.

- ▶vs. San Francisco 49ers (9/9): Dressed for the game, but did not play, serving as the No. 2 QB behind Rodgers.
- ▶vs. Chicago Bears (9/13): Dressed, but did not see any action.
- ▶at Seattle Seahawks (9/24): Dressed for the game, but did not play.
- ▶vs. New Orleans Saints (9/30): Made his regular-season NFL debut in the third quarter when Rodgers was forced to leave the game after being poked in the eye...Inherited a first-and-goal at the New Orleans 2-yard line, but on his first snap, got stepped on by C Jeff Saturday while retreating to hand off to RB Cedric Benson...Tried to complete the exchange, but fumbled and surrendered possession to the Saints.
- ▶at Indianapolis Colts (10/7): Did not play.
- ►at Houston Texans (10/14): Came on in relief of Rodgers late in the game with the Packers comfortably ahead 42-24...Handed off seven times and did not attempt a pass.
- ►at St. Louis Rams (10/21) vs. Arizona Cardinals (11/4): Dressed for the game, but did not play.

50 A.J. Hawk, LB, 7th Year, Ohio State

- **2012 Season:** Productive, assignment-sure defender enjoying his seventh season, having played in 103 of a possible 105 regular-season games with 99 starts in his six-plus years...Leads the defense with 75 tackles (56 solo) and also has one sack through nine games.
- ▶vs. San Francisco 49ers (9/9): Led the defense with a team-high 17 tack-les (12 solo)...One of his stops came when he teamed with DB Charles Woodson to stop RB Frank Gore on a third-and-1 at the Green Bay 25-yard line late int he first half to force a FG.

- ▶vs. Chicago Bears (9/13): Finished with five tackles (three solo)...Stuffed a screen pass to RB Matt Forté in the first quarter, beating a block by C Roberto Garza to drop Forté for a 1-yard loss.
- ►at Seattle Seahawks (9/24): Tied for the lead among LBs with eight tackles (all solo), helping to hold Seattle to just 14 first downs and 238 total yards during the game.
- ▶vs. New Orleans Saints (9/30): Started on defense, but was featured in a more limited role with the defense in DB-heavy personnel groupings to match the Saints' spread attack...Finished with five tackles (all solo).
- ▶at Indianapolis Colts (10/7): Appeared on 50 plays, finishing with eight tackles (six solo)...Made a tackle for loss when he shot through the line on the Colts' second drive and dropped RB Vick Ballard for a 2-yard loss... Also thwarted a sneak by QB Andrew Luck on a fourth-and-1 play in the first quarter to force a turnover on downs.
- ▶at Houston Texans (10/14): Made the 100th game of his career an active one, leading the defense with 10 tackles (eight solo) and his first sack of the season...Sack came on the Texans first drive of the second half when he knifed through C and LG and dropped QB Matt Schaub for a 12-yard loss...Also was a critical part of the run defense that limited Pro Bowl RB Arian Foster to just 29 yards on 17 carries, a 1.7-yard average that was a career-low (min. 15 attempts).
- ▶at St. Louis Rams (10/21): Finished with nine tackles (eight solo)...Made a no-gain stop of TE Lance Kendricks after a reception on a two-minute drive before halftime.
- ▶vs. Jacksonville Jaguars (10/28): Posted nine tackles (three solo) as part of a defense that yielded just one TD and held the opponent under 355 total yards (341) for the third consecutive week...Sacrificed himself by crashing hard on a blitz on the Jaguars' opening drive, occupying both the C and RG, allowing LB Brad Jones to sack QB Blaine Gabbert for an 8-yard loss. ▶vs. Arizona Cardinals (11/4): Started and saw time on 36 defensive plays, finishing withe four tackles (three solo).

29 Casey Hayward, CB, Rookie, Vanderbilt

- **2012 Season:** Promising rookie defender who has taken on a starting role in the secondary due to injuries and is also a contributor on special teams...For the season, has made 30 tackles (24 solo), to go with his team-leading four INTs and 12 passes defensed (second on the team)...The four picks are tied for third most in the NFL among all players (most among rookies) and are the most by a Packers rookie since CB Mike McKenzie posted six in 1999...By collecting all four over a consecutive three week stretch, (Weeks 5-7), he became the first Packers rookie since S Tom Flynn in 1984 to record four INTs in a three-game span...Has also added two tackles on special teams.
- ▶vs. San Francisco 49ers (9/9): Made his NFL debut on special teams, recording a tackle in kickoff coverage when he brought down RB Kendall Hunter after a 31-yard return in the fourth quarter.
- ▶vs. Chicago Bears (9/13): Saw extended action on defense as part of the various sub-packages, primarily as the team's fourth CB in the dime personnel grouping...Finished with three tackles (all solo), as part of a defense that helped hold the Bears to just 74 net passing yards during the game.
- ▶at Seattle Seahawks (9/24): Saw playing time on defense as part of the team's DB-heavy subpackages, finishing with one solo tackle and his first career pass defensed...Broke up a pass from QB Russell Wilson to WR Golden Tate on a third-down play that forced a punt in the second quarter... Also recorded a tackle on special teams.
- ▶vs. New Orleans Saints (9/30): Saw extended scrimmage action against the Saints spread attack, finishing with a season-high eight tackles (six solo) and a pass defensed...Broke up a third-down pass from QB Drew Brees intended for WR Marques Colston in the second quarter to force a punt.
- ▶at Indianapolis Colts (10/7): Appeared on 43 plays and finished with two tackles (both solo) and his first career INT...Recorded the INT early in the fourth quarter when he was matched in coverage with veteran WR Reggie Wayne...Mirrored Wayne on an out-and-up route down the sideline and got his head around in time to pick off QB Andrew Luck's throw.
- ▶at Houston Texans (10/14): Saw action on 30 plays and added his second and third INTs of the season in the second half, becoming the first Packers rookie to post a multi-INT game since CB Mike McKenzie during the 1999

season (Jan. 2, 2000)...Finished the game with a team-high four passes defensed...First INT came at the end of an impressive three-play sequence in the fourth, where he defended three consecutive passes from QB Matt Schaub intended for WR Keshawn Martin...The first was an out-and-up that he deflected in the end zone, the second a quick that he also broke up, and the third was his first INT, on a fade to the end zone that he again got his head around in time to spot before tipping it to himself and intercepting it behind the goal line...Made his second INT on the Texans next possession when he was trailing WR DeVier Posey in a deep zone coverage and was able to corral a deflection by S Jerron McMillian and return it 20 yards. ▶at St. Louis Rams (10/21): Made his first career start at RCB in the absence of the injured Sam Shields (shin/ankle)...Finished with five tackles (three solo) and his fourth INT of the season...INT came late in the third quarter when he was matched against WR Chris Givens on a go-route down the left sideline...LBs Clay Matthews and Erik Walden both got pressure off the edge, forcing QB Sam Bradford to rush an underthrown ball that Hayward turned in time to intercept...Possession resulted in a 23-yard FG by K Mason Crosby that extended Green Bay's lead to 20-6 in the fourth quarter...With his fourth INT since the Week 5 game at Indianapolis, he became the first Packers rookie since Flynn in 1984 to have four over a three game span.

▶vs. Jacksonville Jaguars (10/28): Started at RCB and finished with five tackles (four solo) and two passes defensed.

▶vs. Arizona Cardinals (11/4): Started his third consecutive game and finished with six tackles (five solo), two passes defensed and a forced fumble...One of his passes defensed came in the third quarter when he converged with TE Rob Housler on a short pass, deflecting the high into the air where it was eventually intercepted by LB Erik Walden...Forced fumble came in the fourth quarter when he punched the ball loose from WR Andre Roberts following a 14-yard gain, but the ball rolled out of bounds.

31 Davon House, CB, 2nd Year, New Mexico State

2012 Season: Carried the momentum of a strong offseason into the 2012 training camp where he was vying for the No. 2 CB position on defense...Suffered a shoulder injury in the exhibition opener at San Diego (Aug. 9) and was sidelined for the remainder of the preseason...Spent the early portion of the season rehabilitating the injury, but made his season debut at St. Louis in Week 7...Has played in three games with two starts and posted eight tackles (seven solo) and six passes defensed.

▶vs. San Francisco 49ers (9/9): Practiced during the week with a protective harness on his shoulder but was listed as a gameday inactive.

▶vs. Chicago Bears (9/13) - at Houston Texams (10/14): Inactive.

▶at St. Louis Rams (10/21): Made his season debut at St. Louis after fellow CB Sam Shields (shin/ankle) was rendered inactive due to injury...Served as the team's dime CB, appearing on 22 defensive plays and made one tackle and a team-high three passes defensed, the first defensive statistics of his career...Made an impressive play on a fourth-and-2 from the Green Bay 14-yard line in the second quarter...Converged on a slant by WR Brandon Gibson, breaking up the pass to force a turnover on downs and keep the Rams from scoring.

▶vs. Jacksonville Jaguars (10/28): Started his first career game on defense as the team's third CB minus Shields...Appeared on 55 defensive plays and finished with two solo tackles and two passes defensed...Also had a key hand in one of the game's most defining plays when he blocked a second-quarter punt that was recovered by LB Dezman Moses in the end zone for a TD...On the play, crept down toward the line of scrimmage from his jammer position on the perimeter to the left edge of the Packers' rush... Came clean on his rush and made a perfect block of P Bryan Anger's kick, deflecting it backward toward the end zone where a mob of players failed to handle it before Moses secured it on the ground...Marked the Packers first blocked punt since Sept. 29, 2003 (LB Marcus Wilkins) and the first that was returned for a TD since Dec. 2, 1990 (S Tiger Greene).

▶vs. Arizona Cardinals (11/4): Started for the second consecutive week and finished with a career-high five tackles (four solo) and a pass defensed... Broke up a QB John Skelton throw intended for WR Michael Floyd in the fourth quarter, a ball that went through his hands for what would have been an INT.

85 Greg Jennings, WR, 7th Year, Western Michigan

2012 Season: Standout big-play threat who ranks in the top 10 in franchise history in receptions (7th, 401), receiving yards (8th, 6,249) and touchdown catches (t-5th-50)...Suffered a groin injury in the season opener vs. San Francisco and then re-aggravated the injury in Week 4 vs. New Orleans causing him to be shut down for the subsequent five weeks... For the season, has made 12 catches for 78 yards (6.5 avg.) and a TD.

▶vs. San Francisco 49ers (9/9): Finished with five catches for 34 yards (6.8 avg.).

▶vs. Chicago Bears (9/13): Missed the practice week following a groin injury suffered in the fourth quarter of the season opener vs. San Francisco...Was challenged by the short turnaround for the Thursday night game was listed as a gameday inactive.

►at Seattle Seahawks (9/24): Returned to the lineup and got the start, finishing with a team-high six catches for 35 yards (5.8 avg.).

▶vs. New Orleans Saints (9/30): Played in the game in the first half, making one catch, a 9-yard TD that put the Packers ahead 14-7 (following PAT) early in the second quarter...Aggravated his groin injury later in the quarter and did not return for the second half...TD was the 50th of his career, moving him past Lofton and into a tie for No. 5 in team history with Max McGee.

▶at Indianapolis Colts (10/7): Was ruled out of the game early in the week after being shut down by the coaching and training staffs, in an attempt to allow him to fully rehabilitate the nagging groin injury.

▶at Houston Texans (10/14) - vs. Arizona Cardinals (11/4): Inactive. Streaks & Milestones

• His total of 1,265 receiving yards in 2010 was the 12th highest in club history...Is now also tied for fourth in franchise annals with 22 100-yard receiving games.

• Of his 50 career TD catches, 18 have been at least 40 yards in length.

43 M.D. Jennings, S., 2nd Year, Arkansas State

2012 Season: Young defender who has taken on an increased role from scrimmage following an injury to veteran S Charles Woodson (collarbone)...Has appeared in all nine games with three starts and made 23 tackles on (20 solo) and four passes defensed...Has also added six tackles on special teams.

▶vs. San Francisco 49ers (9/9): Appeared in the game on both defense and special teams, but did not record any statistics.

▶vs. Chicago Bears (9/13): Played on special teams, but did not record any statistics.

▶at Seattle Seahawks (9/24): Appeared in the game on both defense and special teams, but did not record any statistics...Was at the center of the controversial play that decided the game in Seattle's favor when he jumped to intercept a ball in the end zone as time expired...Despite what was ultimately determined to be simultaneous possession, an official review determined that the ball changed hands and was in fact wrestled away by WR Golden Tate, giving the Seahawks a 14-12 victory (following PAT).

▶vs. New Orleans Saints (9/30): Appeared in the game on defense and special teams in the first half, but suffered a shoulder injury and did not return... Was credited with two solo tackles on defense before leaving the game.

▶at Indianapolis Colts (10/7): Played on special teams and also briefly on defense...Tallied a tackle in punt coverage, his first special teams stop of the season.

▶at Houston Texans (10/14): Saw action on both defense and special teams, seeing 28 plays on defense and making a career-high eight tackles (all solo)...Made an impressive solo stop in the fourth quarter on a crossing route by Pro Bowl WR Andre Johnson, trailing the receiver across the field and closing on him after only a 2-yard gain...Also added a tackle in kickoff coverage.

▶at St. Louis Rams (10/21): Received his first career start and appeared on 27 defensive plays, finishing with three solo tackles...Was a key part of the well-executed surprise onside kick the Packers called late in the first quarter...On the play, teamed with CB Jarrett Bush to hit Rams CB Trumaine Johnson as he leapt to receive the ball, jarring it loose and allowing LB Jamari Lattimore to make the recovery...Also later added a tackle on the kickoff coverage team.

▶vs. Jacksonville Jaguars (10/28): Started at FS as Morgan Burnett moved over to SS in the absence of injured veteran Charles Woodson (collarbone) who was inactive for the game...Saw action on a career-high 65 plays and finished with seven tackles (six solo) and two passes defensed...Continued to contribute extensively on special teams where he also posted a coverage tackle.

▶vs. Arizona Cardinals (11/4): Once again started at FS and appeared on 57 plays, finishing with three tackles (one solo) and two passes defensed.

59 Brad Jones, LB, 4th Year, Colorado

2012 Season: One of the team's leading special teams players who has moved into the starting lineup in the middle of the Packers' defense following season-ending injuries to LBs Desmond Bishop (hamstring) and D.J. Smith (knee)...Has appeared in all nine games with three starts and recorded 31 tackles (19 solo), a sack and a forced fumble...Also had two tackles on special teams prior to being elevated to the starting lineup.

▶vs. San Francisco 49ers (9/9): Appeared in the game on special teams...Did not record any statistics, but made a key block on a fourth-quarter punt return that allowed WR Randall Cobb to turn the corner and race down the sideline for a 75-vard TD.

▶vs. Chicago Bears (9/13): Played on special teams but did not record any statistics.

▶at Seattle Seahawks (9/24): Appeared in the game on special teams, and was credited with a tackle in kickoff coverage.

▶vs. New Orleans Saints (9/30): Played in the game on special teams, and although he did not record any statistics, he led the charge in helping to contain dangerous return man Darren Sproles to just one punt return for 4 yards and three kickoff returns for 91 yards (30.3 avg.).

▶at Indianapolis Colts (10/7): Played on special teams and finished with a tackle on the punt coverage unit, helping to limit the Colts to just two returns for 13 yards (6.5 avg.) on seven punts.

▶at Houston Texans (10/14): Came on in relief of an injured Smith who suffered a knee injury in the second quarter and did not return...Wound up playing 17 plays on defense and finished with two solo tackles...One of his tackles was for loss as he sliced between C and LG and dropped RB Arian Foster for a 1-yard loss just before halftime.

►at St. Louis Rams (10/21): Started his first game of the season and his first career game at ILB (had previously made 13 at OLB)...Opened at the 'Mack' LB position and appeared on 60 plays, finishing with eight tackles (two solo)

▶vs. Jacksonville Jaguars (10/28): Had an especially productive day in his second start, leading the defense with 12 tackles (nine solo), a sack and a forced fumble...Had his first sack of the season come on the Jaguars first drive of the game when he joined fellow ILB A.J. Hawk on a blitz and came free inside to drop QB Blaine Gabbert for an 8-yard loss...Later in the first half, disengaged from a block by G Uche Nwaneri and came back to knock the ball loose from RB Rashad Jennings on a short gain...The fumble was recovered by S Morgan Burnett, the defense's first fumble recovery of the season and the first forced fumble of his career.

▶vs. Arizona Cardinals (11/4): Finished with a team-high nine tackles (six solo) and a pass defensed...Broke up a third-down pass from QB John Skelton to WR Larry Fitzgerald, pushing the WR out of bounds and preventing him from maintaining possesion, forcing a punt.

89 James Jones, WR, 6th Year, San Jose State

2012 Season: Veteran WR who has taken advantage of injuries and increased opportunities to have his most productive start to a season to this point in his career...Has 40 catches for 462 yards (11.6 avg.) and has already set a new career high with eight TDs (tied for NFL lead)...By catching two TDs in each game between Weeks 4-6, he became just the second player in team history to do so in three straight games, joining Don Hutson (1943).

▶vs. San Francisco 49ers (9/9): Started the game as part of a three-WR set and finished with four catches for a game-high 81 yards (20.3 avg.) and a TD...Scored on a 10-yard TD pass from QB Aaron Rodgers with 6:05 remaining to pull the Packers to within one score at 30-22.

▶vs. Chicago Bears (9/13): Finished the game with two receptions for -1

vards (-0.5 avg.).

following play.

▶at Seattle Seahawks (9/24): Placed second on the team with both five catches and 55 yards (11.0 avg.)...Three of his five grabs moved the chains on key third downs.

▶vs. New Orleans Saints (9/30): Started and posted the second multi-TD game of his career (also vs. Chicago, Dec. 25, 2011), finishing with five catches for 56 yards (11.2 avg.) and two scores during the game...First TD came in the first quarter on a second reaction that saw Rodgers roll to his left and fire a pass for TE Jermichael Finley in the end zone that Jones stepped in front of and plucked for a 12-yard TD to open the game's scoring...Second TD came in the second quarter when he beat CB Jabari Greer to the inside and hauled in a 14-yard TD from Rodgers to put Green Bay ahead 21-7 (following PAT)...Later sealed the game with an excellent catch on a critical third-and-3 with under two minutes remaining...On the play, caught a stop-fade from Rodgers - despite a pass interference on Greer allowing the Packers to run out the remaining time and secure a 28-27 win. ▶at Indianapolis Colts (10/7): Finished with his second multi-TD outing in as many weeks, tying for a team-high four catches for 46 yards (11.5 avg.) and two TDs against the Colts...First TD came on a third down from the Indianapolis 6-yard line when he caught a short pass from Rodgers and battled his way to the pylon to extend the Green Bay lead to 14-0 in the second quarter...Later helped reclaim the lead for the Packers when he

caught a bullet from Rodgers between defenders in the end zone for an

8-yard score that put the team in front 27-22...With the catch, became the

second Packer in as many years to post back-to-back multi-TD games,

joining Jordy Nelson (Weeks 10-11, 16-17, 2011), and has now scored

five or more TDs in four consecutive seasons. ▶at Houston Texans (10/14): Totaled three catches for 33 yards (11.0 avg.) and two TDs, joining Hutson (1943) as the only other player in franchise history to post three consecutive multi-TD games in a season... Also became the first Packer to post seven or more TD receptions in the season's first six games since Billy Howton had eight in 1956...First TD came late in the first quarter when he dragged across the field in front of S Danieal Manning, diving to make the 6-yard catch in the end zone to give Green Bay a 14-0 lead...Second TD was an exceptional catch in the fourth quarter that extended the Packers lead to 42-17, effectively putting the game away...On the play, released to the outside in single coverage against CB Kareem Jackson along the right sideline...Dove in the end zone to make a full-extension catch of a Rodgers throw, securing the ball as he went to the ground for his seventh TD of the still young season...Also drew a 28-yard defensive pass interference penalty on Jackson in the second quarter that set up a TD pass from Rodgers to WR Jordy Nelson on the

▶at St. Louis Rams (10/21): Started and posted six catches for 53 yards (8.8 avg), with a long of 17...Had three of his catches for 32 yards (10.7 avg.) on the team's second-half opening drive that spanned 80 yards in 12 plays, took 6:56 off the clock and culminated with a Rodgers 5-yard TD pass to WR Randall Cobb.

▶vs. Jacksonville Jaguars (10/28): Once again got the start and led the offense with a team-high seven catches and 78 yards (11.1 avg.)...Appeared on a season-high 66 plays in the absence of WR Greg Jennings (groin) and WR Jordy Nelson (hamstring), who were both deactivated for the game...Drew a pair of second-half penalties against CB William Middleton, the first of which was an unnecessary roughness late hit after an 11-yard catch in the third quarter...Later drew a defensive pass interference flag on the DB on a third-and-7 play that extended a Green Bay drive that resulted in a 25-yard FG by K Mason Crosby that effectively sealed the game, 24-15.

▶vs. Arizona Cardinals (11/4): Lead the team in receiving with four catches for 61 yards (15.3 avg.), including his career-high eighth TD grab of the season in the second quarter...On the play, beat CB Jamell Fleming down the left sideline, going up over the defender to haul in the pass from Rodgers, a 28-yard strike that extended the Green Bay lead to 21-7 just before halftime.

30 John Kuhn, FB, 7th Year, Shippensburg

2012 Season: Reliable fullback and utility-man who does a little of everything in the Green Bay offense...Has played in 85 of 89 games (93 of

- 97 including playoffs) during his five-plus seasons in Green Bay, appearing in all 16 regular-season contests in four of those seasons...Suffered a hamstring injury at St. Louis in Week 7, and landed on the inactive list vs. Jacksonville in Week 8 (also vs. Arizona in Week 9), the first game missed due to injury in his career...In 2012, has eight carries for 23 yards (2.9 avg.) and a TD and has caught seven passes for 54 yards (7.7 avg.).
- ▶vs. San Francisco 49ers (9/9): Appeared in the game on both offense and special teams, but did not record any statistics.
- ▶vs. Chicago Bears (9/13): Carried the ball twice for 1 yard on offense (0.5 avg.) and had three receptions for 23 yards (7.7 avg.)...Also notched a tackle on special teams when he took down WR Devin Hester in the open field following a 7-yard punt return in the third guarter.
- ▶at Seattle Seahawks (9/24): Played on both offense and special teams, collecting three catches for 25 yards (8.3 avg.), and also carrying once for 2 yards.
- ▶vs. New Orleans Saints (9/30): Lone carry was a meaningful one as he took a direct snap from the punt protector position on a second-quarter fourth-and-1 play, burrowing forward for a 5-yard gain...Successful fake punt resulted in a first down and the offense would score a TD nine plays later to extend Green Bay's lead to 21-7 (following PAT)...Also had a productive blocking day in front of RB Cedric Benson, who ran for a season-high 84 yards on 18 carries (4.7 avg.)...Added a tackle in punt coverage.
- ▶at Indianapolis Colts (10/7): Had one catch for 6 yards and also carried twice for 9 yards (4.5 avg.), the first of which resulted in his first rushing TD of the season...Found the end zone on a 2-yard burst off of LG to open the scoring with 2:07 remaining in the first quarter.
- ▶at Houston Texans (10/14): Carried twice for 6 yards (3.0 avg.), but was also helpful in protection against the Texans' varied pressure packages, helping QB Aaron Rodgers find time to complete 24-of-37 attempts for 338 yards and six TDs
- ▶at St. Louis Rams (10/21): Made the most of his opportunities as part of a productive day for the offense, carrying three times for 16 yards (5.3 avg.) and had one reception for 16 yards...Reception moved the sticks on a drive that ended three plays later on a 39-yard TD pass from Rodgers to WR Randall Cobb.
- ▶vs. Jacksonville Jaguars (10/28): Missed the practice week after suffering a hamstring injury late in the second half at St. Louis...Was a gameday inactive for just the third time in his career, the first due to injury, snapping a streak of 46 consecutive games played (including playoffs).
- ▶vs. Arizona Cardinals (11/4): Inactive.

70 T.J. Lang, G/T, 4th Year, Eastern Michigan

- **2012 Season:** Ascending member of the team's core who was signed to a contract extension during the 2012 preseason and has started each of the first nine games at LG.
- ▶vs. San Francisco 49ers (9/9): Opened the game at LG and was faced with the task of blocking standout DE Justin Smith for the balance of the game...Helped limit Smith to what was ultimately one tackle in the official game statistics and was part of a line that allowed QB Aaron Rodgers time to complete 30-of-44 attempts for 303 yards and two TDs.
- ▶vs. Chicago Bears (9/13): Started at LG...Contributed in his role on special teams where as a member of the placement protection unit, he helped block for a 27-yard TD pass from P Tim Masthay to TE Tom Crabtree on a successfully executed fake FG...On the play, teamed with G Josh Sitton to combination-block DT Henry Melton, before releasing to the next level and leading the way for Crabtree to get into the open and race into the end zone.
- ►at Seattle Seahawks (9/24): Part of a protection unit that recovered from a difficult first half to help put together three second-half scoring drives without allowing a sack over the final two quarters.
- ▶vs. New Orleans Saints (9/30): Played a key role in an impressive bounce-back performance by the offensive line that saw the team produce 421 yards of offense and four TD drives during the game...Also kept Rodgers upright to complete 31-of-41 passes for 319 yards and four TD passes, without being sacked during the game...Offense produced 30 first downs, the most by the team since they had 31 at Detroit on Nov. 12, 1989.
- ▶at Indianapolis Colts (10/7): Started at LG during what was an up-and-down

- offensive effort...Helped the offense produce 179 yards and three TD drives in the first half...Released cleanly from the line and made a good openfield block on LB Jerrell Freeman on an 18-yard screen pass to RB Cedric Benson that set up the Packers first TD in the opening quarter...Also helped engage DT Drake Nevis to the inside on a run play in the fourth quarter that resulted in RB Alex Green's 41-yard carry, the team's longest of the season through five games.
- ▶at Houston Texans (10/14): Part of a proficient offensive outing that included 427 yards of offense and six TD drives on the road against a previously undefeated opponent...Helped protect Rodgers to the tune of 24-of-37 for 338 yards and a franchise-record-tying six TD passes, while only being sacked twice...Rodgers became just the fourth QB in league history to eclipse the 330-yard mark and throw six TDs with no INTs in the same game.
- ▶at St. Louis Rams (10/21): Helped protect Rodgers to the tune of 30-of-37 passing for 342 yards and three TDs on what was another prolific passing day for the offense...The offensive line righted itself early in the game and did not surrender a sack in the final three quarters, during which time Rodgers completed 17-of-22 for 177 yards and two TDs, leading four scoring drives (two TD, two FG).
- ▶vs. Jacksonville Jaguars (10/28): Started at LG...Part of the protection unit on each of Rodgers' two TD passes, the second of which moved him past Bart Starr for the second most in franchise history (153).
- ▶vs. Arizona Cardinals (11/4): Opened the game at his customary LG spot but shifted out to RT after regular starter Bryan Bulaga suffered a hip injury in the second quarter and did not return...Played the remainder of the game at RT and helped block for an offense that accumulated 384 yards and produced five scoring drives (four TDs, one FG)...Allowed Rodgers to complete 14-of-30 for 218 yards and four TD passes, while only being sacked once during the game...Also part of a run-blocking unit that pounded out 176 yards on 39 attempts (4.5 avg.), the most rushing yards by the Packers in more than three years (Oct. 25, 2009 at Cleveland).

57 Jamari Lattimore, LB, 2nd Year, Middle Tennessee State

- **2012 Season:** A core special teams player and reserve defender who may compete for playing time at an ILB position that has been hit with injuries this season...Has played in seven games, and has recorded a tackle and a recovered onside kick on special teams.
- ▶vs. San Francisco 49ers (9/9): Listed as a gameday inactive due to an ankle injury suffered late in the preseason that limited him in practice during the week leading up to the game.
- ▶vs. Chicago Bears (9/13): Made his season debut on special teams but did not record any statistics.
- ▶at Seattle Seahawks (9/24): Inactive.
- ▶vs. New Orleans Saints (9/30) at Houston Texans (10/14): Returned to the lineup, appearing on special teams, but did not record any statistics.
- ▶at St. Louis Rams (10/21): Played on special teams, recording his first coverage stop of the season and also recovering a surprise onside kick by K Mason Crosby in the first quarter...The recovery was the end of a hustle play that saw him come from the opposite side of the field to corral the ball after Rams CB Trumaine Johnson lost control of it and Packers LB Terrell Manning was unable to collect it himself...Possession led to a 47-yard Crosby FG that extended the Green Bay lead to 10-3.
- ▶vs. Jacksonville Jaguars (10/28): Appeared on special teams and was part of another impactful play as a member of the punt return unit that blocked a second quarter attempt by P Bryan Anger and saw LB Dezman Moses fall on it for a TD...Teamed with LB Robert Francois to occupy blockers on their rush off the left edge, freeing up CB Davon House to make the clean block of Anger's kick..Almost recovered it himself, but had the ball elude his grasp as he tried to pick it up near the end zone.
- ▶vs. Arizona Cardinals (11/4): Played on special teams and also saw eight snaps on defense, but did not record any statistics.

56 Terrell Manning, LB, Rookie, North Carolina State

2012 Season: Played in the season opener on special teams but suffered a concussion and despite returning to practice, was not active again on gameday until Week 7 at St. Louis...Has appeared in four games.

- ▶vs. San Francisco 49ers (9/9): Made his NFL debut on special teams, but did not record any statistics.
- ▶vs. Chicago Bears (9/13): Missed the practice week with symptoms of a concussion suffered in the season opener and was listed as an inactive on gameday.
- ►at Seattle Seahawks (9/24): Returned to practice after being cleared during the week, but was an inactive on gameday.
- ▶vs. New Orleans Saints (9/30): Inactive.
- ▶at Indianapolis Colts (10/7): Inactive.
- ▶at Houston Texans (10/14): Inactive.
- ▶at St. Louis Rams (10/21): Returned to the gameday lineup following the season-ending knee injury to fellow LB D.J. Smith...Appeared exclusively on special teams, where he recorded his first tackle as a member of the kickoff coverage unit.
- ▶vs. Jacksonville Jaguars (10/28): Was again active and played on special teams, but did not record any statistics.
- ►vs. Arizona Cardinals (11/4): Played on special teams and recorded a tackle on kickoff coverage.

8 Tim Masthay, P, 3rd Year, Kentucky

- **2012 Season:** Established specialist whose marked consistency and improvement was rewarded with a contract extension during the 2012 training camp...For the season, has punted 44 times for 1,959 yards (44.5 avg., 39.8 net), landing an NFL-leading 24 inside the 20-yard line while also having just four touchbacks...Also was credited with his first career TD pass after shoveling the ball to TE Tom Crabtree on a fake FG play in Week 2 that resulted in a 27-yard TD.
- ▶vs. San Francisco 49ers (9/9): Opened the season with a difference-making performance against the 49ers...Punted six times for 289 yards (48.6 avg., 41.5 net), landing four of them inside the 20-yard line and three of them inside the 10...Limited San Francisco to just one return and left them with an average starting position at their own 16-yard line following his six attempts.
- ▶vs. Chicago Bears (9/13): Followed up his solid opener with another memorable performance...Punted five times for 238 yards (47.6 avg., 42.0 net), landing three inside the 20-yard line and limiting WR Devin Hester to just 8 yards on two returns (4.0 avg.)...Highlight play of his night came from his role as the team's holder for placements...Flipped a shovel pass to TE Tom Crabtree on a fake FG attempt late in the second quarter that went for a 27-yard TD to convert a fourth-and-26...Was credited with his first career TD pass, becoming the first Green Bay punter to throw one since Ron Widby threw a 68-yarder to WR Dave Davis at Houston on Nov. 19, 1972. ▶at Seattle Seahawks (9/24): Punted six times for 267 yards (44.5 avg, 43.7 net), downing three of his kicks inside the 20-yard line, including one at the Seattle 1 late in the second quarter.
- ▶vs. New Orleans Saints (9/30): Was limited to just two punts for 82 yards (41.0 avg., 39.0 net), limiting the dangerous returner RB Darren Sproles to just one return for 4 yards and placing his other attempt out of bounds at the New Orleans 9-yard line.
- ▶at Indianapolis Colts (10/7): Delivered another consistent performance, punting seven times for 316 yards (45.1 avg., 43.3 net), with a long of 58 against his initial NFL team...Landed four inside the 20-yard line for the second time in 2012, and limited the Colts to just two returns for 13 yards (6.5 avg.)...Marked the sixth time in his career that he has landed four-plus kicks inside the 20.
- ▶at Houston Texans (10/14): Punted four times for 171 yards (42.8 avg., 30.4 net), landing three of those inside the 20...Had his numbers skewed by a fourth-quarter blocked punt that came as the result of a missed blocking assignment up front...The ball was recovered in the end zone for a Houston TD, the first block he's surrendered in his career.
- ▶at St. Louis Rams (10/21): Punted three times for 116 yards (38.7 avg., 38.7 net), landing two inside the 20 and not allowing a return...Also held for all four of Crosby's FG attempts, including the three makes, a season high through Week 7.
- ▶vs. Jacksonville Jaguars (10/28): Punted five times for 225 yards (45.0 avg., 41.0 net), landing one inside the 20 and also having a touchback... Attempted his second pass of the season on another fake FG play, this

- time an audible was called pre-snap and he lined up in the shotgun behind center with Crosby motioning out wide...Rolled to his left and attempted to throw back deep to the right side for TE D.J. Williams, but the pass fell incomplete.
- ▶vs. Arizona Cardinals (11/4): Finished with six punts for 255 yards (42.5 avg., 36.0 net), landing three inside the 20-yard line...Contributed to a field position battle that the Packers won by 263 yards (579-316)...Saw his final punt later in the fourth quarter muffed by CB Patrick Peterson at the Arizona 10-yard line and it was recovered by CB Jarrett Bush at the 2... Already holding a 14-point lead, the Packers kneeled on the ball three times to run out the remaining clock.

52 Clay Matthews, LB, 4th Year, Southern California

- **2012 Season:** All-Pro defender who is in the conversation among the leading defensive player of the year candidates at the season's midpoint... Enjoyed the healthiest training camp and preseason of his career, participating in every practice and starting each of the team's four exhibition games...Has returned to the ROLB position in 2012 after spending the 2010-11 seasons at LOLB...Started each of the first nine games while rarely leaving the field and has posted 40 tackles (26 solo), a team-leading nine sacks (tied for the second most in the NFL), a forced fumble and three passes defensed.
- ▶vs. San Francisco 49ers (9/9): Made a welcomed return to the ROLB position he last played in 2009, finishing the season opener with four tackles (three solo) and 2½ sacks...Beat LT Joe Staley twice for sacks of QB Alex Smith during the game, the seventh multi-sack outing of his career and his most in a game since the three he had vs. Buffalo on Sept. 19, 2010.
- ▶vs. Chicago Bears (9/13): Had one of the most dominant outings of his career, finishing with seven tackles (six solo) and a career-high 3½ sacks and a pass defensed against the rival Bears...Combined with his efforts in Week 1, the six sacks matched his personal best for the most sacks in a two-game span in his career (also had six in Weeks 1-2 of 2010)...The 3½ sacks were the most in a game by a Green Bay defender since DE Kabeer Gbaja-Biamila had four at Chicago on Jan. 2, 2005, and the yardage total (29) was the second-highest of his career and helped result in a net passing total of 74 yards...Contributions led a defense that limited the Bears to just 168 total yards during the game, the fewest surrendered by the Packers in the rivalry game since Nov. 30, 1975.
- ▶at Seattle Seahawks (9/24): Had an active game, finishing with six tackles (four solo)...Played the role of a spy on QB Russell Wilson at various times, including a third-down play in the fourth quarter where he pressured the rookie QB into a throw-away that led to a punt...Also drew a hold on LT Russell Okung on another drive in the fourth quarter.
- ▶vs. New Orleans Saints (9/30): Finished with seven tackles (five solo) and a sack...Started the game with a bang, chasing down a handoff to RB Pierre Thomas on third-and-1 on the Saints' first possession, stopping the RB for no gain to force a punt...The ensuing possession led to Green Bay's first TD of the game...Lined up in various positions during the game and surged through the middle of the line of scrimmage in the third quarter to drop QB Drew Brees for a 10-yard loss, his seventh sack of the season...The sack gave him 36½ for his career, moving him past Tony Bennett and into the No. 6 spot in franchise history in his fourth season.
- ▶at Indianapolis Colts (10/7): Appeared on an exhausting 96 plays, finishing with three tackles (two solo), a sack that included a forced fumble and five QB hits...Sack came in the second quarter when he beat LT Anthony Costanzo around the edge and hit QB Andrew Luck before he released the ball, forcing a fumble that carromed all the way out of bounds, resulting in a third-and-12 and a subsequent punt...Later ran a stunt with DE Mike Neal, tying up both LG Jeff Linkenbach and Costanzo, allowing Neal to turn the corner on the outside to drop Luck for a 9-yard loss.
- ▶at Houston Texans (10/14): Did not trigger the sack column but was a menace in the run game and was a key part of a front that limited Pro Bowl RB Arian Foster to a career-low 1.7-yard average (min. 15 att.) on 17 carries for 29 yards...Had back-to-back plays to thwart a drive in the first quarter, first beating LT Duane Brown to trip up Foster for a 1-yard loss in the backfield and then exploding between C and LG to force QB Matt Schaub into a throwaway on third down that forced a punt.

- ▶at St. Louis Rams (10/21): Finished with four tackles (two solo), a sack and a pass defensed...Sack was his ninth of the season and came in the third quarter when he used an outside rush to fight past LT Joe Barksdale to chase down a rolling QB Sam Bradford, dropping him for a 9-yard loss.
- ▶vs. Jacksonville Jaguars (10/28): Posted four tackles (all solo), including one for loss while also netting three QB hits and a pass defensed...Drew a holding call on LT Eugene Monroe in the first quarter that forced and third-and-18...Later shed TE Marcedes Lewis on a toss play to his side and buried RB Rashad Jennings for a 2-yard loss.
- ▶vs. Arizona Cardinals (11/4): Started the game and appeared on 35 plays before suffering a hamstring injury in the third quarter...Fell awkwardly while wrapping up QB John Skelton and limped off following the play and did not return.

22 Jerron McMillian, S, Rookie, Maine

- **2012 Season:** Rookie defender who plays regularly on special teams and also rotates both at safety and other positions as a member of the sub-defenses...Has appeared in all nine games and tallied 19 tackles (13 solo), an INT and nine passes defensed.
- ▶vs. San Francisco 49ers (9/9): Made his NFL debut, appearing on both defense and special teams in the season opener...Finished with one solo tackle on defense.
- ▶vs. Chicago Bears (9/13): Saw his role increase significantly after becoming the No. 1 SS in the nickel defense when veteran DB Charles Woodson moved down into the slot CB...Appeared on 44 plays and finished with three tackles (one solo), two passes defensed and the first INT of his career in the fourth quarter.
- ▶at Seattle Seahawks (9/24): Played extensively as the SS in the team's nickel and dime subpackages, finishing with two solo tackles and a pass defensed...Broke up a third-down pass from QB Russell Wilson intended for WR Ben Obamanu in the first quarter to force a punt...Also had what appeared to be his second INT in as many weeks negated by a roughing-the-passer penalty in the fourth quarter.
- ►vs. New Orleans Saints (9/30): Again saw extended action with the defense employing several DB-heavy personnel groupings to match New Orleans' spread attack...Finished with three tackles (one solo).
- ▶at Indianapolis Colts (10/7): Saw action on 81 plays and finished with an assisted tackle and a pass defensed.
- ▶at Houston Texans (10/14): Appeared on 26 plays on defense and finished with two solo tackles and a pass defensed...Pass defensed came late in the fourth quarter when he had underneath coverage on a pass from QB T.J. Yates intended for WR Keshawn Martin...Leapt to tip the throw and his deflection was secured by CB Casey Hayward for his second INT of the game.
- ►at St. Louis Rams (10/21): Rotated with Jennings, appearing on 20 plays and finishing with two tackles (one solo).
- ▶vs. Jacksonville Jaguars (10/28): Participated on 30 plays, both in a rotation with Jennings and also in place of the injured Charles Woodson (collarbone)...Finished with two solo tackles...Had a tackle for loss on a third-down play in the fourth quarter when he dropped RB Rashad Jennings in the left flat for a 2-yard loss to force a FG attempt.
- ▶vs. Arizona Cardinals (11/4): Rotated in the secondary, appearing on 36 plays and finishing with three tackles (all solo) and a season-high three passes defensed.

54 Dezman Moses, LB, Rookie, Tulane

2012 Season: One of four non-drafted free agent rookies to make the opening-day roster in 2012, following an offseason program and training camp that saw him make the transition from collegiate DE to a stand-up OLB at the pro level...Has appeared primarily on special teams but also in various subpackages on defense...Participated in each of the first nine games, posting 10 tackles (one solo) and a sack on defense and five on the various coverage units...Also scored his first career TD, recovering a blocked punt in the end zone vs. Jacksonville in Week 8, becoming the first Packers to score on a blocked punt since S Tiger Greene on Dec. 2, 1990. ▶vs. San Francisco 49ers (9/9): Made his NFL debut on special teams and appeared briefly on defense, where he was credited with one assisted

ackle

- ▶vs. Chicago Bears (9/13): Appeared on 18 defensive plays as part of various sub-packages and finished with one assisted tackle... Was also credited with a QB hit and a pressure by the coaching staff.
- ►at Seattle Seahawks (9/24): Appeared in the game on defense and special teams, and tied for the team lead with two coverage tackles, both coming in punt coverage.
- ▶vs. New Orleans Saints (9/30): Played on both defense and special teams, and was credited with one tackle on the coverage units...Tackle came on a controversial fourth-quarter kickoff return by RB Darren Sproles...It appeared Moses jarred the ball loose and recovered the fumble on the play, but the ruling on the field was that the runner was down and the Saints retained possession.
- ▶at Indianapolis Colts (10/7): Saw five plays on defense and finished with an assisted tackle...Also played on special teams but did not record any statistics
- ►at Houston Texans (10/14): Appeared on 16 defensive plays, finishing with an assisted tackle...Was also credited with a tackle on the kickoff coverage team.
- ▶at St. Louis Rams (10/21): Played six snaps on defense, finishing with one solo tackle...Was also credited with his first career sack after running QB Sam Bradford out of bounds after an aborted shotgun snap late in the second quarter...The no-gain play stalled a two-minute drive and forced a FG attempt.
- ▶vs. Jacksonville Jaguard (10/28): Scored his first career TD after recovering a blocked punt in the end zone in the second quarter...The punt was blocked by CB Davon House and after the ball was bobbled by several players, Moses dove to secure to give the Packers a 14-3 lead (following PAT)...With the recovery, became the first Packer since Greene on Dec. 2, 1990, to return a blocked punt for a TD...Also saw eight snaps on defense and finished with an assisted tackle.
- ▶vs. Arizona Cardinals (11/4): Saw his role increased significantly when OLB Clay Matthews suffered a hamstring injury in the third quarter and did not return...Replaced Matthews for the duration of the game and finished having appeared on 42 plays, collecting four assisted tackles and two QB hits...Also recorded a stop on special teams.

96 Mike Neal, DE, 3rd Year, Purdue

- **2012 Season:** Powerful, athletic defensive end and inside pass rusher who figures prominently up front in the team's sub defenses...Missed the first four regular season games while serving a suspension for violation of the league's performance-enhancing drug policy...Since coming off of the suspension, has appeared in five games, posting eight tackles (six solo) and two sacks.
- ▶at Indianapolis Colts (10/7): Made his awaited 2012 debut in his home state after going through a week of practice and being activated the day before the game...Flashed the play-making ability that made him a promising prospect when healthy his rookie season, appearing on 32 plays and recording a sack and three QB hits during the game...The sack came on a stunt with LB Clay Matthews in the second quarter, when he went around the outside and corraled QB Andrew Luck for a 9-yard loss, moving Indianapolis from Green Bay's 26-yard line back to the 35 where an ultimate 53-yard FG attempt was unsuccessful...Sack was the second of his career and first since Oct. 10, 2010 at Washington.
- ▶at Houston Texans (10/14): Saw action on 28 plays, helping to fill the void in the absence of NT B.J. Raji, who was sidelined with an ankle injury... Finished with three tackles (two solo) and a QB hit.
- ►at St. Louis Rams (10/21): Appeared on nine defensive plays, finishing with a solo tackle...Suffered a knee injury in the first quarter, but later returned to the game after halftime.
- ▶vs. Jacksonville Jaguars (10/28): Played 25 defensive snaps and tallied an assisted tackle...Suffered an ankle injury in the second half and did not return.
- ▶vs. Arizona Cardinals (11/4): Substituted on 24 defensive plays and finished with two solo tackles, including his second sack of the season... Sack came on a third down on the Cardinals' opening possession when he fought past G Daryn Colledge and dropped QB John Skelton for a 10-yard loss...

Second tackle came on a third down in the fourth quarter when he stuffed RB Larod Stephens-Howling for a 2-yard loss to force an eventual turnover on downs.

87 Jordy Nelson, WR, 5th Year, Kansas State

2012 Season: Fifth-year wideout who remains at the forefront of the team's arsenal in 2012 after posting career highs in every receiving category (catching 68 passes for 1,263 yards and 15 TDs) in 2011...For the season, has played in eight games with six starts...Suffered a hamstring injury in practice prior the Week 8 game vs. Jacksonville and was listed as an inactive...For the season, has recorded 40 catches for 532 yards (13.3 avg.) and five TDs.

- ▶vs. San Francisco 49ers (9/9): Started and finished with five catches for 64 yards (12.8 avg.)...Was also on the receiving end of a two-point conversion pass from QB Aaron Rodgers in the fourth quarter to pull Green Bay to within eight points at 23-15.
- ▶vs. Chicago Bears (9/13): Led the team with both six catches and 84 yards (14.0 avg.) during the game.
- ►at Seattle Seahawks (9/24): Finished with two catches for 19 yards (9.5 avg.).
- ▶vs. New Orleans Saints (9/30): Rediscovered the chemistry with Rodgers that made the duo so prolific in 2011, leading the team with both his season-high eight catches and 93 yards receiving (11.6 avg), along with his first TD of the young season...TD came in the fourth quarter when he beat a jam from CB Patrick Robinson at the line, catching a slant from Rodgers and fighting his way past both Robinson and CB Corey White to get into the end zone.
- ▶at Indianapolis Colts (10/7): Recorded two catches for 29 yards (14.5 avg.). ▶at Houston Texans (10/14): Had a near-dominant performance in primetime. equaling his career highs with nine catches and three TDs, and posting a game-high 121 yards (13.4 avg.)...Marked his second three-TD outing over the past seven games (also vs. Detroit, 1/1/12), becoming the first NFL player to accomplish the feat since WR Santana Moss in 2005-06 with Washington and the first Packer to do so since WR Sterling Sharpe in 1994...First TD opened the game's scoring on the Packers first drive when he beat CB Johnathan Joseph down the right sideline for a 41-yard score... Scored again on a first-and-10 from the Texans' 21-yard line when he was matched in single coverage against DB Alan Ball, first faking to the outside before turning into the post where he caught a dart from Rodgers just inside the goal line, absorbing a hit from Ball to finish the play...Final TD capped a 16-play, 80-yard drive by the Packers to open the second half... Ran a corner route from the right slot against S Glover Quin, wrestling the ball into his body to give Green Bay a 28-10 lead midway through the
- ▶at St. Louis Rams (10/21): Led the team in receiving for the second consecutive week, finishing the game with eight catches for a season-high 122 yards (15.3 avg.) and a TD...Saw his season-long catch come in the first quarter on what was a defensive-offsides free play, when he beat CB Janoris Jenkins on a go-route down the right sideline for 52 yards... Finished the drive two plays later by hauling in a back-shoulder fade from Rodgers for a 3-yard TD, putting the Packers ahead 7-3...Five of his eight catches converted third downs as Rodgers continued to look his way to keep the chains moving during the game.
- ▶vs. Jacksonville Jaguars (10/28): Suffered a hamstring injury during the practice week and was listed as a gameday inactive...Marked the first regular-season game he'd missed since Week 9 of 2009 (knee), seeing his consecutive games played streak (including playoffs) snapped at 53.
- ▶vs. Arizona Cardinals (11/4): Returned to action and started the game...Went to the ground to catch a pass on a red-zone play on the offense's second drive of the first quarter and got his foot caught awkwardly underneath him...Suffered an ankle injury on the play and did not return.

74 Marshall Newhouse, T, 3rd Year, Texas Christian

2012 Season: Second-year starter who has settled in at LT and opened each of the first nine games at the key position protecting QB Aaron Rodgers' blind side.

▶vs. San Francisco 49ers (9/9): Opened the season as a starter for the first

time in his career and afforded himself well at LT against a formidable right side of the San Francisco front seven...Matched against the standout LB/DE tandem of Aldon Smith and Justin Smith for much of the game, helping to limit the duo to four tackles and a sack (that came on a rollout outside the pocket) on 61 offensive plays.

- ▶vs. Chicago Bears (9/13): Started and appeared on all 68 plays at LT...Also saw six snaps as part of the placement protection unit including the team's second-quarter fake FG attempt that resulted in a 27-yard TD pass from P Tim Masthay to TE Tom Crabtree...On the play, went low off the snap and provided obstruction to both DE Julius Peppers and DE Corey Wootton, who were both unable to get to Crabtree as he crossed the formation to catch the shovel pass.
- ►at Seattle Seahawks (9/24): Overcame what was a rocky start for the offense with a bounce-back effort in the second half...Part of a line that helped produce three scoring drives after halftime and did not allow a sack over the final two quarters.
- ▶vs. New Orleans Saints (9/30): Fared well in protection despite drawing the assignment of talented RDE Will Smith for the majority of the game...Part of a protection unit that did not allow a sack during the game and allowed Rodgers to complete 31-of-41 for 319 yards and four TDs...Offense accounted for 421 total yards and 30 first downs, the most by the Packers since 31 at Detroit on Nov. 12, 1989.
- ▶at Indianapolis Colts (10/7): Part of an uneven performance by the offense that produced three TD drives in the first half, but stagnated after halftime and didn't score again until there was 4:30 remaining in the fourth quarter...Made a good block at the line of scrimmage on OLB Dwight Freeney on RB Alex Green's 41-yard run in the fourth quarter, helping to create the wide lane used by Green to emerge into the second level.
- ▶at Houston Texans (10/14): Part of an offense that turned in its best performance of the season to date, netting 427 total yards and six TD drives against what was the NFL's No. 3-ranked defense entering the game... Helped create consistent time for Rodgers to complete 24-of-37 attempts for 338 yards and a career-high and franchise-record-tying six TD passes, while only being sacked twice by the Texans' formidable pass rush... Yardage total was the most surrendered by Houston since Week 3 of 2011 and a high for the Packers through six games...Drew a critical personal foul penalty against S Danieal Manning in the third quarter following a third down play...Manning was seen punching his facemask at the bottom of a pile and the flag resulted in an automatic first down at the Houston 2-yard line...Green Bay would score a TD two plays later to extend its lead to 28-10 (following PAT).
- ▶at St. Louis Rams (10/21): Spent much of the game matched against emerging DE Robert Quinn...Got off to a rocky start, but ultimately limited Quinn to just one tackle (a 4-yard sack) during the game...Overall, helped allow time for Rodgers to complete 30-of-37 attempts for 342 yards and three TDs, as the offense produced six scoring drives (three TDs, three FGs).
- ▶vs. Jacksonville Jaguars (10/28): Started at LT on what was another challenging day for the offense...Both TD drives culminated with Rodgers passes, the second of which moved him past Bart Starr for the second most in franchise history (153).
- ▶vs. Arizona Cardinals (11/4): Part of an OL that overcame an injury to RT Bryan Bulaga to still have a prolific outing against a Cardinals defense that ranked No. 6 in the NFL in yards allowed entering the game...Offense racked up 384 yards and produced five scoring drives (four TDs, one FG), led by Rodgers, who threw four TD passes and was only sacked once on the afternoon...Also helped support a ground game that totaled 176 yards on 39 rushing attempts (4.5 avg.), the most by the Packers since Oct. 25, 2009, at Cleveland.

53 Nick Perry, LB, Rookie, Southern California

2012 Season: Physically impressive rookie defender who made immediate contributions early in the season before suffering knee and wrist injuries, the latter of which ended his season...Drafted by the Packers with the No. 28 overall selection in the first round and was in the process of making the difficult transition from collegiate DE to professional OLB when his season was cut short and he was placed on injured reserve, Nov. 7...Appeared in the first six games, making five starts and collecting 29 tackles (18 solo)

and two sacks...Suffered the wrist injury in Week 2 vs. Chicago and played through it before further evaluation dictated surgery...Also suffered a knee injury at Houston in Week 6 that has held him out of action in Weeks 7-9 before the decision was made to shut him down because of the wrist.

▶vs. San Francisco 49ers (9/9): Made his NFL debut as the starter at LOLB, and finished tied for second on the defense with a season-high nine tackles (seven solo).

▶vs. Chicago Bears (9/13): Rotated with Erik Walden at LOLB, seeing action on 20 plays, but did not record any statistics.

▶at Seattle Seahawks (9/24): Started at LOLB and tallied eight tackles (two solo) and his first career sack...Sack came in the third quarter when he fought past RT Breno Giacomini and chased down QB Russell Wilson for a 19-yard loss...Forced a third-and-32 on a drive that ultimately ended with a punt.

▶vs. New Orleans Saints (9/30): Started and played as part of a rotation with Walden, netting four tackles (all solo).

▶at Indianapolis Colts (10/7): Did not start, but saw his snaps split almost evenly with Walden and finished with seven tackles (four solo) and a sack on the afternoon...Sack was bittersweet as he came free off the left side and delivered a jarring hit to QB Andrew Luck, knocking the ball loose on what was initially an 8-yard loss...The play was flagged as officials ruled that he led with the crown of his helmet on the hit and a 15-yard unneccessary roughness penalty was enforced, nullifying the fumble and lost vardage.

▶at Houston Texans (10/14): Started at LOLB and appeared on 10 plays, making a solo tackle...Suffered a knee injury early in the second quarter and did not return.

►at St. Louis Rams (10/21): Missed the practice week due to the knee injury and was inactive on gameday.

▶vs. Jacksonville Jaguars (10/28): Inactive (knee).

▶vs. Arizona Cardinals (11/4): Inactive.

79 Ryan Pickett, DT, 12th Year, Ohio State

2012 Season: Productive, reliable pro who remains a steady contributor in this his 12th season...Has started each of the first nine games up front and leads the team's defensive linemen with 41 tackles (12 solo).

▶vs. San Francisco 49ers (9/9): Started at LDE and finished with two assisted tackles

▶vs. Chicago Bears (9/13): Started and appeared on 30 plays, finishing with three assisted tackles...Part of a defensive effort that limited the Bears to just 168 total yards during the game, the fewest surrendered by the Packers in the rivalry game since Nov. 30, 1975.

▶at Seattle Seahawks (9/24): Turned in an excellent performance, finishing with 10 tackles (four solo) and helping to spearhead a defense that allowed just 91 yards in the second half and only 238 total yards during the game.

▶vs. New Orleans Saints (9/30): Started at LDE and posted three assisted tackles...Suffered a shoulder injury that limited him during the game... Helped limit New Orleans to just 45 rushing yards on 19 carries (2.4 avg.).

▶at Indianapolis Colts (10/7): Appeared on 43 plays with the team mostly employing its sub-defenses and recorded five assisted tackles.

►at Houston Texans (10/14): Started at NT in the absence of the injured B.J. Raji (ankle) and appeared on 32 plays, leading a run defense that limited the Texans to just 99 yards on 31 carries (3.2 avg.)...Finished with three tackles (two solo) as part of the effort that held Pro Bowl RB Arian Foster to a career-low (min. 15 attempts) 1.7-yard average on 17 carries (29 yards). ►at St. Louis Rams (10/21): Again anchored the defensive line with Raji still sidelined, appearing on 27 plays and finishing with four tackles (three solo) against his original NFL team.

▶vs. Jacksonville Jaguars (10/28): Opened the game at LDE with Raji making his return to the lineup...Finished with seven tackles (two solo) as an integral part of a run defense that limited Jacksonville to just 62 yards on 20 carries (3.1 avg.) during the game.

▶vs. Arizona Cardinals (11/4): Led the defensive line with four tackles (one solo), keying a run defense that held Arizona to just 54 yards on 18 carries (3.0 avg.) during the game.

81 Andrew Quarless, TE, 3rd Year, Penn State

2012 Season: Opened the season on the reserve/physically unable to perform list after missing the entire offseason program and training camp while rehabilitiating a severe knee injury he suffered in Week 13 of 2011...Was activated from reserve/PUP on Nov. 7 following the end of the league-issued three-week roster exemption, during which he'd returned to practice with the club.

90 B.J. Raji, DT, 4th Year, Boston College

2012 Season: One of the top players in the league at his position, he continues to have a significant, if not always statistically glamorous impact up front for the Green Bay defense...Started each of the first five games before suffering an ankle injury at Indianapolis that caused him to miss the Houston contest, snapping a streak of 57 consecutive games played including playoffs (42 starts)...Returned for the Week 8 contest vs. Jacksonville...For the season, has appeared in seven games (all starts) and has 19 tackles (eight solo).

▶vs. San Francisco 49ers (9/9): Started and posted two tackles (one solo).

▶vs. Chicago Bears (9/13): Led the defensive line by seeing time on 47 plays and finishing with five tackles (two solo, one for loss)...Marked his first five-tackle game since Week 7 of 2011.

►at Seattle Seahawks (9/24): Finished with six tackles (two solo), helping to key a run defense that limited standout RB Marshawn Lynch to a 3.9-yard average on 25 carries during the game.

►vs. New Orleans Saints (9/30): Was credited with two tackles (one solo) and was part of a stingy run defense that limited the Saints to just 45 yards on 19 carries (2.4 avg.).

▶at Indianapolis Colts (10/7): Started and appeared on the first 15 defensive snaps before rolling his ankle while engaged in a block in the second quarter...Did not return to the game following the injury and finished with one solo tackle.

►at Houston Texans (10/14): Missed the practice week with the ankle injury suffered the week prior and was inactive on gameday.

▶at St. Louis Rams (10/21): Inactive.

▶vs. Jacksonville Jaguars (10/28): Returned to action after missing the previous two games...Started at NT and led the defensive line by appearing on 52 plays, finishing with three tackles (one solo)...Helped limit the Jacksonville rushing attack to 62 yards on 20 attempts (3.1 avg.), including a paltry 16 in the second half.

▶vs. Arizona Cardinals (11/4): Led the defensive line by playing on 41 plays... Did not record any statistics but helped clog the middle as part of a run defense that allowed the Cardinals just 54 yards on 18 attempts (3.0 avg.).

28 Sean Richardson, S, Rookie, Vanderbilt

2012 Season: One of four non-drafted rookie free agents to make the team's roster out of training camp on the strength of a solid preseason that saw him lead the defense with 16 tackles (12 solo) and a fumble recovery... Suffered a hamstring injury in the final preseason game and was sidelined throughout the early portion of the regular season.

▶vs. San Francisco 49ers (9/9): Listed as a gameday inactive for the season opener.

▶vs. Chicago Bears (9/13) - at Houston Texans (10/14): Inactive.

▶at St. Louis Rams (10/21): Returned to practice during the week and made his NFL debut on special teams against the Rams, but did not record any statistics.

▶vs. Jacksonville Jaguars (10/28): Once again played on special teams, making his first career coverage tackle as a member of the kickoff team.

▶vs. Arizona Cardinals (11/4): Appeared on special teams and led the coverage units with two tackles, one each on both the kickoff and punt teams.

12 Aaron Rodgers, QB, 8th Year, California

2012 Season: Reigning league MVP who appears to have rounded into his exceptional form as the season's midpoint...For the season, has completed 219-of-327 attempts for 2,383 yards and 25 TDs against just five INTs...His TD total is tied for first in the NFL and he ranks No. 2 in passer rating (107.4)...Was named NFC Offensive Player of the Week for his performance in Week 4 vs. New Orleans and again for his Week 6 outing

at Houston, when he threw for 338 yards and a career-high and franchise-record-tying six TD passes...Was also the NFC Offensive Player of the Month for October...Threw his 150th career TD pass in Week 7 at St. Louis, eclipsing Dan Marino's NFL record for fewest INTs (69) at the 150-mark, having thrown just 42 in his eight-year career...His 22 TD passes between Weeks 4-9 set a new record for the most over a six-game span in franchise history...Also has 35 rushing attempts for 162 yards (4.6 avg.).

▶vs. San Francisco 49ers (9/9): Opened the season by completing 30-of-44 attempts for 303 yards and two TDs with one INT...Has now posted 300-yard games in back-to-back season openers and did so against a 49ers defense that allowed just four 300-yard passing games in all of 2011... Marked the 23rd 300-yard outing of his career and the 30th consecutive home game with a TD pass, a franchise record.

▶vs. Chicago Bears (9/13): Completed 22-of-32 attempts for 219 yards and a TD to go along with one INT...Led four scoring drives (three FGs, one TD) and extended his team-record home-game TD pass streak to 31 games.

▶at Seattle Seahawks (9/24): Finished the game 26-of-39 passing for 223 yards...Overcame a difficult first half that saw the pocket regularly collapsed by the Seahawks' front seven to the tune of eight sacks... Rebounded in the second half to complete 13-of-24 for 137 yards with no sacks as he led three scoring drives (two FG, one TD) to give the Packers a 12-7 advantage late in the fourth quarter.

▶vs. New Orleans Saints (9/30): Earned NFC Offensive Player of the Week honors after guiding the offense to its most prolific outing to this point in the young season, a 421-yard output that resulted in four TD drives and a 28-27 win...Completed 31-of-41 for 319 yards and four TD passes for a unit that produced 30 first downs, the most by the Packers since they had 31 at Detroit on Nov. 12, 1989...Threw TD passes to James Jones (2), Jordy Nelson and Greg Jennings, the last one an 11-yard bullet to Nelson on a slant to cap a 7-play, 57-yard drive to put Green Bay ahead for good... Drew a facemask penalty on S Malcolm Jenkins when the defender got his hand inside the QB's helmet on a third-quarter scramble, poking him in the eye...Forced him to miss the following play, a first-and-goal from the Saints' 2-yard line that saw backup QB Graham Harrell fumble a handoff exchange and give possession to New Orleans.

▶at Indianapolis Colts (10/7): Finished what was an up-and-down day having completed 21-of-33 attempts for 243 yards and three TDs with one INT... Was also the team's leading rusher during the game, carrying five times for 57 yards (11.4 avg.), a regular-season career-high total on the ground... Started the game fast, leading the offense to the first of its three first-half TDs on the second possession of the first quarter...Threw TD passes to both Jones and WR Randall Cobb in the second quarter, staking Green Bay to a 21-3 halftime lead...Opened the second half with an INT to CB Jerraud Powers on a throw that was tipped at the line, the beginning of a challenging two quarters for the offense...Rebounded late in the fourth quarter to hit Jones for another TD, an 8-yarder that gave Green Bay a 27-22 lead with 4:30 remaining...Following a go-ahead scoring drive by the Colts, moved the offense 47 yards in four plays, setting up a game-tying 51-yard FG try by K Mason Crosby.

▶at Houston Texans (10/14): Had one of the most remarkable passing performances of his prolific career, completing 24-of-37 attempts for 338 yards and a career-high six TDs...Even more remarkable was that the effort came on the road in a charged environment against a Houston defense that ranked No. 3 in the NFL in yardage (275.6) and No. 4 in scoring defense (14.6 ppg.) entering the game...TD pass total tied the franchise record set by Matt Flynn in the 2011 season finale vs. Detroit (1/1/12) and he became just the fourth QB in NFL history to throw for 330 yards, six TDs and no INTs in a game, joining Tom Brady, Mark Rypien and Y.A. Tittle...Started the offense fast with TDs on two of the team's first three possessions in the first quarter, getting the Packers out to a 14-0 lead in the first frame... Found Nelson for three TDs during the game, the first of which was a perfectly placed 41-yard deep ball along the right sideline to cap the team's opening drive of the game...Opened the second half with a methodical 16-play, 80-yard TD drive that spanned 6:44 and ended with a 1-yard TD throw to Nelson on a corner route in the end zone and extended the lead to 28-10...Also tossed a pair of TDs to Jones, joined WR Don Hutson (1943) as the only two players in franchise history to score two TDs in three consecutive games...Long play was a third-and-1 rollout on the second play of the fourth quarter when he courageously took a big hit from LB Brooks Reed, but was able to get the throw into the hands of a wide open TE Tom Crabtree, who ran untouched down the sideline for a 48-yard TD.

▶at St. Louis Rams (10/21): Continued the momentum from his spectacular outing the previous week, completing 30-of-37 attempts for 342 yards and three TDs with no INTs...His 81.1 completion percentage was the second highest of his career and set a single-game franchise record among QBs with 35-plus attempts, while the three TDs gave him 16 between Weeks 4-7, also a franchise record over a four-game regular-season stretch... Saw his two longest completions come on a pair of defensive-offsides free plays, beginning with a 52-yard strike to Nelson that set up a TD in the first quarter, and later on a 39-yard TD to Cobb that effectively put the game away late in the fourth...Each of the team's three TD drives spanned 80 yards, highlighted by the 12-play march that took 6:56 off the clock to open the second half...Capped the drive by finding Cobb for a 5-yard TD in the back of the end zone, the 150th scoring throw of his career...With the TD, broke Dan Marino's NFL record for the fewest number of INTs at the 150-TD mark (69-42)...Joined Marino (62) as just the second player in league history to reach the 150-TD mark in 80 or fewer games, doing so in his 76th.

▶vs. Jacksonville Jaguars (10/28): Played his way through an admittedly choppy game that saw the offense struggle to find its rhythm...Completed 22-of-35 attempts for 186 yards and two TDs, the second of which moved him past Bart Starr for second place all-time in franchise history (153)... The TD was a 4-yard strike to WR Donald Driver, giving him 21 TD passes for the season and making him the first player in NFL history to have 20-plus TD passes in the first eight games in back-to-back seasons (24 in 2011)...Also set the franchise record for the most TD passes over a five-game span, having thrown 18 dating back to the team's Week 4 contest vs. New Orleans.

▶vs. Arizona Cardinals (11/4): Led what was the most balanced effort for the offense to this point in the season, completing 14-of-30 attempts for 218 yards and four TDs with one INT...With the four-TD outing, joined Marino, Peyton Manning and Brett Favre as the only QBs in NFL history to have 10 or more games with four-plus TD passes in a three-season span...One of his most critical plays during the game came after he'd completed a handoff to RB James Starks in the second quarter...Starks gained 5 yards on the play, but had the ball stripped by LB Paris Lenon...Rodgers alertly followed the play and dove to recover the ball at the Green Bay 32-yard line...With the maintained possession, he hit Jones seven plays later for a 28-yard TD to give Green Bay a 21-7 advantage with just under two minutes to play in the first half...Saw his final TD pass come on the last play of the third quarter when he executed a play-action fake to RB Alex Green and threw a perfect ball to Crabtree, who released on a seam route out of the backfield...Crabtree caught the ball at the Packers' 43-yard line and went the rest of the way for a 72-yard TD, the team's longest pass play through nine games...Also carried the ball eight times for 33 yards, including a season-long 25-yard scramble on the Packers' first scoring drive in the first quarter.

33 Brandon Saine, RB, 2nd Year, Ohio State

2012 Season: Reserve RB and special teams player who appeared in each of the first six games before suffering a significant knee injury in kickoff coverage in the second half at Houston (Oct. 14) that ended his season...Placed on injured reserve, Oct. 15.

▶vs. San Francisco 49ers (9/9) - at Indianapolis Colts (10/7): Appeared in each game on special teams, but did not record any statistics.

►at Houston Texans (10/14): Appeared on special teams but suffered a knee injury covering a third-quarter kickoff and did not return.

63 Jeff Saturday, C, 14th Year, North Carolina

2012 Season: Veteran stalwart up front, signed with the Packers as an unrestricted free agent on March 13, 2012, after playing for 13 seasons with the Indianapolis Colts...Quickly acclimated himself to his new team while progressively picking up the scheme after playing his entire career in a different offense...For his career, has played in 206 games with 197

starts.

- ▶vs. San Francisco 49ers (9/9): Made his Packers debut in the season opener, as part of a protection unit that allowed QB Aaron Rodgers time to complete 30-of-44 attempts for 303 yards and two TDs.
- ▶vs. Chicago Bears (9/13): Appeared on all 68 offensive plays...Helped block for a ground game that netted 112 yards on 25 running plays (4.5 avg.).
- ►at Seattle Seahawks (9/24): Helped the offense bounce back from a difficult first half, centering a unit that produced three second-half scoring drives and did not allow a sack over the final two quarters...Also had a key fumble recovery inside the Green Bay 5-yard line late in the fourth quarter after RB Cedric Benson was stripped behind the line of scrimmage.
- ▶vs. New Orleans Saints (9/30): Led an offensive line that helped produce 421 yards of total offense and four TD drives during the game...Allowed Rodgers to complete 31-of-41 for 319 yards and four TD passes, without being sacked...Finished the game with a six-quarter sackless streak for the OL going back to the second half at Seattle...Also helped clear the way for Benson to rush for 84 yards on 18 carries, a healthy 4.7-yard average that provided great balance for the offense.
- ▶at Indianapolis Colts (10/7): Returned to Indianapolis to face the franchise he spent the first 13 years of his NFL career playing for...Helped the offense to a fast start that saw 179 yards and three first-half TD drives.
- ▶at Houston Texans (10/14): Part of a blocking unit that help clear the way for the team's most prolific offensive output to this point in the season... Helped the offense produce 427 yards, the most given up by Houston since Week 3 of 2011, including a 24-of-37, 338-yard, six-TD passing performance by Rodgers....The six TDs were a new career high for the QB and he became just the fourth player in NFL history to throw for 330 yards, six TDs and no INTs in a game.
- ▶at St. Louis Rams (10/21): Part of an OL that allowed Rodgers time to complete 30-of-37 attempts for 342 yards and three TDs, putting together six scoring drives (three TD, three FG) and not allowing a sack after the first quarter...Rodgers' 81.1 completion percentage was the second highest of his career and set a single-game franchise record by a QB with more than 35 attempts...Had the awareness to get off quick snaps on a pair of defensive offsides free plays during the game...The first of which resulted in a game-long 52-yard completion to Rodgers to Nelson in the first quarter, and the second became a 38-yard TD pass from Rodgers to WR Randall Cobb, effectively putting the game away in the fourth.
- ▶vs. Jacksonville Jaguars (10/28): Centered what was a challenging day for the offense...Still managed to allow Rodgers to post a 95.7 QB rating, completing 22-of-35 attempts for 186 yards and two TDs.
- ▶vs. Arizona Cardinals (11/4): Part of an offense that gained 384 total yards and produced five scoring drives (four TDs, one FG) against what was the NFL's No. 6 yardage and No. 4 scoring defense entering the game...Helped block for a rushing attack that churned out a season-high 176 yards on 39 attempts (4.5 avg.), the most by the Packers since Oct. 25, 2009 (at Cleveland)...Within that total, the offense featured four players with 25 or more rushing yards (Rodgers, Cobb, Alex Green, James Starks), a first for Green Bay since Nov. 2, 2003, at Minnesota.

78 Derek Sherrod, T, 2nd Year, Mississippi State

- Opened the 2012 season on the reserve/physically unable to perform list after missing the entire offseason program and training camp while rehabilitating a broken leg suffered in Week 15 of 2011.
- Appeared in five games as a rookie in 2011, seeing time at tackle with injuries to veteran LT Chad Clifton and second-year RT Bryan Bulaga.
- Saw his most significant action in Week 5 at Atlanta when he played RT for most of the game with Bulaga sidelined and Clifton exiting on the second series.
- Was a first-team All-America selection by CBSSports.com and Rivals. com in 2010 and earned first-team All-SEC honors from the coaches and the media.

37 Sam Shields, CB, 3rd Year, Miami

2012 Season: Maturing defender who has moved into a starting role at RCB in the team's base defense opposite opposite Tramon Williams... Appeared in the first six games with five starts, making 22 tackles (17)

- solo), an INT and seven passes defensed...Suffered a shin/ankle injury at Houston in Week 6 and did not return to the game.
- ▶vs. San Francisco 49ers (9/9): Appeared on defense and special teams... Finished with one solo tackle on defense, including a key third-down stop of RB Frank Gore after a 1-yard completion on a swing pass to force a punt in the fourth quarter.
- ▶vs. Chicago Bears (9/13): Had another solid performance after reclaiming starting duties at CB on the strength of his outing in the season opener... Opened the game at RCB and appeared on 60 defensive plays, finishing with an assisted tackle and a pass defensed...Played a key role in helping to limit Chicago to just 74 net passing yards and spent much of the game matched against Bears rookie WR Alshon Jeffery, whom he helped hold to just one catch for 7 yards.
- ▶at Seattle Seahawks (9/24): Started at RCB and appeared on all but one defensive play (55), finishing with four solo tackles and two passes defensed...One pass defensed came on the game's final drive when he broke up a deep throw along the left sideline from QB Russell Wilson intended for WR Golden Tate.
- ▶vs.New Orleans Saints (9/30): Had an up-and-down day in coverage against the Saints' spread attack, finishing with five tackles (four solo) and a pass defensed...Also was credited with a tackle on special teams.
- ▶at Indianapolis Colts (10/7): Started at RCB and finished with a career-high seven tackles (five solo) and two passes defensed...One of his passes defensed came when he dislodged a throw from QB Andrew Luck to WR Donnie Avery on a third-and-long in the second quarter to force a FG attempt that was ultimately missed...Also made a third-down stop by closing fast on a shallow crossing route by Avery in the first quarter, stopping the WR after a 4-yard gain to force a punt.
- ▶at Houston Texans (10/14): Again started at RCB and had a solid day in coverage, finishing with four tackles (three solo) and his first INT of the season...INT came on Houston's first drive of the fourth quarter when he read a comeback route by WR Keshawn Martin and dove to intercept a low throw from QB Matt Schaub...Play marked the seventh INT of his career... Was injured on Houston's next play from scrimmage when in pursuit of a run play, he was inadvertently kicked in the lower leg by a teammate and did not return.
- ►at St. Louis Rams (10/21): Missed the practice week due to the shin/ankle injury suffered at Houston and was inactive on gameday.
- ▶vs. Jacksonville Jaguars (10/28): Inactive.
- ▶vs. Arizona Cardinals (11/4): Inactive.

71 Josh Sitton, G, 5th Year, Central Florida

2012 Season: Solid interior blocker who has started 55 of a possible 57 games at RG over the last three-plus seasons, including every contest in 2012.

- ▶vs. San Francisco 49ers (9/9): Started at RG and helped control an active 49ers front in pass protection, allowing QB Aaron Rodgers time to complete 30-of-44 attempts for 303 yards and two TDs.
- ▶vs. Chicago Bears (9/13): Played all 68 offensive snaps...Also had six plays on special teams in placement protection including the fake FG attempt late in the second quarter that resulted in a 27-yard TD pass from P Tim Masthay to TE Tom Crabtree...Teamed with G T.J. Lang to combination-block DT Henry Melton at the snap and finished the play by pinning the defender to the inside, also walling off the wide lane used by Crabtree to race into the end zone for the score.
- ▶at Seattle Seahawks (9/24): Part of a protection unit that recovered from a challenging first half to produce three scoring drives in the second half (two FG, one TD) that staked Green Bay to a 12-7 lead in the fourth quarter...Line allowed Rodgers to complete 13-of-24 for 137 yards without being sacked in the second half.
- ▶vs. New Orleans Saints (9/30): Helped the offense have its best performance in the season's first quarter...Blocked for a unit that generated a 421 yards and four TD drives, allowing Rodgers to complete 31-of-41 for 319 yards without being sacked...The 30 first downs produced by the offense were the most by the Packers since they posted 31 at Detroit on Nov. 12, 1989. ▶at Indianapolis Colts (10/7): Helped extend the unit's streak to eight quarters

without allowing a sack with a clean first half that included 179 total yards

of offense and three TD drives...Made a good block when he released on a first-quarter screen pass to RB Cedric Benson, shoving LB Moise Fokou in the open field on what was an 18-yard gain.

- ▶at Houston Texans (10/14): Helped protect for what was an especially productive day on offense as the team accumulated 427 total yards and produced 42 points against what was the NFL's No. 3-ranked defense entering the game...Was matched regularly against standout Texans DE J.J. Watt, who he fared very well against and was not responsible for either of the defender's two sacks during the game...Part of an OL that allowed Rodgers time to complete 24-of-37 attempts for 338 yards and a career-high six TDs while only being sacked twice during the game...The QB became just the fourth player in NFL history to eclipse the 330-yard mark with six TDs and no INTs.
- ▶at St. Louis Rams (10/21): Contributed to another productive outing for the offense as the unit racked up 402 total yards and six scoring drives (three TD, three FG)...Helped create time for Rodgers to complete 30-of-37 attempts for 342 yards and three TDs, an 81.1 completion percentage that was the second highest of his career in the regular season.
- ▶vs. Jacksonville Jaguars (10/28): Part of a challenging day for the offense that saw them put together just three scoring drives (two TDs, one FG)... Did allow Rodgers time to complete 22-of-35 for 186 yards and two TDs, the second of which moved him into second place in tam history for career TD passes (153).
- ▶vs. Arizona Cardinals (11/4): Helped contribute to a balanced, productive day on offense, one that saw the team rack up 384 yards of offense, including 176 on the ground, the most by the Packers in more than three years (at Cleveland, Oct. 25, 2009)...Also part of a protection unit that allowed Rodgers to be sacked just once while completing 14-of-30 attempts for 218 yards and four TDs.

51 D.J. Smith, LB, 2nd Year, Appalachian State

- **2012 Season:** Young defender who assumed starting duty at the 'Mack' LB position in 2012 following a season-ending injury suffered by Desmond Bishop (hamstring) in the team's exhibition opener at San Diego (Aug. 9)... Had opened each of the first six games and posted career highs with 42 tackles (35 solo), two sacks and four passes defensed before suffering a significant knee injury at Houston (Oct. 14) and was placed on injured reserve, Oct. 17.
- ▶vs. San Francisco 49ers (9/9): Started at LB and finished tied for second on the defense with nine tackles (all solo, a career high in that respect).
- ▶vs. Chicago Bears (9/13): Led the way with 10 tackles (six solo) and notched his first career sack on the first play from scrimmage...On the sack, blitzed through the left side of the offensive line and fought past RB Matt Forté to drop QB Jay Cutler for a 13-yard loss.
- ►at Seattle Seahawks (9/24): Started and appeared on 54 defensive plays, recording six tackles (five solo).
- ▶vs. New Orleans Saints (9/30): Finished with six tackles (four solo) and a career-high three passes defensed...On several plays, drew the difficult coverage assignment of RB Darren Sproles, who he helped limit to five catches for 44 yards and a long reception of 20.
- ▶at Indianapolis Colts (10/7): Posted eight tackles (all solo), a sack and a pass defensed...Sack came in the second quarter when he blitzed from the right edge of the defense and chased down QB Andrew Luck for no gain, his second sack of the season...Pass defensed came when he batted down a Luck pass at the line of scrimmage in the third quarter to force a FG attempt.
- ▶at Houston Texans (10/14): Started the game and appeared on 28 plays making three solo tackles...Suffered a knee injury in the second quarter when LT Duane Brown blocked him from the side toward the end of a play and his leg buckled beneath him...Did not return to the game and was announced as lost for the season the following day.

97 Vic So'oto, LB, 2nd Year, Brigham Young

2012 Season: Re-signed by Green Bay, Nov. 12, after spending the early portion of the season with the Oakland Raiders...Joined the club after rookie LB Nick Perry was placed on injured reserve (wrist), Nov. 7, and LB Clay Matthews suffered a hamstring injury vs. Arizona (Nov. 4)...Initially

entered the NFL as a non-drafted free agent with the Packers, July 28, 2011, and made the opening day roster on the strength of a strong end to the preseason a year ago...Played in seven games during the 2011 regular season, finishing with seven tackles (five solo) and a sack on defense, while also adding three tackles on special teams.

44 James Starks, RB, 3rd Year, Buffalo

2012 Season: Third-year ball-carrier who suffered a turf toe injury in the preseason opener at San Diego (Aug. 9) and did not practice for the remainder of the summer...Returned to the gameday lineup in Week 6 at Houston following a foot injury to RB Cedric Benson that was suffered the week before...For the season, has carried 23 times for 80 yards (3.5 avg) and has one catch for 9 yards.

- ▶vs. San Francisco 49ers (9/9): Inactive (toe).
- ►vs. Chicago Bears (9/13): Returned to practice on a limited basis late in the week, but remained inactive on gameday.
- ▶at Seattle Seahawks (9/24) at Indianapolis Colts (10/7): Inactive.
- ▶at Houston Texans (10/14): Re-entered the picture at RB after Benson suffered a significant injury at Indianapolis in Week 5...Was active on gameday for the first time in 2012 and made his season debut in the second half, carrying five times for 11 yards (2.2 avg.) as the Packers attempted to run out the remaining clock in a lopsided 42-24 victory.
- ▶at St. Louis Rams (10/21): Dressed for the game, but did not play.
- ▶vs. Jacksonville Jaguars (10/28): Saw a handful of plays in the second half of the game, carrying one time for 8 yards and making one catch for 9 yards. ▶vs. Arizona Cardinals (11/4): Started the game and saw his most extended action to this point in the season, leading the team's productive rushing attack with 17 carries for 61 yards (3.6 avg.)...Marked the most carries he'd received in a regular-season game since his NFL debut on Dec. 5, 2010...Contributed to a team total of 176 yards on 39 attempts (4.5 avg.), the most rushing yards by the Packers since Oct. 25, 2009, at Cleveland... Also one of four Green Bay rushers to eclipse the 25-yard mark during the game (also Randall Cobb, Alex Green, Aaron Rodgers), the first time the Packers accomplished the feat since Nov. 2, 2003, at Minnesota.

82 Ryan Taylor, TE, 2nd Year, North Carolina

- **2012 Season:** A core special teams player and developing contributor on offense, has appeared in every game, predominantly on special teams, where he has four coverage tackles...Has also contributed as a blocker on offense, but has yet to register any receiving statistics.
- ▶vs. San Francisco 49ers (9/9): Appeared on both offense and special teams, but did not record any statistics.
- ightharpoonup vs. Chicago Bears (9/13): Again played on both offense and special teams, but did not record any statistics.
- ▶at Seattle Seahawks (9/24): Saw 19 snaps on offense, many of which came in the second half as part of multiple-TE formations, including lining up in the backfield alongside TE D.J. Williams in a lead-blocking FB role...Also added first two tackles of the season on special teams.
- ▶vs. New Orleans Saints (9/30): Played extensively on offense with Williams inactive...Also factored on special teams, where he was credited with a tackle after bringing down RB Darren Sproles following a 4-yard punt return in the first quarter.
- ▶at Indianapolis Colts (10/7): Appeared on both offense and special teams... Had a hand in the team's longest offensive play, a 41-yard run by RB Alex Green in the fourth quarter...Lined up in the backfield as part of an inverted wishbone formation and served as a lead blocker through the line of scrimmage...Threw a good block on LB Jerrell Freeman, allowing Green entry to the second level where he made a pair of defenders miss...Green sprinted all the way to the Indianapolis 8-yard line, where QB Aaron Rodgers would find WR James Jones for a TD on the following play.
- ▶at Houston Texans (10/14): Saw 13 plays on offense and also played on special teams but did not record any statistics.
- ►at St. Louis Rams (10/21): Played on both offense and special teams but did not record any statistics...Was a part of the kickoff team that executed a surprise onside kick in the first quarter, helping to clear out Rams players near the bottom of a pile, allowing LB Jamari Lattimore to secure the ball.
- ▶vs. Jacksonville Jaguars (10/28): Appeared on both offense and special

teams...Part of the punt rush that blocked a second-quarter attempt by P Bryan Anger and allowed LB Dezman Moses to recover the ball in the end zone for a TD...Marked the first blocked punt by the Packers since Sept. 29, 2003, and the first returned for a TD since Dec. 2, 1990.

▶vs. Arizona Cardinals (11/4): Had a memorable outing on special teams... First, had a hand in the tackle on the game's opening kickoff, helping to corral RB Williams Powell at the Arizona 16-yard line...After the Cardinals ensuing three-and-out, made a devastating block on S Rashad Johnson, taking the defender off his feet to help spring WR Randall Cobb's 28-yard return.

64 Greg Van Roten, G, Rookie, Pennsylvania

2012 Season: Signed by Green Bay on July 25 after going undrafted in the spring and unsigned following a tryout with the San Diego Chargers... Played his way onto the practice squad with a solid training camp and preseason and was signed to the active roster on Oct. 13 after RB Cedric Benson was placed on injured reserve with a foot injury.

▶at Houston Texans (10/14): Was signed from the practice squad to the active roster on Saturday, Oct. 13, but was listed as a gameday inactive.

▶at St. Louis Rams (10/21): Inactive.

▶vs. Jacksonville Jaguars (10/28): Dressed for the first time in his career, but did not see any action during the game.

▶vs. Arizona Cardinals (11/4): Was again active on gameday, but did not play.

93 Erik Walden, LB, 5th Year, Middle Tennessee State

2012 Season: Enjoyed a strong training camp that saw him appear in all four preseason games and finish with five tackles (four solo) and a teamleading two sacks...Has rotated regularly with first-round draft pick Nick Perry at the LOLB post opposite LB Clay Matthews...Has appeared in seven games with three starts and registered 36 tackles (22 solo), a sack, and INT and four passes defensed.

- ▶vs. Chicago Bears (9/13): Made his season debut in Week 2 after serving a one-game suspension the week of the season opener...Was featured prominently in a rotation with Nick Perry at the LOLB position, seeing action on 36 plays and finishing with five tackles (three solo) and a half-sack.
- ▶at Seattle Seahawks (9/24): Appeared on 30 defensive plays, both in a rotation with Perry and also part of various subpackages that featured multiple LBs...Finished with seven tackles (four solo)...Pressured QB Russell Wilson into an errant throw that appeared to be intercepted by S Jerron McMillian in the fourth quarter, but finished the play by tackling Wilson and was called for a controversial roughing-the-passer penalty that instead gave the Seahawks a first down.
- ▶vs. New Orleans Saints (9/30): Rotated with Perry throughout the game, finishing with two solo tackles.
- ▶at Indianapolis Colts (10/7): Received his first start of the season at LOLB and split snaps with Perry, finishing with three tackles (two solo) and a career-high three passes defensed...All three of his pass break-ups came on third-down plays...First pass defensed came on a third-down play on the Colts' opening drive of the game to force a punt...Later delivered a crushing hit on WR Nathan Palmer as the ball arrived on a third-and-goal play from the Green Bay 6-yard line to force a FG in the second quarter... Last one came in the fourth quarter when he dropped into a zone in the middle of the field and deflected a pass intended for TE Coby Fleener near the end zone, forcing another FG attempt.
- ▶at Houston Texans (10/14): Came on in relief of an injured Perry (knee) early on and finished the game having appeared on 57 plays, making two assisted tackles...Sniffed out a third-down screen to RB Arian Foster, covering the back until QB Matt Schaub threw the ball away to bring up a punt. ▶at St. Louis Rams (10/21): Started at LOLB with Perry sidelined due to a knee injury suffered at Houston and appeared on 59 of 60 defensive plays... Was the defense's game ball recipient after leading the unit with 12 tackles (eight solo) and a half-sack...Tackle total was the second highest of his

(eight solo) and a half-sack... Lackle total was the second highest of his career (16 in Week 17 of 2010)...Made a tackle for loss early in the second quarter when he dropped WR Chris Givens for a 2-yard loss in the open field on a shallow crossing pattern...Half-sack came on the Rams' second possession when he fought off RT Barry Richardson and dropped QB Sam Bradford at the line of scrimmage.

▶vs. Jacksonville Jaguars (10/28): Again started in place of the injured Perry

and appeared on all 77 defensive plays, finishing with a solo tackle and a OR hit

▶vs. Arizona Cardinals (11/4): Tallied four tackles (two solo), four QB hits and his first career INT during the game...INT came on Arizona's first drive of the second half when CB Casey Hayward converged on a QB John Skelton pass intended for TE Rob Housler, deflecting the ball high into the air... Walden camped under it and collected it for the INT, returning it two yards to the Cardinals' 17-yard line...The offense would convert the extra possession into a 33-yard FG four plays later.

34 Johnny White, RB, 2nd Year, North Carolina

2012 Season: Second-year runner and special teams player who was claimed off of waivers from the Buffalo Bills on Oct. 15 following a season-ending injury to RB Brandon Saine (knee)...Initially a fifth-round draft choice of the Bills who appeared in 12 games for the club in 2011 and three more earlier this season...Since joining the Packers, has appeared in two games, playing on special teams.

►at St. Louis Rams (10/21): Joined the team in the week leading up to the game, but was inactive on gameday.

▶vs. Jacksonville Jaguars (10/28): Was part of the gameday lineup and made his Packers debut on special teams, but did not record any statistics.

▶vs. Arizona Cardinals (11/4): Once again was active for the game, appearing on special teams.

84 D.J. Williams, TE, 2nd Year, Arkansas

2012 Season: Showed significant strides throughout the 2012 offseason program and early in training camp where he displayed the skills that made him a dangerous receiving threat in college...Battled back and foot injuries during training camp, but started the first two preseason contests and finished with five catches for 40 yards (8.0 avg.)...Suffered a hamstring injury in practice prior to the Week 6 game at Houston and was inactive... Has appeared in seven games during the regular season with two starts and has made four catches for 37 yards (9.3 avg.).

- ▶vs. San Francisco 49ers (9/9): Appeared on both offense and special teams, but did not record any statistics.
- ▶vs. Chicago Bears (9/13): Participated on both offense and special teams and made his first reception of the season, a 6-yard catch in the second half
- ▶at Seattle Seahawks (9/24): Finished with one catch for 11 yards, a play that moved Green Bay off of its own 1-yard line on a drive in the first quarter... Appeared on 37 plays during the game, seeing time in various multiple-TE sets and also lining up in the backfield and serving as a lead blocker on various running plays...Also recorded a tackle on special teams.
- ▶vs. New Orleans Saints (9/30): Inactive.
- ▶at Indianapolis Colts (10/7): Returned to action and received his first career start as part of a three-TE formation...Appeared on 22 offensive plays and finished with two catches for 20 yards (10.0 avg.), the first multi-catch outing of his career.
- ►at Houston Texans (10/14): Sustained a hamstring injury in practice the week leading up to the game and was listed as a gameday inactive.
- ►at St. Louis Rams (10/21): Played on both offense and special teams, but did not record any statistics.
- ▶vs. Jacksonville Jaguars (10/28): Was again featured in the starting lineup as a second TE...Appeared on 25 offensive plays, where he contributed as a blocker but did not record any receiving statistics.
- ▶vs. Arizona Cardinals (11/4): Appeared on offense, both in his traditional TE spot and also out of the backfield as a blocker in a FB role...Suffered a hamstring injury in the second half and did not return.

38 Tramon Williams, CB, 6th Year, Louisiana Tech

2012 Season: Former non-drafted free agent and practice-squad player who has developed into one of the top players at his position in the league...Appears to have regained the form that made him one of the most formidable cover men in the game in 2010 after suffering a shoulder injury in the 2011 season opener that nagged him throughout the season...Has started each of the first nine games in 2012 and has posted 42 tackles (37 solo), two INTs and a team-leading 15 passes defensed.

▶vs. San Francisco 49ers (9/9): Started at LCB and finished with four tackles (all solo).

▶vs. Chicago Bears (9/13): Delivered an excellent performance against the rival Bears, finishing with four tackles (all solo), two INTs and two passes defensed...Found himself matched against standout WR Brandon Marshall for much of the game and was part of an effort that helped limit him to just two catches for 24 yards (12.0 avg.)...Game marked the second regular-season multi-INT game of his career (also Week 11 of 2011 vs. Tampa Bay)...First INT came late in the first half when he undercut a crossing route intended for WR Earl Bennett, diving to collect QB Jay Cutler's throw and secure the ball...Turnover resulted in a 35-yard Mason Crosby FG before halftime that extended the Green Bay lead to 13-0...Second INT came in the fourth quarter when he leapt to tip a deep Cutler pass intended for Marshall...Tipped the ball to himself before scampering 38 yards down the sideline on the return...The offense wasted little time taking advantage, as QB Aaron Rodgers hit WR Donald Driver for a 26-yard TD on the ensuing play to put the game out of reach at 23-3.

►at Seattle Seahawks (9/24): Appeared on all 56 defensive plays and finished with two tackles (one solo), a key part of a pass defense that allowed just 111 net passing yards and held Seattle WRs to a mere six catches during the game.

▶vs. New Orleans Saints (9/30): Had a busy day against the Saints' spread attack that attempted 54 passes during the game...Finished with nine tackles (seven solo) and tied for the team lead with three passes defensed. ▶at Indianapolis Colts (10/7): Started and appeared on all 96 defensive plays, posting six tackles (all solo, one for loss) and was credited with a career-high five passes defensed by the coaching staff...Passes defensed were the most by a Packer since Charles Woodson was credited with six at Minnesota on Oct. 23, 2011...Broke up a third-and-1 pass from QB Andrew Luck to WR T.Y. Hilton just before halftime to force a punt...Had what appeared to be his third INT of the season in the third quarter when he dove to snare a pass from Luck intended for Hilton, but replay reviews showed the ball hitting the turf and the play was ruled incomplete...Also had another near-INT go through his hands in the back of the end zone in the fourth quarter...Tackle for loss came when he ran RB Donald Brown out of bounds for a 2-vard loss in the fourth quarter.

▶at Houston Texans (10/14): Started against his initial NFL team and finished with six tackles (all solo) and three passes defensed...Helped contain standout WR Andre Johnson, who finished the game with just 75 receiving yards on eight catches (9.4 avg.).

▶at St. Louis Rams (10/21): Appeared on all 60 defensive plays and finished with four tackles (three solo), helping to hold the Rams passing game in check for the balance of the afternoon.

▶vs. Jacksonville Jaguars (10/28): Finished with five tackles (four solo) and two passes defensed...Helped the pass defense settle in during the second half when they allowed just 92 net passing yards on 13-of-24 attempts.

▶vs. Arizona Cardinals (11/4): Drew the challenge of often matching Cardinals' standout WR Larry Fitzgerald, whom the defense limited to six catches for 74 yards (15.3 avg.)...Finished with two solo tackles.

98 C.J. Wilson, DE, 3rd Year, East Carolina

2012 Season: Third-year man who has played in 39 of 41 possible games in his two-plus professional seasons...Serves as the starter at RDE in the team's base 3-4 defense, where he continues to anchor steadily against opposing rushing attacks...Suffered a groin injury in the season opener and missed the Week 2 contest vs. Chicago...Has started six of the eight games in which he's played and tallied 29 tackles (14 solo), a careerhigh 2½ sacks and a pass defensed.

▶vs. San Francisco 49ers (9/9): Started at RDE and posted four tackles (three solo) before departing with a groin injury during the game.

▶vs. Chicago Bears (9/13): Was limited during the practice week and missed his first game since the 2010 season opener his rookie year, a streak of 37 straight games.

►at Seattle Seahawks (9/24): Posted four tackles (two solo) on 15 defensive snaps

▶vs. New Orleans Saints (9/30): Started at RDE and finished with three tackles (one solo) and his second career sack...Sack came in the fourth quarter

when he fought his way past G Ben Grubbs and dropped QB Drew Brees for a 7-yard loss, his first sack since Week 9 of 2010.

▶at Indianapolis Colts (10/7): Started at RDE and saw extended action on defense after fellow DL B.J. Raji was lost to an ankle injury in the second quarter...Finished with a season-high five tackles (two solo).

▶at Houston Texans (10/14): Continued to play an important role in the absence of Raji, who remained sidelined and was inactive due to the ankle injury suffered the week before...Started and appeared on 34 plays, helping to key a run defense that held Pro Bowl RB Arian Foster to a career-low 1.7-yard rushing average (min. 15 att.) on 17 carries for 29 yards...Also made his career-high second sack of the season on the game's opening play when he bull-rushed RG Antoine Caldwell and dropped QB Matt Schaub for a 2-yard loss.

▶at St. Louis Rams (10/21): Finished with three tackles (one solo) and was credited with a half-sack for teaming with LB Erik Walden on a zero-yard stop of QB Sam Bradford in the first quarter.

▶vs. Jacksonville Jaguars (10/28): Finished with four tackles (one solo).

▶vs. Arizona Cardinals (11/4): Played on 19 defensive plays, posting three tackles (two solo).

21 Charles Woodson, DB, 15th Year, Michigan

2012 Season: Veteran team leader and playmaker who was enjoying a transition to playing safety in the team's base defense, while resuming his slot CB role in the various sub-packages...Suffered a broken collarbone at St. Louis in Week 7 that will sideline him for an extended period of time, with a hopeful return late in the season...Had started each of the first seven games at SS and ranked third on the team with 44 tackles (36 solo), 1½ sacks, an INT, a forced fumble and five passes defensed at the time of his injury

▶vs. San Francisco 49ers (9/9): Appeared in his 200th career contest, starting at SS and finishing with three tackles (all solo), 1½ sacks and a forced fumble...Sack total was the second-highest single-game output of his career behind the two sacks he posted vs. Seattle as a member of the Oakland Raiders on Sept. 30, 2001...Forced fumble came when he punched the ball loose from WR Mario Manningham on a tackle near the sideline in the first quarter, but the ball bounced out of bounds.

▶vs. Chicago Bears (9/13): Maintained his productivity with a strong performance against the rival Bears...Posted five tackles (four solo) and his first INT of the season, the 55th of his career, moving him into a tie with Aeneas Williams for 19th all time...INT came on a third-down play in the third quarter when he stepped in front of a QB Jay Cutler throw intended for WR Earl Bennett.

▶at Seattle Seahawks (9/24): Part of a pass defense that limited Seattle to just 111 net passing yards, including a mere 42 in the second half... Finished with five tackles (two solo) and two passes defensed.

▶vs. New Orleans Saints (9/30): Placed second on the defense with 12 tackles (11 solo) and a pass defensed.

▶at Indianapolis Colts (10/7): Appeared on all 96 defensive plays, finishing with 10 tackles (eight solo) and a pass defensed...Broke up a QB Andrew Luck pass intended for WR Reggie Wayne in the fourth quarter...Also came up in run support to make a no-gain stop of RB Vick Ballard in the third quarter.

▶at Houston Texans (10/14): Again saw action on all 62 defensive plays, finishing with three tackles (all solo) in an impressive all-around performance by a Packers defense that held the Texans more than 50 yards below their season average of 371.8 yards entering the game...Made significant contributions in run support, helping to hold RB Arian Foster to just 29 yards on 17 carries, a 1.7-yard average that was a career-low (min. 15 att.)...Also held up on the back end where the defense forced three interceptions and a combined rating of 45.4 between the Texans' two QBs.

▶at St. Louis Rams (10/21): Finished with six tackles (five solo) and played every defensive snap before suffering a broken collarbone in the fourth quarter when he tackled WR Brandon Gibson after a 5-yard gain...Stayed in for the last play of that series, but did not return for the Rams' final drive of the game...Injury was similar to the one he suffered in the first half of Super Bowl XLV and will likely sideline him for the third quarter of the regular season.

▶vs. Jacksonville Jaguars (10/28): Missed the game due to the collarbone injury suffered the previous week, the first game he's missed due to injury (has missed two regular-season finales for rest) since Nov. 29, 2007.

▶vs. Arizona Cardinals (11/4): Inactive.

99 Jerel Worthy, DE, Rookie, Michigan State

2012 Season: Explosive, powerful big man whom the Packers traded up to select in the second round of the 2012 NFL Draft...Has made strides throughout the early portion of the season and has seen extended playing as the season's progressed...Has appeared in all eight games with two starts and made 16 tackles (nine solo) and two sacks.

- ►vs. San Francisco 49ers (9/9): Made his NFL debut in the season opener, appearing on both defense and on special teams, but did not record any statistics.
- ▶vs. Chicago Bears (9/13): Made his first career start at RDE in place of the injured C.J. Wilson (groin), and appeared on 37 defensive plays, making five tackles (three solo) and collecting his first career sack...Sack came on Chicago's final drive of the game when he threw QB Jay Cutler for a 4-yard loss...Also participated on special teams where he had a hand in one of the game's most memorable plays as part of the placement protection unit.... Lined up to the left side of the formation on what was a fake FG attempt late in the second quarter...At the snap, threw a block on S Craig Steltz while P Tim Masthay shoveled a pass to TE Tom Crabtree, who took it 27 yards for a TD to give Green Bay a 10-0 lead.
- ►at Seattle Seahawks (9/24): Played on 29 defensive plays and recorded an assisted tackle.
- ▶vs. New Orleans Saints (9/30): Rotated on defense and registered two solo tackles.
- ▶at Indianapolis Colts (10/7): Played extensively on defense following the departure of fellow DL B.J. Raji, who exited in the second quarter with an ankle injury and did not return...Appeared on 54 plays and finished with one solo tackle and two pressures.
- ▶at Houston Texans (10/14): Got the start at LDE in the absence of Raji, who remained sidelined and was listed as an inactive due to the ankle injury suffered the week before...Led the defensive line by appearing on 55 plays and had arguably his best performance to this point in the season...Finished with five tackles (three solo), two QB hits and a sack...The sack came on a third down on the Texans' second drive of the first quarter...Used an inside rush to beat G Antoine Caldwell into the pocket and dropped QB Matt Schaub for a 10-yard loss...Also showed up against the run where he was part of a unit that held RB Arian Foster to a career-low 1.7-yard average (min. 15 att.) during the game.
- ▶at St. Louis Rams (10/21): Led the defensive line by playing 48 snaps and finished with an assisted tackle.
- ▶vs. Jacksonville Jaguars (10/28): Appeared on 26 defensive plays before suffering a concussion on a kickoff return in the second half that caused him to miss the remainder of the game.
- ▶vs. Arizona Cardinals (11/4): Missed the practice week due to the concussion and was inactive for the first time as a pro.

58 Frank Zombo, LB, 3rd Year, Central Michigan

- **2012 Season:** Opened the 2012 season on the reserve/physically unable to perform list after missing the entire offseason program and training camp with a hamstring injury suffered in the spring...Begin practicing with the team in Week 7 and was activated and added to the 53-man roster on Nov. 3 prior to the team's Week 9 contest vs. Arizona.
- ►vs. Arizona Cardinals (11/4): Completed his third week of full participation in practice and was activated and thus added to the 53-man roster the day before the game... Was a healthy scratch for the game.