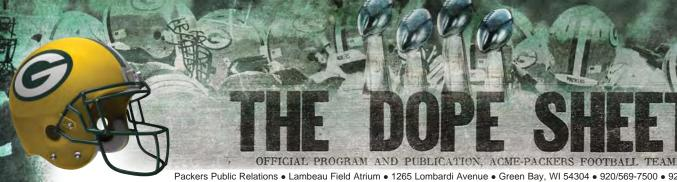


# PACKERS WEEKLY MEDIA INFORMATION PACKET

MINNESOTA VIKINGS VS GREEN BAY PACKERS SUNDAY, DECEMBER 2, 2012 @ NOON CST - LAMBEAU FIELD



Packers Public Relations • Lambeau Field Atrium • 1265 Lombardi Avenue • Green Bay, WI 54304 • 920/569-7500 • 920/569-7201 fax Jason Wahlers, Aaron Popkey, Sarah Quick, Tom Fanning, Jonathan Butnick

VOL. XIV; NO. 20

## **GREEN BAY, NOV. 27, 2012**

WEEK 13

MINNESOTA (6-5) AT GREEN BAY (7-4) Sunday, Dec. 2 

Lambeau Field 

Noon CST

## PACKERS HOST VIKINGS IN NFC NORTH MATCHUP

The Packers return home to play at Lambeau Field for the first time in nearly a month when they welcome the division-rival Minnesota Vikings to town this Sunday.

- It kicks off a stretch of three straight NFC North games for Green Bay, the first time the Packers have had three consecutive divisional contests on the schedule since 2006 (Weeks
  - 15-17). Four of Green Bay's final five games are against divisional foes.
- The Packers have won a franchise-record nine consecutive games against NFC North opponents. It is the second-longest current divisional winning streak in the NFL behind only Baltimore's 12-game winning streak against AFC North teams.
- ▶ This is Green Bay's first meeting with Minnesota this season, the latest that the first game has come between the teams in the history of the series (since 1961).
- The teams will also face off in Minnesota in the season finale. It marks the first time in the series that both season meetings will come in December.
- Sunday will mark the first time the teams have squared off in a noon kickoff at Lambeau Field since 2007. Three of the last four meetings in Green Bay (2008, 2010-11) have been prime-time matchups.
- The Packers have won 17 of their last 18 regular-season games (.944) at Lambeau Field and 23 of their last 25 (.920) at home.
- ► Green Bay has won 24 of its last 29 regular-season games overall (.828). the best record in the league over that span.
- ▶ The Packers' are coming off a 38-10 loss to the N.Y. Giants this past Sunday night, one that ended Green Bay's five-game winning streak.
- ► Green Bay currently sits at No. 2 in the NFC North with its 7-4 mark, one game behind Chicago (8-3) and one game ahead of Minnesota (6-5).

## AN EVENLY MATCHED SERIES

Through 102 meetings, which includes one postseason game, the Packers hold a 53-48-1 advantage over the Vikings in the all-time series.

- Fans can bet on a back-and-forth contest when the teams meet. In fact, 15 of the last 19 regular-season meetings have been decided by seven points or less, the lone exceptions being the Packers' 34-0 win at Lambeau Field in 2007, Minnesota's 38-26 win at Green Bay in 2009, Green Bay's 31-3 win at Minnesota in 2010 and the Packers' 45-7 victory at Lambeau last season.
- The Packers have swept the season series in four of six seasons under Head Coach Mike McCarthy (2006-07, 2010-11).
- ► Green Bay has won four straight against the Vikings, its longest streak since a five-game winning streak vs. Minnesota from 2006-08.
- ► Green Bay's 38-point win (45-7) over Minnesota last season in Week 10 was the largest margin of victory by either team in the history of the series.

## WITH THE CALL

FOX Sports, now in its 19th season as an NFL network television partner, will broadcast the game to a regional audience.

- ► Play-by-play man Joe Buck and color analyst Troy Aikman will have the call from the broadcast booth with Pam Oliver reporting from the sidelines.
- ► Milwaukee's WTMJ (620 AM), airing Green Bay games since 1929, heads up the 53-station Packers Radio Network, with Wayne Larrivee (play-by-play) and two-time Packers Pro Bowler Larry McCarren (color) calling the action. The duo enters its 14th season of broadcasts together across the Packers Radio Network, which covers 44 markets in six states.
- Sports USA radio will air the game across the country. Adam Amin (play-by-play) and Ross Tucker (analyst) will call the action.
- ► The broadcast is also available on Sirius Satellite Radio (Channel 91) as part of the network's NFL Sunday Drive.
- ▶ DIRECTV subscribers can watch the game in HD on Channel 705.

## **REGULAR SEASON**

<u>Date</u>	Opponent	Time (CT)	TV
Sun., Sept. 9	SAN FRANCISCO 49ERS	L, 22-30	(70,523)
Thu., Sept. 13	CHICAGO BEARS (Gold Pkg.)	W, 23-10	(70,543)
Mon., Sept. 24	at Seattle Seahawks	L, 12-14	(68,218)
Sun., Sept. 30	NEW ORLEANS SAINTS	W, 28-27	(70,571)
Sun., Oct. 7	at Indianapolis Colts	L, 27-30	(67,020)
Sun., Oct. 14	at Houston Texans	W, 42-24	(71,702)
Sun., Oct. 21	at St. Louis Rams	W, 30-20	(64,359)
Sun., Oct. 28	JACKSONVILLE JAGUARS	W, 24-15	(70,464)
Sun., Nov. 4	ARIZONA CARDINALS (Gold Pkg.)	W, 31-17	(70,504)
Sun., Nov. 11	Open Date		
Sun., Nov. 18	at Detroit Lions	W, 24-20	(63,716)
Sun., Nov. 25	at New York Giants	L, 10-38	(80,365)
Sun., Dec. 2	MINNESOTA VIKINGS	12 p.m.	FOX
Sun., Dec. 9	DETROIT LIONS	7:20 p.m.	NBC
Sun., Dec. 16	at Chicago Bears	12 p.m.	FOX
Sun., Dec. 23	TENNESSEE TITANS	*12 p.m.	CBS
Sun., Dec. 30	at Minnesota Vikings	*12 p.m.	FOX
*—Start time a	nd broadcast may shift due to NF	L flexible sch	eduling

#### **NFL POSTSEASON**

Jan. 5-6	AFC and NFC Wild Card Playoffs	
Jan. 12-13	AFC and NFC Divisional Playoffs	
Jan. 20	AFC and NFC Championship Games	
Jan. 27	AFC-NFC Pro Bowl at Aloha Stadium, Honolulu	
Feb. 3 Super Bowl XLVII, Mercedes-Benz Superdome, New Orleans, La.		







## **GETTING IT DONE IN THE DIVISION**

With its current nine-game winning streak in NFC North games, Green Bay has **set the franchise record** for the longest divisional winning streak.

► A look at the longest winning streaks in franchise annals by the Packers since the league went to a divisional format in 1967:

<u>Seasons</u>	<b>Divisional Winning Streak</b>
1. 2010-current	9
2t. 1996-97	8
2t. 2001-02	8
4. 1997-98	7

▶ A glance at the top current divisional winning streaks in the NFL:

<u>Team</u>	<b>Divisional Winning Streak</b>
<ol> <li>Baltimore</li> </ol>	12
2. Green Bay	9
3. New England	8

- ▶ During their current nine-game divisional winning streak, the Packers have outscored their opponents by a combined total of 269 to 161 and have a combined turnover differential of plus-13.
- ► Green Bay went 6-0 in NFC North games in 2011, the first time that the Packers had posted an undefeated record in their division since the NFL went to a divisional format in 1967. Green Bay became the first team to sweep the NFC North/Central since the 1987 Chicago Bears (7-0).
- ► The Packers have a 29-9 (.763) regular-season record against NFC North opponents under Head Coach **Mike McCarthy**, a divisional mark that ranks **No. 2 in the NFL** since 2006:

<u>Team</u>	W-L Record	Pct.
1. New England	32-8	.800
2. Green Bay	29-9	.763
3. San Diego	29-12	.707

► The Packers have won 16 of 19 NFC North games at home under McCarthy, the No. 2 home divisional mark in the league over that span:

<u>Team</u>	W-L Record	Pct.
1. New England	17-3	.850
2. Green Bay	16-3	.842
3. Indianapolis	15-4	.789

► Green Bay has won 13 of 19 NFC North games away from Lambeau Field under McCarthy, which is the No. 5 road divisonal mark in the league since 2006:

<u>Team</u>	W-L Record	Pct.
1. New England	15-5	.750
2. Philadelphia	14-5	.737
3. San Diego	15-6	.714
4. N.Y. Giants	14-6	.700
5. Green Bay	13-6	.684

## HOME COOKING

The Packers enter Sunday's game with the Vikings having won 17 of their last 18 and 23 of their last 25 games at Lambeau Field in the regular season.

► Green Bay's .920 winning percentage (23-2) at home since Week 10 of 2009 is **tied for No. 1 in the NFL** over that span:

<u>Team</u>	W-L Record	<u>Pct.</u>
1t. Green Bay	23-2	.920
1t. Baltimore	23-2	.920
3. New England	22-2	.917

- ► Green Bay's 21-3 mark at home from 2009-11 was the best by the club over a three-year span since it posted the same mark from 2000-02.
- ► The Packers have averaged 31.4 points per game at home since 2009, No. 3 in the league over that span. Green Bay has posted 30-plus points in 14 of 29 home games since '09 and eight 40-point games.

<u>Team</u>	Points Per Game (Since 2009)
1. New England	32.5
2. Green Bay	31.4
3. New Orleans	30.6

▶ The defense has done its part as well at home since 2009, generating 72 turnovers at Lambeau Field. With Green Bay's offense posting only 31 giveaways over that span, the Packers have a plus-41 turnover ratio at home, No. 1 in the league since '09.

<u>Team</u>	TO Differential/Home (Since 2009)
1. Green Bay	plus-41
2. New England	plus-38
3. San Francisco	plus-36

► Green Bay has generated at least two takeaways in 20 of 29 home games since 2009. The Packers have a 19-1 mark (.950) in those games.

## STAT OF THE WEEK

- QB Aaron Rodgers' first career start and victory came vs. Minnesota on Sept. 8, 2008, and he has had a high level of productivity against the Vikings ever since.
- ►In eight career starts vs. Minnesota, Rodgers has a combined 116.5 passer rating. He has completed 175 of 251 passes (69.7 percent) for 2,172 yards and 19 TDs with just three INTs.
- ► Rodgers has been particularly efficient in the last three games against the Vikings, connecting on 69 of 91 passes (75.8 percent) for 886 yards and 11 TDs with zero INTs for a 145.4 passer rating.
- ►He posted a passer rating of 140.0 or better in each of those three contests, becoming the first NFL quarterback since the 1970 AFL-NFL merger to register a 140-plus passer rating in three consecutive games against the same opponent (according to the Elias Sports Bureau).
- ▶ Rodgers has a career passer rating of 110.1 in divisional games, the best by a QB in league history since the NFL went to a divisional format in 1967. He has completed 543 of 779 passes (69.7 percent) for 6,496 yards, 53 TDs and 14 INTs in NFC North contests.

# THE DOPE SHEET (1941)

## **VIKINGS AT PACKERS - WEEK 13**

## **SACKING PACK**

Through Week 12, the Packers rank **No. 3 in the league** in both sacks and sack yardage:

<u>Team</u>	Sacks (2012)
1. Denver	37
2. Cincinnati	35
3. Green Bay	34

<u>Team</u>	Sack Yardage (2012)
1. Denver	251
2. Cincinnati	228
3. Green Bay	222

- ▶The Packers' 34 sacks are the most through 11 games since the team posted the same number in the opening 11 contests in 2006. The last time Green Bay recorded more than 34 sacks in the first 11 games was in 2001 (42 sacks).
- ► Green Bay's top sack season (since 1963) came in 2001, when the Packers registered 52 sacks as a team.
- ▶ Of Green Bay's 34 sacks this season, 11 have come on first down (tied for No. 4 in the NFL) and 14 have come on second down (No. 1 in the league).
- ►The Packers have had 14 different players register at least one full sack this season. That is No. 2 in the NFL this season behind only the Browns:

<u>Team</u>	Players With A Sack
1. Cleveland	16
2. Green Bay	14
3t. Cincinnati, St. Louis	12

►With the 14 players, the Packers are tied for the No. 2 single-season mark in franchise history, trailing only the 1987 squad (strike season):

<u>Season</u>	Packers With A Sack
1. 1987	15
2t. 2003, 2009, 2010, <b>2012</b>	14

► Since 2010, the Packers have registered 110 sacks as a team, which is tied for No. 3 in the league over that span behind only the N.Y. Giants and St. Louis Rams:

<u>Team</u>	Sacks (Since 2010)
1. N.Y. Giants	124
2. St. Louis	113
3t. Green Bay	110
3t. Detroit	110
5. Miami	109

## STANDING TALL

An area that the Packers have shown significant improvement in since the start of the season is run defense, with the team currently checking in at No. 11 in the league (103.8 ypg) in the category.

►After allowing 407 yards on the ground in the opening three games (135.7 ypg, No. 26 in the league), Green Bay has given up 735 yards rushing over its last eight contests, an average of 91.9 yards per game.

<u>Team</u>	Rushing Yards/Game (Since Week 4)
1. Pittsburgh	87.9
2. Washington	88.1
<ol><li>San Francisco</li></ol>	91.1
4. Green Bay	91.9
5. Tampa Bay	94.4

<u>Team</u>	Opp. Yards/Carry (Since Week 4)
1. Pittsburgh	3.50
2. San Francisco	3.70
3. Denver	3.70
4. Tampa Bay	3.72
5. Green Bay	3.83

- ► Since 2009, Green Bay ranks **No. 9 in the NFL** in run defense with an average of 103.4 yards allowed on the ground per game.
- ► Green Bay has held its opposition to less than 100 yards rushing in nearly half of its games (29 of 59, 49.2 percent) since 2009. The Packers have a 24-5 record (.828) in those games.
- ► The Packers have allowed only one back to rush for 100 yards this season (49ers RB Frank Gore, Week 1), which is tied for No. 2 in the NFL.
- ► Green Bay's defense will be put to the test this Sunday by Vikings RB Adrian Peterson, who ranks No. 1 in the NFL with 1,236 rushing yards.

## **COMING ON STRONG**

After getting off to a slower start this season by his standards (87.0 rating in the first three games), QB **Aaron Rodgers** has put together a solid eight-game stretch, completing 174 of 264 passes (65.9 percent) for 2,093 yards and 25 TDs with five INTs for a 113.7 passer rating.

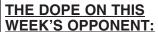
► A look at where Rodgers' numbers stack up in the league since Week 4:

Quarterback	Passer Rating
1. Aaron Rodgers, GB	113.7
2. Peyton Manning, DEN	112.3
3. Drew Brees, NO	108.2

<b>Quarterback</b>	Passing TDs
1. Aaron Rodgers, GB	25
2. Drew Brees, NO	24
3. Peyton Manning, DEN	21

<u>Quarterback</u>	TD/INT Ratio
1. Tom Brady, NE	10.00 (20/2)
2. Aaron Rodgers, GB	5.00 (25/5)
3. Josh Freeman, TB	4.25 (17/4)





Packers vs. Vikings:

All-time regular season: 53-47-1

All-time, postseason: 0-1 All-time, in Green Bay:

19-17-1

Streaks: The Packers have won the

last four meetings.

Last meeting, regular season:

Nov. 14, 2011, at Lambeau Field; Packers won, 45-7

## **COACHES CAPSULES**

**Mike McCarthy:** 75-40-0, .652, (incl. 5-3 postseason); 7th NFL season **Leslie Frazier:** 12-21-0, .364; 3rd NFL season (interim coach in 2010)

Head to Head: McCarthy 2-0

vs. Opponent: McCarthy 9-3 vs. Vikings; Frazier 0-2 vs. Packers

MIKE McCARTHY...Is in seventh year as the Packers' 14th head coach.

- ▶ Joined Vince Lombardi and Mike Holmgren as the only coaches to guide the Packers to a Super Bowl title with a win over Pittsburgh in Super Bowl XLV.
- ► Has led the Packers to playoff appearances in four of his six seasons as the helm, and the team's four postseason berths over the past five seasons are the most by an NFC team.
- ► His .652 winning percentage (including playoffs) ranks No. 4 among active NFL coaches (min. 50 games).
- ▶ One of only two coaches, along with New Orleans' Sean Payton, to have his offense ranked in the top 10 in total yardage each season from 2006-11.
- ► Was named Packers head coach on Jan. 12, 2006, his first head-coaching job after 13 years as an NFL assistant.
- ▶ Became the first Packers coach since Lombardi to lead the team to a championship game in his second season (2007).

**LESLIE FRAZIER**...Is in third year as the Vikings' eighth head coach (served as the interim coach for the final six games in 2010).

- ➤ Served as Minnesota's defensive coordinator for four seasons (2007-10) and led the Vikings to top-10 finishes in total defense each season from 2008-10.
- ► Coached with the Philadelphia Eagles (1999-2002), Cincinnati Bengals (2003-04) and Indianapolis Colts (2005-06) before coming to Minnesota. In 12 seasons as NFL coach, has suffered a losing season only twice.
- ► Has coached on seven playoff teams and been a part of six division championships in his first 13 seasons as an NFL coach.
- ▶ Played defensive back for the Chicago Bears (1981-86) and was a member of Chicago's Super Bowl XX team.

## THE PACKERS-VIKINGS SERIES

- ▶ This marks the 103rd overall meeting between the border rivals.
- ► Few, if any, rivalries in sports have exhibited more parity. The Packers own a slight advantage over the Vikings (53-48-1, including playoffs) in the all-time series.
- ► The Packers' five-game winning streak that was snapped in 2008 was the longest streak for either team since the Packers won five straight from 1983-85.
- ► The series began when the Vikings entered the league in 1961, and Vince Lombardi's Packers won nine of the first 10.
- ► Over the last 18 seasons (1994-2011), these teams have accounted for 13 NFC Central/North division championships.


## **NOTABLE CONNECTIONS**

Packers LB Robert Francois entered the league as a non-drafted free agent with the Vikings in 2009...Packers C Jeff Saturday played for the Colts with Vikings G Charlie Johnson and when Vikings head coach Leslie Frazier and defensive coordinator Alan Williams were on the staff in Indianapolis...Packers tight ends coach Jerry Fontenot played for the Bengals in 2004 when Frazier was on Cincinnati's staff...Fontenot was a teammate of Vikings special assistant to the head coach/linebackers Mike Singletary with the Bears...Singletary coached with Packers head coach Mike McCarthy and quarterbacks coach Ben McAdoo on the San Francisco staff in 2005...Vikings tight ends coach Jimmie Johnson played for Kansas City for one season (1994) when McCarthy was an offensive asst. there...Packers assistant offensive line coach Joel Hilgenberg's uncle, Wally, played linebacker for the Vikings for for 12 seasons (1968-79)...Vikings special teams coordinator Mike Priefer's father, Chuck, was an assistant coach for the Packers from 1984-85...Vikings defensive backs coach Joe Woods held the same post at Western Michigan when Packers WR Greg Jennings played there...Packers defensive coordinator Dom Capers and Vikings linebackers coach Fred Pagac coached on the staff together at Ohio State in the early 1980s...Pagac coached in Oakland when Packers DB Charles Woodson played for the Raiders...Vikings asst. defensive line coach Diron Reynolds' brother, Jamal, was selected in the first round by the Packers in 2001...Packers running backs coach Alex Van Pelt played for the Bills when Vikings running backs coach James Saxon was on Buffalo's staff...Packers defensive line coach Mike Trgovac and Vikings offensive line coach Jeff Davidson coached on the staff together in Carolina...Trgovac was on the staff with Vikings strength and conditioning coach Tom Kanavy in Philadelphia and when Johnson played tight end for the Eagles...Former college teammates include Packers LB Clay Matthews and Vikings DE Everson Griffen, FB Rhett Ellison and T Matt Kalil (Southern California), Packers TE Jermichael Finley and Vikings DE Brian Robison (Texas), Packers DE Ryan Pickett and Vikings CB Antonie Winfield and WR Michael Jenkins (Ohio State), Packers LB A.J. Hawk and Jenkins (Ohio State), Packers TE D.J. Williams and Vikings WR Jarius Wright (Arkansas), Packers DE Mike Daniels and LB Dezman Moses and Vikings DT Christian Ballard and TE Allen Reisner (Iowa), and Packers LB Terrell Manning and Vikings LB Audie Cole (North Carolina State)...Packers area scout Lee Gissendaner went to training camp with the Vikings in 1996 and spent parts of that season on Minnesota's practice squad...Green Bay director of research and development Mike Eayrs (similar capacity, 1985-99) previously worked for the Vikings, as did Packers VP of football administration/player finance Russ Ball (1999-2000) and VP of sales and marketing Tim Connolly (1998-99).

## LAST MEETING, IN GREEN BAY

Nov. 14, 2011, at Lambeau Field; Packers won, 45-7.

- ► The Packers' 38-point win in the *Monday Night Football* contest was the largest margin of victory by either club in the history of the series.
- ►QB Aaron Rodgers threw for 250 yards and four TDs on 23-of-30 passing (76.7 percent) for a 140.3 passer rating. It marked his third straight game with a 140-plus rating as he joined Kurt Warner as the only QBs in NFL history to accomplish that feat in a single season.
- ►WR Randall Cobb kicked off the scoring with an 80-yard punt return for a TD early in the first quarter. With the score, he became the first rookie in team history to post a kickoff return and a punt return for a TD in the same season.
- ►LB Clay Matthews led the defense with two sacks and CB Tramon Williams registered an interception as Green Bay limited the Vikings to 14 first downs and 266 total net yards on the night.



## **VIKINGS AT PACKERS - WEEK 13**

## FEWER FLAGS ON THE FIELD

After setting franchise records for fewest penalties and fewest penalty yards in 2011, Green Bay got off to a slow start in that area with 40 penalties for 390 yards in the first five games this season (fourth-most penalties and the most penalty yards in the league through Week 5).

- ▶But during their last six games, the Packers have shown significant improvement in the area of penalties. Since Week 6, Green Bay has been penaltized 29 times for 248 yards, an average of 4.8 penalties and 41.3 penalty yards per game.
- ►A look at where the Packers rank in penalties and penalty yards since Week 6 this season:

<u>Team</u>	Penalties (Since Week 6)
1. N.Y. Giants	22
2. Atlanta	23
3. Green Bay	29
4. Seattle	30
5t. Houston, Miami	32

<u>Team</u>	Penalty Yards (Since Week 6)
1. N.Y. Giants	164
2. Atlanta	183
3. Seattle	218
4. Minnesota	220
5. San Diego	240
6. Green Bay	248

- ▶In 2011, the Packers tied Indianapolis for the fewest penalties in the league with 76, and Green Bay's 591 penalty yards were the second fewest in the NFL behind only the Colts' 549.
- ► Both totals for Green Bay set 16-game franchise records, topping the previous season lows of 78 penalties in 2010 and 604 penalty yards in 1995.
- ►In 2010, Green Bay was penalized just 78 times (tied for No. 3 in the NFL) for 617 yards (No. 3). That was a marked improvement from 2009, when the Packers were the most-penalized team in the league with 118 penalties for 1,057 yards (No. 31).
- ► A glance at where the Packers rank in the league in both categories since 2010:

<u>Team</u>	Penalties (Since 2010)
1. Atlanta	190
2. Miami	216
3. Green Bay	223
4t. Indianapolis, Jacksonville	224
6. N.Y. Giants	234

<u>Team</u>	Penalty Yards (Since 2010)
1. Atlanta	1,677
2. Indianapolis	1,829
3. Green Bay	1,846
4. Miami	1,889
5. San Diego	1,937

## **PUT IN ON THE BOARD**

After posting 57 points in the first three games, an average of 19.0 points per contest, the Packers have come on strong of late in that area.

►In its last eight games, Green Bay has scored 216 points, a 27.0-point average that ranks **No. 6 in the league** over that span:

<u>Team</u>	Points Per Game (Since Week 4)
<ol> <li>New England</li> </ol>	40.6
2. Tampa Bay	31.3
<ol><li>Denver</li></ol>	30.1
4. Houston	29.9
5. New Orleans	28.1
6. Green Bay	27.0
7. N.Y. Giants	26.4
8. San Francisco	25.8
9. Chicago	25.4
10. Atlanta	25.0

- ▶Through Week 3, the Packers were tied for No. 26 in the league with their average of 19.0 points per game. Green Bay has moved up to No. 13 in the league rankings with its scoring average of 24.8 points per game this season.
- ► The Packers have finished in the top 10 in the NFL in scoring each of the past five seasons (2007-11).

#### **ROAD RUN**

Sunday's loss at the N.Y. Giants snapped the Packers' three-game road winning streak. Green Bay has won 10 of its last 14 regular-season games away from Lambeau Field.

► A look at the top regular-season road records in the league since 2011:

<u>Team</u>	W-L Record	Pct.
1t. Houston	10-3	.769
1t San Francisco	10-3	.769
3t. Green Bay	10-4	.714
3t. New England	10-4	.714
5t. Atlanta	9-5	.643
5t. Denver	9-5	.643

▶The top road marks in the league since the start of the 2010 postseason:

<u>Team</u> 1. San Francisco	W-L Record 10-3	<u>Pct.</u> .769
2. Green Bay	13-4	.765
3t. Houston	10-4	.714
3t. New England	10-4	.714
5. N.Y. Giants	10-5	.667

- ► Green Bay has a 3-3 record away from Lambeau Field this season. In four of six seasons (2006-07, 2009, 2011) under Head Coach **Mike**McCarthy, the team has finished with a mark of .500 or better on the road
- ► The Packers posted a league-best 7-1 road record in 2011, with the seven road victories setting a single-season franchise record.



## **RED HOT INSIDE THE RED ZONE**

The Packers are once again having a productive season in the red zone, converting 19 of 30 opportunities in 2012.

▶Green Bay's 63.3 conversion percentage inside the 20 ranks No. 4 in the NFL through Week 12:

<u>Team</u>	Red-Zone TD Efficiency
1. New Orleans	73.5 (25-34)
2. New England	67.3 (35-52)
3. Tampa Bay	66.7 (22-33)
4. Green Bay	63.3 (19-30)
5. Detroit	62.5 (25-40)

- ► Over their past eight games, the Packers have scored touchdowns on 15 of 23 red-zone opportunities (65.2 percent).
- ▶ Dating back even further, Green Bay has a 67.6 touchdown percentage in the red zone (46 of 68) over its past 20 regular-season games.
- ► A look at the top red-zone percentages in the league since Week 9 of last season:

<u>Team</u>	Red-Zone TD Efficiency
1. Green Bay	67.65 (46-68)
2. New Orleans	67.60 (48-71)
3. Tampa Bay	66.67 (34-51)

► In 2011, the Packers ranked **No. 1 in the NFC** and **No. 3 in the NFL** in red-zone efficiency:

<u>Team</u>	Red-Zone TD Efficiency
1. N.Y. Jets	65.5 (36-55)
2. New England	65.3 (47-72)
3. Green Bay	65.2 (43-66)

- ► Last season marked the fourth straight top-10 finish in the category for the Packers. In 2010, Green Bay checked in at No. 6 in the NFL at 60.4. The team finished No. 9 in 2009 (54.8) and No. 6 in 2008 (60.4).
- ► Green Bay was one of only two teams in the NFL (Tennessee) to finish in the top 10 in red-zone efficiency each year from 2008-11.
- ► A look at the top red-zone percentages in the league **since 2008**:

<u>Team</u>	Red-Zone TD Efficiency	
1. Green Bay	60.6 (157-259)	
2. Detroit	60.5 (127-210)	
3. Indianapolis	60.3 (140-232)	

▶ Of the Packers' five best TD-efficiency marks in the red zone since 1995, three have come under Head Coach Mike McCarthy:

<u>Season</u>	Red-Zone TD Efficiency
1. 1995	66.67 (40-60)
2. 2004	65.38 (34-52)
3. 2011	65.15 (43-66)
4. 2008	60.42 (29-48)
5. 2010	60.38 (32-53)

## AT THE HELM

Having led Green Bay to the playoffs in four of his six seasons as head coach, **Mike McCarthy** is joined by Vince Lombardi and Mike Holmgren as the only coaches to guide the Packers to a Super Bowl win with a victory over Pittsburgh in Super Bowl XLV.

- ►McCarthy led the Packers to a Super Bowl win in his fifth season in Green Bay (2010), the same point that Holmgren led the Packers for the first time to the NFL title game in 1996.
- ► McCarthy joined Pittsburgh's Bill Cowher (2005) as the only Super Bowlwinning coaches to lead their respective teams to three road wins as the No. 6 seed in the postseason en route to a world title.
- ► The Packers' 21-14 win at Chicago in the 2010 season was their second NFC Championship Game appearance in four seasons, the only team in the conference to do so over that span.
- ►Including playoffs, McCarthy has a 75-40 record since taking over as head coach in 2006, a .652 winning percentage that ranks No. 4 among current NFL head coaches (minimum 50 games):

<u>Coach</u>	Winning Pct.
1. John Harbaugh, BAL	.687 (57-26)
2. Mike Smith, ATL	.679 (53-25)
3. Mike Tomlin, PIT	.667 (66-33)
4. Mike McCarthy, GB	.652 (75-40)
5. Bill Belichick, CLE/NE	.651 (200-107)

- ► McCarthy's .625 winning percentage in the playoffs (5-3) ranks No. 3 in franchise history behind only the legendary Lombardi (9-1, .900) and Holmgren (9-5, .643). With the five postseason wins, McCarthy trails only Lombardi and Holmgren (nine each) for the most in Packers annals.
- ► With 75 overall wins, McCarthy ranks No. 4 in team history:

Coach 1. Curly Lambeau, 1921-49 2. Vince Lombardi, 1959-67	Overall Wins 212 98
3. Mike Holmgren, 1992-98 4. Mike McCarthy, 2006-12 5. Mike Sherman, 2000-05	84 <b>75</b> 59

► McCarthy won his 75th career game (including playoffs) at Detroit in Week 11, tying Philadelphia's Andy Reid for the fastest to 75 wins among active NFL head coaches:

<u>Coach</u>	Games Needed For 75 Wins
1t. Mike McCarthy, GB	114
1t. Andy Reid, PHI	114
3. Mike Shanahan, OAK/DEN	/WAS 119
4. Tom Coughlin, JAX/NYG	140

► A look at where McCarthy ranks among Packers head coaches:

Coach	Games Needed For 75 Wins
1. Vince Lombardi	102
2. Mike Holmgren	111
3. Mike McCarthy	114
4. Curly Lambeau	117

# THE DOPE SHEET (1941)

## **VIKINGS AT PACKERS - WEEK 13**

## **PROLIFIC PACKERS**

Over the past two-plus seasons, Green Bay has been one of the most productive offenses in the NFL.

► A glance at where the Packers rank in several offensive categories since 2010:

<u>Team</u>	Points Per Game
1. New England	33.4
2. New Orleans	28.8
3. Green Bay	28.4

<u>Team</u>	30-Point Games
1. New England	31
2. New Orleans	21
3. Green Bay	19

<u>Team</u>	40-Point Games
1t. Green Bay	9
1t. New England	9
3t. Detroit, New Orleans	6

<b>Total Touchdowns</b>
175
150
150

<u>Team</u>	Passing Touchdowns
1. Green Bay	111
2. New Orleans	110
3. New England	100

<u>Team</u>	Net Yards Per Game
1. New Orleans	410.1
2. New England	406.1
3. Philadelphia	384.7
4. Houston	383.3
5. N.Y. Giants	379.3
6. Detroit	379.1
7. San Diego	376.4
8. Green Bay	371.7

<u>Team</u>	Net Passing Yards/Game
1. New Orleans	301.9
2. New England	282.4
3. Detroit	280.5
4. Green Bay	272.4

► A look at Green Bay's regular-season record **since 2006** by point total:

Points Scored	GB Record Since 2006
30-plus	42-2 (.955)
21-29	20-15 (.571)
11-20	5-12 (.294)
10 or less	3-8 (.273)

## **KEEPING THEM OUT**

Since defensive coordinator **Dom Capers** joined the staff in 2009, the Packers have been one of the best defenses in the league when it comes to points and touchdowns allowed.

►The Packers rank No. 4 in the league in scoring defense and No. 5 in the NFL in overall touchdowns allowed since 2009:

<u>Team</u>	Points Allowed Per Game
1. Pittsburgh	16.8
2. San Francisco	17.1
3. Baltimore	17.2
4. Green Bay	19.3
5. Chicago	19.9

<u>Team</u>	Overall TDs Allowed
1. Baltimore	100
2t. Pittsburgh	104
2t. San Francisco	104
4. Chicago	127
5. Green Bay	128

► Green Bay's defense has been particularly stingy when it comes to rushing TDs given up, ranking No. 3 in the NFL in that category since '09:

Team 1. Pittsburgh	Rushing TDs Allowed
2. San Francisco 3. Green Bay	27 <b>30</b>
4. Baltimore 5. Minnesota	33 34

- ► Through Week 12 this season, the Packers have allowed an average of 22.3 points per game, which ranks No. 14 in the league.
- ► The Packers allowed 101 touchdowns from 2009-11, the **fewest** allowed by the team over a three-year span since Green Bay gave up 99 touchdowns from 2001-03.
- ► Last season, the Packers ranked No. 19 in the league in scoring defense at 22.4 points per game.
- ► That came on the heels of a 2010 Super Bowl campaign that saw Green Bay finish No. 2 in the NFL at 15.0 points per game, the team's best scoring-defense mark since its Super Bowl title team of 1996 (13.1 ppg.).
- ► It was the second consecutive top-10 finish in scoring defense for the Packers after they ranked No. 7 in the league in 2009 at 18.6 ppg.
- ► Green Bay is 48-9 (.842) under Head Coach **Mike McCarthy** when it allows 20 or fewer points and 66-18 (.786) when it allows less than 30 points. A look at the Packers' regular-season record **since 2006** by points allowed:

Points Allowed	GB Record Since 2006
10 or less	19-1 (.950)
11-20	29-8 (.784)
21-29	18-9 (.667)
30-plus	4-19 (.174)





## **BIG-PLAY WAYS**

WR **Jordy Nelson** has posted 45 catches for a team-high 648 yards (14.4 avg.) and six TDs this season, despite missing the Week 8 contest and most of Week 9 due to injuries.

- ► Nelson led the team with 15 TD receptions in 2011, a total that also ranked No. 3 in the NFL. His TD total ranked No. 3 in franchise history behind only Sterling Sharpe (18 in 1994) and Don Hutson (17 in 1942).
- ► A look at where Nelson ranks in the NFL in touchdown catches since 2011:

<u>Player</u>	Receiving TDs
1. Rob Gronkowski, NE	27
2. Jordy Nelson, GB	21
3. Calvin Johnson, DET	20
4. Jimmy Graham, NO	19
5t. Victor Cruz, NYG; A.J. Green, CIN	17

- ▶ Nelson matched his career high with three TD catches this season at Houston in Week 6, his second three-TD catch game over a span of seven-regular-season games (also Week 17 in 2011).
- Nelson became the first NFL player to register two three-TD grab games over a seven-game span since Washington WR Santana Moss (2005-06). The last Packer to accomplish the feat was Sharpe in 1994.
- ► Since Week 16 last season, Nelson has caught 10 TD passes, **tied for** No. 2 in the league over that span:

<u>Player</u>	Receiving TDs
1. Rob Gronkowski, NE	12
2t. Jordy Nelson, GB	11
2t. Marques Colston, NO	11
4t. James Jones, GB	10
4t. Victor Cruz, NYG	10
4t. Jimmy Graham, NO	10
4t. A.J. Green, CIN	10

► Nelson ranks No. 2 in the league in TD catches and No. 5 in receiving yards per game at home since 2011:

<u>Player</u>	Receiving TDs (Home)
1. Rob Gronkowski, NE	15
2. Jordy Nelson, GB	14
3. Jimmy Graham, NO	12

<u>Player</u>	Rec. Yards/Game (Home)
1. Andre Johnson, HOU	97.6
2. Roddy White, ATL	93.2
3. Victor Cruz, NYG	91.4
4. Calvin Johnson, DET	88.5
5. Jordy Nelson, GB	88.1

▶In Week 6 of 2011 vs. St. Louis, Nelson moved into a tie for the No. 2 spot in team history for the most 80-yard TD catches with the third of his career. WR **Greg Jennings** holds the career franchise mark with four.

- ►All three of those touchdown catches came over an eight-game span in the regular season (Week 16, 2010-Week 6, 2011). According to the Elias Sports Bureau, Nelson was the **first NFL player since the 1970 AFL-NFL merger** to have three 80-yard TD catches over an eight-game span in the regular season.
- ► With three TD grabs of 80-plus yards during his career, Nelson is tied for No. 2 among active NFL players, a list that includes two of his teammates:

<u>Player</u>	80-Yard TD Catches
<ol> <li>Greg Jennings, GB</li> </ol>	4
2t. Jordy Nelson, GB	3
2t. Donald Driver, GB	3
2t. Mike Wallace, PIT	3

► Nelson ranks **No. 5 in the league** (min. 100 receptions) in receiving average **since 2011** with a 16.9-yard average per catch.

## **SPREADING THE WEALTH**

Through 11 games this season, Green Bay's air attack has been a balanced one, with three wide receivers on pace for 60-catch campaigns.

- ► The Packers are the only team in the league to have three wide receivers with 40-plus receptions in 2012 (WR Randall Cobb, 58; WR Jordy Nelson, 45; WR James Jones, 42).
- ▶ Only once in the history of the franchise have the Packers had three WRs with 50-plus receptions each in a single season (WR **Greg Jennings**, WR **Donald Driver** and Jones in 2010).
- Last year's record-setting Green Bay offense featured **five WRs** with 25-plus receptions each for the first time in franchise history. Nelson (68) led the way with Jennings (67), Jones (38), Driver (37) and Cobb (25) coming in behind him.
- ▶The Packers set single-season franchise records in 2011 with 3,667 yards receiving and 38 receiving TDs coming from their wide receivers, easily eclipsing the previous marks of 3,215 yards in 2004 and 26 TDs in 1994. The yardage and TD totals also led the NFL in 2011.
- ► A look at where Green Bay's production from the wide receiver position ranks this season:

<u>Team</u>	Rec. Yards from WRs (2012)
1. Indianapolis	2,341
2. Denver	2,210
3. Detroit	2,204
4. Atlanta	2,177
5. Dallas	2,164
6. N.Y. Giants	2,111
7. Cincinnati	1,978
8. New Orleans	1,964
9. Tampa Bay	1,929
10. Green Bay	1,927

<u>Team</u> 1. Green Bay	Rec. TDs from WRs (2012)
2t. Denver, Cincinnati	19
4. New Orleans	15
5. Tampa Bay	14

# THE DOPE SHEET (1941)

## **VIKINGS AT PACKERS - WEEK 13**

## AMONG THE LEADERS ONCE AGAIN

Coming off one of the finest campaigns by a quarterback in NFL history, QB **Aaron Rodgers** once again finds himself leading the league or near the top in several categories this season through Week 12:

<u>Quarterback</u>	Passer Rating
1. Aaron Rodgers, GB	105.6
2. Tom Brady, NE	105.0
3. Peyton Manning, DEN	104.8

<u>Quarterback</u>	Passing TDs
1. Drew Brees, NO	31
2. Aaron Rodgers, GB	28
3. Peyton Manning, DEN	27

Quarterback	Touchdown Pct.
1. Aaron Rodgers, GB	7.4
2. Drew Brees, NO	7.0
3. Peyton Manning, DEN	6.4

<u>Quarterback</u>	TD/INT Ratio
1. Tom Brady, NE	7.00 (21/3)
2. Aaron Rodgers, GB	4.50 (27/6)
3. Ben Roethlisberger, PIT	4.25 (17/4)

<u>Quarterback</u>	Completion Pct.
1. Alex Smith, SF	70.0
2. Matt Ryan, ATL	68.5
3. Peyton Manning, DEN	67.7
4. Robert Griffin III, WAS	67.5
5. Philip Rivers, SD	66.8
6. Aaron Rodgers, GB	66.5

<u>Quarterback</u>	Interception Pct.
1. Tom Brady, NE	0.71
2. Ben Roethlisberger, PIT	1.27
3. Robert Griffin III, WAS	1.31
4. Kevin Kolb, ARI	1.64
5. Joe Flacco, BAL	1.79
6. Aaron Rodgers, GB	1.85

- ▶ Rodgers threw 25 TD passes in the first nine games, the second straight year he had thrown 25-plus TDs in the opening nine contests. He is the **first quarterback in NFL history** to post 25-plus TD passes in his team's first nine games in two different seasons (28 TD passes in 2011).
- ► In 2011, Rodgers connected on 343 of 502 passes (68.3 percent) for 4,643 yards and a career-high 45 TDs with six INTs in 2011 on his way to earning NFL Most Valuable Player honors from *The Associated Press*.
- ▶ Rodgers' 122.5 passer rating in 2011 set an NFL single-season record:

Quarterback 1. Aaron Rodgers, GB, 2011	Passer Rating 122.5
2. Peyton Manning, IND, 2004	121.1
3. Tom Brady, NE, 2007	117.2

- ► With the 45 TD passes in 2011, Rodgers set the **single-season team** record (Brett Favre, 39, 1996). The total ranked No. 5 in NFL annals.
- ► Rodgers' 4,643 passing yards in 2011 were a **franchise record** (Lynn Dickey, 4,458 in 1983). Rodgers now has two of the top three single-season passing yardage marks in franchise history (4,434 in 2009).
- ▶ On his 61-yard TD pass to WR Jordy Nelson this past Sunday against the Giants, Rodgers went over the 20,000-yard mark for his career. He did so on his 2,469th attempt, the third fastest in NFL history:

<u>Quarterback</u>	Attempts At 20,000 Yards
1. Steve Young, TB/SF	2,440
2. Kurt Warner, STL/NYG/ARI	2,443
3. Aaron Rodgers, GB	2,469

- ▶ With eight 300-yard passing games last season, Rodgers set the single-season franchise record, topping Favre's mark of seven (1995, 2007).
- ▶ Rodgers became the first 4,000-yard passer in NFL history to throw six or fewer INTs in that season.
- ► It was also his second season with at least 500 attempts and seven or fewer INTs. He was the only QB in league history to accomplish that feat in two seasons (Jason Campbell, 2008; Brett Favre, 2009).
- ► The Packers have averaged 27.79 points per game in Rodgers' 73 career regular-season starts, No. 2 among QBs since 1950 (min. 50 starts):

<b>Quarterback</b>	Points Per Game
1. Tom Brady, NE	27.95
2. Aaron Rodgers, GB	27.79
3. Norm Van Brocklin, LA/PHI	27.14

► A look at where Rodgers ranks in several categories **since 2011** (min. 500 attempts):

<u>Quarterback</u>	Passer Rating
1. Aaron Rodgers, GB	115.2
2. Drew Brees, NO	105.8
3. Tom Brady, NE	105.3

<u>Quarterback</u>	Touchdowns
1. Drew Brees, NO	77
2. Aaron Rodgers, GB	73
3. Tom Brady, NE	63

<b>Quarterback</b>	Yards/Attempt
1. Aaron Rodgers, GB	8.49
2. Tom Brady, NE	8.27
3. Drew Brees, NO	8.02

<u>Quarterback</u>	Completion Pct.
1. Drew Brees, NO	67.7
2. Aaron Rodgers, GB	67.5
3. Tony Romo, DAL	66.3

<u>Quarterback</u>	TD/INT Ratio
1. Aaron Rodgers, GB	5.62 (73/13)
2. Tom Brady, NE	4.20 (63/15)
3. Drew Brees, NO	3.08 (77/25)



## A RATINGS SUCCESS

Since taking over as the starter in 2008 (73 starts), **QB Aaron Rodgers** has posted more 100-plus passer rating games (min. 15 attempts) than any other quarterback in the league:

Quarterback	100-rating games (Since '08)
1. Aaron Rodgers, GB	43
2. Drew Brees, NO	41
3t. Tom Brady, NE	37
3t. Philip Rivers, SD	37
5. Tony Romo, DAL	29

- ▶ In 2011, Rodgers became the **first NFL quarterback** to start a season with 11 straight 110-rating games since the AFL-NFL merger in 1970. No other QB has done it in more than five games to begin a season.
- ► Rodgers' 11 consecutive 110-rating games were also a single-season NFL record, topping 49ers QB Steve Young's mark of seven straight in 1994.
- ► No quarterback in team history had posted more than five straight 110-rating games in a season, and Rodgers' 12 total games with a 110-plus rating is a single-season team record, topping the previous mark of eight by Brett Favre in 2007.
- ► Rodgers posted a 100-plus passer rating in each of the first 12 games in 2011, a streak that **topped the NFL single-season mark** of nine set by Colts QB Peyton Manning in 2004.
- ▶ Rodgers was the **first NFL quarterback** to record a stretch of four (or more) straight 110-rating games in three straight seasons since the AFL-NFL merger in 1970. No other NFL signal-caller over the past 42 seasons has ever posted four straight 110-rating games in back-to-back seasons, let alone three straight like Rodgers has registered.
- ▶ By posting at least six games with a 110-plus passer rating in each of the last three seasons (2009-11), Rodgers joined Young (1992-94) as the **only quarterbacks since the 1970 merger** with at least six 110-rating games in three consecutive seasons.
- ► Including the postseason, Rodgers has recorded a 110-plus passer rating in 23 of his last 38 starts (22-1 record in those games).
- ► With a 140.3 rating in Week 10 vs. Minnesota last season, Rodgers became just the **second QB in NFL history** to post three consecutive 140-plus rating games (min. 15 attempts) in a season. Rams QB Kurt Warner (1999) is the only other signal-caller to accomplish the feat.
- ► A look at where Rodgers' **2011 season** ranked in league history for 100-plus passer rating games, 110-plus games and 140-plus games:

<u>Quarterback</u>	100-rating games
1. Aaron Rodgers, GB, 2011	13
2t. Steve Young, SF, 1994	12
2t. Tom Brady, NE, 2010	12

Quarterback	110-rating games
1. Aaron Rodgers, GB, 2011	12
2. Steve Young, SF, 1994	11
3. Tom Brady, NE, 2007	10

<u>Quarterback</u>	140-rating games
1t. Aaron Rodgers, GB, 2011	4
1t. Tom Brady, NE, 2007, 2010	4
1t. Roger Staubach, DAL, 1973	4

## TAKING HIS PLACE AMONG THE GAME'S BEST

Rodgers surpassed the 1,500-attempt plateau for his career in 2010, the benchmark to qualify for passer rating in the NFL record book.

► Rodgers has completed 1,633 of 2,492 passes (65.5 percent) in his career for 20,204 yards and 160 touchdowns with 45 interceptions for a 104.4 passer rating in the regular season, **No. 1 in NFL history**:

<u>Quarterback</u> 1. Aaron Rodgers, GB	Career Passer Rating 104.4
2. Tom Brady, NE	97.0
3. Steve Young, TB/SF	96.8
4. Peyton Manning, IND/DEN	95.4
5. Tony Romo, DAL	95.3

- ▶In 2011, Rodgers became only the fourth quarterback in NFL history to register three straight 100-plus passer rating seasons. He joined Peyton Manning (2004-06), Steve Young (1991-94) and Philip Rivers (2008-10).
- With 4,643 passing yards in 2011, Rodgers brought his total in four seasons as a starter to 17,037. That ranks No. 1 in NFL history for the most passing yards by a QB in his first four seasons as a starter, topping the previous mark held by Peyton Manning (16,418, 1998-2001).
- ►In 73 career regular-season starts, Rodgers has eclipsed the century mark in passer rating 43 times and recorded 26 games of 300-plus yards. His 28 games with a 100-plus passer rating in his first 50 starts set an NFL record among quarterbacks whose careers began since 1970, topping the previous mark of 27 held by Dallas QB Tony Romo.
- ►Where Rodgers ranks among active NFL quarterbacks since he took over as the starter in 2008:

Quarterback 1. Drew Brees, NO 2. Philip Rivers, SD 3. Aaron Rodgers, GB	Passing Yards 22,886 20,286 19,875
Quarterback 1. Drew Brees, NO 2. Aaron Rodgers, GB 3. Philip Rivers, SD	Passing TDs 178 <b>159</b> 137
Quarterback 1. Aaron Rodgers, GB 2. Tom Brady, NE 3. Drew Brees, NO	Passer Rating 105.1 104.1 101.0
Quarterback 1. Philip Rivers, SD 2. Aaron Rodgers, GB 3. Tom Brady, NE	<u>Yards/Attempt</u> 8.24 <b>8.17</b> 8.05
Quarterback 1. Drew Brees, NO 2. Aaron Rodgers, GB 3. Philip Rivers, SD	25-yard passes 174 <b>168</b> 159
<ul><li>Quarterback</li><li>1. Michael Vick, PHI</li><li>2. Aaron Rodgers, GB</li><li>3. Cam Newton, CAR</li></ul>	Rushing Yards 1,667 <b>1,323</b> 1,100

# THE DOPE SHEET (YET)

## **VIKINGS AT PACKERS - WEEK 13**

## TAKING CARE OF THE BALL

Since taking over as the starter in 2008, QB **Aaron Rodgers** has been one of the best in the league when it comes to limiting interceptions.

▶Rodgers has thrown just 44 interceptions as a starter. His career INT percentage of 1.78 (45 INTs on 2,492 attempts) ranks No. 1 in NFL history (min. 1,500 attempts):

<u>Quarterback</u>	Career Int. Pct.
1. Aaron Rodgers, GB	1.81
2. Tom Brady, NE	2.06
3. Neil O'Donnell, PIT/NYJ/CIN/TEN	2.11

▶ Rodgers also ranks **No. 1 in league annals** in career TD/INT ratio:

<u>Quarterback</u>	TD/INT Ratio
1. Aaron Rodgers, GB	3.56 (160/45)
2. Tom Brady, NE	2.75 (324/118)
3. Steve Young, TB/SF	2.17 (232/107)

- ► At the time of Rodgers' 150th career TD pass (Week 7 this season), he had thrown just 42 career INTs. That easily bested Dolphins QB Dan Marino's **NFL record** of 69 INTs at the time of his 150th career TD pass.
- ► Rodgers holds two of the three lowest interception percentage marks (min. 200 attempts) in a season in team history:

<u>Quarterback</u>	Season Int. Pct.
1t. Aaron Rodgers, 2011	1.20 (6 INTs, 502 att.)
1t. Bart Starr, 1966	1.20 (3 INTs, 251 att.)
3. Aaron Rodgers, 2009	1.29 (7 INTs, 541 att.)

▶ Rodgers **leads the league** with 39 zero-interception games since 2008:

<u>Quarterback</u>	Zero-INT Games
1. Aaron Rodgers, GB	39
2t. Tom Brady, NE	38
2t. Joe Flacco, BAL	38

## HITTING HIS MARK

Through Week 12, QB **Aaron Rodgers** has completed 252 of 379 passes, a 66.5 completion percentage that ranks No. 6 in the league.

► Rodgers set a single-season franchise record with his 68.3 completion percentage (343-502) in 2011. He holds three of the top five single-season marks in team annals:

<u>Quarterback</u>	Completion Pct.
1. Aaron Rodgers, 2011	68.3
2. Brett Favre, 2007	66.5
3. Aaron Rodgers, 2010	65.7
4. Brett Favre, 2003	65.3
5. Aaron Rodgers, 2009	64.7

► Rodgers ranks **No. 3 in NFL history** in career completion percentage (min. 1,500 attempts), connecting on 1,633 of 2,492 attempts:

<b>Quarterback</b>	Completion Pct.
1. Chad Pennington, NYJ/MIA	66.0
2. Drew Brees, SD/NO	65.7
3. Aaron Rodgers, GB	65.5

## THIRD DOWN IS THE CHARM

QB **Aaron Rodgers** has been one of the most effective signal-callers in the league on third down over the past three-plus seasons, and he is having another prolific season in 2012.

► A glance at where Rodgers ranks on third down this season:

<b>Quarterback</b>	Passer Rating
1. Tom Brady, NE	121.2
2. Ben Roethlisberger, PIT	117.2
3. Aaron Rodgers, GB	112.2
<u>Quarterback</u>	25-Yard Passes
1. Peyton Manning, DEN	12
2. Drew Brees, NO	10
3t. Aaron Rodgers, GB; Josh Fre	eeman, TB 9
<u>Quarterback</u>	Yards/Attempt
1. Aaron Rodgers, GB	8.73
2. Peyton Manning, DEN	8.28
3. Ben Roethlisberger, PIT	8.27

- ► Rodgers has thrown for 838 yards and seven TDs with one INT on 62-of-96 passing (64.6 percent) on third down this season.
- ▶Rodgers posted a season-high 142.6 passer rating on third down at St. Louis in Week 7, completing 11 of 14 passes for 176 yards and a TD. The 176 yards passing was his most on third down since he threw for 217 yards at Pittsburgh in Week 15 of 2009.
- ► He connected on 80 of 122 passes (65.6 percent) for 1,136 yards and nine TDs with two INTs on third down in 2011. His passer rating of 113.3 on third down ranked No. 2 in the NFL last season.
- ▶In '09, Rodgers ranked No. 1 in the NFL with a 133.5 rating. No other quarterback in the league threw for as many yards (1,710) or touchdowns (14) on third down as Rodgers, and his passer rating was the best in the NFL since Kurt Warner's 137.3 rating in 1999 with St. Louis.
- ▶ In 73 career regular-season starts, Rodgers has posted a 100-plus passer rating on third down in 42 of those contests (29-13 record).
- ► A look at some of Rodgers' numbers on third down **since 2009** (min. 250 attempts):

Quarterback 1. Aaron Rodgers, GB 2. Tom Brady, NE 3. Drew Brees, NO	Passer Rating 114.6 109.3 104.6
Quarterback 1. Tom Brady, NE 2. Aaron Rodgers, GB 3. Ben Roethlisberger, PIT	TD/INT Ratio 8.60 (43/5) <b>5.13 (41/8)</b> 3.22 (29/9)
Quarterback 1. Aaron Rodgers, GB 2. Philip Rivers, SD 3. Eli Manning, NYG	<u>Yards/Attempt</u> 9.20 8.46 8.37
<ul><li>Quarterback</li><li>1. Eli Manning, NYG</li><li>2. Aaron Rodgers, GB</li><li>3. Philip Rivers, SD</li></ul>	25-Yard Passes 49 <b>47</b> 42





## **COOL UNDER FIRE**

QB **Aaron Rodgers** has once again been one of most effective passers in the league against the blitz this season.

- ▶In 2012, Rodgers has completed 73 of 107 passes (68.2 percent) for 900 yards and 14 TDs with three INTs against the blitz (when a defender not lined up on the line of scrimmage rushes the QB, or more than four players rush the QB) for a 121.9 passer rating.
- ► A look at where he ranks in three categories against the blitz in 2012:

<u>Quarterback</u>	Passer Rating
<ol> <li>Robert Griffin III, WAS</li> </ol>	138.6
2. Alex Smith, SF	127.4
3. Tom Brady, NE	123.6
4. Aaron Rodgers, GB	121.9
<u>Quarterback</u>	Passing TDs
1. Aaron Rodgers, GB	14
2. Tom Brady, NE	11
3. Andy Dalton, CIN	10
Quarterback	TD Percentage
	13.8
1. Robert Griffin III, WAS	
2. Aaron Rodgers, GB	13.1
3. Alex Smith, SF	10.3

- ►In 73 career starts, Rodgers has posted a 100-plus passer rating against the blitz 39 times (28-11 record in those games). That includes 21 games with a 125-plus rating.
- ► A glance at where some of Rodgers' numbers against the blitz rank among active quarterbacks **since 2009** (according to STATS LLC, min. 200 attempts):

<u>Quarterback</u>	Passer Rating
1. Aaron Rodgers, GB	116.1
2. Tom Brady, NE	106.2
3. Drew Brees, NO	98.6
<u>Quarterback</u>	Completion Pct.
1. Aaron Rodgers, GB	68.2
2. Drew Brees, NO	66.2
3. Peyton Manning, IND/DEN	64.2
<u>Quarterback</u>	Yards/Attempt
1. Aaron Rodgers, GB	9.58
2. Philip Rivers, SD	9.07
3. Tom Brady, NE	8.24
<u>Quarterback</u>	25-Yard Passes
1. Aaron Rodgers, GB	58
2. Philip Rivers, SD	57
3t. Tom Brady, NE; Eli Manning, NYG	51

►In 2011, Rodgers ranked **No. 1 in the NFL** against the blitz with a 131.4 passer rating (85-of-125, 1,500 yards, 11 TDs, two INTs). He also led the league with an average of 12.0 yards per attempt vs. the blitz.

►The top seasons against the blitz in the NFL since 1993 (according to STATS LLC):

Quarterback 1. Peyton Manning, IND, 2004 2. Aaron Rodgers, GB, 2011 3. Steve Young, SF, 1994	Passer Rating 136.8 131.4 129.2
Quarterback 1. Aaron Rodgers, GB, 2011 2. Kurt Warner, STL, 1999 3. Drew Brees, NO, 2009	Yards/Attempt 12.00 9.83 9.74

## PRODUCTION APLENTY INSIDE THE 20

QB **Aaron Rodgers** has been one of the most efficient signal-callers in the league in the red zone since taking over as the starter, and he once again finds himself among the league leaders in several categories in 2012.

► A glance at where some of Rodgers' numbers inside the 20 (min. 20 attempts) stack up this season:

<u>Quarterback</u>	Red-Zone Rating
1. Aaron Rodgers, GB	114.5
2. Drew Brees, NO	111.5
3. Robert Griffin III, WAS	106.3

<u>Quarterback</u>	Red-Zone TDs
1. Drew Brees, NO	21
2. Peyton Manning, DEN	18
3t. Tom Brady, NE; Matt Ryan, ATL	17
5t. <b>Aaron Rodgers, GB</b> ; Andy Dalto	on, CIN 16

<b>Quarterback</b>	Completion Pct.
1. Alex Smith, SF	70.6
2t. Aaron Rodgers, GB	66.0
2t. Philip Rivers, SD	66.0

- ► Rodgers led the league in 2011 (min. 60 attempts) with a 107.0 red-zone rating, connecting on 53 of 84 passes (63.1 percent) for 358 yards and 29 TDs with just one INT.
- ► A look at where Rodgers ranks among active quarterbacks (min. 150 attempts) in three red-zone categories **since 2008**:

<u>Quarterback</u> 1. Aaron Rodgers, GB	Red-Zone Rating 108.3
2. Peyton Manning, IND/DEN	105.0
3. Tom Brady, NE	101.3

<u>Quarterback</u>	Red-Zone TDs
1. Drew Brees, NO	117
2. Aaron Rodgers, GB	100
3. Tom Brady, NE	89

<u>Quarterback</u>	TD/INT Ratio (min. 30 TDs)
1. Aaron Rodgers, GB	50.00 (100/2)
2. Peyton Manning, IND/DEN	28.00 (84/3)
3. Jason Campbell, WAS/OAK/Cl	HI 21.00 (42/2)

## **VIKINGS AT PACKERS - WEEK 13**

## A WEALTH OF EXPERIENCE

The Packers have had three players appear in their 200th career regularseason game in 2012, with DB **Charles Woodson** reaching the milestone in Week 1, C **Jeff Saturday** in Week 3 and WR **Donald Driver** in Week 8 vs. Jacksonville.

- ▶According to the Elias Sports Bureau, it marked the first time since 2002 that a trio of teammates appeared in their 200th career game in the same season. In 2002, Kansas City had three players reach the milestone (P Dan Stryzinski, LB Marvcus Patton and CB Ray Crockett).
- ►Woodson, Saturday and Driver are the only trio of current teammates in the league (position players only) to have each played in 200 career regular-season games.
- ► With a combined 617 games played between them, Green Bay's veteran trio ranks No. 3 in the NFL for most games played by three current teammates (position players only):

<u>Teammates</u>	<b>Games Played</b>
<ol> <li>Brooking/Manning/Bailey (Denver)</li> </ol>	647
2. Gonzalez/McClure/Peterson (Atlanta)	635
3. Woodson/Saturday/Driver (Green Ba	y) 617

► A look at where each player ranks in games played among active players at his position:

Offensive Line	Games Played
1. Jeff Saturday, GB	208
2. Matt Birk, BAL	205
3. Todd McClure, ATL	193

<u>Defensive Backs</u>	<b>Games Played</b>
1. Ronde Barber, TB	236
2. Charles Woodson, GB	206
3. Champ Bailey, DEN	205

Wide Receivers	<b>Games Played</b>
1. Randy Moss, SF	213
2. Donald Driver, GB	203
3. Reggie Wayne, IND	184

## 2012 HONOR ROLL

## **CB Casey Hayward**

NFL Defensive Rookie of the Month – October

## CB Davon House

NFC Special Teams Player of the Week – Week 8 (vs. Jacksonville)

#### P Tim Masthay

NFC Special Teams Player of the Week – Week 2 (vs. Chicago)

## LB Clay Matthews

Midseason All-Pro Team – Pro Football Weekly

## QB Aaron Rodgers

NFC Offensive Player of the Week – Week 4 (vs. New Orleans)

NFC Offensive Player of the Week – Week 6 (at Houston)

FedEx Air NFL Player of the Week – Week 6 (at Houston)

NFC Offensive Player of the Month - October

Midseason All-Pro Team - Pro Football Weekly

## **NEXT MAN UP**

In 2010, the Packers dealt with adversity on their run to the Super Bowl XLV title when they finished the season with 15 players on injured reserve, with eight of those players having started at least one game on the season.

►Green Bay has had to battle its share of injuries so far this season as well. A look at the players that were either listed as the starter on the season-opening depth chart or that had moved into the starting lineup this season, and the time they have missed due to injury so far in 2012:

<u>Player</u>	Games Missed
LB Desmond Bishop (hamstring-IR)	11
WR Greg Jennings (groin)	8
RB Cedric Benson (foot-IR/DFR)	6
LB Nick Perry (knee/wrist-IR)	5
CB Sam Shields (shin/ankle)	5
LB D.J. Smith (knee-IR)	5
RB James Starks (toe)	4
DB Charles Woodson (collarbone)	4
FB John Kuhn (hamstring)	2
LB Clay Matthews (hamstring)	2
DT B.J. Raji (ankle)	2
WR Jordy Nelson (hamstring)	1
DE C.J. Wilson (groin)	1

## **BREAKING DOWN THE ROSTER**

The Packers' current roster is composed of 24 offensive players, 26 defensive players and three specialists. Of the 53 players on Green Bay's roster, 29 of them (54.7 percent) were drafted by the Packers.

- ► With 11 non-drafted free agents on the roster having started their NFL careers with Green Bay, 40 of the 53 players (75.5 percent) began their pro careers with the Packers.
- ► More than half of the players (27 of 53, 50.9 percent) on Green Bay's roster entered the league as a sixth-round or seventh-round pick or as an undrafted player. More than a third of the players (20, 37.7 percent) on the roster were not drafted.
- ► The Packers had four rookie free agents make the opening-day roster (G/T Don Barclay, WR Jarrett Boykin, LB Dezman Moses, S Sean Richardson), a roster that currently features 10 rookies overall.
- ▶ Of the 53 players on the roster, 46 of them (86.8 percent) are 28 years old or younger.

GREEN BA	Y'S ROSTER		
BY AGE (a	s of Dec. 2)		
21-24	21 players	29-32	5 players
25-28	24 players	33-plus	3 players
BY EXPER	<u>IENCE</u>		
R-1	11 players	6-9	8 players
2-3	21 players	10-plus	4 players
4-5	9 players		
BY DRAFT	ROUND		
1st	6 players	6th/7th	7 players
2nd/3rd	10 players	Undrafted	20 players
4th/5th	10 players		





## THE DRIVE CONTINUES

WR **Donald Driver** is in his 14th season with the Packers, a career that has seen him set multiple franchise receiving records.

► A look at where Driver ranks in franchise history in several career receiving categories:

<u>Player</u> 1. Donald Driver, 1999-2012	Receptions 743
2. Sterling Sharpe, 1988-94	595
3. James Lofton, 1978-86	530

<u>Player</u>	Receiving Yards
1. Donald Driver, 1999-2012	10,137
2. James Lofton, 1978-86	9,656
3. Sterling Sharpe, 1988-94	8,134

<u>Player</u>	1,000-Yard Seasons
1. Donald Driver, 1999-2012	7
2t. James Lofton, 1978-86	5
2t. Sterling Sharpe, 1988-94	5

<u>Player</u>	TD Catches
1. Don Hutson, 1935-45	99
2. Sterling Sharpe, 1988-94	65
3. Donald Driver, 1999-2012	61

<u>Player</u>	100-Yard Games
1. James Lofton, 1978-86	32
2. Sterling Sharpe, 1988-94	29
3. Don Hutson, 1935-45	24
4t. Donald Driver, 1999-2012	22
4t. Greg Jennings, 2006-12	22

- ▶ Driver has caught 50-plus passes in a season a franchise-record nine times in his career (2002-10), topping Lofton and Sharpe (seven each) for the team mark.
- ▶ Driver holds Lambeau Field records for receptions (363) and receiving yards (5,000).
- ► He ranks No. 2 in team history in yards from scrimmage with 10,354, trailing only RB Ahman Green (11,048).
- ►In Week 5 at Indianapolis, Driver moved past Hall of Fame QB Bart Starr for sole possession of the No. 2 spot in franchise history for most games played:

<u>Player</u>	Games Played
1. Brett Favre, 1992-2007	255
2. Donald Driver, 1999-2012	203
3. Bart Starr, 1956-71	196
4. Ray Nitschke, 1958-72	190
5. William Henderson, 1995-200	6 188

▶ Driver is one of only **18 wide receivers in NFL history** to play in 200-plus games and post 700-plus career catches and 10,000-plus receiving yards.

## **KEEPING THE CHAINS MOVING**

Through Week 12 this season, Green Bay's offense ranks **No. 8 in the league** on third down:

<u>Team</u>	Third-Down Conversion Rate
1. New England	53.2
2. Atlanta	48.3
<ol><li>Indianapolis</li></ol>	45.4
4. Pittsburgh	45.3
5. Denver	44.1
6. New Orleans	43.5
7. Tennessee	42.3
8. Green Bay	42.1
9. Detroit	41.9
10. Dallas	41.4

- ▶ The Packers posted a season-high 60.0 conversion percentage (9 of 15) at St. Louis in Week 7. It was their best performance on third down since converting 60 percent (6 of 10) of their third-down chances at the N.Y. Giants last season in Week 13.
- ▶2011 was the fifth straight season that Green Bay's offense finished in the top 10 on third down, one of only three teams in the league to do so over that span (New Orleans, New England).
- ► The Packers converted at a 48.1-percent clip on third down last season, good for No. 3 in the NFL:

<u>Team</u>	Third-Down Conversion Rate
1. New Orleans	56.7
2. San Diego	48.8
3. Green Bay	48.1
4. Pittsburgh	45.9
5. New England	45.9

► Last season's third-down percentage was the second-best mark posted by the Packers since the merger. Two of the top four seasons since 1970 have come under Head Coach **Mike McCarthy**:

<u>Season</u>	Third-Down Conversion Rate
1. 1995	49.1
2. 2011	48.1
3. 2004	47.3
4. 2009	47.0

►A look at where Green Bay's offense ranks on third down in the NFL since 2009:

<u>Team</u>	Third-Down Conversion Rate
1. New Orleans	48.9
2. New England	47.4
3. Atlanta	45.1
4. Green Bay	44.9
5. San Diego	44.7

# THE DOPE SHEET (YET)

## **VIKINGS AT PACKERS - WEEK 13**

## JONES JOINS SELECT COMPANY

In Green Bay's Week 6 victory at Houston, WR **James Jones** caught two TD passes for the third consecutive game.

- ▶ By doing so, Jones joined WR Don Hutson (Nov. 14-Dec. 5, 1943) as the **only two players in franchise history** to catch two TD passes in three straight games, according to the Elias Sports Bureau.
- ▶ Jones is **tied for No. 3 in the NFL** with eight TD catches this season, already eclipsing his career high of seven TD catches in 2011:

<u>Player</u>	Receivi	ing TDs
1t. A.J. Green, CIN; Rob Gronkowski,	NE 1	0
3t. James Jones, GB	1	3
3t. Five others		3

► Since Week 16 last season, Jones has caught 10 TD passes, tied for the second most in the league over that span with four others. A look at the top TD totals **since Week 16 of 2011**:

Playe	<u>er</u>	Receiving TDs
1. Rob	Gronkowski, NE	12
2t. Jor	dy Nelson, GB	10
2t. Ma	rques Colston, NO	10
4t. Ja	mes Jones, GB	10
4t. Vic	tor Cruz, NYG	10
4t. Jin	nmy Graham, NO	10
4t. A.J	. Green, CIN	10

- ▶ Jones' seven TD catches through the first six games this season were the most by a Packer in the opening six games since WR Billy Howton caught eight TD passes in the first six games in 1956.
- ► A glance at the top receiving TD totals in franchise history through the opening six games of the season:

<u>Player</u>	Receiving TDs
1. Don Hutson, 1942	10
2t. Don Hutson, 1945	8
2t. Billy Howton, 1956	8
4t. James Jones, 2012	7
4t. Don Hutson, 1936	7
4t. Bob Mann, 1951	7
4t. Max McGee, 1954	7

- ▶ Jones has caught five or more TD passes each of the past four seasons (2009-12), the first Packer to do so since WR Antonio Freeman accomplished that feat in six consecutive seasons (1996-2001). He is one of **only four current players in the NFL** with five-plus TD catches each season from 2009-12 (Saints WR Marques Colston, Falcons TE Tony Gonzalez, Steelers WR Mike Wallace).
- ► Since 2009, Jones has caught 25 TD passes, tied for the second most on the team over that span:

<u>Player</u>	Receiving TDs (Since 2009)
<ol> <li>Greg Jennings</li> </ol>	26
2t. James Jones	25
2t. Jordy Nelson	25

## **MASTERFUL PERFORMANCES**

P **Tim Masthay** was one of the most effective punters in the league over the final 10 games last season, and he has picked up where he left off in 2012.

► Through Week 12, Masthay has a 44.0-yard gross average, a 40.0-yard net average and placed 26 of his 52 punts inside the 20:

<u>Player</u>	Punts Inside 20
1. Dustin Colquitt, KC	31
2t. Dave Zastudil, ARI	27
3t. <b>Tim Masthay, GB</b> ; Andy Lee,	SF 26

- ►The team record for punts inside the 20 (since the statistic began to be recorded in 1976) is 30 by Sean Landeta in 1998.
- ► A look at where Masthay ranks in the league in the category since Week 7 of last season:

<u>Player</u>	Punts Inside 20
1. Dustin Colquitt, KC	51
2. Dave Zastudil, ARI	48
3t. Tim Masthay, GB	45
Britton Colquitt, DEN; Andy Lee	e, SF

► Masthay set a **single-season franchise record** (min. 35 punts) with a gross punting average of 45.6 yards in 2011:

<u>Player</u>	Punting Avg.
1. Tim Masthay, 2011	45.6
2. Craig Hentrich, 1997	45.0
3. Jerry Norton, 1963	44.7

► Masthay also set a team record last season for net punting average (since 1976). He holds the top two marks in franchise history:

<u>Player</u>	Net Punting Avg.
1. Tim Masthay, 2011	38.56
2. Tim Masthay, 2010	37.65
3. Jon Ryan, 2007	37.60

▶ By clearing the 150-punt mark for his career this season, Masthay now qualifies in the franchise record books for career gross punting average. He ranks No. 1 in team history:

Player 1. Tim Masthay, 2010-12	Career Punting Avg. 44.4
2. Craig Hentrich, 1994-97	42.8
3. Dick Deschaine, 1955-57	42.6

► Masthay has helped the Packers to a **No. 5 ranking in the NFL** this season in opponent average starting field position:

<u>Team</u>	Opponent Avg. Field Position
1. New England	24.1
2. Seattle	24.8
<ol><li>San Francisco</li></ol>	25.1
4. Tampa Bay	25.3
5. Green Bay	25.5

▶In 2011, the Packers ranked No. 3 in the NFL in the category (25.4).





## VERSATILITY ON DISPLAY

When WR **Randall Cobb** returned a fourth-quarter punt 75 yards for a touchdown vs. San Francisco in the season opener, it marked the second straight season that he scored on a kick return in Week 1.

- Last season, Cobb made a splash in his pro debut vs. New Orleans with a 108-yard kickoff return for a TD that matched the NFL record.
- ► According to Elias, Cobb is the **only player in NFL history** to score on a kick return (punt or kickoff) in Week 1 each of his first two seasons.
- ► Cobb now has three kick return scores in 26 NFL games, which already ties him for No. 2 in franchise history:

<u>Player</u>	Total Kick Return TDs
1. Travis Williams	6
2t. Randall Cobb, six other playe	rs <b>3</b>

► Cobb is tied for No. 3 in the league in kick return TDs since 2011:

<u>Player</u>	Total Kick Return TDs
1t. Jacoby Jones, BAL	4 (2 PR, 2 KR)
1t. Patrick Peterson, ARI	4 (4 PR, 0 KR)
3t. Randall Cobb, GB	3 (2 PR, 1 KR)
3t. Devin Hester, CHI	3 (2 PR, 1 KR)
3t. Leodis McKelvin, BUF	3 (3 PR, 0 KR)

- ► Through Week 12, Cobb is **tied for No. 7 in the league** in punt return average (11.1) and **No. 13 in the NFL** in kickoff return average (26.1).
- ►In 2011, Cobb checked in among the league leaders in both kickoff returns (27.7, 2nd) and punt returns (11.3, 7th).
- ► Cobb's kickoff return average in 2011 ranked No. 3 in franchise history for players with 25 or more returns in a season behind only Dave Hampton (28.6 in 1971) and Al Carmichael (28.1 in 1956).
- ► Cobb posted an 80-yard punt return for a TD vs. Minnesota in Week 10, becoming the **first NFL rookie since the merger** to register a 100-yard kickoff return and an 80-yard punt return in the same season.
- ► Cobb's return contributions have helped the Packers to a No. 3 ranking in the league in starting field position:

<u>Team</u>	Avg. Field Position
1. N.Y. Giants	31.8
2. Chicago	31.7
3. Green Bay	30.5

- ► With veteran WR Greg Jennings sidelined with a groin injury for much of the season, Cobb's contributions on offense have seen a noticeable increase in 2012.
- ► Cobb leads the team in receptions (58) and is No. 2 in receiving yards (613). Over the last eight games, he has 47 receptions for 517 yards (11.0 avg.) and seven TDs. A look at where his TD total ranks in the league since Week 4:

<u>Player</u> Rec	eiving TDs
1t. Marques Colston, NO; Eric Decker, DEN	8
1t. A.J. Green, CIN; Rob Gronkowski, NE	8
5t. Randall Cobb, GB; Victor Cruz, NYG	7
James Jones, GB; Brandon Marshall, CHI	7

- ► Cobb has six TD grabs in his last five games, No. 2 in the league over that span behind only Gronkowski (seven).
- ▶With seven TD catches on the season, Cobb is tied for No. 9 in the NFL:

<u>Player</u>	Receiving TDs
1t. A.J. Green, CIN; Rob Gronkowski, NE	10
3t. Six players	8
9t. Randall Cobb, GB; four others	7

- ► Cobb is the **only player in the NFL** this season with 600-plus receiving yards (613), 700-plus kickoff return yards (783), 200-plus punt return yards (231) and 125-plus rushing yards (127).
- ▶Through 11 games, Cobb has 1,754 combined net yards (159.5 per game). The single-season franchise record for combined net yards (rushing, receiving, INT returns, punt returns, kickoff returns and fumble returns) is held by RB Ahman Green (2,250 yards in 2003).

## **NOT IN A GIVING MOOD**

In 11 games this season, Green Bay has turned the ball over 11 times, which is **tied for No. 4 in the league**.

<u>Team</u>	Total Giveaways (2012)
1. New England	8
2. Baltimore	9
3. Washington	10
4t. <b>Green Bay</b> , San Francisco,	Tampa Bay 11

►The Packers turned the ball over just 14 times in 2011 (No. 2 in the league), setting a single-season franchise record:

<u>Season</u>	<u>Total Giveaways</u>
1, 2011	14
2. 2009	16
3. 1972	19

►Since 2009, Green Bay has turned the ball over only 63 times, which ranks No. 2 in the NFL over that span:

<u>Team</u>	Total Giveaways Since 2009
1. New England	57
2. Green Bay	63
3. San Francisco	68

- ►The Packers' 52 giveaways from 2009-11 were the fewest over a threeyear span in franchise history, besting the previous mark of 59 from 2008-10.
- ► Green Bay is 49-15 (.766) since 2006 when it doesn't have a giveaway or turns it over just once. A look at the Packers' record by the number of giveaways they have in a game since 2006:

Giveaways In Game	GB Record Since 2006
None	26-5 (.839)
One	23-10 (.697)
Two	16-12 (.571)
Three-plus	5-10 (.333)

# THE DOPE SHEET (Y

## **VIKINGS AT PACKERS - WEEK 13**

## **OUTSIDE THE ZONE**

In addition to their red-zone success in recent years, the Packers have also displayed a high level of production outside that area.

► Green Bay ranks **No. 3 in the league** this season in scoring outside the red zone with 102 points (12 TDs, six FGs).

<u>Team</u>	Pts. Outside Red Zone (2012)
1. Tampa Bay	116
2. New Orleans	108
3. Green Bay	102

- ► Last season, the Packers ranked **No. 1 in the league** in scoring outside the red zone with 154. Green Bay ranks **No. 1 in the NFL** with 256 points outside the red zone since 2011.
- ▶The Packers finished in the top 10 in the league in scoring outside the red zone in four of the last five seasons, checking in at No. 2 in 2007 (150 points), tied for No. 10 in 2008 (103 points), No. 3 in 2009 (134 points) and No. 1 in 2011 (154 points).

## **MOVING THE CHAINS**

Through Week 12, the Packers are tied for No. 9 in the NFL in total first downs:

<u>Team</u>	First Downs
1. New England	309
2. Detroit	271
3. Indianapolis	263
4. Houston	253
5. Atlanta	246
6. Denver	243
7. Dallas	235
8. Philadelphia	233
9t. Green Bay, Washington	232

- ►The Packers posted 20-plus first downs in seven consecutive games this season (Weeks 3-9), their longest streak in a single season since an eight-game one in 2009.
- ► Green Bay registered a season-high 30 first downs vs. New Orleans in Week 4, the most by the Packers since they posted 31 first downs at Detroit on Nov. 12, 1989.
- ►In 2011, Green Bay ranked No. 5 in the NFL with 353 total first downs, one shy of tying the franchise record (354 in 2004).
- ► With their average of 21.1 first downs per game through Week 12, the Packers are on pace for 337 first downs this season.

## THE RECEIVING TREE

In Green Bay's 31-17 victory over Arizona in Week 9 at Lambeau Field, TE Tom Crabtree caught a 72-yard touchdown pass on the final play of the third quarter to extend the Packers' lead to 31-17.

- ▶It marked the longest TD reception by a Green Bay tight end since Paul Coffman scored on a 78-yard grab at Miami on Oct. 28, 1979.
- ► For Crabtree, it was his second TD catch of 45-plus yards this season. In Green Bay's Week 6 win at Houston, he caught a 48-yard TD pass from Rodgers in the fourth quarter.

- ►According to the Elias Sports Bureau, Crabtree became the first Green Bay tight end since the 1970 AFL-NFL merger to have two touchdown catches of 45-plus yards in a season.
- ► Crabtree has three TD receptions this season, with the other coming in Week 2 when he posted a 27-yard scoring grab on a shovel pass from P Tim Masthay on a fake field goal.
- ► Crabtree has a 49.0-yard average on his three TDs this season, No. 1 in the NFL this season among players with three or more touchdown catches:

<u>Player</u>	Receiving Avg./TD
1. Tom Crabtree, GB	49.0
2. Cecil Shorts, JAX	48.5
3. Josh Gordon, CLE	46.5

## **GETTING OFF THE FIELD**

Through 11 games, Green Bay's defense has been much improved on third down, ranking No. 11 in the league in the category.

<u>Team</u>	Third-Down Defense
1. Houston	28.6
3. San Francisco	32.2
3. Chicago	32.4
4. Denver	33.5
5. Arizona	34.2
6. Pittsburgh	34.3
7. Miami	34.5
8. Cleveland	35.3
9. Dallas	36.0
10. Kansas City	36.4
11. Green Bay	36.6

- ► In 2011, the Packers finished No. 26 in the league in third-down defense, allowing their opponents to convert on 42.6 percent of opportunities (83-195).
- ▶In 11 games this season, the Packers have allowed only two opponents to convert at 50 percent or better on third down (New Orleans, Week 4, 9 of 17, 52.9 percent; N.Y. Giants, Week 12, 6 of 12, 50 percent).
- ► Green Bay ranks No. 14 in the league in third and short (less than 4 yards) at 52.8 percent, No. 11 in third and medium (4 to 6 yards) at 40.5 percent and No. 17 in third and long (more than 6 yards) at 26.7 percent.
- ► Since Head Coach **Mike McCarthy** took over in 2006, the Packers rank No. 4 in the league in third-down defense:

<u>Team</u>	Third-Down Defense
1. Chicago	34.6
2. Baltimore	34.8
<ol><li>Philadelphia</li></ol>	35.6
4. Green Bay	36.3
5. New Orleans	37.3

► Green Bay's top percentage under McCarthy came in 2006 when the team limited its opponents to just a 32.6 conversion percentage on third down (70 of 215), good for No. 4 in the NFL that season.



## **PICKING PACK**

In 2011, the Packers led the league in interceptions (31) for the second time in the past three seasons (2009).

► Green Bay has 12 INTs this season, tied for No. 9 in the NFL. A look at where the team ranks in several categories since 2011:

<u>Team</u>	Interceptions
1. Green Bay	43
2. Chicago	40
3. N.Y. Giants	38

<u>Team</u>	Interception TDs
1. Chicago	11
2t. Denver, Tampa Bay	6
4t. Green Bay, Detroit, San Diego	5

<u>Team</u>	INT Return Yards
1. Green Bay	637
2. New England	608
3. Tampa Bay	587

► Green Bay's interception total in 2011 was the best by the team since the 1970 AFL-NFL merger and the most since the Packers also recorded 31 INTs in 1962. A look at the best team totals since 1970:

<u>Season</u> 1, 2011	Interceptions 31
2t. 1981	30
2t. 2009	30

- ►The Packers' 85 INTs from 2009-11 were the most by the team over a three-year span since they posted 95 INTs from 1943-45. The last NFL team to record more over a three-year span was Minnesota and San Francisco in 1986, who each posted 86 INTs from 1986-88.
- ► The Packers have finished in the top six in the league in INTs every season under Head Coach **Mike McCarthy** (2006-11).
- ▶The Packers' two INTs for touchdowns in Week 9 at San Diego in 2011 gave them three for the season, their franchise-record fourth straight season recording at least three interception returns for TDs. The last NFL team to register four straight seasons with at least three INT returns for TDs was the Los Angeles Rams from 1983-86.
- ►The Packers' 1,948 INT return yards from 2008-11 were the most by an NFL team over a four-year period since the merger. A look at where Green Bay ranks in several categories since 2008:

Team 1. Green Bay 2. Chicago 3. Baltimore, New England	Interceptions 119 96 94
Team 1. Green Bay 2t. Chicago, Tampa Bay 4. Baltimore	Interception TDs 17 14 13
<u>Team</u> 1. Green Bay 2. Tampa Bay 3. New England	INT Return Yardage 2,117 1,597 1,458

## TRAMON TAKES IT AWAY

In Week 2 vs. Chicago, CB **Tramon Williams** matched his career high with two interceptions, his second two-INT game over a nine-game span in the regular season (also Week 11 in 2011 vs. Tampa Bay).

- ► Williams was the only undrafted player in the league to record at least four INTs in each of the past four seasons (2008-11).
- ►In Green Bay's Week 9 win at San Diego in 2011, Williams posted the first TD of his career in the regular season on a 43-yard INT return.
- ► Williams led the team in INTs in 2010 with a career-high six picks, and added three more during the postseason.
- ►Including playoffs, Williams is tied for No. 1 in the NFL in interceptions and leads the NFL in interception return yards since 2010:

Player	Interceptions
1t. Tramon Williams, GB	<b>15</b> 15
1t. Ed Reed, BAL	13
3. Corey Webster, NYG	14

<u>Player</u>	INT Return Yards
1. Tramon Williams, GB	296
2. Ronde Barber, TB	270
3. Brandon Browner, SEA	259

►Williams is No. 2 on the team with 16 passes defensed this season. He posted a career-high 24 passes defensed in 2011.

#### STIFLING SIGNAL-CALLERS

Under defensive coordinator **Dom Capers**, Green Bay's defense has been one of the best in the league in opponent passer rating.

▶Since 2009, opposing quarterbacks have completed 1,213 of 2,123 passes (57.1 percent) for 14,787 yards and 91 touchdowns with 97 interceptions against the Packers. The 74.0 passer rating registered by opposing signal-callers over that span ranks No. 3 in the NFL:

<u>Team</u>	Opp. Passer Rating (Since 2009)
1. N.Y. Jets	71.6
2. Baltimore	73.5
3. Green Bay	74.0

▶Green Bay has held its opponents to a passer rating less than 80 in 34 of 58 games since 2009. The Packers have a 32-2 mark (.941) in those games:

<u>Team</u>	<80-Rating Games (Since 2009)
1. N.Y. Jets	36 (24-12)
2t. Green Bay	34 (32-2)
2t. Baltimore	34 (29-5)

►A look at the Packers' record by opponent passer rating since 2009:

Passer Rating	GB Record Since 2009
70-less	24-1 (.960)
71-79	8-1 (.889)
80-89	6-4 (.600)
90-99	1-2 (.333)
100-plus	4-8 (.333)

# THE DOPE SHEET (YAT)

## VIKINGS AT PACKERS - WEEK 13

## **DIFFERENTIAL MAKES A DIFFERENCE**

Through Week 12, the Packers rank No. 10 in the NFL with a plus-5 turnover differential:

<u>Team</u>	Turnover Margin (2012)
1. New England	plus-24
2t. Chicago, N.Y. Giants	plus-13
4t. Baltimore, Washington	plus-12
6. Tampa Bay	plus-11
7t. Cleveland, Houston	plus-8
9. San Francisco	plus-6
10. Green Bay	plus-5

- ►The Packers have a plus-6 ratio over their past six games (11 take-aways, five giveaways).
- ► Green Bay finished in the top 10 in the league in turnover differential each of the past five seasons (2007-11), the only team in the NFL to accomplish that feat over that span.
- ►The Packers either won the turnover battle or came out even in the category in every game last season. They were the only team in the NFL to accomplish that feat in 2011.
- ► Green Bay has won the turnover battle or come out even in 26 of its last 29 regular-season games (Week 1 vs. San Francisco, Week 4 vs. New Orleans and Week 12 at the N.Y. Giants this season the lone exceptions).
- ► Green Bay ranked **No. 2 in the league** last season with a plus-24 turnover differential, trailing only San Francisco (plus-28). That mark was tied for No. 2 in franchise history. Two of the top five ratios have come under Head Coach **Mike McCarthy**:

<u>Season</u>	Turnover Margin (2011)
1. 1943	plus-26
2t. 1941	plus-24
2t. 1965	plus-24
2t. 2009	plus-24
2t. 2011	plus-24

► A look at where Green Bay ranks in the category since 2009:

<u>Team</u>	Turnover Margin (Since 2009)	
1. New England	plus-75	
2. Green Bay	plus-63	
3. San Francisco	plus-42	

▶ During McCarthy's tenure, the Packers have a 53-6 (.898) regular-season record when they come out ahead in the game in turnover ratio, and a 7-21 (.250) mark when they lose the takeaway battle. Under McCarthy, Green Bay is 30-3 (.909) when its turnover margin is plus-2 or better.

Turnover Margin	GB Record Since 2006	
minus-3 or worse	0-2 (.000)	
minus-2	2-8 (.200)	
minus-1	5-12 (.294)	
even	10-9 (.526)	
plus-1	23-3 (.885)	
plus-2	13-1 (.929)	
plus-3 or more	17-2 (.895)	

## **TAKE IT AWAY NOW**

Since Head Coach **Mike McCarthy** took over in 2006, Green Bay has been one of the most productive teams in the league when it comes to taking the ball away from its opponents.

►This season, Green Bay has recorded 16 takeaways (tied for No. 17 in the NFL). The Packers have generated 215 takeaways since '06, No. 3 in the league over that span:

<u>Team</u>	Total Takeaways Since 2006
1. Chicago	236
2. New England	220
3. Green Bay	215

► Since **Dom Capers** took over as defensive coordinator in 2009, the Packers have posted at least 32 takeaways each season (2009-11), the only team in the league to accomplish that feat over that span:

<u>Team</u>	Total Takeaways Since 2009
1. New England	132
2. Chicago	127
3. Green Bay	126

- ► Green Bay's 110 takeaways from 2009-11 was the best three-year mark by the club since it generated 116 turnovers from 2001-03.
- ►The Packers have a **52-12 record** (.813) when they record **at least two takeaways** in a game under McCarthy. A look at the Packers' record by the number of takeaways they have in a game since 2006:

Takeaways In Game	GB Record Since 2006
None	1-12 (.077)
One	17-13 (.567)
Two	21-7 (.750)
Three-plus	31-5 (.861)

## STINGY STARTS

In 2012, the Packers have been one of the best defenses in the league when it comes to limiting scoring early in games.

► Green Bay did not allow a point on an opening possession until the Giants scored a TD on the first drive this past Sunday. The Packers were the last team in the league to give up points on an opening drive:

<u>Team</u>	Points Allowed On Opening Poss.
1t. Chicago, Miami	3
3t. <b>Green Bay</b> , Ariz	zona 7

- ► It was an area Green Bay's defense struggled in last season, as it allowed 45 points on opening drives (No. 30 in the NFL).
- ▶ The Packers' best mark under Head Coach **Mike McCarthy** came in 2007 when they allowed their opponents to score 19 points on the season (No. 7 in the league) on opening drives.
- ► Green Bay has allowed 36 points in the first quarter this season:

<u>Team</u>	Points Allowed/First Quarter
1. Chicago	28
2. San Diego	30
<ol><li>Cincinnati</li></ol>	32
4t. Green Bay, Indiana	apolis 36



## CLAY FINDS HIS WAY TO THE QUARTERBACK

For the second time in three seasons, LB **Clay Matthews** got off to a torrid start when it came to sacking opposing quarterbacks with **six sacks** in the first two games.

► Through Week 12, Matthews is **tied for No. 6 in the league** in sacks, despite missing the past two games due to a hamstring injury:

<u>Player</u>	<u>Sacks</u>
1. Aldon Smith, SF	16.5
2. J.J. Watt, HOU	14.5
3. Von Miller, DEN	14.0
4. DeMarcus Ware, DAL	10.0
5. Cameron Wake, MIA	9.5
6t. Clay Matthews, GB; four others	9.0

- ► Matthews also registered six sacks in the first two games in 2010. He is just the sixth NFL player in history to register six or more sacks in the opening two games of a season and the only one to do it more than once.
- ► His six sacks over a two-game span this season and in 2010 rank No. 2 in team history behind only Bryce Paup's 6.5 in 1991 (Weeks 3-4).
- ► Matthews has registered 38.5 sacks since entering the NFL in 2009, which is **No. 4 in the league** over that span:

<u>Player</u>	<u>Sacks</u>
1. DeMarcus Ware, DAL	56.0
2. Jared Allen, MIN	54.5
3. Tamba Hali, KC	41.0
4. Clay Matthews, GB	38.5

► With Matthews' career-high 3.5 sacks vs. Chicago in Week 2, he moved into sole possession of the No. 5 spot for the most two-sack games in franchise history (games played in parentheses):

<u>Player</u>	Two-Sack Games
1. Reggie White, 1993-98	16 (95)
2. Kabeer Gbaja-Biamila, 2000-08	3 15 (124)
3. Tim Harris, 1986-90	14 (76)
4. Aaron Kampman, 2002-09	10 (112)
5. Clay Matthews, 2009-12	8 (55)

► Matthews ranks No. 6 in team history with 38.5 sacks:

<u>Player</u>	<u>Sacks</u>
1. Kabeer Gbaja-Biamila, 2000-08	74.5
2. Reggie White, 1993-98	68.5
3. Tim Harris, 1986-90	55.0
4. Aaron Kampman, 2002-09	54.0
5. Ezra Johnson, 1977-87	41.5
6. Clay Matthews, 2009-12	38.5

- ► According to STATS LLC, Matthews has recorded a total of 23.0 QB knockdowns/hurries this season through Week 12. That is tied for No. 9 in the league.
- ► When Matthews intercepted Giants QB Eli Manning at New York in Week 13 of 2011 and returned the pick 38 yards for a score, it marked the third straight season that he had scored a defensive TD.

- ► Matthews is the **only player in franchise history** to score a defensive TD in each of his first three seasons in the league (2009-11).
- ► Matthews posted a career-high three interceptions in 2011. It was tied for the most in a season by a Green Bay linebacker since 1984.
- ► Matthews was named to his third straight Pro Bowl in 2011, becoming the first Packer since RB John Brockington (1971-73) to earn Pro Bowl recognition in each of his first three seasons in the league.
- ► He received first-team All-Pro honors from *The Associated Press* in 2010, the first Packer LB to earn that recognition since Tim Harris in 1989. Matthews finished second to only Pittsburgh S Troy Polamalu in the *AP* Defensive Player of the Year voting a season ago.
- ►With a sack of QB Jon Kitna in the second quarter in Week 9 of 2010, Matthews became the first Packer since the stat became official in 1982 to register a double-digit sack total in each of his first two seasons in the NFL.
- According to the Elias Sports Bureau, Matthews became the first NFL player since sacks became an official statistic in 1982 to register double-digit sacks and a defensive TD in each of his first two seasons in the NFL.
- ► In 2009, Matthews set a Packers rookie record with 10 sacks on his way to earning Pro Bowl honors, the first Green Bay rookie to be named to the all-star game since Hall of Fame WR James Lofton in 1978.
- ► Matthews tied LB Tony Bennett (29.5) for the most sacks by a Packer in his first three seasons in the NFL (since 1982).
- ► A look at where Matthews' sack total in his first 20 pro games ranks in NFL history (since 1982):

<u>Player</u>	<u>Sacks</u>
1. Aldon Smith, SF	18.5
2. Clay Matthews, GB	17.0
3t. L. O'Neal, SD; J. Abraham, NYJ; V. Miller DEN	16.5

#### SHOWCASING HIS SKILLS

In the Packers' win at St. Louis in Week 7, CB **Casey Hayward** posted an interception in his third straight game, giving him four over a three-game span.

- ► Hayward became the first Packer rookie with four INTs over a three-game span since S Tom Flynn in 1984.
- ► The last NFL rookie to register four INTs over a three-game span was Patriots CB Devin McCourty in 2010 (four in Weeks 11-13).
- ► Hayward picked off two passes at Houston in Week 6 to become the first Green Bay rookie to do so in a regular-season game since CB Mike McKenzie (vs. Arizona, Jan. 2, 2000).
- ► Hayward's five INTs are the most by a Green Bay rookie since McKenzie had six in 1999. He is tied for No. 2 in the NFL this season:

<u>Player</u>	<u>Interceptions</u>
1. Tim Jennings, CHI	8
2t. Casey Hayward, GB	5
2t. Stevie Brown, NYG	5

► Hayward leads all NFL rookies in interceptions this season:

<u>Player</u>	<u>Interceptions</u>			
1. Casey Hayward, GB	5			
2. Tavon Wilson, NE	4			
3t. Three players	3			

## **VIKINGS AT PACKERS - WEEK 13**

## ON THE ROAD AGAIN

Green Bay went 7-1 away from Lambeau Field in 2011, with the seven road wins setting a single-season franchise record.

- ►The Packers have been able to stay above the .500 mark on the road during Head Coach Mike McCarthy's tenure, a notable achievement in the National Football League.
- ► Since 2006, McCarthy's first season as the head coach in Green Bay, only 12 of 32 NFL teams have regular-season road records above .500.

Team 1. New England 2. N.Y. Giants 3. New Orleans 4. Philadelphia 5. Green Bay 6. Indianapolis	W-L Record 39-15-0 34-19-0 32-21-0 30-22-1 31-23-0 30-23-0	Pct. .722 .642 .604 .575 .574
	0 0	
'	30-22-1	.575
5. Green Bay	31-23-0	.574
6. Indianapolis	30-23-0	.566
7. Dallas	30-24-0	.556
8. Pittsburgh	29-25-0	.537
9t. Baltimore, San Diego	28-26-0	.519
10. Chicago	27-26-0	.509

## **307 AND COUNTING**

Another packed house at Lambeau Field against the Cardinals in Week 9 brought the stadium's consecutive sellouts streak to 307 games (290 regular season, 17 playoffs).

- ▶The league's longest-tenured stadium, Lambeau Field is hosting its 56th season of football in 2012. A total of 636,177 fans made their way through the turnstiles for the nine home contests last season.
- ► Across American professional sports, only Boston's Fenway Park (1912) and Chicago's Wrigley Field (1914) have longer tenures.

## THE LAMBEAU ADVANTAGE

The crown jewel of the National Football League, Lambeau Field has long been known as one of the tougher venues to play in, particularly during the harsh Wisconsin winter.

- ▶ Re-establishing home-field advantage after a 4-4 mark in 2008 was one of the goals of 2009, and with the Packers finishing 6-2 at home, they accomplished that goal. Green Bay followed that up with a 7-1 mark at Lambeau Field in 2010 and a perfect 8-0 record in 2011, the first undefeated home mark since 2002.
- ► Head Coach **Mike McCarthy** stated consistently upon his arrival in Green Bay that one of the team's goals would be to reclaim the mystique of playing at Lambeau Field. Mission accomplished. The team is 38-9 (.809) at home over the past 47 regular-season games.
- ► Since Ron Wolf and Mike Holmgren began the revitalization of the franchise in 1992, Green Bay owns the best home record in the NFL. A look at the top regular-season home W-L records since the '92 season:

<u>Team</u>	W-L Record	Pct.
1. Green Bay	126-39-0	.764
2. Pittsburgh	120-44-1	.730
3. Baltimore (since '96)	93-39-1	.703
4. New England	115-50-0	.697
5. Denver	113-52-0	.685

## **HOT AT HOME**

The Packers' win over Dallas at Lambeau in Week 10 of 2009 was the first step to a 7-1 finish and a playoff berth for Green Bay.

► Since that victory, the Packers have been one of the best teams in the league at home. Green Bay's lone defeats since then came to Miami in 2010 in Week 6 and in the 2012 season opener vs. San Francisco:

	_	_
W-L Record	Pct.	
23-2-0	.920	
23-2-0	.920	
22-2-0	.917	
	23-2-0	<b>23-2-0</b> .920 23-2-0 .920

## IN THE FREE-AGENCY ERA

Talk of unrestricted free agency in the early '90s led many to forecast tough times for the small-town Green Bay Packers.

- ► However, Green Bay has remained among the most successful teams since the advent of free agency in 1993. The Packers have won 10 or more games 12 times since '93 and captured eight division crowns.
- ► A look at the most successful teams in the free-agency era:

<u>Team</u>	W-L Since '93	Pct.	Playoff Berths
1. New England	206-109-0	.654	13
2. Green Bay	201-114-0	.638	14
3. Pittsburgh	199-115-1	.633	13
4. Indianapolis	183-132-0	.581	13
5. Denver	182-133-0	.578	9

## IN THE LEAGUE RANKINGS, 2012



Rushing: Green (302) . . . . . . 26

Receptions: Cobb (58) . . . . . . . . . 9

Rec. Yds.: Nelson (648) . . . . 16

Interceptions: Hayward (5) . . . 2T Sacks: Matthews (9.0) . . . . . 3T





Rushing: Peterson (1,236) . . . . 1

Receptions: Harvin (62) . . . . . 8

32 Rec. Yds.: Harvin (677) . . . . . 15

2T Interceptions: Winfield (3) ... 10T

6T Sacks: Allen (7.0) . . . . . . . . 11T

12

28

14T

GREEN BAY (Team)		MINNESOTA (Team)	
Category NFC	<u>NFL</u>	<u>Category</u> <u>NFC</u>	<u>NFL</u>
Turnover Margin (+5) 6	10	Turnover Margin (-5) 13	23
Points Scored (26.3)8	13	Points Scored (22.5) 10	15
Points Allowed (22.3) 7	14	Points Allowed (22.6) 8	17
Total Offense (342.9) 10	18	Total Offense (333.4) 12	22
Rushing (100.7)11	23	Rushing (147.2)3	3
Passing (242.2) 7	14	Passing (186.2) 14	30
Total Defense (348.1) 12	18	Total Defense (336.6) 6	11
vs. Rush (103.8)5	11	vs. Rush (111.7)9	15
vs. Pass (244.3)12	22	vs. Pass (224.9)6	14
Third-Down Offense (42.1%) 3	8	Third-Down Offense (34.3%). 13	25
Third-Down Defense (36.6%) 5	11	Third-Down Defense (43.1%). 15	27
Red-Zone Offense (63.3%)3	4	Red-Zone Offense (50.0%)10T	19T
Red-Zone Defense (62.5%)16	28	Red-Zone Defense (59.0%)14	24
GREEN BAY (Individual)	MINNESOTA (Individual)		
<u>Category</u> <u>NFC</u>	<u>NFL</u>	<u>Category</u> <u>NFC</u>	<u>NFL</u>
Passing: Rodgers (105.6)1	1	Passing: Ponder (82.0)14	24

14

## **2012 SCHEDULE NOTES**

2012 OPPO	DNENTS	NEI	Rank
	Record	Offense	
	Arizona Cardinals(4-7)	31	7
	Chicago Bears(8-3)	30	3
	Detroit Lions(4-7)	2	13
	at Houston Texans(10-1)	3	6
	at Indianapolis Colts(7-4)	5	20
	Jacksonville Jaguars(2-9)	32	31
	Minnesota Vikings(6-5)	22	11
	New Orleans Saints(5-6)	8	32
	at New York Giants(7-4)	10	23
	at St. Louis Rams(4-6-1)	23	12
	San Francisco 49ers(8-2-1)	11	2
	at Seattle Seahawks(6-5)	27	5
	Tennessee Titans(4-7)	24	29

## A LOOK AT THE SCHEDULE

The Green Bay Packers' 92nd NFL regular-season schedule is headlined by five prime-time games (three against 2011 playoff teams).

- ► The five prime-time games (subject to flexible scheduling) would be a franchise record, topping the previous mark of four contests on several occasions, most recently in 2010 and 2011. Since 2009, the Packers are 9-3 (.750) in prime-time contests.
- ► For the sixth time in seven seasons under Head Coach **Mike McCarthy**, the Packers opened the season at home, this year against San Francisco in a matchup of the top two teams in the NFC in 2011.
- ►The Packers stayed at home on a short week to host Chicago in a Thursday night contest, Green Bay's third-ever game on NFL Network and its first since it traveled to Dallas in Week 13 of 2007. It was the seventh straight season that the Packers and the Bears squared off in prime time.
- ► Green Bay visited Seattle for its first road contest of the season, one that began a stretch of four road games in five weeks. It was the Packers' lone game of the season on ESPN's *Monday Night Football*. 2012 marked the 20th consecutive season (1993-2012) that Green Bay has appeared on *MNF*, the NFL's second-longest streak (Denver, 21).
- ▶ The Packers hosted New Orleans in Week 4 in a matchup of the two highest-scoring teams in the league in 2011. Both teams have finished in the top 10 in total offense every season since 2006, the only teams in the NFL to accomplish the feat over that span.
- ➤ Starting with a trip to Indianapolis in Week 5, Green Bay played on the road for three straight games (also at Houston and St. Louis), the first time the Packers had three consecutive road games since the 1998 season (Weeks 10-12). All three contests were indoors, the first time Green Bay had played three straight indoors in team history.
- ► Green Bay returned for back-to-back games at Lambeau Field (Jacksonville and Arizona) before its Week 10 bye. The Packers came out of their open week with back-to-back road contests against a pair of 2011 playoff teams (Detroit and N.Y. Giants), the second straight season they have played those teams on the road in consecutive weeks.
- ► Under McCarthy, the team has won six of seven games immediately after the bye week and 13 of its last 17 after the week off dating back further.
- ▶ Overall, the Packers are 39-21 (.650) after the bye under McCarthy, and since 2000, the team is 75-41 (.647) following the week off.
- ► The Packers wrap up the regular season with three of five games in December in front of the home crowd, including divisional matchups against Minnesota and Detroit at Lambeau Field in Weeks 13-14.
- ► Four of Green Bay's final five games and five of its last seven will come against NFC North foes, capped off with the season finale at Minnesota.
- ▶It is the sixth time in seven seasons under McCarthy that the Packers have finished the regular season with a divisional matchup (5-0 in season finales vs. the NFC North since 2006).
- ► The Packers will play five games indoors (Indianapolis, Houston, St. Louis, Detroit, Minnesota), which is the most in a season in franchise history (four games in 1987, 1992, 1996, 2004, 2009).
- ► Fourteen games are slated for Sunday this season, including each of the final 13 contests, with one Thursday night game and one Monday night contest. Nine games are scheduled for noon (CT) starts with two games currently slated for 3:25 p.m. (CT).
- ►The Packers have six games on the schedule against 2011 playoff teams, beginning right away in Week 1 vs. San Francisco. The other matchups come against New Orleans (Week 4), Houston (Week 6), Detroit (Weeks 11 and 14) and the N.Y. Giants (Week 12).

## STREAKS & MILESTONES - REGULAR SEASON

## **2 MASON CROSBY**

- ► His 649 points from 2006-11 rank No. 1 in NFL history for the most points scored by a player in his first five seasons, topping the mark of Washington K Chip Lohmiller (625, 1988-92).
- ► In 2011, set a franchise record with a 58-yard field goal in Week 7 at Minnesota, eclipsing the mark of 56 yards he held (Week 1 at Philadelphia, 2010; Week 5 at Atlanta, 2011).
- ► Ranks No. 5 in team annals with 716 career points, having surpassed Jim Taylor (546) last season at Atlanta in Week 5. Needs 45 points to surpass No. 4 Paul Hornung (760).
- ► Reached the 700-point mark for his career in his 89th game, second fastest to 700 in team history behind only Hornung (87 games).
- ► Ranks No. 2 in team history for the most 100-point seasons with five, trailing only K Ryan Longwell (eight).
- ► Made 23 straight field goals from Week 13 of 2010 through Week 10 of 2011, the longest regular-season streak in franchise history as he eclipsed Chris Jacke's mark of 17 (1993).
- ► For his career, has hit 97 of 108 field goals (89.8 percent) from 39 yards and closer.
- ► Has hit 33 of 47 field goals (70.2 percent) from 40-49 yards.
- ► Has hit 13 of 30 field goals (43.3 percent) from 50-plus yards.

## **80 DONALD DRIVER**

- ► Has 10,137 career receiving yards, which ranks No. 1 on the franchise's all-time list. Surpassed James Lofton (9,656) at Carolina in Week 2 of 2011.
- ► Surpassed Sterling Sharpe (595) in 2009 to become the franchise's alltime leader in receptions. Driver now has 743 career catches.
- ► Had a reception in 133 consecutive games, besting the franchise's previous long streak of Sharpe's 103 (1988-94), before not catching a pass in Week 7 of 2011 against Minnesota.
- ▶ In 2010, had 50-plus receptions for the ninth time, extending his franchise record. Lofton and Sharpe each had seven seasons with 50-plus catches.
- ► Holds Lambeau Field records for receptions (363) and receiving yards (5,000).
- ► Topped the 1,000-yard receiving mark for a seventh overall season and sixth consecutive in 2009, extending his own team record in each category.
- ► Ranks No. 2 in team annals with 27 TD catches at Lambeau Field, trailing only WR Antonio Freeman (36) in the stadium's history.
- ► Has 22 career 100-yard receiving games, which is tied for No. 4 in team history. Needs two more games to equal No. 3 Don Hutson (24) on the all-time list.
- ► With 61 career TD receptions, ranks No. 3 in team history behind only Hutson (99) and Sharpe (65).
- ► Is tied for No. 5 in team history with Paul Hornung with 62 overall touchdowns. Is four shy of No. 4 Sharpe (66).
- ► Ranks No. 2 all-time in yards from scrimmage with 10,354, trailing only RB Ahman Green (11,048).
- ► Ranks No. 2 in team history for the most games played with 202, trailing only QB Brett Favre (255).

## 88 JERMICHAEL FINLEY

- ▶ Is the only tight end in franchise history to register two 55-catch seasons (2009 and 2011).
- ► Ranks No. 2 all-time among Green Bay tight ends with three 100-yard receiving games in his career, trailing only Paul Coffman (six).
- ► Ranks No. 7 among TEs in team history with 2,206 receiving yards and needs 48 more yards to surpass No. 6 Mark Chmura (2,253).
- ► Ranks No. 7 among TEs in franchise annals with 172 receptions and needs four more catches to surpass No. 6 Rich McGeorge (175).
- ▶In Week 4 vs. New Orleans, surpassed 2,000 career receiving yards in his 52nd career game, fastest among tight ends in franchise history (Coffman, 66 games).

## **85 GREG JENNINGS**

- ► With 12 TD receptions in 2010, joined Sterling Sharpe, Antonio Freeman and Billy Howton as the only Packers to post 12-plus TD catches in two different seasons.
- ▶ By eclipsing the 1,000-yard receiving mark in 2010, became the fifth player in team history to post three straight 1,000-yard receiving seasons, joining Lofton, Sharpe, Freeman and Driver.
- ►His four career TD catches of 80-plus yards are a franchise record.
- ► His 30 catches of 40-plus yards since 2007 lead all NFL players.
- ▶In 2011, had 147 receiving yards in Week 7 at Minnesota for his 22nd career 100-yard game, which moved him into a tie for the No. 4 spot in franchise history with Donald Driver.
- ►In Week 12 vs. Detroit, surpassed 6,000 career receiving yards in his 86th career game, which tied him for the second fastest to 6,000 yards receiving in team annals behind only WR Sterling Sharpe (84 games).
- ► Ranks No. 8 in team history with 6,249 career receiving yards and needs 98 more yards to surpass No. 7 Max McGee (6,346).
- ► Ranks No. 7 in franchise annals with 401 career catches and needs 31 more receptions to surpass No. 6 Freeman (431).
- ▶Is tied for No. 5 in team history (with McGee) with 50 TD catches.

## **52 CLAY MATTHEWS**

- ▶Only player in team history to score a defensive TD in each of his first three seasons in the league (2009-11).
- ►His 17 sacks in his first 20 games were the most by an NFL player to start his career, eclipsing the mark of 16.5 set by Leslie O'Neal (1986, 1988) and John Abraham (2000-01).
- ► Is the first NFL player since sacks became an official stat in 1982 to post a double-digit sack total and a defensive TD in each of his first two seasons in the league.
- First player in franchise annals to post 10-plus sacks in each of his first two years in the NFL.
- ► Ranks No. 6 in team history with 38.5 career sacks. Needs 3.5 sacks to move past No. 5 Ezra Johnson (41.5).
- ► His 29.5 sacks from 2009-11 were tied for No. 1 in team history with Tony Bennett for the most sacks by a Packer in his first three seasons in the league.
- ► Ranks No. 4 in the NFL with 38.5 sacks since 2009.
- ► Set a franchise rookie record with 10 sacks in 2009.



Two years after he co-founded the Packers with Curly Lambeau, George Calhoun began writing a piece called The Dope Sheet, which served as the official press release and game program from 1921-24.

## STREAKS & MILESTONES - REGULAR SEASON

## **12 AARON RODGERS**

- ▶ Ranks No. 1 in NFL history with a 104.4 career passer rating.
- ► Set an NFL single-season record in 2011 with a 122.5 passer rating and set team marks for TD passes (45), passing yards (4,643), completion percentage (68.3), yards per attempt (9.25), TD/INT ratio (7.50) and 300-yard games (eight).
- ► Posted 17,037 passing yards from 2008-11, the most in NFL history by a guarterback in his first four seasons as a starter.
- ► Has thrown a TD pass in 34 straight regular-season games at Lambeau Field, a team record (previous mark was 25 by Brett Favre, 1992-96). It is the longest NFL streak since Dan Marino (39 games from 1983-88).
- ►Tied a single-game franchise record with six TD passes at Houston in Week 6, matching Matt Flynn's mark (Jan. 1, 2012, vs. Detroit).
- ► In 73 regular-season starts, has 26 career 300-yard games, 29 three-TD games and 39 zero-INT games.
- ► Has posted a 100-plus passer rating 43 times. Set an NFL record for quarterbacks whose careers started since 1970 with 28 games with a 100-plus passer rating in his first 50 starts.
- ▶ Posted a 100-plus passer rating in three straight seasons (2009-11), one of only four QBs in league history to accomplish that feat (Steve Young, 1991-94; Peyton Manning, 2004-06; Philip Rivers, 2008-10).
- ▶Is the only QB in team history with two 400-yard passing games.
- ► When he hit the 150-TD mark for his career, he had thrown just 42 INTs to that point, the fewest in NFL history as he surpassed Dan Marino's mark of 69 INTs at the time of his 150th TD pass.
- ►In 2009, became first QB in NFL history to throw 30 or more TDs, seven or fewer INTs, and rush for five TDs in the same season.
- ► Has registered a passer rating over 110.0 in four or more consecutive games three times in his career (Weeks 3-7, 2009; Week 9, Weeks 11-13, 2010; Weeks 1-7, 9-12, 2011), one of only two quarterbacks in franchise history (Bart Starr, 1966) to accomplish the feat in a single season.
- ► Is the only NFL QB since the 1970 merger to post four straight 110-plus rating games in three straight seasons (2009-11).
- ▶ Posted four or more rushing TDs in three straight seasons (2008-10), becoming only the second Packers QB to accomplish that feat (Tobin Rote, 1954-56), and eclipsed 300 rushing yards in back-to-back seasons (2009-10), the first since Rote in 1954-56.
- ► Ranks No. 2 in team history with 160 TD passes, having surpassed Bart Starr (152) in Week 8.
- ► With 16 career rushing TDs, ranks No. 2 in team history among QBs behind only Tobin Rote (29).

#### 21 CHARLES WOODSON

- ► His 10 defensive touchdowns with Green Bay (nine interceptions, one fumble recovery) are a team record.
- ► With nine interception returns for scores, ranks No. 1 on Green Bay's all-time list, eclipsing the previous mark set by Herb Adderley (seven, 1961-69).
- ► For his career, has 11 INT-return TDs, which ranks tied for No. 2 in NFL history with Darren Sharper behind only Rod Woodson (12).
- ▶Is tied for No. 1 in the NFL with 26 interceptions since 2008.
- ► His five forced fumbles in 2010 were a career high and the most by a Packer since LB/DE Keith McKenzie posted five in 1999.
- ►In 2009, established career highs in interceptions (9, tied league lead), and interception returns for TDs (3, tied league lead and team record),

- and matched a then career high with four forced fumbles.
- ► Has 55 career interceptions, 38 in 100 games since coming to Green Bay in 2006. Woodson had 17 interceptions in 106 games with Oakland. Is tied for No. 4 in team history with S LeRoy Butler with the 38 interceptions. Needs one more to tie CB Herb Adderley (39) for No. 3.
- ▶ Became the fourth player in NFL history since sacks became an official statistic in 1982 to record at least nine interceptions and two sacks in a single season. Is the only player in NFL history to post at least seven interceptions and two sacks in back-to-back seasons.
- ►In 2009, became the first NFC player to win the conference's Defensive Player of the Month award multiple times in one season (Sept., Nov., Dec.).
- ►With nine interceptions in 2009, became only the second player in franchise history to post at least seven interceptions in three different seasons (Bobby Dillon, 1953-57).
- ► With two interceptions against Minnesota in Week 7 of 2011, recorded the seventh multi-interception game of his career. Six of those games have come with Green Bay.
- ▶ Became the first NFL player since sacks became an official statistic in 1982 to record two interceptions, an interception for a touchdown, a sack and a fumble recovery in the same game when he posted all of those statistics at Detroit on Thanksgiving in 2009.
- ► Is the only defensive back in Packers history (since 1982) to register at least two sacks in four straight seasons (2008-11).

#### PACKERS IN WEEKLY 2012 TEAM RANKINGS **NFL Offense NFL Defense** After Week. Opp. **Total** Rush **Pass Total** Rush **Pass** CHI 26T 14T at Sea NO at Ind 16T at Hou at StL JAX ARI 10T (bye) at Det at NYG MIN DET at Chi TEN at Min Packers in 2011 Packers in 2010 Packers in 2009 Packers in 2008 Packers in 2007 Packers in 2006 Packers in 2005 Packers in 2004 Packers in 2003 Packers in 2002 Packers in 2001 Packers in 2000 Packers in 1999 Packers in 1998 Packers in 1997 Packers in 1996 Packers in 1995

## THE DOPE SHEET

## **PACKERS PROJECTED STARTERS - OFFENSE**

## WR Greg Jennings, 7th Year, Western Michigan, D2b-06

- ▶ Ranks in the top 10 in franchise history in receptions (7th, 401), receiving yards (9th, 6,249) and touchdown catches (t-5th, 50).
- ► Is No. 6 in the NFL with 58 receptions of 25-plus yards since 2007 and ranks No. 8 in the league over that span in receiving yards per game (72.9 ypg).
- ▶ One of just five receivers in team history to post three consecutive 1,000-yard seasons (2008-10) and one of only four to catch 12 touchdown passes in two different years (2007, 2010).
- ► Has been named to the Pro Bowl each of the past two seasons (2010-11).

## LT Marshall Newhouse, 3rd Year, Texas Christian, D5b-10

- ► Has played in all 27 games with 24 starts since 2011, opening 21 contests at LT and three at RT over that span.
- ► His 13 starts in 2011 were the most by a Green Bay offensive tackle.
- ► Gameday inactive (healthy scratch) for the first 14 contests of his rookie campaign in 2010 before sustaining a back injury in practice that sent him to injured reserve for the final two games and the entire postseason.
- ► Was a three-year starter at LT at Texas Christian and earned first-team All-Mountain West honors as a senior.

#### LG Evan Dietrich-Smith, 3rd Year, Idaho State, FA-10

- ► Appeared in all 16 games for the first time in his career in 2011, along with a career-high three starts (two at RG, one at LG).
- ▶ Rejoined the Packers in Week 17 of 2010 after being released at the end of training camp that season; spent the first four weeks of the season with Seattle.
- ► Was the only non-drafted rookie to make the Packers' opening-day roster in 2009.
- Set an Idaho State record with 44 starts on the offensive line, playing all five positions in his college career, including the last two years at LT.

## C Jeff Saturday, 14th Year, North Carolina, UFA-12 (Ind)

- ► Signed with the Packers as an unrestricted free agent in March 2012 after playing 13 seasons with the Indianapolis Colts.
- ► Has been selected to the Pro Bowl five times during his career (2005-07, 2009-10) and has twice earned first-team All-Pro honors.
- ► Was named to the NFL All-Decade Team by *Sporting News* for 2000-09.
- ▶ Played in 197 games during his 13 seasons with the Colts, which is tied for No. 4 in franchise history. Has played in 208 career games, the most among active NFL offensive linemen.
- ► From 2000-11, was part of an Indianapolis line that allowed just 242 sacks, the fewest in the league over that span.

## RG Josh Sitton, 5th Year, Central Florida, D4b-08

- ► Has started 57 games since 2009, the most by an offensive lineman in a Green Bay uniform over that span.
- ► Was named 2010 Offensive Lineman of the Year by the NFL Alumni Association and was selected as a Pro Bowl alternate each of the past two seasons (2010-11).
- According to STATS LLC, has allowed only six sacks in his three seasons as a starter.
- ► Was the only Packer on either side of the ball to not miss a snap from 2009-

#### RT T.J. Lang, 4th Year, Eastern Michigan, D4-09

- ► One of only two Green Bay offensive linemen to start all 16 games in 2011, opening 15 contests at LG and one at RT.
- ► Has started games at three different positions on the line as a pro (24 at LG, four at RT, two at LT).
- ▶ Played three different positions up front during his rookie campaign of 2009, starting games at both tackle spots and becoming the first Packers rookie to start consecutive games at left tackle since Chad Clifton in 2000.
- ▶ Began his college career as a defensive lineman, but converted to the offensive line as a sophomore and started 36 straight games (10 at RT, 26 at LT) over his final three years.

## TE Jermichael Finley, 5th Year, Texas, D3-08

- ► Matched his career high with 55 receptions in 2011, tied for the second most in team history by a tight end behind Paul Coffman's 56 in 1979.
- ► Set a career high with 767 receiving yards last season, the No. 2 mark in franchise annals behind only Coffman's 814 yards in 1983.
- ► In breakout 2009 campaign, posted second-most catches in a single season by a Green Bay tight end (55) and sixth-most yards (676), despite missing three games with a knee injury.
- ► Finished '09 with Green Bay playoff-record 159 receiving yards in NFC Wild Card loss at Arizona, the third-most productive game by a tight end in NFL postseason history.

## WR Jordy Nelson, 5th Year, Kansas State, D2a-08

- ▶ Posted career highs in every receiving category in 2011, catching 68 passes for 1,263 yards (18.6 avg.) and 15 TDs on his way to being named a Pro Bowl alternate.
- ► Became only the third player in franchise history to catch 15 or more TDs in a season, joining WRs Sterling Sharpe (18 in 1994) and Don Hutson (17 in 1942).
- ► Ranks No. 2 in the NFL with 21 TD catches since 2011, trailing only New England TE Rob Gronkowski (27).
- ▶ Became the first player since the 1970 AFL-NFL merger to post three 80-yard TD grabs over an eight-game span in the regular season (Week 16, 2010-Week 6, 2011).

## QB Aaron Rodgers, 8th Year, California, D1-05

- ► His career passer rating of 104.4 ranks No. 1 in NFL history.
- ► Ranks No. 1 in the league this season in passer rating (105.6) and TD percentage (7.4) and No. 2 in passing TDs (28) and TD/INT ratio (4.50).
- ▶ Posted 17,037 passing yards from 2008-11, which ranked No. 1 in league history for the most passing yards by a QB in his first four seasons as a starter.
- ► In 73 regular-season starts (48-25 record), has posted 26 games with 300-plus passing yards, 39 without an interception and 43 with a 100plus passer rating.
- ▶ In 2011, set an NFL record with a 122.5 passer rating and set franchise marks for TD passes (45), passing yards (4,643), completion percentage (68.3), yards per attempt (9.25) and 300-yard games (eight) on his way to earning NFL Most Valuable Player honors from *The Associated Press*.

## RB Alex Green, 2nd Year, Hawaii, D3-11

- ► Has 302 yards on 97 carries (3.1 avg.) this season, including a 41-yard run at Indianapolis in Week 5, the longest by a Packer this season.
- ▶ Appeared in four games as a rookie in 2011 before sustaining a seasonending knee injury blocking on a kickoff return at Minnesota in Week 7.
- ► Rushed for 1,199 yards and 18 TDs as a senior at Hawaii in 2010, ranking second in school history for rushing yards in a single season and tying the single-season school mark for rushing TDs.
- ► His average of 8.2 yards per carry in 2010 ranked No. 1 in NCAA Division I-A among players with 100 or more carries.
- ► Attended the same junior college, Butte College in Oroville, Calif., as QB Aaron Rodgers.

## FB John Kuhn, 7th Year, Shippensburg, W-07 (Pit)

- ► Has played in 87 of 91 games (94 of 98 including playoffs) during his five-plus seasons in Green Bay, appearing in all 16 regular-season contests in four of those seasons.
- ➤ Selected to the Pro Bowl in 2011, becoming the first Green Bay fullback to be honored since William Henderson in 2004.
- ▶ Only player on the team to have a rushing and receiving touchdown each of the past four seasons (2008-11), and was the first Packer to achieve that feat since RB Ahman Green (2001-04).
- ► Led the team with four rushing TDs in 2011 and led the running backs with six total TDs.

# THE DOPE SHEET

## PACKERS PROJECTED STARTERS - DEFENSE

## LDE Ryan Pickett, 12th Year, Ohio State, UFA-06 (StL)

- ► Has played in 173 of a possible 187 regular-season games during his career, missing just nine contests due to injury.
- ▶ Is the only Green Bay defensive lineman to have started all 11 games this season and ranks No. 3 on the team with 48 tackles (14 solo)
- ► Key component of Packers' No. 1-ranked rushing defense in 2009 (franchise-record 83.3 yards allowed per game), the first time in team history that Green Bay led the league in that category.
- ➤ Signed with Green Bay as an unrestricted free agent in 2006 after spending five seasons with St. Louis (2001-05). Led all NFL defensive linemen with 115 tackles in 2005.

## NT B.J. Raji, 4th Year, Boston College, D1a-09

- ► Earned his first bid to the Pro Bowl in 2011, becoming the first Green Bay defensive tackle since Bob Brown in 1972 to be voted to the all-star team.
- ► Has played in 46 games since 2010 (including playoffs), tied for the fifth most in the NFL by a defensive lineman over that span.
- ▶ Led all NFL nose tackles with 6½ sacks in 2010, the third most recorded by a nose tackle since 1990 (according to STATS LLC).
- ► Named to the *Pro Football Weekly*/PFWA All-Rookie team in 2009, the first Green Bay defensive lineman to be selected since DE Vonnie Holliday in 1998.

## RDE C.J. Wilson, 3rd Year, East Carolina, D7-10

- ► Has appeared in all but two games in his two-plus NFL seasons, seeing significant action in the rotation up front. Has 32 tackles (14 solo) and a career-high 2.5 sacks this season.
- ► Played in all 16 games in 2011 with two starts as he registered a career-high 35 tackles (21 solo).
- ► Appeared in 15 regular-season games and all four playoff contests as a rookie in 2010, starting Super Bowl XLV vs. Pittsburgh with the defense employing a fourth lineman as part of its "Hippo" package.
- ► Named the Conference USA Defensive Player of the Year by *Sporting News* each of his final two seasons at East Carolina.

## LOLB Erik Walden, 5th Year, Middle Tennessee State, FA-10

- ► Has played in 63 career games with 23 starts, including 35 games and 23 starts with Green Bay. Ranks No. 4 on the team with 46 tackles (31 solo) this season, along with three sacks, which matches his career high.
- ▶ Became a full-time starter for the first time in his career in 2011, opening the first 15 games at ROLB and setting or tying his career highs in every major statistical category.
- ► Signed by the Packers as a free agent on Oct. 27, 2010, and went on to appear in nine games with two starts along with another three starts in the postseason.
- ▶ Originally a sixth-round draft choice by the Dallas Cowboys in 2008, he played in a total of 28 games for Kansas City and Miami from 2008-10.

## BLB A.J. Hawk, 7th Year, Ohio State, D1-06

- ► Has either led the team or finished second in tackles in five of his six seasons in Green Bay. Leads the team with 95 tackles (73 solo) in 2012.
- ► Has appeared in 105 of a possible 107 regular-season games in his career, starting 102 of them.
- ► Tied for No. 1 among NFL linebackers in 2010 with a career-high three interceptions. Earned first career Pro Bowl selection in 2010.
- ►Has posted 825 tackles (589 solo), 11½ sacks, eight interceptions, 34 passes defensed, two forced fumbles and four fumble recoveries during his career.

## MLB Brad Jones, 4th Year, Colorado, D7-09

► Came on in relief of D.J. Smith, who sustained a season-ending knee injury in Week 6 at Houston, and made his first career start on the inside (13 starts at OLB) at St. Louis in Week 7. Has registered 43 tackles (26 solo), a sack and a forced fumble in his five starts this season.

- ▶ Became a core member on special teams in 2011, appearing in a career-high 15 games and recording a career-best 11 coverage tackles.
- Worked at OLB for his first three seasons, including his rookie campaign of 2009 that saw him start seven games and register a career-high four sacks.
- ▶ Began working at inside linebacker during 2012 training camp.

#### ROLB Clay Matthews, 4th Year, Southern California, D1b-09

- ▶ Became the first Packer since RB John Brockington (1971-73) to earn Pro Bowl recognition in each of his first three seasons in the NFL.
- ► Is tied for No. 6 in the NFL with nine sacks this season and is No. 4 in the league with 38.5 sacks since entering the league in 2009.
- ► Is the only player in franchise history to score a defensive TD (interception or fumble return) in each of his first three seasons in the league.
- ▶ Named first-team All-Pro by *The Associated Press* in 2010, the first Green Bay LB to earn that honor since Tim Harris in 1989. Finished second to Pittsburgh safety Troy Polamalu in the *AP's* Defensive Player of the Year voting.

## LCB Tramon Williams, 6th Year, Louisiana Tech, FA-06

- ► Is tied for No. 1 in the league in interceptions (15) and ranks No. 1 in the NFL in INT return yards (296) since 2010 (including playoffs).
- ▶ Ranks No. 2 on the team with 16 passes defensed this season.
- ▶ Despite suffering a shoulder injury in the 2011 season opener, went on to start 15 games last season and post career highs for tackles (65) and passes defensed (24). Also added four interceptions.
- ▶ With three interceptions during the 2010 playoffs, tied Joe Laws (1944) and Craig Newsome (1996) for the franchise single-postseason record.
- ► Is the only non-drafted free agent in the NFL to post four or more interceptions each of the past four seasons (2008-11).

## RCB Sam Shields, 3rd Year, Miami, FA-10

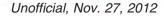
- ► Appeared in 15 games with seven starts in 2011 and posted 36 tackles (32 solo), four interceptions, 14 passes defensed and a forced fumble.
- ► Made an impact in 2010 after making the team as a non-drafted rookie, earning the nickel CB job despite playing the position only one season in college.
- ► In Green Bay's NFC Championship win over Chicago in the 2010 season, became the first rookie in NFL history to record two INTs and a sack in a postseason contest.
- Played primarily wide receiver and special teams during his first three seasons at Miami.

## SS Morgan Burnett, 3rd Year, Georgia Tech, D3-10

- ► Ranks No. 2 on the team with 92 tackles (58 solo) and is the only player on the club with a sack, a fumble recovery and a forced fumble this season.
- ► Enjoyed his first full season as a pro in 2011, joining NT B.J. Raji as the only two Green Bay defensive players to start all 16 regular-season games.
- ▶In 2010, became only the second Packers rookie to open the season as a starter at safety since Chuck Cecil in 1988, joining then-teammate and three-time Pro Bowl selection Nick Collins (2005).
- Started the first four games of the 2010 season at SS before sustaining a season-ending knee injury vs. Detroit in Week 4.

## FS M.D. Jennings, 2nd Year, Arkansas State, FA-11

- ►One of three non-drafted rookies to make Green Bay's opening-day roster in 2011.
- ▶Tied for second among Packers rookies in 2011 by appearing in 15 games in his first season, becoming a regular on special teams and recording nine tackles on the coverage units.
- ► A three-year starter at Arkansas State, he earned first-team All-Sun Belt recognition as a senior in 2010 when he set or tied career highs in almost every statistical category.



# OFFENSE

WD	0.5	0	00	lamas lamas	44	la matt Davilda
WR:	85	Greg Jennings	89	James Jones	<u>11</u>	Jarrett Boykin
LT:	74	Marshall Newhouse	<u>67</u>	Don Barclay		
LG:	62	Evan Dietrich-Smith	<u>64</u>	Greg Van Roten		
C:	63	Jeff Saturday	62	Evan Dietrich-Smith		
RG:	71	Josh Sitton	<u>64</u>	Greg Van Roten		
RT:	70	T.J. Lang	<u>67</u>	<u>Don Barclay</u>		
TE:	88	Jermichael Finley	83	Tom Crabtree	84	D.J. Williams
			82	Ryan Taylor	81	Andrew Quarless
WR:	87	Jordy Nelson	18	Randall Cobb	80	Donald Driver
QB:	12	Aaron Rodgers	<u>6</u>	<u>Graham Harrell</u>		
RB:	20	Alex Green	44	James Starks	34	Johnny White
FB:	30	John Kuhn				
				DEFENCE		
				<u>DEFENSE</u>		
LDE:	79	Ryan Pickett	96	Mike Neal	<u>76</u>	Mike Daniels
NT:	90	B.J. Raji	79	Ryan Pickett		
RDE:	98	C.J. Wilson	<u>99</u>	Jerel Worthy		
LOLB:	93	Erik Walden	58	Frank Zombo	97	Vic So'oto
BLB:	50	A.J. Hawk	49	Robert Francois		
MLB:	59	Brad Jones	57	Jamari Lattimore	<u>56</u>	Terrell Manning
ROLB:	52	Clay Matthews	<u>54</u>	<u>Dezman Moses</u>	57	Jamari Lattimore
LCB:	38	Tramon Williams	31	Davon House	24	Jarrett Bush
RCB:	37	Sam Shields	<u>29</u>	Casey Hayward		
SS:	42	Morgan Burnett	<u>28</u>	Sean Richardson	21	Charles Woodson
FS:	43	M.D. Jennings	<u>22</u>	Jerron McMillian		
			CI	DECIAL TEAMS		
			<u>51</u>	PECIAL TEAMS		
K:	2	Mason Crosby	8	Tim Masthay		
P:	8	Tim Masthay	2	Mason Crosby		
H:	8	Tim Masthay	18	Randall Cobb		
PR:	18	Randall Cobb	38	Tramon Williams	87	Jordy Nelson
KR:	18	Randall Cobb	37	Sam Shields	87	Jordy Nelson
LS:	61	Brett Goode	62	Evan Dietrich-Smith		

## Rookies and first-year players are underlined ##

## **COACH LOCATIONS**

- ► Coaches' Box: Dom Capers (defensive coordinator), Jerry Fontenot (tight ends), Joel Hilgenberg (assistant offensive line), Ben McAdoo (quarterbacks), Scott McCurley (defensive quality control), John Rushing (offensive assistant/special teams) and Joe Whitt (secondary cornerbacks).
- ▶ Sideline: Edgar Bennett (wide receivers), James Campen (offensive line), Tom Clements (offensive coordinator), Mike Eayrs (research and development), Kevin Greene (outside linebackers), Chad Morton (special teams assistant), Winston Moss (inside linebackers/asst. head coach), Darren Perry (secondary safeties), Shawn Slocum (special teams coordinator), Mike Trgovac (defensive line) and Alex Van Pelt (running backs).



## HOW THE PACKERS WERE BUILT

Year	Record	Draft (29)	Waivers (3)	Free Agents (21)
1999	8-8	WR Donald Driver D7b		
2000	9-7			
2001	12-4			
2002	12-4			
2003	10-6			
2004	10-6			
2005	4-12	QB Aaron Rodgers D1		
2006	8-8	LB A.J. Hawk D1	CB Jarrett Bush (Car)	DT Ryan Pickett (UFA)
		WR Greg Jennings D2b		CB Tramon Williams
				DB Charles Woodson (UFA)
2007	13-3	WR James Jones D3a	FB John Kuhn (Pit)	, ,
		K Mason Crosby D6c		
2008	6-10	WR Jordy Nelson D2a		LS Brett Goode
		TE Jermichael Finley D3		
		G Josh Sitton D4b		
2009	11-5	DT B.J. Raji D1a		LB Robert Francois
		LB Clay Matthews D1b		
		G/T T.J. Lang D4		
		LB Brad Jones D7		
2010	10-6	DE Mike Neal D2		TE Tom Crabtree
		S Morgan Burnett D3		C/G Evan Dietrich-Smith
		TE Andrew Quarless D5a		QB Graham Harrell
		T Marshall Newhouse D5b		P Tim Masthay
		RB James Starks D6		CB Sam Shields
		DE C.J. Wilson D7		LB Erik Walden
				LB Frank Zombo
2011	15-1	WR Randall Cobb D2		S M.D. Jennings
		RB Alex Green D3		LB Jamari Lattimore
		CB Davon House D4		
		TE D.J. Williams D5		
		TE Ryan Taylor D7a		
2012	7-4	DE Jerel Worthy D2a	RB Johnny White (Buf)	G/T Don Barclay
		CB Casey Hayward D2b		WR Jarrett Boykin
		DE Mike Daniels D4a		LB Dezman Moses
		S Jerron McMillian D4b		S Sean Richardson
		LB Terrell Manning D5		C Jeff Saturday (UFA)
				LB Vic So'oto
				G Greg Van Roten

## **2012 REGULAR-SEASON STATISTICS**

	Packers	Opponent
TOTAL FIRST DOWNS	232	218
Rushing	56	54
Passing	143	139
Penalty	33	25
3rd Down: Made/Att	61/145	56/153
3rd Down Pct	42.1	36.6
4th Down: Made/Att	2/7	7/17
4th Down Pct	28.6	41.2
POSSESSION AVG	29:59	30:01
TOTAL NET YARDS	3772	3829
Avg. Per Game	342.9	348.1
Total Plays	709	729
Avg. Per Play	5.3	5.3
NET YARDS RUSHING	1108	1142
Avg. Per Game	100.7	103.8
Total Rushes	289	276
NET YARDS PASSING	2664	2687
Avg. Per Game	242.2	244.3
Sacked/Yards Lost	37/212	34/222
Gross Yards	2876	2909
Att./Completions	383/254	419/233
Completion Pct	66.3	55.6
HAD INTERCEPTED	7	12
PUNTS/AVERAGE	53/43.2	51/44.7
Net Punting Avg	53/40.0	51/39.4
PENALTIES/YARDS	69/638	88/728
FUMBLES/BALL LOST	11/4	15/4
TOUCHDOWNS	34	27
Rushing	2	9
Passing	29	17
Returns	3	1

SCORE BY PERIODS PACKERS OPPONENTS			<b>21</b> 59 36	<b>Q2</b> 86 80	<b>Q3</b> 37 67	<b>Q4</b> 91 62	<b>OT</b> 0 0	PTS 273 245
SCORING Mason Crosby. James Jones. Randall Cobb Jordy Nelson. Tom Crabtree Donald Driver Jermichael Finley Cedric Benson. Greg Jennings. M.D. Jennings. John Kuhn Dezman Moses. PACKERS OPPONENTS. 2-Pt Conversions: Packers	0 8 8 6 3 2 2 1 1 1 1 3 4 27	0 0 0 0 0 0 0 0 1 0 0 1 0 2 9	-Pa 0 8 7 6 3 2 2 0 1 0 0 0 29 17 oppon	0 0 1 0 0 0 0 0 0 0 0 1 0 0 1 0 0 1 1 0 0 1 1 1 0 1	K-PAT 31/31 31/31 24/24	FG 12/20 12/20 12/20 19/21	\$ 0 0 0 0 0 0 0 0 0 0 0 0 0 0 0 0 0 0 0	PTS 67 48 48 38 18 12 12 6 6 6 273 245

SACKS: Clay Matthews 9, Dezman Moses 3, Erik Walden 3.0, C.J. Wilson 2.5, Morgan Burnett 2, Mike Daniels 2, Mike Neal 2, Nick Perry 2, D.J. Smith 2, Jerel Worthy 2, Charles Woodson 1.5, A.J. Hawk 1, Davon House 1, Brad Jones 1 PACKERS 33, OPPONENTS 32

RUSHING	No	Yds	Avg	Long	TD
Alex Green	97	302	3.1	41	0
Cedric Benson	71	248	3.5	11	1
James Starks	56	189	3.4	14	0
Aaron Rodgers	39	187	4.8	25	0
Randall Cobb	9	127	14.1	28	0
John Kuhn	16	55	3.4	9	1
Graham Harrell	1	0	0.0	0	0
PACKERS	289	1108	3.8	41	2
OPPONENTS	276	1142	4.1	23t	9

: RECEIVING		No	Yds	Avg	Long	TD
Randall Cobb		58	613	10.6	39t	7
Jordy Nelson		45	648	14.4	61t	6
James Jones		42	495	11.8	49	8
Jermichael Finley		35	388	11.1	40	2
: Cedric Benson		14	97	6.9	18	0
: Alex Green		14	110	7.9	19	0
Greg Jennings		12	78	6.5	13	1
John Kuhn		11	119	10.8	32	0
Donald Driver		8	77	9.6	26t	2
Tom Crabtree		6	183	30.5	72t	3
D.J. Williams.		4	37	9.3	12	0
Jarrett Boykin		3	16	5.3	9	0
James Starks		2	15	7.5	9	0
PACKERS		254	2876	11.3	72t	29
OPPONENTS		233	2909	12.5	80t	17
:		200	2303	12.5	001	"
INTERCEPTIONS		No	Yds	Avg	Long	TD
Casey Hayward		5	57	11.4	20	0
Tramon Williams		2	38	19.0	38	0
M.D. Jennings		1	72	72.0	72t	1
Erik Walden		1	2	2.0	2	0
Jerron McMillian		1	0	0.0	0	0
Sam Shields		i	0	0.0	0	0
Charles Woodson		1	0	0.0	0	0
PACKERS		12	169	14.1	72t	1
OPPONENTS		7	47	6.7	20	0
:	•	,	7,	0.7	20	U
PUNTING N	o Yds	. A.	Net	ТВ	In 20 LG	Blk
·	52 2289			4	26 65	1
•	3 <b>228</b> 9			4	26 65	i
•	5 220s			2	16 73	1
: OFFONENTS	01 2202	. 44.7	39.4	2	10 /3	'
PUNT RETURNS	Ret	FC	Yds	Avg	Long	TD
Randall Cobb	21	17	231	11.0	75t	1
: Sam Shields	1	0	0	0.0	0	0
PACKERS	22	17	231	10.5	75t	1
OPPONENTS	17	20	88	5.2	20	Ö
: OF FORENTS	.,	20	00	5.2	20	U
KICKOFF RETURNS		No	Yds	Avg	Long	TD
: Randall Cobb		30	783	26.1	46	0
: D.J. Williams		1	12	12.0	12	0
PACKERS		31	795	25.6	46	0
OPPONENTS		28	649	23.2	38	0
FIELD GOALS	1-19	20-	29 3	0-39	40-49	50+
Mason Crosby	0/0		1/4	3/5	4/5	1/6
PACKERS	0/0		1/4	3/5	4/5	1/6
OPPONENTS	0/0		7/7	3/3	5/6	4/5

Crosby: () (48G, 35G, 54G) (29G, 40G) () (52WR, 51WL) () (47G, 58WR, 23G, 48G) (32RU, 25G) (44WL, 33G) (50WL, 38WL, 39G) (55N, 28G) Opponents: (40G, 43G, 63G) (45G) () (20G, 27G, 48WL) (24G, 53WL, 50G, 28G) (51G) (50G, 43G) (38G, 22G, 32G) (20G) (30G, 27G) (43G)

<u>PASSING</u>	Att	Cmp	Yds	Cmp%	Yds/Att	TD	TD%	Int	Int%	Long	Sack/Lost	Rating
Aaron Rodgers	379	252	2838	66.5	7.49	28	7.4	7	1.8	72t	37/212	105.6
Graham Harrell	2	1	11	50.0	5.50	0	0.0	0	0.0	11	0/0	66.7
Tim Masthay	1	2	27	50.0	13.50	1	50.0	0	0.0	27t	0/0	135.4
PACKERS	383	254	2876	66.3	7.51	29	7.6	7	1.8	72t	37/212	106.3
OPPONENTS	419	233	2909	55.6	6.94	17	4.1	12	2.9	80t	34/222	78.9



## **2012** REGULAR-SEASON DEFENSIVE STATISTICS

Official totals - based on coaches' film review, through Nov. 25 at N.Y. Giants

	Total			Sacks/	Int/	Fum	For	Pass
<u>Player</u>	<b>Tackles</b>	Solo	<u>Asst</u>	<u>Yards</u>	<b>Yards</b>	Rec	<u>Fum</u>	Def
A.J. Hawk	. 95	73	22	1.0/12.0	0/0	0	0	0
Morgan Burnett	. 92	58	34	2.0/25.0	0/0	1	1	9
Ryan Pickett	. 48	14	34	0.0/0.0	0/0	0	0	0
Erik Walden		31	15	3.0/6.0	1/2	0	0	4
Tramon Williams	. 45	39	6	0.0/0.0	2/38	0	0	16
Brad Jones	. 45	28	17	1.0/8.0	0/0	0	1	1
Charles Woodson	. 44	36	8	1.5/5.5	1/0	0	1	5
D.J. Smith	. 42	35	7	2.0/13.0	0/0	0	0	4
Clay Matthews	. 40	30	10	9.0/62.5	0/0	0	1	3
Casey Hayward	. 35	28	7	0.0/0.0	5/57	0	1	18
C.J. Wilson		14	18	2.5/9.0	0/0	0	0	1
M.D. Jennings		26	4	0.0/0.0	1/72	0	0	5
Nick Perry	. 29	18	11	2.0/27.0	0/0	0	0	0
B.J. Raji		12	12	0.0/0.0	0/0	0	0	0
Dezman Moses		8	16	3.0/7.0	0/0	0	1	1
Jerron McMillian	. 23	17	6	0.0/0.0	1/0	1	0	11
Sam Shields	. 22	17	5	0.0/0.0	1/0	0	0	7
Jerel Worthy	. 17	9	8	2.0/14.0	0/0	0	0	0
Davon House		12	1	1.0/3.0	0/0	0	0	11
Mike Daniels		6	4	2.0/11.0	0/0	1	0	0
Mike Neal	. 9	6	3	2.0/19.0	0/0	0	0	0
Jarrett Bush		6	1	0.0/0.0	0/0	0	0	0
Phillip Merling	. 6	2	4	0.0/0.0	0/0	0	0	0
Frank Zombo		2	2	0.0/0.0	0/0	0	0	0
Sean Richardson		1	0	0.0/0.0	0/0	0	0	0
Totals	783	528	255	34.0/222.0	12/169	3	6	96

## **SPECIAL TEAMS**

<u>Player</u>	TT	FR	FF
Jarrett Bush	11	1	0
Robert Francois	8	0	0
M.D. Jennings	7	0	0
Dezman Moses	5	0	0
Jamari Lattimore	4	0	0
Sean Richardson	4	0	0
Ryan Taylor	4	0	0
Casey Hayward	3	0	0
John Kuhn	3	0	0
Jerron McMillian	3	0	0
Sam Shields	3	0	0
Jarrett Boykin	2	0	0
Brad Jones	2	0	0
Terrell Manning	2	0	0
Brett Goode	1	0	0
Davon House	1	0	0
Brandon Saine	1	0	0
D.J. Williams	1	0	0
Totals	65	1	0

## **DEFENSIVE SCORING**

		Int	Fum	
<u>Player</u>	TD	Ret	Ret	<u>Safeties</u>
M.D. Jennings	1	1	0	0
Totals	1	1	0	0

<u>Defensive touchdowns (1):</u> Jennings — 72-yard INT return at Detroit (11/18)

## **MISCELLANEOUS TACKLES**

<u>Player</u>	<b>Tackles</b>
Cedric Benson	. 3
Randall Cobb	
Evan Dietrich-Smith	. 1
Donald Driver	. 1
Jermichael Finley	
James Jones	
John Kuhn	
Jordy Nelson	
Marshall Newhouse	
Totals	

# THE DOPE SHEET TYPE

						NFL		
No	ALPHABETICAL ROSTER	. Pos	Ht	Wt	Birthdate	Exp	College	High School Hometown
67	Barclay, Don	G/T	6-4	305	4/18/89	R	West Virginia	Harmony, Pa.
		WR	6-2	218	11/4/89	R	Virginia Tech	Matthews, N.C.
11	Boykin, Jarrett.						-	
42	Burnett, Morgan	S	6-1	209	1/13/89	3	Georgia Tech	College Park, Ga.
24	Bush, Jarrett	CB	6-0	200	5/21/84	7	Utah State	Vacaville, Calif.
18	Cobb, Randall	WR	5-10	192	8/22/90	2	Kentucky	Alcoa, Tenn.
83	Crabtree, Tom	TE	6-4	245	11/4/85	3	Miami (Ohio)	Carroll, Ohio
2	Crosby, Mason	K	6-1	207	9/3/84	6	Colorado	Georgetown, Texas
76	**	DE	6-0	294		R	Iowa	•
	Daniels, Mike				5/5/89			Blackwood, N.J.
62	Dietrich-Smith, Evan	C/G	6-2	308	7/19/86	3	Idaho State	Salinas, Calif.
80	Driver, Donald	WR	6-0	194	2/2/75	14	Alcorn State	Houston, Texas
88	Finley, Jermichael	TE	6-5	247	3/26/87	5	Texas	Diboll, Texas
49	François, Robert	LB	6-2	250	5/14/85	3	Boston College	Byfield, Mass.
61	Goode, Brett	LS	6-1	255	11/2/84	5	Arkansas	Fort Smith, Ark.
	·							
20	Green, Alex		6-0	225	6/23/88	2	Hawaii	Portland, Ore.
6	Harrell, Graham	QB	6-2	215	5/22/85	1	Texas Tech	Ennis, Texas
50	Hawk, A.J	LB	6-1	242	1/6/84	7	Ohio State	Centerville, Ohio
29	Hayward, Casey	CB	5-11	192	9/9/89	R	Vanderbilt	Perry, Ga.
31	House, Davon	CB	6-1	195	7/10/89	2	New Mexico State	Palmdale, Calif.
								· · · · · · · · · · · · · · · · · · ·
85	Jennings, Greg	WR	5-11	198	9/21/83	7	Western Michigan	Kalamazoo, Mich.
43	Jennings, M.D	S	6-0	195	7/25/88	2	Arkansas State	Calhoun City, Miss.
59	Jones, Brad	LB	6-3	242	4/1/86	4	Colorado	East Lansing, Mich.
89	Jones, James	WR	6-1	208	3/31/84	6	San Jose State	San Jose, Calif.
30	Kuhn, John	FB	6-0	250	9/9/82	7	Shippensburg	York, Pa.
						_		
70	Lang, T.J.	G/T	6-4	318	9/20/87	4	Eastern Michigan	Birmingham, Mich.
57	Lattimore, Jamari	LB	6-2	237	10/6/88	2	Middle Tennessee State	Hialeah, Fla.
56	Manning, Terrell	LB	6-2	237	4/16/90	R	North Carolina State	Laurinburg, N.C.
8	Masthay, Tim	Р	6-1	200	3/16/87	. 3	Kentucky	Murray, Ky.
52	Matthews, Clay	LB	6-3	255	5/14/86	4	Southern California	Agoura Hills, Calif.
22	McMillian, Jerron	S	5-11	203	4/2/89	R	Maine	Hillside, N.J.
54	Moses, Dezman	LB	6-2	249	1/4/89	R	Tulane	Willingboro, N.J.
96	Neal, Mike	DE	6-3	294	6/26/87	3	Purdue	Merrillville, Ind.
87	Nelson, Jordy	WR	6-3	217	5/31/85	5	Kansas State	Riley, Kan.
74	Newhouse, Mars <mark>hal</mark> l	Т	6-4	319	9/29/88	3	Texas Christian	Dallas, Texas
79	Pickett, Ryan	DT	6-2	338	10/8/79	12	Ohio State	Zephyrhills, Fla.
81	Quarless, Andre <mark>w</mark>	TE	6-4	252	10/6/88	3	Penn State	Uniondale, N.Y.)
90	Raji, B.J	DT	6-2	337	7/11/86	4	Boston College	Washington Township, N.J.
28	Richardson, Sean	S	6-2	216	1/21/90	R	Vanderbilt	Linden, Ala.
12	Rodgers, Aaron.	QB	6-2	225	12/2/83	8	California	Chico, Calif.
	-	C						
63	Saturday, Jeff		6-2	295	6/18/75	14	North Carolina	Decatur, Ga.
37	Shields, Sam	CB	5-11	184	12/8/87	3	Miami	Sarasota, Fla.
71	Sitton, Josh	G	6-3	318	6/16/86	5	Central Florida	Pensacola, Fla.
97	So'oto, Vic	LB	6-3	263	8/19/87	2	Brigham Young	Carlsbad, Calif.
44	Starks, James	RB	6-2	218	2/25/86	3	Buffalo	Niagara Falls, N.Y.
						2		
82	Taylor, Ryan		6-3	254	11/16/87		North Carolina	Winston-Salem, N.C.
64	Van Roten, Greg	G	6-3	303	2/26/90	R	Pennsylvania	Mineola, N.Y.
93	Walden, Erik	LB	6-2	250	8/21/85	5	Middle Tennessee State	Dublin, Ga.
34	White, Johnny	RB	5-10	210	2/3/88	2	North Carolina	Asheville, N.C.
84	Williams, D.J.							ASHEVIIIE, IV.U.
	Williams, D.o		6-2	245	9/10/88	2	Arkaneae	
38	Williams Trames		6-2	245	9/10/88	2	Arkansas	Little Rock, Ark.
	Williams, Tramon	CB	5-11	191	3/16/83	6	Louisiana Tech	Little Rock, Ark. Napoleonville, La.
98	Williams, Tramon	CB						Little Rock, Ark.
98 21	•	CB	5-11	191	3/16/83	6	Louisiana Tech	Little Rock, Ark. Napoleonville, La.
21	Wilson, C.J Woodson, Charles.	CB DE DB	5-11 6-3 6-1	191 300 202	3/16/83 3/30/87 10/7/76	6 3 15	Louisiana Tech East Carolina Michigan	Little Rock, Ark. Napoleonville, La. Pinetown, N.C. Fremont, Ohio
21 99	Wilson, C.J Woodson, Charles Worthy, Jerel	CB DE DB	5-11 6-3 6-1 6-2	191 300 202 304	3/16/83 3/30/87 10/7/76 4/28/90	6 3 15 R	Louisiana Tech East Carolina Michigan Michigan State	Little Rock, Ark. Napoleonville, La. Pinetown, N.C. Fremont, Ohio Huber Heights, Ohio
21	Wilson, C.J Woodson, Charles.	CB DE DB	5-11 6-3 6-1	191 300 202	3/16/83 3/30/87 10/7/76	6 3 15	Louisiana Tech East Carolina Michigan	Little Rock, Ark. Napoleonville, La. Pinetown, N.C. Fremont, Ohio
21 99 58	Wilson, C.J Woodson, Charles Worthy, Jerel Zombo, Frank	CB DE DB	5-11 6-3 6-1 6-2	191 300 202 304	3/16/83 3/30/87 10/7/76 4/28/90	6 3 15 R	Louisiana Tech East Carolina Michigan Michigan State	Little Rock, Ark. Napoleonville, La. Pinetown, N.C. Fremont, Ohio Huber Heights, Ohio
21 99	Wilson, C.J Woodson, Charles Worthy, Jerel Zombo, Frank	CB DE DB DE	5-11 6-3 6-1 6-2 6-3	191 300 202 304 254	3/16/83 3/30/87 10/7/76 4/28/90 3/5/87	6 3 15 R 3	Louisiana Tech East Carolina Michigan Michigan State	Little Rock, Ark. Napoleonville, La. Pinetown, N.C. Fremont, Ohio Huber Heights, Ohio Sterling Heights, Mich.
21 99 58	Wilson, C.J Woodson, Charles Worthy, Jerel Zombo, Frank	CB DE DB DE	5-11 6-3 6-1 6-2	191 300 202 304	3/16/83 3/30/87 10/7/76 4/28/90	6 3 15 R	Louisiana Tech East Carolina Michigan Michigan State	Little Rock, Ark. Napoleonville, La. Pinetown, N.C. Fremont, Ohio Huber Heights, Ohio
21 99 58	Wilson, C.J Woodson, Charles Worthy, Jerel Zombo, Frank	CB DE DB DE LB	5-11 6-3 6-1 6-2 6-3	191 300 202 304 254	3/16/83 3/30/87 10/7/76 4/28/90 3/5/87	6 3 15 R 3	Louisiana Tech East Carolina Michigan Michigan State Central Michigan	Little Rock, Ark. Napoleonville, La. Pinetown, N.C. Fremont, Ohio Huber Heights, Ohio Sterling Heights, Mich.
21 99 58 Practice S 48 9	Wilson, C.J Woodson, Charles Worthy, Jerel Zombo, Frank  Squad Bostick, Brandon Coleman, B.J.	CB DE DB DE LB	5-11 6-3 6-1 6-2 6-3 6-3 6-3	191 300 202 304 254 245 231	3/16/83 3/30/87 10/7/76 4/28/90 3/5/87 5/3/89 9/16/88	6 3 15 R 3	Louisiana Tech East Carolina Michigan Michigan State Central Michigan  Newberry Tennessee-Chattanooga	Little Rock, Ark. Napoleonville, La. Pinetown, N.C. Fremont, Ohio Huber Heights, Ohio Sterling Heights, Mich. Florence, S.C. Chattanooga, Tenn.
21 99 58 Practice S 48 9 77	Wilson, C.J Woodson, Charles Worthy, Jerel Zombo, Frank  Squad Bostick, Brandon Coleman, B.J Datko, Andrew	CB DE DB DE LB TE QB T	5-11 6-3 6-1 6-2 6-3 6-3 6-3 6-6	191 300 202 304 254 245 231 315	3/16/83 3/30/87 10/7/76 4/28/90 3/5/87 5/3/89 9/16/88 8/15/90	6 3 15 R 3 R R R	Louisiana Tech East Carolina Michigan Michigan State Central Michigan  Newberry Tennessee-Chattanooga Florida State	Little Rock, Ark. Napoleonville, La. Pinetown, N.C. Fremont, Ohio Huber Heights, Ohio Sterling Heights, Mich.  Florence, S.C. Chattanooga, Tenn. Fort Lauderdale, Fla.
21 99 58 Practice S 48 9 77 26	Wilson, C.J Woodson, Charles Worthy, Jerel Zombo, Frank  Squad Bostick, Brandon Coleman, B.J Datko, Andrew Harris, DuJuan	CB DE DB DE LB TE QB T RB	5-11 6-3 6-1 6-2 6-3 6-3 6-3 6-6 5-8	191 300 202 304 254 254 245 231 315 203	3/16/83 3/30/87 10/7/76 4/28/90 3/5/87 5/3/89 9/16/88 8/15/90 9/3/88	6 3 15 R 3 R R R	Louisiana Tech East Carolina Michigan Michigan State Central Michigan  Newberry Tennessee-Chattanooga Florida State Troy	Little Rock, Ark. Napoleonville, La. Pinetown, N.C. Fremont, Ohio Huber Heights, Ohio Sterling Heights, Mich.  Florence, S.C. Chattanooga, Tenn. Fort Lauderdale, Fla. Brooksville, Fla.
21 99 58 Practice S 48 9 77	Wilson, C.J Woodson, Charles Worthy, Jerel Zombo, Frank  Squad Bostick, Brandon Coleman, B.J Datko, Andrew	CB DE DB DE LB TE QB T RB	5-11 6-3 6-1 6-2 6-3 6-3 6-3 6-6	191 300 202 304 254 245 231 315	3/16/83 3/30/87 10/7/76 4/28/90 3/5/87 5/3/89 9/16/88 8/15/90	6 3 15 R 3 R R R	Louisiana Tech East Carolina Michigan Michigan State Central Michigan  Newberry Tennessee-Chattanooga Florida State	Little Rock, Ark. Napoleonville, La. Pinetown, N.C. Fremont, Ohio Huber Heights, Ohio Sterling Heights, Mich.  Florence, S.C. Chattanooga, Tenn. Fort Lauderdale, Fla.
21 99 58 Practice S 48 9 77 26	Wilson, C.J Woodson, Charles Worthy, Jerel Zombo, Frank  Squad Bostick, Brandon Coleman, B.J Datko, Andrew Harris, DuJuan	CB DE DE LB TE QB T RB G	5-11 6-3 6-1 6-2 6-3 6-3 6-3 6-6 5-8	191 300 202 304 254 254 245 231 315 203	3/16/83 3/30/87 10/7/76 4/28/90 3/5/87 5/3/89 9/16/88 8/15/90 9/3/88	6 3 15 R 3 R R R	Louisiana Tech East Carolina Michigan Michigan State Central Michigan  Newberry Tennessee-Chattanooga Florida State Troy	Little Rock, Ark. Napoleonville, La. Pinetown, N.C. Fremont, Ohio Huber Heights, Ohio Sterling Heights, Mich.  Florence, S.C. Chattanooga, Tenn. Fort Lauderdale, Fla. Brooksville, Fla.
21 99 58 Practice S 48 9 77 26 73 91	Wilson, C.J Woodson, Charles Worthy, Jerel Zombo, Frank  Squad Bostick, Brandon. Coleman, B.J. Datko, Andrew Harris, DuJuan Gibbs, Joe. Miller, Jordan	CB DE DE LB TE QB T RB G	5-11 6-3 6-1 6-2 6-3 6-3 6-3 6-6 5-8 6-4 6-1	191 300 202 304 254 245 231 315 203 315 309	3/16/83 3/30/87 10/7/76 4/28/90 3/5/87 5/3/89 9/16/88 8/15/90 9/3/88 3/25/88 2/1/88	6 3 15 R 3 R R R R 1	Louisiana Tech East Carolina Michigan Michigan State Central Michigan  Newberry Tennessee-Chattanooga Florida State Troy Tennessee-Martin Southern	Little Rock, Ark. Napoleonville, La. Pinetown, N.C. Fremont, Ohio Huber Heights, Ohio Sterling Heights, Mich.  Florence, S.C. Chattanooga, Tenn. Fort Lauderdale, Fla. Brooksville, Fla. Brilliant, Ala. Largo, Md.
21 99 58 Practice S 48 9 77 26 73 91	Wilson, C.J  Woodson, Charles  Worthy, Jerel  Zombo, Frank  Squad  Bostick, Brandon  Coleman, B.J  Datko, Andrew  Harris, DuJuan  Gibbs, Joe  Miller, Jordan  Nixon, James	CB DE DE LB TE QB T RB G DT CB	5-11 6-3 6-1 6-2 6-3 6-3 6-3 6-6 5-8 6-4 6-1 6-0	191 300 202 304 254 245 231 315 203 315 309 180	3/16/83 3/30/87 10/7/76 4/28/90 3/5/87 5/3/89 9/16/88 8/15/90 9/3/88 3/25/88 2/1/88	6 3 15 R 3 R R R 1 1	Louisiana Tech East Carolina Michigan Michigan State Central Michigan  Newberry Tennessee-Chattanooga Florida State Troy Tennessee-Martin Southern California (Pa.)	Little Rock, Ark. Napoleonville, La. Pinetown, N.C. Fremont, Ohio Huber Heights, Ohio Sterling Heights, Mich.  Florence, S.C. Chattanooga, Tenn. Fort Lauderdale, Fla. Brooksville, Fla. Brilliant, Ala. Largo, Md. New Haven, Conn.
21 99 58 Practice S 48 9 77 26 73 91	Wilson, C.J Woodson, Charles Worthy, Jerel Zombo, Frank  Squad Bostick, Brandon. Coleman, B.J. Datko, Andrew Harris, DuJuan Gibbs, Joe. Miller, Jordan	CB DE DE LB TE QB T RB G DT CB	5-11 6-3 6-1 6-2 6-3 6-3 6-3 6-6 5-8 6-4 6-1	191 300 202 304 254 245 231 315 203 315 309	3/16/83 3/30/87 10/7/76 4/28/90 3/5/87 5/3/89 9/16/88 8/15/90 9/3/88 3/25/88 2/1/88	6 3 15 R 3 R R R R 1	Louisiana Tech East Carolina Michigan Michigan State Central Michigan  Newberry Tennessee-Chattanooga Florida State Troy Tennessee-Martin Southern	Little Rock, Ark. Napoleonville, La. Pinetown, N.C. Fremont, Ohio Huber Heights, Ohio Sterling Heights, Mich.  Florence, S.C. Chattanooga, Tenn. Fort Lauderdale, Fla. Brooksville, Fla. Brilliant, Ala. Largo, Md.
21 99 58 Practice S 48 9 77 26 73 91 23	Wilson, C.J Woodson, Charles Worthy, Jerel Zombo, Frank  Squad Bostick, Brandon. Coleman, B.J. Datko, Andrew Harris, DuJuan Gibbs, Joe. Miller, Jordan Nixon, James Ross, Jeremy	CB DE DE LB TE QB T RB G DT CB	5-11 6-3 6-1 6-2 6-3 6-3 6-3 6-6 5-8 6-4 6-1 6-0	191 300 202 304 254 245 231 315 203 315 309 180	3/16/83 3/30/87 10/7/76 4/28/90 3/5/87 5/3/89 9/16/88 8/15/90 9/3/88 3/25/88 2/1/88	6 3 15 R 3 R R R 1 1	Louisiana Tech East Carolina Michigan Michigan State Central Michigan  Newberry Tennessee-Chattanooga Florida State Troy Tennessee-Martin Southern California (Pa.)	Little Rock, Ark. Napoleonville, La. Pinetown, N.C. Fremont, Ohio Huber Heights, Ohio Sterling Heights, Mich.  Florence, S.C. Chattanooga, Tenn. Fort Lauderdale, Fla. Brooksville, Fla. Brilliant, Ala. Largo, Md. New Haven, Conn.
21 99 58 Practice S 48 9 77 26 73 91	Wilson, C.J Woodson, Charles. Worthy, Jerel Zombo, Frank  Squad Bostick, Brandon. Coleman, B.J. Datko, Andrew Harris, DuJuan Gibbs, Joe Miller, Jordan Nixon, James Ross, Jeremy	CB DE DB DE LB TE QB T RB G DT CB WR	5-11 6-3 6-1 6-2 6-3 6-3 6-3 6-6 5-8 6-4 6-1 6-0	191 300 202 304 254 245 231 315 203 315 309 180	3/16/83 3/30/87 10/7/76 4/28/90 3/5/87 5/3/89 9/16/88 8/15/90 9/3/88 3/25/88 2/1/88	6 3 15 R 3 R R R 1 1	Louisiana Tech East Carolina Michigan Michigan State Central Michigan  Newberry Tennessee-Chattanooga Florida State Troy Tennessee-Martin Southern California (Pa.)	Little Rock, Ark. Napoleonville, La. Pinetown, N.C. Fremont, Ohio Huber Heights, Ohio Sterling Heights, Mich.  Florence, S.C. Chattanooga, Tenn. Fort Lauderdale, Fla. Broksville, Fla. Brilliant, Ala. Largo, Md. New Haven, Conn.
21 99 58 Practice S 48 9 77 26 73 91 23	Wilson, C.J Woodson, Charles Worthy, Jerel Zombo, Frank  Squad Bostick, Brandon. Coleman, B.J. Datko, Andrew Harris, DuJuan Gibbs, Joe. Miller, Jordan Nixon, James Ross, Jeremy	CB DE DB DE LB TE QB T RB G DT CB WR	5-11 6-3 6-1 6-2 6-3 6-3 6-3 6-6 5-8 6-4 6-1 6-0	191 300 202 304 254 245 231 315 203 315 309 180	3/16/83 3/30/87 10/7/76 4/28/90 3/5/87 5/3/89 9/16/88 8/15/90 9/3/88 3/25/88 2/1/88	6 3 15 R 3 R R R 1 1	Louisiana Tech East Carolina Michigan Michigan State Central Michigan  Newberry Tennessee-Chattanooga Florida State Troy Tennessee-Martin Southern California (Pa.)	Little Rock, Ark. Napoleonville, La. Pinetown, N.C. Fremont, Ohio Huber Heights, Ohio Sterling Heights, Mich.  Florence, S.C. Chattanooga, Tenn. Fort Lauderdale, Fla. Brooksville, Fla. Brilliant, Ala. Largo, Md. New Haven, Conn.
21 99 58 Practice S 48 9 77 26 73 91 23 10	Wilson, C.J Woodson, Charles. Worthy, Jerel Zombo, Frank  Squad Bostick, Brandon. Coleman, B.J. Datko, Andrew Harris, DuJuan Gibbs, Joe. Miller, Jordan Nixon, James Ross, Jeremy  Beserve Benson, Cedric (Designated for Return).	CB DE DB DE LB TE QB T RB G DT CB WR	5-11 6-3 6-1 6-2 6-3 6-3 6-3 6-6 5-8 6-4 6-1 6-0 6-0	191 300 202 304 254 245 231 315 203 315 309 180 215	3/16/83 3/30/87 10/7/76 4/28/90 3/5/87 5/3/89 9/16/88 8/15/90 9/3/88 3/25/88 2/1/88 2/2/88 3/16/88	6 3 15 R 3 R R R 1 1 1 1 R	Louisiana Tech East Carolina Michigan Michigan State Central Michigan  Newberry Tennessee-Chattanooga Florida State Troy Tennessee-Martin Southern California (Pa.) California	Little Rock, Ark. Napoleonville, La. Pinetown, N.C. Fremont, Ohio Huber Heights, Ohio Sterling Heights, Mich.  Florence, S.C. Chattanooga, Tenn. Fort Lauderdale, Fla. Brooksville, Fla. Brilliant, Ala. Largo, Md. New Haven, Conn. Elk Grove, Calif.
21 99 58 Practice S 48 9 77 26 73 91 23 10 Injured Re 32 55	Wilson, C.J Woodson, Charles. Worthy, Jerel Zombo, Frank  Squad Bostick, Brandon. Coleman, B.J. Datko, Andrew Harris, DuJuan Gibbs, Joe Miller, Jordan Nixon, James Ross, Jeremy  Beserve Benson, Cedric (Designated for Return) Bishop, Desmond	CB DE DE LB TE QB T RB GT CB WR WR WR WR LB LB	5-11 6-3 6-1 6-2 6-3 6-3 6-6 5-8 6-4 6-1 6-0 6-0	191 300 202 304 254 245 231 315 203 315 309 180 215	3/16/83 3/30/87 10/7/76 4/28/90 3/5/87 5/3/89 9/16/88 8/15/90 9/3/88 3/25/88 2/1/88 2/2/88 3/16/88	6 3 15 R 3 R R R 1 1 1 1 R	Louisiana Tech East Carolina Michigan Michigan State Central Michigan  Newberry Tennessee-Chattanooga Florida State Troy Tennessee-Martin Southern California (Pa.) California	Little Rock, Ark. Napoleonville, La. Pinetown, N.C. Fremont, Ohio Huber Heights, Ohio Sterling Heights, Mich.  Florence, S.C. Chattanooga, Tenn. Fort Lauderdale, Fla. Brooksville, Fla. Brilliant, Ala. Largo, Md. New Haven, Conn. Elk Grove, Calif.  Oct. 10 (foot) Aug. 27 (hamstring)
21 99 58 Practice S 48 9 77 26 73 91 23 10 Injured Re 32 55 75	Wilson, C.J  Woodson, Charles  Worthy, Jerel  Zombo, Frank  Squad  Bostick, Brandon  Coleman, B.J  Datko, Andrew  Harris, DuJuan  Gibbs, Joe  Miller, Jordan  Nixon, James  Ross, Jeremy  seerve  Benson, Cedric (Designated for Return).  Bishop, Desmond  Bulaga, Bryan	CB DE DE DE LB TE CB TE CB	5-11 6-3 6-1 6-2 6-3 6-3 6-3 6-6 5-8 6-4 6-1 6-0 6-0	191 300 202 304 254 245 231 315 203 315 309 180 215	3/16/83 3/30/87 10/7/76 4/28/90 3/5/87 5/3/89 9/16/88 8/15/90 9/3/88 3/25/88 2/1/88 2/2/88 3/16/88	6 3 15 R 3 R R R 1 1 1 1 8 6	Louisiana Tech East Carolina Michigan Michigan State Central Michigan  Newberry Tennessee-Chattanooga Florida State Troy Tennessee-Martin Southern California (Pa.) California  Texas California lowa	Little Rock, Ark. Napoleonville, La. Pinetown, N.C. Fremont, Ohio Huber Heights, Ohio Sterling Heights, Mich.  Florence, S.C. Chattanooga, Tenn. Fort Lauderdale, Fla. Brooksville, Fla. Brilliant, Ala. Largo, Md. New Haven, Conn. Elk Grove, Calif.  Oct. 10 (foot) Aug. 27 (hamstring) Nov. 12 (hip)
21 99 58 Practice S 48 9 77 26 73 91 23 10 Injured Re 32 55 75 67	Wilson, C.J Woodson, Charles Worthy, Jerel Zombo, Frank  Squad Bostick, Brandon Coleman, B.J Datko, Andrew Harris, DuJuan Gibbs, Joe Miller, Jordan Nixon, James Ross, Jeremy.  Seerve Benson, Cedric (Designated for Return) Bishop, Desmond Bulaga, Bryan Jones, Johnny.	CB DE DE DE DE DE LB TE QB T CB WR WR WR LB LB LB LB LB LB LB LB LB T DE	5-11 6-3 6-1 6-2 6-3 6-3 6-6 5-8 6-4 6-1 6-0 6-0 5-11 6-2 6-5 6-4	191 300 202 304 254 245 231 315 203 315 309 180 215 227 238 314 321	3/16/83 3/30/87 10/7/76 4/28/90 3/5/87 5/3/89 9/16/88 8/15/90 9/3/88 3/25/88 2/1/88 2/2/88 3/16/88 12/28/82 7/24/84 3/21/89 10/19/88	6 3 15 R 3 R R R 1 1 1 1 8 6 3	Louisiana Tech East Carolina Michigan Michigan State Central Michigan  Newberry Tennessee-Chattanooga Florida State Troy Tennessee-Martin Southern California (Pa.) California  Texas California lowa Marshall	Little Rock, Ark. Napoleonville, La. Pinetown, N.C. Fremont, Ohio Huber Heights, Ohio Sterling Heights, Mich.  Florence, S.C. Chattanooga, Tenn. Fort Lauderdale, Fla. Brooksville, Fla. Brilliant, Ala. Largo, Md. New Haven, Conn. Elk Grove, Calif.  Oct. 10 (foot) Aug. 27 (hamstring) Nov. 12 (hip) Aug. 27 (knee)
21 99 58 Practice S 48 9 77 26 73 91 23 10 Injured Re 32 55 75 67 53	Wilson, C.J  Woodson, Charles  Worthy, Jerel  Zombo, Frank  Squad  Bostick, Brandon.  Coleman, B.J.  Datko, Andrew  Harris, DuJuan  Gibbs, Joe.  Miller, Jordan  Nixon, James  Ross, Jeremy.  Beserve  Benson, Cedric (Designated for Return)  Bishop, Desmond.  Bulaga, Bryan  Jones, Johnny.  Perry, Nick	CB DE DE LB TE QB TT QB UT CB WR WR LB LB TT DE LB LB TT DE LB LB TT DE LB	5-11 6-3 6-1 6-2 6-3 6-3 6-3 6-6 5-8 6-4 6-1 6-0 6-0 5-11 6-2 6-5 6-4 6-3	191 300 202 304 254 245 231 315 203 315 309 180 215 227 238 314 321 265	3/16/83 3/30/87 10/7/76 4/28/90 3/5/87 5/3/89 9/16/88 8/15/90 9/3/88 2/1/88 2/2/88 3/16/88 12/28/82 7/24/84 3/21/89 10/19/88 4/12/90	6 3 15 R 3 R R R 1 1 1 1 R 1 8 6 3 3	Louisiana Tech East Carolina Michigan Michigan State Central Michigan  Newberry Tennessee-Chattanooga Florida State Troy Tennessee-Martin Southern California (Pa.) California  Iowa Marshall Southern California	Little Rock, Ark. Napoleonville, La. Pinetown, N.C. Fremont, Ohio Huber Heights, Ohio Sterling Heights, Mich.  Florence, S.C. Chattanooga, Tenn. Fort Lauderdale, Fla. Brooksville, Fla. Brilliant, Ala. Largo, Md. New Haven, Conn. Elk Grove, Calif.  Oct. 10 (foot) Aug. 27 (hamstring) Nov. 12 (hip) Aug. 27 (knee) Nov. 7 (wrist)
21 99 58 Practice S 48 9 77 26 73 91 23 10 Injured Re 32 55 75 67	Wilson, C.J Woodson, Charles Worthy, Jerel Zombo, Frank  Squad Bostick, Brandon Coleman, B.J Datko, Andrew Harris, DuJuan Gibbs, Joe Miller, Jordan Nixon, James Ross, Jeremy.  Seerve Benson, Cedric (Designated for Return) Bishop, Desmond Bulaga, Bryan Jones, Johnny.	CB DE DE LB TE QB TT QB UT CB WR WR LB LB TT DE LB LB TT DE LB LB TT DE LB	5-11 6-3 6-1 6-2 6-3 6-3 6-6 5-8 6-4 6-1 6-0 6-0 5-11 6-2 6-5 6-4	191 300 202 304 254 245 231 315 203 315 309 180 215 227 238 314 321	3/16/83 3/30/87 10/7/76 4/28/90 3/5/87 5/3/89 9/16/88 8/15/90 9/3/88 3/25/88 2/1/88 2/2/88 3/16/88 12/28/82 7/24/84 3/21/89 10/19/88	6 3 15 R 3 R R R 1 1 1 1 8 6 3	Louisiana Tech East Carolina Michigan Michigan State Central Michigan  Newberry Tennessee-Chattanooga Florida State Troy Tennessee-Martin Southern California (Pa.) California  Texas California lowa Marshall	Little Rock, Ark. Napoleonville, La. Pinetown, N.C. Fremont, Ohio Huber Heights, Ohio Sterling Heights, Mich.  Florence, S.C. Chattanooga, Tenn. Fort Lauderdale, Fla. Brooksville, Fla. Brilliant, Ala. Largo, Md. New Haven, Conn. Elk Grove, Calif.  Oct. 10 (foot) Aug. 27 (hamstring) Nov. 12 (hip) Aug. 27 (knee)
21 99 58 Practice S 48 9 77 26 73 91 23 10 Injured Re 32 55 75 67 53	Wilson, C.J  Woodson, Charles  Worthy, Jerel  Zombo, Frank  Squad  Bostick, Brandon.  Coleman, B.J.  Datko, Andrew  Harris, DuJuan  Gibbs, Joe.  Miller, Jordan  Nixon, James  Ross, Jeremy.  Beserve  Benson, Cedric (Designated for Return)  Bishop, Desmond.  Bulaga, Bryan  Jones, Johnny.  Perry, Nick	CB DE DE LB TE CB TT CB WR WR RB TT CB WR TE LB TT CB WR TE LB TT DE LB RB	5-11 6-3 6-1 6-2 6-3 6-3 6-3 6-6 5-8 6-4 6-1 6-0 6-0 5-11 6-2 6-5 6-4 6-3	191 300 202 304 254 245 231 315 203 315 309 180 215 227 238 314 321 265	3/16/83 3/30/87 10/7/76 4/28/90 3/5/87 5/3/89 9/16/88 8/15/90 9/3/88 2/1/88 2/2/88 3/16/88 12/28/82 7/24/84 3/21/89 10/19/88 4/12/90	6 3 15 R 3 R R R 1 1 1 1 R 1 8 6 3 3	Louisiana Tech East Carolina Michigan Michigan State Central Michigan  Newberry Tennessee-Chattanooga Florida State Troy Tennessee-Martin Southern California (Pa.) California  Iowa Marshall Southern California	Little Rock, Ark. Napoleonville, La. Pinetown, N.C. Fremont, Ohio Huber Heights, Ohio Sterling Heights, Mich.  Florence, S.C. Chattanooga, Tenn. Fort Lauderdale, Fla. Brooksville, Fla. Brilliant, Ala. Largo, Md. New Haven, Conn. Elk Grove, Calif.  Oct. 10 (foot) Aug. 27 (hamstring) Nov. 12 (hip) Aug. 27 (knee) Nov. 7 (wrist)
21 99 58 Practice S 48 9 77 26 73 91 23 10 Injured Re 32 55 75 67 53 33	Wilson, C.J  Woodson, Charles  Worthy, Jerel  Zombo, Frank  Squad  Bostick, Brandon.  Coleman, B.J.  Datko, Andrew  Harris, DuJuan  Gibbs, Joe  Miller, Jordan  Nixon, James  Ross, Jeremy  Benson, Cedric (Designated for Return)  Bishop, Desmond  Bulaga, Bryan  Jones, Johnny,  Perry, Nick  Saine, Brandon	CB DE DE LB TE CB TT CB WR WR RB TT CB WR TE LB TT CB WR TE LB TT DE LB RB	5-11 6-3 6-1 6-2 6-3 6-3 6-3 6-6 5-8 6-4 6-1 6-0 6-0 5-11 6-2 6-5 6-4 6-3 5-11	191 300 202 304 254 245 231 315 203 315 309 180 215 227 238 314 321 265 220	3/16/83 3/30/87 10/7/76 4/28/90 3/5/87 5/3/89 9/16/88 8/15/90 9/3/88 2/1/88 2/2/88 3/16/88 12/28/82 7/24/84 3/21/89 10/19/88 4/12/90 12/14/88	6 3 15 R 3 R R R 1 1 1 1 1 8 6 3 1 1 R	Louisiana Tech East Carolina Michigan Michigan State Central Michigan  Newberry Tennessee-Chattanooga Florida State Troy Tennessee-Martin Southern California (Pa.) California  Iexas California Iowa Marshall Southern California Ohio State	Little Rock, Ark. Napoleonville, La. Pinetown, N.C. Fremont, Ohio Huber Heights, Ohio Sterling Heights, Mich.  Florence, S.C. Chattanooga, Tenn. Fort Lauderdale, Fla. Brooksville, Fla. Brilliant, Ala. Largo, Md. New Haven, Conn. Elk Grove, Calif.  Oct. 10 (foot) Aug. 27 (hamstring) Nov. 12 (hip) Aug. 27 (knee) Nov. 7 (wrist) Oct. 15 (knee)
21 99 58 Practice S 48 9 77 26 73 91 23 10 Injured Re 32 55 67 53 33 51	Wilson, C.J  Woodson, Charles  Worthy, Jerel  Zombo, Frank  Squad  Bostick, Brandon  Coleman, B.J  Datko, Andrew  Harris, DuJuan  Gibbs, Joe  Miller, Jordan  Nixon, James  Ross, Jeremy  Peserve  Benson, Cedric (Designated for Return)  Bishop, Desmond  Bulaga, Bryan  Jones, Johnny  Perry, Nick  Saine, Brandon  Smith, D.J	CB DE DE LB TE CB TT CB WR WR RB TT CB WR TE LB TT CB WR TE LB TT DE LB RB	5-11 6-3 6-1 6-2 6-3 6-3 6-3 6-6 5-8 6-4 6-1 6-0 6-0 5-11 6-2 6-5 6-4 6-3 5-11	191 300 202 304 254 245 231 315 203 315 309 180 215 227 238 314 321 265 220	3/16/83 3/30/87 10/7/76 4/28/90 3/5/87 5/3/89 9/16/88 8/15/90 9/3/88 2/1/88 2/2/88 3/16/88 12/28/82 7/24/84 3/21/89 10/19/88 4/12/90 12/14/88	6 3 15 R 3 R R R 1 1 1 1 1 8 6 3 1 1 R	Louisiana Tech East Carolina Michigan Michigan State Central Michigan  Newberry Tennessee-Chattanooga Florida State Troy Tennessee-Martin Southern California (Pa.) California  Iexas California Iowa Marshall Southern California Ohio State	Little Rock, Ark. Napoleonville, La. Pinetown, N.C. Fremont, Ohio Huber Heights, Ohio Sterling Heights, Mich.  Florence, S.C. Chattanooga, Tenn. Fort Lauderdale, Fla. Brooksville, Fla. Brilliant, Ala. Largo, Md. New Haven, Conn. Elk Grove, Calif.  Oct. 10 (foot) Aug. 27 (hamstring) Nov. 12 (hip) Aug. 27 (knee) Nov. 7 (wrist) Oct. 15 (knee)
21 99 58  Practice S 48 9 77 26 73 91 23 10  Injured Re 32 55 67 63 33 51	Wilson, C.J  Woodson, Charles  Worthy, Jerel  Zombo, Frank  Squad  Bostick, Brandon  Coleman, B.J  Datko, Andrew  Harris, DuJuan  Gibbs, Joe  Miller, Jordan  Nixon, James  Ross, Jeremy  Peserve  Benson, Cedric (Designated for Return)  Bishop, Desmond  Bulaga, Bryan  Jones, Johnny  Perry, Nick  Saine, Brandon  Smith, D.J  Physically Unable to Perform	CB DE DT CB WR WR LB LB LB LB LB	5-11 6-3 6-1 6-2 6-3 6-3 6-3 6-3 6-6 5-8 6-4 6-1 6-0 6-0 5-11 6-2 6-5 6-4 6-3 5-11 5-11	191 300 202 304 254 245 231 315 203 315 309 180 215 227 238 314 321 265 220 239	3/16/83 3/30/87 10/7/76 4/28/90 3/5/87 5/3/89 9/16/88 8/15/90 9/3/88 3/25/88 2/1/88 2/2/88 3/16/88 12/28/82 7/24/84 3/21/89 10/19/88 4/12/90 12/14/88 2/24/89	6 3 15 R 3 R R R 1 1 1 1 R 1 8 6 3 3 1 R	Louisiana Tech East Carolina Michigan Michigan State Central Michigan  Newberry Tennessee-Chattanooga Florida State Troy Tennessee-Martin Southern California (Pa.) California Iowa Marshall Southern California Ohio State Appalachian State	Little Rock, Ark. Napoleonville, La. Pinetown, N.C. Fremont, Ohio Huber Heights, Ohio Sterling Heights, Mich.  Florence, S.C. Chattanooga, Tenn. Fort Lauderdale, Fla. Brioksville, Fla. Brilliant, Ala. Largo, Md. New Haven, Conn. Elk Grove, Calif.  Oct. 10 (foot) Aug. 27 (hamstring) Nov. 12 (hip) Aug. 27 (knee) Nov. 7 (wrist) Oct. 15 (knee) Oct. 17 (knee)
21 99 58 Practice S 48 9 77 26 73 91 23 10 Injured Re 32 55 67 53 33 51	Wilson, C.J  Woodson, Charles  Worthy, Jerel  Zombo, Frank  Squad  Bostick, Brandon  Coleman, B.J  Datko, Andrew  Harris, DuJuan  Gibbs, Joe  Miller, Jordan  Nixon, James  Ross, Jeremy  Peserve  Benson, Cedric (Designated for Return)  Bishop, Desmond  Bulaga, Bryan  Jones, Johnny  Perry, Nick  Saine, Brandon  Smith, D.J	CB DE DT CB WR WR LB LB LB LB LB	5-11 6-3 6-1 6-2 6-3 6-3 6-3 6-6 5-8 6-4 6-1 6-0 6-0 5-11 6-2 6-5 6-4 6-3 5-11	191 300 202 304 254 245 231 315 203 315 309 180 215 227 238 314 321 265 220	3/16/83 3/30/87 10/7/76 4/28/90 3/5/87 5/3/89 9/16/88 8/15/90 9/3/88 2/1/88 2/2/88 3/16/88 12/28/82 7/24/84 3/21/89 10/19/88 4/12/90 12/14/88	6 3 15 R 3 R R R 1 1 1 1 1 8 6 3 1 1 R	Louisiana Tech East Carolina Michigan Michigan State Central Michigan  Newberry Tennessee-Chattanooga Florida State Troy Tennessee-Martin Southern California (Pa.) California  Iexas California Iowa Marshall Southern California Ohio State	Little Rock, Ark. Napoleonville, La. Pinetown, N.C. Fremont, Ohio Huber Heights, Ohio Sterling Heights, Mich.  Florence, S.C. Chattanooga, Tenn. Fort Lauderdale, Fla. Briolksville, Fla. Brilliant, Ala. Largo, Md. New Haven, Conn. Elk Grove, Calif.  Oct. 10 (foot) Aug. 27 (hamstring) Nov. 12 (hip) Aug. 27 (kree) Nov. 7 (wrist) Oct. 15 (knee)

# THE DOPE SHEET

	The state of the s			-		NFL	THE PERSON NAMED IN	How	Reg. season
No	NUMERICAL ROSTER	Pos	Ht	Wt	Age	Exp	College	Acquired	GP/GS/DNP/IA
2	Mason Crosby	K	6-1	207	28	6	Colorado	D6c-07	11/0/0/0
6	Graham Harrell	QB	6-2	215	27	1	Texas Tech	FA-10	3/0/8/0
8	Tim Masthay	P	6-1	200	25	3	Kentucky	FA-10	11/0/0/0
11	Jarrett Boykin	WR	6-2	218	23	R	Virginia Tech	FA-12	5/0/0/6
12	Aaron Rodgers	QB	6-2	225	28	8	California	D1-05	11/11/0/0
18	Randall Cobb	WR	5-10	192	22	2	Kentucky	D2-11	11/5/0/0
20	Alex Green	RB	6-0	225	24	2	Hawaii	D3-11	11/3/2/0
21	Charles Woodson	DB	6-1	202	36	15	Michigan	UFA-06 (Oak)	7/7/0/4
22	Jerron McMillian	S	5-11	203	23	R	Maine	D4b-12	11/0/0/0
24	Jarrett Bush	CB	6-0	200	28	7	Utah State	W-06 (Car)	11/1/0/0
28	Sean Richardson	S	6-2	216	22	R	Vanderbilt	FA-12	5/0/0/6
29	Casey Hayward	CB	5-11	192	23	R	Vanderbilt	D2b-12	11/4/0/0
30	John Kuhn	FB	6-0	250	30	7	Shippensburg	W-07 (Pitt)	9/2/0/2
31	Davon House	CB	6-1	195	23	2	New Mexico State	D4-11	5/4/0/6
34	Johnny White	RB	5-10	210	24	2	North Carolina	W-12 (Buf)	4/0/0/1
37	Sam Shields	CB	5-11	184	24	3	Miami	FA-10	6/5/0/5
38	Tramon Williams	CB	5-11	191	29	6	Louisiana Tech	FA-06	11/11/0/0
42	Morgan Burnett	S	6-1	209	23	3	Georgia Tech	D3-10	11/11/0/0
43	M.D. Jennings.	S	6-0	195	24	2	Arkansas State	FA-11	11/5/0/0
44	James Starks	RB	6-2	218	26	3	Buffalo	D6-10	5/2/1/5
49	Robert François	LB	6-2	250	27	3	Boston College	FA-09	11/0/0/0
50	A.J. Hawk		6-1	242	28	7	Ohio State	D1-06	11/11/0/0
52	Clay Matthews	LB	6-3	255	26	4	Southern California	D1b-09	9/9/0/2
54	Dezman Moses	LB	6-2	249	23	R	Tulane	FA-12	11/2/0/0
56	Terrell Manning	LB	6-2	237	22	R	North Carolina State	D5-12	4/0/0/7
57	Jamari Lattimore	LB	6-2	237	24	2	Middle Tennessee State	FA-11	9/0/0/2
58	Frank Zombo.	LB	6-3	254	25	3	Central Michigan	FA-10	2/0/0/1
59	Brad Jones	LB	6-3	242	26	4	Colorado	D7-09	11/5/0/0
61	Brett Goode	LS	6-1	255	28	5	Arkansas	FA-08	11/0/0/0
62	Evan Dietrich-Smith	C/G	6-2	308	26	3	Idaho State	FA-10	11/2/0/0
63	Jeff Saturday	C	6-2	295	37	14	North Carolina	UFA-12 (Ind)	11/11/0/0
64	Greg Van Roten		6-3	303	22	R	Pennsylvania	FA-12	2/0/2/2
67	Don Barclay	G/T	6-4	305	23	R	West Virginia	FA-12	11/0/0/0
70	T.J. Lang	G/T	6-4	318	25	4	Eastern Michigan	D4-09	11/11/0/0
71	Josh Sitton	G	6-3	318	26	5	Central Florida	D4b-08	11/11/0/0
74	Marshall Newhouse	т	6-4	319	24	3	Texas Christian	D5b-10	11/11/0/0
76	Mike Daniels	DE	6-0	294	23	R	Iowa	D4a-12	9/0/0/2
79	Ryan Pickett	DT	6-2	338	33	12	Ohio State	UFA-06 (StL)	11/11/0/0
80	Donald Driver	WR	6-0	194	37	14	Alcorn State	D7b-99	11/1/0/0
81	Andrew Quarless	TE	6-4	252	24	3	Penn State	D5a-10	0/0/0/2
82	Ryan Taylor	TE	6-3	254	25	2	North Carolina	D7a-11	11/0/0/0
83	Tom Crabtree		6-4	245	27	3	Miami (Ohio)	FA-09	10/4/0/1
84	D.J. Williams.		6-2	245	24	2	Arkansas	D5-11	9/2/0/2
85	Greg Jennings		5-11	198	29	7	Western Michigan	D2b-06	3/2/0/8
87	Jordy Nelson.		6-3	217	27	5	Kansas State	D2a-08	10/8/0/1
88	Jermichael Finley		6-5	247	25	5	Texas	D3-08	11/10/0/0
89	James Jones	WR	6-1	208	28	6	San Jose State	D3a-07	11/11/0/0
90	B.J. Raji		6-2	337	26	4	Boston College	D1a-09	9/9/0/2
93	Erik Walden		6-2	250	27	5	Middle Tennessee State	FA-10	10/6/0/0
96	Mike Neal	DE	6-3	294	25	3	Purdue	D2-10	7/0/0/0
97	Vic So'oto	LB	6-3	263	25	2	Brigham Young	FA-12	1/0/0/1
98	C.J. Wilson	DE	6-3	300	25	3	East Carolina	D7-10	10/7/0/1
99	Jerel Worthy	DE	6-2	304	22	R	Michigan State	D2a-12	10/3/0/1
	ocici worthy		0 2	004			Wildingan State	υζα 12	10/0/0/1
Practice S	Squad								
9	B.J. Coleman	QB	6-3	231	24	R	Tennessee-Chattanooga	D7b-12	0/0/0/0
	Jeremy Ross.		6-0	215	24	1	California	FA-12	0/0/0/0
23	James Nixon		6-0	180	23	R	California (Pa.)	FA-12	0/0/0/0
26	DuJuan Harris.		5-8	203	24	R	Troy	FA-12	0/0/0/0
48	Brandon Bostick		6-3	245	23	R	Newberry	FA-12	0/0/0/0
73	Joe Gibbs		6-4	315	24	1	Tennessee-Martin	FA-12	0/0/0/0
77	Andrew Datko		6-6	315	22	R	Florida State	D7a-12	0/0/0/0
91	Jordan Miller		6-1	309	24	1	Southern	FA-12	0/0/0/0
91	Joi dan Millei		0-1	309	24	I	Southern	FA-12	0/0/0/0
Injured De	accerve.								
Injured Re		RB	5-11	227	29	8	Texas	FA-12	5/5/0/0
33	Cedric Benson (Designated for Return)		5-11	220	29	2	Ohio State	FA-12 FA-11	-
	Brandon Saine					2			6/0/0/0
51	D.J. Smith		5-11	239	23	2 R	Appalachian State	D6b-11	6/6/0/0
53	Nick Perry		6-3	265	22		Southern California	D1-12	6/5/0/3
55	Desmond Bishop	LB	6-2	238	28	6	California	D6b-07	0/0/0/0
67	Johnny Jones	DE T	6-4	321	24	<u>1</u> 3	Marshall	FA-11	0/0/0/0
75	Bryan Bulaga		6-5	314	23	3	Iowa	D1-10	9/9/0/0
Daa	hydiaelly Unable to Destaura								
	Physically Unable to Perform	-		004	00	0	Minningi: Ct-t-	D1 44	0.10.10.12
78	Derek Sherrod	T	6-6	321	23	2	Mississippi State	D1-11	0/0/0/0

# THE DOPE SHEET

## ROSTER BY POSITION

## **QUARTERBACK (2)**

Graham Harrell
Aaron Rodgers

## **FULLBACK (1)**

John Kuhn

## **RUNNING BACK (3)**

Alex Green
James Starks
Johnny White

## WIDE RECEIVER (6)

Jarrett Boykin
Randall Cobb
Donald Driver
Greg Jennings
James Jones
Jordy Nelson

## TIGHT END (5)

Tom Crabtree
Jermichael Finley
Andrew Quarless
Ryan Taylor
D.J. Williams

## **OFFENSIVE LINE (7)**

Don Barclay

Evan Dietrich-Smith

T.J. Lang

Marshall Newhouse

Jeff Saturday Josh Sitton

Greg Van Roten

## **DEFENSIVE LINE (6)**

Mike Daniels
Mike Neal
Ryan Pickett
B.J. Raji
C.J. Wilson
Jerel Worthy

## LINEBACKER (10)

Robert Francois
A.J. Hawk
Brad Jones
Jamari Lattimore
Terrell Manning
Clay Matthews

Erik Walden Frank Zombo

Vic So'oto

Dezman Moses

## **CORNERBACK (5)**

Jarrett Bush

<u>Casey Hayward</u>

Davon House

Sam Shields

Tramon Williams

## SAFETY (5)

Morgan Burnett M.D. Jennings <u>Jerron McMillian</u> <u>Sean Richardson</u>

Charles Woodson (also CB)

## SPECIALIST (3)

Mason Crosby Brett Goode Tim Masthay

Rookies and first-year players are underlined

## **PRONUNCIATION GUIDE**

# PLAYERSDon BarclayBAR-clayRobert FrancoisFran-swahBrett GoodeGEWDGraham HarrellHair-uhlJohn KuhnKOONTim MasthayMASS-tayJerron McMillianJuh-ron Mick-mill-inRyan PickettPICK-ettAndrew QuarlessQUAR-lissB.J. RajiRah-jeeDerek SherrodSher-ROD

Josh Sitton . . . . . Sitt-en

Vic So'oto	So-OH-toe
Greg Van Roten	Van RO-ten
Tramon Williams	Trah-mahn
Jerel Worthy	Juh-rel

## **COACHES**

James Campen Kamp	o-er
Tom ClementsKlemm-	-ints
Jerry FontenotFon-tir	1-oh
Ben McAdoo	doc
Shawn Slocum	mm
Mike Traovac Ter-guh	-vac

## TEAM STATISTICS/STARTERS

OF	FEI	NSI	Ε					Fir	st D	owns	s	Third	Fourth	То	tal Off	ense	Net	Rushi	ng	Net Passing			QB	Punts	Punts	Pen	Fumbles	2-pt	
Date/	Орр		_ 1	2	3	4	ОТ	Tot	Ru	Pa	Pe	Downs	Downs	PI	Yds	Avg	Att	Yds	ΤĎ	Att-Com-Int	Yds	TD	Sacked	No/Avg	NetAvg	No/Yds	No-Lost	Conv	Poss
9/9		SF	0	7	0	15	0	21	2	16	3	6-13	0-1	61	324	5.3	14	45	0	44-30-1	279	2	3	6/48.2	41.5	10/77	1-0	1-1	27:00
9/13		Chi	0	13	0	10	0	19	6	11	2	4-14	1-1	66	321	4.9	28	106	0	33-23-1	215	2	5	5/47.6	42.0	4/54	2-1	0-0	32:11
9/24	at	Sea	0	0	6	6	0	22	6	11	5	7-15	0-0	68	268	3.9	21	84	1	39-26-0	184	0	8	6/44.5	43.7	10/127	2-0	0-1	33:39
9/30		NO	7	14	0	7	0	30	5	21	4	4-8	1-1	66	421	6.4	25	102	0	41-31-1	319	4	0	2/41.0	39.0	7/43	1-1	0-0	24:32
10/7	at	Ind	7	14	0	6	0	21	6	11	4	4-13	0-0	61	356	5.8	24	149	1	32-20-1	207	3	5	7/45.1	43.3	9/89	0-0	0-1	24:44
10/14	at	Hou	14	7	7	14	0	25	5	16	4	5-14	0-1	70	427	6.1	31	99	0	37-24-0	328	6	2	5/34.2	30.4	4/51	0-0	0-0	27:59
10/21	at	StL	10	0	7	13	0	22	2	18	2	9-15	0-0	66	402	6.1	26	70	0	37-30-0	332	3	3	3/38.7	38.7	3/30	0-0	0-0	32:58
10/28		Jax	7	7	0	10	0	20	5	9	6	5-13	0-1	64	238	3.7	26	66	0	36-22-0	172	2	2	5/45.0	41.0	5/33	1-1	0-0	29:12
11/4		Ari	7	14	10	0	0	20	8	11	1	6-15	0-0	70	384	5.5	39	176	0	30-14-1	208	4	1	6/42.5	36.0	1/5	1-0	0-0	33:30
11/18	at	Det	0	7	7	10	0	16	5	10	1	6-13	0-1	59	314	5.3	29	95	0	27-19-1	219	2	3	4/44.0	44.0	9/80	2-0	0-0	30:18
11/25	at	NYG	7	3	0	0	0	16	6	9	1	5-12	0-1	58	317	5.5	26	116	0	27-15-1	201	1	5	4/38.5	38.5	7/49	1-1	0-0	28:47
12/2		Min																											
12/9		Det																											
12/16	at	Chi																											
12/23		Ten																											
12/30	at	Min																											
SEA	SON	I	59	86	37	91	0	232	56	143	33	61-145	2-7	709	3772	5.3	289	1108	2	383-54-7	2664	29	37	53/43.2	40.0	69/638	11-4	1-3	29:59

DEFE	NS	E					Fi	rst D	owns	6	Third	Fourth	Tota	ıl Offe	nse	Net	Rushi	ng	Net Passing			QB	Punts	Punts	Pen	Fumbles	2-pt	
Date/Opp		_ 1	2	3	4	ОТ	Tot	Ru	Pa	Pe	Downs	Downs	PI	Yds	Avg	Att	Yds '	ΤĎ	Att-Com-Int	Yds	TD	Sacked	No/Avg	NetAvg	No/Yds	No-Lost	Conv	Poss
9/9	SF	3	13	7	7	0	22	6	13	3	2-9	0-0	62	377	6.1	32	186	1	26-20-0	191	2	4	5/51.2	35.2	8/66	1-0	0-0	33:00
9/13	Ch	i 0	0	3	7	0	11	3	7	1	5-15	1-2	57	168	2.9	23	94	0	27-11-4	74	- 1	7	6/46.8	40.8	8/65	0-0	0-0	27:49
9/24 at	Se	a 0	7	0	7	0	14	6	4	4	2-11	2-3	51	238	4.7	29	127	0	21-10-0	111	2	1	6/51.5	49.5	14/118	0-0	0-0	26:21
9/30	NC	7	7	10	3	0	25	1	23	1	9-17	1-1	75	474	6.3	19	45	0	54-35-0	429	3	2	3/36.0	36.0	10/72	0-0	0-0	30:28
10/7 at	Inc	d 0	3	16	11	0	28	8	16	4	8-20	0-1	89	464	5.2	30	119	1	55-31-1	345	2	4	5/44.6	40.8	9/100	1-0	1-2	35:16
10/14 at	Но	ou O	10	7	7	0	23	6	16	1	5-12	0-0	69	321	4.7	28	90	2	38-22-3	231	0	3	4/51.5	45.8	7/69	1-0	0-0	32:01
10/21 at	Stl	L 3	3	0	14	0	19	7	11	1	4-11	1-3	59	354	6.0	22	108	1	34-21-1	246	1	3	2/49.5	42.0	6/30	1-0	0-0	27:02
10/28	Jax	x 3	9	0	3	0	18	1	14	3	5-16	0-2	71	341	4.8	20	62	0	49-27-0	279	1	2	6/33.8	30.5	7/77	3-1	0-1	30:48
11/4	Ari	i 0	7	10	0	0	16	3	13	0	4-15	1-2	66	340	5.2	18	54	1	46-23-1	286	1	2	8/43.0	37.3	8/57	3-1	0-0	26:30
11/18 at	De	t 3	7	7	3	0	19	6	9	4	6-15	0-1	68	362	5.3	24	110	1	39-17-2	252	1	5	3/39.3	39.3	7/50	3-2	0-0	29:42
11/25 at	NY	/G 17	14	7	0	0	23	7	13	3	6-12	1-2	62	390	6.3	31	147	2	30-16-0	243	3	1	3/45.0	38.3	4/24	2-0	0-0	31:13
12/2	Mi	in																										
12/9	De	et .																										
12/16 at	Ch	i																										
12/23	Te																											
12/30 at																												
SEASO		36	80	67	62	0	219	54	120	25	56-153	7-17	729	3829	5.3	276	1142	9	419-233-12	2697	17	34	51/44.7	39.4	88/728	15-4	1-3	30:01
SEASU	4	30	80	07	02	U	<b>∠</b> 10	54	139	20	30-133	1-17	129	3029	5.3	2/0	1142	9	419-233-12	2007	1/	34	31/44.7	39.4	00//20	13-4	1-3	30.01

OFFEN	CIVE	CTAD	LEDC
OFFEIN	SIVE	SIAN	IENO

			Split End	3rd WR	<u>TE</u>	<u>LT</u>	<u>LG</u>	<u>C</u>	RG	RT	2nd TE	<u>Flanker</u>	<u>QB</u>	RB	<u>FB</u>	3rd TE	4th WR
9/9		SF	G.Jennings	J.Jones	J.Finley	M.Newhouse	T.Lang	J.Saturday	J.Sitton	B.Bulaga		J.Nelson	A.Rodgers	C.Benson			
9/13		Chi	J.Jones		J.Finley	M.Newhouse	T.Lang	J.Saturday	J.Sitton	B.Bulaga	T.Crabtree	J.Nelson	A.Rodgers	C.Benson			
9/24	at	Sea	G.Jennings	J.Jones	J.Finley	M.Newhouse	T.Lang	J.Saturday	J.Sitton	B.Bulaga		J.Nelson	A.Rodgers	C.Benson			
9/30		NO	J.Jones		J.Finley	M.Newhouse	T.Lang	J.Saturday	J.Sitton	B.Bulaga	T.Crabtree		A.Rodgers	C.Benson	J.Kuhn		
10/7	at	Ind	J.Jones		J.Finley	M.Newhouse	T.Lang	J.Saturday	J.Sitton	B.Bulaga	T.Crabtree		A.Rodgers	C.Benson		D.Williams	
10/14	at	Hou	J.Jones	R.Cobb	T.Crabtree	M.Newhouse	T.Lang	J.Saturday	J.Sitton	B.Bulaga		J.Nelson	A.Rodgers	A.Green			
10/21	at	StL	J.Jones	R.Cobb	J.Finley	M.Newhouse	T.Lang	J.Saturday	J.Sitton	B.Bulaga		J.Nelson	A.Rodgers	A.Green			
10/28		Jax	J.Jones		J.Finley	M.Newhouse	T.Lang	J.Saturday	J.Sitton	B.Bulaga	D.Williams	R.Cobb	A.Rodgers	A.Green			
11/4		Ari	J.Jones	R.Cobb	J.Finley	M.Newhouse	T.Lang	J.Saturday	J.Sitton	B.Bulaga		J.Nelson	A.Rodgers	J.Starks			
11/18	at	Det	J.Jones	R.Cobb	J.Finley	M.Newhouse	E.Dietrich-Smith	J.Saturday	J.Sitton	T.Lang		J.Nelson	A.Rodgers				D.Driver
11/25	at	NYG	J.Jones		J.Finley	M.Newhouse	E.Dietrich-Smith	J.Saturday	J.Sitton	T.Lang		J.Nelson	A.Rodgers	J.Starks	J.Kuhn		
12/2		Min															
12/9		Det															
12/16	at	Chi															
12/23		Ten															
12/30	at	Min															

## DEFENSIVE STARTERS LDE

12/16 at Chi 12/23 Ten 12/30 at Min

			LDE	INI	<u>nde</u>	LULB	DLD	IVILD	NULD	SIU CD	LCB	<u>nub</u>	<u> </u>	<u> </u>	<u>siu s</u>
9/9		SF	R.Pickett	B.Raji	C.Wilson	N.Perry	A.Hawk	D.Smith	C.Matthews		T.Williams	J.Bush	C.Woodson	M.Burnett	
9/13		Chi	R.Pickett	B.Raji	J.Worthy	N.Perry	A.Hawk	D.Smith	C.Matthews		T.Williams	S.Shields	C.Woodson	M.Burnett	
9/24	at	Sea	R.Pickett	B.Raji	C.Wilson	N.Perry	A.Hawk	D.Smith	C.Matthews		T.Williams	S.Shields	C.Woodson	M.Burnett	
9/30		NO	R.Pickett	B.Raji	C.Wilson	N.Perry	A.Hawk	D.Smith	C.Matthews		T.Williams	S.Shields	C.Woodson	M.Burnett	
10/7	at	Ind	R.Pickett	B.Raji	C.Wilson	E.Walden	A.Hawk	D.Smith	C.Matthews		T.Williams	S.Shields	C.Woodson	M.Burnett	
10/14	at	Hou	J.Worthy	R.Pickett	C.Wilson	N.Perry	A.Hawk	D.Smith	C.Matthews		T.Williams	S.Shields	C.Woodson	M.Burnett	
10/21	at	StL		R.Pickett	C.Wilson	E.Walden	A.Hawk	B.Jones	C.Matthews		T.Williams	C.Hayward	C.Woodson	M.Burnett	M.Jennings
10/28		Jax	R.Pickett	B.Raji		E.Walden	A.Hawk	B.Jones	C.Matthews	D.House	T.Williams	C.Hayward	M.Burnett	M.Jennings	
11/4		Ari	R.Pickett	B.Raji		E.Walden	A.Hawk	B.Jones	C.Matthews	D.House	T.Williams	C.Hayward	M.Burnett	M.Jennings	
11/18	at	Det	R.Pickett	B.Raji		E.Walden	A.Hawk	B.Jones	D.Moses	D.House	T.Williams	C.Hayward	M.Burnett	M.Jennings	
11/25	at	NYG	R.Pickett	B.Raji	C.Wilson	E.Walden	A.Hawk	B.Jones	D.Moses		T.Williams	D.House	M.Burnett	M.Jennings	
12/2		Min													
12/9		Det													

## **INDIVIDUAL STATISTICS, OFFENSE**

<b>RUSHING</b>	C.Benson	: A.Green	J.Starks	. J.Kuhn	: J.White	: A.Rodgers
	No Yds Avq	Lq TD: No Yds Avq Lq	TD No Yds Avg L	Lg TD: No Yds Avg	Lq TD No Yds Avq Lq	TD: No Yds Avg Lg TD
9/9 SF	9 18 2.0	4 0: (Did Not Play)	: (Inactive)	: 0 0 0.0	0 0: (Not With Team)	: 5 27 5.4 9 0
9/13 Chi	20 81 4.1	11 0: 2 2 1.0 2	0: (Inactive)	2 1 0.5	1 0 : (Not With Team)	3 -6 -2.0 -2 0
9/24 at Sea	17 45 2.6	9 1: (Did Not Play)	: (Inactive)	: 1 2 2.0	2 0 : (Not With Team)	: 2 17 8.5 16 0
9/30 NO	18 84 4.7	9 0: 0 0 0.0 0	0 : (Inactive)	: 1 5 5.0	5 0 : (Not With Team)	5 13 2.6 10 0
10/7 at Ind	7 20 2.9	9 0: 10 63 6.3 41	0 : (Inactive)	2 9 4.5	7 1 (Not With Team)	5 57 11.4 19 0
10/14 at Hou	(Injured Reserve	- DFR) : 22 65 3.0 10	0: 5 11 2.2	4 0: 2 6 3.0	5 0 (Not With Team)	2 17 8.5 15 0
10/21 at StL	(Injured Reserve		0: (Did Not Play	3 16 5.3	9 0 : (Inactive)	2 0 0.0 1 0
10/28 Jax	(Injured Reserve	- DFR) : 22 54 2.5 7	0: 1 8 8.0	8 0: (Inactive)	: 0 0` 0.0 0	0: 3 4 1.3 4 0
11/4 Ari	(Injured Reserve	- DFR) : 11 53 4.8 21	0: 17 61 3.6	14 0: (Inactive)	: 0 0 0.0 0	0: 8 33 4.1 25 0
11/18 at Det	(Injured Reserve	- DFR) : 0 0 0.0 0	0: 25 74 3.0	11 0: 1 -1 -1.0	-1 0: 0 0 0.0 0	0: 1 3 3.0 3 0
11/25 at NYG	(Injured Reserve		0: 8 35 4.4	8 0: 4 17 4.3	7 0: 0 0 0.0 0	0: 3 22 7.3 11 0
12/2 Min	(,	:		:		
12/9 Det		:	:	:	:	:
12/16 at Chi		:	:	:		
12/23 Ten		:	:	:	:	:
12/30 at Min		:		:	:	:
SEASON	71 248 3.5	11 1: 97 302 3.1 41	0: 56 189 3.4	14 0:16 55 3.4	9 1: 0 0 0.0 0	0: 39 187 4.8 25 0
	1600 6017 3.8	46 32 100 313 3.1 41		40 1 148 460 3.1	18 11 20 72 3.6 13	0 288 1370 4.8 35 16

**ADDITIONAL RUSHING: R.Cobb** 1-28 vs. Chi (Sept. 13), 1-20 at Sea (Sept. 24), 1-19 at StL (Oct. 21), 3-29 vs. Ari (Nov. 4), 2-19 at Det (Nov. 18), 1-12 at NYG (Nov. 25); **G.Harrell** 1-0 vs. NO (Sept. 30)

<b>PASSING</b>	A.Ro	odgers								G.F								
	<u>Att</u>	Com	<u>Pct</u>	<u>Yds</u>	Sk/Yd	TD	<u>Lg</u>	<u>Int</u>	Rtng	<u>Att</u>	Com	<u>Pct</u>	<u>Yds</u>	Sk/Yd	TD	<u>Lg</u>	<u>Int</u>	Rtng
9/9 SF	44	30	68.2	303	3/24	2	49	1	93.3				(Dic	Not Play)	)			
9/13 Chi	32	22	68.8	219	5/31	1	26t	1	85.3				(Dic	Not Play	)			
9/24 at Sea	39	26	66.7	223	8/39	0	31	0	81.5				(Dic	Not Play	)			
9/30 NO	41	31	75.6	319	0/0	4	20	1	119.9	0	0	0.0	0 `	0/0	0	0	0	-
10/7 at Ind	32	20	62.5	235	5/28	3	31t	1	103.0				(Dio	Not Play	)			
10/14 at Hou	37	24	64.9	338	2/10	6	48t	0	133.8	0	0	0.0	0`	0/0	0	0	0	-
10/21 at StL	37	30	81.1	342	3/10	3	52	0	132.2				(Dic	Not Play	)			
10/28 Jax	35	22	62.9	186	2/14	2	31	0	95.7					Not Play				
11/4 Ari	30	14	46.7	218	1/10	4	72t	1	96.9					Not Play				
11/18 at Det	27	19	70.4	236	3/17	2	40	1	106.4					Not Play				
11/25 at NYG	25	14	56.0	219	5/29	1	61t	1	81.9	2	1	50.0	11 `	0/0	0	11	0	66.7
12/2 Min										_								
12/9 Det																		
12/16 at Chi																		
12/23 Ten																		
12/30 at Min																		
SEASON	379	252	66.5	2838	37/212	28	72t	7	105.6	2	1	50.0	11	0/0	0	11	0	66.7
CAREER	2492	1633	65.5	20204 1		160	93t	45	104.4	2	1	50.0	11	0/0	Ō	11	Ō	66.7

ADDITIONAL PASSING: T.Masthay 1-1-0, 27 yards, 1 TD vs. Chi (Sept. 13), 1-0-0 vs. Jax (Oct. 28)

RECEIVING		;	J.N	elso	n	J.Jones					R.Cobb						:	J.Fi	inley		. D.Driver									
	No	Yds		Lg	TD	No	Yds	Avg	Lg	TD	No	Yds	Avg	Lg	TD:	No	Yds	Avg	Lq	TD:	No	Yds	Avg	Lg	TD:	No	Yds	Avg	Lg	TD
9/9 SF	5	34	6.8	10	0	5	64	12.8	28	0	4	81	20.3	49	1 :	9	77	8.6	16	0 :	7	47	6.7	16	1:	0	0	0.0	0	0
9/13 Chi		(1)	nactive)			6	84	14.0	26	0	2	-1	-0.5	4	0 :	1	20	20.0	20	0 :	4	26	6.5	16	0 :	1	26	26.0	26t	1
9/24 at Sea	6	35	5.8	13	0	2	19	9.5	13	0	5	55	11.0	14	0:	1	-1	-1.0	-1	0 :	4	60	15.0	31	0:	0	0	0.0	0	0
9/30 NO	1	9	9.0	9t	1	8	93	11.6	18	1	5	56	11.2	20	2 :	7	66	9.4	17	0 :	4	54	13.5	20	0 :	1	3	3.0	3	0
10/7 at Ind		(1)	nactive)			2	29	14.5	19	0	4	46	11.5	24	2:	4	82	20.5	31t	1:	3	11	3.7	6	0:	1	14	14.0	14	0
10/14 at Hou		il)	nactive)			9	121	13.4	41t	3	3	33	11.0	18t	2 :	7	102	14.6	24	0 :	2	12	6.0	11	0 :	0	0	0.0	0	0
10/21 at StL		(1)	nactive)		:	8	122	15.3	52	1 :	6	53	8.8	17	0:	8	89	11.1	39t	2:	2	31	15.5	18	0:	1	2	2.0	2	0
10/28 Jax		(lı	nactive)				(Ir	active)			7	78	11.1	31	0 :	5	28	5.6	14	1 :	2	24	12.0	20	0:	2	10	5.0	6	1
11/4 Ari		(1)	nactive)			0	Ö	0.0	0	0	4	61	15.3	28t	1 :	3	37	12.3	21t	2 :	1	6	6.0	6	0 :	1	10	10.0	10	0
11/18 at Det		(1)	nactive)			3	45	15.0	19	0	2	33	16.5	20	0:	9	74	8.2	22t	1:	3	66	22.0	40	1:	1	12	12.0	12	0
11/25 at NYG		11)	nactive)			2	71	35.5	61t	1	0	0	0.0	0	0 :	4	39	9.8	15	0 :	3	51	17.0	26	0 :	0	0	0.0	0	0
12/2 Min		,													:					:					:					
12/9 Det															:					:					:					
12/16 at Chi						:				:					:					:					:					
12/23 Ten															:					:					:					
12/30 at Min															:					:					:					
SEASON	12	78	6.5	13	1	45	648	14.4	61t	6	42	495	11.8	49	8 :	58	613	10.6	39t	7:	35	388	11.1	40	2:	8	77	9.6	26t	2
CAREER	401	6249	15.6	86t	50	213	3179	14.9	93t	27	229	3199	14.0	79t	28	83	988	11.9	61	8 :	172	2206	12.8	62t	17	743	10137	13.6	85t	61

### INDIVIDUAL STATISTICS, OFFENSE

RECEIVING	<u>i</u> J.B	oykir	ı			T.C	rabtr	ee			D.V	Villia	ms		:	R.T	aylo	r			C.E	3ens	on		:	A.G	areer	ı		
	No	Yds	Avg	Lq	TD	: No	Yds	Avq	Lq	TD	: No	Yds	Avq	Lq	TD :	No	Yds	Avq	Lq	TD:	: No	Yds	Avq	Lq	TD:	No	Yds	Avq	Lq	TD
9/9 SF	_		nactive)		_	: 0	0	0.0	0	0	: 0	0	0.0	0	0	0	0	0.0	0	0	: 0	0	0.0	0	0:	_	(Did I	Not Pla	ay)	_
9/13 Chi		(1)	nactive)			: 1	27	27.0	27t	1	: 1	6	6.0	6	0	0	0	0.0	0	0	4	35	8.8	17	0 :	0	0	0.0	0	0
9/24 at Sea		(1)	nactive)			:	(	Inactiv	ve)		: 1	11	11.0	11	0 :	0	0	0.0	0	0	: 4	19	4.8	8	0:		(Did I	Not Pla	ay)	
9/30 NO		(1	nactive)			: 1	16	16.0	16	0	:	(	Inactiv	e)		0	0	0.0	0	0	4	22	5.5	11	0 :	0	0	0.0	0	0
10/7 at Ind		(1)	nactive)			: 1	6	6.0	6	0	: 2	20	10.0	12	0 :	0	0	0.0	0	0	: 2	21	10.5	18	0:	0	0	0.0	0	0
10/14 at Hou	0	0	0.0	0	0	: 2	62	31.0	48t	1	:	(	Inactiv	e)		0	0	0.0	0	0	11)	njured	Reserv	e - DF	R) :	1	8	8.0	8	0
10/21 at StL	0	0	0.0	0	0	: 0	0	0.0	0	0	: 0	0	0.0	0	0	0	0	0.0	0	0	11)	njured	Reserv	e - DF	R) :	4	29	7.3	13	0
10/28 Jax	1	9	9.0	9	0	: 0	0	0.0	0	0	: 0	0	0.0	0	0	0	0	0.0	0	0	11)	njured	Reserv	e - DF	R) :	4	28	7.0	12	0
11/4 Ari	2	7	3.5	6	0	: 1	72	72.0	72t	1	: 0	0	0.0	0	0	0	0	0.0	0	0	11)	njured	Reserv	e - DF	R) :	2	25	12.5	19	0
11/18 at Det		(1)	nactive)			: 0	0	0.0	0	0	: 0	0	0.0	0	0 :	0	0	0.0	0	0	11)	njured	Reserv	e - DF	R) :	0	0	0.0	0	0
11/25 at NYG	0	0	0.0	0	0	. 0	0	0.0	0	0	: 0	0	0.0	0	0	0	0	0.0	0	0	11)	njured	Reserv	e - DF	R) :	3	20	6.7	15	0
12/2 Min						:					:										:				:					
12/9 Det						:					:										:				:					
12/16 at Chi						:					:										:				:					
12/23 Ten						:					:										:				:					
12/30 at Min						:					:										:				:					
SEASON	3	16	5.3	9	0	6	183	30.5	72t	3	: 4	37	9.3	12	0	0	0	0.0	0	0	: 14	97	6.9	18	0:	14	110	7.9	19	0
CAREER	3	16	5.3	9	0	16	282	17.6	72t	4	. 6	50	8.3	12	0	1	4	4.0	4t	1	120	833	6.9	79	_ 1	15	116	7.7	19	0

RECEIV	ING .	J.St	arks	;			J.K	uhn				. J.V	Vhite			:	B.S	aine				:					:				
		No	Yds	Avg	Lq	TD	No	Yds	Avq	Lq	TD	: No	Yds	Avg	Lq	TD :	No	Yds	Avg	Lq	TD	: <u>No</u>	Yds	Avg	Lq	TD	<u>No</u>	Yds	Avg	Lq T	D
9/9 S	SF		(In	active)	)		: 0	0	0.0	0	0	:	(Not	With T	eam)		0	0	0.0	0	0	:		_	_		:			_	
9/13 C	Chi		(In	nactive)	)		: 3	23	7.7	16	0	:	(Not	With T	eam)		0	0	0.0	0	0	:					:				
9/24 at S	Sea		(In	nactive)	)		3	25	8.3	10	0	:	(Not	With T	eam)		0	0	0.0	0	0	:					:				
9/30 N	VO.		(In	nactive)	)		: 0	0	0.0	0	0	:	(Not	With T	eam)	:	0	0	0.0	0	0	:					:				
10/7 at Ir	nd		(In	nactive)	)		: 1	6	6.0	6	0	:	(Not	With T	eam)		0	0	0.0	0	0	:					:				
10/14 at H	Hou	0	Ò	0.0	0	0	: 0	0	0.0	0	0	:	(Not	With T	eam)	:	0	0	0.0	0	0	:					:				
10/21 at S	StL		(Did	Not Pla	ay)		: 1	16	16.0	16	0	:	` (I	Inactive	e) ´			(Injure	ed Res	erve)		:					:				
10/28 J	Jax	1	9	9.0	9	0	:	(Ir	active	9)		. 0	0	0.0	0	0		(Injure	ed Res	serve)		:					:				
11/4 A	Ari	0	0	0.0	0	0	:	(Ìr	active	e)		: 0	0	0.0	0	0		(Injur	ed Res	serve)		:					:				
11/18 at D	Det	1	6	6.0	6	0	. 0	Ö	0.0	0	0	. 0	0	0.0	0	0		(Injur	ed Res	erve)		:					:				
11/25 at N	VYG	0	0	0.0	0	0	: 3	49	16.3	32	0	: 0	0	0.0	0	0		(Injure	ed Res	serve)		:					:				
12/2 N	Vlin						:					:										:					:				
12/9 D	Det						:					:										:					:				
12/16 at C	Chi						:					:										:					:				
12/23 T	Гen						:					:										:					:				
12/30 at N	Vlin						:					:				:						:					:				
SEASON		2	15	7.5	9	0	: 11	119	10.8	32	0	: 0	0	0.0	0	0	0	0	0.0	0	0	:					:				_
CAREER		33	246	7.5	17	0	55	383	7.0	32	8	<u>: 1</u>	-3	-3.0	-3	0	10	69	6.9	22	0	:					:				

<u>RUSHING</u>		A.G	reen							:		J.S	tarks	3								A.F	Rodg	ers						
		Firs	t Ha	lf		5	Seco	nd H	alf	:		Fire	st Ha	lf			Sec	ond I	Half			Fire	st Ha	alf		;	Sec	ond H	lalf	
	No Y	/ds	Avg	Lg	TD	No	<u>Yds</u>	Avg	Lg	TD:	No	<u>Yds</u>	Avg	Lg	<u>TD</u>	No	<u>Yds</u>	Avg	Lg	TD:	No	Yds	Avg	Lg	<u>TD</u>	No	<u>Yds</u>	Avg	Lg :	<u>TD</u>
9/9 SF			_	(	Did No	t Play	)	_	_	:			_	_	(Inac	tive)		_	_	:	2	12	6.0	8	0	3	15	5.0	9	0
9/13 at Chi	1	2	2.0	2`	0	1	0	0.0	0	0 :					(Inac	tive)				:	0	0	0.0	0	0	3	-6	-2.0	-2	0
9/24 at Sea				(	Did No	t Plav	')			:					(Inac	tive)				:	1	16	16.0	16	0	- 1	1	1.0	1	0
9/30 NO	0	0	0.0	0`	0	0	0	0.0	0	0 :					(Inac	tive)				:	1	7	7.0	7	0	4	6	1.5	10	0
10/7 at Ind	3	13	4.3	9	0	7	50	7.1	41	0:					(Inac	,					1	15	15.0	15	0	4	42	10.5	19	0
10/14 Hou	9	36	4.0	10	0	13	29	2.2	9	0 :	0	0	0.0	0	0	5	11	2.2	4	0 :	2	17	8.5	15	0	0	0	0.0	0	0
10/21 at StL	7	12	1.7	5	0	13	23	1.8	15	0 :				([	Did No	t Plav	/)			:	0	0	0.0	0	0	2	0	0.0	1	0
10/28 at Jax	10	25	2.5	7	0	12	29	2.4	6	0 :	0	0	0.0	0`	0	1	8	8.0	8	0 :	2	5	2.5	4	0	1	-1	-1.0	-1	0
11/4 Ari	6	39	6.5	21	0	5	14	2.8	6	0 :	6	28	4.7	9	0	11	33	3.0	14	0 :	5	36	7.2	25	0	3	-3	-1.0	-1	0
11/18 Det	0	0	0.0	0	0	0	0	0.0	0	0 :	13	44	3.4	8	0	12	30	2.5	11	0	0	0	0.0	0	0	1	3	3.0	3	0
11/25 at NYG	4	8	2.0	7	0	6	22	3.7	8	0 :	3	11	3.7	5	0	5	24	4.8	8	0 :	2	11	5.5	6	0	1	11	11.0	11	0
12/2 at Min										:																				
12/9 Det										:										:										
12/16 at Chi										:										:										
12/23 Ten										:										:										
12/30 Min										:										:										
SEASON	40	135	3.4	21	0	57	167	2.9	41	0	22	83	3.8	9	0	34	106	3.1	14	0	16	119	7.4	25	0	23	68	3.0	19	0

### INDIVIDUAL STATISTICS, OFFENSE

PASSING	-	A.Rodo	gers																				
	Att	First H		Yds	Sk/Yd	TD	Lg	Int	Rtng			S Att	econd Com	Half Pct	Yds	Sk/Yd	TD	<u>Lo</u>	ı <u>Int</u>	Rtr	na		
9/9 SF 9/13 Chi	20 21	15 14	75.0 66.7	131 128	2/17 4/30	1 0	28 21	0	108.5			24 11	15 8	62.5 72.7	172 91	1/7 1/1	1	49	1	80	.6		
9/24 at Sea 9/30 NO	15 22	12	80.0	86	8/39	0	14	0	90.6 137.3			24 19	14	58.3 73.7	137 154	0/0	0	31	0	74			
10/7 at Ind	17	17 11	77.3 64.7	165 122	0/0 0/0	2	31t	0	125.1			15	14 9	60.0	113	0/0 5/28	1	26	3 1	77	.9		
10/14 at Hou 10/21 at StL	21 15	15 13	71.4 86.7	187 165	1/6 3/10		41t 52	0	138.3 134.7			16 22	9 17	56.3 77.3	151 177	1/4 0/0		39	t 0	130	.3		
10/28 Jax 11/4 Ari	12 19	7 11	58.3 57.9	75 137	2/14 1/10	1	20 28t	0 1	104.5 98.0			23 11	15 3	65.2 27.3	111 81	0/0 0/0							
11/18 at Det 11/25 at NYG	18 13	12 8	66.7 61.5	124 147	1/8 3/16	1	20t 61t	1 1	81.7 94.1			9 12	7	77.8 50.0	112 72	2/9 2/13	1	40	0 (	155			
12/2 Min	10	U	01.0	177	3/10	'	OIL	'	34.1			12	U	30.0	12	2/10		20	, 0	00	.0		
12/9 Det 12/16 at Chi																							
12/23 Ten 12/30 at Min																							
SEASON	1193	135		1467	25/150	16	61t	3	113.2			186	117	62.9	1371	2/13	12	72	t 4	97	.8		
<u>PASSING</u>		3.Harr First H								ı		S	econd	Half									
9/9 SF	<u>Att</u>				Sk/Yd		<u>Lg</u>	<u>Int</u>	Rtng			<u>Att</u>	Com	Pct	<u>Yds</u>	Sk/Yd (Did Not F		<u>Lo</u>	<u>Int</u>	Rtr	ıg		
9/13 Chi				(D	id Not Pl id Not Pl	lay)										(Did Not F	lay)						
9/24 at Sea 9/30 NO	0	0	0.0	Ò	id Not Pi 0/0	0	0	0	-			0	0	0.0	0	(Did Not F 0/0	'lay) O	) (	0		-		
10/7 at Ind 10/14 at Hou	0	0	0.0	(D 0	id Not Pi 0/0	lay) 0	0	0	_			0	0	0.0	0	(Did Not F 0/0	'lay) O	) (	) 0		_		
10/21 at StL 10/28 Jax				,	id Not Pl	- /										(Did Not F (Did Not F							
11/4 Ari 11/18 at Det				(D	id Not Pl	lay)										(Did Not F (Did Not F	lay)						
11/25 at NYG	0	0	0.0	0	0/0	0	0	0	-			2	1	50.0	11	0/0	0	11	0	66	.7		
12/2 Min 12/9 Det																							
12/16 at Chi 12/23 Ten																							
12/30 at Min SEASON	0	0	0.0	0	0/0	0	0	0				2	1	50.0	11	0/0	0	11	0	66	.7		
RECEIVIN	G G.Je	nnings	6						: J.Ne	elson						: J.,	Jone	s					
RECEIVIN	First	Half			Secon				Firs	t Half			Secor			Fil	st H	alf				ond Ha	
9/9 SF		Half s Avg	<u>Lg</u> 10	<b>TD</b> <u>N</u>	<b>lo Yds</b> 2 13	Avg		<u>TD</u>	Firs	t Half 'ds Avg 41 20.5	<u>Lg</u> 28	<u>TD</u>	No Yds 3 23	<b>Avg</b> 7.7	<b>Lg</b> 9	Fin No 0	st Ha Yds 0	<b>alf</b> <b>Avg</b> 0.0	<b>Lg</b> 0	0	No Y	ds Avg 81 20.3	<b>Lg TD</b> 49 1
	First No Yd:	<b>Half s Avg</b> 1 7.0	<b>Lg</b> 10	TD N	<b>lo Yds</b> 2 13	<b>Avg</b> 6.5	<b>Lg</b> 9		Firs No Y 2 4 2	t Half <u>'ds Avg</u>			No Yds	Avg 7.7 20.5	Lg	Fii TD No	rst Ha Yds 0 -5	alf Avg			No Y 4 1 3	ds Avg	Lg TD
9/9 SF 9/13 Chi	First No Yd: 3 2	<b>Half s Avg</b> 1 7.0	<u>Lg</u> 10	TD 0 (Inactive 0 1	No Yds 2 13 ve) 4 21 0 0	<b>Avg</b> 6.5 5.3	<b>Lg</b> 9	0	Firs No Y 2 4 2 2	t Half 'ds Avg 41 20.5 43 10.8	28 21	0	No Yds 3 23 2 41	Avg 7.7 20.5 0.0 10.0	<b>Lg</b> 9 26	Fin TD No 0 0 1	rst Ha Yds 0 -5	<b>Avg</b> 0.0 -5.0	0 -5	0	No Y 4 1 3 2	ds Avg 81 20.3 4 4.0	<b>Lg TD</b> 49 1 4 0
9/9 SF 9/13 Chi 9/24 at Sea 9/30 NO 10/7 at Ind 10/14 at Hou	First No Yd: 3 2	Half s Avg 1 7.0 4 7.0	<b>Lg</b> 10	TD 0 (Inactive 0 1 (Inactive (Inactive (Inacti	No Yds 2 13 ve) 4 21 0 0 ve) ve)	<b>Avg</b> 6.5 5.3	<b>Lg</b> 9	0	Firs No Y 2 4 2 2 2 5	t Half 'ds Avg 41 20.5 43 10.8 19 9.5 33 16.5 29 14.5 82 16.4	28 21 13 18 19 41t	0 0 0 0 0	No Yds 3 23 2 41 0 0 6 60 0 0 4 39	Avg 7.7 20.5 0.0 10.0 0.0 9.8	<b>Lg</b> 9 26 0 16 0	Final Process (Fig. 12)	7ds 7ds 0 -5 21 28 6 15	alf Avg 0.0 -5.0 10.5 9.3 6.0 7.5	0 -5 14 14t 6t 9	0 0 0 2 1	No Y 4 1 3 2 3 1	ds         Avg           81         20.3           4         4.0           34         11.3           28         14.0           40         13.3           18         18.0	Lg TD 49 1 4 0 13 0 20 0 24 1 18t 1
9/9 SF 9/13 Chi 9/24 at Sea 9/30 NO 10/7 at Ind 10/14 at Hou 10/21 at StL 10/28 Jax	First No Yd: 3 2	Half s Avg 1 7.0 4 7.0	<b>Lg</b> 10	TD 0 (Inaction 0 1 (Inaction (Inaction (Inacti	No Yds 2 13 ve) 4 21 0 0 ve) ve) ve) ve)	<b>Avg</b> 6.5 5.3	<b>Lg</b> 9	0	Firs No Y 2 4 2 2 2 5 5 5	t Half 'ds Avg 41 20.5 43 10.8 19 9.5 33 16.5 29 14.5 82 16.4 86 17.2	28 21 13 18 19 41t 52	0 0 0 0 0 2 1 (Inact	No Yds 3 23 2 41 0 0 6 60 0 0 4 39 3 36 ive)	Avg 7.7 20.5 0.0 10.0 0.0 9.8 12.0	<b>Lg</b> 9 26 0 16 0 16	Final Process Fig. 1	9	alf Avg 0.0 -5.0 10.5 9.3 6.0 7.5 7.5 12.0	0 -5 14 14t 6t 9 10	0 0 0 2 1 1 0	No Y 4 1 3 2 3 1 4 6	ds         Avg           81         20.3           4         4.0           34         11.3           28         14.0           40         13.3           18         18.0           38         9.5           66         11.0	Lg TD 49 1 4 0 13 0 20 0 24 1 18t 1 17 0 31 0
9/9 SF 9/13 Chi 9/24 at Sea 9/30 NO 10/7 at Ind 10/14 at Hou 10/21 at StL 10/28 Ari 11/18 at Det	First No Yd: 3 2	Half s Avg 1 7.0 4 7.0	<b>Lg</b> 10	TD 0 (Inactir 0 1 (Inactir (Inactir (Inactir (Inactir (Inactir (Inactir (Inactir	No Yds 2 13 ve) 4 21 0 0 ve)	<b>Avg</b> 6.5 5.3	<b>Lg</b> 9	0	Firs No Y 2 4 2 2 2 5 5 5 0 2	t Half 'ds Avg 41 20.5 43 10.8 43 16.5 29 14.5 82 16.4 86 17.2  0 0.0 34 17.0	28 21 13 18 19 41t 52 0	0 0 0 0 2 1 (Inact	No Yds 3 23 2 41 0 0 6 60 0 0 4 39 3 36 ive) 0 0	Avg 7.7 20.5 0.0 10.0 0.0 9.8 12.0	9 26 0 16 0 16 18	Final TD No   0 0 0 0 0 0 1 0 2 1 3 0 1 1 2 0 2 0 2 1 0 4 0 1 1	9	Avg 0.0 -5.0 10.5 9.3 6.0 7.5 7.5 12.0 15.3 13.0	0 -5 14 14t 6t 9 10 12 28t 13	0 0 0 2 1 1 0 0	No Y 4 1 3 2 3 1 4 6 0 1	ds         Avg           81         20.3           4         4.0           34         11.3           28         14.0           40         13.3           18         18.0           38         9.5           66         11.0           0         0.0           20         20.0	Lg TD 49 1 4 0 13 0 20 0 24 1 18t 1 17 0 31 0 0 0 20 0
9/9 SF 9/13 Chi 9/24 at Sea 9/30 NO 10/7 at Ind 10/14 at Hou 10/21 at StL 10/28 Jax 11/14 Ari 11/18 at Det 11/25 at NYG 12/2 Min	First No Yd: 3 2	Half s Avg 1 7.0 4 7.0	<b>Lg</b> 10	TD 0 (Inactir 0 1 (Inactir (Inactir (Inactir (Inactir (Inactir	No Yds 2 13 ve) 4 21 0 0 ve)	<b>Avg</b> 6.5 5.3	<b>Lg</b> 9	0	Firs No Y 2 4 2 2 2 5 5 5 0 2	t Half 'ds Avg 41 20.5 43 10.8 19 9.5 33 16.5 29 14.5 82 16.4 86 17.2 0 0.0	28 21 13 18 19 41t 52	0 0 0 0 0 2 1 (Inact	No Yds 3 23 2 41 0 0 6 60 0 0 4 39 3 36 ive) 0 0	Avg 7.7 20.5 0.0 10.0 0.0 9.8 12.0	9 26 0 16 0 16 18 0	Fin No 0 0 0 0 1 3 0 1 1 2 0 2 1 0 2 1 0 4	9	alf Avg 0.0 -5.0 10.5 9.3 6.0 7.5 7.5 12.0 15.3	0 -5 14 14t 6t 9 10 12 28t	0 0 0 2 1 1 0 0	No Y 4 1 3 2 3 1 4 6 0	ds         Avg           81         20.3           4         4.0           34         11.3           28         14.0           40         13.3           18         18.0           38         9.5           66         11.0           0         0.0	Lg TD 49 1 4 0 13 0 20 0 24 1 18t 1 17 0 31 0 0 0
9/9 SF 9/13 Chi 9/24 at Sea 9/30 NO 10/7 at Ind 10/14 at Hou 10/21 at StL 10/28 Jax 11/4 Ari 11/18 at Det 11/25 at NYG 12/2 Min 12/9 Det 12/16 at Chi	First No Yd: 3 2	Half s Avg 1 7.0 4 7.0	<b>Lg</b> 10	TD 0 (Inactir 0 1 (Inactir (Inactir (Inactir (Inactir (Inactir (Inactir (Inactir	No Yds 2 13 ve) 4 21 0 0 ve)	<b>Avg</b> 6.5 5.3	<b>Lg</b> 9	0	Firs No Y 2 4 2 2 2 5 5 5 0 2	t Half 'ds Avg 41 20.5 43 10.8 43 16.5 29 14.5 82 16.4 86 17.2  0 0.0 34 17.0	28 21 13 18 19 41t 52 0	0 0 0 0 2 1 (Inact	No Yds 3 23 2 41 0 0 6 60 0 0 4 39 3 36 ive) 0 0	Avg 7.7 20.5 0.0 10.0 0.0 9.8 12.0	9 26 0 16 0 16 18	Final TD No   0 0 0 0 0 0 1 0 2 1 3 0 1 1 2 0 2 0 2 1 0 4 0 1 1	9	Avg 0.0 -5.0 10.5 9.3 6.0 7.5 7.5 12.0 15.3 13.0	0 -5 14 14t 6t 9 10 12 28t 13	0 0 0 2 1 1 0 0	No Y 4 1 3 2 3 1 4 6 0 1	ds         Avg           81         20.3           4         4.0           34         11.3           28         14.0           40         13.3           18         18.0           38         9.5           66         11.0           0         0.0           20         20.0	Lg TD 49 1 4 0 13 0 20 0 24 1 18t 1 17 0 31 0 0 0 20 0
9/9 SF 9/13 Chi 9/24 at Sea 9/30 NO 10/7 at Ind 10/14 at Hou 10/21 at StL 10/28 Jax 11/4 Ari 11/18 at Det 11/25 at NYG 12/2 Min 12/9 Det 12/16 at Chi	First No Yds 3 2 2 1 1	Half S Avg 1 7.0 4 7.0 9 9.0	<b>Lg</b> 10 13 9t	TD 0 (Inactir 0 1 (Inactir (Inactir (Inactir (Inactir (Inactir (Inactir (Inactir	No Yds 2 13 2 2 13 2 2 2 2 2 2 2 2 2 2 2 2 2 2	6.5 5.3 0.0	9 9 0	0 0 0	Firs No Y 2 2 4 2 2 2 5 5 5 0 2 1	t Half ds Avg 41 20.5 43 10.8 19 9.5 33 16.5 29 14.5 82 16.4 86 17.2 0 0.0 34 17.0 61 61.0	28 21 13 18 19 41t 52 0 19 61t	0 0 0 0 2 1 (Inact	No Yds 3 23 2 41 0 0 0 0 0 0 4 39 3 36 ive) 0 0 1 11 1 10	2 Avg 7.7 20.5 0.0 10.0 0.0 9.8 12.0 0.0 11.0 10.0	<b>Lg</b> 9 26 0 16 0 16 18 0 11	Fil TD No 0 0 0 1 1 2 1 3 1 2 0 2 1 1 0 4 0 0 0 0	9t Hay Yds	alf Avg 0.0 -5.0 10.5 9.3 6.0 7.5 7.5 12.0 15.3 13.0 0.0	0 -5 14 14t 6t 9 10 12 28t 13 0	0 0 0 2 1 1 0 0 1 0	No Y 4 1 3 2 3 1 4 6 0 1 0	ds Avg 81 20.3 4 4.0 334 11.3 28 14.0 40 13.3 18 18.0 38 9.5 66 11.0 0 0.0 20 20.0 0 0.0	Lg TD 49 1 4 0 13 0 20 0 24 1 18t 1 17 0 31 0 0 0 0 0 0 0
9/9 SF 9/13 Chi 9/24 at Sea 9/30 NO 10/7 at Ind 10/14 at HOU 10/21 at ST 11/4 Ari 11/18 at Det 11/25 at NYG 12/2 Min 12/9 Det 12/16 at Chi 12/23 Ten 12/39 at Min SEASON	First No Yds 3 2 2 1 1 1	Half s Avg 1 7.0 4 7.0 9 9.0	<b>Lg</b> 10	TD 0 (Inactir 0 1 (Inactir (Inactir (Inactir (Inactir (Inactir (Inactir (Inactir	No Yds 2 13 ve) 4 21 0 0 ve) ve) ve) ve) ve) ve) ve) ve)	<b>Avg</b> 6.5 5.3	<b>Lg</b> 9	0 0 0	Firs No Y 2 2 4 2 2 2 5 5 5 0 2 1	t Half 'ds Avg 41 20.5 43 10.8 43 16.5 29 14.5 82 16.4 86 17.2  0 0.0 34 17.0	28 21 13 18 19 41t 52 0	0 0 0 0 2 1 (Inact	No Yds 3 23 2 41 0 0 6 60 0 0 4 39 3 36 ive) 0 0	2 Avg 7.7 20.5 0.0 10.0 0.0 9.8 12.0 0.0 11.0 10.0	9 26 0 16 0 16 18	Final TD No   0 0 0 0 0 0 1 0 2 1 3 0 1 1 2 0 2 0 2 1 0 4 0 1 1	9t Hay Yds	alf Avg 0.0 -5.0 10.5 9.3 6.0 7.5 7.5 12.0 15.3 13.0 0.0	0 -5 14 14t 6t 9 10 12 28t 13	0 0 0 2 1 1 0 0	No Y 4 1 3 2 3 1 4 6 0 1 0	ds         Avg           81         20.3           4         4.0           34         11.3           28         14.0           40         13.3           18         18.0           38         9.5           66         11.0           0         0.0           20         20.0	Lg TD 49 1 4 0 13 0 20 0 24 1 18t 1 17 0 31 0 0 0 20 0
9/9 SF 9/13 Chi 9/24 at Sea 9/30 NO 10/7 at Ind 10/14 at Hou 10/21 at StL 10/28 Jax 11/4 Ari 11/18 at Det 11/25 at NYG 12/2 Min 12/9 Det 12/16 at Chi	First No Yds 3 2 2 1 1 1 1 1 1 1 1 1 1 1 1 1 1 1 1 1	Half <u>s Avg</u> 1 7.0 4 7.0 9 9.0 4 7.3	<b>Lg</b> 10 13 9t	TD 0 (Inactir 0 1 (Inactir (In	No Yds 2 13 ve) 4 21 0 0 ve) ve) ve) ve) ve) ve) ve) ve) ve) for a 4 4 5 4 5 6 6 34	6.5 5.3 0.0	<u>Lg</u> 9 9 0	0 0 0	Firs No Y 2 4 2 2 2 5 5 5 1 1 1 J.Fir	t Half  ds Avg 41 20.5 43 10.8 19 9.5 33 16.5 29 14.5 82 16.4 86 17.2 0 0.0 34 17.0 61 61.0	28 21 13 18 19 41t 52 0 19 61t	0 0 0 0 2 1 (Inact 0 0	No Yds 3 23 2 41 0 0 0 6 60 0 0 4 39 3 36 ive) 0 1 11 1 10	2 Avg 7.7 20.5 0.0 10.0 0.0 9.8 12.0 0.0 11.0 10.0	Lg 9 26 0 16 18 0 11 10	Fil TD No 0 0 0 1 0 2 1 3 0 1 1 2 0 2 1 1 0 0 0 0 0 0 0 0 0 0 0 0	7st Hay 7ds 0 0 -5 -21 28 66 15 15 12 61 13 0	alf Avg 0.0 -5.0 10.5 9.3 6.0 7.5 7.5 12.0 0.0 0.0	0 -5 14 14t 6t 9 10 12 28t 13 0	0 0 0 2 1 1 0 0 1 0	No Y 4 1 3 2 3 1 4 4 6 6 0 1 0 0 2 5 3 3	ds Avg 81 20.3 4 4.0 334 11.3 28 14.0 40 13.3 18 18.0 38 9.5 60 0.0 20 20.0 0 0.0	Lg TD 49 1 4 0 13 0 20 0 24 1 18t 1 17 0 31 0 0 0 0 0 0 0 0 0
9/9 SF 9/13 Chi 9/24 at Sea 9/30 NO 10/7 at Ind 10/14 at Hou 10/21 at StL 11/28 Jax 11/4 Ari 11/18 at Det 11/25 at NYG 12/2 Min 12/9 Det 12/16 at Chi 12/23 Ten 12/39 at Min SEASON	First No Yds  6 4  G R.Co  First No Yds	Half S Avg 1 7.0 4 7.0 9 9.0 4 7.3 bb Half S Avg	Lg 10 13 9t 13	TD N (Inactive Control of the Contro	No Yds 2 13 2 2 13 2 2 2 2 2 2 2 2 2 2 2 2 2 2	6.5 5.3 0.0 5.7 d Hal	9 9 0	0 0 0	Firs No Y 2 4 4 2 2 2 5 5 5 0 2 1 1 J.Fir Firs No Y	t Half (ds Avg 41 20.5 43 10.8 43 10.8 19 9.5 33 16.5 29 14.5 82 16.4 86 17.2 0 0.0 34 17.0 61 61.0  128 17.1  nley t Half (ds Avg	28 21 13 18 19 41t 52 0 19 61t	0 0 0 0 2 1 (Inact 0 0	No Yds 3 23 2 41 0 0 0 6 60 0 0 4 39 3 36 ive) 0 1 11 1 10  20 220  Secon No Yds	2 Avg 7.7 20.5 0.00 1 10.0 0.0 9.8 5 12.0 1 11.0 1 11.0	Lg 9 26 0 16 18 0 11 10 26 Lg	Fin   No   0   0   0   1   1   2   0   2   1   0   0   0   0   0   0   0   0   0	**************************************	alf Avg 0.0 -5.0 10.5 9.3 6.0 7.5 7.5 7.5 12.0 15.3 13.0 0.0	0 -5 14 14t 6t 9 10 12 28t 13 0	0 0 0 2 1 1 1 0 0 1 0 0	No Y 4 1 3 2 3 3 1 4 6 6 0 0 1 0 0 Sec	ds Avg 81 20.3 4 4.0 34 11.3 28 14.0 40 13.3 18 18.0 38 9.5 66 11.0 0 0.0 20 20.0 0 0.0 20 20.0 0 0.0	49 10 13 00 00 13 00 00 00 00 00 00 00 00 00 00 00 00 00
9/9 SF 9/13 Chi 9/24 at Sea 9/30 NO 10/7 at Ind 10/14 at HOU 10/21 at ST 11/4 Ari 11/18 at Det 11/25 at NYG 12/2 Min 12/9 Det 12/16 at Chi 12/23 Ten 12/39 at Min SEASON	First No Yds 3 2 2 1 1 1 1 1 1 1 1 1 1 1 1 1 1 1 1 1	Half s Avg 1 7.0 4 7.0 9 9.0 4 7.3 bb	Lg 10 13 9t 13	TD 0 (Inaction of the control of the	No Yds 2 13 2 2 13 2 2 2 2 2 2 2 2 2 2 2 2 2 2	5.7 6.5 5.3 0.0 6.5 6.5 6.5 6.5 6.5 6.5 6.5 6.5	<u>Lg</u> 9 9 0	0 0 0	Firs No Y 2 4 2 2 2 5 5 5 0 2 1 1 J.Fir Firs No Y 5	t Half  ds Avg 41 20.5 43 10.8 19 9.5 33 16.5 29 14.5 82 16.4 86 17.2 0 0.0 34 17.0 61 61.0  228 17.1  nley t Half	28 21 13 18 19 41t 52 0 19 61t	0 0 0 0 0 2 1 1 (Inact 0 0 1	No Yds 3 23 2 41 0 0 0 6 60 0 0 4 39 3 36 ive) 0 1 11 1 10  20 220	2 Avg 7.7 20.5 10.0 10.0 10.0 10.0 10.0 10.0 11.0 11	Lg 9 26 0 16 16 18 0 11 10 26	Fil TD No 0 0 0 1 0 2 1 3 0 1 1 2 0 2 1 1 0 4 0 0 0 0 0 0 0 0 0 0 0 0 0 0 0 0	**St Ha **Yds	alf Avg 0.0 -5.0 10.5 9.3 6.0 7.5 7.5 7.5 12.0 15.3 13.0 0.0	0 -5 14 14t 6t 9 10 12 28t 13 0	0 0 0 2 1 1 1 0 0 1 0	No Y 4 1 3 2 3 3 1 4 6 6 0 1 0 0 25 3 3 Sec No Y 0	ds Avg 81 20.3 4 4.0 34 11.3 28 14.0 40 13.3 18 18.0 38 9.5 66 11.0 0 0.0 20 20.0 0 0.0	Lg TD 49 1 4 0 13 0 20 0 24 1 18t 1 17 0 0 0 20 0 0 0 0 0 0 0 0 0 0 0 0 0 0 0
9/9 SF 9/13 Chi 9/24 at Sea 9/30 NO 10/7 at Ind 10/14 at Hou 10/21 at StL 10/28 Ari 11/18 at Det 11/25 at NYG 12/2 Min 12/9 Min 12/9 Ten 12/39 at Min SEASON  RECEIVING  9/9 SF 9/13 Chi 9/24 at Sea	First No Yd: 3 2 1 1 1 1 1 1 1 1 1 1 1 1 1 1 1 1 1 1	Half	Lg 10 13 9t 13 13 Lg 20 -1	TD   1   O   O   O   O   O   O   O   O   O	No   Yds   2	5.7 d Hai Avg 10.0 0.0 0.0	9 9 0 <b>9</b> 0 <b>16</b> 0 0	0 0 0 TD 0 0	Firs No Y 2 4 2 2 2 5 5 5 5 5 J.Fir S No Y 5 2 1	t Half  ds Avg 41 20.5 43 10.8 49 9.5 33 16.5 29 14.5 82 16.4 86 17.2 0 0.0 34 17.0 61 61.0  228 17.1  nley t Half ds Avg 32 6.4 17 8.5 5 5.0	28 21 13 18 19 41t 52 0 19 61t 61t	0 0 0 0 0 0 2 1 1 (Inact 0 0 1	No Yds 3 23 2 41 0 0 0 6 60 0 0 4 39 3 36 ive) 0 1 11 1 10  20 220  Secon No Yds 2 15 2 9 3 555	2 Avg 7.7, 20.5 9.8 10.0 9.8 12.0 10.0 11.0 10.0 11.0 10.0 11.0 10.0	Lg 9 26 0 11 10 26 11 10 5 31	Fin   No   0   0   0   1   1   2   0   2   1   1   0   0   0   0   0   0   0   0	**************************************	alf Avg 0.0 0.0 -5.0 10.5 7.5 12.0 0.0 9.8 Pr alf Avg 0.0 0.0 0.0 0.0	0 -5 14 14t 6t 9 10 12 28t 13 0	0 0 0 2 1 1 1 0 0 0 1 0 0 0 0 0	No Y 4 1 3 2 3 1 1 4 6 6 0 1 1 0 0 25 3 3 Sec No Y 0 1 0 0	ds         Avg           81         20.3           4         4.0           34         11.3           28         14.0           40         13.3           18         18.0           38         9.5           66         11.0           0         0.0           20         20.0           0         0.0           29         13.2	49 10 49 11 4 0 13 0 0 0 0 0 0 0 0 0 0 0 0 0 0 0 0 0
9/9 SF 9/13 Chi 9/24 at Sea 9/30 NO 10/7 at Ind 10/14 at Hou 10/21 at StL 11/28 Jax 11/4 Ari 11/18 at Det 11/25 at NYG 12/2 Min 12/9 Det 12/16 at Chi 12/23 Ten 12/39 at Min SEASON  RECEIVING  9/9 SF 9/13 Chi 9/24 at Sea 9/30 NO 10/7 at Ind	First No Yds 3 2 2 1 1 1 1 1 1 1 1 1 1 1 1 1 1 1 1 1	Half No. 1	Lg 10 13 9t 13 12 20 -1 11 31t	TD	No   Yds   2	5.7 5.7 d Hal Avg 10.0 0.0 0.0 10.7 16.5	9 9 0 16 0 17 26	0 0 0 0 0 0 0	Firs No Y 2 4 2 2 2 5 5 5 0 2 1 1 J.Fir Firs No Y 5 2 1 3 2 2	t Half  'ds Avg 41 20.5 43 10.8 43 10.8 43 10.8 529 14.5 82 16.4 86 17.2 0 0.0 34 17.0 61 61.0  28 17.1  nley t Half 'ds Avg 32 6.4 17 8.5 5 5.0 40 13.3 5 2.5	28 21 13 18 19 41t 52 0 19 61t 61t	0 0 0 0 0 0 2 1 1 (Inact 0 0 0 1	No Yds 3 23 2 41 0 0 0 6 60 0 0 0 4 39 3 36 ive) 0 1 11 1 10  20 220  Secor No Yds 2 15 2 9 3 55 1 14 1 66	2 Avg 7.7 20.5 10.0 10.0 10.0 10.0 10.0 10.0 10.0 1	Lg 9 26 0 16 0 16 18 0 11 10 26 10 5 31 14 6	Fil   TD   No   0   0   1   0   2   1   1   2   0   2   1   0   1   0   0   0   1   0   0   0	**************************************	9.8  9.8  Per alf Avg 0.0 0.0 0.0 0.0 0.0 0.0 0.0 0.0 0.0 0.	0 -5 14 14t 6t 9 10 12 28t 13 0	0 0 0 2 1 1 1 0 0 0 1 0 0 0 0 0 0 0 0 0	No Y 4 1 3 2 3 1 4 6 6 0 1 0 0 5 5 6 2 5 3 5 6 1 0 0 1 0 0 1 0 0 1 1 0 0 0 1 1	ds Avg 81 20.3 4 4.0 34 11.3 28 14.0 40 13.3 18 18.0 38 9.5 66 11.0 0 0.0 20 20.0 0 0.0 20 20.0 0 0.0 20 26.0 0 0.0 26 26.0 0 0.0 0 0.0 14 14.0	49 1 1 4 0 1 3 1 0 0 0 0 0 0 1 4 0 0 1 4 9 1 0 1 1 0 1 1 1 1 1 1 1 1 1 1 1 1 1 1
9/9 SF 9/13 Chi 9/24 at Sea 9/30 NO 10/7 at Ind 10/14 at Hou 10/21 at StL 10/28 Ari 11/18 at Det 11/25 at NYG 12/2 Min 12/9 Det 12/16 at Chi 12/23 Ten 12/39 at Min SEASON  RECEIVIN  9/9 SF 9/13 Chi 9/24 at Sea 9/30 NO 10/7 at Ind 10/14 at Hou 10/21 at StL	6 4 G R.Co First No Yds 5 3 2 2 1 1 1 1 1 1 1 1 1 1 1 1 1 1 1 1 1 1	Half S Avg 1 7.0 4 7.0 9 9.0 Half S Avg 7 7.4 0 20.0 1 -1.0 4 8.5 9 24.5 6 14.0 0 10.0	Lg 10 13 9t 13 14 20 -1 11 31t 24 14	TD	No   Yds   2	5.7 6.5 5.3 0.0 6.5 6.5 6.5 6.5 7 6.5 10.0 0.0 0.0 0.0 10.7 16.5 16.	9 9 0 1 1 1 1 6 0 0 1 7 2 2 1 3 3 1 3 1 3	0 0 0 0 0 0 0 0 0 0 0 0	Firs No Y 2 2 2 5 5 5 5 5 5 5 5 5 5 5 5 5 5 5 6 6 2 6 6 6 6	t Half  'ds Avg 41 20.5 43 10.8 49 9.5 33 16.5 29 14.5 82 16.4 86 17.2 0 0.0 34 17.0 61 61.0    Calcal Control Control   Calcal Control   Calc	28 21 13 18 19 41t 52 0 19 61t 61t 61t	0 0 0 0 0 2 1 1 (Inact 0 0 0 1	No Yds 3 23 41 0 6 60 0 0 0 4 39 3 36 ive) 0 0 1 11 1 10  20 220  Secor No Yds 1 14 1 6 0 0 0 0 0 0 0 0 0	2 Avg 7.7 20.5 10.0 10.0 10.0 10.0 10.0 11.0 11.0 1	Lg 9 26 0 0 116 10 0 111 110 26 11 11 10 10 10 11 11 10 10 10 10 10 10	Fin   TD   No   No   No   No   No   No   No   N	**St Hat	9.8  Pr  alf  Avg 0.0 -5.0 10.5 7.5 7.5 115.3 13.0 0.0  9.8  Pr  alf  Avg 0.0 0.0 0.0 0.0 0.0 0.0 0.0	0 -5 14 14t 6t 9 10 12 228t 13 0	0 0 0 2 1 1 1 0 0 0 1 0 0 0 0 0 0 0 0 0	No Y 4 1 1 3 2 2 3 1 1 4 6 6 0 1 1 0 0 1 1 0 0 1 1 0 1 1	ds         Avg           81         20.3           4         4.0           34         11.3           28         14.0           40         13.3           18         18.0           38         9.5           66         11.0           0         0.0           20         20.0           0         0.0           26         26.0           0         0.0           0         0.0           14         14.0           0         0.0           2         2.0	49 1 1 4 0 0 1 3 0 0 0 0 0 0 0 1 4 0 0 0 0 0 1 4 0 0 0 0
9/9 SF 9/13 Chi 9/24 at Sea 9/30 NO 10/7 at Ind 10/14 at Hou 10/21 at StL 11/28 Jax 11/4 Ari 11/18 at Det 11/25 at NYG 12/2 Min 12/9 Det 12/16 at Chi 12/23 Ten 12/39 at Min SEASON  RECEIVIN  9/9 SF 9/13 Chi 9/24 at Sea 9/30 NO 10/7 at Ind 10/14 at Hou 10/21 at StL 10/28 Jax	First No Yds	Half S Avg 1 7.0 4 7.0 9 9.0 9 9.0 Half S Avg 7 7.4 0 20.0 1 -1.0 4 8.5 9 24.5 6 14.0 0 1 5.5 4 17.0	Lg 10 13 9t 13 13 13 14 24 14 6 6 21t	TD	No   Yds   2	5.7 5.7 d Hal Avg 10.0 0.0 0.0 10.7 16.5 11.5 5.7 3.0	9 9 0 0 16 16 0 0 17 26 21 39t 14 3	0 0 0 0 0 0 0 0 0 0 0 0 0 0 0	Firs No Y 2 2 2 2 5 5 5 0 2 1 1 Since Y 2 1 1 3 3 2 2 2 2 1 1 1	t Half  (ds Avg 41 20.5 43 10.8 43 10.8 43 16.5 29 14.5 82 16.4 86 17.2 0 0.0 34 17.0 61 61.0  (ds Avg 32 6.4 17 8.5 5 5.0 40 13.3 5 2.5 12 6.0 31 15.5 20 20 20.0 6 6.0	28 21 13 18 19 41t 52 0 19 61t 61t 61t 20 3 11 18 20 6	0 0 0 0 0 2 1 1 (Inact 0 0 0 1 1	No Yds 3 23 2 41 0 0 0 6 60 0 0 0 4 39 3 36 ive) 0 0 1 11 1 10  20 220  Secor No Yds 2 15 2 9 3 55 1 14 1 6 0 0 0 0 1 1 0 0 0 0 1 1 0 0 0 0 0 1 1 0 0 0 0 0 0 0 0 1 0	2 Avg 7.7, 20.5 9.0,0 10.0 10.0 9.8 12.0 11.0 11.0 11.0 11.0 11.0 11.0 11.0	Lg 9 26 0 16 0 17 11 10 26 17 14 6 0 0 0 4 0 0	Fin   No   0   0   0   1   1   2   2   17	**************************************	9.8  9.8  P.8  P.8  P.8  P.8  P.8  P.8	0 -5 14 14t 6t 9 10 12 28t 13 0 0 0 0 0 0 0 0 0 0	0 0 0 2 1 1 1 0 0 0 1 0 0 0 0 0 0 0 0 0	No Y 4 1 3 2 3 1 4 4 6 0 1 1 0 0 25 3 3 Sec No Y 0 1 0 0 0 1 2 0 0 1 2 0 0	ds   Avg   81   20.3   4   4.0   3.4   11.3   28   14.0   0   0.0   20   20.0   0   0.0   20   2	49 1 1 4 0 0 1 3 0 0 0 0 0 0 0 0 0 1 4 0 0 0 0 1 4 0 0 0 0
9/9 SF 9/13 Chi 9/24 at Sea 9/30 NO 10/7 at Ind 10/14 at Hou 10/21 at StL 11/25 at NYG 12/2 Min 12/9 Det 12/16 at Chi 12/23 Ten 12/39 at Min SEASON  RECEIVIN  9/9 SF 9/13 Chi 9/24 at Sea 9/30 NO 10/74 at Ind 10/14 at StL 10/28 Jax	First No Yds 3 2 2 1 1 1 1 1 1 1 1 1 1 1 1 1 1 1 1 1	Half S Avg 1 7.0 4 7.0 9 9.0 9 9.0 Half S Avg 7 7.4 0 20.0 1 -1.0 4 8.5 9 24.5 6 14.0 0 1 5.5 4 17.0	Lg 10 13 9t 13 24 14 6	TD	No   Yds   2	5.7 5.7 6.5 5.3 0.0 5.7 6 Hall Avg 10.0 0.0 0.0 10.7 15.3 11.5 5.7 3.0 11.7	9 9 0 1 1 1 1 2 1 2 1 2 1 3 3 1 4 1 4 1 1 1 1 1 1 1 1 1 1 1 1 1	0 0 0 0 0 0 0 0 0 0 0 0 0 0 0 0	Firs No Y 2 4 2 2 2 5 5 5 0 2 1 1 Firs No Y 2 1 3 3 2 2 2 2 1 1 1 1 1	t Half  (ds Avg 41 20.5 43 10.8 43 10.8 43 10.8 529 14.5 82 16.4 86 17.2 0 0.0 34 17.0 61 61.0  (ds Avg 32 6.4 17 8.5 5 5.0 40 13.3 5 2.5 13 15.5 20 20.0	28 21 13 18 19 41t 52 0 19 61t 61t Lg 16 16 5 20 3 11 18 20	0 0 0 0 0 0 2 1 1 (Inact 0 0 0 1	No Yds 3 23 41 0 0 0 6 60 0 0 0 4 39 3 36 ive) 0 1 11 1 10  20 220  Secor No Yds 2 9 3 55 1 14 0 0 0 0 0 1 4 0 0 0 2 46	2 Avg 7.7, 20.5 9.0,0 10.0 10.0 9.8 12.0 11.0 11.0 11.0 11.0 11.0 11.0 11.0	Lg 9 26 0 16 0 16 18 0 11 10 26 16 5 31 14 6 0 0 4	Fin   No   0   0   0   1   1   2   2   17	**St Hat	9.8  9.8  P.8  P.8  P.8  P.8  P.8  P.8	0 -5 14 14t 6t 9 10 12 28t 13 0 0 0 0 0 0 0 0 0 0	0 0 0 2 1 1 1 0 0 0 1 0 0 0 0 0 0 0 0 0	No Y 4 1 3 2 3 1 4 6 6 0 1 0 0 5 25 3 3 5 Sec Y 0 0 1 1 0 0 1 1 2 2 5 3 3 5 5 6 5 6 6 7 1 0 0 1 1 2 2 5 6 7 1 1 2 2 5 7 1 1 2 2 5 7 1 1 2 2 5 7 1 1 2 2 5 7 1 1 2 2 5 7 1 1 2 2 5 7 1 1 2 2 5 7 1 1 1 1 1 1 1 1 1 1 1 1 1 1 1 1 1 1	ds   Avg   81   20.3   4   4.0   34   11.3   28   14.0   40   13.3   18   18.0   38   9.5   66   11.0   0   0.0   20   20.0   0   0.0   0   20   2	49 10 13 00 00 20 00 00 00 00 00 00 00 00 00 00
9/9 SF 9/13 Chi 9/24 at Sea 9/30 NO 10/7 at Ind 10/14 at Hou 10/21 at StL 11/25 at NYG 12/2 Det 12/16 at Chi 12/23 Ten 12/39 at Min SEASON  RECEIVIN  9/9 SF 9/13 Chi 9/24 at Sea 9/30 NO 10/7 at Ind 10/14 at Hou 10/21 at StL 10/28 Jax	First No Yds 3 2 2 1 1 1 1 1 1 1 1 1 1 1 1 1 1 1 1 1	Half S Avg 1 7.0 4 7.0 9 9.0 5 6 14.0 0 10.0 1 10.0 1 15.0 9 6.5	Lg 10 13 9t 13 12 20 -1 11 31t 24 14 6 6 21t 11	TD	No   Yds   2   13   13   13   13   13   13   13	5.7 5.7 d Hal Avg 10.0 0.0 0.0 10.7 15.3 11.5 5.7	9 9 0 0 9 0 16 0 0 17 26 21 39t 14 3 22t	0 0 0 0 0 0 0 0 0 0 0 0 0 0 0 0	Firs No Y 2 4 2 2 2 5 5 5 0 2 1 1 1 1 3 2 2 2 2 1 1 1 1 1	t Half  'ds Avg 41 20.5 43 10.8 43 10.8 43 10.8 529 14.5 82 16.4 86 17.2 0 0.0 34 17.0 61 61.0  128 17.1  nley  t Half 'ds Avg 32 6.4 17 8.5 5 5.0 40 13.3 5 2.5 12 6.0 31 15.5 20 20.0 6 6 6.0 20 20.0	28 21 13 18 19 41t 52 0 19 61t 61t 61t 20 3 11 18 20 6 20t	0 0 0 0 0 2 1 (Inact 0 0 0 1	No Yds 3 23 41 0 0 0 6 60 0 0 0 4 39 3 36 ive) 0 1 11 1 10  20 220  Secor No Yds 2 9 3 55 1 14 0 0 0 0 0 1 4 0 0 0 2 46	# Avg 7.7 20.5 7.7 20.5 10.0 10.0 10.0 10.0 10.0 10.0 10.0 1	Lg 9 26 0 16 0 16 18 0 11 10 5 31 14 6 0 0 0 4 0 40	Fin   TD   No   No   No   No   No   No   No   N	**St Hat	9.8  9.8  9.8  9.8  9.8  9.8  9.8  9.8	0 -5 14 14t 6t 9 10 12 28t 13 0 0 0 0 0 0 0 0 0 0 0 12	0 0 0 2 1 1 1 0 0 0 1 0 0 0 0 0 0 0 0 0	No Y 4 1 3 2 3 1 4 6 6 0 1 0 0 1 0 0 1 0 0 1 1 0 0 0 1 1 0 0 0 1 1 0 0 0 0 1 1 0	ds Avg 81 20.3 4 4.0 334 11.3 28 14.0 40 13.3 18 18.0 38 9.5 66 11.0 0 0.0 20 20.0 0 0.0 20 20.0 0 0.0 26 26.0 0 0.0 26 26.0 0 0.0 27 20.0 14 14.0 0 0.0 2 2.0 10 5.0 0 0.0 0 0.0	49 1 1 4 0 1 3 0 0 0 0 0 0 1 4 0 0 0 0 0 0 0 0 0 0 0 0
9/9 SF 9/13 Chi 9/24 at Sea 9/30 NO 10/7 at Ind 10/14 at Hou 10/21 at StL 11/25 at NYG 12/2 Min 12/9 Det 12/16 at Chi 12/23 Ten 12/39 at Min SEASON  RECEIVING  9/9 SF 9/13 Chi 9/24 at Sea 9/30 NO 10/7 at Ind 10/14 at Hou 10/21 at StL 10/28 Jax 11/4 Ari 11/18 at Det 11/25 at NYG 12/2 At Sea 11/25 at NYG 12/2 At Sea 11/25 at NYG 11/25 at NYG 11/25 at NYG 12/2 Det 12/16 at Chi	First No Yds 3 2 2 1 1 1 1 1 1 1 1 1 1 1 1 1 1 1 1 1	Half S Avg 1 7.0 4 7.0 9 9.0 5 6 14.0 0 10.0 1 10.0 1 15.0 9 6.5	Lg 10 13 9t 13 12 20 -1 11 31t 24 14 6 6 21t 11	TD	No   Yds   2   13   13   13   13   13   13   13	5.7 5.7 d Hal Avg 10.0 0.0 0.0 10.7 15.3 11.5 5.7	9 9 0 0 9 0 16 0 0 17 26 21 39t 14 3 22t	0 0 0 0 0 0 0 0 0 0 0 0 0 0 0 0	Firs No Y 2 4 2 2 2 5 5 5 0 2 1 1 1 1 3 2 2 2 2 1 1 1 1 1	t Half  'ds Avg 41 20.5 43 10.8 43 10.8 43 10.8 529 14.5 82 16.4 86 17.2 0 0.0 34 17.0 61 61.0  128 17.1  nley  t Half 'ds Avg 32 6.4 17 8.5 5 5.0 40 13.3 5 2.5 12 6.0 31 15.5 20 20.0 6 6 6.0 20 20.0	28 21 13 18 19 41t 52 0 19 61t 61t 61t 20 3 11 18 20 6 20t	0 0 0 0 0 2 1 (Inact 0 0 0 1	No Yds 3 23 41 0 0 0 6 60 0 0 0 4 39 3 36 ive) 0 1 11 1 10  20 220  Secor No Yds 2 9 3 55 1 14 0 0 0 0 0 1 4 0 0 0 2 46	# Avg 7.7 20.5 7.7 20.5 10.0 10.0 10.0 10.0 10.0 10.0 10.0 1	Lg 9 26 0 16 0 16 18 0 11 10 5 31 14 6 0 0 0 4 0 40	Fin   TD   No   No   No   No   No   No   No   N	**St Hat	9.8  9.8  9.8  9.8  9.8  9.8  9.8  9.8	0 -5 14 14t 6t 9 10 12 28t 13 0 0 0 0 0 0 0 0 0 0 0 12	0 0 0 2 1 1 1 0 0 0 1 0 0 0 0 0 0 0 0 0	No Y 4 1 3 2 3 1 4 6 6 0 1 0 0 1 0 0 1 0 0 1 1 0 0 0 1 1 0 0 0 1 1 0 0 0 0 1 1 0	ds Avg 81 20.3 4 4.0 334 11.3 28 14.0 40 13.3 18 18.0 38 9.5 66 11.0 0 0.0 20 20.0 0 0.0 20 20.0 0 0.0 26 26.0 0 0.0 26 26.0 0 0.0 27 20.0 14 14.0 0 0.0 2 2.0 10 5.0 0 0.0 0 0.0	49 1 1 4 0 1 3 0 0 0 0 0 0 1 4 0 0 0 0 0 0 0 0 0 0 0 0
9/9 SF 9/13 Chi 9/24 at Sea 9/30 NO 10/7 at Ind 10/14 at Hou 10/21 at StL 11/25 at NYG 12/2 Min 12/9 Det 12/16 at Chi 12/23 Ten 12/39 at Min SEASON  RECEIVIN  9/9 SF 9/13 Chi 9/24 at Sea 9/30 NO 10/7 at Ind 10/14 at Hou 10/21 at StL 11/25 at NYG 11/18 at Det 11/18 at Det 11/18 at Det 11/16 at Chi 12/23 Ten 12/39 at Min SEASON	First No Yd:  6 4  G R.Co  First No Yd:  5 3 1 2 1 4 3 2 4 4 5 2 2 2 1 2 3 6 3 4 3	Half S Avg 1 7.0 4 7.0 9 9.0 5 6 14.0 0 10.0 1 10.0 1 15.0 9 6.5	Lg 10 13 9t 13 20 -1 11 31t 4 6 21t 11 15	TD	No   Yds   2   13   13   13   13   13   13   13	5.7 5.7 d Hal Avg 10.0 0.0 10.7 16.5 11.5 5.7 3.0 11.7 0.0	9 9 0 16 0 0 17 26 21 14 3 22t 0	0 0 0 0 0 0 0 0 0 0 0 0 0 0 0	Firs No Y 2 2 2 5 5 5 0 2 1 1 1 1 1 1 1 1 1 1 1 1 1 1 1 1 1 1	t Half  'ds Avg 41 20.5 43 10.8 43 10.8 43 10.8 529 14.5 82 16.4 86 17.2 0 0.0 34 17.0 61 61.0  128 17.1  nley  t Half 'ds Avg 32 6.4 17 8.5 5 5.0 40 13.3 5 2.5 12 6.0 31 15.5 20 20.0 6 6 6.0 20 20.0	28 21 13 18 19 41t 52 0 19 61t 61t 61t 20 3 11 18 20 6 20t 9	0 0 0 0 0 0 2 1 1 (Inact 0 0 0 0 0 0 0 0 0 0 0 0 0 0 0 0 0 0 0	No Yds 3 23 41 0 0 0 6 60 0 0 0 4 39 3 36 ive) 0 1 11 1 10  20 220  Secor No Yds 2 9 3 55 1 14 0 0 0 0 0 1 4 0 0 0 2 46	2 Avg 7.7, 20.5 10.0 10.0 10.0 9.8 12.0 11.0 11.0 11.0 11.0 11.0 11.0 11.0	Lg 9 26 0 16 0 16 18 0 11 10 5 31 14 6 0 0 0 4 0 40	Fin   TD   No   No   No   No   No   No   No   N	rst Hayds 0 -5 21 128 61 15 15 12 61 13 0 0 0 0 0 0 0 0 0 0 0 0 0 0 0 0 0 0	9.8  9.8  9.8  9.8  9.8  9.8  9.8  9.8	0 -5 14 14t 6t 9 10 12 28t 13 0 0 0 0 0 0 0 0 0 0 0 12	0 0 0 2 1 1 1 0 0 0 1 0 0 0 0 0 0 0 0 0	No Y 4 1 1 3 2 3 1 4 6 6 0 1 0 0 0 0 0 0 0 0 0 0 0 0 0 0 0 0	ds Avg 20.3 4 4.0 33.4 11.3 28 14.0 40 13.3 38 9.5 66 11.0 0 0.0 20 20.0 0 0.0 0 0.0 20 20.0 0 0.0 0 0.0 14 14.0 0 0.0 0.0 0 0	49 1 1 4 0 1 3 0 0 0 0 0 0 1 4 0 0 0 0 0 0 0 0 0 0 0 0

	INDIVIDUAL STATIST	NICS, DEFENSE
M.Burnett	J.Bush M.Daniels	: R.Francois : A.Hawk : C.Hayward
9/9 SF 2 4 0-0 0-0 0 9/13 Chi 4 2 0-0 0-0 2 9/24 at Sea 0 4 0-0 0-0 1 10/7 at Ind 10 1 0-0 0-0 1 10/21 at StL 6 1 0-0 0-0 1 10/28 Jax 9 2 1-16 0-0 3 11/4 Ari 6 1 0-0 0-0 1 11/25 at NYG 6 4 0-0 0-0 0 11/27 Min 12/9 Det 12/16 at Chi 12/23 Ten 12/30 at Min	UT         A         Sk         Int         PD         UT         A         Sk         Int         PD           4         1         0-0         0-0         0         1         0         1-1         0-0         0           0         0         0-0         0-0         0         1         0-0         0-0         0           0         0         0-0         0-0         0         0         1         0-0         0-0         0           0         0         0-0         0-0         0         (Inactive)         0 <td< td=""><td>UT         A         Sk         Int         PD         UT         A         Sk         Int         PD         UT         A         Sk         Int         PD         O         0</td></td<>	UT         A         Sk         Int         PD         UT         A         Sk         Int         PD         UT         A         Sk         Int         PD         O         0
SEASON 58 34 2-25 0-0 9 CAREER 153 61 3-28 4-0 24	6 1 0-0 0-0 0 6 4 2-11 0-0 0 68 20 1.5-13 3-42 26 6 4 2-11 0-0 0	0 0 0-0 0-0 0 73 22 1-12 0-0 0 28 7 0-0 5-57 18 15 8 0-0 2-1 3 590 235 11.591.5 8-114 34 28 7 0-0 5-57 18
D.House   UT   A   Sk   Int   PD	M.Jennings         B.Jones           UT A Sk Int PD 0 0 0 0 0 0 0 0 0 0 0 0 0 0 0 0 0 0	J.Lattimore
12/2 Min 12/9 Det 12/16 at Chi 12/23 Ten 12/30 at Min  SEASON 12 1 1-3 0-0 11  CAREER 12 1 1-3 0-0 11   J.McMillian  UT A Sk Int PD  9/9 SF 1 0 0-0 0-0 0-0 0	26 4 0-0 1-72t 5 28 17 1-8 0-0 1 26 4 0-0 1-72t 5 77 48 6-40 0-0 1  P.Merling D.Moses  UT A Sk Int PD UT A Sk Int PD 0 1 0-0 0-0 0	0       0       0-0 </td
9/13	1 1 0-0 0-0 0 0 1 0-0 0-0 0 1 0-0 0-0 0 1 0 0-0 0-	(Reserve/Suspended)
SEASON         17         6         0-0         1-0         11           CAREER         17         6         0-0         1-0         11		: 6 3 2-19 0-0 0 : 18 11 2-27 0-0 0 : 14 34 0-0 0-0 0 : 11 8 3-28 0-0 0 : 18 11 2-27 0-0 0 : 406 440 9.5-45.5 0-0 0
B.Raji	S.Richardson	D.Smith
12/30 at Min     SEASON   12   12   0-0   0-0   0     CAREER   91   78   10.5-65.5   0-0   6		35 7 2-13 0-0 4 0 0 0-0 0-0 0 31 15 3-6 1-2 4 61 19 2-13 1-11 6 5 2 1-11 0-0 0 100 63 9-50 1-2 7

### **INDIVIDUAL STATISTICS, DEFENSE**

Int PD
_

### **QUARTERBACK SACKS (34-222)**

				•
9/9		San Francisco:	(4-20)	C.Matthews 2.5-14.5, C.Woodson 1.5-5.5
9/13		Chicago:	(7-52)	C.Matthews 3.5-29, M.Daniels 1-1, D.Smith 1-13, J.Worthy 1-4, E.Walden 0.5-5
9/24	at	Seattle:	(1-19)	N.Perry 1-19
9/30		New Orleans:	(2-17)	C.Matthews 1-10, C.Wilson 1-7
10/7	at	Indianapolis:	(4-17)	C.Matthews 1-0, M.Neal 1-9, N.Perry 1-8, D.Smith 1-0
10/14	at	Houston:	(3-24)	A.Hawk 1-12, C.Wilson 1-2, J.Worthy 1-10
10/21	at	St. Louis:	(3-9)	C.Matthews 1-9, D.Moses 1-0, E.Walden 0.5-0, C.Wilson 0.5-0
10/28		Jacksonville:	(2-24)	M.Burnett 1-16, B.Jones 1-8
11/4		Arizona:	(2-20)	M.Daniels 1-10, M.Neal 1-10
11/18	at	Detroit:	(5-14)	E.Walden 2-1, M.Burnett 1-9, D.House 1-3, D.Moses 1-1
11/25	at	N.Y. Giants:	(1-6)	D.Moses 1-6
12/2		Minnesota:		
12/9		Detroit:		
12/16	at	Chicago:		

### **DEFENSIVE FUMBLE STATISTICS**

### **FORCED FUMBLES (6)**

C.Woodson — (1) vs. San Francisco, Sept. 9 (M.Manningham) C.Matthews — (1) at Indianapolis, Oct. 7 (A.Luck)

M.Burnett — (1) vs. Jacksonville, Oct. 28 (B.Gabbert) B.Jones — (1) vs. Jacksonville, Oct. 28 (R.Jennings)

C.Hayward — (1) vs. Arizona, Nov. 4 (A.Roberts) D.Moses — (1) at Detroit, Nov. 18 (M.Stafford)

### **FUMBLE RECOVERIES (3)**

M.Burnett — (1) vs. Jacksonville, Oct. 28 (R.Jennings) M.Daniels — (1) at Detroit, Nov. 18 (M.Stafford) J.McMillian — (1) at Detroit, Nov. 18 (C.Johnson)

SEASON TOTALS: (34-222) C.Matthews 9-62.5, D.Moses 3-7, E.Walden 3-6, C.Wilson 2.5-9, M.Burnett 2-25, M.Daniels 2-11, M.Neal 2-19, N.Perry 2-27, D.Smith 2-13, J.Worthy 2-14, C.Woodson 1.5-5.5, A.Hawk 1-12, D.House 1-3, B.Jones 1-8

### **QUARTERBACK HITS (101)**

Tennessee:

Minnesota:

12/23

12/30

```
C.Matthews 5, N.Perry, 2, C.Woodson 2, J.Bush 1
9/9
               San Francisco:
9/13
                                            C.Matthews 5, M.Daniels 2, E.Walden 2, M.Burnett 1, A.Hawk 1, D.Moses 1, D.Smith 1, R.Pickett 1, J.Worthy 1
                     Chicago:
                                 (15)
9/24
       at
                      Seattle:
                                  (8)
                                            C.Matthews 3, E.Walden 3, N.Perry 1, R.Pickett 1
                                            C.Matthews 4, C.Wilson 1
9/30
                New Orleans:
                                  (5)
10/7
        at
                 Indianapolis:
                                 (16)
                                            C.Matthews 5, E.Walden 4, M.Neal 3, N.Perry 1, B.Raji 1, S.Shields 1, D.Smith 1
10/14
        at
                     Houston:
                                 (10)
                                            C.Matthews 5, J.Worthy 2, M.Neal 1, N.Perry 1, C.Wilson 1
                                            C.Matthews 3, E.Walden 3, B.Jones 1, C.Wilson 1
10/21
                    St. Louis:
                                  (8)
       at
                                            C.Matthews 3, M.Daniels 1, E.Walden 1
10/28
                 Jacksonville:
                                  (5)
                                            E.Walden 4, C.Matthews 2, D.Moses 2, M.Neal 2, M.Daniels 1
11/4
                     Arizona:
                                 (11)
11/18
                      Detroit:
                                 (10)
                                            D.Moses 4, E.Walden 2, F.Zombo 2, M.Burnett 1, R.Pickett 1
                  N.Y. Giants:
11/25
       at
                                            D.Moses 1, B.Raji 1, E.Walden 1
12/2
                  Minnesota:
12/9
                      Detroit:
12/16
       at
                     Chicago:
12/23
                  Tennessee:
                  Minnesota:
```

SEASON TOTALS: (101) C.Matthews 35, E.Walden 20, D.Moses 8, M.Neal 6, N.Perry 5, M.Daniels 4, R.Pickett 3, C.Wilson 3, J.Worthy 3, M.Burnett 2, B.Raji 2, D.Smith 2, C.Woodson 2, F.Zombo 2, J.Bush 1, A.Hawk 1, B.Jones 1, S.Shields 1

### PASSES DEFENSED (96)

9/9		San Francisco:	(0)	None
9/13		Chicago:	(9)	
9/24	at	Seattle:	(6)	
9/30		New Orleans:	(11)	D.Smith 3, T.Williams 3, M.Burnett 1, C.Hayward 1, J.McMillian 1, S.Shields 1, C.Woodson 1
10/7	at	Indianapolis:	(15)	T.Williams 5, E.Walden 3, S.Shields 2, M.Burnett 1, C.Hayward 1, J.McMillian 1, D.Smith 1, C.Woodson 1
10/14	at	Houston:	(10)	C.Hayward 4, T.Williams 3, J.McMillian 1, S.Shields 1, C.Wilson 1
10/21	at	St. Louis:	(6)	D.House 3, M.Burnett 1, C.Hayward 1, C.Matthews 1
10/28		Jacksonville:	(12)	M.Burnett 3, C.Hayward 2, D.House 2, M.Jennings 2, T.Williams 2, C.Matthews 1
11/4		Arizona:	(11)	J.McMillian 3, C.Hayward 2, M.Jennings 2, M.Burnett 1, D.House 1, B.Jones 1, E.Walden 1
11/18	at	Detroit:	(9)	C.Hayward 4, D.House 2, J.McMillian 2, M.Jennings 1
11/25	at	N.Y. Giants:	(7)	
12/2		Minnesota:	. ,	
12/9		Detroit:		
12/16	at	Chicago:		
12/23		Tennessee:		
10/00	o.+	Minnocoto		

SEASON TOTALS: (96) C.Hayward 18, T.Williams 16, D.House 11, J.McMillian 11, M.Burnett 9, S.Shields 7, M.Jennings 5, C.Woodson 5, D.Smith 4, E.Walden 4, C.Matthews 3, B.Jones 1, D.Moses 1, C.Wilson 1

### **INDIVIDUAL STATISTICS, SPECIAL TEAMS**

PUN	ITI	NG	T.N	lastha	ıy					
			No	Yds	Avg	TB	<u>In20</u>	Lg	Bk	Net
9/9		SF	6	289	48.2	1	4	60	0	41.5
9/13		Chi	5	238	47.6	1	3	57	0	42.0
9/24	at	Sea	6	267	44.5	0	3	55	0	43.7
9/30		NO	2	82	39.0	0	1	47	0	39.0
10/7	at	Ind	7	316	45.1	0	4	58	0	45.1
10/14	at	Hou	4	171	42.8	0	3	55	1	30.4
10/21	at	StL	3	116	38.7	0	2	42	0	38.7
10/28		Jax	5	225	45.0	1	1	65	0	41.0
11/4		Ari	6	255	42.5	1	3	46	0	36.0
11/18	at	Det	4	176	44.0	0	2	56	0	44.0
11/25	at	NYG	4	154	38.5	0	0	49	0	38.5
12/2		Min								
12/9		Det								
12/16	at	Chi								
12/23		Ten								
12/30	at	Min								
SEAS	ON		52	2289	44.0	4	26	65	1	40.0
CARE	ER		178	7909	44.4	13	74	71	1	38.6

KICKI	NG	M.C	crosby				
			•			ickof	
				ъ.	No.		ТВ
		<u>FG</u>	<u>PAT</u>	<u>Pts</u>	Ret	<u>TB</u>	<u>Pct</u>
9/9	SF	0/0	2/2	2	1	3	75.0
9/13	Chi	3/3	2/2	11	2	3	60.0
9/24 at	t Sea	2/2	0/0	6	2	2	50.0
9/30	NO	0/0	4/4	4	3	2	40.0
10/7 at	t Ind	0/2	3/3	3	0	5	100.0
10/14 at	t Hou	0/0	6/6	6	3	4	57.1
10/21 at	t StL	3/4	3/3	12	3	3	50.0
10/28	Jax	1/2	3/3	6	4	1	20.0
11/4	Ari	1/2	4/4	7	3	3	50.0
11/18 at	t Det	1/3	3/3	6	4	1	20.0
11/25 at	NYG	1/2	1/1	4	3	0	0.0
12/2	Min						
12/9	Det						
12/16 at	t Chi						
12/23	Ten						
12/30 at	Min						
SEASO! CAREE!		12/20 143/185	31/31 287/289	67 716	28 383	27 123	49.1 23.9

### **ONSIDE KICK RECOVERIES**

OWN KICKS (1/1)

Success – J.Lattimore at StL (Oct. 21)

**OPPONENT KICKS (0/1)** 

Failed - T.Williams at Hou (Oct. 14)

KICKOFF	R.C	obb				:				
<b>RETURNS</b>	No	Yds	Avg	Lg	TD	. <u>No</u>	Yds	Avg	Lg	<u>TD</u>
9/9 SF	3	73	24.3	28	0	:		_	_	
9/13 Chi	1	21	21.0	21	0	:				
9/24 at Sea	1	23	23.0	23	0	:				
9/30 NO	3	88	29.3	34	0	:				
10/7 at Ind	3	95	31.7	35	0	:				
10/14 at Hou	3	86	28.7	46	0	:				
10/21 at StL	1	23	23.0	23	0	:				
10/28 Jax	2	57	28.5	29	0	:				
11/4 Ari	3	90	30.0	44	0	:				
11/18 at Det	4	71	17.8	20	0	:				
11/25 at NYG	6	156	26.0	30	0	:				
12/2 Min						:				
12/9 Det						:				
12/16 at Chi						:				
12/23 Ten						:				
12/30 at Min						:				
SEASON	30	783	26.1	46	0	:				
CAREER	64	1724	26.9	108t	1	:				

ADDITIONAL KICKOFF RETURNS: D.Williams 1-12 at NYG (Nov. 25)

PUNT RETU	DNC	R.C		A				NI-	Vala			1	TD
		<u>No</u>	<u>Yds</u>	Avg	FC	Lg	<u>TD</u>	<u>No</u>	<u>Yds</u>	Avg	FC	Lg	ID
9/9	SF	3	80	26.7	2	75t	1 :						
9/13	Chi	1	16	16.0	3	16	0 :						
9/24 at	Sea	3	12	4.0	2	6	0 :						
9/30	NO	0	0	0.0	1	0	0 :						
10/7 at	Ind	4	19	4.8	1	9	0 :						
10/14 at	Hou	3	23	7.7	0	16	0 :						
10/21 at	StL	1	15	15.0	1	15	0 :						
10/28	Jax	1	0	0.0	2	0	0 :						
11/4	Ari	3	46	15.3	2	28	0 :						
11/18 at	Det	0	0	0.0	2	0	0 :						
11/25 at	NYG	2	20	10.0	1	15	0 :						
12/2	Min	_			-		- :						
12/9	Det						:						
12/16 at	Chi												
12/23	Ten						:						
12/20 12/30 at	Min						:						
SEASON		21	231	11.0	17	75t	1						
CAREER		47	526	11.2	35	80t	2						

ADDITIONAL PUNT RETURNS: S.Shields 1-0 vs. Chi (Sept. 13)

### **SPECIAL TEAMS FUMBLE STATISTICS**

FORCED FUMBLES (0)

FUMBLE RECOVERIES (1)

J.Bush — vs. Ari, Nov. 4 (P.Peterson)

### **BLOCKED KICKS**

PACKERS (1) BLOCKED PUNTS
(1) vs. Jacksonville, Oct. 28 (D.House)

**BLOCKED FIELD GOALS** 

**BLOCKED PATs** 

**OPPONENTS (1)** 

(1) at Houston, Oct. 14 (B.Braman)

### **DRIVE STATISTICS**

PACKERS SCORING DRIVES (game-by-game)

PAC	PACKERS SCORING DRIVES (game-by-game)									
	<u>Opponent</u>	-	<u>Yards</u>		Result	Qtr	Scoring Play	<b>Quarterback</b>		
9/9	San Francisco	10	80	6:30	TD	2	A.Rodgers 1 pass to J.Finley	A.Rodgers		
9/9	San Francisco	5	76	2:36	TD	4	A.Rodgers 10 pass to J.Jones	A.Rodgers		
9/13	Chicago	10	50	4:39	FG	2	M.Crosby 48 field goal	A.Rodgers		
9/13	Chicago	12	80	6:04	TD	2	T.Masthay 27 pass to T.Crabtree	A.Rodgers		
9/13	Chicago	6	31	1:07	FG	2	M.Crosby 35 field goal	A.Rodgers		
9/13	Chicago	6	21	3:22	FG	4	M.Crosby 54 field goal	A.Rodgers		
9/13	Chicago	1	26	0:05	TD	4	A.Rodgers 26 pass to D.Driver	A.Rodgers		
9/24	at Seattle	13	70	6:53	FG	3	M.Crosby 29 field goal	A.Rodgers		
9/24	at Seattle	11	66	4:36	FG	3	M.Crosby 40 field goal	A.Rodgers		
9/24	at Seattle	16	81	6:02	TD	4	C.Benson 1 run	A.Rodgers		
9/30	New Orleans	7	62	2:04	TD	1	A.Rodgers 12 pass to J.Jones	A.Rodgers		
9/30	New Orleans	11	80	4:18	TD	2	A.Rodgers 9 pass to G.Jennings	A.Rodgers		
9/30	New Orleans	13	92	6:08	TD	2	A.Rodgers 14 pass to J.Jones	A.Rodgers		
9/30	New Orleans	7	57	3:25	TD	4	A.Rodgers 11 pass to J.Nelson	A.Rodgers		
10/7	at Indianapolis	6	56	2:33	TD	1	J.Kuhn 2 run	A.Rodgers		
10/7	at Indianapolis	8	65	2:46	TD	2	A.Rodgers 6 pass to J.Jones	A.Rodgers		
10/7	at Indianapolis	3	66	2:00	TD	2	A.Rodgers 31 pass to R.Cobb	A.Rodgers		
10/7	at Indianapolis	2	49	0:14	TD	4	A.Rodgers 8 pass to J.Jones	A.Rodgers		
10/14	at Houston	7	67	2:04	TD	1	A.Rodgers 41 pass to J.Nelson	A.Rodgers		
10/14	at Houston	6	56	2:22	TD	1	A.Rodgers 6 pass to J.Jones	A.Rodgers		
10/14	at Houston	7	78	3:28	TD	2	A.Rodgers 21 pass to J.Nelson	A.Rodgers		
10/14	at Houston	16	80	6:44	TD	3	A.Rodgers 1 pass to J.Nelson	A.Rodgers		
10/14	at Houston	3	57	0:31	TD	4	A.Rodgers 48 pass to T.Crabtree	A.Rodgers		
10/14	at Houston	4	27	2:18	TD	4	A.Rodgers 18 pass to J.Jones	A.Rodgers		
10/21	at St. Louis	5	80	2:15	TD	1	A.Rodgers 3 pass to J.Nelson	A.Rodgers		
10/21	at St. Louis	6	20	3:06	FG	1	M.Crosby 47 field goal	A.Rodgers		
10/21	at St. Louis	12	80	6:56	TD	3	A.Rodgers 5 pass to R.Cobb	A.Rodgers		
10/21	at St. Louis	10	37	4:25	FG	4	M.Crosby 23 field goal	A.Rodgers		
10/21	at St. Louis	10	80	5:44	TD	4	A.Rodgers 39 pass to R.Cobb	A.Rodgers		
10/21	at St. Louis	4	-2	0:18	FG	4	M.Crosby 48 field goal	A.Rodgers		
10/28	Jacksonville	9	69	5:29	TD	1	A.Rodgers 5 pass to R.Cobb	A.Rodgers		
10/28	Jacksonville	7	52	2:42	TD	4	A.Rodgers 4 pass to D.Driver	A.Rodgers		
10/28	Jacksonville	6	49	2:27	FG	4	M.Crosby 25 field goal	A.Rodgers		
11/4	Arizona	11	84	4:49	TD	1	A.Rodgers 13 pass to R.Cobb	A.Rodgers		
11/4	Arizona	12	80	5:42	TD	2	A.Rodgers 21 pass to R.Cobb	A.Rodgers		
11/4	Arizona	8	75	4:39	TD	2	A.Rodgers 28 pass to J.Jones	A.Rodgers		
11/4	Arizona	4	2	0:45	FG	3	M.Crosby 33 field goal	A.Rodgers		
11/4	Arizona	2	78	0:50	TD	3	A.Rodgers 72 pass to T.Crabtree	A.Rodgers		
11/18	at Detroit	11	81	5:28	TD	2	A.Rodgers 20 pass to J.Finley	A.Rodgers		
11/18	at Detroit	6	82	2:30	TD	4	A.Rodgers 22 pass to R.Cobb	A.Rodgers		
11/18	at Detroit	4	-1	0:19	FG	4	M.Crosby 39 field goal	A.Rodgers		
11/25	at N.Y. Giants	4	77	1:54	TD	1	A.Rodgers 61 pass to J.Nelson	A.Rodgers		
11/25	at N.Y. Giants	10	62	6:00	FG	2	M.Crosby 28 field goal	A.Rodgers		

Scoring-Drive Length										
Packers Opponent										
<u>Length</u>	<u>TD</u>	FG	TD	FG						
(minus)	0	2	0	0						
0—9	0	1	0	1						
10—19	0	0	1	1						
20-29	2	2	3	1						
30-39	0	2	1	1						
40-49	1	1	2	2						
50-59	5	1	3	5						
60-69	5	2	3	3						
70—79	5	1	3	4						
80—89	12	0	9	0						
90—99	1	0	2	0						
SEASON	31	12	27	18						

Possessions at a glance

		Avg.	*3-Plays	Snaps/
Reg. Season	No.	<u>Snaps</u>	& Out	TD
Packers	131	5.4	21	22.9
Opponent	128	5.7	29	27.0
*—less if turnove	er, no fire	st downs or so	ore	

**Game-Opening Drives** 

		Opo.	9					
			Pac	kers		Opp	onen	t
Game	<u> </u>		<u>Pts</u>	FD	Yds	<u>Pts</u>	FD	Yds
9/9		SF	0	3	16	0	0	4
9/13		Chi	0	0	9	0	0	-1
9/24	at	Sea	0	1	13	0	0	3
9/30		NO	0	0	9	0	0	9
10/7	at	Ind	0	1	24	0	1	29
10/14	at	Hou	7	3	67	0	0	8
10/21	at	StL	0	0	3	0	1	26
10/28		Jax	0	0	2	0	1	13
11/4		Ari	0	0	-6	0	0	-7
11/18	at	Det	0	1	10	0	0	3
11/25	at	NYG	7	2	77	7	3	74
12/2		Min						
12/9		Det						
12/16	at	Chi						
12/23		Ten						
12/30	at	Min						
SEAS	NC		14	11	224	7	6	161

### Second-Half Opening Drives

			Pac	kers		Opp	onen	t
<u>Game</u>			<b>Pts</b>	FD	<u>Yds</u>	<u>Pts</u>	FD	<u>Yds</u>
9/9		SF	0	0	9	7	4	84
9/13		Chi	0	0	9	3	3	53
9/24	at	Sea	3	5	70	0	0	-16
9/30		NO	0	6	72	3	4	72
10/7	at	Ind	0	0	8	7	3	39
10/14	at	Hou	7	7	80	0	1	4
10/21	at	StL	7	5	80	0	1	8
10/28		Jax	0	1	12	0	0	-10
11/4		Ari	0	0	9	0	0	0
11/18	at	Det	0	1	6	0	1	23
11/25	at	NYG	0	1	6	0	1	20
12/2		Min						
12/9		Det						
12/16	at	Chi						
12/23		Ten						
12/30	at	Min						
SEASO	N		17	26	361	20	18	277

### **DRIVE STATISTICS**

### **YARDS-GAINED ANALYSIS**

	1st l	Down .		2nd	Down.		3rd E	own		4th D	own		Seas	on		By Q	uarter			By Ha	alf	
	Att	<u>Yds</u>	Avg	Att	<u>Yds</u>	Avg	Att	Yds	Avg	Att	<u>Yds</u>	Avg	<u>Att</u>	<u>Yds</u>	Avg	<u>1st</u>	2nd	3rd	<u>4th</u>	<u>1st</u>	2nd	OT
Packers	316	1486	4.7	241	1322	5.5	145	931	6.4	7	33	4.7	703	3772	5.3	988	960	903	921	1948	1824	-
Opponents	315	1574	5.0	244	1228	5.0	153	905	5.9	17	122	7.2	729	3829	5.3	758	1119	892	1060	1877	1952	-

### **DRIVE ENGINEERING**

	Drives	Drives 6	ended by								Points
QB	Started	TD	FG	MFG	<u>PUNT</u>	BLK	DOWN	TO	SAF	CLK	<u>Yielded</u>
A.Rodgers	127	31	12	8	50	1	4	11	0	10	252
G.Harrell	3	0	0	0	2	0	1	0	0	0	0
Packers	130	31	12	8	52	1	5	11	0	10	252
Opponents	128	26	19	2	50	1	9	15	0	6	238

### **RED-ZONE EFFICIENCY**

	Packers Packers	Opponent
Times Penetrated Opponent 20	30	32
Total Scores	25	29
Touchdowns	19	20
Field Goals-Attempts	6-7	9-9
Touchdown Percentage	633	.625
Scoring Percentage	833	.906
Turnovers	1	0
Downs	1	3
Missed Field Goals	1	0
Time Ran Out	0	0
Ended Not Trying To Score	2	0
Scores From Outside 20	18	16
Touchdowns	12	6
Field Goals	6	10

### **AVERAGE FIELD POSITION**

	Packers Packers	Opponent
Drives Started	130	128
Average Field Position	GB31	OPP26
Drives Started in Plus Territory	17	8
Scores	9	8
Touchdowns	3	7
Field Goals	6	1
Missed Field Goals	3	0
Punts	0	0
Turnovers	0	0
Turnover on Downs	1	0
Ran Out Clock	1	0
Did Not Attempt to Score	3	0
Drives Started Inside/At Own 20	28	36

### **GOAL-TO-GO SITUATIONS**

JOOKE IN	0000110	77110110									
	Summary								GTG Plays	3	
	<u>Total</u>	TD	Pct	FG	MFG	TO	CLK	DOWN	<u>Plays</u>	<u>TD</u>	Pct
Packers	15	12	.800	1	0	1	1	0	25	12	.480
Opponents	19	13	.684	5	0	0	0	1	49	13	.265

### **MISCELLANEOUS**

### **WEEKLY INACTIVES**

			<del></del>
9/9 9/13		San Francisco: Chicago:	J.Boykin, M.Daniels, D.House, J.Lattimore, S.Richardson, B.Ross, J.Starks J.Boykin, D.House, G.Jennings, T.Manning, S.Richardson, J.Starks, C.Wilson
		•	
9/24	at	Seattle:	J.Boykin, T.Crabtree, D.House, J.Lattimore, T.Manning, S.Richardson, J.Starks
9/30		New Orleans:	J.Boykin, D.House, T.Manning, P.Merling, S.Richardson, J.Starks, D.Williams
10/7	at	Indianapolis:	J.Boykin, M.Daniels, D.House, G.Jennings, T.Manning, S.Richardson, J.Starks
10/14	at	Houston:	D.House, G.Jennings, T.Manning, B.Raji, S.Richardson, G.Van Roten, D.Williams
10/21	at	St. Louis:	G.Jennings, N.Perry, B.Raji, S.Shields, G.Van Roten, J.White
10/28		Jacksonville:	G.Jennings, J.Kuhn, J.Nelson, N.Perry, S.Shields, C.Woodson
11/4		Arizona:	G.Jennings, J.Kuhn, N.Perry, S.Shields, C.Woodson, J.Worthy, F.Zombo
11/18	at	Detroit:	J.Boykin, G.Jennings, T.Manning, C.Matthews, A.Quarless, S.Shields, C.Woodson
11/25	at	N.Y. Giants:	G.Jennings, T.Manning, C.Matthews, A.Quarless, S.Shields, V.So'oto, C.Woodson
12/2		Minnesota:	
12/9		Detroit:	
12/16	at	Chicago:	
12/23		Tennessee:	
12/30	at	Minnesota:	

SEASON TOTALS: G.Jennings (8), T.Manning (7), J.Boykin (6), D.House (6), S.Richardson (6), S.Shields (5), J.Starks (5), C.Woodson (4), N.Perry (3), M.Daniels (2), J.Kuhn (2), J.Lattimore (2), C.Matthews (2), A.Quarless (2), B.Raji (2), G.Van Roten (2), D.Williams (2), T.Crabtree (1), P.Merling (1), J.Nelson (1), B.Ross (1), V.So'oto (1), J.White (1), C.Wilson (1), J.Worthy (1), F.Zombo (1)

TIM	E SPENT	IN TH	E LEAD
		Packers	Packers
Oppo	<u>nent</u>	. <u>In Lead</u>	<u>Trailing</u>
9/9	SF	0:00	49:53
9/13	Chi	42:56	0:00
9/24	at Sea	8:44	27:38
9/30	NO	30:54	11:49
10/7	at Ind	42:58	4:09
10/14	at Hou	56:34	0:00
10/21	at StL	50:23	2:05
10/28	Jax	47:54	5:29
11/4	Ari	44:49	0:00
11/18	at Det	13:15	36:09
11/25	at NYG	0:00	49:32
12/2	Min		
12/9	Det		
12/16	at Chi		
12/23	Ten		
12/30	at Min		
SEAS	ON	. 338:27	186:44
SEAS	ON AVG	30:46	16:59

### **NON-OFFENSIVE SCORES**

Packers (3): R.Cobb 75-yard punt return vs. SF, Sept. 9; T.Masthay 27-yard pass to T.Crabtree vs. Chi, Sept. 13 (fake field goal); D.Moses blocked punt recovery in end zone vs. Jax, Oct. 28; M.Jennings 72-yard interception return at Det. Nov. 18

Opponent (1): D.Posey blocked punt recovery in end zone at Hou, Oct. 14

### TWO-POINT CONVERSIONS

Packers (1-3): A.Rodgers-J.Nelson pass vs. SF (Sept. 9)
Opponent (1-3): D.Brown run at Ind (Oct. 7)

### PENALTIES AND REPLAY CHALLENGES

### **PENALTY STATISTICS**

	<u>Packers</u>	Opponent
Times Penalized after Offensive Gain	13	5
Gains Wiped Out, Offensive Penalties	157	26
Touchdowns Cost	1	1
Field Goals Cost	0	1
First Downs Lost	6	1
Intentional Grounding Penalties	0	0
Defensive Pass Interference, Times Flagged	5	6
Yards Given Up	114	123
Defensive 3rd/4th Down Flags (kept drive alive)	9	12
Kick/Punt Return Penalties	3	0
Return Yards Wiped Out	8	0

Touchdowns nullified — GREEN BAY (1): A.Rodgers 11-yard rush at Hou (Oct. 14) - OPPONENTS (1): A.Bradshaw 3-yard rush at NYG (Nov. 25)

### **2012 REPLAY CHALLENGES**

### PACKERS (4/7)

Date, Opp.	Initial Ruling	Ruling
9/13 vs. Chi	Bears had legal number of players Reversed, 12 men on	the field
9/24 at Sea	A.Rodgers 0 sack, fourth down Reversed, A.Rodgers 1 rush, fi	rst down
9/30 vs. NO	A.Rodgers incomplete pass to J.Nelson	. Upheld
9/30 vs. NO	D.Brees 8 pass to J.Graham, complete	. Upheld
10/28 vs. Jax	B.Gabbert 43 pass to C.Shorts, complete Reversed, inc	complete
10/28 vs. Jax	B.Gabbert 25 pass to J.Blackmon, complete Reversed, inc	complete
11/4 vs. Ari	L.Stephens-Howling 5 rush, was not down by contact	. Upheld

### **OPPONENTS (2/4)**

Date,	Орр.	Initial Ruling	Ruling
9/9	vs. SF	A.Rodgers 4 pass to J.Finley	Upheld, complete
9/9	vs. SF	A.Smith 1 pass to F.Gore	.Upheld, short of line to gain
11/4	vs. Ari	A.Rodgers 5 pass to J.Nelson, complete	Reversed, incomplete
11/25	at NYG	E.Manning 12 pass to H.Nicks, short of goal line	Reversed, TD

### **REPLAY ASSISTANT (5/15)**

### Last two minutes of the half, overtime, turnovers and scoring plays

Date,	Opp.	Initial Ruling Ruling
9/9	vs. SF	K.Hunter 9 rush TD Reversed, down at GB 1
9/9	vs. SF	R.Cobb 75 punt return TD Upheld, stayed inbounds
9/13	vs. Chi	J.Cutler pass intercepted by T.Williams
9/13	vs. Chi	J.Kuhn 1 rush, first down Upheld
9/13	vs. Chi	C.Woodson 6 interception return Reversed, down by contact at Chi 47 (0 return)
9/24	at Sea	A.Rodgers 11 pass to G.Jennings TD Reversed, out of bounds at Sea 2
9/24	at Sea	R.Wilson 24 pass to G.Tate TD Upheld
10/7	at Ind	A.Luck pass intercepted by T.Williams Reversed, incomplete
10/7	at Ind	A.Luck 7 rush, first down Upheld
11/4	vs. Ari	A.Rodgers pass intercepted by W.Gay Upheld
11/4	vs. Ari	P.Peterson touched and muffed punt Upheld
11/18	at Det	M.Leshoure 1 rush TD
11/18	at Det	M.Jennings 72 interception return TD
11/25	at NYG	A.Rodgers 61 pass to J.Nelson TD Upheld, stayed inbounds
11/25	at NYG	C.Webster 25 interception return Reversed, down by contact at NYG 33 (0 return)

### 2012 PENALTIES ACCEPTED (69)

OFFENSE (25)
Holding (11) — B.Bulaga vs. SF (Sept. 9), at StL (Oct. 21); T.Lang vs. Chi (Sept. 13); J.Saturday at Sea (Sept. 24); T.Crabtree vs. NO (Sept. 30), at Ind (Oct. 7), at NYG (Nov. 25); M.Newhouse at Hou (Oct. 14); E.Dietrich-Smith at Det (Nov. 18), at NYG (Nov. 25); J.Sitton at Det (Nov. 18)

False Start (6) — M.Newhouse vs. SF (Sept. 9); B.Bulaga vs. SF (Sept. 9), at StL (Oct. 21); J.Finley vs. Ari (Nov. 4); E.Dietrich-Smith at Det (Nov. 18); T.Lang at NYG (Nov. 25)

Illegal Use of Hands (3) — T.Lang vs. SF (Sept. 9); J.Sitton at Sea (Sept. 24), vs. NO (Sept. 30)

Pass Interference (2) — J.Jones vs. SF (Sept. 9); J.Finley at Hou (Oct. 14)

Delay of Game (1) — A.Rodgers vs. SF (Sept. 9)

Illegal Motion (1) — J.Finley at Ind. (Oct. 7)

Illegal Forward Pass (1) — A.Rodgers at Ind. (Oct. 7)

### **DEFENSE** (33)

Offsides (7) — J.Worthy at Sea (Sept. 24); B.Raji vs. NO (Sept. 30); C.Matthews at Ind (Oct. 7), at Hou (Oct. 14); R.Pickett vs. Jax (Oct. 28); E.Walden vs. Jax (Oct. 28), M.Neal at Det (Nov. 18)

Pass Interference (5) — J.Bush vs. SF (Sept. 9); D.Smith vs. Chi (Sept. 13); S.Shields at Sea (Sept. 24), at Ind (Oct. 7), at Hou (Oct. 14)

Unnecessary Roughness (5) -D.Smith at Sea (Sept. 24); B.Raji vs. NO (Sept. 30); N.Perry at Ind (Oct. 7); D.Moses at StL (Oct. 14); J.McMillian at NYG (Nov.

Holding (4) — C.Woodson vs. SF (Sept. 9), at Sea (Sept. 24), at Ind (Oct. 7); M.Neal vs. Jax (Oct. 28)

Roughing the Passer (3) — C.Matthews vs. SF (Sept. 9); E.Walden at Sea (Sept. 24), B.Jones at Det (Nov. 18)

Encroachment (2) — J.Worthy vs. NO (Sept. 30), at Ind (Oct. 7)

Face Mask (2) — S.Shields at Ind (Oct. 7), B.Jones at Det (Nov. 18)

Illegal Use of Hands (2) — E.Walden at Det (Nov. 18), M.Daniels at NYG (Nov. 25)

12 Men on the Field (1) — Team vs. Chi (Sept. 13)

Personal Foul (1) — D.House vs. Jax (Oct. 28)

Illegal Contact (1) — A.Hawk at NYG (Nov. 25)

### **SPECIAL TEAMS (11)**

Unnecessary Roughness (3) -D.Moses vs. Chi (Sept. 13); R.Francois at Sea (Sept. 24); J.Bush at Sea (Sept. 24)

False Start (3) — S.Shields vs. SF (Sept. 9); J.Bush vs. Jax (Oct. 28); T.Crabtree at Det (Nov. 18)

Holding (2) — B.Bulaga vs. NO (Sept. 30); J.Lattimore at NYG (Nov. 25)

Ineligible Man Downfield (1) — B.Saine at Sea (Sept. 24)

Encroachment (1) — M.Daniels vs. NO (Sept. 30)

Illegal Block (1) — D.Williams at Det

### **2012 SUPERLATIVES**

### **LONGEST RETURNS**

Type	<u>Yards</u>	Opp, Date	<u>Player</u>
Punt	75t	vs. SF, Sept. 9	R.Cobb
Interception	72t	at Det, Nov. 18	M.Jennings
Kickoff	46	at Hou, Oct. 14	R.Cobb
Kickoff	44	vs. Ari, Nov. 4	R.Cobb
Interception	38	vs. Chi. Sept. 13	T.Williams

No. of returns 20-plus yards in length: 32 (26 kickoffs, 4 interceptions, 2 punt) No. of returns 40-plus yards in length: 4 (2 kickoff, 1 interception, 1 punt)

### Opponent

Type	<u>Yards</u>	Opp, Date	<u>Player</u>
Kickoff	38	vs. Chi, Sept. 13	D.Hester
Kickoff	35	vs. NO, Sept. 30	D.Sproles
Kickoff	32	at StL, Oct. 21	I.Pead
Kickoff	32	vs. NO, Sept. 30	D.Sproles
Kickoff	31	vs. Ari. Nov. 4	W.Powell

No. of returns 20-plus yards in length: 22 (20 kickoffs, 1 interception, 1 punt) No. of returns 40-plus yards in length: 0

### **LONGEST PLAYS FROM SCRIMMAGE**

Packe	ers		Opp	onent
<b>Yards</b>	Opp.	<u>Play</u>	Yard	s Opp.
72t	vs. Ari	A.Rodgers to T.Crabtree	80t	vs. NO
61t	at NYG	A.Rodgers to J.Nelson	59	at NYG
52		A.Rodgers to J.Nelson	56	at StL
49	vs. SF	A.Rodgers to J.Jones	53	at Det
48t	at Hou	A.Rodgers to T.Crabtree	41t	at Sea

Long	run:		Long	run:	
41	at Ind	A.Green	23t	vs. SF	F.Gore
28	vs. Chi	R.Cobb	21	vs. SF	F.Gore
25	vs. Ari	A.Rodgers	21	vs. Jax	R.Jenning
21	vs. Ari	A.Green			

No. plays 20-plus yards: 38 (33 pass, 5 run) No. plays 40-plus yards: 8 (7 pass, 1 run)

at Sea R.Cobb

20

No. plays 20-plus yards: 44 (41 pass, 3 run) No. plays 40-plus yards: 6 (6 pass, 0 run)

Play
D.Brees to J.Morgan
E.Manning to A.Bradshaw
S.Bradford to C.Givens
M.Stafford to C.Johnson

R.Wilson to G.Tate

### WEEKLY INDIVIDUAL STATISTICAL LEADERS

### **PACKERS WEEKLY LEADERS**

								Rush				Receivii	ng					
			Scoring	Passing		Carries		Yards	:	Receptio	ns:	Yards		Tackles	(Solo)	:	Sacks	
9/9	,	San Francisco:	3 tied with 6	: A.Rodgers	303	C.Benson	9	: A.Rodgers	27	R.Cobb	9	J.Jones	81 :	A.Hawk	17 (12	2) :	C.Matthews	2.5
9/13		Chicago:	M.Crosby 11	: A.Rodgers	219	C.Benson	20	: C.Benson	81 :	J.Nelson	6	J.Nelson	84 :	D.Smith	10 (6	i) :	C.Matthews	3.5
9/24	at	Seattle:	2 tied with 6	: A.Rodgers	223	C.Benson	17	C.Benson	45 :	G.Jennings	6	J.Finley	60 :	R.Pickett	10 (4	) :	N.Perry	1
9/30		New Orleans:	J.Jones 12	: A.Rodgers	319	C.Benson	18	: C.Benson	84 :	J.Nelson	8	J.Nelson	93 :	M.Burnett	13 (6	i) :	2 tied with	1
10/7	at	Indianapolis:	J.Jones 12	: A.Rodgers	235	A.Green	10	A.Green	63	2 tied with	4	R.Cobb	82 :	M.Burnett	11 (8	) :	4 tied with	1
10/14	at	Houston:	J.Nelson 18	: A.Rodgers	338	A.Green	22	: A.Green	65	J.Nelson	9	J.Nelson	121	A.Hawk	10 (8	) :	3 tied with	1
10/21	at	St. Louis:	2 tied with 12	: A.Rodgers	342	A.Green	20	: A.Green	35	2 tied with	8	J.Nelson	122 :	E.Walden	12 (8	) :	2 tied with	1
10/28		Jacksonville:	4 tied with 6	: A.Rodgers	186	A.Green	22	A.Green	54	J.Jones	7	J.Jones	78	B.Jones	12 (9	) :	2 tied with	1
11/4		Arizona:	R.Cobb 12	: A.Rodgers	218	J.Starks	17	J.Starks	61	J.Jones	4	T.Crabtree	72 :	B.Jones	9 (6	) :	2 tied with	1
11/18	at	Detroit:	4 tied with 6	: A.Rodgers	236	J.Starks	25	J.Starks	74	R.Cobb	9	R.Cobb	74:	A.Hawk	10 (8	) :	E.Walden	2
11/25	at	N.Y. Giants:	J.Nelson 6	: A.Rodgers	219	A.Green	10	J.Starks	35 :	R.Cobb	4	J.Nelson	71 :	D.Moses	11 (6	i) :	D.Moses	1
12/2		Minnesota:		:		:		:	:		:		:			:		
12/9		Detroit:		:		:		:	:		:		:			:		
12/16	at	Chicago:		:		:		:	:		:		:			:		
12/23		Tennessee:		:		:		:	:		:		:			:		
12/30	at	Minnesota:		:		:		:	:							:		

### **OPPONENTS WEEKLY LEADERS**

									Rush				Receivir	ng				
			Scoring	1	Passing	. :	Carries	:	Yards	:	Reception	ns:	Yards	:	Tackles (S	Solo)	Sacks	
9/9	;	San Francisco:	D.Akers	12	Ale.Smith	211	F.Gore	16:	F.Gore	112	M.Crabtree	7:	M.Crabtree	76:	N.Bowman	11 (8)	3 tied with	1
9/13		Chicago:	K.Davis	6	J.Cutler	126	M.Bush	14:	M.Bush	54:	M.Forté	4 :	M.Forté	49 :	L.Briggs	10 (7)	J.Peppers	2
9/24	at	Seattle:	G.Tate	12	R.Wilson	130	M.Lynch	25:	M.Lynch	98 :	G.Tate	3 :	G.Tate	68 :	K.Wright	11 (4)	C.Clemons	4
9/30		New Orleans:	G.Hartley	9	D.Brees	446	P.Thomas	9 :	D.Sproles	20:	M.Colston	9 :	M.Colston	153 :	C.Lofton	12 (9)	None	
10/7	at	Indianapolis:	A.Vinatieri	10	A.Luck	362	D.Brown	17 :	D.Brown	84 :	R.Wayne	13 :	R.Wayne	212 :	J.Freeman	8 (4)	C.Redding	2
10/14	at	Houston:	A.Foster	12	M.Schaub	232	A.Foster	17 :	J.Forsett	47 :	A.Johnson	8 :	A.Johnson	75 :	G.Quin	8 (7)	J.Watt	2
10/21	at	St. Louis:	G.Zuerlein	8	S.Bradford	255	S.Jackson	12 :	S.Jackson	57 :	B.Gibson	5 :	C.Givens	73 :	J.Laurinaitis	14 (13)	3 tied with	1
10/28		Jacksonville:	J.Scobee	9	B.Gabbert	303	R.Jennings	17 :	R.Jennings	59 :	C.Shorts	8 :	C.Shorts	116	2 tied with	7	2 tied with	1
11/4		Arizona:	2 tied with	1 6	J.Skelton	306	Stephens-Howling	17:	Stephens-Howling	51 :	L.Fitzgerald	6 :	A.Roberts	86 :	C.Campbell	9 (6)	2 tied with	0.5
11/18	at	Detroit:	J.Hanson	8	M.Stafford	266	M.Leshoure	19:	M.Leshoure	84 :	C.Johnson	5 :	C.Johnson	143:	S.Tulloch	9 (4)	N.Fairley	2
11/25	at	N.Y. Giants:	L.Tynes	8	E.Manning	249	A.Brown	13:	A.Brown	64 :	H.Nicks	5 :	H.Nicks	77 :	M.Boley	7 (4)	M.Kiwanuka	2
12/2		Minnesota:															•	
12/9		Detroit:						:		:		:		:				
12/16	at	Chicago:						:				:		:				
12/23		Tennessee:						:		:		:		:				
12/30	at	Minnesota:						:		:		:		:			:	

### **TURNOVER STATISTICS AND NOTES**

TA	TAKEAWAY ANALYSIS												
	Р	acker	s	l P	acker	s	l						
		Take			Give								
		Aways	3	1	Aways	3			NFC	NFL			
	Int	<u>Fum</u>	Tot	<u>Int</u>	<u>Fum</u>	Tot	Diff	Cum	Rank	Rank			
SF	0	0	0	1	0	1	-1	-1	12t	21t			
CHI	4	0	4	1	1	2	+2	+1	6t	10t			
Sea	0	0	0	0	0	0	0	+1	8	12t			
NO	0	0	0	1	1	2	-2	-1	12	19t			
Ind	1	0	1	1	0	1	0	-1	11t	17t			
Hou	3	0	3	0	0	0	+3	+2	7t	10t			
StL	1	0	1	0	0	0	+1	+3	7	10			
JAX	0	1	1	0	1	1	0	+3	6t	9t			
ARI	1	1	2	1	0	1	+1	+4	6	9			
BYE	-	-	-	-	-	-	-	-	6t	9t			
Det	2	2	4	1	0	1	+3	+7	5t	8t			
NYG	0	0	0	1	1	2	-2	+5	6	10			
MIN													
DET													
Chi													
TEN													
Min	-10		-10	_			_						
Total	12	4	16	7	4	11	+5	+5	6	10_			

Takeaway Breakdown  Total	12 4 <b>23</b> 2	Opponent 11 7 4 55 7 2
Didn't attempt score  TOUCHDOWN RETURNS Packers (1): M.Jennings 72-1 at Det, Nov. 18		0 otion return
Opponent (0): None		

2012 RECORD WHEN
When Record
+4 turnover margin0-0
+3 turnover margin2-0
+2 turnover margin1-0
+1 turnover margin2-0
even turnover margin 1-2
-1 turnover margin 0-1
-2 turnover margin 1-1
-3 turnover margin 0-0
-4 turnover margin 0-0
recording 0 takeaways 1-3
recording 1 takeaway 2-1
recording 2 takeaways 1-0
recording 3 takeaways 1-0
recording 4 takeaways 2-0
recording 5 takeaways0-0
recording 0 giveaways2-1
recording 1 giveaway 3-2
recording 2 giveaways 2-1
recording 3 giveaways 0-0
recording 4 giveaways 0-0
recording 5 giveaways 0-0
recording 0 interceptions 2-3
recording 1 interception 2-1
recording 2 interceptions 1-0
recording 3 interceptions 1-0
recording 4 interceptions 1-0
surrendering 0 interceptions3-1
surrendering 1 interception4-3
surrendering 2 interceptions0-0
surrendering 3 interceptions0-0
recovering 0 fumbles 4-4
recovering 1 fumble 2-0
recovering 2 fumbles 1-0
recovering 3 fumbles 0-0
losing 0 fumbles 4-3
losing 1 fumble3-1
losing 2 fumbles
losing 3 fumbles 0-0

### **TAKEAWAY SUMMARY (16)**

HOME GAMES UPPERCASED IN BOLD

9/9		San Francisco:	None
9/13		Chicago:	T.Williams 2 (two interceptions), J.McMillian (interception), C.Woodson (interception)
9/24	at	Seattle:	None
9/30		New Orleans:	None
10/7	at	Indianapolis:	C.Hayward (interception)
10/14	at	Houston:	C.Hayward 2 (two interceptions), S.Shields (interception)
10/21	at	St. Louis:	C.Hayward 1 (interception)
10/28		Jacksonville:	M.Burnett (fumble recovery)
11/4		Arizona:	J.Bush (muffed punt recovery), E.Walden (interception)
11/18	at	Detroit:	M.Daniels (fumble recovery), C.Hayward (interception), M.Jennings (interception),
			J.McMillian (fumble recovery)
11/25	at	N.Y. Giants:	None
12/2		Minnesota:	
12/9		Detroit:	
	at	Chicago:	
12/23		Tennessee:	
,	at	Minnesota:	
SEAS	ON	TOTALS: C.H.	ayward 5 (five interceptions), J.McMillian 2 (interception, fumble recovery), T.Williams 2 (two interceptions)

tions), M.Burnett 1 (fumble recovery), J.Bush 1 (muffed punt recovery), M.Daniels 1 (fumble recovery), M.Jennings 1 (interception), S.Shields 1 (interception), E.Walden 1 (interception), C.Woodson 1 (interception)

Note: Only fumbles lost are credited. Fumbles in which the team maintained possession are not included.

### **GIVEAWAY SUMMARY (11)**

OIV		TANKI 30	IVIIVIAIX I ( I I )
9/9		San Francisco:	A.Rodgers (interception)
9/13		Chicago:	J.Finley (fumble), A.Rodgers (interception)
9/24	at	Seattle:	None
9/30		New Orleans:	G.Harrell (fumble), A.Rodgers (interception)
10/7	at	Indianapolis:	A.Rodgers (interception)
10/14	at	Houston:	None
10/21	at	St. Louis:	None
10/28		Jacksonville:	A.Rodgers (fumble)
11/4		Arizona:	A.Rodgers (interception)
11/18	at	Detroit:	A.Rodgers (interception)
11/25	at	N.Y. Giants:	A.Rodgers (interception, fumble)
12/2		Minnesota:	
12/9		Detroit:	
12/16	at	Chicago:	
12/23		Tennessee:	

SEASON TOTALS: A.Rodgers 9 (seven interceptions, two fumbles), J.Finley 1 (fumble), G.Harrell 1 (fumble)

Note: Only fumbles lost are credited. Fumbles in which the team maintained possession are not included.

### **TAKEAWAY POINTS**

Раск	ers (23	)		
<b>Date</b>	Opp.	Turnover	Result	<b>Points</b>
9/13	vs. Chi	Interception	FG	3
9/13	vs. Chi	Interception	TD	7
10/14	at Hou	Interception	TD	7
10/21	at StL	Interception	FG	3
11/4	vs Ari	Intercention	FG	3

onent (	55)		
Opp.	Turnover	Result	<b>Points</b>
vs. SF	Interception	TD	7
vs. Chi	Interception	TD	7
vs. NO	Fumble	TD	7
vs. NO	Interception	FG	3
at Ind	Interception	TD	7
vs. Jax	Fumble	TD	7
vs. Ari	Interception	TD	7
at NYG	Interception	FG	3
at NYG	Fumble	TD	7
	Opp. vs. SF vs. Chi vs. NO vs. NO at Ind vs. Jax vs. Ari at NYG	vs. SF Interception vs. Chi Interception vs. NO Fumble vs. NO Interception at Ind Interception vs. Jax vs. Ari Interception at NYG Interception	Opp.         Turnover         Result           vs. SF         Interception         TD           vs. Chi         Interception         TD           vs. NO         Fumble         TD           vs. NO         Interception         FG           at Ind         Interception         TD           vs. Jax         Fumble         TD           vs. Ari         Interception         TD           at NYG         Interception         FG

### PLAYER PARTICIPATION

NFL   WEIK	
Barclay, Don	0 0 0 0 0 0 0 0 0 0 0 0 0 0 0 0 0 0 0
Benson, Cedric   RB	0 0 0 0 0 0 0 0 0 0 0 0 0 0 0 0 0
Bishop, Desmond   IR	
Bortel, Diondre   PS   PS   PS   PS   PS   PS   PS   P	0 0 0 0 0 0 0 0 0 0 0 0 0 0 0 0 0 0 0
Bostick, Brandon   PS	0 0 0 0 0 0 0 0 0 0 0 0 0 0 0 0 0 0 0
Boykin, Jarrett   INA	0 0 0 0 0 0 0 0 0 0 0 0 0 0 0 0 0 0 0
Bulaga, Bryan   RT   RT   RT   RT   RT   RT   RT   R	0 0 0 0 0 0 0 0 0 0 0 0 0 0 0 0 0 0 0
Burnett, Morgan   FS   FS   FS   FS   FS   FS   FS   F	0 0 0 0 0 0 0 0 0 0 0 0 0 0 0 0 0 0 0
Cheadle, Justin   Cheadle, J	0 0 0 0 0 0 0 0 0 0 0 0 0 0 0 0 0 0
Cobb, Randall         SUB         Cocrabtree, Tom         SUB         SUB <td>0 1 1 0 0 0 0 0 0 0 0 0 0 0 0 0 0 0 0 0</td>	0 1 1 0 0 0 0 0 0 0 0 0 0 0 0 0 0 0 0 0
Coleman, B.J.	0 1 1 0 0 0 0 0 0 0 0 0 0 0 0 0 0 0 0 0
Crabtree, Tom         SUB         2TE         INA         2TE         TE         SUB         SUB <t< td=""><td>0 0 0 2  0 0 0 0 0 0 0 0 0  0 0 0 2 0  8</td></t<>	0 0 0 2 0 0 0 0 0 0 0 0 0 0 0 0 2 0 8
Crosby, Mason         SUB         <	0 0 0 2 0 0 0 0 0 0 0 0 0 0 0 0 2 0 8
Daniels, Mike	0 2 0 0 0 0 0 0 0 0 0 0 0 0 2 0 8
Datko, Andrew	0 0 0 0 0 0 0 0 0 0 0 0 2 0 8
Dietrich-Smith, Evan   SUB	0 0 0 0 0 0  0 0 2 0 8 0 
Driver, Donald   SUB	0 0 0 0 0 0  0 0 2 0 8 0 
Finley, Jermichael	0 0 0 0  0 0 2 0  8 0
Francois, Robert   SUB   SUB	0 0 0 0 0 2 0 8 0
Gibbs, Joe	0 0 2 0 8 0
Goode, Brett   SUB   S	0 0 2 0  8 0 
Green, Alex   DNP   SUB   DNP   SUB   SUB   RB   RB   RB   SUB	2 0  8 0 
Guy, Lawrence         PS	8 0
Harrell, Graham	
Harris, DuJuan	
Hawk, A.J.         BLB	0 0
Hayward, Casey         SUB         SUB         SUB         SUB         SUB         SUB         SUB         SUB         RCB         RCB         RCB         RCB         SUB         SUB         SUB         11         4           House, Davon         INA         INA         INA         INA         INA         SUB         MLB         MLB         MLB         MLB         MLB         MLB	
Jennings, Greg         WR         INA         WR         SUB         INA         INA <t< td=""><td>0 0</td></t<>	0 0
Jennings, M.D.         SUB         MLB	0 6
Jones, Brad         SUB         SUB         SUB         SUB         SUB         SUB         MLB         MLB <th< td=""><td>0 8</td></th<>	0 8
Jones, James         3WR         WR         II         11         11         11         11         12         12         12         13         14         12         14         12         12         12         14	0 0
Jones, Johnny IR	0 0
	0 0
Kuhn, John SUB SUB SUB <b>FB</b> SUB SUB SUB INA INA SUB <b>FB</b> 9 2	
	0 2
Lang, T.J. LG LG LG LG LG LG LG LG RT RT 11 11	0 0
Lattimore, Jamari INA SUB INA SUB	0 2
Manning, Terrell SUB INA INA INA INA SUB SUB SUB INA INA 4 0	0 7
Masthay, Tim SUB	0 0
Matthews, Clay ROLB ROLB ROLB ROLB ROLB ROLB ROLB ROLB	0 2
McMillian, Jerron SUB	0 0
Merling, Phillip SUB SUB SUB INA 3 0	0 1
Miller, Jordan PS PS PS PS	
Moses, Dezman SUB SUB SUB SUB SUB SUB SUB SUB SUB ROLB ROLB 11 2	0 0
Neal, Mike SUS SUS SUS SUS SUB SUB SUB SUB SUB SUB	0 0
Nelson, Jordy WR WR SUB SUB WR WR INA WR WR WR 10 8	0 1
Newhouse, Marshall LT	0 0
Nixon, James PS PS PS PS PS PS PS PS	
Perry, Nick LOLB LOLB LOLB LOLB SUB LOLB INA INA INA IR IR 65	0 3
Pickett, Ryan LDE LDE LDE LDE LDE NT NT LDE LDE LDE LDE 11 11	0 0
Quarless, Andrew PUP PUP PUP PUP PUP PUP PUP PUP PUP PU	0 2
Raji, B.J. NT NT NT NT NT INA INA NT NT NT NT 9 9	0 2
Richardson, Sean INA INA INA INA INA INA SUB SUB SUB SUB 5 0	0 6
Rodgers, Aaron QB 11 11	0 0
Ross, Brandian INA PS 0 0 0	0 1
1000, 00101119	0 0
	0 0
Saturday, Jeff         C         D	0 0
Sherrod, Derek PUP PUP PUP PUP PUP PUP PUP PUP PUP PU	
Shields, Sam SUB RCB RCB RCB RCB INA INA INA INA INA 6 5	0 5
Sitton, Josh RG	0 0
Smith, D.J. MLB MLB MLB MLB MLB MLB IR IR IR IR IR 6 6	0 0
So'oto, Vic IR SUB INA 1 0	0 1
Starks, James INA INA INA INA INA SUB DNP SUB RB SUB RB 5 2	1 5
Taylor, Ryan SUB	0 0
Tyler, Marc PS	
Vanderlin, Drew PS	
Van Roten, Greg PS PS PS PS INA INA DNP DNP SUB SUB 2 0	2 2
Walden, Erik SUS SUB SUB SUB LOLB SUB LOLB LOLB LOLB LOLB LOLB LOLB LOLB 10 6	0 0
White, Johnny INA SUB SUB SUB SUB 4 0	0 1
Williams, D.J. SUB SUB INA 3TE INA SUB 2TE SUB SUB SUB 9 2	0 2
Williams, Tramon LCB	0 0
Wilson, C.J. RDE INA RDE RDE RDE RDE RDE SUB SUB RDE 10 7	0 1
Woodson, Charles         SS         SS         SS         SS         INA         INA         INA         7         7	Λ 4
Worthy, Jerel SUB RDE SUB SUB SUB LDE SUB SUB INA SUB SUB 10 2	0 4
Zombo, Frank PUP PUP PUP PUP PUP PUP PUP PUP PUP PU	0 4 0 1 0 1

STARTERS IN BOLD AT POSITION; DNP — Did not play; INA — Inactive; IR — Injured reserve/Designated for return; PUP — Physically unable to perform; PS — Practice squad; PSI — Practice squad/Injured; SUB — Substitute; SUS — Reserve/Suspended; 2TE — started as second tight end; 3S — started as third safety; 3TE — started as third tight end; 3WR — started as third wide receiver; 4WR — started as fourth wide receiver

### SEASON-HIGHS/W-L BREAKDOWN

### **INDIVIDUAL**

Longest Scoring Run — 2, J.Kuhn, Oct. 7 at Indianapolis Longest Non-Scoring Run — 41, A.Green, Oct. 7 at Indianapolis

Longest Scoring Pass — 72, A.Rodgers to T.Crabtree, Nov. 4 vs. Arizona Longest Non-Scoring Pass — 52, A.Rodgers to J.Nelson, Oct. 21 at St. Louis

Longest Kickoff Return — 46, R.Cobb, Oct. 14 at Houston Longest Punt Return — 75, R.Cobb, Sept. 9 vs. San Francisco Longest Interception Return — 72, M.Jennings, Nov. 18 at Detroit

Longest Punt — 65, T.Masthay, Oct. 28 vs. Jacksonville

Longest Field Goal — 54, M.Crosby, Sept. 13 vs. Chicago Most Field Goals Attempted — 4, M.Crosby, Oct. 21 at St. Louis Most Field Goals Made — 3, twice, most recently, M.Crosby, Oct. 21 at St. Louis

Most Touchdowns — 3, J.Nelson, Oct. 14 at Houston

Most Rushing Attempts — 25, J.Starks, Nov. 18 at Detroit Most Rushing Yards — 84, C.Benson, Sept. 30 vs. New Orleans

Most Passing Attempts — 44, A.Rodgers, Sept. 9 vs. San Francisco Most Passing Yards — 342, A.Rodgers, Oct. 21 at St. Louis Most Touchdown Passes — 6, A.Rodgers, Oct. 14 at Houston

Most Receptions - 9, three times, most recently R.Cobb, Nov. 18 at Detroit Most Receiving Yards — 122, J.Nelson, Oct. 21 at St. Louis

Most Total Yards from Scrimmage — 122, J.Nelson, Oct. 21 at St. Louis

Most Defensive Interceptions - 2, twice, most recently C.Hayward, Oct. 14 at Houston Most Tackles — 17, A.Hawk, Sept. 13 vs. Chicago Most Solo Tackles — 12. A.Hawk, Sept. 13 vs. Chicago Most Sacks — 3.5, C.Matthews, Sept. 13 vs. Chicago Most Passes Defensed — 5, T.Williams, Oct. 7 at Indianapolis

### <u>TEAM</u>

Offensive Most..

First Downs - 30, Sept. 30 vs. New Orleans Rushing Attempts — 39, Nov. 4 vs. Arizona Rushing Yards — 176, Nov. 4 vs. Arizona Pass Attempts — 44, Sept. 9 vs. San Francisco Completions - 31, Sept. 30 vs. New Orleans

TDs Thrown — 6, Oct. 14 at Houston
Ints. Thrown — 1, seven times, most recently Nov. 25 at N.Y. Giants

Net Passing Yards — 332, Oct. 21 at St. Louis

Offensive Plays — 70, twice, most recently Nov. 4 vs. Arizona

Total Offense — 427, Oct. 14 at Houston

Time of Possession - 33:39, Sept. 24 at Seattle

Turnovers — 2, three times, most recently Nov. 25 at N.Y. Giants

Fumbles — 2. Nov. 18 at Detroit

Fumbles Lost — 1, four times, most recently Nov. 25 at N.Y. Giants

Longest Scoring Drives

Plays — 16, twice, most recently Oct. 14 at Houston

Yards - 92, Sept. 30 vs. New Orleans

Time - 6:56, Oct. 21 at St. Louis

Shortest Scoring Drives

Plays — 1, Sept. 13 vs. Chicago Yards — -3, Oct. 21 at St. Louis Time - 0:05, Sept. 13 vs. Chicago

Defensive Fewest...

First Downs Allowed — 11, Sept. 13 vs. Chicago Rushing Att. Allowed — 18, Nov. 4 vs. Arizona Rushing Yards Allowed — 45, Sept. 30 vs. New Orleans Pass Att. Allowed — 21, Sept. 24 at Seattle Pass Comp. Allowed — 10, Sept. 24 at Seattle Net Passing Yards Allowed — 74, Sept. 13 vs. Chicago Total Plays Allowed — 51, Sept. 24 at Seattle Total Yards Allowed — 168, Sept. 13 vs. Chicago

Defensive Most...

Takeaways — 4, twice, most recently Nov. 18 at Detroit Interceptions — 4, Sept. 13 vs. Chicago Fumbles Forced — 2, Oct. 28 vs. Jacksonville Fumbles Recovered — 2, Nov. 18 at Detroit Passes Defensed — 15, Oct. 7 at Indianapolis Sacks — 7, Sept. 13 vs. Chicago

2012	2 regular se	ason	2011	regular se	ason	2010 ו	egular sea	ison	1992-pr	esent	
<u>Home</u>	Road	Overall :	<u>Home</u>	Road	<b>Overall</b>	: Home	Road	<u>Overall</u>	: Home	Road	<u>Overall</u>
Overall	3-3	7-4	8-0	7-1	15-1	7-1	3-5	10-6	126-39	86-82	210-121
On Grass4-1	1-0	5-1	8-0	3-1	11-1	7-1	1-2	8-3	126-39	47-32	173-71
On Artificial Surfaces	2-3	2-3	0-0	4-0	4-0	0-0	2-3	2-3	0-0	37-50	37-50
In Open-Air Stadiums	0-2	4-3	8-0	3-1	10-1	7-1	2-3	9-4	126-39	51-51	178-90
In Indoor Stadiums0-0	3-1	3-1	0-0	3-0	3-0	0-0	1-2	1-2	0-0	32-30	32-30
vs. Division Opponents	1-0	2-0	3-0	3-0	6-0	3-0	1-2	4-2	57-13	38-33	96-46
vs. NFC	2-2	5-3	6-0	6-0	12-0	6-0	2-4	8-4	98-26	64-60	162-86
vs. AFC	1-1	2-1	2-0	1-1	3-1	1-1	1-1	2-2	28-13	20-22	48-35
When scoring first	1-1	4-1	6-0	2-0	8-0	5-1	2-4	7-5	86-15	52-33	138-48
When Opponent scored first1-1	2-2	3-3	2-0	5-1	7-1	2-0	1-1	3-1	39-24	32-49	71-73
In overtime	0-0	0-0	0-0	0-0	0-0	0-1	0-1	0-2	5-3	1-5	6-8
When leading after first quarter	2-1	4-1	8-0	2-0	10-0	3-1	1-2	4-3	72-11	46-21	118-32
When leading at halftime	2-1	6-1	8-0	4-0	12-0	5-0	3-3	8-3	99-8	66-25	165-33
When leading after third quarter3-0	2-1	5-1	8-0	7-0	15-0	6-0	3-4	9-4	104-5	77-21	181-26
When trailing after first quarter0-1	1-1	1-2	0-0	3-1	3-1	: 1-0	2-0	3-0	24-21	15-38	39-59
When trailing at halftime0-1	1-2	1-3	0-0	3-1	3-1	2-0	0-1	2-1	: 18-26	15-51	33-77
When trailing after third quarter	1-2	2-3	0-0	0-1	0-1	0-1	0-1	0-2	: 14-31	4-61	18-92
When tied at halftime	0-0	0-0	0-0	0-0	0-0	0-1	0-1	0-2	9-5	3-6	12-11
On Thursday	0-0	1-0	1-0	1-0	2-0	0-0	0-0	0-0	3-0	4-5	7-5
On Friday	0-0	0-0 :	0-0	0-0	0-0	: 0-0	0-0	0-0	: 0-0	1-0	1-0
On Saturday	0-0	0-0	0-0	0-0	0-0	: 0-0	0-0	0-0	: 1-0	2-0	3-0
On Sunday/Early Games	2-1	4-1	3-0	1-1	4-1	3-1	2-3	5-4	83-23	38-42	121-65
On Sunday/Late Afternoon Games	0-0	1-1	2-0	4-0	6-0	2-0	1-0	3-0	20-10	18-17	38-26
On Sunday/Night Games0-0	1-1	1-1	1-0	1-0	2-0	2-0	0-1	2-1	10-2	9-3	19-5
On Monday	0-1	0-1	1-0	0-0	0-0	0-0	0-1	0-1	10-5	11-15	21-20
When Packers had 100-yard rusher	0-0	0-0	0-0	0-0	0-0	: 0-0	0-1	0-1	33-8	25-8	58-16
When Packers had 100-yard receiver	2-0	2-0	5-0	4-0	9-0	5-1	1-2	6-3	: 56-14	34-28	90-42
When Packers had 300-yard passer	2-0	3-1	4-0	5-0	9-0	1-1	1-2	2-3	28-12	27-15	55-27
When Opponent had 100-yard rusher	0-0	0-1	3-0	1-0	4-0	1-0	1-1	2-1	121-17	16-23	37-40
When Opponent had 100-yard receiver2-0	1-1	3-1	4-0	4-0	8-0	2-1	0-1	2-2	38-13	24-29	62-42
When Opponent had 300-yard passer3-0	0-1	3-1	4-0	4-0	8-0	2-0	0-1	2-1	19-7	13-15	32-22
						•			•		

### TRANSACTIONS BY DATE

3/23 Signed DT Daniel Muir and C Jeff Re-signed CB Jarrett Bush 3/26 3/30 Signed DE Anthony Hargrove Released T Chad Clifton; Re-signed 4/23 LB Erik Walden 4/26 Released S Nick Collins Signed RB Du'ane Bennett, C/G Tommie Draheim, TE Cameron Ford, T Mike McCabe, WR Dale Moss and CB Dion Turner Signed LB Dezman Moses and WR Marcus Rivers Signed G/T Don Barclay, G Jaymes 8/24 Brooks, TE Eric Lair and RB Marc Tyler Signed FB Nic Cooper and S Sean 5/8 Richardson 8/27 Signed QB B.J. Coleman and S Jerron McMillian Signed DT Mike Daniels, T Andrew 5/11 Datko, CB Casey Hayward, LB Terrell Manning and DE Jerel Worthy Signed T Shea Allard, WR Jarrett 5/14 Boykin, G Grant Cook, WR Curenski Gilleylen, CB Otis Merrill and LB Nick Perry; Waived T Chris Campbell

Signed DE Phillip Merling; Waived TE

Claimed S Micah Pellerin off waivers

Signed G Greg Van Roten; Waived

G Grant Cook; Released S Charlie

from Indianapolis Colts; Waived WR

Cameron Ford and QB Nick Hill

Signed TE Brandon Bostick

Signed TE DeMarco Cosby

Marcus Rivers

Peprah

5/23

5/30

6/25

7/30

- 8/3 Signed P Tim Masthay to contract 8/8 Signed G/T Reggie Wells; Claimed
  - WR Andrew Brewer off waivers from Philadelphia Eagles; Placed G Jaymes Brooks (hamstring) on reserve/physically unable to perform list; Placed T Mike McCabe (hip) on injured reserve
- Signed RB Cedric Benson: Placed TE 8/12 Eric Lair (knee) on injured reserve 8/14 Signed G T.J. Lang to contract exten-

sion

- Waived WR Andrew Brewer, S Micah Pellerin, T Herb Taylor and CB Dion Turner; Released DE Anthony Hargrove
- Waived FB Jon Hoese and DE Jarius Wynn; Placed TE Andrew Quarless (knee) and LB Frank Zombo (hamstring) on physically unable to perform; Placed RB Du'ane Bennett (knee), LB Desmond Bishop (hamstring), TE DeMarco Cosby (hamstring), G Ray Dominguez (ankle), DE Johnny Jones (knee) and WR Shaky Smithson (ankle) on injured reserve
- 8/31 Waived T Shea Allard, WR Diondre Borel, TE Brandon Bostick, QB B.J. Coleman, FB Nic Cooper, T Andrew Datko, C/G Tommie Draheim, C/G Sampson Genus, WR Curenski Gilleylen, WR Tori Gurley, DE Lawrence Guy, S Anthony Levine, CB Otis Merrill, WR Dale Moss, RB Marc Tyler and G Greg Van

- Roten; Released DT Daniel Muir and G/T Reggie Wells; Placed T Derek Sherrod (leg) on physically unable to perform; Placed LB Vic So'oto (ankle) on injured reserve
- Signed WR Diondre Borel, TE Brandon Bostick, QB B.J. Coleman, T Andrew Datko, DE Lawrence Guy, G Chris Scott, RB Marc Tyler and G Greg Van Roten to practice squad
- 9/10 Activated LB Erik Walden from reserve/suspended list; Waived CB Brandian Ross
- Signed CB Brandian Ross to practice squad; Released RB Marc Tyler from practice squad
- 9/19 CB Brandian Ross signed by Oakland Raiders from practice squad
- Signed CB James Nixon to practice squad Activated DE Mike Neal from exempt 10/6
- status; Released DE Phillip Merling 10/10 Placed RB Cedric Benson on injured reserve (foot) - designated for return Signed G Greg Van Roten to active rostei
- Claimed RB Johnny White off waiv-10/15 ers from Buffalo Bills; Placed RB Brandon Saine on injured reserve (knee)
- Placed LB D.J. Smith on injured reserve (knee); Signed WR Jeremy Ross and DE Drew Vanderlin to practice squad
- Signed DT Jordan Miller to practice squad; Released G Chris Scott and DE Drew Vanderlin from practice squad

- 10/24 Placed WR Diondre Borel on the practice squad/injured list; Signed G Justin Cheadle and RB DuJuan Harris to practice squad
- Activated LB Frank Zombo from reserve/physically unable to perform list
- Activated TE Andrew Quarless from reserve/physically unable to perform list: Placed LB Nick Perry on injured reserve (wrist)
- 11/12 Placed T Bryan Bulaga on injured reserve (hip); Signed LB Vic So'oto
- Signed G Joe Gibbs to practice squad; Released G Justin Cheadle from practice squad

### TRANSACTIONS BY PLAYER

Allard. She	a - T
5/14/12	Signed
8/31/12	
Barclay, Do	
5/7/12	Signed
Bennett, Du	ı'ane - RB
5/3/12	Signed
8/27/12	Placed on injured reserve (knee)
Benson, Ce	dric - RB
8/12/12	Signed
10/10/12	Placed on injured reserve (foot);
	designated for return
Bishop, De	
8/27/12	Placed on injured reserve
	(hamstring)
Borel, Dion	
8/31/12	Waived
9/2/12	Signed to practice squad
10/24/12 Bostick, Bra	Placed on practice squad/injured list
5/30/12 8/31/12	Waived
9/2/12	
Boykin, Jar	Signed to practice squad
5/14/12	Signed
Brewer, An	
8/8/12	Claimed off waivers from
0/0/12	Philadelphia Eagles
8/24/12	Waived
Brooks, Jay	
5/7/12	Signed
8/8/12	Placed on reserve/physically
	unable to perform (hamstring)
Bulaga, Bry	van - T
11/12/12	Placed on injured reserve (hip)
Bush, Jarre	
	Re-signed
Campbell,	
5/14/12	Waived
Cheadle, Ju	ıstin - G
10/24/12	Signed to practice squad
11/19/12	Released from practice squad
Clifton, Cha	
4/23/12	Released
Coleman, E	
5/10/12 8/31/12	Signed Waived
9/2/12	Signed to practice squad
Collins, Nic	
4/26/12	Palassad

4/26/12 Released Cook, Grant - G

Signed Waived

5/14/12 6/25/12

**Cooper, Nic - FB** 5/8/12 Sign 8/31/12 Waiv Signed Waived Cosby, DeMarco - TE 7/30/12 Signed 8/27/12 Placed or Signed
Placed on injured reserve (hamstring) Daniels, Mike - DE 5/11/12 Signed Datko, Andrew - T 5/11/12 8/31/12 Signed Waived 9/2/12 Signed to practice squad Dominguez, Ray - G 8/27/12 Placed on injured reserve (ankle)

Draheim, Tommie - C/G
5/3/12 Signed
8/31/12 Waived Ford, Cameron - TE 5/3/12 5/23/12 Signed Waived Genus, Sampson - C/G 8/31/12 Waived Gibbs, Joe - G 11/19/12 Signed to practice squad Gilleylen, Curenski - WR 5/14/12 Signed Signed Waived 8/31/12 Gurley, Tori - WR 8/31/12 Waived Guy, Lawrence - DE 8/31/12 Waived 9/2/12 Signed to practice squad Hargrove, Anthony - DE 3/30/12 Signed 8/24/12 Released Harris, DuJuan - RB 10/24/12 Signed to practice squad Hayward, Casey - CB 5/11/12 S Hill, Nick - QB Signed 5/23/12 Waived Hoses, Jon - FB 8/27/12 Waived Jones, Johnny - DE 8/27/12 Placed on injured reserve (knee) Lair. Eric - TE Signed Placed on injured reserve (knee) 8/12/12 Lang, T.J. - G 8/14/12 S o/ 14/12 Signed c Levine, Anthony - S 8/31/12 Waived Manning, Terrell - LB 5/11/12 Signed Signed contract extension

Masthay, Tim - P 8/3/12 Sign Signed contract extension 8/3/12 Signed contract extension

McCabe, Mike - T
5/3/12 Signed
8/8/12 Placed on injured reserve (hip)

McMillian, Jerron - S

E-0.0145 Signed 5/10/12 Signed Merling, Phillip - DE 5/23/12 Signed 10/6/12 Released Signed Released Merrill, Otis - CB 5/14/12 Signed 8/31/12 Waived Miller, Jordan - DT 10/23/12 Signed Moses, Dezman - LB Signed Moss, Dale - WR 5/3/12 8/31/12 Signed Waived Muir. Daniel - DT Signed Released 3/23/12 8/31/12 Neal, Mike - DE
10/6/12 Activated from exempt status Nixon, James - CB
9/20/12 Signed to practice squad Claimed off waivers from 6/1/12 Indianapolis Colts 8/24/12 Waived Peprah, Charlie - S 6/25/12 Release Released Perry, Nick - LB 5/14/12 Sig Signed Placed on injured reserve (wrist) 11/7/12 Quarless, Andrew - TE 8/27/12 Placed on reserve/physically unable to perform (knee)
Activated from reserve/physically 11/7/12 unable to perform Richardson, Sean - S 5/8/12 Signed Rivers, Marcus - WR 5/4/12 Signed 6/1/12 Waived 5/4/12 Signed 6/1/12 Waived Ross, Brandian - CB Waived Signed to practice squad 9/10/12 9/11/12 9/19/12 Signed by Oakland Raiders
Ross, Jeremy - WR
10/17/12 Signed to practice squad
Saine, Brandon - RB Placed on injured reserve (knee)

Saturday, Jeff - C 3/23/12 Sign 9/2/12 Signed to practice squad 10/23/12 Released from practice squad Sherrod, Derek - T Scott. Chris - G 8/31/12 10/17/12 8/31/12 11/12/12 5/3/12 8/24/12 8/31/12 9/2/12 9/11/12 10/17/12 10/23/12 6/25/12 8/31/12 9/2/12 10/13/12 11/3/12

Placed on reserve/physically unable to perform (leg) Smith, D.J. - LB Placed on injured reserve (knee) Smithson, Shaky - WR 8/27/12 Placed on injured reserve (ankle) So'oto, Vic - LB Placed on injured reserve (ankle) 11/12/12 Signed **Taylor, Herb - T** 8/24/12 Waived Turner, Dion - CB Signed Waived Tyler, Marc - RB 5/7/12 Sign Signed Waived Signed to practice squad Released from practice squad Vanderlin, Drew - DE Signed to practice squad Released from practice squad Van Roten, Greg - G Signed Waived Signed to practice squad Signed to active roster Walden, Erik - LB

4/23/12 Re-signed
9/10/12 Activated from reserve/suspended list 9/10/12 Activated from reserve/suspended list
Wells, Reggie - G/T
8/8/12 Signed
8/31/12 Waived
White, Johnny - RB
10/15/12 Claimed off waivers from Buffalo Bills
Worthy, Jerel - DE
5/11/12 Signed
Wynn, Jarius - DE
8/27/12 Waived
7omho, Frank - I B Zombo, Frank - LB 8/27/12 Placed on reserve/physically

unable to perform (hamstring) Activated from reserve/physically

unable to perform

Signed

### THE LAST TIME

Regular-Season Games Only

**RUSHING** 

200 Yards Rushing, Individual

BY PACKERS — Ahman Green, Dec. 28, 2003, vs. Denver (218 yards) BY OPPONENT — Shaun Alexander, Nov. 27, 2006, at Seattle (201 yards)

100 Yards Rushing, Individual
BY PACKERS — Brandon Jackson, Oct. 10, 2010, at Washington (115 yards)
BY OPPONENT — Frank Gore, Sept. 9, 2012, vs. San Francisco (112 yards)

100 Yards Rushing, Individual, One Half
BY PACKERS — Ryan Grant, Oct. 25, 2009, at Cleveland (100 yards in second half)

BY OPPONENT — Adrian Peterson, Oct. 23, 2011, at Minnesota (106 yards in second half)

100 Yards Rushing and Receiving, Individual
BY PACKERS — Never
BY OPPONENT — Darrin Nelson, Nov. 13, 1983, at Minnesota (119 yards rushing, 137 receiving)

Two 100-Yard Rushers
BY PACKERS — Ryan Grant (106 yards) and DeShawn Wynn (106), Dec. 28, 2008, vs. Detroit

BY OPPONENT - Tony Dorsett (149 yards) and Robert Newhouse (101), Nov. 12, 1978, vs. Dallas at Milw.

Two 100-Yard Rushers and Two 100-Yard Receivers
BY PACKERS — Ryan Grant (106 yards) and DeShawn Wynn (106), Dec. 28, 2008, vs. Detroit, Donald Driver (111 yards) and Greg Jennings (101 yards), Dec. 28, 2008, vs. Detroit\* BY OPPONENT — Never

\*First time in NFL history

Four Touchdowns Rushing, Individual
BY PACKERS — Dorsey Levens, Jan. 2, 2000, vs. Arizona (8, 1, 5, 1 yards)
BY OPPONENT — DeAngelo Williams, Nov. 30, 2008, vs. Carolina (1, 1, 1, 1 yards)

Three Touchdowns Rushing, Individual
BY PACKERS — Ahman Green, Oct. 20, 2002, vs. Washington (24, 2, 8 yards)
BY OPPONENT — DeAngelo Williams, Nov. 30, 2008, vs. Carolina (1, 1, 1, 1 vards)

Two Touchdowns Rushing, Individual
BY PACKERS — Ryan Grant, Dec. 11, 2011, vs. Oakland (47, 6 yards)
BY OPPONENT — Arian Foster, Oct. 14, 2012, at Houston (1, 1 yards)

**PASSING** 

400 Yards Passing, Individual
BY PACKERS — Matt Flynn, Jan. 1, 2012, vs. Detroit (480 yards)
BY OPPONENT — Drew Brees, Sept. 30, 2012, vs. New Orleans (446 yards)

300 Yards Passing, Individual

BY PACKERS — Aaron Rodgers, Oct. 21, 2012, at St. Louis (342 yards) BY OPPONENT — John Skelton, Nov. 4, 2012, vs. Arizona (306 yards)

Six Touchdown Passes, Individual BY PACKERS — Aaron Rodgers, Oct. 14, 2012, at Houston (41, 6, 21, 1, 48, 18

BY OPPONENT — Tommy Kramer, Sept. 28, 1986, at Minnesota (23, 13, 36, 2, 17, 7 yards)

Five Touchdown Passes, Individual
BY PACKERS — Aaron Rodgers, Oct. 14, 2012, at Houston (41, 6, 21, 1, 48, 18 yards)

BY OPPONENT — Matthew Stafford, Jan. 1, 2012, vs. Detroit (8, 13, 2, 5, 12 yards)

Four Touchdown Passes, Individual
BY PACKERS — Aaron Rodgers, Nov. 4, 2012, vs. Arizona (13, 21, 28, 72 yards)
BY OPPONENT — Matthew Stafford, Jan. 1, 2012, vs. Detroit (8, 13, 2, 5, 12 yards)

Three Touchdown Passes, Individual
BY PACKERS — Aaron Rodgers, Nov. 4, 2012, vs. Arizona (13, 21, 28, 72 yards)
BY OPPONENT — Eli Manning, Nov. 25, 2012, at N.Y. Giants (16, 9, 13 yards)

Six Interceptions Thrown, Individual
BY PACKERS — Tom O'Malley, Sept. 17, 1950, vs. Detroit
BY OPPONENT — Don Horn, Sept. 26, 1971, vs. Denver at Milw.

Five Interceptions Thrown, Individual
BY PACKERS — Brett Favre, Oct. 30, 2005, at Cincinnati
BY OPPONENT — Rich Gannon, Oct. 28, 1990, vs. Minnesota at Milw.

Four Interceptions Thrown, Individual
BY PACKERS — Brett Favre, Dec. 25, 2005, vs. Chicago
BY OPPONENT — Jay Cutler, Sept. 13, 2012, vs. Chicago

**RFCFIVING** 

10 or More Receptions, Individual
BY PACKERS — Donald Driver, Nov. 22, 2007, at Detroit (10 receptions)
BY OPPONENT — Reggie Wayne, Oct. 7, 2012, at Indianapolis (13 receptions)

**200 Yards Receiving, Individual**BY PACKERS — Javon Walker, Sept. 26, 2004, at Indianapolis (200 yards)
BY OPPONENT — Reggie Wayne, Oct. 7, 2012, at Indianapolis (212 yards)

100 Yards Receiving, Individual
BY PACKERS — Jordy Nelson, Oct. 21, 2012, at St. Louis (122 yards)
BY OPPONENT — Calvin Johnson, Nov. 18, 2012, at Detroit (143 yards)

100 Yards Receiving, One Half, Individual BY PACKERS — James Jones, Oct. 9, 2011, at Atlanta (132 yards in second half)

BY OPPONENT — Reggie Wayne, Oct. 7, 2012, at Indianapolis (108 yards in second half)

Two 100-Yard Receivers
BY PACKERS — Jordy Nelson (121 yards) and Randall Cobb (102 yards), Oct. 14, 2012, at Houston

BY OPPONENT — Calvin Johnson (244 yards) and Brandon Pettigrew (116), Jan. 1. 2012. vs. Detroit

Four Touchdown Receptions, Individual
BY PACKERS — Sterling Sharpe, Nov. 24, 1994, at Dallas (1, 36, 30, 5 yards)
BY OPPONENT — Never

<u>Three Touchdown Receptions, Individual</u>
BY PACKERS — Jordy Nelson, Oct. 14. 2012, at Houston (41, 21, 1 yards)
BY OPPONENT — Vincent Jackson, Nov. 6, 2011, at San Diego (23, 5, 29 yards)

Two Touchdown Receptions, Individual

BY PACKERS — Randall Cobb, Nov. 4, 2012, vs. Arizona (13, 21 yards) BY OPPONENT — Golden Tate, Sept. 24, 2012, at Seattle (41, 24 yards)

INTERCEPTIONS

Four Interceptions, Individual
BY PACKERS — Willie Buchanon, Sept. 24, 1978, at San Diego
BY OPPONENT — Never

Three Interceptions, Individual

BY PACKERS — Tom Flynn, Oct. 28, 1984, vs. Detroit BY OPPONENT — Vencie Glenn, Dec. 27, 1992, at Minnesota

Two Interceptions, Individual
BY PACKERS — Casey Hayward, Oct. 14, 2012, at Houston
BY OPPONENT — Jason David, Nov. 24, 2008, at New Orleans

Interception Returned for Touchdown
BY PACKERS — M.D. Jennings, Nov. 18, 2012, at Detroit (72 yards)
BY OPPONENT — Kyle Arrington, Dec. 19, 2010, at New England (36 yards)

**TOUCHDOWNS** 

Five Touchdowns, Individual
BY PACKERS — Paul Hornung, Dec. 12, 1965, at Baltimore (2-, 9-, 3-yard runs; 50-, 65-yard receptions) BY OPPONENT — Never

<u>Four Touchdowns, Individual</u> BY PACKERS — Dorsey Levens, Jan. 2, 2000, vs. Arizona (8-, 1-, 5-, 1-yard

BY OPPONENT — DeAngelo Williams, Nov. 30, 2008, vs. Carolina (1-, 1-, 1-, 1-yard runs)

Three Touchdowns, Individual

BY PACKERS — Jordy Nelson, Oct. 14, 2012, at Houston (41-, 21-, 1-yard receptions)

BY OPPONENT Vincent Jackson, Nov. 6, 2011, at San Diego (23-, 5-, 29-yard) receptions)

### THE LAST TIME

### FIELD GOALS/PATs

Five Field Goals Made, Individual

BY PACKERS — Ryan Longwell, Sept. 24, 2000, at Arizona (38, 47, 48, 37, 22 yards)

BY OPPONENT — Jason Hanson, Nov. 27, 2003, at Detroit (42, 28, 49, 46, 32 yards)

Four Field Goals Made, Individual
BY PACKERS — Mason Crosby, Dec. 11, 2011, vs. Oakland (34, 38, 49, 33 yards)
BY OPPONENT — Ryan Succop, Dec. 18, 2011, at Kansas City (19, 32, 46, 20 yards)

60-Yard Field Goal

BY PACKERS — Never

BY OPPONENT — David Akers, Sept. 9, 2012, vs. San Francisco (63 yards)

50-Yard Field Goal
BY PACKERS — Mason Crosby, Sept. 13, 2012, vs. Chicago (54 yards)
BY OPPONENT — Greg Zuerlein, Oct. 21, 2012, at St. Louis (50 yards)

BY PACKERS — Johnny Jolly, Sept. 27, 2009, at St. Louis (48-yard Josh Brown attempt)

BY OPPONENT — Jay Ratliff, Nov. 7, 2010, vs. Dallas (54-yard Mason Crosby attempt)

<u>Two-Point Conversion</u> BY PACKERS — Jordy Nelson, Sept. 9, 2012, vs. San Francisco (pass from Aaron Rodgers)

BY OPPONENT — Donald Brown, Oct. 7, 2012, at Indianapolis (rush)

Point After Touchdown Missed BY PACKERS — Mason Crosby, Dec. 11, 2011, vs. Oakland (blocked, fifth attempt)

BY OPPONENT — John Kasay, Oct. 3, 2005, at Carolina (blocked, second attempt)

**Blocked Point After Touchdown** 

BY PACKERS — Cullen Jenkins, Oct. 3, 2005, at Carolina (John Kasay, second

BY OPPONENT — Desmond Bryant, Dec. 11, 2011, vs. Oakland (Mason Crosby, fifth attempt)

### **PUNTING**

70-Yard Punt
BY PACKERS — Tim Masthay, Dec. 18, 2011, at Kansas City (71 yards)
BY OPPONENT — Jon Ryan, Sept. 24, 2012, at Seattle (73 yards)

60-Yard Punt BY PACKERS — Tim Masthay, Oct. 28, 2012, vs. Jacksonville (65 yards) BY OPPONENT — Dave Zastudil, Nov. 4, 2012, vs. Arizona (65 yards)

**Blocked Punt** 

BY PACKERS — Davon House, Oct. 28, 2012, vs. Jacksonville (Bryan Anger, punter)

BY OPPONENT — Bryan Braman, Oct. 14, 2012, at Houston (Tim Masthay, punter)

10 Punts, Individual
BY PACKERS — Jon Ryan, Nov. 19, 2006, vs. New England (10 punts; 459 yards)
BY OPPONENT — Chris Kluwe, Dec. 21, 2006, vs. Minnesota (10 punts; 434 vards)

No Punts
BY PACKERS — Dec. 17, 1989, at Chicago BY OPPONENT — Nov. 22, 1981, at Tampa Bay

### **OTHER SPECIAL TEAMS**

Kickoff Returned for Touchdown
BY PACKERS — Randall Cobb, Sept. 8, 2011, vs. New Orleans (108 yards)
BY OPPONENT — Jerry Azumah, Dec. 7, 2003, vs. Chicago (88 yards)

Punt Returned for Touchdown
BY PACKERS — Randall Cobb, Sept. 9, 2012, vs. San Francisco (75 yards)
BY OPPONENT — Darren Sproles, Sept. 8, 2011, vs. New Orleans (72 yards)

Blocked (Opponent) Field Goal Returned for Touchdown

BY PACKERS — Willie Buchanon, Dec. 17, 1972, at New Orleans (57 yards) BY OPPONENT — Shawn Springs, Nov. 1, 1999, vs. Seattle (61 yards)

BIOCKED Punt Returned for Touchdown
BY PACKERS — Dezman Moses, Oct. 28, 2012, vs. Jacksonville (0 yards; Bryan Anger, punter)
BY OPPONENT — DeVier Posey, Oct. 14, 2012, at Houston (0 yards; Tim

Masthay, punter)

Recovered Own Onside Kick Attempt

BY PACKERS — Jamari Lattimore, Oct. 21, 2012, at St. Louis (Mason Crosby,

BY OPPONENT — Darrell Stuckey, Nov. 6, 2011, at San Diego (Nick Novak, kicker)

### OTHER DEFENSE

Shutout Posted
BY PACKERS — Oct. 31, 2010, at N.Y. Jets (9-0)
BY OPPONENT — Nov. 19, 2006, vs. New England (35-0)

Fumble Returned for Touchdown
BY PACKERS — Erik Walden, Dec. 11, 2011, vs. Oakland (5 yards)
BY OPPONENT — Jermaine Phillips, Sept. 28, 2008, at Tampa Bay (38 yards)

Safety Scored BY PACKERS — - Team, Jan. 3, 2010, at Arizona (Reggie Wells penalized for holding in the end zone)

BY OPPONENT — Rolando McClain, Dec. 11, 2011, vs. Oakland (Matt Flynn tackled)

<u>Five Sacks, Individual</u>
BY PACKERS — Vonnie Holliday, Dec. 22, 2002, vs. Buffalo
BY OPPONENT — Antwan Odom, Sept. 20, 2009, vs. Cincinnati

Four Sacks, Individual
BY PACKERS — Kabeer Gbaja-Biamila, Jan. 2, 2005, at Chicago
BY OPPONENT — Chris Clemons, Sept. 24, 2012, at Seattle

Three Sacks, Individual

BY PACKERS — Clay Matthews, Sept. 13, 2012, vs. Chicago (3.5 sacks) BY OPPONENT — Chris Clemons, Sept. 24, 2012, at Seattle (4.0 sacks)

### **MISCELLANEOUS**

No Penalties
BY PACKERS — Dec. 25, 2011, vs. Chicago BY OPPONENT — Dec. 14, 1997, at Carolina

**Game Without Touchdown** 

BY PACKERS — Dec. 12, 2010, at Detroit BY OPPONENT — Oct. 16, 2011, vs. St. Louis

50 Points, Game

BY PACKERS — 52, Oct. 9, 2005, vs. New Orleans BY OPPONENT — 51, Nov. 24, 2008, at New Orleans

40 Points, Game
BY PACKERS — 42, Oct. 14, 2012, at Houston
BY OPPONENT — 41, Jan. 1, 2012, vs. Detroit

**500 Yards Total Offense**BY PACKERS — 550, Jan. 1, 2012, vs. Detroit
BY OPPONENT — 575, Jan. 1, 2012, vs. Detroit

Green Bay 17, Denver 17, Sept. 20, 1987, at Milwaukee

GAIME

GREEN BAY, Wis. — With the arrival of Randy Moss and a few other additions in the offseason, quarterback Alex Smith knew the San Francisco 49ers were serious about beefing up their passing game.

And while the 49ers aren't going to stray completely from the defense and running game-based formula that got them to the NFC Championship game last season, Smith hoped he gave future opponents a few things to think about with his play in Sunday's 30-22 victory over the Green Bay Packers at Lambeau Field.

Smith was 20 of 26 for 211 yards with two touchdowns and no interceptions, spreading the ball around to six different receivers — including

Moss and fellow offseason addition Mario Manningham.

Smith got Moss involved early on, finding him wide open in the end zone for a 14-yard touchdown in the second quarter.

Facing a Packers team that lost only once in the 2011 regular season was a tough opening road test, the 49ers were more than ready.

Things went so well for San Francisco that when David Akers tried a 63-yard field goal at the end of the first half, it bounced off the crossbar and then kept going through the uprights to tie an NFL record.

Still, the most impressive part of Sunday's effort was on defense, where the 49ers smothered quarterback Aaron Rodgers and the Packers offense for three quarters, then made one last stand to stop a late rally to seal the win.

times quarters, trien made one has saint to stup a fate faily to seat the Will.

The 49ers took a 16-point lead into the fourth quarter, then twice let Rodgers and the Packers cut the lead to 8. But the defense held firm on a

potential game-tying drive in the final minutes. It was a harsh pality check for the Packers, who came into their onener with hones that a rebuilt defense and improved running name could be

It was a harsh reality check for the Packers, who came into their opener with hopes that a rebuilt defense and improved running game could help get them back to the Super Bowl after coming up short in the playoffs last season.
Rodgers finished 30 of 44 for 303 yards with two touchdowns and an interception, but the Packers couldn't really move the ball before the fourth

Rodgers also finished the game as the Packers' leading rusher, with new addition Cedric Benson gaining just 18 yards on nine carries.

OFFICIALS — Referee: David White (128); Umpire: Mike Hannon (44); Head Linesman: Ed Schmid (91); Line Judge: Greg Nowak (137); Side Judge: Barry Wilson (130); Field Judge: Rusty Spindel (105); Back Judge: Peter Shafer (94); Replay Official: Carl Madsen

## STARTING LINEUPS

Green Bay Packers		85 G.Jennings LDE 79 R.Pickett	F	RDE	LOLB	BLB	MLB	ROLB	LCB	RCB	SS	S.
						RG						
	efense	91 R.McDonald	34 J.Smith	55 A.Brooks	53 N.Bowman	52 P.Willis	39 Ald.Smith	22 C.Rogers	25 T.Brown	31 D.Whitner	38 D.Goldson	29 C.Culliver
co 49ers	۵	LDT	RDT	OLB 5	EB	EB	OLB 9	TCB	RCB	SS	S	3CB
San Francisco 49ers	Offense	15 M.Crabtree	74 J.Staley	77 M.lupati	59 J.Goodwin	75 A.Boone	76 A.Davis	85 V.Davis	10 K.Williams	11 A.Smith	21 F.Gore	49 B Miller
						RG						

GREEN BAY SUBSTITUTIONS— K 2 M.Crosby, P 8 T.Masthay, WR 18 R.Cobb, S 22 J.McMillian, CB 29 C.Hayward, FB 30 J.Kuhn, RB 33 B.Saine, CB 37 S.Shields, S 43 M.Jennings, LB 49 R.Francois, LB 54 D.Moses, LB 55 T.Manning, LB 59 B.Jones, LS 61 B.Goode, C/G 62 E.Dierich-Smith, G/T 67 D.Bardagy, WR 80 D.Drver, TE 82 R.Taylor, TE 83 T.Crabtree, TE 84 D.Williams, DE 94 P.Merling, DE 99 J.Worthy, <u>DID NOT PLAY</u>— QB 6 G.Harrell, RB 20 A.Green. <u>INACTIVES</u>— WR 11 J.Boykin, S 28 S.Richardson, CB 31 D.House, CB 39 B. Ross, RB 44 J.Slarks, LB 57 J.Lattimore, DE 76 M.Daniels.

						Ħ	רם	OAL	S (m	FIELD GOALS (made ( ) & missed)	(pes									
D. Akers	•	(40) (43) (63)	3) (63	3)																
VISITOR: HOME:	San Francisco 49ers Green Bay Packers	isco 49 Packe	ers irs							<b>-</b>  ∞0	<u>13</u> 12 ∠			<b>ო</b> ⊩0	-	<b>4</b>	O	<b>6</b> 000	<b>Total</b> 30 22	
Team 49ers 49ers 49ers Packers Packers 49ers 49ers Packers Packers Packers Packers Packers M. Burnett J. Bush	Ott Time 453 2 14110 2 6440 3 816 4 8841 4 8841 7 7 7 7 7 7 7 7 7 7 7 7 7 7 7 7 7 7 7	TFL 1	/ Description of the control of the	Play Description (Extra Point) (Drive In R. Mars 4) 49. [Field Scal [98.418]  R. Moss 14 yd. pass from A.Smith (D.Akers 6) 40. [Field Scal [98.418]  J. Finley 1 yd. pass from A. Rodgers (M.Crosby O. Akers 49 yd. Field Scal (10-55.348)  D. Akers 49 yd. pass from A. Smith (D.Akers kick N. Davis 4yd. pass from A. Smith (D.Akers kick R. Cobb 75 yd. burt return (A. Rodgers-J. Masons 10 yd. pass from A. Rodgers-J. Masons 10 yd. pass from A. Rodgers (M. Cros) P. J. Chence 10 yd. pass from A. Rodgers (M. Cros) P. J. Chence 10 yd. pass from A. Rodgers (M. Cros) P. J. J. Sck OBH FF R. Int PO C. C. D.	Field ass freed as freed	(Ext Goal from from from Coal Goal Goal S from FE FF	Fra P (9-5-5) (10-4-1	oint) (D. Almin) (D. A	(Driv 8)	Play Description (Extra Point) (Drive Info)           D. Akers 40 yd. Field Goal (9-58, 419)           D. Akers 40 yd. Field Goal (19-58, 419)           J. Finleys 1 yd. pass from A. Rodgers (M.Crosby kick) (10-80, 6:30)           D. Akers 63 yd. Field Goal (4-17, 0:18)           V. Davis 4 yd. pass from A. Smith (D. Akers kick) (19-84, 5:09)           V. Davis 4 yd. pass from A. Smith (D. Akers kick) (19-84, 5:09)           K. Gobb 75 yd. punt return (A. Rodgers J. Melson pass)           R. Gorder 23 yd. run (D. Akers kick) (1-53, 0:09)           J. A. Davis 4 yd. pass from A. Rodgers (M.Crosby kick) (5-76, 2:36)           Ja. Jones 10 yd. pass from A. Rodgers (M.Crosby kick) (6-76, 2:36)           Ja. On 0 0 0 0 0 0 0 0 0 0 0 0 0 0 0 0 0 0	10)	<u>iii</u>	<b>I</b> -0000		8	QBH FF 2 1 1 2 1 0 0 0 0 0 0 0 0 0 0 0 0 0 0 0	Visitor 3		Home 0 0 7 7 7 7 7 7 7 7 7 7 7 7 7 7 7 7 7	
T.Williams C.Matthews	4 K	0 %	4 4 5 -	2 등	2 0	00	00	0-0-	00	S.Shields D.Moses	- 0		o o		99	00	00	00	0 0 0 0	
C.Wilson	· Ε	0	4	0-0	0	0	0	0-0	0	J.Worthy <b>Totals</b>	° <b>0</b>	. 2	- 21	72	0-0 4-20	o <b>2</b>	0 -	o <b>o</b>	0 0 0 0 0 0 0 0 0 0 0 0 0 0 0 0 0 0 0	

SNIHSIIG	Sal	San Francisco 49ers	cisco 4	19ers		9	£	SNIHSIIId	Green	Green Bay Packers	ackers	rs AVC	9	F
מווויסיי	4	- 4	ָבְּבְּבְּ	) \ \ \ \		5 6	<u> </u>	מייים מייים	ξ'			5 .	5 6	۰ ≘
F.Gore		9	112	0.7	_	231	_	A. Kodgers	Q		77.	5.4	ກ	0
K.Hunter		တ	4	4.6	· ·	œ	0	C.Benson	6		200	2.0	4	0
C.Kaepernick		-	17	17.0	_	17	0							
A.Smith		2	13	2.6	,	22	С							
K.Williams		-	c	3.0	_	co	C							
Total		33	186	100	. ~	23	, -	Total	14		45	3.2	6	C
		}									2	!	•	•
PASSING AT	ATT CIV	CMP YDS SK/YD	SSKY	07 TD	ت ا	Z	F	PASSING ATT	CMP YDS	YDS SI	SK/YD .	TD LG	Z	H
A Smith		20 211	1 4/20	6	56	0	0 125.6	A Rodners 44	30		3/24	2 49	-	93.3
	26				50	0 0	125.6			303	3/24	2 49		033
140000		-	>	•		•	f	741111111111111111111111111111111111111		}	:			
M Captage	κ.	2 '	ב ב ב	1	<b>R</b> (	55	ם כ	PASS RECEIVING	2	2	•	5 5	5	•
R Mose		- <	79		~ ~	000	>+	n.cobb	יו מ			0.0	9	>+
M Manningham		1 <	20		۰ ~	24		United	- 12			20.7	2 0	
V.Davis		r m	43	14.3	. ~	59	- c	G.Jennings	ດທ		34	0.89	20	00
B.Miller		-	15	15.0		12	0	Ja.Jones	4			20.3	49	· —
F.Gore		- 6	- 5	0.0	<u> </u>	- 6	00	F	ć				ç	c
ıotai		70	117	10.5	_	67	7	lotal	SO SO		303	- 0	94	7
INTERCEPTIONS		N O	YDS	AVG	45	<b>5</b>	<u>و</u>	INTERCEPTIONS	8	YDS		AVG	Ľ	2
N.Bowman Total			= -	0.1		= =	00	- Loto		_	-	c	c	c
וחומו		-	-	-		=	>	lotal	>		0	0.0	0	>
JNG			AVG	NET.	<u>B</u>	N20	re	ž	YDS	AVG	RET	T TB	N20	re
A.Lee Total	o o	256 256	51.2	35.2	00	ന ന	6 6	T.Masthay 6 Total 6	289	48.2	41.5		4 4	9 G
		- 6												}
PUNT RETURNS NO	2	YDS	•		ပ္	ت ا	2	RETURNS			AVG	ပ္ပ	g	2
K.Williams	-	20		20.0	က	50	0	R.Cobb	က	80	26.7	2	75t	-
(out of bounds)		0 0		0.0	0 0	0 0	0 0							
(r back) Returns		20		20.0	⊃ ო	50 0	00	Returns	က	80	26.7	2	75t	-
KICK BETURNS	2	VDS	AVG		Ċ.	2	£	KICK BETIIBNS N	2	V SUX	5	Ü	<u>e</u>	F
K.Hunter	-	E			0	<u>ب</u>	. 0				24.3	, o	8 8	0
(t'back)	က	0	0		0	0	0							
Returns	-	31	(-)	31.0	0	31	0	Returns	က	73	24.3	0	28	0
		Own		,	ddo		Out		Own			ddO		ont
	ım Lo	Fum Lost Rec Yds		#	Rec	•	TD Bds	ES	Fum Lost Rec Yds	ec Yds	욘	FF Rec	Yds TI	TDBds
M.Manningham	-	0	0	0	0	0	- 0	R.Cobb 1	0 0	- 0	0 0	0 -	0 0	00
Total	_	0 0	0	0	0	0	- 0	Total	0	0 0	0		0	00
							•							

Visitor	Home	Visitor	Home
49ers Pa	Packers	49ers	Packers
TOTAL FIRST DOWNS	21	FGs - PATs had blocked0-0	0-0
By Rushing 6	2	Net Punting Average35.2	41.5
By Passing	16	TOTAL RETURN YARDS (not inc. kickoffs)31	80
By Penalty	က	No. and Yards Punt Returns1-20	3-80
<b>THIRD-DOWN EFFICIENCY</b>	13-46%	No. and Yards Kickoff Returns1-31	3-73
FOURTH-DOWN EFFICIENCY0-0-0-0%	0-1-0%	No. and Yards Interception Returns1-11	0-0
TOTAL NET YARDS377	324	PENALTIES Number and Yards8-66	10-77
Total Offensive Plays62	61	FUMBLES Number and Lost1-0	1-0
Average gain per offensive play6.1	5.3	TOUCHDOWNS3	က
NET YARDS RUSHING186	45	Rushing1	0
Total Rushing Plays	4	Passing	2
Average gain per rushing play5.8	3.2	Returns	-
Tackles for a loss-number and yards0-0	0-0	EXTRA POINTS Made-Attempts3-3	3-3
NET YARDS PASSING191	279	Kicking Made-Attempts	2-5
Times thrown - yards lost att. to pass	3-24	Passing Made-Attempts0-0	Ţ
Gross yards passing211	303	FIELD GOALS Made-Attempts3-3	0-0
PASS ATT-COMP-INT26-20-0	44-30-1	<b>RED-ZONE EFFICIENCY</b>	2-2-100%
Average gain per pass play6.4	5.9	<b>GOAL-TO-GO EFFICIENCY</b> 1-1-100% 1-1-100%	1-1-100%
KICKOFFS Number-In EZ-Touchbacks6-5-3	4-4-3	SAFETIES	0
PUNTS Number and Average5-51.2	6-48.2	FINAL SCORE30	22
Had Blocked0	0	TIME OF POSSESSION33:00	27:00

**GREEN BAY 23, CHICAGO 10** 

		efense	9 R.Pickett	B.Raji	9 J.Worthy	53 N.Perry	) A.Hawk	I D.Smith	2 C.Matthews	3 T.Williams	7 S.Shields	I C.Woodson	2 M.Burnett
	Kers	Ц	2	6	6	22	2	ú	25	ૹ	3	7	4
	<b>Green Bay Packers</b>		FDE	Þ	RDE	LOLB	BLB	MLB	ROLB	CCB	RCB	SS	S
	Green	Offense	J.Jones	T.Crabtree	M.Newhouse	T.Lang	J.Saturday	J.Sitton	B.Bulaga	J.Finley	J.Nelson	A.Rodgers	C.Benson
			83	83	74	70	63	7	75	88	87	12	32
5070			WR	世	h	P	ပ	RG	RT	H	WR	QB	RB
STARTING LINEURS													
		nse	I.Idonije	H.Melton	S.Paea	90 J.Peppers	L.Briggs	B.Urlacher	N.Roach	T.Jennings	C.Tillman	M.Wright	C.Conte
		Defe	7	69	92	90	22	54	53	56	33	21	47
	Chicago Bears	_				띪							
	Chicag	ffense	B.Marshall	M.Spaeth	J.Webb	C.Spencer	R.Garza	L.Louis			D.Hester		
		δ	15	88	73	9	63	9	72	87	23	9	22
			WR	出	<u></u>	P	ပ	BG	RI	世	WR	0B	88

	<b>Total</b> 10 23	Home 13 13 13 13 13 13 13 14 16 16 16 16 16 16 16 16 16 16 16 16 16
_	000	<b>E</b> 0 0 0 0 0 0 0 0 0 0 0 0 0 0 0 0 0 0 0
(54)	O	Nisitor   1   1   1   1   1   1   1   1   1
(48) (35) (54)	<b>+</b> 1 ~ 0	OBH FF 0 0 0 0 0 0 0 0 0 0 0 0 0 0 0 0 0 0
4	10	Sok 000 000 000 000 000 000 000 000 000 0
		<b>66 78</b>
	<b>ल</b>  ∞ O	<b>1</b> 000000 <b>6</b>
	<b>u</b> lo €	000 0 0 0 0 0 0 0 0 0 0 0 0 0 0 0 0 0
FIELD GOALS (made () & missed) M.Crosby	<del>-</del>  00	Chapter   Chap
YLS		pint) (D-50, 4:3) Mastray 3 Mastray 3 Mastray 3 Mastray 3 Mastray 3 Mastray 3:22 (21,
00/		M. Croshy 48 yd. Feld Goal (10-50, 439) M. Croshy 48 yd. Feld Goal (10-50, 439) M. Croshy 89 yd. Feld Goal (10-50, 439) M. Croshy 59 yd. Feld Goal (10-51, 107) M. Croshy 59 yd. Feld Goal (13-52, 117) M. Croshy 54 yd. Feld Goal (13-16, 117) M. Cro
		xtra F from 1 fr
回		Bescription (E) yy 48 yd Fleld Cey Ag Yd Fleld Cey Ag Yd Fleld Cey Ag Yd Fleld Cey Ag Yd Fleld Cey
		Pictor 1
		CAR Sep 48 suby 48 suby 48 suby 48 suby 48 suby 35 suby 54 suby 55 sub
(45)	Chicago Bears Green Bay Packers	In the control of the
	Chicago Bears Green Bay Pac	<b>T</b> ≥+2 x x 2 0 x 1 + 4 0 0 + + + + 0
	ago   en Ba	TITION 11:250 00:0
	Chic	2 0 0 0 0 0 0 0 0 0 0 0 0 0 0 0 0 0 0 0
R.Gould	VISITOR: HOME:	Team Packers P

GREEN BAY, Wis. — The Green Bay Packers rattled and robbed Jay Cutler while Aaron Rodgers and Co. sputtered at times against the stout	the stout	Chic	Chicago Bears	s			_	Green B	<b>Green Bay Packers</b>	ers			
Chicago Bears defense.	RUSHING	ATT	YDS	AVG	Ľ	5	RUSHING	ATT	YDS	AVG	٦ او	₽	
So with all those stars on the field for the NFL's most storied rivalry, the biggest play of the day was a gutsy call for a perfectly executed fake field		14	24	3.9	∞	0	C.Benson	20	₩	4.1	Ξ	0	
		7	3	4.4	∞	0	R.Cobb	-	58	28.0	28	0	
With the Darbert facion a 1th and 26 from the Chicago 22 and lined up for a field and late in the conound augster number Tim Marthau flined the		_	12	15.0	12	0	A.Green	2	2	1:0	2	0	
will fire Lawren Berning at an action the chinage of annument up for a field goal rate in the second quarter, parties from the manural first manual into an action of the chinage of the c	A.Allen	_	ကု	-3.0	ကု	0	J.Kuhn	2	-	0.5	-	0	
on to backup right end form of abile eg, who streamed this tile end 2011e.							A.Rodgers	က	9	-5.0	-5	0	
THE PACKETS DETENDED IN THE FEST.	Total	23	94	4.1	12	0	Total	28	106	3.8	28	0	
Cutler threw four interceptions, including a pair to Tramon Williams. Facing a fierce pass rush all night, Cutler was sacked seven times, including	DAISSING	ATT CMP VDS	UX/XD	Ę	2	H	DASSING DATE	UV QM	CMP VDS SK/VD	E	Z	Ā	
3.5 for Clay Matthews. New Bears wide receiver Brandon Marshall was held to two catches for 24 yards.					200	28.2	33	200	10 5/31	, -	1 + 20	85.3	
It was an impressive rebound for the Packers from an unsettling season-opening loss to San Francisco.		:	22	-	1	1		1 -	200			20.00	
Thursday's game was a huge step backward for the Bears, who were filled with confidence after steamrolling Indianapolis in their opener.	Total	11 11	126 7/52	-	20 00	28.2	Total 33	23 - 26	246 5/31	- 0	271 1	2000	
	DASS BECEIVIN	Ž	٠,	- 0		£	C DECEIVING	2 2	, אר		-	Ş <b>F</b>	
The touchdown went to Donald Driver who berelv played in the lose to San Francisco	M.Forté		46	200	30	<b>.</b>	.I Nelson	ي د	3 ₹	4	38	<u> </u>	
Cities them a late forced many a late of the last of the last to 32.00 with a last to 32.00 will be last to 32		2	24	12.0	14	0	C.Benson	4	32	89.	17	0	
		CV T	22	10.5	÷	0 7	J.Finley	40	56	6.5	9	00	
mannon and not shown to training a unit of what little offense the Bear could muster hefore leaving the game in the third quarter Do Bases a united stock Matt forte previded much of what little offense the Bear could muster hefore leaving the game in the third quarter Do			7	7.0	7	- c	J.Innes	00	3-	- 6	<u>0</u> 4	00	
		-	4	4.0	4	0	T.Crabtree	ı <del></del>	27	27.0	27t	<del></del>	
14	2 1 1 1 1 1 1 1 1 1 1 1 1 1 1 1 1 1 1 1						D.Driver	-	<u>5</u> 6	26.0	26t		
Marshall missed a nuge opportunity early in the tring, when cutter round nim streaking wide open in the end zone but the wide feceliver couldn't	couldn't						R.Cobb		20	20.0	20	00	
naul it in, and the Bears had to settle for a 45-yard field goal by Robbie Gould that cut the lead to 13-3.	Total	÷	126	1.7	99	-	D.WIIIams Total	- 60	276	10.0	9 6	) c	
OFFICIALS — Referee: Gerald Wright (133): Hmnire: Steve Sadowski (90): Head Linesman: Michael Wilmoth (190): Line Linder: Alvin Thomas			2 5	2 5	7 .	- 6	- Ottal	3 ;	047	2 2	7 .	۱ ۲	
(140). Clark Lindon Chu, Tanaide (140). Elek Lindon Cooper Trans (140). Dock Lindon Schreib (160). Dock Lindon Christistis Enable Enable Enable (140).		2	YDS	A V	5	2	INTERCEPTIONS	2	YDS	AVG	5	2	
	T.Jennings	-	20	20.0	20	0	T.Williams	5	38	19.0	38	0	
SCHEIN CHITCHE							C.Woodson	-	0	0.0	0	0	
STATING LINEOUS							J.McMillian	-	0	0.0	0	0	
Chicago Bears	Total	-	20	20.0	20	0	Total	4	38	9.2	38	0	
Urense Derense Der	SNITNIG	SUV ON	0//0	FE	JCNI B	0	ONITHIE	VDC	2//0	FI	OCIVI	9	
15 B.Marshall LE 71 Idonije WR 89 J.Jones LDE 79	A Podlesh		46.8	40.8	- 112	2 5				42.0	3	2 12	
TE 89 INCASPARENT DI 69 FINNENTON DIE 83 I-CIRABOTTOR NI 90 B-761 TT 72 INVEST NT 02 C B-762 TT 73 MANGENDER DIE 00 INVESTE		6 281	46.8	40.8		24	Total	238		42.0		27	
1.3 VWGU) NI 92 O'T GRAND LI 14 INTEWNIOUSE TOLE 99	PINT RETIRNS	N CN	, VA	Ę	-	F	ON SHIP BETIEVE NO	VDS	2/4	Ü	-	F	
O. C.			~		1	<u> </u>	B Cobb	9 4	1 9	- "	1 4	ء <u>د</u>	
on it.dat.a with 5.4 R. Hischer RG 71 I Sitton MIR 5.4		1 +-	0		. C	0 0	S Shields	2 0	0.0	0 0	2 0	0 0	
G.Garimi SLB 53 N.Roach RT 75 B.Bilaga ROLB 52	SWS	-	0	0	0	0	(t'back)		0.0	0	0	· C	
87 K.Davis LCB 26 T.Jennings TE 88 J.Finley LCB 38		2	8	0	7	0	Returns 2	16	8.0	· (C)	16	0	
23 D.Hester RCB 33 C.Tillman WR 87 J.Nelson RCB		Z Z	איזי איזיי		-	F	ON SHOULD NOW	200		L	-	Ė	
6 J.Cutler SS 21 M.Wright QB 12 A.Rodgers SS			•		3 8	٥ -	EIGHIS		-	י כ	2 5	ַ פ	
FS 47 C.Conte FS 42		۷ ۳	07 70		၀ှ င	0 0	K.C000		21.0	0 0	7	> 0	
	(LDack)	0 0	100	o 6	2 8	0 0	(L Dack)		5 5	0	> 2	0 0	
	Returns	7		2	38	0	Keturns		21.0		7.7	0	
GHEEN BAY SUBSTITUTIONS AND ALL STANDARD, AND ALL STANDARD AND AND ALL STANDARD AND AND ALL STANDARD AND AND ALL STANDARD AND AND AND AND ALL STANDARD AND AND AND AND AND AND AND AND AND AN		Own	Ę	ŏ	٥	Ont		Own		do	_	Ont	
"Jráywalu, Is o Vol. Millin I ba Sa Dasalle, Sa Su Maellinilligi, La Ba Fritalioùs, La Ga Lindses, La Sa Justia "Tra France, La Proposition de La Propositio	FUMBLES	Fum Lost Rec Yds	e Yds TI	压,	c Yds	TD Bds	S Fuml	ost Rec	Yds TD	FF Re	Yds T	DBds	
JON ONT DAY AVENUE BY A STANDARD THE BANKING SAND SAND SAND SAND SAND SAND SAND SAND	Mering. C.Tillman	0	0	- 1	-	0	S.Shields 1	0 ,	0 0	0 (	0	0 0	
	Total	0	0	-	-	_	J.Finley 1 Total 2		00	00	0 0	00	
	lotai	o	o	-	-	0	Iotal	-	>	>	>	0	
(bossia 8 / ) obsal OINOS CIED	_												

Visitor	Home	Visitor	Home
Bears Pe	Packers	Bears	Packers
TOTAL FIRST DOWNS11	19	FGs - PATs had blocked0-0	0-0
By Rushing 3	9	Net Punting Average40.8	42.0
By Passing7	Ξ	TOTAL RETURN YARDS (not inc. kickoffs) 28	24
By Penalty	2	No. and Yards Punt Returns2-8	2-16
THIRD-DOWN EFFICIENCY 5-15-33% 4-1	4-14-29%	No. and Yards Kickoff Returns2-57	1-21
FOURTH-DOWN EFFICIENCY 1-2-50% 1-1	1-1-100%	No. and Yards Interception Returns1-20	4-38
TOTAL NET YARDS168	321	PENALTIES Number and Yards8-65	4-54
Total Offensive Plays57	99	FUMBLES Number and Lost0-0	2-1
Average gain per offensive play2.9	4.9	TOUCHDOWNS	2
NET YARDS RUSHING 94	106	Rushing0	0
Total Rushing Plays 23	28	Passing	2
Average gain per rushing play4.1	3.8	Returns 0	0
Tackles for a loss-number and yards3-6	-	EXTRA POINTS Made-Attempts1-1	2-2
NET YARDS PASSING74	215	Kicking Made-Attempts1-1	2-2
Times thrown - yards lost att. to pass 7-52	5-31	FIELD GOALS Made-Attempts1-1	3-3
Gross yards passing126	246	RED-ZONE EFFICIENCY 0-0-0%	1-3-33%
PASS ATT-COMP-INT27-11-4	33-23-1	GOAL-TO-GO EFFICIENCY0-0-0%	%0-0-0
Average gain per pass play2.2	2.7	SAFETIES	0
KICKOFFS Number-In EZ-Touchbacks3-3-2	5-4-3	FINAL SCORE10	23
PUNTS Number and Average6-46.8	5-47.6	TIME OF POSSESSION27:49	32:11
Had Blocked0	0		

SEATTLE — M.D. Jennings was convinced he had the ball pinned to his chest the entire time and would be awarded an interception to cap Green **SEATTLE 14, GREEN BAY 12** Bav's comeback victory.

A crew of replacement officials had other views — the ones that counted

The result is a bizarre ending that gave the Seattle Seahawks a 14-12 victory Monday night that capped a tough weekend for the replacement refs. Russell Wilson threw a disputed 24-yard touchdown pass to Golden Tate on the final play of the game, a game that finally ended 10 minutes later

when both teams were brought back on the field for the extra point.

Wilson scrambled from the pocket and threw to the corner of the end zone as the clock expired. Tate shoved Green Bay's Sam Shields out of the way, then wrestled with Jennings for possession. It was ruled on the field as a touchdown and after a lengthy review, referee Wayne Elliott came out from under the hood and announced "the ruling on the field stands" and CenturyLink Field erupted in celebration.

The Packers shook off a disastrous first half when Aaron Rodgers was sacked eight times and completely controlled possession in the final 30 minutes. Green Bay ran 41 offensive plays in the second half, got field goals of 29 and 40 yards from Mason Crosby and Cedric Benson's 1-yard TD run with 8:44 left to take a 12-7 lead.

Rodgers finished 26 of 39 for 223 yards and no turnovers.

Rodgers converted three third-down conversions on the Packers' touchdown drive to take the lead. He hit Jermichael Finley for 14 yards on third-and-10 at the start of the drive deep in the Packers end. He followed with a third-and-10 completion to James Jones for 13 yards, getting rid of the ball before the blitz arrived.

first down. On third down, Rodgers rolled out and attempted to run, but was stopped short by inches. McCarthy challenged the spot and the call was reversed on the challenge with Rodgers given the first lead with 8:44 left. Green Bay appeared to take the lead on an 11-yard TD pass to Greg Jennings, but he stepped out before reaching the end zone and was short of the

Seattle (2-1) won its second straight, while Green Bay (1-2) and saw its streak of wins in six straight road openers snapped.

OFFICIALS — Referee: Wayne Elliott (28); Umpire: Marc Harrod (46); Head Linesman: Mike Peek (77); Line Judge: Tommy Keeling (59); Side Judge: Lance Easley (26); Field Judge: Richard Simmons (102); Back Judge: Derrick Rhone-Dunn (84); Replay Official: Howard Slavin

## STARTING LINEUPS

•	Seattle Seahawks	Offense Defense	LDE 79	76 R.Okung LDT 99 A.Branch	RDT 92	M.Unger RDE 91	J.Moffitt 0LB 56	B.Giacomini 0LB 50	3CB 23	G.Tate LCB 25	RCB 39	M.Robinson SS 31	FS 29
			WR	5	PT	O	RG	RT	린	WR	QB	8	RB
	ro.	Defense	79 R.Pickett	90 B.Raji	98 C.Wilson	53 N.Perny	50 A.Hawk	51 D.Smith	52 C.Matthews	38 T.Williams	37 S.Shields	21 C.Woodson	42 M.Burnett
	/ Packers			F									
	Green Bay	Offense	85 G.Jennings	74 M.Newhouse	70 T.Lang	63 J.Saturday	71 J.Sitton	75 B.Bulaga	88 J.Finley	87 J.Nelson	89 J.Jones	12 A.Rodgers	32 C.Benson
			WR	느	F@	ပ	RG	H	旦	WR	3WR	89	RB

GREEN BAY SUBSTITUTIONS — K 2 M.Crosby, P 8 T.Masthay, WR 18 R.Cobb, S 22 J.McMillan, CB 24 J.Bush, CB 29 C.Hayward, FB 30 J.Kuhn, RB 33 B.Saine, S 43 M.Jennings, LB 49 R.Francois, LB 54 D.Morses, LB 59 B.Jones, LS 61 B.Goode, C/G 62 E.Dietrich-Smith, G/T 67 D.Bardes, DF 78 M.Daniels, WR 80 D.Driver, TE 82 R.Taylor, TE 84 D.Willams, LB 93 E.Walden, DE 94 P.Merling, DE 99 J.Worfty. DD NOT PLAY — OB 6 b. Harrell, RB 20 A.Green. INACTIVES — WR 11 J.Boykin, S 28 S.Richardson, CB 31 D.House, RB 44 J.Starks, LB 56 T.Manning, LB 57 J.Lattimore, TE 83 T.Crabtree.

		To	Hom
		<b>10</b>	Visitor 0 3 3 12 12
		<b>4</b>	
		<b>m</b>  100	Usitor (6-73, 3:02). Visitor (6-46, 0:46).
6	1	<b>⊘</b>  0 ∠	3:02)
) & misse		<del>-</del>  00	cick) (5-73, 3, 3, 3, 3, 3, 3, 3, 3, 3, 3, 3, 3, 3
FIELD GOALS (made ( ) & missed)			ve Infischka
IELD GOA			ption (Extra Point) (Dri pass from R.Wilson (S.Hau yd. Field Goal (13-70, 6:53) yd. Field Goal (11-66, 4:36) 1. run (pass failed) (16-81, pass from R.Wilson (S.Han
_	d.		<b>cription (Extra I</b> yd. pass from R.W 29 yd. Field Goal (1 40 yd. Field Goal I yd. run (pass fail) yd. run (pass fail) yd. nass from R.W
	(29) (40)	Packers ahawks	G.Tate 41 M.Crosby M.Crosby C.Benson G.Tate 24
		Green Bay Packers Seattle Seahawks	Otr Time 2 6:22 3 8:07 3 1:14 4 8:44 6 0:00
	M.Crosby	VISITOR: HOME:	Team Seahawks Packers Packers Packers

**a** 7 7 7 4 1 4 1 4 1 4 1

4 1 2 **[a]** 

## GREEN BAY DEFENSIVE STATISTICS (official)

	5	۷	띰	빌	쏤	<b>GBH</b>	出	띮	ᆵ	Ö		5	۷	틴	H	성	QBH	出	띮	ᆵ	٥
R.Pickett	4	9	0 10 0	10	9	1 0 0	0	0	0-0	0	C.Wilson	2 2 0 4 0	2	0	4	오	0 0 0	0	0	2	0
A.Hawk	8 0	0	0	∞	9	0	0	0	0-0	0	M.Burnett	0	4	0	4	오	0	0	0	2	0
N.Perny	2	9	_	∞	19	-	0	0	0-0	0	J.McMillian	2	0	0	2	오	0	0	0	2	<del>-</del>
E.Walden	4	က	0	7	9	က	0	0	0-0	0	T.Williams	-	-	0	2	오	0	0	0	2	0
D.Smith	2	_	-	9	9	0	0	0	0-0	0	C.Hayward	-	0	0	-	오	0	0	0	2	-
C.Matthews	4	2	0	9	9	က	0	0	0-0	0	P.Merling	-	0	0	-	오	0	0	0	2	0
B.Raji	2	4	0	9	9	0	0	0	0-0	0	J.Worthy	0	-	0	-	오	0	0	0	2	0
C.Woodson	2	က	0	2	9	0	0	0	9	2	Totals	42	33	7	. 92	9	œ	0	0	3	9
S.Shields	4	0	0	4	오	0	0	0	0-0	2											

_										
٤°	000	0	<b>BT</b> 99.3 99.3	<b>P</b> ~000000 ~	<b>E</b> 0	<b>LG</b> 73	₽°°°	<b>P</b> ° ° °	Out TDBds 0 0	
			<b>Z</b> o o			<b>0</b> m m	4.000	45 - 0 -	•	
<b>ე</b> ი	15,	12	_	414 88 100 88 14 14 14 15 10 10 10 10 10 10 10 10 10 10 10 10 10	<b>LG</b>	33 33	<b>LG</b>	<b>LG</b> 21 0 21 0 21 0 21 0 21 0 21 0 21 0 21	<b>Yds</b> 0	
			<b>LG</b> 414 414			<b>E</b> 0 0	<b>9</b> 000	ပ္	Opp Rec	
8 AVG	6.0	4.4	2 2 4	<b>AVG</b> 22.7 22.0 22.0 10.0 9.0 8.0 1.0 13.0	<b>AVG</b> 0.0	<b>NET</b> 49.5 49.5	ш	ш	Opp FF Rec	
Seattle Seahawks ATT YDS A 25 98	1 28	27	<b>SK/YD</b> 1/19 1/19	688 112 10 10 130	o و	_	<b>AVG</b> 2.5 0.0 2.5	<b>AVG</b> 21.0 0.0 21.0	<b>P</b> ° °	
Seaha YDS	,	7		<b>ADX</b> 688 682 122 222 109 99 98 88 130	YDS 0	<b>AVG</b> 51.5 51.5		,	γds 0	
attle 9	. m –	59	<b>YDS</b> 130 130	<b>⊙</b> ∞⊲ 0	<b>9</b> °		<b>YDS</b> 5 0 5	<b>YDS</b> 42 0	Own Bec 0	
Seattl ATT 25	ı	2	CMP YDS 10 130 10 130	<b>δ</b> ες 2	Ž	<b>YDS</b> 309 309			Own 0 0 0 0 0	
			<b>ATT</b> 21 21 21 21	ى ت	"	9 9 9	ž	8 2 2 2	0 0	
			⋖	PASS RECEIVING 5. Tate C.Miller C.Martin C.Martin B. Obomanu M.Lynch	<b>NTERCEPTIONS</b> Total	2	PUNT RETURNSWashington (downed)	SN	ıς.	
, s	ton		<b>(</b> B	. □	ΕH	45	to to	CICK RETURNSWashington ('back) Returns	Ø	
¥ 5	son shing		Son	S RE er er Mtin Coy oman orth	22	NE C	r Respired (shing ned)	Shing (S	<b>BLE</b> mas	
RUSHING M.Lvnch	R.Wilson Washington	<b>Fotal</b>	PASSING R.Wilson Total	PASS REC G.Tate G.Tate Z.Miller S.Rice C.Martin A.McCoy B.Obomanu M.Lynch	NTE Total	<b>PUNTING</b> J.Ryan Total	PUNT RETU L.Washington (downed) Returns	KICK RETU L.Washington (t'back) Returns	FUMBLES E.Thomas Total	
		_				<u> </u>				
₽-	-000	-	<b>RT</b> 81.5 81.5	<u></u>	<b>2</b> °	<b>LG</b> 55 55	<b>£</b> 000	<b>P</b> 0 0 0	Out Out 0 0 0 0 0 0 0 0 0 0 0 0 0 0 0 0 0 0 0	
						000			Ē 0000	
<b>ე</b> ი	20 16 20	20	<u>Z</u> ° °	<b>2</b> 554580055545	<b>_</b> 0	1N20 3	<b>LG</b>	23 0 23 23 23 23 23 23 23 23 23 23 23 23 23	<b>XdX</b> 0 0	
			<b>2</b> 3 33 52 53			<b>8</b> 00	2 0 2 Z	<u>0</u> 000	Opp Opp O	
8 AVG	20.0	4.0	<b>2</b> 00	<b>A</b> 6.15.0 0.15.	<b>AVG</b> 0.0	<b>43.7</b> 43.7	Ĭ.	Ĭ.	<b>O</b> F 000	
kers						<b>NET</b> 43.7 43.7	<b>AVG</b> 4.0 0.0 4.0	<b>AVG</b> 23.0 0.0 23.0	<b>£</b> 0000	
/ Pac YDS 45	20 47 6	84	<b>SK/YD</b> 8/39 8/39	<b>YDS</b> 35 35 55 60 60 19 11 11 223	YDS 0	<b>AVG</b> 44.5 44.5	₹	₹ % ~ %		
Ва			<b>YDS</b> 223 223 223			₹ 4 4	<b>7DS</b> 12 0 0 12 12 12 12 12 12 12 12 12 12 12 12 12	<b>7DS</b> 23 0	Own Fum Lost Rec Yds 1 0 1 0 1 0 0 0 1 0 0 0 2 0 2 0	
reen ATT 17	- 0 -	21	CMP 26 26 26 26	0 0 0 0 0 0 0 0 0 0 0 0 0 0 0 0 0 0 0	<b>9</b> °	<b>YDS</b> 267 267	>	>	Q m	
٥						999	δ <sub>ω - ω</sub>	8	2 0 2	
			ATT 39 39	NG	SNS	Ź	S	S	Ē	
				CEIV	Ĭ		Ë	Ë	"	
<b>ING</b>	ers		ING ers	RECEIV ings s on on ams	CEPTIC	<b>ING</b> hay	Bed)	RETUR	SLES	
RUSHING C.Benson	R.Cobb A.Rodgers	Lotal	<b>PASSING</b> A.Rodgers Total	PASS RECEIVING GJennings JJones JFinley CBenson J.Kuhn J.Nelson D.Willams F.Cobb	INTERCEPTIONS Total	<b>PUNTING</b> T.Masthay Total	PUNT RETURNS R.Cobb (downed) Returns	KICK RETURNS R.Cobb (t'back) Returns	FUMBLES R.Cobb C.Benson J.Saturday Total	

Visitor Home	: Visitor	Home
Packers Seahawks	: Packers St	Seahawks
<b>TOTAL FIRST DOWNS</b>	: FGs - PATs had blocked0-0	0-0
By Rushing 6	Net Punting Average43.7	49.5
By Passing	: TOTAL RETURN YARDS (not inc. kickoffs) 12	2
By Penalty	No. and Yards Punt Returns	2-5
<b>THIRD-DOWN EFFICIENCY</b> 7-15-47% 2-11-18%	No. and Yards Kickoff Returns1-23	2-42
FOURTH-DOWN EFFICIENCY 0-0-0% 2-3-67%	. No. and Yards Interception Returns0-0	0-0
<b>TOTAL NET YARDS</b>	PENALTIES Number and Yards10-127	14-118
Total Offensive Plays68 51	: FUMBLES Number and Lost2-0	0-0
Average gain per offensive play3.9 4.7	TOUCHDOWNS	2
<b>NET YARDS RUSHING</b> 84 127	. Rushing1	0
Total Rushing Plays21 29	. Passing 0	2
Average gain per rushing play4.0	. Returns 0	0
Tackles for a loss-number and yards3-9	: EXTRA POINTS Made-Attempts0-1	2-5
NET YARDS PASSING184 111	: Kicking Made-Attempts0-0	2-5
Times thrown - yards lost att. to pass	: Passing Made-Attempts0-1	0-0
Gross yards passing	FIELD GOALS Made-Attempts2-2	0-0
PASS ATT-COMP-INT39-26-0 21-10-0	: RED-ZONE EFFICIENCY1-2-50%	0-1-0%
Average gain per pass play	<b>GOAL-TO-GO EFFICIENCY</b> 1-1-100%	%0-0-0
KICKOFFS Number-In EZ-Touchbacks 4-3-2 2-1-1	SAFETIES	0
PUNTS Number and Average6-44.5 6-51.5	: FINAL SCORE	14
Had Blocked0 0	TIME OF POSSESSION33:39	26:21

GREEN BAY, Wis. — Garrett Hartley missed a field goal in a wild ending at Lambeau Field, where the New Orleans Saints (0-4) blew a fourthquarter lead and lost to the Green Bay Packers 28-27 on Sunday

Aaron Rodgers threw a go-ahead touchdown to Jordy Nelson in the fourth quarter.

Darren Sproles appeared to fumble the ensuing kickoff but officials ruled that he was down by contact. Replays showed that the ball clearly came Soon after, Packers fans were howling about what appeared to be yet another bad call — this time by the regular officials, not the replacements. out but the Packers were out of replay challenges, leaving Packers fans screaming at the officials for the second week in a row.

Drew Brees then led the Saints into field goal range, and Hartley hit a 43-yard attempt — but the Saints were called for holding, forcing Hartley to line up a 53-yarder. The Packers then were called for encroachment, leaving Hartley to try a 48-yarder and he missed it wide left.

Rodgers threw for 319 yards with four touchdowns and an interception for the Packers (2-2).

With the Packers leading 21-14 in the third quarter, fans — and head coach Mike McCarthy — were on the officials again when McCarthy chal-

The Packers committed a personal foul on a Saints field goal attempt later in the drive, giving New Orleans first-and-goal on the 1. But the defense lenged a catch by Jimmy Graham but it wasn't overturned.

Rodgers marched the Packers down the field again but needed attention from the team's training staff after a face mask by New Orleans' Malcolm Jenkins. Rodgers came out of the game for one play and backup quarterback Graham Harrell came in — then tripped and fumbled as he tried to hand held, forcing a 20-yard field goal by Hartley to cut the lead to 21-17 with 9:41 left in the third quarter. it off, allowing the Saints to get the ball back in the middle of a scrum.

Brees then found Joseph Morgan wide open behind the defense, and Morgan shed tackling attempts from the Packers' Sam Shields and Tramon Williams on his way to an 80-yard touchdown and a 24-21 lead with 3:49 left in the third quarter.

then completed a pair of third-and-long situations, and the Saints drove for a 27-yard field goal by Hartley to take a 27-21 lead with 13:04 remaining. With the Packers trailing by 6, Rodgers threw an 11-yard strike to Nelson as the Saints' Corey White tried to wrap his arms around the ball at the Things then got even worse for the Packers, as Rodgers then threw an interception to Patrick Robinson on a deep throw intended for Nelson. Brees same time as Nelson — briefly re-creating a scene eerily similar to the controversial game-ender in Seattle on Monday. This time, though, Nelson

OFFICIALS — Referee: Jeff Triplette (42); Umpire: Jeff Rice (44); Head Linesman: Phil McKinnely (110); Line Judge: Jeff Bergman (32); Side Judge: Dave Wyant (16); Field Judge: Barry Anderson (20); Back Judge: Steve Freeman (133); Replay Official: Jim Lapetina

clearly came away with the ball and spiked it emphatically.

### STARTING LINEUPS

Groon Doy Dockors	Gleet Day Fachers		LDE	M.Newhouse NT 90 B.Raji	RDE	LOLB	BLB	MLB	ROLB	FCB	RCB	SS	FS
		Ŭ	89	74		63					12		30
			WR	5	97	ပ	RG	RT	型	21	QB	RB	FB
		efense	94 C.Jordan	77 B.Bunkley	98 S.Ellis	91 W.Smith	58 S.Shanle	50 C.Lofton	54 W.Herring	33 J.Greer	21 P.Robinson	41 R.Harper	27 M.Jenkins
Coint	gallita	_		DT								SS	S
Acola O moly	New Orleans Sames	Offense											43 D.Sproles
			WR	۲	ГG	ပ	BG	H	世	世	OB OB	巴	RB

GREEN BAY SUBSTITUTIONS — K 2 M.Crosby, QB 6 G.Harrell, P 8 T.Masthay, WR 18 R.Cobb, RB 20 A.Green, S 22 J.McMillian, CB 24.Jush, CB 29 C.Hayward, RB 33 B.Saine, S 43 M.Jennings, LB 49 R.Fancois, LB 54 D.Moses, LB 57 J.Lattimore, LB 59 B.Jones, LS 61 B.Goode, C/G 62 E.Dietrich-Smith, G/T 67 D.Barclay, DE 76 M.Daniels, WR 80 D.Driver, TE 82 R.Taylor, WR 85 G.Jennings, WR 87 J.Nelson, LB 93 E.Walden, DE 99 J.Worthy. INACTIVES — WR 11 J.Boykin, S 28 S.Richardson, CB 31 D.House, RB 44 J.Starks, LB 56 T.Manning, TE 84 D.Williams, DE 99 P.Merling.

	$\begin{array}{cccccccccccccccccccccccccccccccccccc$	Visitor Home  7 7 7 7 14 7 7 14 7 7 14 7 7 7 7 7 7 7	27	A TFLTT Sck QBH FF FR	2 0 3 0-0 0 0 0 0-0 1	1 0 0	3 0 3 0-0 0 0 0 0-0 0	0 0 2 0-0 0 0 0 0-0 0	0 0 2 0-0 0 0 0-0 0	0 0 2 0-0 0 0 0-0 0	1 0 2 0-0 0 0 0 0-0 0	1 0 1 0-0 0 0 0 0-0 0	26 4 87 2-17 5 0 0 0-0 11
(pass	<b>u</b> ⊳ <u>†</u>	) (7-62, 2:04) ) (10-80, 5:29) (10-80, 4:18) (13-92, 6:08) (12-80, 4:23) (4-92, 1:21)	-57, 3:25) <b>IICS (off</b>	5	-	_	0	2	2	2	-	0	61
FIELD GOALS (made ( ) & missed)	<b>-</b>	Play Description (Extra Point) (Drive Info) Johns 12 vg, pass from ARodgers (M. Cross) (rcb. 2.04 M. Colston 20 vd, pass from ARodgers (M. Crosby kick) (10-80, 5.28 G.Jennings 9 vd, pass from A. Rodgers (M. Crosby kick) (11-80, 4. Johns 14 vd, pass from A. Rodgers (M. Crosby kick) (14-80, 4. Johns 14 vd, pass from A. Rodgers (M. Crosby kick) (14-80, 4.28) G. Fattley 20 vd. Field Gaal (15-72, 5-19) J. Morgan 80 vd. pass from Disnes (G. Hartley kick) (12-80, 4.23) J. Morgan 80 vd. pass from Disnes (G. Hartley kick) (14-80, 4.23) J. Morgan 80 vd. pass from Disnes (G. Hartley kick) (14-80, 4.22) J. Morgan 80 vd. pass from Disnes (G. Hartley kick) (14-80, 4.22)	I.Nelson 11 yd. pass from A.Rodgers (M.Crosby kick) (7-57, 3:25) GREEN BAY DEFENSIVE STATISTICS (official)		J.McMillian	C.Wilson	R.Pickett	M.Jennings	E.Walden	J.Worthy	B.Raji	M.Daniels	Totals
S		(G.H. (G.H. (G.H. (G.H.	ુ <b>S</b>	0	-	-	က	-	0	က	0	-	0
GOAL		Point) Rodger D.Brees A.Rodger Rodger Brees 15-72, D.Brees	Rodge	Int PD	0-0	0-0	0-0	0-0	0-0	0-0	0-0	0-0	0-0
E		ktra m A. from rom m A. oal (	₩ <b>.</b>	Æ	0	0	0	0	0	0	0	0	0
正		n (E) strong str	iss fr	QBH FF	0	0	0	0	0	0	0	0	0
		iptio 1. pas yd. pas yd. pas d. pas yd. pi yd. pi	d. p.	gB	0	0	0	0	4	0	0	0	0
3WL		12 yr 12 yr 12 yr 13 yr 14 yr 14 yr 14 yr 18 yr 18 yr 19 yr 10 yr	를 <b>땅</b>	Sck	0-0	0-0	0-0	0-0	1-10	0-0	0-0	0-0	0-0
7) 4	aints	Sprol Harti	Velso	Þ	13	12	6	00	7	9	2	2	4
(20) (27) 48WI	New Orleans Saints Green Bay Packers	<b>ತ</b> ೆ≶ಡೆನೆದಡನಡ	,20 ,20 ,0 ,	臣	0	0	0	0	2	-	0	0	0
, 3	Orle n Ba	Time 9:02 3:33 14:15 4:50 0:27 9:41 3:49 13:04	00	۷	7	-	2	2	2	2	0	_	0
	New	#122884 1988-49988	7:	5	9	Ξ	7	9	2	4	2	4	4
G.Hartlev	VISITOR: HOME:	G	Packers		M.Burnett	C.Woodson	T.Williams	C.Hayward	C.Matthews	D.Smith	A.Hawk	S.Shields	N.Perry

	New C	ırlea	Saints		-	-		Green	Green Bay Packers	Kers	-	f	
RUSHING P. Caroles	¥	=		5 °	5 °	2 <	FOSHING.	¥ ÷	25.5	A V 5	פ כ	<u> </u>	
D.Sprores	., .		07;	0.4	ກ່	> 0	c.berison	0 1	40	7.0	ກຸ	0 0	
P. Inomas	,	n :	4	9.	9	0	A. Kodgers	Ç.	13	5.6	01	0	
M.Ingram	.,		=	2.2	m	0	J.Kuhn		ഹ	2.0	ഹ വ	0 0	
Total	19		45	2.4	6	0	G.naileii Total	25	102	0.0 1.4	0 0	00	
PASSING ATT D.Brees 54 Total 54	T CMP YDS 4 35 446 4 35 446		2/17 3/2/2	3 80t 3 80t 3	=	N RT 0 109.0 0 109.0	PASSING ATT A.Rodgers 41 Total 41	CMP 31 31	<b>YDS SK/YD</b> 319 0/0 319 0/0	6 + 4	20 T P P P P P P P P P P P P P P P P P P	119.9 119.9	
PASS RECEIVING M.Colston J.Graham J.Graham J.Graham D.Sproles P.Thomas J.Morgan J.Collins D.Henderson D.Henderson D.Henderson	Ž		<b>YDS A</b> 153 1 153 1 153 1 1 1 1 1 1 1 1 1 1 1 1	<b>20</b> 777 200.00 2	<b>LG</b> 277 277 20 20 20 10 10 10 10 10 10 10 10 10 10 10 10 10	<b>P</b> -00-0-000	PASS RECEIVING J.Nelson Cobb J.Jones J.Inlely C.Benson T.Crabtree G.Jennings	<b>N</b> <b>O</b> ∞ <i>C</i> 0 4 4 + − − −	<b>V</b> 80 80 80 80 80 80 80 80 80 80 80 80 80	<b>AVC</b> 0.00000000000000000000000000000000000	<b>LG</b> 200 118 16 11 11 11 11 11 11 11 11 11 11 11 11	<b>L</b>	
Total	35		446 1	12.7	- 8	o m	Total	31	319	10.3	20	4	
INTERCEPTIONS P Robinson	N P	YDS	⋖	AVG	<b>5</b> C	₽ °	INTERCEPTIONS	9	YDS	AVG	ГG	5	
Total	,		0 0	0.0	0	00	Total	0	0	0.0	0	0	
PUNTING NO T.Morstead 3	3 108 3 108	<b>AVG</b> 36.0	36.0	<b>B</b> 0.00	N20 	<b>LG</b>	PUNTING NO T.Masthay 2 Total 2	O YDS 2 82 2 82	<b>AVG</b> 41.0 41.0	39.0 39.0	TB IN20	<b>LG</b> 47 47	
PUNT RETURNS D.Sproles (out of bounds) Returns	8	<b>XDX</b> 4 0 4	<b>AVG</b> 4.0 0.0 4.0	<u>n</u> 000	<b>2</b> 4 0 4	<b>P</b> °°°	PUNT RETURNS I R.Cobb (out of bounds) Returns	NO 0 0 0 0 0 0 0 0 0 0 0 0 0 0 0 0 0 0 0	<b>YDS AVG</b> 0.0 0.0 0.0 0.0 0.0	Q 0 0 0	<b>LG</b>	<b>£</b> °°°	
KICK RETURNS D.Sproles (t'back) Returns	0 8 8 8 8 8 9 9 9 9 9 9 9 9 9 9 9 9 9 9	91 91 91	<b>AVG</b> 30.3 0.0 30.3	<u>n</u> 000	<b>LG</b> 35 0	<b>P</b> 000	KICK RETURNS P. R.Cobb (t'back)	ο <sub>ε</sub> ε ε	YDS AVG 88 29.3 0 0.0 88 29.3	<b>a</b> 200 20	16 34 0 34 34	<b>E</b> ° ° °	
FUMBLES Fur W.Smith Total	Own Fum Lost Rec Yds 0 0 0 0	Own Rec Yds	<b>6</b> 00	Opp FF Rec 0 1	<b>Yds T</b> 0 0	Out 10 Bds 0 0 0 0	FUMBLES Fum G.Harrell Total	Own Fum Lost Rec Yds 1 1 0 -6 1 1 0 -6	rr c Yds TD 0 -6 0 0 -6 0	Opp D FF Rec 0 0 0	<b>×d×</b> 0	Out TD Bds 0 0 0 0	

Visitor	Home	Visitor	Home
Saints	Packers	Saints	Packers
TOTAL FIRST DOWNS 25	30	FGs - PATs had blocked0-0	0-0
By Rushing1	2	Net Punting Average36.0	39.0
By Passing	21	TOTAL RETURN YARDS (not inc. kickoffs) 4	0
By Penalty	4	No. and Yards Punt Returns1-4	0-0
THIRD-DOWN EFFICIENCY 9-17-53%	: 4-8-50%	No. and Yards Kickoff Returns3-91	3-88
FOURTH-DOWN EFFICIENCY1-1-100% 1	1-1-100%	No. and Yards Interception Returns1-0	0-0
TOTAL NET YARDS474	421	PENALTIES Number and Yards10-72	7-43
Total Offensive Plays75	99	FUMBLES Number and Lost0-0	7
Average gain per offensive play6.3	6.4	TOUCHDOWNS	4
NET YARDS RUSHING 45	102	Rushing0	0
Total Rushing Plays	25	Passing 3	4
Average gain per rushing play2.4	4.1	Returns 0	0
Tackles for a loss-number and yards1-1	0-0	EXTRA POINTS Made-Attempts3-3	4-4
NET YARDS PASSING429	319	Kicking Made-Attempts3-3	4-4
Times thrown - yards lost att. to pass 2-17	0-0	FIELD GOALS Made-Attempts2-3	0-0
Gross yards passing 446	319	RED-ZONE EFFICIENCY 2-4-50%	4-5-80%
PASS ATT-COMP-INT54-35-0	41-31-1	GOAL-TO-GO EFFICIENCY1-2-50%	1-2-50%
Average gain per pass play7.7	7.8	<b>SAFETIES</b>	0
KICKOFFS Number-In EZ-Touchbacks6-6-3	5-4-2	FINAL SCORE	28
PUNTS Number and Average3-36.0	2-41.0	TIME OF POSSESSION30:28	29:32
Had Blocked0	0		

INDIANAPOLIS -- Mike McCarthy and Aaron Rodgers never saw this one coming.

Green Bay had an 18-point halftime lead and seemed to be in control Sunday afternoon.

Then, suddenly, Andrew Luck, Reggie Wayne and the rest of the emotionally charged Colts turned things around on one of the league's marquee

Playing for an ailing coach Chuck Pagano, Luck rallied the Colts in the second half, throwing for a career-high 362 yards and a 4-yard TD pass to

Wayne with 35 seconds to go, giving Indy a stunning 30-27 victory.

Green Bay (2-3) faces an uphill climb in the NFC North.

They're still struggling to find an offensive rhythm, though it looked as if they might break out of their funk in the first half when Rodgers was 11 of 17 for 122 yards with two touchdown passes to take a 21-3 lead

But nothing worked in the second half.

Mason Crosby missed a 52-yard field goal in the third quarter and a 51-yarder to the left with 3 seconds left in the game -- a kick that could have

Rodgers finished 21 of 33 for 243 yards with three touchdowns, an interception and a big dose of frustration

The Colts dominated the second half.

Luck threw an 8-yard TD pass to Dwayne Allen and set up Adam Vinatieri for a 50-yard field goal to make it 21-13 midway through the third quarter. He then ran it in from 3 yards with 18 seconds left to go in the quarter to get the Colts within 21-19.

A few minutes later, Vinatieri hit a 28-yard field goal to give Indy its first lead, 22-21.

But Rodgers got Green Bay's offense back in sync in a hurry.

27-20 lead with 4:30 to go.

Alex Green ran 41 yards on the Packers' first play, and Rodgers threw an 8-yard TD pass to James Jones on the next one to give the Packers a

All the Packers had to do was stop Luck one more time to clinch it.

Luck and Wayne wouldn't allow it.

OFFICIALS — Referee: Walt Anderson (66); Umpire: Butch Hannah (40); Head Linesman: Sleve Stelljes (22); Line Judge: Byron Boston (18); Side Judge: Michael Banks (72); Fleid Judge: David Meslow (118); Back Judge: Billy Smith (2); Replay Official: Tom Sifferman

### Indianapolis Colts Tase Tase Defense To NT TO NT SIR B9 R.Mathis MIKE 53 K.Conner WILL 50 J.Freenay CB 32 C.Aughin RISH 93 D.Freenay CB 32 C.Aughin RICH RISH 93 D.Freenay RICH R J.Linkenbach A.Shipley M.McGlynn W.Justice C.Fleener D.Avery A.Luck D.Brown R.Wayne A.Castonzo Offense D.Allen 87 74 77 72 62 69 69 80 111 112 31 WR LC C C C C C C C WR WR WR TE TE STARTING LINEUPS Green Bay Packers Green Bay Packers The Defense The Top B. Paint The Top B. Wallen The Top B C.Woodson M.Burnett BLB MLB ROLB LCB RCB SS SS Offense 89 JJones 74 M.Newhouse 70 T.Lang 63 J.Saturday 77 J.Sitton 75 B.J.Finley 88 J.Finley 88 J.Finley 83 T.Crabtree 12 A.Rodgers 32 C.Benson 84 D.Williams

C.Hayward, FB 30 J.Kuhn, RB 33 B.Saine, S. 43 M.Jennings, LB 49 R.Francous, In D. 43 N.Perry, LB 54 D.Moses, LB 57 J.Lattimore, LB 59 B.Jones, LB 58 B.Saine, S. 84 M.Jennings, LB 49 R.Francous, LB 53 W.Perry, LB 54 D.Moses, LB 57 J.Lattimore, LB 59 B.Jones, LB 58 B.Jones, LB 59 D.Morthy, DID NOT PLAY — QB 6 G.Harrell. INACTIVES — WR 11 J.Boykin, S 28 S.Richardson, CB 31 D.House, RB 44 J.Starks, LB 56 T.Manning, DE 76 M.Daniels, WR 85 G.Jennings. GREEN BAY SUBSTITUTIONS — K 2 M.Crosby, P 8 T.Masthay, WR 18 R.Cobb, RB 20 A.Green, S 22 J.McMillian, CB 24 J.Bush, CB 29

		Total 27	30	ne.	0	00	o (	9	5	19	22	22	S		В	0	က	_	0	0	0	_
	(8			Home											Int PD	0-0	9	<del>1</del>	0-0	0-0	0-0	0-0
	(24) 53WL (50) (28)	<b>5</b> 0°	0	Visitor	`;	4 5	- 5		2	. 21	5	. 27	17 .		띮	0	0	0	0	0	0	0
	WL (			Λis	:	-			:	:	:	:	1		Ш	-	0	0	0	0	0	0
	4) 53	etico:	_		-	-				:	:	:	:		QBH FF	2	4	0	က	-	0	0
	(5	41-	-		:	:	:			-	-	-	1		Sck	9	9	0-0	1-9	0-0	0-0	9
					:	:	i			-	-	1	1		H	က	က	2	-	-	-	-
		<b>m</b>  0	19		:	i	ì				-	-			틴	-	0	0	-	0	0	0
					i	i	i				:	i	i	ia)	۷	-	-	0	0	0	0	-
		<b>u</b> 14 ∘	က		i,	:	:				-	-		offic	5	2	2	2	-	-	-	0
FIELD GOALS (made ( ) & missed)	A.Vinatieri	<b>-</b>   <b>/</b> · ·	0	Drive Info)	J.Kuhn 2 yd. run (M.Crosby kick) (6-56, 2:33)	osby kick) (8-65, 2:46	4. VINATIERT 24 yd. Fleid Goal (8-83, 3:09)	ri kick) (5-39, 2-13)	A.Vinatieri 50 vd. Field Goal (8-38, 2:26)			J.Jones 8 yd. pass from A.Rodgers (pass failed) (2-49, 0:14)	n run) (13-80, 3:55) .	GREEN BAY DEFENSIVE STATISTICS (official)		C.Matthews	E.Walden	C.Hayward	M.Neal	B.Raji	J.Worthy	J.McMillian
S (m				Ōŗ,	-56,	Σ Σ	88	natie	.26)	2:59	:53)	pass	Brow Brow	Ş	٥	<del>-</del>	-	<del>-</del>	0	2	0	2
OAL				int)	و (ف	gers (	05, 5 105, 5	(SE)	38. 2	6-58,	75, 3	gers	ж Э	Ē	II F	0-0	0-0	0-0	0-0	0-0	0-0	0-0
LD G				Play Description (Extra Point)	by kic	A. Rod	A.VINATIEN 24 yd. FIEIG GOAI (8-63, 3:09) B Cabb 31 yd 1886 from A Bodgor (M	2 2	) al (8-	iled) (	A.Vinatieri 28 yd. Field Goal (8-75, 3:23)	A.Rod	A.Luc	Y DE	딾	0	0	0	0	0	0	0
분				Ĕ	.Cros	E G	ום פו לילים ש	o u	ild G	ss fa	id G	rom	ILOII	BA		0	0	0	0	0	0	0
				tion	≅. E	oass f	/a. r.e	pass ass fr	d. Fie	ed) un	d. Fië	pass f	pass	EN	Sck QBH FF	0	0	-	0	-	-	0
	_			scrip	yd.r	yd.	7 2	2 4	ri 50	Vd.	ri 28	3 yd.	4 ya.	GRE	šč	0-0	9	9	0-0	0-0	<del>-</del> 9	9
	51W	ers	ts	V De	Jhn 2	nes (	natie	len 8	natie	uck 3	inatie	seuc	/ayne			Ξ	9	œ	œ	7	7	9
i D	52WR 51WI	Green Bay Packers	Indianapolis Colts	Pla	<u> </u>	J	¥ 0	. C	A S	A.L	A.V	J. 2	Υ.		Ę	0	0	2	-	-	2	-
	ĽΩ	Bay	apol	e	_	52		_ હ	2	m	-	<u> </u>	0		Α	_	2	0	7	7	က	0
		ireen	ndiar		5.0	25	2 0	1+	7.4	0	ð: 8	4:30	0:3		5	9	œ	œ	9	2	4	9
		٥.		ğ	-	0	N C	۷ cc	o (*)	က	4	4,	4		_							
	M.Crosby	VISITOR:	HOME:	Team	Packers	Packers	Colts	Colfe	Colts	Colts	Colts	Packers	Colts			M.Burnett	C.Woodson	D.Smith	A.Hawk	S.Shields	N.Perny	T.Williams

0000-

0 10

우 **우** 

o **o** 0 -0 10 0-0 4-17 8

o **6** 

- 22

28

D.Moses Totals

00

0-0

00

9 9

C.Wilson R.Pickett

F	0		00-	<b>RT</b> 81.0 81.0	5-0-0	0000	2	<b>£</b> ° °	<b>LG</b> 47 47	<b>P</b> ° °	e°°	Out TDBds 0 1 0 1
٥	<b>3</b>	6 /	- 0 7	<b>Z</b>	<b>2</b> 8 8 = 5	26 10 4 5	30	<b>5</b> 000	<b>IN20</b> 2 2 2	<b>LG</b>	<b>LG</b> 0	<b>Yds TD</b> 0 0
S S	9.4	4.0	0.0	<b>TD LG</b> 2 30 2 30	<b>AVG</b> 16.3 8.2 9.5	7.3 7.3 4.0	11.7	<b>AVG</b> 0.0	<b>E</b> 8.8	<b>5</b> 0 0	<b>D</b> 0	Opp 6 0 0
olis Colts		24	110	<b>SKYD</b> 4/17 4/17	,	37 8 4	362	, 0 0 0	<b>AVG</b> NET 44.6 40.8 44.6 40.8	<b>AVG</b> 6.5 6.5	<b>AVG</b> 0.0	<b>P</b> ° °
Indianapolis Colts		9 9	30 - 6	CMP YDS 31 362 31 362	<b>δ</b> ε ε ε ε ε ε ε ε ε ε ε ε ε ε ε ε ε ε ε	- 15 m m	31	<u>8</u>	YDS AV 223 44 223 44	<b>YDS</b> 13 13 13	<b>YDS</b> 0	Own Fum Lost Rec Yds 1 0 0 0 1 0 0 0 0
-				ATT CI 55 55	JING			SNO	δ 2 2 2	NS NO 2 2 2	8 NO 5 0	Fum Los 1
CNIHOLIA	D.Brown	A.Luck V. Ballard	T.Hilton Total	<b>PASSING</b> A.Luck Total	PASS RECEIVING R.Wayne C.Fleener D.Allen	I.Hilton D.Avery D.Brown V.Ballard	Total	INTERCEPTIONS J.Powers Total	<b>PUNTING</b> P.McAfee Total	PUNT RETURNS T.Hilton Returns	KICK RETURNS (t'back) Returns	<b>FUMBLES</b> ALuck Total
Ę	0	00	o — —	<b>RT</b> 103.0 103.0	<b>6</b> + 2 0 0	00000	000	<b>6</b> 0 0	<b>LG</b> 58 58	<b>6</b> 0 0	<b>P</b> • • •	Out TD Bds 0 0
9	<b>3</b> ₽	<u>6</u> o	, <sub>7</sub> 1	<b>Z</b>	<b>LG</b> 31t 24 6	5 2 4 4	9 31t	<b>5</b> 000	N20 4 4	<b>LG</b>	35 0 35 35	<b>Yds</b> 0
S AVG	6.3	11.4	6.2	3 31t 3 31t 3 31t	<b>AVG</b> 20.5 11.5 3.7	14.5 10.5 14.0 6.0	6.0	<b>AVG</b> 0.0 0.0	<b>NET TB</b> 43.3 0 43.3 0	5	5000	Opp 1 0
/ Packer		57	149	<b>SK/YD</b> 5/28 5/28	<b>YDS</b> 82 46 11	20 14 14 14	235	<b>YDS</b> 0	<b>AVG N</b> 45.1 4 4 45.1 4	<b>AVG</b> 4.8 4.8	<b>AVG</b> 31.7 0.0 31.7	<b>ds TD</b> 0 0 0 0
Green Bay Packers		2 /	24	CMP YDS 20 235 20 235	<b>δ</b> 4 4 ω α	7 6 6 7 7 7 7 7 7 7 7 7 7 7 7 7 7 7 7 7	7 7 7	8	<b>YDS A</b> 316 4 316 4	<b>YDS</b> 19	<b>YDS</b> 95 0	Own Fum Lost Rec Yds 0 0 0 0 0 0 0
5				<b>ATT CN</b> 32 32	IVING			SNO	NO / /	RNS NO	ON SNE	Fum Lo
RIISHING	A.Green	A.Rodgers C.Benson	J.Kuhn Total	<b>PASSING</b> A.Rodgers Total	PASS RECEIVING R.Cobb J.Jones J.Finley	J.Nelson G.Benson D.Williams D.Driver T.Crahtree	J.Kuhn Total	INTERCEPTIONS C.Hayward Total	<b>PUNTING</b> T.Masthay Total	PUNT RETURNS R.Cobb Returns	KICK RETURNS R.Cobb (t'back) Returns	<b>FUMBLES</b> C.Matthews Total

Visitor	Home	Visitor	Home
Packers	Colts	Packers	Colts
TOTAL FIRST DOWNS21	28	FGs - PATs had blocked0-0	0-0
By Rushing	00	Net Punting Average43.3	40.8
By Passing	16	: TOTAL RETURN YARDS (not inc. kickoffs). 19	13
By Penalty	4	No. and Yards Punt Returns4-19	2-13
THIRD-DOWN EFFICIENCY 4-13-31% 8-20-40%	8-20-40%	No. and Yards Kickoff Returns3-95	0-0
FOURTH-DOWN EFFICIENCY 0-0-0%	0-1-0%	: No. and Yards Interception Returns1-0	1-0
TOTAL NET YARDS356	464	PENALTIES Number and Yards9-89	9-100
Total Offensive Plays61	88	: FUMBLES Number and Lost0-0	1-0
Average gain per offensive play5.8	5.2	TOUCHDOWNS 4	က
NET YARDS RUSHING149	119	. Rushing1	-
Total Rushing Plays	30	. Passing3	2
Average gain per rushing play6.2	4.0	EXTRA POINTS Made-Attempts3-4	2-3
Tackles for a loss-number and yards2-6	3-6	: Kicking Made-Attempts3-3	<del>-</del>
NET YARDS PASSING207	345	Passing Made-Attempts0-1	0-1
Times thrown - yards lost att. to pass	4-17	: Rushing Made-Attempts	<del>-</del>
Gross yards passing235	362	FIELD GOALS Made-Attempts0-2	3-4
PASS ATT-COMP-INT32-20-1	55-31-1	RED-ZONE EFFICIENCY 3-3-100%	3-2-60%
Average gain per pass play 5.6	5.8	<b>GOAL-TO-GO EFFICIENCY</b>	3-4-75%
KICKOFFS Number-In EZ-Touchbacks 5-5-5	7-7-4	SAFETIES	0
PUNTS Number and Average7-45.1	5-44.6	: FINAL SCORE	30
Had Blocked0	0	TIME OF POSSESSION24:44	35:16

HOUSTON — Aaron Rodgers and the Green Bay Packers finally put it all together.

The reigning MVP set a career high and tied a franchise record with six touchdown passes and the Packers played their best game so far this season, beating previously unbeaten Houston 42-24 on Sunday night.

Jordy Nelson caught three touchdown passes and James Jones had two, including a beautiful, diving one-hander in the fourth quarter for the Packers (3-3). Tom Crabtree had the other, a 48-yarder that Rodgers threw just before taking a hit from Texans' outside linebacker Brooks Reed. Rodgers completed 24 of 37 passes for 338 yards. He tied Matt Flynn's franchise record for TD passes in a game, set in last year's regular-season

finale against Detroit with Rodgers resting on the sideline in advance of the playoffs.

Arian Foster scored two touchdowns, but ran for only 29 yards for the Texans (5-1).

Houston defensive end J.J. Watt sacked Rodgers, and fired up the fans by mimicking Rodgers" "championship belt" pose after the play. Watt came into the game with 7½ sacks, just behind Green Bay's Clay Matthews, who led the league with eight.

That didn't faze Rodgers, who eluded a rush from Connor Barwin and completed a 24-yard pass to Randall Cobb, who had seven catches for 102 yards. Jones made a diving, fingertip catch in the end zone just before the end of the first quarter for a 14-0 lead.

Foster finished a five-minute drive with a short touchdown run, but the Packers had a quick answer. Rodgers found Nelson with a 21-yard touch and the standard found the found foundation of the standard foundations.

down to cap a smooth drive that took less than four minutes. Rodgers completed 15 of 21 passes for 187 yards and was only sacked once in the first half. He connected with six receivers, and didn't miss

Greg Jennings, who sat out again with a groin injury.

Trailing 28-10, Texans rookie receiver Keshawn Martin made two first-down catches late in the third quarter and Foster scored again. Cobb returned the ensuing kickoff to the Packers' 43, and Rodgers went back to work. On third down, he scrambled to his right and threw to Crabtree, who was wide open and waltzed into the end zone to give the Packers a 35-17 lead.

Sam Shields intercepted Schaub and fans started filing for the exits, with more than 14 minutes remaining.

OFFICIALS — Referee: Jerome Boger (23); Umpire: Tony Michalek (115); Head Linesman: Ed Camp (134); Line Judge: Tom Stephan (68);

# Side Judge: Joe Larrew (73); Field Judge: Dyrol Prioleau (109); Back Judge: Tony Steratore (112); Replay Officiat: Mark Burns STARTING LINEUPS

	80 A.Johnson DE	76 D.Brown DE	74 W.Smith SLB	55 C.Myers ILB	62 A.Caldwell WLB	75 D.Newton CB	81 O.Daniels S	88 G.Graham LCB	8 M.Schaub RCB	86 J.Casey SS	23 A.Foster FS
Defense											
Offense	89 J.Jones	74 M.Newhouse	70 T.Lang	63 J.Saturday	71 J.Sitton	75 B.Bulaga	83 T.Crabtree	87 J.Nelson	12 A.Rodgers	20 A.Green	18 R.Cobb
	Defense	Offense Defense Offense 89 J.Jones LDE 99 J.Worthy WR 80 A.Johnson DE	Offense         Defense         Offense           89 J.Jones         LDE         99 J.Worthy         WR         80 A.Johnson         DE           74 M.Newhouse         NT         79 R.Pickett         LT         76 D.Brown         DE	Offense         Defense         Offense           89 Judnes         LDE         99 J.Worthy         WR         80 A.Johnson         DE           74 M.Newhouse         NT         79 R.Pickett         LT         76 D.Brown         DE           70 T.Lang         RDE         98 C.Willson         LG         74 W.Smith         SL	Offense         Defense         Offense           89 JJones         LDE         99 JWorthy         WR         80 AJohnson         DE           74 Milewihouse         NT         79 R.Plokett         LT         76 D.Brown         DE           70 T.Lang         RDE         98 C.Wilson         LG         74 W.Smith         SLB           63 J.Saturday         LOLB         53 N.Perry         C         55 C.Myers         ILB	Offense         Defense         Offense           89 JJones         LDE         99 JWorthy         WR         80 AJohnson         DE           74 M.Newhouse         NT         79 R-Pickett         LT         76 DBrown         DE           70 T.Lang         RDE         98 C.Wilson         LG         74 W.Smith         SLB           63 J.Saturday         LDL         53 N.Perry         C         55 C.Myers         ILB           71 J.Sitton         BLB         50 A.Hawk         RG         62 A.Caldwell         WLB	Offense         Defense         Offense         Offense           89 JJones         LD         99 JWorthy         WR         80 AJohnson         DE           74 M.Newhouse         NT         79 R-Pickett         LT         76 DBrown         DE           70 T.Lang         RDE         98 C.Wilson         LG         74 W.Smith         SLB           63 J.Saturday         LOLB         53 N.Perry         C         55 C.Myers         ILB           71 J.Sitton         BLB         50 A.Hawk         RG         62 A.Caldwell         WLB           75 B.Bulaga         MLB         51 D.Smith         RT         75 D.Newton         CB	Offense         Defense         Offense           89 JJones         LDE         99 JWorthy         WR         80 AJohnson         DE           74 M.Newhouse         NT         79 R.Pickett         LT         76 D.Brown         DE           70 T.Lang         RDE         98 C.Willson         LG         74 W.Smith         SLB           63 J.Saturday         LOLB         53 N.Perry         C         55 C.Myers         ILB           71 J.Sitton         BBB         50 A.Hawk         RG         62 A.Caldwell         WLB           75 B.Bulaga         MLB         51 D.Smith         RR         75 D.Newton         CB           83 T.Grabtree         ROLB         52 C.Matthews         F         R         75 D.Newton         S	Offense         Defense         Offense           89 JJones         LDE         99 JJWorthy         WR 80 AJohnson         DE           74 Milewihouse         NT         79 R-Pickett         LT         76 D.Brown         DE           70 T.Lang         RDE         98 C.Milson         C         55 C.Myers         LL           63 J.Saturday         LOLB         53 N.Perry         C         55 C.Myers         ILB           71 J.Sitron         BLB         50 A.Hawk         RG         62 A.Caldwell         WLB           75 B.Bulaga         MLB         51 D.Smith         RT         75 D.Newton         CB           83 T.Grabre         ROLB         52 T.Williams         TE         81 G.Daniels         S           87 J.Nision         LOB         38 T.Williams         TE         88 G.Ganham         LCB	Offense         Defense         Offense         Offense           89 J.Jones         LD         99 J.Worthy         WR         80 A.Johnson         DE           74 M.Newhouse         NT         79 R.Pricett         LT         76 D.Brown         DE           70 T.Lang         RDE         98 C.Wilson         C         5 C.Myers         LB           63 J.Saturday         LDLB         53 N.Perry         C         5 C.Myers         LB           71 J.Sitron         BLB         50 A.Hawk         RG         62 A.Caldwell         WLB           75 B.Bulaga         MLB         51 D.Smith         RT         75 D.Newton         CB           87 J.Oslon         LCB         38 T.Williams         TE         81 D.Daniels         S           12 A.Rodgers         RCB         37 S.Sinields         08 B.S.G.Graham         LCB	Offense         Defense         Offense         Defense           WR 89 JJones         LDE 99 J.Worthy         WR 80 J.Jones         P. P

GREEN BAY SUBSTITUTIONS— K 2 M.Crosby, 0B 6 G.Harrell, P 8 T.Masthay, WR 11 J.Boykin, S 22 J.McMillian, CB 24 J.Bush, CB 29 C.Hayward, FB 30 J.Kuhn, RB 33 B.Saine, S 43 M.Jennings, RB 44 J.Starks, LB 49 R.Francois, LB 54 D.Moses, LB 57 J.Lattimore, LB 59 B.Jones, LS 61 B.Goode, C/G 62 E.Dietrich-Smith, G/T 67 D.Barclay, DE 76 M.Daniels, WR 80 D.Driver, TE 82 R.Taylor, TE 88 J.Finley, LB 93 E.Walden, DE 96 M. Meal INACTIVES— S 28 S.Richardson, CB 31 D.House, LB 56 T.Manning, G 64 G.Van Roten, TE 84 D.Williams, WR 85 G.Jennings, DT 90

## FIELD GOALS (made ( ) & missed)

	<b>Total</b> 42 24	Home 0 0 10 17 17 24		입	0 0	0	0 0	-	0 0	0 0	0 0	0 0	17 4	37 10
		Ĭ			9	9	5	9	9	5	9	0-0	2-37	3-37
	000	Visitor 7 7 14 14 14 15 15 15 15 15 15 15 15 15 15 15 15 15		뜐	0	0	0	0	0	0	0	0	0	0
		Visito (1) (1) (1) (1) (1) (1) (1) (1) (1) (1)		OBH FF	0	0	0	0	0	0	0	0	0	0
<del>-</del>	<b>4</b> 14 ~			횽	0	2	0	0	0	0	0	0	0	10
(21	-			Sck	0-0	1-2	0-0	0-0	0-0	0-0	0-0	0-0	0-0	3-24
				Ħ	က	က	2	2	2	2	-	-	0	72
	<b>⊗</b>			틴	0	0	-	0	0	0	0	0	0	2
			<u>ā</u>	۷	-	-	0	0	0	2	0	-	0	20
	<b>1</b> 0 <b>2 8 8</b>	2) 28) 28) 344) 18)	official	5	2	2	2	2	2	0	_	0	0	25
S.Graham	<b>-</b> 14 0	Play Description (Extra Point) (Drive Info)  Misson 14 via Lass from Ardogers (McCrosby kick) (7-67, 2.04)  Judnes 6 via Lass from Ardogers (McCrosby kick) (6-56, 2.22)  Judnes 6 via Lass from Ardogers (McCrosby kick) (6-56, 2.22)  Judeson 14 via Lass from Ardogers (McCrosby kick) (7-78, 3.28)  Signatum 51 via Lass from Ardogers (McCrosby kick) (16-80, 6.44)  Arester 1 via Lun (5 Graham kick) (9-65, 3.48)  Arester 1 via Lun (5 Graham kick) (9-65, 3.48)  Arcaltree 48 via Lass from Ardogers (McCrosby kick) (15-80, 6.44)  Arcaltree 48 via Lass from Ardogers (McCrosby kick) (3-57, 2.18)  D. Dossy blocked punt recovery in end zone (5. Graham kick)	GREEN BAY DEFENSIVE STATISTICS		R.Pickett	C.Wilson	B.Jones	J.McMillian	J.Bush	E.Walden	N.Perry	D.Moses	C.Hayward	Totals
		(M.C (M.C (M.C (9-80 (9-80 (9-65 (9-65 (9-65 (M.C	S		0	0	0	က	0	0	-	0	0	0
		Play Description (Extra Point) (D. J.Nelson 14 Jul. pass from A Rodgers (J. Juleso 6 yd. pass from A Rodgers (M. A. Foster 1 vd. run (S. Garlam Rotk) (9-8). Juleson 21 yd. pass from A Rodgers (M. S. Garlam S fyd. Felid Goal (8-47-43)) Juleson 1 yd. pass from A Rodgers (M. A. Forster 1 yd. run (S. Garlam Rick) (9-8). Tr. Carlarte 48 yd. pass from A Rodgers (M. Julones 18 yd. pass from A Rodgers (M. Julones			0-0	0-0	0-0	0-0	0-0	0-0	<del>1</del> -0	0-0	0-0	0-0
		ctra	ֻ	뜐	0	0	0	0	0	0	0	0	0	0
		ss from from from from from from from from	1 B/	비	0	0	0	0	0	0	0	0	0	0
		d. pass pass yd. F. pass yd. F. pass yd. F. pass run yd. pass yd. F. pass yd.		OBH FF	0	0	0	0	2	2	0	0	0	0
		escri n 41 y n 41 y e y d. r 1 y d n 1 y d r r 1 y d r r 1 y d r r 2 y d y block	S B		1-12	9	0-0	0-0	0-0	1-10	0-0	0-0	0-0	0-0
	kers	lelso ones ones oraha araha lelso oste ones ones		Ħ	10	00	00	9	2	2	4	က	က	က
	Green Bay Packers Houston Texans	Z S S S S S S S S S S S S S S S S S S S		틴	2	0	0	0	-	-	0	0	0	0
	Bay ton T	Time 11:34 0:24 0:24 0:45 0:15 0:17 14:46 12:16 5:30		۷	2	0	7	0	-	2	-	0	0	-
	Green			5	00	00	-	9	4	က	က	က	က	2
		<u>t</u> 000000444												
	VISITOR: HOME:	Team Packers			A.Hawk	M.Jennings	M.Burnett	T.Williams	C.Matthews	J.Worthy	S.Shields	D.Smith	C.Woodson	M.Daniels

0

0-0

0

3 0-0 1

2

M.Neal

	ত	Green Bay Packers	ay Pa	ckers	,,						Hous	Houston Texans	exans			
RUSHING	-	ATT	YDS		AVG	_	ر ت	₽	RUSHING		ATT	YDS		AVG	ro P	2
A.Green		22	65		3.0	-	10	0	J.Forsett		7	,	47	6.7	17	0
A.Rodaers		2	17		8.5		15	0	A.Foster		17		56	1.7	.c	2
. I Starks		ĸ	÷	_	2.0		4	_	R Tate		c		14	4.7	-	ı C
J.Kuhn		2	. ~	. 9	30		. 73	0	M.Schaub		· -			0.0	0	0
Total		31	66		3.2		15	0	Total		28		06	3.2	17	2
×		>		_	_	5		늄	PASSING		CMP		SK/YD	TD LG	_	
A.Rodgers 37		24 33	338 2/	2/10	7	48t	0	133.8	M.Schaub	33	20	232	3/24	0 0	- 5	56.6
Total 37		24 33	338 2/	2/10	7 9	48t	0	0 133.8	Total	38 0	22		3/24	0 0	27 3	45.4
PASS RECEIVING		9	YDS		AVG	_	ار ا	2	PASS RECEIVING	VING	8		YDS	AVG	Ľ	5
J.Nelson		0	121		13.4	4,	41t	က	A.Johnson		∞ α		75	4.6	15	0
R.Cobb		~ cc	33		0.4-	-	† <del>*</del> ₹	> ~	O.Danlels G.Graham		າ ແ		5.5		17	o c
T.Crabtree		2	62		31.0	- 4	48t	1 —	K.Walter		0 0		28 2	14.0	- 91	0
J.Finley		2	77		0.9		=	0	J.Casey		2		27	13.5	15	0
A.Green		-	~	~	8.0		∞	0	K.Martin		۰ ۲		24	12.0	4 5	0 0
									J.roi seu A.Foster				<u> </u>	12.0	<u> </u>	o
Total		24	338		14.1	4	181	9	Total		22	2	255	11.6	27	0
INTERCEPTIONS		9 9	YDS	_	AVG	٦,	<b>ප</b> ු ද	<u>و</u>	INTERCEPTIONS	SNC	9		YDS	AVG	ГG	2
S.Shields		v <del>L</del>	ò 0		0.0		0 0	00								
Total		က	37		12.3		50	0	Total		0		0	0.0	0	0
PUNTING NO T.Masthay 4		YDS ,	<b>AVG</b> 42.8	30.4	-	_	N20 3	<b>5</b> 2	<b>PUNTING</b> D.Jones	<b>N</b> 4	<b>YDS</b> 206	<b>AVG</b> 51.5		<b>NET TB</b> 45.8 0	IN20 0	<b>LG</b>
(blocked) Total	- 2	171	34.2	300	30.4	0	o 60	22	Total	4	206	51.5		45.8 0	0	22
PUNT RETURNS I R.Cobb (out of bounds) Returns	<b>9</b> ~ − ~	<b>YDS</b> 23		<b>AVG</b> 7.7 0.0	<u>n</u> 000		<b>a</b> 5 0 5	٤٥٥٥	PUNT RETURNS K.Martin (downed) Returns	NS NO	7	1	<b>AVG</b> 19:0	5000	<b>2</b> 0000	<b>P</b> • • •
ETURNS	9	YDS	-	AVG	5		٦	5	KICK RETURNS	ž	•	YDS	AVG	5	ГG	₽
R.Cobb	က +	88		28.7	0 0		46	00	K.Martin			65	21.7	00	स्र	0
(t back) Returns	- ო	98		28.7	0 0		46	00	(t back) Returns	,	4 ω	65	21.7	00	3.0	00
FUMBLES Fun	n Los	Own Fum Lost Rec Yds		₽	Opp FF Rec		Yds TI	Out TD Bds	FUMBLES	FumL	Own Fum Lost Rec Yds	n Sc Yds	-	9 %	Yds	Out TDBds
Total (	0	0 0	0	0	0	0	0	0 0	M.Schaub Total		0 0	- 1	0 0	0 0	00	00
					Visitor	į	Home	ě						Visitor		Home

The Green Bay Packers' quarterback threw for 342 yards and three touchdowns in a 30-20 victory over the St. Louis Rams on Sunday. A week Rodgers set a couple firsts anyway, reaching 150 touchdown passes with the fewest interceptions in NFL history. Rodgers has thrown 42 intercepearlier, the numbers were a lot gaudier when he tied the franchise record with six touchdown passes and no picks.

tions, beating the record set by Dan Marino with 150 TDs and 69 picks.

He hit 81.1 percent of his passes, going 30 for 37 to set a single-game franchise record with a minimum of 35 attempts. The Packers were a season-best 9-for-15 on third-down conversions.

Randall Cobb caught two touchdown passes and Jordy Nelson had eight receptions for a season-best 122 yards and a TD for the Packers (4-3), who handed the Rams (3-4) their first home loss. Rodgers was sacked three times in the first half, but got the ball out a lot quicker the rest of the way and was 30 for 37 for 342 yards.

The Packers' depleted defense clamped down on Sam Bradford, too, allowing 342 yards, but limiting the damage. Rookie Casey Hayward made

his first start in place of injured Sam Shields and intercepted his fourth pass in three games.

The Packers, who were 15-1 last season, are above .500 for the first time after alternating losses and wins the first six weeks. A week earlier, they

ended the Texans' unbeaten start.

After dominating in time of possession in the first half, holding the ball for more than 18 minutes, the Rams ran just seven plays in the third quarter and were held to minus-7 yards while the Packers had 129 yards and 11:39 in time of possession.

Nelson wrapped up his second straight 100-yard game early in the third quarter, often picking on rookie cornerback Janoris Jenkins. Cobb threw a nice fake on Jenkins in the end zone on a 5-yard catch that put the Packers up 17-6 midway through the third, capping a 12-play, 80-yard drive to

OFFICIALS — Referee: Bill Vinovich (52); Umpire: Darrell Jenkins (76); Head Linesman: Dana MoKenzie (8); Line Judge: John Hussey (35); Side Judge: Don Carlsen (39); Field Judge: Jon Lucivansky (89); Back Judge: Rob Vernatchi (75); Replay Official: Tommy Moore open the half that lasted nearly seven minutes.

## STARTING LINEUPS

St. Louis Rams		11 B.Gibson LDE 91 C.Long	ГD	RDT	RDE	MLB	WLB	CB	CB	RCB	SS	ď
										OB		
	nse	79 R.Pickett	C.Wilson	E.Walden	A.Hawk	B.Jones	C.Matthews	T.Williams	C.Hayward	C.Woodson	M.Burnett	M. Jennings
kers	Defe	NT 79										
Green Bay Packers	Offense	89 J.Jones	74 M.Newhouse	70 T.Lang	63 J.Saturday	71 J.Sitton	75 B.Bulaga	88 J.Finley	87 J.Nelson	12 A.Rodgers	20 A.Green	18 B Cohh
		WR	느	5	ပ	BG	R	出	WR	89	89	WR

GREEN BAY SUBSTITUTIONS — K 2 M.Crosby, P 8 T.Masthay, WR 11 J.Boykin, S 22 J.McMillan, CB 24 J.Bush, S 28 S.Richardson, FB 30 J.Kuhn, CB 31 D.House, LB 49 R.Francois, LB 54 D.Moses, LB 56 T.Manning, LB 57 J.Lattimore, LS 61 B.Goode, C/G 62 E.Dietrich-Smith, 6/T 67 D.Barday, DE 78 M.Daniels, WR 80 D.Driver, TE 82 R.Taylor, TE 83 T.Crabtree, TE 84 D.Williams, DE 96 M.Meal, DE 99 J.Worthy.

DIO NOT PLAY — 0.08 G. Harrell, RB 44 J.Starks. INACTIVES — RB 34 J.White, CB 37 S.Shields, LB 53 N.Perry, G 64 G.Van Roten, WR 85 G.S.Enields, LB 8Rail.

	FIELD GOALS (made ( ) & missed) (48) G.2uerlein (50) (43)	$\begin{array}{cccccccccccccccccccccccccccccccccccc$	Play Description (Extra Point) (Drive Info)         Visitor         Home           Alchelins Golf (17-23, 303)         3         3           All Alesion 3 vd. pass from A Rodgers (McCrosby kick) (5-80, 2:15)         7         7           All Alesion 3 vd. pass from A Rodgers (McCrosby kick) (12-80, 5:26)         10         3           G.Zuerlein 43 vd. Field Goal (12-65, 5:26)         10         10         8           G.Zuerlein 43 vd. Field Goal (12-65, 5:26)         10         6         10         6           M.Crosby 24 vd. Field Goal (10-57, 4:29)         6.20         20         12         2         6           A. Lackson 6 vd. rand (5-40, 3:02)         2.0         13         3         13         13           A. Locksby 48 vd. Field Goal (14-2, 0:18)         4.0         5:02)         2         13         13           A. Pettis 3 vd. pass from S. Bradford (6. Zuerlein kick) (10-77, 1:34)         30         20         20	AY DEFENSIVE STATISTICS (official)	FR Int PD UT A TFLTT Sck QBH FF FR	3 0 0 0-0 0 M.Jennings 3 0 0 3	-0 0 0 0 0-0 0 C.Wilson 1 2 0 3 0.5-0 1 0 0 0-0 0	-0 1 0 0 0-0 0 J.McMillian 1 1 0 2 0-0 0 0 0-0 0	) 0 0 0 0-0 1 D.House 1 0 0 1 0-0 0 0	0 0 0 0-0 0 D.Moses 1 0 0 1 1-0 0 0 0 0	0 0 0 1-0 1 M.Neal 1 0 0 1	0 0 0 0-0 0 J.Worthy 0 1 0 1 0-0 0 0 0 0 0	
	(47) 58WR (23) (48)	Packers lams	Play Description (Extra Point) (Drive In Calderlin Roy M. Fleid Goal (7-23, 3:08).  J. Melson 3 yd. Jend Goal (7-23, 3:08).  J. Morosby 47 w. Fleid Goal (6-20, 3:06).  G. Zuerlein 43 yd. Fleid Goal (12-65, 5:22).  M. Crosbb 5 yd. Arss from A. Rodges (M. Crosb Cobb 5 yd. Arss from A. Rodges (M. Crosby 23 yd. Heid Goal (10-57, 4:25).  S. Jackson 6 yd. run (G. Zuerlein Kkh) (6-80, 7. Krobo) 39 yd. Apass from A. Rodges (M. Crosby 48 yd. Heid Goal (4-2, 0:18).  A. Pettis 3 yd. Fleid Goal (4-2, 0:18).	GREEN BAY DEFEN		1 12 0.5-0 3 0 0 0-0 (	) 0-0 0 0 0-0 6 0	0 8 0-0 1 0 0 0-0 (	0 0 0 0 0 0 0 0 0 0 0 0 0 0 0 0 0 0 0 0	) 0-0 0 0 0-0 9 0	0 5 0-0 0 0 0 1-0 1	1 4 0-0 0 0 0 0-0 (	
a.Jeiiiiigs, Di 30 b.haji.	M.Crosby (47) 5	VISITOR: Green Bay Packers HOME: St. Louis Rams	Team         Otr Time           Packers         1 7.38           Packers         1 2.17           Packers         1 2.17           Bans         2 0.40           Packers         3 8.04           Packers         4 8.50           Packers         4 8.50           Packers         4 11.52           Packers         4 11.52           Packers         4 11.52           Packers         4 11.52           Packers         4 11.53           Rams         4 0.15		U A I	E.Walden 8 4	A.Hawk 8 1	B.Jones 2 6	M.Burnett 6 1	C.Woodson 5 1	C.Hayward 3 2	R.Pickett 3 1	

0-0 0 0 က

1-9 4

2 2

C.Matthews

	₽ P	-	0	0	0	-	H	82.4	82.4	2	0	0	0	0	0	-	0	-	2	0	<b>LG</b> 55 55	<b>6</b> 0 0	<b>6</b> 0000	Out TDBds	0
	re Fe	19	=	14		19	Z	-	-	5	15	10	26	20	22	4	2	26	LG	0	N20 	<b>LG</b>	25 27 29 32 32 32 32 32 32 32 32 32 32 32 32 32		0 0
	5	4.8	4.5	14.0	1.0	4.9	_	56	26	ر و	0	6.5	24.3	14.3	15.5	8.5	2.5	12.1	AVG	0.0	<b>E</b> ° °	ე ო ო	ñ 0 0 0 0	Opp Rec	0
sms	A						SK/YD TD	3/9 1	3/9 1	S AVG								_		0	<b>NET</b> 42.0 42.0	<b>AVG</b> 0.0	<b>AVG</b> 25.0 32.0 0.0		0 0
St. Louis Rams	YDS	57	36	14		108	YDS SK		255	YDS	09	26	73	43	31	17		255	YDS		<b>AVG</b> 49.5 49.5		YDS A 50 20 32 32 32 32 32 32 32 32 32 32 32 32 32		1 0
St. L	ATT	12	00	_	_	22	CMP	21	21	8	5	4	က	က	2	2	2	21	8	0	<b>YDS</b> 99 99	XDX C		Own FumLost Rec Yds	0
							ATT	34	34	VING									SNO		<b>N</b> 2 2	ž	ž	Fuml	0
	RUSHING	S.Jackson	D.Richardson	C.Givens	l.Pead	Total	PASSING	S.Bradford	Total	PASS RECEIVING	B.Gibson	S.Smith	C.Givens	D.Richardson	B.Quick	A.Pettis	L.Kendricks	Total	INTERCEPTIONS	Total	<b>PUNTING</b> J.Hekker Total	PUNT RETURNS A.Pettis Returns	KICK RETURNS C.Givens I.Pead (†back) Returns	FUMBLES R.Turner	S.Bradford
	₽	0	0	0	0	0	H	132.2	132.2	Ω	-	2	0	0	0	0	0	က	5	00	<b>LG</b> 42 42	<b>6</b> 00	<b>6</b> 000	Out TD Bds	
	ГG	15	19	6	-	19	Z	0	0	5 D	52	39t	17	13	8	16	2	25	<b>5</b> 6	00	<b>IN20</b> 2 2 2 2	<b>LG</b> 55	<b>LG</b> 23 0		
	AVG	<del>~</del>	19.0	5.3	0.0	2.7	TD LG	3 52		AVG	15.3	1.1	8.8	7.3	15.5	0.9	2.0	11.4	AVG	0.0	<b>T TB</b> 7 0 7 0 7	5	5000	Opp FF Rec	
ackers		35				70	SK/YD T	3/10	3/10	YDS A	122 1					16 1	2	342 1		00	7 38.7 7 38.7	<b>AVG</b> 15.0	<b>AVG</b> 23.0 0.0	5	
<b>Green Bay Packers</b>		20		e	2	56	CMP YDS S	342		NO		<b>∞</b>	9	4	2	-	<b>.</b>	30	NO YI		<b>S AVG</b> 6 38.7 6 38.7	<b>YDS</b> 15	<b>YDS</b> 23 0	Own Fum Lost Rec Yds	
Gre	ATT	- 4						37 30	37 30												3 116 3 116	<u>8</u>	<b>O</b> - 4 -	mLost	
							ATT	(.)	.,	EIVING									TIONS		Z	TURNS	URNS		
	RUSHING	A.Green	R.Cobb	J.Kuhn	A.Rodaers	Total	PASSING	A.Rodgers	   Lotal	PASS RECEIVING	J.Nelson	R.Cobb	J.Jones	A.Green	J.Finley	J.Kuhn	D.Driver	Total	INTERCEPTIONS	otal	PUNTING T.Masthay Total	PUNT RETURNS R.Cobb Returns	KICK RETURNS R.Cobb (tback)	FUMBLES	

Visitor	Home	Visitor	Home
Packers	Rams	Packers	Rams
TOTAL FIRST DOWNS22	19	: FGs - PATs had blocked0-0	0-0
By Rushing	7	Net Punting Average38.7	45.0
By Passing	Ξ	: TOTAL RETURN YARDS (not inc. kickoffs) 15	0
By Penalty	-	No. and Yards Punt Returns1-15	0-0
THIRD-DOWN EFFICIENCY 9-15-60% 4-11-36%	4-11-36%	No. and Yards Kickoff Returns1-23	3-82
FOURTH-DOWN EFFICIENCY0-0-0-0%	1-3-33%	: No. and Yards Interception Returns1-0	0-0
TOTAL NET YARDS402	354	PENALTIES Number and Yards3-30	6-30
Total Offensive Plays 66	29	: FUMBLES Number and Lost0-0	1-0
Average gain per offensive play6.1	0.9	TOUCHDOWNS3	2
NET YARDS RUSHING70	108	: Rushing	-
Total Rushing Plays26	22	. Passing 3	-
Average gain per rushing play2.7	4.9	EXTRA POINTS Made-Attempts3-3	2-5
Tackles for a loss-number and yards4-9	1-5	: Kicking Made-Attempts3-3	2-5
NET YARDS PASSING332	246	FIELD GOALS Made-Attempts3-4	2-5
Times thrown - yards lost att. to pass 3-10	3-9	: RED-ZONE EFFICIENCY 2-3-67%	2-3-67%
Gross yards passing 342	255	GOAL-TO-GO EFFICIENCY2-3-67%	1-1-100%
PASS ATT-COMP-INT37-30-0	34-21-1	SAFETIES	0
Average gain per pass play 8.3	9.9	: FINAL SCORE	20
KICKOFFS Number-In EZ-Touchbacks 7-6-3	5-5-4	TIME OF POSSESSION32:58	27:02
PUNTS Number and Average3-38.7	2-49.5		

GREEN BAY, Wis. — After three tough weeks on the road, the Green Bay Packers were finally supposed to have it easy. They were at Lambeau Field, their offense was clicking and, best of all, they had the Jacksonville Jaguars, the NFL's worst team. So much for that.

**GREEN BAY 24, JACKSONVILLE 15** 

Looking flat and out of sync much of the afternoon Sunday, the Packers needed another score from special teams, a 4-yard touchdown pass from

Aaron Rodgers to Donald Driver in the fourth quarter and a makeup field goal by Mason Crosby to hold off the Jaguars in a 24-15 win. It was the third straight win for the Packers (5-3) and their 16th in their last 17 games at Lambeau.

The Packers were without their two best receivers, with Jordy Nelson joining Greg Jennings on the inactive list with a hamstring injury. Charles Woodson also was on the sidelines, with a broken collarbone.

Still clinging to a 14-12 lead after Crosby's 32-yard field goal attempt bonked off the upright with less than two minutes left in the third quarter, as a big-play threat.

But the Packers are better equipped than most teams to overcome injuries, particularly now that Randall Cobb has emerged to join James Jones

The Jaguars marched to the Green Bay 12, only to stall on back-to-back incompletions by Blaine Gabbert. Josh Scobee kicked his third field goal the Packers finally found their rhythm on a seven-play, 52-yard drive that ended with Rodgers' TD pass to Driver.

A quick three-and-out gave the Jaguars the ball back with a chance to make things interesting. After Gabbert's first two passes to Justin Blackmon of the day, but then booted the kickoff out of bounds, giving the Packers the ball at their own 40 with less than 7 minutes left.

from midfield fell incomplete, they finally connected on the third try for a 6-yard gain. They went for it on fourth down, but the only player who got near the ball was Green Bay cornerback Tramon Williams.

The Packers padded their lead with 28 seconds left on Crosby's 25-yard field goal, set up by a 38-yard pass interference call on Jaguars cornerback. William Middleton four plays earlier.

OFFICIALS — Referee: Carl Cheffers (61); Umpire: Undrey Wash (96); Head Linesman: Kent Payne (79); Line Judge: Thomas Symonette (100); Side Judge: Laird Hayes (125); Field Judge: Jimmy Buchanan (86); Back Judge: Todd Prukop (30); Replay Official: Charles Stewart

	Green Bay Packers	Offense Defense	LDE	F	LOLB	BLB	MLB	ROLB	CCB	RCB	2 A.Rodgers SS 42 M.Burnett	FS	CB
JPS			WR 8	LT 7	LG 7	9	RG 7	RT 7	TE 8	WR 1	QB 1	RB 2	TE 8
STARTING LINEUPS								λí			uc		-=
		nse	J.Mincey	T.Alualu	C.Mosley	A.Lane	J.Stanford	P.Posluszn	R.Allen	A.Ross	29 W.Middleton	D.Landry	C.Prosinsk
	ĽS	Defe	94	93	66	92	22	21	20	3	53	56	42
	ille Jagus		FDE	П	DI	RDE	0LB	MLB	0LB	CCB	RCB	SS	S
	Jacksonville	Offense	84 C.Shorts	75 E.Monroe	60 M.Brewster	63 B.Meester	77 U.Nwaneri	78 C.Bradfield	89 M.Lewis	80 M.Thomas	11 B.Gabbert	23 R.Jennings	14 J.Blackmon
			WR	느	ГG	ပ	BG	H	出	WR	OB OB	88	WR

GREEN BAY SUBSTITUTIONS— K 2 M.Crosby, P 8 T.Masthay, WR 11 J.Boykin, S 22 J.McMillian, CB 24 J.Bush, S 28 S.Richardson, RB 34 J.White, RB 44 J.Starks, LB 49 F.Francois, LB 54 D.Moses, LB 65 T.Manning, LB 57 J.Lattimore, LS 61 B.Goode, C/G 62 E.Dietrich-Smith, G/T 67 D.Barctay, DF 78 M.Danies, WR 80 D.Driver, TE 82 R.Taylor, TE 83 T.Crabtree, DE 96 M.Neal, DE 98 C.Wilson, DE 99 J.Worthy, DID NOT PLAY — 08 6 G.Harrell, G 64 G.Van Roten, INACTIVES — DB 21 C.Woodson, FB 30 J.Kuhn, CB 37 S.Shields, LB 53 N.Perry, WR 85 G.Jennings, WR 87 J.Nelson.

	<b>Total</b> 15 24	Home    14
	<b>b</b> 000	Visitor 3 3 3 3 3 4 4 4 4 4 4 4 4 4 4 4 4 4 4
25)		A D D D D D D D D D D D D D D D D D D D
32RU (25)	<b>4</b> ∞0	Hao 0 0 0 0 0 0 0 0 0 0 0 0 0 0 0 0 0 0 0
32	-	Sck 3 3 0-0 2 0-0 1 0-0 1 0-0 0-0 0-0 0-0 0-0 0-0 0-0
	<b>m</b>  00	<u>_</u>
		<b>Cial</b>
	<b>0</b>  6 ~	<u> </u>
FIELD GOALS (made ( ) & missed) M.Crosby	10.7	Play Description (Extra Point) (Drive Into)   Chicker
TS (		int) (D. 3:36) (See S. 4:36) (M. 3:36) (M. 3:36) (M. 3:36) (M. 3:32) (M. 3:3
GOA		Licophe   April   Control   Contro
		Xtra   A.R.Coval (7) (2) (2) (3) (4) (4) (4) (4) (4) (4) (4) (4) (4) (4
ш		N B N D D D D D D D D D D D D D D D D D
		escription (E 88 yd. Held 6 89 yd. Held 6 89 yd. Held 6 89 yd. Held 6 80 yd. Held 6 80 yd. Held 6 80 yd. Held 6 90
(32)	II.	Description 19
(38) (22) (32)	Jacksonville Jaguars Green Bay Packers	Name
(38)	ville	FI.
	ckson een B	1
	Jac	P 0 0 0 0 0 0 0 0 4 4 4 4 1
J.Scobee	VISITOR: HOME:	Team Jaguars Packers Packers Jaguars Jaguars Jaguars Jaguars Packers Jaguars Packers A. Hawk M. Jennings R. Pickett C. Hayward T. Williams C. Matthews C. Matthews C. Wilson

	2	0	0	0	0	H	30.6	93.1	Ð,	0	-	0	0	-	0	0	2	₽,	0	<b>LG</b>	92	₽°°	000	٤٥٥٥٥	Out 0 0 0 0 0 0 0 0 0 0 0 0 0 0 0 0 0 0 0
	re E	7	00	4	œ	Z	00	0	P	31	14	12	20	9	6	6	31	ا ا	0	IN20 1	-	<b>_</b> 000	000	29 0 0 5 5 5 5 5 5 5 5 5 5 5 5 5 5 5 5 5	<b>DT</b> 8 <b>b</b> 7
	(5	2	0	က	2	១	33	3,6	C5	-	9	0	0	0	0	0	2	o ·	0.0	면 -	-	ပ္က လ ဝ	0 0	ñ	Opp 0 0 0 1 1 1 1 1 1 1 1 1 1 1 1 1 1 1 1 1
kers	AVG	2.5	8.0	<del>-</del>	2.5	6	4 6	2 2	A	Ξ	5.6	7.	12.0	5.0	9.0	o o	8.5	AVG	O	<b>NET</b> 41.0	41.0	_ 	000	<b>28.5</b> 0.0 0.0 8.5	1 0 0 0 0 0 0 0 0 0 0 0 0 0 0 0 0 0 0 0
y Pac	YDS	24	∞	4	99	S SK/Y	6 2/14	8	YDS	78	28	28	24	10	6	6	186	YDS	0	<b>AVG</b> 45.0	45.0	<b>AVG</b> 0:0	0.0	AVG 28.5 0.0 0.0 28.5	<b>E</b> 0 0
Green Bay Packers	ATT	22	-	က	56	CMP YDS	22 186	8	9	7	2	4	2	2	-	-	22	9	0	-	225 4	YDS	000	YDS 57 0 0 0 57	Own 1 1 0 0 0 0 0 0 1 1 1 0 0 1 1 1 0 0
້ອ	٩					ATT CIN	35	36	(5											NO YI	5 2	<u>8</u>		8 2 - 2 2	mLost 1 1 1 1 0 0 0 0 0 0 1 1 1 1 1 1 1 1 1 1
						Ā			EIVIN									TIONS		z		URNS		JRNS	Z
	RUSHING	A.Green	J.Starks	A.Rodgers	_otal _	PASSING	A.Rodgers T.Maethay	Fotal	PASS RECEIVING	J.Jones	R.Cobb	A.Green	J.Finley	D.Driver	J.Starks	J.Boykin	Fotal	INTERCEPTIONS	Total	PUNTING F.Masthay	<b>Fotal</b>	PUNT RETURNS R.Cobb (downed)	(ťback) Returns	KICK RETURNS R.Cobb (out of bounds) (tback) Returns	FUMBLES A.Rodgers M.Burnett B.Jones Total
-	_	_	0	_	_	_		_	_	_	_	_	_	_	_		_		_		_			00000	
	F					F	9.08	9.08	F									₽,		_	) 57	<b>E</b> ° °		F	Out 0 0 0 0 0 0 0 0 0 0 0 0 0 0 0 0 0 0 0
	Ę	21	2	0	21	≥		0	Ę	35	24	36	12	16	16	<b>/</b> +	36	rg	0	0 0 0 0		<b>L</b> 000	00	25 0 25 25	XdS 0 0 0
	AVG	3.5	1.5	0.0	3.1	TD LG	33	36	AVG	14.5	9.3	16.8	4.8	10.5	9.0	7.0	11.2	AVG	0.0	<b>18</b>		2 ° 0	0 2	50000	Opp F Rec 0 0 0 0 1 1
Jacksonville Jaguars	Æ					SK/YD TI	2/24 1	2/24 1				_	_		<del>-</del>			-	_	30.5 0.0	30.5	<b>AVG</b> 0.0	0.0	<b>AVG</b> 24.5 17.5 0.0 21.0	<b>P</b> 0 0 0 0 0
ville Ja	YDS	29	က	0	62		303 2/	303 2/	YDS	116	56	9	19	21	₽		303	YDS	0	<b>AVG</b> 40.6	33.8		00	•	<b>Kds</b>
ckson	ΔŢ	17	2	-	20	CMP YDS	27 3	27 3	9	00	9	4	4	2	-		27	9	0	<b>YDS</b> 203	203	YDS 0		YDS 49 35 0 84	Own st Bec 1 1 0 0 0 0 0 0 0 1 1 1 1 1 1 1 1 1 1
Ja						ATT C	49	49	<u>5</u>									S		0 2 1	9	8		<b>8</b> 8 8 4 4	Own Fum Lost Rec Yd 1 0 1 1 1 0 0 0 0 0 0 0 0 0 0 0 0 0 0
						٧			PASS RECEIVING									INTERCEPTIONS				PUNT RETURNS M.Spurlock (out of bounds)		KICK RETURNS (Toston A.Spurlock t'back) Returns	ш

Visitor Home	Visitor	Home
Jaguars Packers	Jaguars	Packers
TOTAL FIRST DOWNS	FGs - PATs had blocked0-0	0-0
By Rushing	Net Punting Average30.5	41.0
By Passing14 9	TOTAL RETURN YARDS (not inc. kickoffs)0	0
By Penalty 3 6	: No. and Yards Punt Returns	1-0
THIRD-DOWN EFFICIENCY 5-16-31% 5-13-38%	: No. and Yards Kickoff Returns4-84	2-57
FOURTH-DOWN EFFICIENCY 0-2-0% 0-1-0%	No. and Yards Interception Returns0-0	0-0
TOTAL NET YARDS341 238	: PENALTIES Number and Yards7-77	5-33
Total Offensive Plays71 64	FUMBLES Number and Lost3-1	1-1
Average gain per offensive play4.8 3.7		က
NET YARDS RUSHING 62 66	: Rushing0	0
Total Rushing Plays20	Passing	2
Average gain per rushing play3.1 2.5	: Blocked Punt0	-
Tackles for a loss-number and yards1-2	EXTRA POINTS Made-Attempts0-1	3-3
NET YARDS PASSING 279 172	: Kicking Made-Attempts0-0	3-3
Times thrown - yards lost att. to pass	: Passing Made-Attempts0-1	0-0
Gross yards passing	FIELD GOALS Made-Attempts3-3	1-2
PASS ATT-COMP-INT49-27-0 36-22-0	: RED-ZONE EFFICIENCY	2-4-50%
Average gain per pass play 5.5 4.5	<b>GOAL-TO-GO EFFICIENCY</b>	2-2-100%
KICKOFFS Number-In EZ-Touchbacks5-2-2 5-3-1	: SAFETIES	0
PUNTS Number and Average6-33.8 5-45.0	FINAL SCORE15	24
•	: TIME OF POSSESSION	20.12

Arizona kicked a 20-yard field goal to pare what had been a 17-point lead to a touchdown, Tom Crabtree chugged 72 yards for a late third-quarter Packers coach Mike McCarthy gave his banged-up team the whole week off after the Packers beat Arizona 31-17 Sunday. Less than a minute after GREEN BAY, Wis.— The Green Bay Packers had a powerful incentive to beat the Arizona Cardinals. score that sealed the victory. Green Bay (6-3) takes a four-game winning streak into the bye, which it desperately needs. Greg Jennings, Charles Woodson and Cedric Benson headline a laundry list of injured Packers, and three more got hurt against Arizona. Clay Matthews tweaked his hamstring, Bryan Bulaga hurt his hip and Jordy Nelson, who missed last week's game and much of practice this week with a bad hamstring, injured his ankle.

The Packers are second in the NFC North behind Chicago, with five of their last seven games against division opponents.

Criticized all year for their anemic efforts on the ground, the Packers broke free for 176 yards, their most since gaining 202 against Cleveland on Oct. 25, 2009. Four players — Aaron Rodgers, Randall Cobb, James Starks and Alex Green — had 25-plus yards rushing, the first time that's happened since 2003.

All that running must have left them tired, however, because the Packers came out sluggish in the second half. They failed to pick up a first down The Cardinals caught a break when LaRod Stephens-Howling was tripped up behind the line of scrimmage only to land on a Packer instead of on any of their first four drives, and got only a 33-yard field goal from Mason Crosby despite getting the ball at their own 48, Arizona's 17 and midfield.

the ground. He got up and kept going for a 5-yard gain, and the ruling was upheld on review because officials said only his wrist had hit the ground. On the next play, Larry Fitzgerald shook off tackles by Tramon Williams, M.D. Jennings and Dezman Moses for a 31-yard touchdown that cut Green Bay's lead to 24-14.

With Matthews in the locker room with a hamstring injury, John Skelton went 7 of 9 as he moved the Cardinals 74 yards to the Green Bay 2. But Stephens-Howling was stuffed on third-and-1, forcing Anizona to settle for a 20-yard field goal that cut the lead to 24-17.

Two plays later Crabtree caught the ball at the Green Bay 45 and rumbled up field, glancing over his shoulder to make sure Paris Lenon and

They didn't — barely — and Crabtree tumbled into the end zone. William Gay weren't going to catch him.

OFFICIALS — Referee: Walt Coleman (65), Umpire: Roy Ellison (81); Head Linesman: Jerry Bergman (91); Line Judge: Michael Spanier (90); Side Judge: Rick Patterson (15); Field Judge: Greg Gautreaux (80); Back Judge: Greg Yette (38); Replay Official: Bill Spyksma

	Bay Packers	Defense			LOLB 93 E.Walden								CB 31 D.House
	Green	Offense	9 J.Jones	74 M.Newhouse	0 T.Lang	53 J.Saturday	1 J.Sitton	5 B.Bulaga	8 J.Finley	8 R.Cobb	2 A.Rodgers	4 J.Starks	7 J.Nelson
			õ	7	7	6	7	7	õ	~	÷	4	8
STARTING LINEUPS			WR	5	re	O	RG	RT	世	WR	QB	RB	WR
ST		efense	33 C.Campbell	30 D.Dockett	50 O.Schofield	51 P.Lenon	58 D.Washington	34 S.Acho	1 P.Peterson	22 W.Gay	24 A.Wilson		23 J.Fleming
	s B	۵	0,	0,	В								
	rdin		DE	Ы	LOLB	ILB	EB	ROL	LCB	RCB	SS	S	CB
	Arizona Cardinals	Offense	11 L.Fitzgerald	74 D.Batiste	71 D.Colledge	63 L.Sendlein	72 R.Ohrnberger	70 B.Massie	84 R.Housler	85 E.Doucet	19 J.Skelton	36 L Stephens-Howling	12 A.Roberts
			WR	느	EG	ပ	RG	FI	世	WR	OB OB	89	WR

GREEN BAY SUBSTITUTIONS — K 2 M.Crosby, P 8 T.Masthay, WR 11 J.Boykin, RB 20 A.Green, S 22 J.McMillian, CB 24 J.Bush, S 28 S.Rchardson, RB 34 J.White, LB 49 R.Francois, LB 54 D.Moses, LB 56 T.Manning, LB 57 J.Lattimore, LS 61 B.Goode, C/G 62 E.Dietrich-Smith, G/T 67 D.Barciay, DE 76 M.Daniels, WR 80 D.Driver, TE 82 R.Taylor, TE 83 T.Crabtree, TE 84 D.Williams, DE 96 M.Neal, DE 98 C.Wilson.

DID NOT PLAY — OB 66 Lharrell, G 64 Cvan Rotten, INACTIVES — DB 21 C.Woodson, FB 30 J.Kuhn, CB 37 S.Shields, LB 53 N.Perry, LB 58 F.Zombo, WR 85 G.Jennings, DE 99 J.Worthy.

J.Feely		,		(20)	_	,	44		DGC	DALS	(made ()	FIELD GOALS (made ( ) & missed) M.Crosby	~ ~				440	44WL (33)	<u>~</u>		
VISITOR: HOME:	Ari; Gre	zona en B	Car 3ay F	Arizona Cardinals Green Bay Packers	S							7 0 1	<b>u</b> ⊳‡		<b>w</b>  000		<b>4</b> 00		O	<b>L</b> 000	<b>Total</b> 17 31
Team Packers Cardinals Packers Packers Packers Cardinals Cardinals	- 22 2 2 2 2 2 2 2 2 2 2 2 2 2 2 2 2 2	Fime 5:31 13:26 7:44 1:54 13:12 8:21 0:50		Play R.Cot J.Jon M.Crc L.Fitzi J.Feel	Des bbens phens bb 21 es 28 es 28 sby 3 geralc y 20 y 20	Play Description (Extra Point) (I R.Cobb 13 vg. pass from A.Rodgers (I Sephens-Howling 1 vd. run (J. Feel) A.Lones 29 vd. pass from A.Rodgers (I M.Crosby 33 vd. Fled Goal (4-2.0 cb) F. Hrggerdd 31 vd. pass from J.Skeltor, I. Fleey 20 vd. Fleid Goal (14-2.0 cb) I. Fleey 20 vd. Fleid Goal (14-2.0 cb)	on (I ass fr ling 1 ass fr ass fr Field Field d. pas 31d Go	Extra om A yd. r om A om A Goal Goal Ss fro	".Rod ".Rod ".Rod ".Rod ".Rod ".Rod ".Rod ".Rod ".Rod ".Rod ".Rod ".Rod ".Rod ".Rod ".Rod ".Rod ".Rod	int) ( gers ( J.Feel) gers ( gers ( gers ( 0:45 Skelto 5:11;	Play Description (Extra Point) (Drive Info) R. Cobb 13, vp. pass from A Rodgers (M.Crosby Wall 21.2; Stephens-Howling 1 yd. run (J.Feely kick) (3-43, 1.2; A. Jonnes 29, vp. pass from A Rodgers (M.Crosby kick) (M.Crosby 33 yd. Fleid Goal (4-2, 0-45) M.Crosby 33 yd. Fleid Goal (4-2, 0-45) M.Crosby 33 yd. Fleid Goal (1-2, 5-11) M.Crosby 60 yd. Fleid Goal (1-3, 5-11)	Play Description (Extra Point) (Drive Info)  Chobb 134, Jass from A Rodgers (M.Crosby kick) (11-84, 4:49)  L. Stephens-Howling 194 run (J. Feely kick) (3-43, 1:27)  R. Cobb 21 yd, pass from A Rodgers (M.Crosby kick) (12-80, 5:42)  M.Crosby 33 yd, Fleid Goal (4-20, 0-48)  M.Crosby 33 yd, Fleid Goal (4-20, 0-48)  L. Filzgeard 31 yd, pass from A Listelton (J. Feely Kick) (8-87, 2:55)  J. Feely 20 yd, Fleid Goal (11-74, 5:11)  T. Crabtree 72 yd, Fleid Goal (11-74, 5:11)	4:49) 5:42) 39) 55)						Visitor 7 7 7 7 7 7 7 7 7 7 7 7 7 7 7 7 7 7 7	0	Home 7 7 14 21 24 24 24 31
					9	HEE	N.	ΜŽ	Ы	FEN	SIVE ST	GREEN BAY DEFENSIVE STATISTICS (official)	(offic	ial)	_						
	5	۷	H	디	Sck	임	QBH FF	띮		Int PD	ō		5	۷	티	티	Sck	QBH FF		띮	Int PD
B.Jones	9	(7)	~	٠,	0-0	0	0	0	0	0-0	,	J.McMillian	က	0	0	က	9	0	0	0	0-0
M.Burnett	9	_	_	0	-0	0-0	0	0	0	0-0	1 M.Da	4.Daniels	2	-	-	3	1-10	-	0	0	0 0-0
C.Hayward	2	_	_	9 0	200	0	_	0	0	0-0	2 C.Wilson	lson	2	-	0	က	9	0	0	0	0-0-
D.House	4	_	_	0	9	0-0-0	0	0	0	0-0	1 M.Jei	M.Jennings	-	2	0	က	9	0	0	0	0-0
A.Hawk	က	_	_	0	0	0-0-0	0	0	0	0-0	0 M.Neal	g	2	0	-	2	1-10	2	0	0	0-0
E.Walden	2	2	٥,	1	<u>-</u>	0-0	0	0	_	1-2	1 T.Wil	r.Williams	2	0	0	2	9	0	0	0	0 0-0
R.Pickett	_	(T)	~	0	-	0-0-	0	0	0	0-0	0 C.Ma	3.Matthews	0	0	0	0	9	2	0	0	0-0
D.Moses	0	4	-	4	-0	0-0	0	0	0	0-0	0 Totals	als	33	20	2	59 2	2-20	Ξ	-		1-2 11

SNIHSIIA	٩	\rizona ATT	Arizona Cardinals	als	-	F	SNIHSIIA	Greer	Ва	/ Packer	§ 5/V	-	F
Stenhens-Howling			2 5	5 C	2 =	<u> </u>	Starks .	ξ `			5 °	2 =	ے د
W.Powell	n	-	<del>-</del> ო	3.0	- m	- 0	A.Green		= =	23	8.8	21	0
							A.Rodgers R.Cobb			33	4.1 9.7	25 12	00
Total		18	24	3.0	Ξ	-	Total	(F)	39	9/1	4.5	25	0
PASSING J.Skelton Total	<b>ATT CN</b> 46 46 46	CMP YDS 23 306 23 306	<b>S SK/YD</b> 5 2/20 5 2/20	우	<b>2</b> 4 4	N RT 1 69.7 1 69.7	PASSING A A.Rodgers Total	<b>ATT CMP</b> 30 14 30 14	<b>YDS</b> 218 218	<b>SKYD</b> 1/10 1/10	<b>TD LG</b> 4 72t 4 72t	<b>LG IN</b> 72t 1 72t 1	<b>RT</b> 96.9 96.9
PASS RECEIVING	ŊĊ	9 9	YDS	AVG	FG.	<u>P</u>	PASS RECEIVING		NO .	VDS	AVG	5 E	٦
L.FILZgerald M.Floyd		വ	4,4	16.0	37		A.Cobb		4 დ	37	12.3	24t	- 8
R.Housler		Ω.	55	11.0	22	0	A.Green		2	25	12.5	19	0
A.Koberts L.Stephens-Howling	na	4 0	စ္က ၹ	21.5 4.0	4 t 14 40	00	J.Boykin T.Crabtree		Z F	/2	3.5	6 72t	o –
A.Sherman	<b>.</b>	-	က	3.0	က	0	D.Driver .1 Finley			9	10.0	01	00
Total		23	306	13.3	40	-	Total		- 41	218	15.6	72t	9 4
INTERCEPTIONS	NS	9	YDS	AVG	5	<b>₽</b>	INTERCEPTIONS		NO	YDS	AVG	LG	Ω
W.Gay Total			9	6.0	9 9	0 0	E.Walden Total			2 2	2.0	2 2	00
PUNTING		YDS /	AVG	NET T	TB IN20	50 LG	PUNTING		_		E .	IN20	5 c
D.zastudii Total	0 00		43.0	37.3	00	4 65	Total	6 255	42.5		36.0	ກ ຕ	46 46
PUNT RETURNS	NO SI	YDS	٧	E.	LG.	-	PUNT RETURNS	9	YDS	AVG	5.	ย	₽,
(t'back)	4 +-	<u> </u>	8.4	- 0	_	- 0	K.Cobb (downed)	n –	9 0	0.0	N 0	87 O	00
C	•	7		,	,	,	(ont of bounds)	0.0	0 ;	0.0	0	0 8	0
Keturns	4	SI.	8.4	- 2		0	Keturns	n	46	15.3	2	58	0
KICK RETURNS	Ž	YDS	_	Œ.	LG	-	KICK RETURNS	9	YDS	AVG	5	ГG	₽
W.Powell	m m	. 6	20.3	0 0	.,	31	R.Cobb	თ -	06 0	30.0	0 0	4 0	00
Returns	က	6.	.,		.,		Returns	- ო	06	30.0	0	44	0
		Own						0	Own		ddo		Out
FUMBLES	Fum Lost Rec Yds	st Rec	Yds TD	出 '	χ	TD Bds	ES	Fum Lost Rec	Sec Yds	요 '	FF Rec	Yds	TDBds
P.Peterson A.Roberts	7 F	0 1	00	00		00	J.Starks A.Rodgers	0 0	0 -	00	00	00	00
P.Lenon	0	0 0	0	-	0 0	0 0	C.Hayward	0 0	0	0		0	0
Total	ď	-	c	-	0	0	J.Bush Total	0 -	0 -	00	0 -	0 0	00
ומומ	)	-		-			- Ctai	-	-	>	-	>	>

Visitor	Home	Visitor	Home
Cardinals	Packers	Cardinals	Packers
TOTAL FIRST DOWNS16	20	FGs - PATs had blocked0-0	0-0
By Rushing 3	∞	Net Punting Average37.3	36.0
By Passing13	=	TOTAL RETURN YARDS (not inc. kickoffs) 25	48
By Penalty 0	-	No. and Yards Punt Returns4-19	3-46
<b>THIRD-DOWN EFFICIENCY</b>	6-15-40%	No. and Yards Kickoff Returns3-61	3-90
FOURTH-DOWN EFFICIENCY1-2-50%	%0-0-0	No. and Yards Interception Returns1-6	1-2
TOTAL NET YARDS340	384	PENALTIES Number and Yards8-57	1-5
Total Offensive Plays 66	20	FUMBLES Number and Lost3-1	1-0
Average gain per offensive play5.2	5.5	TOUCHDOWNS	4
NET YARDS RUSHING 54	176	Rushing1	0
Total Rushing Plays18	39	Passing	4
Average gain per rushing play3.0	4.5	EXTRA POINTS Made-Attempts2-2	4-4
Tackles for a loss-number and yards2-3	2-2	Kicking Made-Attempts2-2	4-4
NET YARDS PASSING286	208	FIELD GOALS Made-Attempts3-3	1-2
Times thrown - yards lost att. to pass 2-20	1-10	RED-ZONE EFFICIENCY1-2-50%	1-3-33%
Gross yards passing306	218	<b>GOAL-TO-GO EFFICIENCY</b> 1-1-100%	1-2-50%
PASS ATT-COMP-INT46-23-1	30-14-1	SAFETIES	0
Average gain per pass play6.0	6.7	FINAL SCORE17	31
KICKOFFS Number-In EZ-Touchbacks 4-3-1	6-4-3	TIME OF POSSESSION26:30	33:30
PUNTS Number and Average8-43.0	6-42.5		

**Green Bay Packers** 

Detroit Lions

DETROIT — M.D. Jennings caught the deflected pass, and there was no doubt about this interception. Then it was simply a matter of how far he could return it.

Jennings went 72 yards to the end zone in the third quarter, and Packers went on to beat the Detroit Lions 24-20 Sunday, moving a step closer

to solidifying their playoff chances in the NFC.

It was Jennings who had both hands on the ball in the end zone at the end of a game at Seattle earlier this season, but replacement officials ruled

simultaneous possession by him and receiver Golden Tate, giving the Seahawks the winning touchdown.

Green Bay (7-3) has won six of seven since then, including five in a row. The Lions took back the lead after Jennings' touchdown, but they couldn't hold on. Aaron Rodgers threw two touchdown passes on the day, including a 22-yarder to Randall Cobb with 1:55 left that gave the Packers a 21-20 lead.

Mason Crosby added a 39-yard field goal with 19 seconds to go after missing two kicks earlier in the game.
Detroit (4-6) has dropped two in a row and remains in last place in the NFC North. The Packers moved to a half-game behind first-place Chicago in the division. The Bears play at San Francisco on Monday night.

Calvin Johnson caught five passes for 143 yards and a touchdown for the Lions, but nobody else emerged as a consistent receiving threat. Matthew Stafford went 17 of 39 for 266 yards with two interceptions. His pass in the third quarter toward Tony Scheffler was high and behind the tight end, deflecting off his hands before being picked off by Jennings and returned for a touchdown.

Rodgers was 19 of 27 for 236 yards with two TDs, the first of which was a 20-yard connection with wide-open Jermichael Finley early in the second quarter to give Green Bay its first lead at 7-3. He also threw an interception.

OFFICIALS — Referee: Ron Winter (14); Umpire: Carl Paganelli (124); Head Linesman: Jim Howey (37); Line Judge: Gary Arthur (108); Carls Indone Town Lill (177); Edd Lindon Coalt Stanson (38); Page (183); Banlay Official: Jim Janaina

olus Juuge. Tuli Aiil (97), melu Juuge. Ocull Oleelisuli (90), bakk Juuge. Gieguly Oleeu (65), nepiay Uliical. Jilli Lapellia	NEUPS	Detroit Lions	Offense
. ocuit oteensum (oo), dack	STARTING LINEUPS		
je. Tolli Alii (97), Field Juuge		Green Bay Packers	Dafanea
nne anic		Gree	Officer

GREEN BAY SUBSTITUTIONS — K 2 M.Crosby, P 8 T.Masthay, RB 20 A.Green, S 22 J.McMillan, CB 24 J.Bush, S 28 S.Richardson, FB 30 J.Kuhn, RB 34 J.White, RB 44 J.Starks, LB 49 R.Francois, LB 57 J.Lattimore, LB 58 F.Zombo, LS 61 B.Goode, G 64 G.Van Roten, G.T 67 D.Barclay, DE 78 M.Daniski, FE 28 T.Taydr. TF 83 T.Crabtree, TE 84 D.Williams, DE 96 M.Meal, LB 97 V.So'dor, DE 98 C.Wilson, DE 99 J.Worthy.

DID NOT PLAY — OB 66 Harrell. INACTIVES — WR 11 J.Boykin, DB 21 C.Woodson, CB 37 S.Shields, LB 52 C.Matthews, LB 56 T.Manning, TE 81 A.Quarless, WR 85 G.Jennings.

M.Crosby		2(	)WC	38WI	50WL 38WL (39)		面	ELD	GOA	LS (	FIELD GOALS (made ( ) & missed) J.Hanson	<b>(i)</b>				(30)	(30) (27)			
VISITOR: HOME:	Gree Detrc	in Ba oit Li	Green Bay Packers Detroit Lions	ckers							<b>-</b>  0 m	<b>0</b>   ~ ~		<b>6</b>		<b>4</b> 10 €		<b>6</b> 000	<b>L</b> 100	<b>Total</b> 24 20
Team Lions Packers Lions Packers Lions Lions Packers Ackers Packers Packers	19 - 44 - 44 - 45 - 45 - 45 - 45 - 45 - 45	Time 4:24 13:56 8:06 8:31 3:01 4:25 1:55 0:19	<b>L</b> IJJZZUJŒZ	Hans Hans Finley Lesh John Hans Cobt	Play Description (Extra Point) (Dr. Haranson 30 yd. Fled Gad (8-57 3:08) Linlay 20 yd. pass from A Podgers (M. Lesfloure i yd. run (J. Haranson fkel) (M. Janning 72 yd. interception return (b. Janning 72 yd. interception return (b. Janning 72 yd. janse from M. Staffrod L. Latson 27 yd. Fled Gad (8-63, 412) R. Cobb 22 yd. pass from M. Rodgers (M. R. Cobb 22 yd. pass from A. Rodgers (M. M. Crosby 39 yd. Fleid Gad (4-1, 1:00)	iptic yd. F d. pas 72 yd 72 yd. 5 yd. F yd. F yd. F	ield G ield G inter pass ield G ield G	xtra soal ( J. Han cepti from soal ( soal (	Point 3-57, (3-57), (3	(Mar. 12) (Dr. 13) (Dr. 13) (Dr. 13) (Mar. 12) (Mar. 12) (Mar. 12) (Mar. 13)	Play Description (Extra Point) (Drive Info)  Hanson 30 Vd. Fleid Goal (8-57 3:08)  JFliney 20 Vd. pass 17 cm A Rodgers (M.Crosby kick) (11-81, 5:28)  M.Jennings 72 Vd. Interception return (M.Crosby kick)  M.Jennings 72 Vd. Interception return (M.Crosby kick)  M.Jennings 72 Vd. Interception return (M.Crosby kick)  J.Hanson 27 Vd. Fleid Goal (9-63, 4-12)  R.Cobb 22 Vd. pass from M. Stafford (J.Hanson kick) (10-83, 5:30)  R.Cobb 22 Vd. pass from A. Rodgers (M.Crosby kick) (6-82, 2:30)  M.Crosby 39 Vd. Fleid Goal (4-1, 1:00)	1, 5:28) -83, 5:30) 2:30)					Visito	Visitor 0 0 0 0 0 0 0 0 0 0 0 0 0 0 0 0 0 0 0	#0rr444-4	Home 3 3 10 10 20 20 20
					Ŗ	Ä	N B	AY.		SNI	GREEN BAY DEFENSIVE STATISTICS (official)	S (offic	cial	_						
	5	Ø	턴	Ę	Sck	OB	Sck QBH FF	Ш		В		5	۷	Η		Sck	QBH FF		뜐	nt PD
A.Hawk	∞	2	-	10	0-0	0	0	0		0-0	M.Jennings	2	0	0	2	0-0	0	0	0	1-72t 1
M.Burnett	∞	_	-	6	1-9	_	0	0	0-0	0	B.Raji	-	0	0	-	9-0	0	0	0	0 0-
E.Walden	∞	-	-	6	2-1	2	0	0	0-0	0	S.Richardson	-	0	0	-	9	0	0	0	0 0-
B.Jones	က	က	-	9	0-0	0	0	0	0-0	0	T.Williams	-	0	0	-	0-0	0	0	0	0 0-
C.Hayward	4	-	0	2	9	0	0	0	1-20		M.Neal	0	-	0	-	9	0		0	0 0-
J.McMillian	က	0	0	က	0-0	0	0	-	0-0	2	C.Wilson	0	-	0	-	9-0	0	0	0	0
D.Moses	-	2	-	က	7	4	-	0	0-0	0	M.Daniels	0	0	0	0	0-0	0	0	_	0 0-
R.Pickett	-	2	0	က	0-0	-	0	0	0-0	0	F.Zombo	0	0	0	0	0-0	2	0	0	0 0-
D.House	2	0	0	2	1-3	0	0	0	0-0	2	Totals	43	4	2	57 5	5-14	9	_	2	-92 9

_		Green	Ba	Packers	ız.			1			۱.	Detroit Lions	5 !					
	RUSHING	A		YDS	AVG		<u>ت</u>	2	RUSHING		¥	E	YDS		AVG	ت ا	_	Ω
,	J.Starks	25	_	4 :	3.0		Ξ!	0	M.Leshoure			9	8		4.4	15		
	R.Cobb	2		19	9.5		12	0	M.Stafford			2	12		0.9	9		0
_	A.Rodgers	_		က	3.0		က	0	M.Thomas			-	9		0.9	9		0
	J.Kuhn	-		<del>,</del>	-1.0		÷	0	K.Smith			<b>.</b>	4		4.0	4		0
									J.Bell			-	4	_	4.0	4		0
_		7		92			12	0	Total						4.6	12		_
_	∢	CMP		SK/YD	_	<u></u>	≥ '	BT.	PASSING	¥Τ	CIMP CIMP	>		_	걸 ' 유 ·	Z		<b>⊢</b> '
	A.Rodgers 27	10	236	2/1/2	N 0	<del>2</del> 6		106.4	M.Stanord Total	8 8	- +	7 266		41/0		23	0.4.0	- c
	SPECFIVIN				٨٧٥	2	٠ ر	£	DASS BECEIVING	CHIVIE	2	2	5	<u>-</u>	· •	֓֞֟֜֜֓֓֓֓֓֓֓֓֓֓֓֓֓֓֓֓֓֓֓֓֓֓֓֓֓֓֓֓֓֓֓֓֓֓	5 -	? <b>F</b>
0	B Cohh		_	3 2	֓֞֞֜֞֜֜֞֜֓֓֓֓֟ ֓֓֞֞֓֓֞֓֓֞֞֓֓֓֞֞֓֓֓֞֓֓֞֞֩֞֓֓֡		3 5	- و	Tohnson C		2	5 rc	3 5	•	9 80	3 2		- د
	J.Finlev	, c		99	22.0		40		B. Pettigrew			0 4	2 6		2.5	2 8		- c
_	.I Nelson	o cc		45	15.0		6	· c	B Brovles			٠.	3.5		17.5	27		o
_	J.Jones	0 0		33	16.5		2 2	0	T.Scheffler			1 0	3 8		11.0	16		0
	D Driver	-		12	12.0		12	0	TYoung			٠.	24		24.0	24		
	.l Starks	,		ی ت	9		i œ	0 0	W Heller				17		17.0	17		o
	o.orano	-		0	9		0	>	Bell			- +	- 10		5 0	- 10		o
									M lockours			- +	, с		9 6	0 0		> <
		•		000	0		ç	c	Total			- [	7 0		2 2	7 2		<b>&gt;</b> 1
	l'Utal	2 :		007	17.4		£ (	۱ ۲	Iolal			<u> </u>	007		0.0	3		- !
	INTERCEPTIONS	2		YDS	AVG.		<u>5</u>	2	INTERCEPTIONS	SNOIL	2	0	YDS	•	AVG.	ت ا		요 '
	M.Jennings	_		7.7	72.0		17./	_	J.Lacey			_	2	_	0.0	10		0
	C.Hayward	_		20	20.0		20	0										
	Total	2		95	46.0		72	_	Total			-	10		10.0	10		0
	PUNTING NO	O YDS	AVG		NET	<b>T</b> B	N20	٦ ا	PUNTING	0N	YDS	_	AVG	R	T TB	IN20		LG LG
	T.Masthay	4 176		44.0	44.0	0	2	26	N.Harris	က	118		39.3	39.3	3 0	U		44
	Total	4 176			44.0	0	2	26	Total	က	118		9.3	33	3 0	_	7	44
	PUNT RETURNS	No V	YDS	AVG		5	ГG	5	PUNT RETURNS			YDS	₹	AVG	S	P.	۰	욘
_			0	0.0		2	0	0	S.Logan			0		0.0	-	0		0
	(out of bounds)		0	0 0			0	0	(downed)		٠ ,	0		0.0		0 0		
	Returns	. 0	0	0.0		> <	0	0	Returns (		. —	0	_	0.0	<del>-</del>	0		
	ETURNS	-	VDS	AVG		ü	9	F	KICK RETURNS	URNS NO		VDS	A	AVG	E C	_	_	ے
			7	17.8		0	20	0	Slodan			45	Č	. 7.		25		٥ ر
	(ťback)	-	0	0.0		0	0	0	M.Thomas		. —	15	1	2.0	0	12		0
									T.Scheffler		_	7		7.0	0	7		0
									(t'back)		_	0		0.0	0	0		0
	returns	4	7	17.8		0	20	0	Returns		4	64	=	16.0	0	25		0
		Ó						Ont			•	Own			Орр		0	ort
	N N	Fum Lost Rec		rds ID	Ė	Sec Yes		B	FUMBLES	FumLost	ost	Hec Y		_ ·	7 Kec	Yds	iDBds	<u>s</u>
	K.Cobb	0 0	- 0	0 0	0	0 0	0		S.Logan		o ,	- (	0 0	0 0	0 0	0 0	0 0	0 (
	A.Rodgers	0 0	0 1	0 0	0	0	0	0 0	C.Johnson	- ,	- 1	0	0	0	0 0	0	0	0
	J.Saturday		- <		O 7	<b>-</b>	<b>-</b>		M.Starrord	- 0	- 0	0 0	0	<b>-</b>	) c	0 0	0	0
	D.Moses M.Dapiels		<b>&gt; &lt;</b>		- <	> +	<b>&gt; &lt;</b>		N.Fairley	> 0	0	> <	<b>&gt;</b>	<b>&gt;</b>		> 0	<b>&gt;</b> <	o c
	.I McMillian		0		0 0		o cr.		I.LGWIS	>	>	>	>	>	-	>	>	>
	Total	2 0	2	0 0	-	- 2	က	0	Total	က	2	-	0	0	2 0	0	0	0
_					>	Visitor	꿈	Home							Visitor	١.	Home	
					Pac	Packers	Ť	Lions						_	Packers		Lions	
	TOTAL FIRST DOWNS	: SNM				16		19	: FGs - PATs had blocked	s had blo	cked		:	· :	0-0		0-0	
	By Rushing		:		:	5		9	: Net Punting Average	ig Averag	O	:		:	44.0	0	39.3	
	By Passing				:	10		6	: TOTAL RE	TOTAL RETURN YARDS (not inc. kickoffs) 92	RDS	(not	inc.	kicko	ffs). 9	2	10	
	By Penalty					-		4	No. and	No. and Yards Punt Returns	Retur	ns .		:	0-0	0	1-0	
	THIRD-DOWN EFFICIENCY	FICIENC	:		. 6-13	6-13-46%	6-15-40%	40%	. No. and	No. and Yards Kickoff Returns	ff Ret	urns.		:	4-71	_	4-64	
	FOURTH-DOWN EFFICIENCY	EFFICIE	ΛC		Ó	0-1-0%	0-1	0-1-0%	No. and	No. and Yards Interception Beturns	entio	n Retu	LIIS		2-92	0	1-10	
_	TOTAL NET YARDS.	DS				. 314		362	: PENALTIES Number and Yards	S Number	and	1 Yard	S		08-6	0	7-50	
	Total Offensive Plays .					. 59		89	: FUMBLES Number and Lost	Number	l pue	ost			2-0	0	3-2	
_	Average gain per offensive play	offensive	play			5.3		5.3	: TOUCHDOWNS	WNS	:	:		:		~	2	
	NET YARDS RUSHING	HING				. 95		110	Rushing					:		0	-	
	Total Rushing Plays.		:		:	29		24	Passing		:	:		:		2	-	
	Average gain per rushing play.	rushina p	30			333		4.6	: Interceptions	ions						_	0	
	Tackles for a loss-number and yards	-number a	and va	rds		4-6		1-2	EXTRA POINTS Made-Attempts	JINTS Mac	le-At	temp	S		3-3	m	2-2	
	NET YARDS PASSING	SING	` :			. 219		252	: Kicking P	Kicking Made-Attempts	ots	•			3-3	e	2-2	
	Times thrown - vards lost att. to pass	ards lost a	tt. to	nass.		3-17		5-14	FIELD GOALS Made-Attempts	ALS Made	-Atte	amets			1-3		2-2	
	Gross vards nassing	ina				236	•	266	BED-ZONE EFFICIENCY	FFFICE	Š				%0-0-0		2-4-50%	
	PASS ATT-COMP-INT	» F			27	27-19-1	39-	39-17-2	GOAL-TO-GO EFFICIENCY	GOEFFIC	Ë				%0-0-0	1	1-3-3%	
	Average gain per pass play	pass play				7.3		5.7	SAFETIES								0	
	KICKOFFS Number-In EZ-Touchbacks	er-In EZ	-Touck	shback	:	. 5-2-1	2	5-4-1	: FINAL SCORE	ORE	:			:	24	₹+	20	
_	PUNTS Number and Average	and Aver	ade		:	4-44.0	က်	3-39.3	TIME OF POSSESSION	OSSESSI	NO				30:18		29:42	
			,														1	٦

GAME

EAST RUTHERFORD, N.J. -- The Packers' five-game winning streak came to an end as Eli Manning threw three touchdowns and the Giants routed

Coming on the heels of last season's loss in the playoffs, it was the Packers' second straight lopsided loss to New York (7-4) and this one seemed Green Bay 38-10 in a nationally televised game Sunday night.

The Giants dominated in all phases on a night that Manning set a franchise record with his 200th career touchdown pass. worse than the 37-20 setback. It also left them a game behind Chicago (8-3) in the NFC North.

The 38 points were the most given up by Green Bay this season and it came in a game in which Aaron Rodgers was sacked five times and hit at

The Packers were missing such key starters as linebacker Clay Matthews, defensive back Charles Woodson and receiver Greg Jennings, and it

New York struck early with a brilliantly conceived screen pass to Ahmad Bradshaw off a fake reverse to Victor Cruz. Bradshaw sped down the field before being caught at the Green Bay 2, a 59-yard pickup that led to Andre Brown's scoring run.

Brown later broke his leg; Giants head coach Tom Coughlin did not say which leg after the game.

Green Bay didn't flinch, with Jordy Nelson getting behind Corey Webster in single coverage down the right sideline for a 61-yard TD reception from Rodgers.

a 16-yard TD. It was the first score for the rookie and Manning's first touchdown throw in four games, and he set it up with, of all things, a scramble in which he laid his shoulder into Packers cornerback Tramon Williams for a 13-yard gain. The scoring flurry went back in the Giants' favor -- and pretty much stayed there -- when Manning hit Rueben Randle in the back of the end zone for

Webster's interception led to Lawrence Tynes' 43-yard field goal late in the first quarter for a 17-7 lead, and the Giants weren't nearly done. Manning's 9-yard connection with Cruz tied him for the club record with 199 career TD passes, and after Osi Umenyiora's strip-sack of Rodgers was recovered by Jason Pierre-Paul at the Green Bay 23, Bradshaw scored from the 13.

OFFICIALS — Referee: Terry McAulay (77); Umpire: Scott Dawson (70); Head Linesman: Greg Bradley (98); Line Judge: Mark Steinkerchner (84); Side Judge: James Coleman (85); Field Judge: Terry Brown (43); Back Judge: Lee Dyer (27); Replay Official: Bob McGrath

STARTING LINEUPS

New York Giants		80 V.Cruz LE 91 J.Tuck	LDT	RDT	뿚	MLB	WLB	CCB	RCB	SS	S	ä
		WR	h	PT	O	RG	RT	丑	旦	QB	FB	RB
	ense	79 R.Pickett	B.Raji	C.Wilson	E.Walden	A.Hawk	B.Jones	D.Moses	T.Williams	D.House	M.Burnett	M. Jannings
Kers	_									B 31		
ay Pacl		LDE		4								
Green Bay Packers	ffense	J.Jones	M.Newhouse	E.Dietrich-Smit	J.Saturday	J.Sitton	T.Lang	J.Finley	J.Nelson	A.Rodgers	J.Kuhn	Starke
	0	R 89	74				. 20			12 /		
		≶		P	ပ	BG	F	出	≶	g	B	BB

GREEN BAY SUBSTITUTIONS — K 2 M.Crosby, QB 6 G.Harrell, P 8 T.Masthay, WR 11 J.Boykin, WR 18 R.Cobb, RB 20 A.Green, S 22 J.McMillian, GB 42 J.Bush, S 22 S.B. Richardson, GB 29, C.Hayward, RB 34 J.White, LB 64 P.Francois, LB 57 J.Lattimore, LB 68 F.Zombo, LS 61 B. Goode, G 64 G.Van Roten, GT 67 D.Barciaky, DF 76 M.Daniels, W.D. Driver, TE 82 T.Taylor, TE 83 T.Crabtree, TE 84 D.Williams, DE 96 M.Neal, DE 699 J.Worthy, INACTIVES — DB 21 C.Woodson, CB 37 S.Shields, LB 52 C.Matthews, LB 56 T.Mamning, TE 61 A.Quarless, WR 85 G.Jennings, LB 97 V.So oto

	<b>Total</b> 10 38	Home 7 7 7 7 1 1 1 1 1 1 1 2 2 4 2 2 4 2 2 4 2 1 1 1 1	2
	000	EB 100 0 0 0 0 0 0 0 0 0 0 0 0 0 0 0 0 0	>
	O	Visitor (1) (1) (1) (1) (1) (1) (1) (1) (1) (1)	>
<u>~</u>	4100	VIS	ກ
(43)	4100		<u> </u>
		<b>L</b> 00008	99
	<b>⊘</b> 0 ∨	<b>_</b>	N
		Cial)	7
	<b>u</b>  ∞4	# H 0 - :	<del>1</del>
FIELD GOALS (made ( ) & missed) L.Tynes	1/2	ABrown 2vd. run (L. Tymes kick) (6-72 222)  Juleison G vd. pass from A. Manning (L. Tymes kick) (4-77 15-4)  Juleison G vd. pass from E. Manning (L. Tymes kick) (6-55, 43.7)  Lymes 43 Celd Coal (10-62, 6.00)  M. Crosby 2 vd. Field Coal (10-62, 6.00)  M. Crosby 2 vd. Field Coal (10-62, 6.00)  A. Bradshaw 3 vd. run (L. Tymes kick) (6-55, 2.27)  H. Nicks 13 vd. Field Coal (10-62, 6.00)  A. Bradshaw 3 vd. run (L. Tymes kick) (6-55, 2.27)  H. Nicks 13 vd. pass from E. Manning (L. Tymes kick) (6-55, 2.27)  H. Nicks 13 vd. pass from E. Manning (L. Tymes kick) (6-55, 2.27)  H. O. O. O. O. O. O. Tymes kick) (6-55, 2.27)  L. T. Sck QBH FF FR Int PD  L. T. Sck QBH FF FR Int PD  L. T. Sch QBH FF R Int PD  L. T. Sch QBH PF R I	lotals
S.		int) (6-74, odges) (6-74, odges) (7-74, odge	O 65
GOA		Point (Kick) (Manny (Kick) (Manny (Kick) (Manny (Kick) (Manny (Kick) (Kick) (Manny (Kick) (Kick) (Kick) (Manny (Kick) (Kick) (Kick) (Kick) (Manny (Kick) (Ki	
		xtra Fynns kynns kynns kynns kynns kynns kynns kynns kynns E. Mara Goad (4Tyr) yn m. E. Mara Fynn kynn kynn kynn kynn kynn kynn kynn	0 0
ш		C   C   C   C   C   C   C   C   C   C	0
		Bescription (E) 2. 2nd, run (L.)y 6. 2yd, run (L.)y 6. 2yd, run (L.)y 6. 4yd, pass from 7. 4yd, y 6. 4yd,	0
(8)		Description of 1/4 (1/4)   1/4	3 2
55WL (28)	Green Bay Packers New York Giants	In the property of the propert	4 K.
55)	ay Pa k Gia	F	0 0
	en Br v Yor	Time 112:38 110:44 110	n C
	Gre	<u>1</u> 02000 E02000000000000000000000	– m
M.Crosby	VISITOR: HOME:	Team Glants Glants Glants Glants Glants Glants Glants Glants Glants A. Hawk M. Burnett B. Jones M. Jennings B. Raji F. Zombo	n.Pickett

	Green Bay Packers	Вау Р	ackers	<b>'</b> 0					_	Vew Y	<b>New York Giants</b>	ants				
RUSHING	Η	YDS		AVG	r P		P	RUSHING		ΨĮ	YDS	۷	ō	ت ا	F	۵
J.Starks	00	.,	35	4.4	00		0	A.Brown		13	64		4.9	16		<del>-</del>
A.Green	10	(.,	30	3.0	8		0	A.Bradshaw		10	58		8.9	13t		_
A.Rodgers	S		22	7.3	Ξ		0	D.Wilson		9	13		2.2	4		0
J.Kuhn	4			4.3	7		0	E.Manning		2	12		9.0	13		0
R.Cobb	-		2	12.0	12		0									
Total	26	<b>-</b>	116	4.5	12		0	Total		31	147		4.7	16		2
ATT			SK/YD	<u>،</u> د	_ 		¥.	_		>			គ្ន	_		
A.Kodgers 25 G.Harrell 2	4 <u>+</u> +	213	0/0	- 0	110	~ © - 0	81.9	E.Manning	99	7 91	249	2/0		0	114.4	<del></del>
Total 27	15 2	230	5/29	1 6	61t	<del>-</del>	9.8	Total	30	16 2	. 642	1/6	3 59		0 114.4	4
PASS RECEIVING	9	7		AVG	LG		2	PASS RECEIVING	5	9	YDS		AVG	ŋ	-	۵
R.Cobb	4	.,	39	8.6	15		0	H.Nicks		2	77		15.4	30		_
J.Finley	က	Δ,	51	17.0	56		0	M.Bennett		က	44		14.7	17		0
J.Kuhn	က	7	49	16.3	32		0	V.Cruz		က	36		12.0	17		
A.Green	က		0 ;	6.7	15		0 ,	A.Bradshaw		2	61		30.5	23		o ·
J.Nelson	.7	-	_	35.5	911		_	K.Kandle		N +	28	_	13.0	16t		<b>-</b> c
Total	15	23	230	15.3	611		-	Total		- 91	249		15.6	59		o ෆ
INTERCEPTIONS	S	VDS		ΔVG	-		F	INTERCEPTIONS	ď	2	VDS		۵۷۵	ď	۰	5
	2			5	1		<u>.                                      </u>	C.Webster	)	-			0.0	j 0	•	٥ ر
Total	0		0	0.0	0		0	Total		-	0		0.0	0		0
PIINTING	VD.	AV6	H		TR I	NSO	ď	CNITNII	> 2	VD.	۵۷۵	Į.	Ë	INSO	-	ď
	45 45 45	38.5 38.5 38.5	-		_	900	4 6 6 6 6 6 6 6 6 6 6 6 6 6 6 6 6 6 6 6	S.Weatherford Total		3 £ £	45.0 45.0	38.38 8.38 8.30			8 8 8	5 co co
PUNT RETURNS NO	X		AVG	5	۲	LG LG	P	PUNT RETURNS	8	YDS		AVG	5	LG	5	0
R.Cobb	2	20	10.0	_	_	15	0	R.Randle	2	_		0.0	0	0		0
								(downed)	-		0	0.0	0	0		0
								(ont of bounds)	-	_		0.0	0	0		0
Returns	2	20	10.0	-	_	15	0	Returns	2	_		0.0	0	0		0
KICK RETURNS NO	>	Ś	AVG	5	_	ឲ្	₽	KICK RETURNS	8	YDS		AVG	5	ГG	F	2
		156	26.0	0	ר כיי	930	0 0	D.Wilson	က	72		24.0	0	28		0
D.Williams Returns	7 16	168	24.0	00	– ო	30	00	Returns	က	72		24.0	0	28		0
	Own	_		ddO	•		Out			Own	_		opp		Out	=
s	Fum Lost Rec Yd		6	FF Rec	γ		TD Bds	- Si	Fum Lost Rec Yds	st Rec	Yds 7		FF Rec	Yds 7	TDBds	s
A.Rodgers 1	-	0	0	0	0	0	0	R.Randle	5	0	0	0	0	0	0	0
								J.Tryon	0	0	0	0	0	0	0	0
								0.Umenyiora	0 0	0 0	0	0 0	o +	0 9	0	0 0
Total 1	-	0	0	0	0	0	0	J. rien e-raun Total	٥ م		o			2 9	0 0	
							_		ı		•	,			,	,

Home	Giants	0-0	38.3	0	2-0	3-72	1-0	4-24	2-0	2	2	က	2-2	5-5	7	2-6-83%	2-3-67%	0	38	31:13	
Visitor	: Packers	FGs - PATs had blocked0-0	: Net Punting Average38.5	TOTAL RETURN YARDS (not inc. kickoffs) 20	: No. and Yards Punt Returns2-20	No. and Yards Kickoff Returns 7-168	: No. and Yards Interception Returns0-0	PENALTIES Number and Yards7-49	: FUMBLES Number and Lost1-1	TOUCHDOWNS	: Rushing0	. Passing	EXTRA POINTS Made-Attempts1-1	: Kicking Made-Attempts1-1	FIELD GOALS Made-Attempts1-2	: RED-ZONE EFFICIENCY	GOAL-TO-GO EFFICIENCY0-0-0%	: SAFETIES	FINAL SCORE	TIME OF POSSESSION28:47	
Home	Giants	23	7	13	က	3-12-50%	1-2-50%	330	62	6.3	147	31	4.7	2-5	243	1-6	249	30-16-0	7.8	7-5-0	3-45.0
Visitor	Packers	TOTAL FIRST DOWNS16	By Rushing 6	By Passing9	By Penalty	<b>THIRD-DOWN EFFICIENCY</b> 5-12-42% 6-12-50%	FOURTH-DOWN EFFICIENCY0-1-0%	TOTAL NET YARDS317	Total Offensive Plays 58	Average gain per offensive play5.5	NET YARDS RUSHING 116	Total Rushing Plays26	Average gain per rushing play4.5	Tackles for a loss-number and yards0-0	NET YARDS PASSING201	Times thrown - yards lost att. to pass 5-29	Gross yards passing230	PASS ATT-COMP-INT27-15-1	Average gain per pass play 6.3	KICKOFFS Number-In EZ-Touchbacks 3-2-0	PUNTS Number and Average4-38.5

### **National Football League Game Summary**

NFL Copyright © 2012 by The National Football League. All rights reserved. This summary and play-by-play is for the express purpose of assisting media in their coverage of the game; any other use of this material is prohibited without the written permission of the National Football League.

Updated: 11/26/2012

Date: Sunday, 11/25/2012 Green Bay Packers at New York Giants Start Time: 8:30 PM EDT

at MetLife Stadium, East Rutherford, NJ

—— Game Day Weather –

Game Weather: Mostly Clear

Temp: 34° F (1.1° C) Humidity: 60%, Wind: WSW 17 mph

Played on Turf: FieldTurf Wind Chill: 23

Officials -

Referee: McAulay, Terry (77) Umpire: Dawson, Scott (70) Head Linesman: Bradley, Greg (98) Line Judge: Steinkerchner, Mark (84) Side Judge: Coleman, James (85) Field Judge: Brown, Terry (43)

Back Judge: Dyer, Lee (27) Replay Official: McGrath, Bob

### - Lineups

		<b>Green Bay Packers</b>					New	York Giants		
	Offense			Defense			Offense			Defense
WR	89 Ja.Jones	LDE	79	R.Pickett	WR	80	V.Cruz	LE	91	J.Tuck
LT	74 M.Newhou	use NT	90	B.Raji	LT	65	W.Beatty	LDT	97	L.Joseph
LG	62 E.Dietrich	-Smith RDE	98	C.Wilson	LG	77	K.Boothe	RDT	99	C.Canty
С	63 J.Saturday	/ LOLB	93	E.Walden	С	64	D.Baas	RE	90	J.Pierre-Paul
RG	71 J.Sitton	BLB	50	A.Hawk	RG	76	C.Snee	MLB	93	C.Blackburn
RT	70 T.Lang	MLB	59	B.Jones	RT	66	D.Diehl	WLB	59	M.Boley
TE	88 J.Finley	ROLB	54	D.Moses	TE	85	M.Bennett	LCB	23	C.Webster
WR	87 J.Nelson	LCB	38	T.Williams	TE	86	B.Pascoe	RCB	20	P.Amukamara
QB	12 A.Rodgers	RCB	31	D.House	QB	10	E.Manning	SS	27	S.Brown
FB	30 J.Kuhn	SS	42	M.Burnett	FB	45	H.Hynoski	FS	26	A.Rolle
RB	44 J.Starks	FS	43	M.Jennings	RB	44	A.Bradshaw	DB	21	K.Phillips

### Substitutions — Substitutions –

K 2 M.Crosby, QB 6 G.Harrell, P 8 T.Masthay, WR 11 J.Boykin, WR 18 R.Cobb, RB 20 A.Green, S 22 J.McMillian, CB 24 J.Bush, S 28 S.Richardson, CB 29 C.Hayward, RB 34 J.White, LB 49 R.Francois, LB 57 J.Lattimore, LB 58 F.Zombo, LS 61 B.Goode, G 64 G.Van Roten, G/T 67 D.Barclay, DE 76 M.Daniels, WR 80 D.Driver, TE 82 R.Taylor, TE 83 T.Crabtree, TE 84 D.Williams, DE 96 M.Neal, DE 99 J.Worthy

P 5 S.Weatherford, K 9 L.Tynes, WR 12 J.Jernigan, WR 13 R.Barden, RB 22 D.Wilson, CB 28 J.Hosley, CB 30 J.Tryon, S 31 W.Hill, RB 35 A.Brown, S 39 T.Sash, TE 47 T.Beckum, LS 51 Z.DeOssie, LB 52 S.Paysinger, LB 55 K.Rivers, LB 58 M.Herzlich, C 63 J.Cordle, DE 72 O.Umenyiora, T 75 S.Locklear, WR 82 R.Randle, WR 88 H.Nicks, LB 94 M.Kiwanuka, DT 95 R.Bernard, DE 98 A.Tracy

Did Not Play — Did Not Play — Did Not Play —

QB 8 D.Carr

Not Active — Not Active

DB 21 C.Woodson, CB 37 S.Shields, LB 52 C.Matthews, LB 56 T.Manning, TE 81 A.Quarless, WR 85 G.Jennings, LB 97 V.So'oto

LB 57 J.Williams, OL 60 S.Capers, DE 71 A.Ojomo, T 73 J.Brewer, TE 81 A.Robinson, WR 87 D.Hixon, DT 96 M.Austin

Field Goals (made ( ) & missed) –

M.Crosby	55WL (28)	L.Tynes			(43)		
		1	2	3	4	ОТ	Total
VISITOR:	Green Bay Packers	7	3	0	0	0	10
HOME:	New York Giants	17	14	7	0	0	38

### Scoring Plays -

Team	Qtr	Time	Play Description (Extra Point) (Drive Info)	Visitor	Home
Giants	1	12:38	A.Brown 2 yd. run (L.Tynes kick) (6-74, 2:22)	0	7
Packers	1	10:44	J.Nelson 61 yd. pass from A.Rodgers (M.Crosby kick) (4-77, 1:54)	7	7
Giants	1	2:38	R.Randle 16 yd. pass from E.Manning (L.Tynes kick) (8-55, 4:37)	7	14
Giants	1	0:23	L.Tynes 43 yd. Field Goal (4-8, 2:03)	7	17
Giants	2	9:37	V.Cruz 9 yd. pass from E.Manning (L.Tynes kick) (8-61, 3:58)	7	24
Packers	2	3:37	M.Crosby 28 yd. Field Goal (10-62, 6:00)	10	24
Giants	2	0:44	A.Bradshaw 13 yd. run (L.Tynes kick) (2-23, 0:19)	10	31
Giants	3	3:36	H.Nicks 13 yd. pass from E.Manning (L.Tynes kick) (6-53, 2:27)	10	38
Paid Attenda	ance: 80 36	5		Tir	ne: 3:00

aid Attendance: 80,365 Time: 3:0

### Green Bay Packers vs New York Giants 11/25/2012 at MetLife Stadium

### **Final Individual Statistics**

	Gree	en Bay	/ Pac	kers								Ne	w Yo	rk Gia	ants			
RUSHING			ATT	YDS	AV	G	LG	TD	RUSH	HING				ATT	YDS	AVG	LO	i TD
J.Starks			8	35	4.	4	8	0	A.Bro	wn				13	64	4.9	16	5 1
A.Green			10	30	3.	0	8	0	A.Bra	dshaw				10	58	5.8	13	1
A.Rodgers			3	22	7.	3	11	0	D.Wils	son				6	13	2.2	4	1 0
J.Kuhn			4	17	4.	3	7	0	E.Mar	nning				2	12	6.0	13	0
R.Cobb			1	12	12.	0	12	0										
Total			26	116	4.	5	12	0	Total					31	147	4.7	16	5 2
PASSING	ATT	СМР	YDS	SK/YD	TD	LG	IN	RT	PASS	ING		ATT	СМР	YDS	SK/YD	TD	LG IN	RT
A.Rodgers	25	14	219	5/29	1	61	1	81.9	E.Mar	nning		30	16	249	1/6	3	59 0	114.4
G.Harrell	2	1	11	0/0	0	11	0	66.7										
Total	27	15	230	5/29	1	61	1	80.8	Total			30	16	249	1/6	3	59 0	114.4
PASS RECEIVING		TAR	REC	YDS	AV	G	LG	TD	PASS	RECE	IVING		TAR	REC	YDS	AVG	LG	TD
R.Cobb		7	4	39	9.	8	15	0	H.Nicl	ks			13	5	77	15.4	30	1
J.Finley		5	3	51	17.	0	26	0	M.Ber	nnett			3	3	44	14.7	17	0
J.Kuhn		3	3	49	16.	3	32	0	V.Cru	Z			6	3	36	12.0	17	1
A.Green		4	3	20	6.	7	15	0	A.Bra	dshaw			3	2	61	30.5	59	0
J.Nelson		4	2	71	35.	5	61	1	R.Ran	ıdle			2	2	26	13.0	16	1
J.Starks		1	0	0	0.	0	0	0	D.Wils	son			1	1	5	5.0	5	0
D.Williams		1	0	0	0.	0	0	0	H.Hyr	noski			2	0	0	0.0	(	0
Total		25	15	230	15.	3	61	1	Total				30	16	249	15.6	59	3
INTERCEPTIONS			NO	YDS	AV	G	LG	TD	INTE	RCEP	TIONS			NO	YDS	AVG	LG	TD.
									C.Wel	bster				1	0	0.0	C	0
Total			0	0		0	0	0	Total					1	0	0.0	(	0
PUNTING	NO	YDS	AVG	NET	Т	В 1	N20	LG	PUNT	TING		NO	YDS	AVG	NET	ТВ	IN20	LG
T.Masthay	4	154	38.5	38.5		0	0	49	S.Wea	atherfo	ord	3	135	45.0	38.3	0	1	
Total	4	154	38.5	38.5		0	0	49	Total			3	135	45.0	38.3	0	1	. 48
PUNT RETURNS		NO	YDS	AVG	F	С	LG	TD	PUNT	RET	URNS		NO	YDS	AVG	FC	LG	TD.
R.Cobb		2	20	10.0		1	15	0	R.Ran				2	0	0.0	0	(	0
									[DOW	_			1	0	0.0	0	(	0
									_	OF BC	OUNDS]		1	0	0.0	0		
Total		2	20	10.0		1	15	0	Total				2	0	0.0	0	(	0
KICKOFF RETURNS		NO	YDS	AVG	F	С	LG	TD			RETURNS		NO	YDS	AVG	FC		
R.Cobb		6	156	26.0		0	30	0	D.Wils	son			3	72	24.0	0	28	0
D.Williams		1	12	12.0		0	12	0										
Total		7	168	24.0		0	30	0	Total				3	72	24.0	0	28	3 0
Green Bay P	Packers																	
FUMBLES					l LC		OV	VN-REC			FORCED	OPF	P-REC	YDS	TD	ОUТ	-BDS	
A.Rodgers				1		1		0			0		0	0	0		0	
Total				1	L	1		0	0	0	0		0	0	0		0	
New York G	iants			FUN		·CT	01/	VN DEC	VDC	TD	FORCER	ODE	, DEC	VDC	TD	OUT	BDC	
FUMBLES					l LC		UV	VN-REC			FORCED	OPF	P-REC	YDS	TD	001	-BDS	
R.Randle				2		0		1					0	0	0		0	
J.Tryon				(		0		1			0		0	0	0		0	
O.Umenyiora				(		0		0			1		0	0	0		0	
J.Pierre-Paul				(		0		0			0		1	10	0		0	
Total				2	<u>-</u>	0		2	0	0	1		1	10	0		0	

### Green Bay Packers vs New York Giants 11/25/2012 at MetLife Stadium

### **Final Team Statistics**

	Visitor Packers	Home Giants
TOTAL FIRST DOWNS	16	23
By Rushing	6	7
By Passing	9	13
By Penalty	1	3
THIRD DOWN EFFICIENCY	5-12-42%	6-12-50%
FOURTH DOWN EFFICIENCY	0-1-0%	1-2-50%
TOTAL NET YARDS	317	390
Total Offensive Plays (inc. times thrown passing)	58	62
Average gain per offensive play	5.5	6.3
NET YARDS RUSHING	116	147
Total Rushing Plays	26	31
Average gain per rushing play	4.5	4.7
Tackles for a loss-number and yards	0-0	2-2
NET YARDS PASSING	201	243
Times thrown - yards lost attempting to pass	5-29	1-6
Gross yards passing	230	249
PASS ATTEMPTS-COMPLETIONS-HAD INTERCEPTED	27-15-1	30-16-0
Avg gain per pass play (inc.# thrown passing)	6.3	7.8
KICKOFFS Number-In End Zone-Touchbacks	3-2-0	7-5-0
PUNTS Number and Average	4-38.5	3-45.0
Had Blocked	0	0
FGs - PATs Had Blocked	0-0	0-0
Net Punting Average	38.5	38.3
TOTAL RETURN YARDAGE (Not Including Kickoffs)	20	0
No. and Yards Punt Returns	2-20	2-0
No. and Yards Kickoff Returns	7-168	3-72
No. and Yards Interception Returns	0-0	1-0
PENALTIES Number and Yards	7-49	4-24
FUMBLES Number and Lost	1-1	2-0
TOUCHDOWNS	1	5
Rushing	0	2
Passing	1	3
EXTRA POINTS Made-Attempts	1-1	5-5
Kicking Made-Attempts	1-1	5-5
FIELD GOALS Made-Attempts	1-2	1-1
RED ZONE EFFICIENCY	0-2-0%	5-6-83%
GOAL TO GO EFFICIENCY	0-0-0%	2-3-67%
SAFETIES	0	0
FINAL SCORE	10	38
TIME OF POSSESSION	28:47	31:13

### Green Bay Packers vs New York Giants 11/25/2012 at MetLife Stadium

### **Ball Possession And Drive Chart**

### **Green Bay Packers**

#	Time Recd	Time Lost		How Ball Obtained	Drive Began	# Play	Yds Gain	Yds Pen	Net Yds	1st Down	Last Scrm	How Given Up
1	12:38	10:44	1:54	Kickoff	GB 23	4	77	0	77	2	GB 39	Touchdown
2	9:39	7:15	2:24	Punt	GB 46	5	17	0	17	1	NYG 37	Missed FG
3	2:38	2:26	0:12	Kickoff	GB 28	1	0	0	0	0	GB 28	Interception
4	0:23	13:35	1:48	Kickoff	GB 21	3	3	0	3	0	GB 24	Punt
5	9:37	3:37	6:00	Kickoff	GB 27	10	63	-1	62	3	* NYG 11	Field Goal
6	1:50	1:03	0:47	Punt	GB 24	3	9	0	9	1	GB 39	Fumble
7	0:44	0:00	0:44	Kickoff	GB 29	4	13	0	13	1	GB 42	End of Half
8	15:00	12:40	2:20	Kickoff	GB 15	4	11	-5	6	1	GB 21	Punt
9	9:41	6:03	3:38	Punt	GB 9	6	19	-10	9	1	GB 18	Punt
10	3:36	14:16	4:20	Kickoff	GB 26	11	60	0	60	3	* NYG 14	Downs
11	4:53	0:13	4:40	Downs	GB 2	9	45	0	45	3	GB 47	Punt

(250) Average GB 23

New	Vor	k G	ian	te
164	101		ıaı	ıLS

#	Time Recd	Time Lost		How Ball Obtained	Drive Began	# Play	Yds Gain	Yds Pen	Net Yds	1st Down	Last Scrm	How Given Up
1	15:00	12:38	2:22	Kickoff	NYG 26	6	74	0	74	3	* GB 2	Touchdown
2	10:44	9:39	1:05	Kickoff	NYG 17	3	4	0	4	0	NYG 21	Punt
3	7:15	2:38	4:37	Missed FG	NYG 45	8	55	0	55	4	* GB 16	Touchdown
4	2:26	0:23	2:03	Interception	GB 33	4	8	0	8	0	GB 25	Field Goal
5	13:35	9:37	3:58	Punt	NYG 39	8	61	0	61	4	* GB 9	Touchdown
6	3:37	1:50	1:47	Kickoff	NYG 27	3	7	0	7	0	NYG 34	Punt
7	1:03	0:44	0:19	Fumble	GB 23	2	23	0	23	2	* GB 13	Touchdown
8	12:40	9:41	2:59	Punt	NYG 31	5	20	0	20	1	GB 49	Punt
9	6:03	3:36	2:27	Punt	NYG 47	6	60	-7	53	4	* GB 13	Touchdown
10	14:16	4:53	9:23	Downs	NYG 14	17	79	6	85	5	* GB 1	Downs
11	0:13	0:00	0:13	Punt	NYG 20	1	-1	0	-1	0	NYG 20	End of Game

(410) Average NYG 37

<sup>\*</sup> inside opponent's 20

Time of	Possession by Quarter	1st	2nd	3rd	4th	ОТ	Total
Visitor	Green Bay Packers	4:53	8:56	9:34	5:24		28:47
Home	New York Giants	10:07	6:04	5:26	9:36		31:13

**Kickoff Drive No.-Start Average** Packers: 7 - GB 24 Giants: 3 - NYG 23

### Green Bay Packers vs New York Giants 11/25/2012 at MetLife Stadium

### **Final Defensive Statistics**

<b>Green Bay Packers</b>			Re	egular	Defensi	;	Special Teams							Misc						
	TKL	AST	СОМВ	SK	/ YDS	TFL	Q	IN	PD	FF	FR	TKL	AST	FF	FR	BL	TKL	AST	FF	FR
A.Hawk	8	2	10	0	0	0	0	0	0	0	0	0	0	0	0	0	0	0	0	0
B.Jones	6	2	8	0	0	1	. 0	0	0	0	0	0	0	0	0	0	0	0	0	0
D.Moses	3	5	8	1	6	1	. 1	. 0	1	0	0	0	0	0	0	0	0	0	0	0
M.Burnett	3	5	8	0	0	0	0	0	0	0	0	0	0	0	0	0	0	0	0	0
M.Jennings	4	1	5	0	0	0	0	0	0	0	0	1	0	0	0	0	0	0	0	0
D.House	4	0	4	0	0	0	0	0	1	0	0	0	0	0	0	0	0	0	0	0
B.Raji	3	0	3	0	0	0	0	0	0	0	0	0	0	0	0	0	0	0	0	0
T.Williams	2	1	3	0	0	0	0	0	1	0	0	0	0	0	0	0	0	0	0	0
F.Zombo	2	0	2	0	0	0	0	0	0	0	0	0	0	0	0	0	0	0	0	0
R.Pickett	2	0	2	0	0	0	0	0	0	0	0	0	0	0	0	0	0	0	0	0
M.Daniels	2	0	2	0	0	1	. 0	0	0	0	0	0	0	0	0	0	0	0	0	0
E.Walden	1	0	1	0	0	0	1	. 0	0	0	0	0	0	0	0	0	0	0	0	0
J.Worthy	1	0	1	0	0	0	0	0	0	0	0	0	0	0	0	0	0	0	0	0
J.McMillian	1	0	1	0	0	0	0	0	0	0	0	0	0	0	0	0	0	0	0	0
C.Wilson	0	1	1	0	0	0	0	0	0	0	0	0	0	0	0	0	0	0	0	0
C.Hayward	0	0	0	0	0	0	0	0	1	0	0	0	0	0	0	0	0	0	0	0
J.Bush	0	0	0	0	0	0	0	0	0	0	0	2	0	0	0	0	0	0	0	0
R.Francois	0	0	0	0	0	0	0	0	0	0	0	1	0	0	0	0	0	0	0	0
S.Richardson	0	0	0	0	0	0	0	0	0	0	0	1	0	0	0	0	0	0	0	0
J.Boykin	0	0	0	0	0	0	0	0	0	0	0	0	1	0	0	0	0	0	0	0
R.Cobb	0	0	0	0	0	0	0	0	0	0	0	0	0	0	0	0	1	0	0	0
E.Dietrich-Smith	0	0	0	0	0	0	0	0	0	0	0	0	0	0	0	0	1	0	0	0
Total	42	2 17 59 1 6 3 2 0 4 0									0 0 5 1 0 0 0 2 0 0							0	0	

TKL = Tackle AST = Assist COMB = Combined QH=QB Hit IN = Interception PD = Pass Defense FF = Forced Fumble FR = Fumble Recovery

New York Giants			R	egular	Defens	ive Pla	ays					5	pecial <sup>-</sup>	Геат	S			Misc		
	TKL	AST	СОМВ	SK	/ YDS	TFL	QН	IN	PD	FF	FR	TKL	AST	FF	FR	BL	TKL	AST	FF	FR
M.Boley	4	3	7	0	0	0	0	0	0	0	0	0	0	0	0	0	0	0	0	0
M.Kiwanuka	5	1	6	2	13	2	3	0	0	0	0	0	0	0	0	0	0	0	0	0
C.Blackburn	4	2	6	1	8	1	1	0	1	0	0	0	0	0	0	0	0	0	0	0
A.Rolle	5	0	5	0	0	0	0	0	0	0	0	1	0	0	0	0	0	0	0	0
K.Phillips	5	0	5	0	0	0	0	0	0	0	0	0	0	0	0	0	0	0	0	0
L.Joseph	2	2	4	0	0	0	0	0	0	0	0	0	0	0	0	0	0	0	0	0
C.Canty	3	0	3	1	2	1	1	0	0	0	0	0	0	0	0	0	0	0	0	0
P.Amukamara	3	0	3	0	0	0	0	0	1	0	0	0	0	0	0	0	0	0	0	0
C.Webster	3	0	3	0	0	0	0	1	1	0	0	0	0	0	0	0	0	0	0	0
S.Brown	2	1	3	0	0	0	0	0	0	0	0	0	0	0	0	0	0	0	0	0
J.Pierre-Paul	1	2	3	0	0	0	0	0	0	0	1	0	0	0	0	0	0	0	0	0
O.Umenyiora	2	0	2	1	6	0	1	0	0	1	0	0	0	0	0	0	0	0	0	0
J.Hosley	2	0	2	0	0	0	0	0	1	0	0	1	0	0	0	0	0	0	0	0
W.Hill	1	1	2	0	0	0	0	0	0	0	0	0	1	0	0	0	0	0	0	0
S.Paysinger	1	1	2	0	0	0	0	0	0	0	0	0	0	0	0	0	0	0	0	0
J.Tuck	1	0	1	0	0	0	1	0	0	0	0	0	0	0	0	0	0	0	0	0
A.Tracy	1	0	1	0	0	0	0	0	0	0	0	0	0	0	0	0	0	0	0	0
T.Sash	0	1	1	0	0	0	0	0	0	0	0	1	2	0	0	0	0	0	0	0
R.Bernard	0	1	1	0	0	0	0	0	0	0	0	0	0	0	0	0	0	0	0	0
J.Tryon	0	0	0	0	0	0	0	0	0	0	0	2	0	0	1	0	0	0	0	0
K.Rivers	0	0	0	0	0	0	0	0	0	0	0	2	0	0	0	0	0	0	0	0
Z.DeOssie	0	0	0	0	0	0	0	0	0	0	0	1	0	0	0	0	0	0	0	0
M.Herzlich	0	0	0	0	0	0	0	0	0	0	0	1	0	0	0	0	0	0	0	0
R.Randle	0	0	0	0	0	0	0	0	0	0	0	0	0	0	1	0	0	0	0	0
Total	45	15	60	5	29	4	7	1	4	1	1	9	3	0	2	0	0	0	0	0

### **Green Bay Packers vs New York Giants** 11/25/2012 at MetLife Stadium

						Fi	rst	: Ha	alf S	Summary								
		P	ERIOD S	CORES						-	OF POSSESS	SION						
Packers			7	3 = 10				- 1	Packers		13:49							
Giants			17	14 = 1	31			(	Giants		16:11							
									Scorin	ng Plays ————								
Team	Qtr	Time	Play D	escript	ion (Ext	ra Po	oint)	(Driv	e Info)	1					Vi	sitor	Н	ome
Giants	1	12:38	A.Browi	n 2 yd.	run (L.Ty	nes k	ick) (	6-74,	2:22)							0		7
Packers	1	10:44	J.Nelso	า 61 yd	. pass fro	m A.F	Rodge	ers (M	.Crosby	kick) (4-77, 1:54)						7		7
Giants	1	2:38	R.Randl	le 16 yo	d. pass fro	m E.	Mann	ing (L	.Tynes l	kick) (8-55, 4:37)						7		14
Giants	1	0:23	L.Tynes	43 yd.	Field Go	al (4-8	3, 2:0	)3)								7		17
Giants	2	9:37	V.Cruz	9 yd. pa	ass from E	.Man	ning	(L.Tyr	nes kick	) (8-61, 3:58)						7		24
Packers	2	3:37	M.Crost	y 28 yo	d. Field G	oal (1	.0-62,	, 6:00	)							10		24
Giants	2	0:44	A.Brads	haw 13	yd. run (	L.Tyr	nes ki	ck) (2	-23, 0:1	.9)						10		31
		_									Green Ba				New	York		
TOTAL FIRST	_	_											8			_		13
		ning-Pass	ing-by P	enalty								3 - 4 -					- 7 - 	
THIRD DOWN	_	ENCY										2-5-40				4-7	<b>7-57</b>	
TOTAL NET Y	_											18						32
	fensive P	•											28					33
NET YARDS I		_											51					96
NET YARDS I												13						36
	ards Pas	-										14						42
	-	ds lost at										3-1	-					-6
Pass Attempt			lad Inter	cepted								13 - 8 -				_	- 9 -	-
Punts-Numbe		•										1 - 3					- 47 -	
Penalties-Nur												2 - 1	_				3 - ′	
Fumbles-Nun		l Lost										1 -					0 -	
Red Zone Effi	-											0-1-0				4-4-		
Average Drive	e Start											GB 2	28			N'	/G 4	43 ———
		Gı	een Ba	y Pack	ers						Ne	w York	k Giant	S				
RUSHING				ATT	YDS	AV	G	LG	TD	RUSHING			ATT	YDS	AVG	I	LG	TD
R.Cobb				1	12	12.	0	12	0	A.Bradshaw			9	56	6.2	:	13	1
J.Starks				3	11	3.	7	5	0	A.Brown			6	27	4.5		11	1
A.Rodgers				2	11	5.	5	6	0	E.Manning			1	13	13.0		13	0
J.Kuhn				2	9	4.	5	7	0									
A.Green				4	8	2.	0	7	0									
Total				12	51	4.	3	12	0	Total			16	96	6.0		13	2
PASSING		ATT	СМР	YDS	SK/YD	TD	LG	IN	RT	PASSING	ATT	СМР	YDS	SK/YD	TD	LG I	N	RT
A.Rodgers		13	8	147	3/16	1	61	1	94.1	E.Manning	16	9	142	1/6		59		125.5
Total		13	8	147	3/16	1	61	1	94.1	Total	16	9	142	1/6	2	59	0	125.5
PASS RECEI	VING		TAR	REC	YDS	AV	G	LG	TD	PASS RECEIVING	G	TAR	REC	YDS	AVG	ı	.G	TD
R.Cobb			5	4	39	9.	8	15	0	H.Nicks		6	3	34	11.3		25	0
J.Kuhn			2	2	38	19.	0	32	0	A.Bradshaw		2	2	61	30.5		59	0
J.Nelson			2	1	61	61.	0	61	1	R.Randle		2	2	26	13.0		L6	1
J.Finley			2	1	9	9.	0	9	0	M.Bennett		1	1	12	12.0		12	0
										V.Cruz		3	1	9	9.0		9	1
										1111b as a shift		_	_	•	0.0		_	_

**Green Bay Packers Regular Defensive Plays Special Teams** Misc

61

Total

11

8

147

18.4

H.Hynoski

Total

2

16

0

0

142

0.0

15.8

0

59

0

2

### Green Bay Packers vs New York Giants 11/25/2012 at MetLife Stadium

### **First Half Summary**

	TKL	AST	COMB	SK	/ YDS	TFL	Q	IN	PD	FF	FR	TKL	AST	FF	FR	BL	TKL	AST	FF	FR
A.Hawk	4	1	5	0	0	0	0	0	0	0	0	0	0	0	0	0	0	0	0	0
M.Burnett	2	3	5	0	0	0	0	0	0	0	0	0	0	0	0	0	0	0	0	0
M.Jennings	3	1	4	0	0	0	0	0	0	0	0	1	0	0	0	0	0	0	0	0
D.House	3	0	3	0	0	0	0	0	1	0	0	0	0	0	0	0	0	0	0	0
Total	12	5	17	0	0	0	0	0	1	0	0	1	0	0	0	0	0	0	0	0

New York Giants			R	egular	Defens	ive Pl	ays					S	pecial	Team	ıs			Misc		
	TKL	AST	СОМВ	SK	/ YDS	TFL	QH	IN	PD	FF	FR	TKL	AST	FF	FR	BL	TKL	AST	FF	FR
K.Phillips	5	0	5	0	0	0	0	0	0	0	0	0	0	0	0	0	0	0	0	0
C.Blackburn	3	1	4	1	8	1	1	0	0	0	0	0	0	0	0	0	0	0	0	0
A.Rolle	3	0	3	0	0	0	0	0	0	0	0	1	0	0	0	0	0	0	0	0
M.Boley	1	2	3	0	0	0	0	0	0	0	0	0	0	0	0	0	0	0	0	0
Total	12	3	15	1	8	1	1	0	0	0	0	1	0	0	0	0	0	0	0	0

Play By Play

First Quarter

11/25/2012

NYG wins toss, elects to Receive, and GB elects to defend the South goal.

M.Crosby kicks 67 yards from GB 35 to NYG -2. D.Wilson to NYG 26 for 28 yards (R.Francois, J.Boykin).

New York Giants at 15:00, (1st play from scrimmage 14:54)

1-10-NYG 26	(14:54) A.Bradshaw left tackle to NYG 30 for 4 yards (B.Jones, C.Wilson).	
2-6-NYG 30	(14:14) E.Manning pass short left to H.Nicks pushed ob at NYG 39 for 9 yards (D.House).	P1
1-10-NYG 39	(13:44) E.Manning pass incomplete short middle to V.Cruz.	
2-10-NYG 39	(13:39) E.Manning pass short right to A.Bradshaw to GB 2 for 59 yards (D.House).	P2
<u>1-2-GB 2</u>	(12:52) E.Manning pass incomplete short left to H.Hynoski.	
2-2-GB 2	(12:43) A.Brown left tackle for 2 yards, TOUCHDOWN.	R3

L.Tynes extra point is GOOD, Center-Z.DeOssie, Holder-S.Weatherford.

### GB 0 NYG 7, 6 plays, 74 yards, 2:22 drive, 2:22 elapsed

 $L. Tynes\ kicks\ 67\ yards\ from\ NYG\ 35\ to\ GB\ -2.\ R. Cobb\ to\ GB\ 23\ for\ 25\ yards\ (T. Sash).$ 

### Green Bay Packers at 12:38, (1st play from scrimmage 12:33)

	M.Crosby extra point is GOOD, Center-B.Goode, Holder-T.Masthay.	
2-4-GB 39	(10:58) A.Rodgers pass deep right to J.Nelson for 61 yards, TOUCHDOWN.  The Replay Assistant challenged the runner was in bounds ruling, and the play was Upheld.	P2
<u>1-10-GB 33</u>	(11:26) A.Rodgers pass short right to J.Kuhn pushed ob at GB 39 for 6 yards (M.Boley).	
2-7-GB 26	(11:58) A.Green right tackle to GB 33 for 7 yards (L.Joseph).	R1
1-10-GB 23	(12:33) J.Starks left tackle to GB 26 for 3 yards (K.Phillips).	

### GB 7 NYG 7, 4 plays, 77 yards, 1:54 drive, 4:16 elapsed

M.Crosby kicks 69 yards from GB 35 to NYG -4. D.Wilson to NYG 17 for 21 yards (J.Bush).

### New York Giants at 10:44, (1st play from scrimmage 10:40)

1-10-NYG 17	(10:40) (Shotgun) A.Brown left end to NYG 21 for 4 yards (B.Raji, D.Moses).
2-6-NYG 21	(10:06) E.Manning pass incomplete short left to H.Hynoski.
3-6-NYG 21	(9:56) (Shotgun) E.Manning pass incomplete short middle to V.Cruz (C.Hayward).
4-6-NYG 21	(9:52) S.Weatherford punts 48 yards to GB 31, Center-Z.DeOssie. R.Cobb to GB 46 for 15 yards (Z.DeOssie).

### Green Bay Packers at 9:39

1-10-GB 46	(9:39) (Shotgun) R.Cobb left end pushed ob at NYG 42 for 12 yards (P.Amukamara). End around.
<u>1-10-NYG 42</u>	(9:09) J.Starks left tackle to NYG 37 for 5 yards (C.Blackburn, M.Boley).
2-5-NYG 37	(8:34) J.Kuhn up the middle to NYG 35 for 2 yards (C.Canty, L.Joseph).
3-3-NYG 35	(7:51) (Shotgun) A.Rodgers sacked at NYG 37 for -2 yards (C.Canty).
4-5-NYG 37	(7:21) M.Crosby 55 yard field goal is No Good, Wide Left, Center-B.Goode, Holder-T.Masthay.

### New York Giants at 7:15

1-10-NYG 45	(7:15) A.Bradshaw left end to 50 for 5 yards (A.Hawk).	
2-5-50	(6:43) A.Bradshaw right end to GB 42 for 8 yards (B.Jones).	R4
<u>1-10-GB 42</u>	(6:05) E.Manning pass incomplete short right to A.Bradshaw.	
	PENALTY on GB-A.Hawk, Illegal Contact, 5 yards, enforced at GB 42 - No Play.	X5
<u>1-10-GB 37</u>	(5:58) A.Bradshaw right end to GB 31 for 6 yards (F.Zombo, A.Hawk).	
2-4-GB 31	(5:15) A.Bradshaw left tackle to GB 29 for 2 yards (R.Pickett).	
3-2-GB 29	(4:33) (Shotgun) PENALTY on NYG-E.Manning, False Start, 5 yards, enforced at GB 29 - No Play.	
3-7-GB 34	(4:08) (Shotgun) E.Manning scrambles up the middle to GB 21 for 13 yards (T.Williams).	R6
<u>1-10-GB 21</u>	(3:24) A.Brown right end pushed ob at GB 16 for 5 yards (A.Hawk).	
2-5-GB 16	(2:52) E.Manning pass incomplete short right to H.Nicks (T.Williams).	
3-5-GB 16	(2:44) (Shotgun) E.Manning pass deep middle to R.Randle for 16 yards, TOUCHDOWN.	P7
	L.Tynes extra point is GOOD, Center-Z.DeOssie, Holder-S.Weatherford.	

R3

### GB 7 NYG 14, 8 plays, 55 yards, 1 penalty, 4:37 drive, 12:22 elapsed

L.Tynes kicks 67 yards from NYG 35 to GB -2. R.Cobb to GB 28 for 30 yards (A.Rolle).

### Green Bay Packers at 2:38, (1st play from scrimmage 2:29)

1-10-GB 28	(2:29) (Shotgun) A.Rodgers pass short right intended for R.Cobb INTERCEPTED by C.Webster at GB 33. C.Webster pushed ob at GB 8 for 25
	yards (A.Rodgers).

The Replay Assistant challenged the runner was down by contact ruling, and the play was REVERSED.

(Shotgun) A.Rodgers pass short right intended for R.Cobb INTERCEPTED by C.Webster at GB 33. C.Webster to GB 33 for no gain (R.Cobb).

### Green Bay Packers vs New York Giants at MetLife Stadium

### New York Giants at 2:26

1-10-GB 33	(2:26) (Shotgun) E.Manning pass short middle to H.Nicks to GB 33 for no gain (M.Jennings).
2-10-GB 33	(1:55) A.Bradshaw left guard to GB 24 for 9 yards (M.Jennings, M.Burnett).
3-1-GB 24	(1:13) A.Bradshaw up the middle to GB 25 for -1 yards (B.Jones, M.Burnett).
4-2-GB 25	(:29) L.Tynes 43 yard field goal is GOOD, Center-Z.DeOssie, Holder-S.Weatherford.

### GB 7 NYG 17, 4 plays, 8 yards, 2:03 drive, 14:37 elapsed

L.Tynes kicks 65 yards from NYG 35 to GB 0. R.Cobb to GB 21 for 21 yards (K.Rivers, W.Hill).

### Green Bay Packers at 0:23, (1st play from scrimmage 0:16)

1-10-GB 21 (:16) (Shotgun) A.Rodgers sacked at GB 13 for -8 yards (C.Blackburn).

END OF QUARTER		Time	First Downs				Efficiencies	
	Score	Poss	R	P	X	T	3 Down	4 Down
Green Bay Packers	7	4:53	2	1	0	3	0/1	0/0
New York Giants	17	10:07	3	3	1	7	2/4	0/0

	Green Bay Packers vs New York Giants at MetLife Stadium	
Play By Play	Second Quarter	11/25/2012
Green Bay Packers co	ontinued.	
2-18-GB 13	(15:00) (Shotgun) A.Rodgers scrambles up the middle to GB 18 for 5 yards (A.Rolle).	
3-13-GB 18	(14:25) (Shotgun) A.Rodgers pass short right to R.Cobb to GB 24 for 6 yards (A.Rolle).	
4-7-GB 24	(13:51) T.Masthay punts 37 yards to NYG 39, Center-B.Goode, downed by GB-J.Bush.	
New York Giants at	13:35	
1-10-NYG 39	(13:35) (Shotgun) E.Manning pass incomplete deep middle to H.Nicks (D.House).	
2-10-NYG 39	(13:29) A.Brown left tackle to NYG 40 for 1 yard (J.Worthy, D.Moses).	
3-9-NYG 40	(12:48) (Shotgun) E.Manning pass deep right to H.Nicks to GB 35 for 25 yards (M.Burnett).	P8
1-10-GB 35	(12:03) E.Manning pass short left to M.Bennett to GB 23 for 12 yards (A.Hawk) [E.Walden].	P9
1-10-GB 23	(11:18) A.Bradshaw left end to GB 13 for 10 yards (M.Burnett, M.Jennings).	R10
<u>1-10-GB 13</u>	(10:34) A.Brown right guard to GB 9 for 4 yards (E.Walden).	
2-6-GB 9	(9:50) E.Manning pass incomplete short left to H.Nicks.	
3-6-GB 9	(9:43) (Shotgun) E.Manning pass short middle to V.Cruz for 9 yards, TOUCHDOWN.	P11
	L.Tynes extra point is GOOD, Center-Z.DeOssie, Holder-S.Weatherford.	
	GB 7 NYG 24, 8 plays, 61 yards, 3:58 drive, 5:23 elapsed	
L.Tynes kicks 66 yar	ds from NYG 35 to GB -1. R.Cobb to GB 27 for 28 yards (J.Tryon, T.Sash).	
<b>Green Bay Packers</b>	at 9:37, (1st play from scrimmage 9:29)	
1-10-GB 27	(9:29) A.Green right tackle to GB 27 for no gain (J.Tuck, L.Joseph).	
2-10-GB 27	(8:54) (Shotgun) A.Green right end to GB 28 for 1 yard (C.Blackburn).	
3-9-GB 28	(8:11) (Shotgun) PENALTY on NYG-J.Pierre-Paul, Neutral Zone Infraction, 4 yards, enforced at GB 28 - No Play.	
3-5-GB 32	(7:52) (Shotgun) A.Rodgers pass short middle to J.Kuhn pushed ob at NYG 36 for 32 yards (K.Phillips).	P4
<u>1-10-NYG 36</u>	(7:23) A.Green left guard to NYG 29 for 7 yards (M.Boley, M.Kiwanuka).	
	PENALTY on GB-E.Dietrich-Smith, Offensive Holding, 10 yards, enforced at NYG 36 - No Play.	
1-20-NYG 46	(7:01) (Shotgun) J.Starks up the middle to NYG 43 for 3 yards (M.Kiwanuka, M.Boley).	
2-17-NYG 43	(6:20) (Shotgun) A.Rodgers scrambles right end to NYG 37 for 6 yards (K.Phillips).	
3-11-NYG 37	(5:35) (Shotgun) A.Rodgers pass incomplete deep right to J.Nelson.	
	PENALTY on NYG-C. Webster, Defensive Holding, 5 yards, enforced at NYG 37 - No Play.	X5
<u>1-10-NYG 32</u>	(5:26) (Shotgun) A.Rodgers pass short right to R.Cobb ran ob at NYG 20 for 12 yards (C.Webster).	P6
<u>1-10-NYG 20</u>	(4:56) (Shotgun) A.Rodgers pass incomplete short left to J.Finley.	
	Timeout #1 by GB at 04:49.	
2-10-NYG 20	(4:49) A.Rodgers pass short left to J.Finley to NYG 11 for 9 yards (P.Amukamara, S.Brown).	
3-1-NYG 11	(4:07) A.Green left tackle to NYG 11 for no gain (K.Phillips).	
4-1-NYG 11	(3:44) M.Crosby 28 yard field goal is GOOD, Center-B.Goode, Holder-T.Masthay.	
	GB 10 NYG 24, 10 plays, 62 yards, 2 penalties, 6:00 drive, 11:23 elapsed	
M.Crosby kicks 61 ya	ards from GB 35 to NYG 4. D.Wilson to NYG 27 for 23 yards (M.Jennings).	
New York Giants at	3:37, (1st play from scrimmage 3:30)	
1-10-NYG 27	(3:30) E.Manning sacked at NYG 21 for -6 yards (D.Moses).	
	Penalty on NYG-W.Beatty, Offensive Holding, declined.	
2-16-NYG 21	(3:08) (Shotgun) A.Brown up the middle to NYG 32 for 11 yards (A.Hawk).	
3-5-NYG 32	(2:22) (Shotgun) E.Manning pass short right to A.Bradshaw to NYG 34 for 2 yards (D.House).	
Two-Minute Warning		
4-3-NYG 34	(2:00) S.Weatherford punts 47 yards to GB 19, Center-Z.DeOssie. R.Cobb to GB 24 for 5 yards (J.Tryon).	
Green Bay Packers	at 1:50	
1-10-GB 24	(1:50) (Shotgun) A.Rodgers pass incomplete short right to J.Nelson.	
2-10-GB 24	(1:45) (Shotgun) A.Rodgers pass short left to R.Cobb to GB 39 for 15 yards (K.Phillips).	P7
1-10-GB 39	(1:12) (No Huddle, Shotgun) A.Rodgers sacked at GB 32 for -7 yards (O.Umenyiora), FUMBLES (O.Umenyiora), RECOVERED by NYG-	
New York Giants at	J.Pierre-Paul at GB 33. J.Pierre-Paul to GB 23 for 10 yards (E.Dietrich-Smith). Officially, a sack for 6 yards.	
1-10-GB 23	(1:03) (Shotgun) E.Manning pass short left to R.Randle to GB 13 for 10 yards (M.Jennings, M.Burnett).	P12
	Timeout #1 by NYG at 00:50.	

R13

(:50) (Shotgun) A.Bradshaw right guard for 13 yards, TOUCHDOWN.

1-10-GB 13

## Green Bay Packers vs New York Giants at MetLife Stadium

L. Tynes extra point is GOOD, Center-Z. DeOssie, Holder-S. Weatherford.

## GB 10 NYG 31, 2 plays, 23 yards, 0:19 drive, 14:16 elapsed

L.Tynes kicks 48 yards from NYG 35 to GB 17. D.Williams pushed ob at GB 29 for 12 yards (J.Hosley).

## Green Bay Packers at 0:44, (1st play from scrimmage 0:40)

1-10-GB 42

1-10-GB 29	(:40) (Shotgun) A.Rodgers pass short middle to R.Cobb to GB 35 for 6 yards (A.Rolle).
2-4-GB 35	(:20) (No Huddle, Shotgun) A.Rodgers pass incomplete short left [O.Umenyiora].
3-4-GB 35	(:12) (Shotgun) J.Kuhn up the middle to GB 42 for 7 yards (M.Kiwanuka, C.Blackburn).
	Timeout #2 by NYG at 00:05.

(:05) (Shotgun) A.Rodgers pass incomplete deep right.

END OF QUARTER		Time	F	irst D	owns		Efficiencies		
	Score	Poss	R	P	X	T	3 Down	4 Down	
Green Bay Packers	10	8:56	1	3	1	5	2/4	0/0	
New York Giants	31	6:04	2	4	0	6	2/3	0/0	

R8

Play By Play Third Quarter 11/25/2012

P9

GB elects to Receive, and NYG elects to defend the South goal.

L.Tynes kicks 63 yards from NYG 35 to GB 2. R.Cobb ran ob at GB 28 for 26 yards (K.Rivers).

PENALTY on GB-J.Lattimore, Offensive Holding, 10 yards, enforced at GB 25. Officially, a return for 23 yards.

(14:54) A.Rodgers pass deep left to J.Finley to GB 31 for 16 yards (S.Brown) [J.Tuck].

	Green Bay	Packers at 15:00,	(1st play fro	om scrimmage 14:54)
--	-----------	-------------------	---------------	---------------------

1-10-GB 15

		()	
	<u>1-10-GB 31</u>	(14:16) (Shotgun) PENALTY on GB-T.Lang, False Start, 5 yards, enforced at GB 31 - No Play.	
	1-15-GB 26	(13:58) J.Kuhn right guard to GB 30 for 4 yards (M.Boley).	
	2-11-GB 30	(13:17) (Shotgun) A.Rodgers pass incomplete short middle to R.Cobb.	
	3-11-GB 30	(13:10) (Shotgun) A.Rodgers sacked at GB 21 for -9 yards (M.Kiwanuka).	
	4-20-GB 21	(12:48) T.Masthay punts 49 yards to NYG 30, Center-B.Goode. R.Randle MUFFS catch, and recovers at NYG 31. R.Randle to NYG 31 for no gain (J.Bush).	
N	lew York Giants at	12:40	
	1-10-NYG 31	(12:40) A.Brown left tackle to NYG 32 for 1 yard (B.Raji, B.Jones).	
	2-9-NYG 32	(12:00) E.Manning pass short middle to V.Cruz to NYG 42 for 10 yards (B.Jones).	P14
	1-10-NYG 42	(11:16) E.Manning pass incomplete deep right to H.Nicks.	
	2-10-NYG 42	(11:08) A.Brown left guard to GB 49 for 9 yards (D.Moses, M.Burnett).	
	3-1-GB 49	(10:28) A.Brown right end to GB 49 for no gain (A.Hawk, D.Moses).	
	4-1-GB 49	(9:48) S. Weatherford punts 40 yards to GB 9, Center-Z.DeOssie, fair catch by R.Cobb.	
(	Freen Bay Packers a	nt 9:41	
	1-10-GB 9	(9:41) A.Green left tackle to GB 14 for 5 yards (J.Pierre-Paul).	
	2-5-GB 14	(9:02) A.Green right end to GB 14 for no gain (C.Webster).	
	3-5-GB 14	(8:23) (Shotgun) A.Rodgers scrambles left end to GB 25 for 11 yards (M.Boley).	R10
	<u>1-10-GB 25</u>	(7:43) (Shotgun) A.Rodgers pass incomplete short middle to J.Starks.	
	2-10-GB 25	(7:36) A.Green right end to GB 37 for 12 yards (A.Rolle).	
		PENALTY on GB-T.Crabtree, Offensive Holding, 10 yards, enforced at GB 25 - No Play.	
	2-20-GB 15	(7:11) A.Green right tackle to GB 18 for 3 yards (C.Blackburn, J.Pierre-Paul).	
	3-17-GB 18	(6:25) (Shotgun) A.Rodgers pass incomplete short left to R.Cobb (P.Amukamara).	
	4-17-GB 18	(6:21) T.Masthay punts 35 yards to NYG 47, Center-B.Goode. R.Randle MUFFS catch, recovered by NYG-J.Tryon at NYG 47. J.Tryon to NYG 47 for no gain (S.Richardson).  Penalty on GB-J.Bush, Interference with Opportunity to Catch, declined.	
N	lew York Giants at	6:03	
	1-10-NYG 47	(6:03) E.Manning pass short left to M.Bennett to GB 38 for 15 yards (T.Williams).	P15

New York Giants at	6:03	
1-10-NYG 47	(6:03) E.Manning pass short left to M.Bennett to GB 38 for 15 yards (T.Williams).	P15
<u>1-10-GB 38</u>	(5:31) E.Manning pass short middle to H.Nicks to GB 8 for 30 yards (D.House, A.Hawk).	P16
	Penalty on GB-D.House, Illegal Contact, declined.	
<u>1-8-GB 8</u>	(4:50) A.Bradshaw up the middle to GB 6 for 2 yards (B.Raji, M.Burnett).	
	PENALTY on GB-M.Daniels, Illegal Use of Hands, 3 yards, enforced at GB 6.	X17
<u>1-3-GB 3</u>	(4:22) E.Manning pass incomplete short left to H.Nicks.	
2-3-GB 3	(4:17) A.Bradshaw left guard for 3 yards, TOUCHDOWN NULLIFIED by Penalty.	
	PENALTY on NYG-W.Beatty, Offensive Holding, 10 yards, enforced at GB 3 - No Play.	
2-13-GB 13	(3:46) E.Manning pass incomplete short left to A.Bradshaw.	
3-13-GB 13	(3:41) (Shotgun) E.Manning pass short middle to H.Nicks to GB 1 for 12 yards (D.House).  New York Giants challenged the runner broke the plane ruling, and the play was REVERSED.  (Shotgun) E.Manning pass short middle to H.Nicks for 13 yards, TOUCHDOWN.  L.Tynes extra point is GOOD, Center-Z.DeOssie, Holder-S.Weatherford.	P18

## GB 10 NYG 38, 6 plays, 53 yards, 1 penalty, 2:27 drive, 11:24 elapsed

L.Tynes kicks 68 yards from NYG 35 to GB -3. R.Cobb to GB 26 for 29 yards (M.Herzlich, T.Sash).

#### Green Bay Packers at 3:36, (1st play from scrimmage 3:29)

1-10-GB 26	(3:29) A.Green right end to GB 26 for no gain (M.Boley, R.Bernard).	
2-10-GB 26	(3:01) (No Huddle, Shotgun) A.Rodgers pass short left to A.Green to GB 41 for 15 yards (A.Rolle, C.Blackburn).	P11
<u>1-10-GB 41</u>	(2:40) (No Huddle, Shotgun) A.Rodgers pass incomplete short middle to A.Green.	
2-10-GB 41	(2:34) (Shotgun) A.Rodgers sacked at GB 37 for -4 yards (M.Kiwanuka).	
3-14-GB 37	(2:07) (No Huddle, Shotgun) A.Rodgers pass deep middle to J.Finley to NYG 37 for 26 yards (S.Brown). NYG-J.Pierre-Paul was injured during the play. NYG-K.Phillips was injured during the play.	P12

## Green Bay Packers vs New York Giants at MetLife Stadium

1-10-NYG 37 (1:39) (Shotgun) A.Green right guard to NYG 29 for 8 yards (C.Canty, M.Boley).
 2-2-NYG 29 (1:08) (No Huddle, Shotgun) A.Rodgers pass short right to J.Nelson pushed ob at NYG 19 for 10 yards (C.Webster).
 1-10-NYG 19 (:35) (No Huddle, Shotgun) A.Rodgers pass incomplete short middle to J.Nelson.
 2-10-NYG 19 (:29) (Shotgun) A.Rodgers pass short left to A.Green to NYG 18 for 1 yard (A.Rolle) [M.Kiwanuka].

END OF QUARTER		Time	F	irst D	owns		Effici	encies
	Score	Poss	R	P	X	T	3 Down	4 Down
Green Bay Packers	10	9:34	1	4	0	5	2/4	0/0
<b>New York Giants</b>	38	5:26	0	4	1	5	1/2	0/0

P13

11/25/2012

**Fourth Quarter** 

Play By Play

**New York Giants** 

riay by riay			_	-		Α,			11/25/2012
Green Bay Packers co	ontinued.								
3-9-NYG 18	(15:00) (Shotgun) A.Rodgers	pass short	left to	A.Gree	en to N	YG 14	4 for 4 yards (	O.Umenyiora, T.Sash).	
4-5-NYG 14	(14:23) (Shotgun) A.Rodgers	pass incom	plete s	hort m	iddle	to J.Fi1	nley (C.Blackl	burn).	
New York Giants at	14:16								
1-10-NYG 14	(14:16) A.Brown right end pu	shed ob at	NYG 2	3 for	9 yard	s (B.Jo	nes).		
2-1-NYG 23	(13:46) A.Brown right tackle	to NYG 26	for 3	ards (	A.Hav	vk).			R19
<u>1-10-NYG 26</u>	(13:02) A.Brown left guard to	NYG 25 f	or -1 y	ards (N	Л.Dan	iels, B	Jones).		
2-11-NYG 25	(12:26) E.Manning pass incor	nplete shor	t right	to V.C	ruz.				
3-11-NYG 25	(12:16) (Shotgun) E.Manning	pass short	middle	to V.	Cruz t	o NYG	42 for 17 yar	rds (M.Burnett).	P20
1-10-NYG 42	(11:41) E.Manning pass incor	nplete shor	t right	to H.N	icks.				
2-10-NYG 42	(11:28) A.Brown left tackle to	GB 42 for	16 ya	rds (M	.Jenni	ngs, T.	Williams). GI	B-M.Jennings was injured during the play.	R21
<u>1-10-GB 42</u>	(10:55) D.Wilson left tackle to	o GB 39 fo	r 3 yar	ds (M.	Danie	s, D.M	loses).		
2-7-GB 39	(10:12) E.Manning pass short	right to D.	Wilsor	to GE	34 fc	or 5 yaı	rds (F.Zombo)	).	
3-2-GB 34	(9:26) (Shotgun) D.Wilson le	ft tackle to	GB 34	for no	gain (	R.Pick	kett).		
4-2-GB 34	(8:44) E.Manning pass short r	ight to M.H	Bennett	pushe	d ob a	t GB 1	7 for 17 yards	s (J.McMillian).	P22
<u>1-10-GB 17</u>	(8:12) D.Wilson up the middle	e to GB 15	for 2 y	ards (	A.Haw	/k).			
2-8-GB 15	(7:28) D.Wilson left tackle to	GB 12 for	3 yard	s (B.Jo	nes, D	.Mose	s).		
	Timeout #1 by NYG at 06:39								
3-5-GB 12	(6:39) E.Manning pass incom	plete short	middle	to M.	Benne	tt (C.H	layward). NY	G-M.Bennett was injured during the play.	
	PENALTY on GB-J.McMillian	n, Unneces.	sary Ro	oughne	ess, 6 y	ards, e	enforced at Gi	B 12 - No Play.	X23
<u>1-6-GB 6</u>	(6:34) E.Manning pass incom	plete short	left to	H.Nicl	ζS.				
2-6-GB 6	(6:29) D.Wilson left tackle to	GB 5 for 1	yard (	D.Mos	ses).				
3-5-GB 5	(5:46) D.Wilson right guard to	GB 1 for	4 yards	s (A.H	awk).				
4-1-GB 1	(5:03) E.Manning pass incom	plete short	left to	H.Nicl	ks (D.l	Moses)	).		
Green Bay Packers a	at 4:53								
1-10-GB 2	(4:53) J.Kuhn left guard to Gl	3 6 for 4 ya	ırds (J.	Hosley	, J.Pie	rre-Pa	ul).		
2-6-GB 6	(4:21) J.Starks right guard to	GB 11 for 5	5 yards	(P.An	nukam	ara).			
3-1-GB 11	(3:40) J.Starks left guard to G	B 16 for 5	yards (	M.Kiv	vanuka	a, W.H	ill).		R14
<u>1-10-GB 16</u>	(3:00) A.Green right tackle to	GB 22 for	6 yard	s (J.Ho	osley,	M.Kiw	anuka).		
2-4-GB 22	(2:21) J.Starks right tackle to	GB 30 for	8 yards	(W.H	ill).				R15
Two-Minute Warning	;								
<u>1-10-GB 30</u>	(2:00) G.Harrell pass short rig	to J.Kul	n push	ed ob	at GB	41 for	11 yards (S.P	'aysinger).	P16
<u>1-10-GB 41</u>	(1:51) J.Starks left guard to G	B 45 for 4	yards (	A.Tra	cy).				
2-6-GB 45	(1:14) J.Starks left guard to G	B 47 for 2	yards (	L.Jose	ph, S.	Paysin	ger).		
3-4-GB 47	(:24) (Shotgun) G.Harrell pas	s incomple	te shor	right	to D.V	Villiam	ns (J.Hosley).		
4-4-GB 47	(:21) T.Masthay punts 33 yard	ls to NYG	20, Ce	nter-B	.Good	e, out o	of bounds.		
New York Giants at	0:13								
1-10-NYG 20	(:13) E.Manning kneels to NY	'G 19 for -	1 yards						
END OF QUARTER		Time		rst Do		_		encies	
Cucon Da Dl-	Score	Poss	R	P	X	T	3 Down	4 Down	
Green Bay Packers	10	5:24	2	1	0	3	1/3	0/1	

1/3

1/2

38

9:36

## **Miscellaneous Statistics Report**

# Green Bay Packers vs New York Giants 11/25/2012 at MetLife Stadium

## **Ten Longest Plays for Green Bay Packers**

Yards	Qtr	Play Start	Play Description
61	1	2-4-GB 39	(10:58) A.Rodgers pass deep right to J.Nelson for 61 yards, TOUCHDOWN. The Replay Assistant challenged the runner was in bounds ruling, and the play was Upheld.
32	2	3-5-GB 32	(7:52) (Shotgun) A.Rodgers pass short middle to J.Kuhn pushed ob at NYG 36 for 32 yards (K.Phillips).
26	3	3-14-GB 37	(2:07) (No Huddle, Shotgun) A.Rodgers pass deep middle to J.Finley to NYG 37 for 26 yards (S.Brown). NYG-J.Pierre-Paul was injured during the play. NYG-K.Phillips was injured during the play.
16	3	1-10-GB 15	(14:54) A.Rodgers pass deep left to J.Finley to GB 31 for 16 yards (S.Brown) [J.Tuck].
15	2	2-10-GB 24	(1:45) (Shotgun) A.Rodgers pass short left to R.Cobb to GB 39 for 15 yards (K.Phillips).
15	3	2-10-GB 26	(3:01) (No Huddle, Shotgun) A.Rodgers pass short left to A.Green to GB 41 for 15 yards (A.Rolle, C.Blackburn).
12	1	1-10-GB 46	(9:39) (Shotgun) R.Cobb left end pushed ob at NYG 42 for 12 yards (P.Amukamara). End around.
12	2	1-10-NYG 32	(5:26) (Shotgun) A.Rodgers pass short right to R.Cobb ran ob at NYG 20 for 12 yards (C.Webster).
11	3	3-5-GB 14	(8:23) (Shotgun) A.Rodgers scrambles left end to GB 25 for 11 yards (M.Boley).
11	4	1-10-GB 30	(2:00) G.Harrell pass short right to J.Kuhn pushed ob at GB 41 for 11 yards (S.Paysinger).

## **Ten Longest Plays for New York Giants**

Yards	Qtr	Play Start	Play Description
59	1	2-10-NYG 39	(13:39) E.Manning pass short right to A.Bradshaw to GB 2 for 59 yards (D.House).
30	3	1-10-GB 38	(5:31) E.Manning pass short middle to H.Nicks to GB 8 for 30 yards (D.House, A.Hawk).
25	2	3-9-NYG 40	(12:48) (Shotgun) E.Manning pass deep right to H.Nicks to GB 35 for 25 yards (M.Burnett).
17	4	3-11-NYG 25	(12:16) (Shotgun) E.Manning pass short middle to V.Cruz to NYG 42 for 17 yards (M.Burnett).
17	4	4-2-GB 34	(8:44) E.Manning pass short right to M.Bennett pushed ob at GB 17 for 17 yards (J.McMillian).
16	1	3-5-GB 16	(2:44) (Shotgun) E.Manning pass deep middle to R.Randle for 16 yards, TOUCHDOWN.
16	4	2-10-NYG 42	(11:28) A.Brown left tackle to GB 42 for 16 yards (M.Jennings, T.Williams). GB-M.Jennings was injured during the play.
15	3	1-10-NYG 47	(6:03) E.Manning pass short left to M.Bennett to GB 38 for 15 yards (T.Williams).
13	1	3-7-GB 34	(4:08) (Shotgun) E.Manning scrambles up the middle to GB 21 for 13 yards (T.Williams).
13	2	1-10-GB 13	(:50) (Shotgun) A.Bradshaw right guard for 13 yards, TOUCHDOWN.

Touchdown Sco	oring Information	Offense	Defense	<b>Special Teams</b>
VISITOR	Green Bay Packers	1	0	0
HOME	New York Giants	5	0	0

## **Player Scoring Information**

Club	Player	TD	Rush TD	Rec K TD	O TD	Punt In TD	t TD	Fum TD	Misc TD	FG	ХP	2Pt Rush	2Pt Rec	Sfty	Points
GB	J.Nelson	0	0	1	0	0	0	0	0	0	0	0	0	0	6
GB	M.Crosby	0	0	0	0	0	0	0	0	1	1	0	0	0	4
NYG	L.Tynes	0	0	0	0	0	0	0	0	1	5	0	0	0	8
NYG	A.Brown	0	1	0	0	0	0	0	0	0	0	0	0	0	6
NYG	A.Bradshaw	0	1	0	0	0	0	0	0	0	0	0	0	0	6
NYG	H.Nicks	0	0	1	0	0	0	0	0	0	0	0	0	0	6
NYG	V.Cruz	0	0	1	0	0	0	0	0	0	0	0	0	0	6
NYG	R.Randle	0	0	1	0	0	0	0	0	0	0	0	0	0	6

Possession Detail	First H	First Half S		lalf	Game		
	Visitor	Home	Visitor	Home	Visitor	Home	
Largest Lead	0	21	0	28	0	28	
Drives Leading	0	4	0	4	0	8	
Time of Possession Leading	0:00	8:07	0:00	15:02	0:00	23:09	
Largest Deficit	-21	0	-28	0	-28	0	
Drives Trailing	6	0	4	0	10	0	
Time of Possession Trailing	11:25	0:00	14:58	0:00	26:23	0:00	
Times Score Tied Up		1		0		1	
Lead Changes		2		0		2	

## **Playtime Percentage**

Percent of playtime per player on offense, defense and special teams

Note		Gre			me per pla	yer on	offense, defense and		ams w York Gia	nte		
E Dietrich-Smith		Gie	-		Cussial Tanua			140			ioneo Cresial Tarre	
E Dietrich-Smith	<b>T</b> .	6		Defense	-			6		Delense	•	
Sitton	•											
Mewhouse												
J. Saturday    C							•				Ь	23%
Jones					3	12%	_					
Nelson	•										6	23%
A Rodgers												
R Cobb											6	23%
Finding   Find	_				10	200/						
Name					10	38%	S Locklear	Т	39 60%		6	23%
A Green RB	•					4 = 0 /	•	FB			3	12%
TCrabtree					4	15%	D Diehl	Т	29 45%		4	15%
Starks							A Bradshaw	RB	29 45%			
D Williams					14	54%	A Brown	RB	24 37%		3	12%
Composition							B Pascoe	TE	21 32%		5	19%
D Driver					17	65%	R Randle	WR	20 31%		4	15%
R Taylor							D Wilson	RB	12 18%		5	19%
Down							T Beckum	TE	5 8%		4	15%
Moses							J Cordle	С	3 5%		9	35%
R Burnett			3 5%		8		J Jernigan	WR	3 5%			
B Jones					6	23%	R Barden	WR	1 2%		2	8%
C   C   C   C   C   C   C   C   C   C					6	23%	P Amukamara	СВ		58 95°	<b>%</b>	
T Williams         CB         63         97%         A Rolle         FS         52         85%         7         27%           A Hawk         LB         56         86%         4         15%         5 Brown         FS         52         85%         7         27%           B Raji         NT         53         82%         6         23%         M Boley         LB         52         85%         -         19%           R Pickett         DT         52         80%         -         1 Pierre-Paul         DE         51         84%         5         19%           M Jennings         SS         44         68%         9         35%         K Phillips         SS         46         75%         -         14%         8         31%         M Boley         LB         45         74         15%         DE         36         25         19%         15%         19%         14%         14%         14%         14         15%         0 Umenylora         DE         38         31%         0 Umenylora         DE         38         31%         0 Umenylora         DE         38         31%         17 Uk         DE         32         32%         31% <td>B Jones</td> <td>LB</td> <td></td> <td>65 100%</td> <td></td> <td></td> <td>C Webster</td> <td>СВ</td> <td></td> <td>57 939</td> <td><b>%</b></td> <td></td>	B Jones	LB		65 100%			C Webster	СВ		57 939	<b>%</b>	
T Williams         CB         63         97%         S Brown         FS         52         85%         7         27%           A Hawk         LB         56         86%         4         15%         M Boley         LB         52         85%         7         27%           B Raji         NT         53         82%         6         23%         M Boley         LB         52         85%         19%           R Pickett         DT         52         80%         FORDO         FORDO         SS         46         75%         19%           M Jennings         SS         44         68%         9         35%         K Phillips         SS         46         75%         19%           E Walden         LB         34         52%         6         23%         C Blackburn         LB         45         74%         8         31%           F Zombo         LB         33         48%         4         15%         O Umenyiora         DE         38         62%         11%         M Kwanuka         LB         36         59%         8         31%           M Daniels         DE         21         32%         5         19%	D House	CB		63 97%	9	35%	A Rolle	FS		52 85°	% 7	27%
A Hawk         LB         56         86%         4         15%         M Boley         LB         52         85%         1 19%           B Raji         NT         53         82%         6         23%         1 Pierre-Paul         DE         51         84%         5         19%           R Pickett         DT         52         80%         FORD         K Phillips         SS         46         75%         19%           M Jennings         SS         44         68%         9         35%         C Blackburn         LB         45         74%         8         31%           E Walden         LB         31         48%         4         15%         0 Umenylora         DE         38         62%         13%         31%         0 Umenylora         DE         38         62%         19%         14%         31%         0 Umenylora         DE         38         62%         19%         14%	T Williams	СВ		63 97%				FS		52 85°	% 7	27%
B Raji         NT         53         82%         6         23%         1 Pierre-Paul         DE         51         84%         5         19%           R Pickett         DT         52         80%         FORD         K Phillips         SS         46         75%         48         75%         48         74%         8         31%         8         6         23%         6         18%         6         23%         6         18%         6         23%         6         18%         6         23%         6         18%         6         23%         6         18%         6         23%         6         18%         6         23%         6         23%         6         23%         6         18%         4         15%         0         0         18%         31%         6         2         13%         13%         6         0         13%         6         2         13%         13%         13%         13%         13%         14%         14%         14%         14%         14%         14%         14%         14%         14%         14%         14%         14%         14%         14%         14%         14%         14%         14%	A Hawk	LB		56 86%	4	15%						
R Pickett         DT         52         80%         K Phillips         SS         46         75%         48         31%         B Packetter         M Jennings         SS         46         75%         48         31%         B Packetter         C Blackburn         LB         45         74%         8         31%         A STAN         C Blackburn         LB         45         74%         8         31%         A STAN         O Umenyiora         DE         38         62%         31%         A Kiwanuka         LB         36         59%         8         31%         A STANCA         DE         32         52%         5         19%         LD Seeph         DE         32         52%         5         19%         LD Seeph         DT         30         49%         2         8%         31%         C Canty         DT         28         46%         5         19%         19%         20 <td>•</td> <td>NT</td> <td></td> <td>53 82%</td> <td>6</td> <td>23%</td> <td>•</td> <td></td> <td></td> <td></td> <td></td> <td>19%</td>	•	NT		53 82%	6	23%	•					19%
M Jennings         SS         44 68%         9 35%         C Blackburn         LB         45 74%         8 31%           E Walden         LB         34 52%         6 23%         C Blackburn         LB         45 74%         8 31%           F Zombo         LB         31 48%         4 15%         O Umenylora         DE         38 62%           J McMillian         FS         30 46%         8 31%         M Kiwanuka         LB         36 59%         8 31%           M Daniels         DE         23 35%         13 50%         1 Tuck         DE         32 52%         5 19%           C Hayward         CB         21 32%         5 19%         L Joseph         DT         30 49%         2 88%           J Worthy         DE         20 31%         8 31%         C Canty         DT         28 46%         5 19%           M Neal         DE         14 22%         6 23%         R Bernard         DT         21 34%           C Wilson         DE         14 22%         1 4%         T Sash         SS         15 25%         20 77%           J Bush         CB         2 3%         88%         W Hill         FS         12 20%         20 77%           S Richardson </td <td>R Pickett</td> <td></td> <td></td> <td>52 80%</td> <td></td> <td></td> <td></td> <td></td> <td></td> <td></td> <td></td> <td></td>	R Pickett			52 80%								
E Walden         LB         34         52%         6         23%         Oumenylora         DE         38         62%           F Zombo         LB         31         48%         4         15%         OUmenylora         DE         38         62%           J McMillian         FS         30         46%         8         31%         M Kiwanuka         LB         36         59%         8         31%           M Daniels         DE         23         35%         13         50%         J Tuck         DE         32         55         19%           C Hayward         CB         21         32%         5         19%         L Joseph         DT         30         49%         2         8%           J Worthy         DE         14         22%         6         23%         R Bernard         DT         28         46%         5         19%           M Neal         DE         14         22%         6         23%         R Bernard         DT         21         34%           C Wilson         DE         14         22%         1         4%         T Sash         SS         15         25%         20         77%	J				9		·					31%
Mathematical Nation   Natio	E Walden	LB		34 52%	6							3170
M Daniels         DE         23         35%         13         50%         J Tuck         DE         32         52%         5         19%           C Hayward         CB         21         32%         5         19%         L Joseph         DT         30         49%         2         8%           J Worthy         DE         20         31%         8         31%         C Canty         DT         28         46%         5         19%           M Neal         DE         14         22%         6         23%         R Bernard         DT         21         34%	F Zombo	LB		31 48%	4							210%
M Daniels         DE         23         35%         13         50%           C Hayward         CB         21         32%         5         19%         L Joseph         DT         30         49%         2         8%           J Worthy         DE         20         31%         8         31%         C Canty         DT         28         46%         5         19%           M Neal         DE         14         22%         6         23%         R Bernard         DT         21         34%	J McMillian	FS		30 46%	8							
C Hayward         CB         21 32%         5 19%         19%         C Canty         DT         28 46%         5         19%           M Neal         DE         14 22%         6 23%         R Bernard         DT         21 34%	M Daniels	DE		23 35%	13							
M Neal         DE         14         22%         6         23%         R Bernard         DT         21         34%           C Wilson         DE         14         22%         1         4%         T Sash         SS         15         25%         20         77%           J Bush         CB         2         3%         23         88%         J Hosley         CB         13         21%         14         54%           R Francois         LB         2         3%         23         88%         W Hill         FS         12         20%         20         77%           S Richardson         SS         17         65%         M Herzlich         LB         12         20%         16         62%           J Lattimore         LB         18         19         15%         19         73%           T Masthay         P         7         27%         A Tracy         DE         8         13%         15         58%           B Goode         LS         7         27%         27%         Typon         CB         4         7%         20         77%           G Van Roten         G         K         7         2	C Hayward	CB		21 32%	5		·					
C Wilson         DE         14         22%         6         23%           J Bush         CB         14         22%         1         4%         T Sash         SS         15         25%         20         77%           J Bush         CB         2         3%         23         88%         J Hosley         CB         13         21%         14         54%           R Francois         LB         23         88%         W Hill         FS         12         20%         20         77%           S Richardson         SS         17         65%         M Herzlich         LB         12         20%         16         62%           J Lattimore         LB         14         54%         S Paysinger         LB         9         15%         19         73%           T Masthay         P         7         27%         A Tracy         DE         8         13%         15         58%           B Goode         LS         7         27%         J Tryon         CB         4         7%         20         77%           G Van Roten         G         K         7         27%         L Tynes         K         13	J Worthy	DE		20 31%	8	31%	•					19%
J Bush         CB         2 3%         23 88%         J Hosley         CB         13 21%         14 54%           R Francois         LB         23 88%         W Hill         FS         12 20%         20 20         77%           S Richardson         SS         17 65%         M Herzlich         LB         12 20%         16 62%           J Lattimore         LB         14 54%         S Paysinger         LB         9 15%         19 73%           T Masthay         P         7 27%         A Tracy         DE         8 13%         15 58%           B Goode         LS         7 27%         J Tryon         CB         4 7%         20 77%           G Van Roten         G         7 27%         L Tynes         K         13 50%           M Crosby         K         6 23%         K Rivers         LB         15 54%         9 35%	M Neal	DE		14 22%	6	23%						770/
R Francois       LB       23       88%       W Hill       FS       12       20%       20       77%         S Richardson       SS       17       65%       M Herzlich       LB       12       20%       16       62%         J Lattimore       LB       14       54%       S Paysinger       LB       9       15%       19       73%         T Masthay       P       7       27%       A Tracy       DE       8       13%       15       58%         B Goode       LS       7       27%       J Tryon       CB       4       7%       20       77%         G Van Roten       G       7       27%       L Tynes       K       13       50%         M Crosby       K       6       23%       K Rivers       LB       12       20%       20       77%	C Wilson	DE		14 22%	1	4%						
S Richardson         SS         17         65%         M Herzlich         LB         12         20%         16         62%           J Lattimore         LB         14         54%         S Paysinger         LB         9         15%         19         73%           T Masthay         P         7         27%         A Tracy         DE         8         13%         15         58%           B Goode         LS         7         27%         J Tryon         CB         4         7%         20         77%           G Van Roten         G         7         27%         L Tynes         K         13         50%           M Crosby         K         6         23%         K Rivers         LB         5         9         35%	J Bush	CB		2 3%	23	88%						
J Lattimore       LB       14       54%       S Paysinger       LB       9       15%       19       73%         T Masthay       P       7       27%       A Tracy       DE       8       13%       15       58%         B Goode       LS       7       27%       J Tryon       CB       4       7%       20       77%         G Van Roten       G       7       27%       L Tynes       K       13       50%         M Crosby       K       6       23%       K Rivers       LB       9       35%	R Francois	LB			23	88%						
T Masthay       P       7       27%       A Tracy       DE       8       13%       15       58%         B Goode       LS       7       27%       J Tryon       CB       4       7%       20       77%         G Van Roten       G       7       27%       L Tynes       K       13       50%         M Crosby       K       6       23%       K Rivers       LB       9       35%	S Richardson	SS			17	65%						
B Goode         LS         7         27%         J Tryon         CB         4         7%         20         77%           G Van Roten         G         7         27%         L Tynes         K         13         50%           M Crosby         K         6         23%         K Rivers         LB         9         35%	J Lattimore	LB			14			LB				
G Van Roten         G         7         27%         L Tynes         K         13         50%           M Crosby         K         6         23%         K Rivers         LB         9         35%	T Masthay	Р			7							
M Crosby K 6 23% K Rivers LB 9 35%	B Goode	LS			7	27%	J Tryon	СВ		4 79	% 20	77%
	G Van Roten	G			7			K			13	50%
J White RB 3 12% S Weatherford P 9 35%	M Crosby	K			6	23%	K Rivers	LB			9	35%
	J White	RB			3	12%	S Weatherford	Р			9	35%

D Barclay G 3 12% Z DeOssie LS 9 35%



#### 67 Don Barclay, G/T, Rookie, West Virginia

**2012 Season:** One of four non-drafted rookie free agents to make the club's opening-day roster in 2012. Has appeared in each game on special teams after making the team on the strength of a preseason that saw him display versatility at both the guard and tackle positions.

▶vs. San Francisco 49ers (9/9): Made his NFL debut, appearing on special teams as a member of the kickoff return unit.

▶vs. Chicago Bears (9/13): Played in the game on special teams, appearing on both the kickoff return unit and as part of the placement protection... Had a role in the game's most memorable play, a fake FG attempt late in the second quarter...On the play, he pulled from the left side of the line of scrimmage, serving as a lead blocker for TE Tom Crabtree who was on the receiving end of a shovel pass from P Tim Masthay...Led Crabtree through the hole before helping C/G Evan Dietrich-Smith drive S Chris Conte well away from the play and allowing Crabtree a clear path to the end zone for a 27-yard TD that put Green Bay ahead 10-0.

►at Seattle Seahawks (9/24) - at New York Giants (11/25): Played in each game on special teams.

#### 32 Cedric Benson, RB, 8th Year, Texas

**2012 Season:** Veteran runner who had become a focal point in the team's offense before suffering a foot injury in the first half at Indianapolis in Week 5 that will sideline him for a significant period of time...Placed on injured reserve - designated for return, Oct. 10...Was initially signed Aug. 12 and emerged from training camp as the lead back in the Green Bay offense, having carried 71 times for 248 yards (3.5 avg.) and a TD and also caught 14 passes for 97 yards (6.9 avg.) through four-plus games.

▶vs. San Francisco 49ers (9/9): Made his Packers debut, getting the start on offense and finishing the game with 18 yards on nine carries (2.0 avg.)

▶vs. Chicago Bears (9/13): Had a productive day against his original team, carrying 20 times for 81 yards (4.1 avg.) and adding four receptions for 35 yards (8.8 avg.)...Became the first Packers RB to exceed the 20-carry mark in a game since Brandon Jackson (22) did so at New England on Dec. 19, 2010.

► at Seattle Seahawks (9/24): Carried 17 times for 45 yards (2.6 avg.) and a TD...Scored the offense's lone TD, his first as a Packer, on a 1-yard plunge in the fourth quarter...Also caught four passes for 19 yards (4.8 avg.).

▶vs. New Orleans Saints (9/30): Provided an excellent balance for what was an especially productive day on offense, carrying 18 times for a season-high 84 yards (4.7 avg.)...Also made four catches out of the backfield for 22 yards (5.5 avg.).

▶at Indianapolis Colts (10/7): Started the game at RB but suffered an injury early in the second quarter when his foot got caught under LB Moise Fokou on a tackle following a 3-yard carry...Did not return following the injury, but carried seven times for 20 yards (2.9 avg.) and caught two passes for 21 yards (10.5 avg.) prior to going down...Accounted for 30 of 56 yards on the Packers' first scoring drive late in the first quarter, one that culminated with a 2-yard TD plunge by FB John Kuhn.

#### 11 Jarrett Boykin, WR, Rookie, Virginia Tech

**2012 Season:** Non-drafted rookie free agent who earned a contract offer after first appearing as a tryout player at the team's rookie orientation camp May 11-13...One of four non-drafted rookies to make the team's opening-day roster after leading the team with 13 catches for 166 yards (12.8 avg.) and a TD in the preseason...Initially a healthy scratch for each of the first five games of the regular season, but was active in Weeks 6-9 and played in all four games on both offense and special teams...For the season, has appeared in five games and made three catches for 16 yards (5.3 avg.) and also had two tackles on special teams.

▶vs. San Francisco 49ers (9/9): Listed as a gameday inactive for his first professional game.

▶vs. Chicago Bears (9/13) - at Indianapolis Colts (10/7): Inactive.

▶at Houston Texans (10/14): Made his NFL debut, appearing both on offense and special teams, but did not record any statistics.

▶at St. Louis Rams (10/21): Was again active for the game... Saw five plays on

offense and nine on special teams, but did not record any statistics.

▶vs. Jacksonville Jaguars (10/28): Appeared on both offense and special teams, seeing extended action from scrimmage with both WR Greg Jennings (groin) and WR Jordy Nelson (hamstring) sidelined by injuries... Appeared on 22 offensive plays and saw his first career reception come on a 9-yard play in the second quarter.

▶vs. Arizona Cardinals (11/4): Played on both offense and special teams... Nelson returned to the starting lineup but exited in the first quarter with an ankle injury and did not return...Again saw increased playing time and finished with a season-high two catches for 7 yards (3.5 avg.).

▶at Detroit Lions (11/18): Listed as a gameday inactive as a healthy scratch with the coaching staff electing to dress just four WRs for the game.

▶at New York Giants (11/25): Returned to the gameday lineup, appearing primarily on special teams but also briefly on offense...Tallied his second tackle of the season as a member of the kickoff coverage team.

#### 75 Bryan Bulaga, T, 3rd Year, Iowa

**2012 Season:** Young veteran and entrenched starter at RT who opened each of the first nine games at RT...Suffered a hip injury in the first half of the team's Week 9 contest vs. Arizona and was sidelined for the remainder of the game...Upon further evaluation, the injury was deemed seasonending and he was placed on injured reserve, Nov. 12.

▶vs. San Francisco 49ers (9/9): Started at RT against the talented 49ers front seven and was part of a line that allowed QB Aaron Rodgers time to complete 30-of-44 attempts for 303 yards and two TDs, while being sacked three times during the game.

▶vs. Chicago Bears (9/13): Started at RT and appeared on all 68 offensive plays, also appearing on special teams...Had a hand in the game's most memorable play, a 27-yard TD pass from P Tim Masthay to TE Tom Crabtree on a fake field goal attempt in the second quarter...On the play, blocked out on the wing against WR Eric Weems, helping to create the large lane used by Crabtree on his way to the end zone.

►at Seattle Seahawks (9/24): Overcame what was a challenging first half for the offense as part of a line that helped produce three scoring drives and did not yield a sack in the second half.

▶vs. New Orleans Saints (9/30): Turned in a solid bounce-back performance as part of an offensive line that helped produce 421 yards of total offense, 30 first downs and four TD drives during the game...Protection unit was particularly proficient, allowing Rodgers to complete 31-of-41 passes for 319 yards and four TD passes, while pitching a shutout in the sack department.

▶at Indianapolis Colts (10/7): Started at RT on what was an uneven day for the offense...Helped produce three TD drives and 179 yards of offense before halftime, staking the team to a 21-3 lead.

▶at Houston Texans (10/14): Part of an OL that turned in an outstanding all-around performance against what was the NFL's No. 3-ranked yardage defense entering the game...Helped the offense produce 427 yards, including 338 passing yards and a franchise-record-tying six TD passes from Rodgers...Rodgers became only the fourth QB in NFL history to post 330 yards, six TDs and no INTs and was sacked only twice by a noted Texans pass rush.

▶at St. Louis Rams (10/21): Spent much of the game matched against standout Rams DE Chris Long, who he limited to just one assisted tackle and no sacks according to the game statistics...Helped clear the way for an offense that rolled up 402 total yards on 66 plays, allowing Rodgers to complete 30-of-37 attempts for 342 yards and three TDs with no INTs.

►vs. Jacksonville Jaguars (10/28): Started at RT...Part of the OL that allowed Rodgers to complete 22-of-35 attempts for 186 yards and two TDs, the second of which moved him past QB Bart Starr for the second-most TD passes (153) in franchise history.

▶vs. Arizona Cardinals (11/4): Started at RT...Suffered a hip injury on a second-quarter 12-yard carry by WR Randall Cobb, who'd lined up in the backfield on the play...Did not return to the game.

#### 42 Morgan Burnett, S, 3rd Year, Georgia Tech

- **2012 Season:** Third-year defender on the back end who has started every game and ranks No. 2 on the team with 92 tackles (58 solo), a career-high two sacks, a forced fumble and a fumble recovery to go with nine passes defensed.
- ▶vs. San Francisco 49ers (9/9): Started at FS and finished with six tackles (two solo).
- ▶vs. Chicago Bears (9/13): Posted six tackles (four solo) for the second consecutive week, also adding his first two passes defensed of the young season...Part of a secondary that collected four INTs and helped limit Chicago to just 74 net passing yards during the game.
- ▶at Seattle Seahawks (9/24): Finished with four assisted tackles.
- ▶vs. New Orleans Saints (9/30): Finished as the team's leading tackler with 13 stops (six solo) and a pass defensed during the game...Made a key tackle for loss on a short pass from QB Drew Brees to RB Mark Ingram on a first-down play from the Green Bay 1-yard line in the third quarter... The subsequent two plays were incomplete passes and New Orleans was forced to attempt a FG on fourth down.
- ▶at Indianapolis Colts (10/7): Led the defense with 11 tackles (10 solo) and added a pass defensed.
- ►at Houston Texans (10/14): Finished with eight tackles (one solo) as part of a defense that held Houston to 321 total yards and 17 points, well below their per game averages of 371.8 and 29.8 entering Week 6..
- ►at St. Louis Rams (10/21): Started and appeared on all 60 defensive plays, finishing with seven tackles (six solo) and a pass defensed.
- ▶vs. Jacksonville Jaguars (10/28): Inherited an increased responsibility with veteran S Charles Woodson sidelined with a collarbone injury...Started at SS instead of his customary FS position...Had one of the most complete performances of his young career, finishing with 11 tackles (nine solo), a sack, both a forced and recovered fumble and three passes defensed during the game...Notched the second sack of his career when he came free on a blitz early in the third quarter and dropped QB Blaine Gabbert for a 16-yard loss, also forcing a fumble that Gabbert recovered on his way to the ground...Earlier in the game, recovered the defense's first fumble of the season when he pounced on a loose ball that LB Brad Jones punched free from RB Rashad Jennings.
- ▶vs. Arizona Cardinals (11/4): Led the secondary with seven tackles (six solo) and a pass defensed.
- ▶at Detroit Lions (11/18): Posted a secondary-high nine tackles (eight solo) and his career-high second sack of the season...Sack came on a third-and-3 from the Packers' 3-yard line in the first quarter...Dropped into a zone coverage near the goal line before sprinting forward to close on rolling QB Matthew Stafford and dropping him for a 9-yard loss...Play forced the Lions to settle for a 30-yard FG.
- ▶at New York Giants (11/25): Tied for second on defense with 10 tackles (six solo).

#### 24 Jarrett Bush, CB, 7th Year, Utah State

- **2012 Season:** Veteran special teams ace whose streak of 84 consecutive games played (including playoffs) ranks second on the roster behind K Mason Crosby's 99...Has played in all 16 games for four straight seasons (2008-11)...A member of each of the core special teams units, he is the club's leading tackler in the third phase, having posted 11 stops thus far... Has also made seven tackles (six solo) on defense.
- ▶vs. San Francisco 49ers (9/9): Started at CB and finished with five tackles (four solo), also recording a tackle on in kickoff coverage on special teams. ▶vs. Chicago Bears (9/13): Returned to his role on special teams, where he tallied another tackle on the kickoff team...Also helped limit WR Devin Hester to just two punt returns for 8 yards (4.0 avg.), as a member of the coverage unit that landed three kicks inside the 20-yard line.
- ►at Seattle Seahawks (9/24): Appeared in the game, mostly on special teams, finishing with one coverage tackle...Also downed a second-quarter punt by P Tim Masthay at Seattle's 1-yard line.
- ▶vs. New Orleans Saints (9/30): Played on special teams and was credited with a tackle in kickoff coverage...Helped contain dangerous returner RB Darren Sproles to just one punt return for 4 yards and three kickoff returns for 91 yards (30.3 avg.).

- ▶at Indianapolis Colts (10/7): Played on special teams, recording a tackle in punt coverage where he helped limit the Colts to just two returns for 13 yards (6.5 avg.) on seven punts, four of them secured inside the Indianapolis 20-yard line.
- ►at Houston Texans (10/14): Appeared both on special teams and 20 plays on defense following an injury to CB Sam Shields...Finished with two solo tackles on defense...Also downed a Masthay punt at the Houston 3-yard line in the first quarter.
- ▶at St. Louis Rams (10/21): Played exclusively on special teams where he recorded a tackle on the kickoff coverage unit...Also played a role in the Packers' recovery of a surprise onside kick in the first quarter...On the play, wiped out CB Trumaine Johnson in the air after he'd leapt to receive the ball, teaming with S M.D. Jennings to jar it loose and allow LB Jamari Lattimore to come up with it for Green Bay...Possession resulted in a 47-yard FG by K Mason Crosby.
- ▶vs. Jacksonville Jaguars (10/28): Finished with a team-high two special teams tackles, adding both stops as a member of the kickoff coverage team
- ▶vs. Arizona Cardinals (11/4): Keyed a special teams coverage effort that helped the Packers win the field-position battle by 263 yards during the game (579-316) and limited talented return man CB Patrick Peterson to just four punt returns for 19 yards (4.8 avg.)...Was the first man down on a punt near the end of the fourth quarter, recovering the football after Peterson had muffed the catch...Made the recovery at the Arizona 2-yard line, but the Packers, already holding a 31-17 advantage, kneeled on the ball to run out the remaining clock and end the game.
- ▶at Detroit Lions (11/18): Played on special teams where he recorded a tackle in kickoff coverage...Downed a first-quarter punt by Masthay at the Detroit 2-yard line and was part of the punt coverage team that held WR Stefan Logan without a single return during the game...Also appeared briefly on four defensive plays, but did not record any statistics.
- ▶at New York Giants (11/25): Posted a team-leading two tackles on special teams, one each on the punt and kickoff coverage units...Elevated his tackle total to 11, the seventh consecutive season he has posted double-digit tackles on special teams, extending his own team record in that respect.

## 18 Randall Cobb, WR, 2nd Year, Kentucky 2012 Season: Dynamic young target who has evolved into a greater role

- in the offense in his second season... Has been used as both a runner and receiver early in 2012, having already set new career highs with his now team-leading 58 catches for 613 yards (10.6 avg.) and seven TDs in addition to nine carries for 127 yards (14.1 avg.)...Also serves as the team's primary returner in the kicking game, with 21 punt returns for 231 yards (11.0 avg.) and a TD, and 30 kickoff returns for 783 yards (26.1 avg.)... Scored on a 75-yard punt return vs. San Francisco in the season opener, becoming the first player in NFL history to score on a kick return (punt or kickoff) in Week 1 each of his first two seasons in the league...Punt return average is tied for seventh in the NFL and his kickoff return average is 13th. ▶vs. San Francisco 49ers (9/9): Opened the season with a bang for the second consecutive year with a leading performance on both offense and special teams...Followed his NFL-record 108-yard kickoff return for a TD in last season's opener vs. New Orleans with a fourth-quarter punt return that he took 75 yards for a TD, his third return in just his 17th career regularseason game...Is now tied for second in team history for career kick return TDs (Travis Williams, six), having taken two punts and one kickoff back for scores...According to the Elias Sports Bureau, he became the first player in NFL history to score on a kick return (punt or kickoff) in Week 1 each of his first two seasons in the league. On the play, eluded defenders to the outside and then raced up the right sideline past P Andy Lee on his way to the end zone...Offensively, posted a new career high with his nine catches for 77 yards.
- ▶vs. Chicago Bears (9/13): Finished with one catch for 20 yards to go with one carry for 28 yards, the longest rush of his career...Also had a 16-yard punt return.
- ►at Seattle Seahawks (9/24): Made one catch for a loss of 1 yard and carried once for 20 yards, his second 20-plus-yard rush in as many weeks...Was limited in the return game, having his three punt returns go for just 12

yards (4.0 avg.) and his only returnable kickoff netting 23 yards.

▶vs. New Orleans Saints (9/30): Finished second on offense with both his seven catches and 66 yards (9.4 avg.), seeing extended action in the second half after WR Greg Jennings left the game with a groin injury.

▶at Indianapolis Colts (10/7): Again saw increased action with Jennings sidelined due to injury and finished with four catches for a team-leading and career-high 82 yards (20.5 avg.) and a TD, his first receiving score of the season...Scored on a 31-yard play in the second quarter that extended the Green Bay lead to 21-3 (following PAT), after running a slant in front of CB Jerraud Powers out of the right slot, catching a bullet from Rodgers and cruising untouched into the end zone...Also had four punt returns for 19 yards (4.8 avg.) and three kickoff returns for 95 yards (31.7 avg.), including a season-long 35 yarder.

▶at Houston Texans (10/14): Posted a 211-yard all-purpose performance, highlighted by a career-high 102 receiving yards on seven catches (14.6 avg.), the first time he'd eclipsed the century mark from scrimmage in his career...Made some of his catches on second-reaction plays, when he adjusted his route and worked his way back into QB Aaron Rodgers' field of vision to make plays downfield...Had three catches for 46 yards on the methodical 16-play, 80-yard TD drive that opened the second half and put the Packers ahead 28-10...Also had three punt returns for 23 yards (7.7 avg.) and three kickoff returns for 86 yards (28.7 avg.), including a season-long 46-yarder late in the third quarter that ignited another TD drive.

▶at St. Louis Rams (10/21): Followed up his career-high yardage output with another outstanding effort at St. Louis, catching eight passes for 89 yards (11.1 avg.) and scoring two TDs, the first multi-TD receiving outing of his career...First TD was a 5-yard catch in the back of the end zone that finished an impressive 12-play, 80-yard drive, spanning 6:56 to open the second half...Later converted two first downs with 11- and 8-yard catches on a fourth-quarter drive, capping the series with a 39-yard TD catch from Rodgers...TD came on a defensive-offsides free play where he sprinted into the QB's field of vision and hauled in the pass in the end zone for the longest scoring reception of his career...Had his first carry since Week 3, a 19-yard carry off of left tackle in the first quarter...Also returned one punt for 15 yards and one kickoff for 23 yards.

▶vs. Jacksonville Jaguars (10/28): Finished with five catches for 28 yards (5.6 avg.) and his fourth TD of the season...TD came from 5 yards out when he mirrored a rolling Rodgers along the back line of the end zone, opening the Packers' scoring on their second drive of the game in the first quarter... Also had two kickoff returns for 57 yards (28.5 avg).

▶vs. Arizona Cardinals (11/4): Turned in another electrifying performance as he continues to help propel the offense in the face of injuries to key contributors...Started as the No. 3 WR with Nelson returning to the lineup, and finished with three catches for 37 yards (12.3 avg.) and two TDs, his second multi-TD outing in three weeks and third consecutive game with a score...First TD opened the game's scoring on the offense's second drive of the first quarter...With the team facing third-and-13 from the Arizona 13-yard line, he caught a screen off a quick slant from the outside, following blocks by WR Donald Driver and TE Jermichael Finley all the way inside the 5-yard line where he spun away from S Adrian Wilson and crashed into the end zone...Two drives later, beat CB William Gay to the outside along the right sideline and hauled in a lofted pass from Rodgers over his shoulder in the end zone for a 21-yard TD that put the Packers back in front 14-7 in the second quarter...Also lined up in the backfield on a handful of plays, carrying the ball three times for 29 yards (9.7 avg.), contributing to a rushing output of 176 yards on 39 carries (4.5 avg.), the most on the ground by the Packers in more than three years (Oct. 25, 2009)...On special teams, returned three kickoffs for 90 yards (30.0 avg.), including a 44-yarder to open the second half and had three punt returns for 46 yards (15.3 avg.). highlighted by a 28-yard return in the first quarter.

▶at Detroit Lions (11/18): Finished with a team-high and career-high tying nine catches for 74 yards (8.2 avg.) and the game-winning TD late in the fourth quarter...Also had two carries for 19 yards (9.5 avg), including a game-long 15-yarder in the third quarter to convert a third-and-1 play for the offense...TD gave Green Bay a 21-20 lead with 1:55 remaining and came off of a corner route against CB Jacob Lacey from the left slot, catching the pass from Rodgers in the end zone while also avoiding S Ricardo

Silva, who converged on the play just after the ball arrived...Catch was particularly impressive as his right hand was mostly tied up during the play and he had to secure it with just his left...Also had four kickoff returns for 71 yards (17.8 avg.) during the game.

▶at New York Giants (11/25): Led the team in receiving with four catches for 39 yards (9.8 avg.) and also had one carry for 12 yards...Returned two punts for 20 yards (10.0 avg.) with a long of 15.

#### 83 Tom Crabtree, TE, 3rd Year, Miami (Ohio)

**2012 Season:** Reserve tight end used mostly for his ability as a blocker, has appeared in 10 of 11 games with three starts...Suffered a shoulder injury in the preseason that was aggravated in Week 2 and forced him to miss the first game of his career at Seattle in Week 3...For the season, has six receptions and has already set new career highs with both 183 receiving yards (30.5 avg.) and three TDs.

▶vs. San Francisco 49ers (9/9): Appeared in the game on special teams and on offense, but did not record any statistics.

▶vs. Chicago Bears (9/13): Had the leading role in the game's most memorable play, a 27-yard TD off of a shovel pass on a fake field goal late in the second quarter...On the play, lined up at his normal position on the left end of the line of scrimmage...At the snap, turned to the inside of the formation to collect the pass from P Tim Masthay, before cutting up the field through the right side of the line behind a series of blocks from C/G Evan Dietrich-Smith, G/T Don Barclay and T Bryan Bulaga and racing untouched into the end zone...The play converted a fourth-and-26 from the 27-yard line and marked the second regular-season TD reception of his career.

▶at Seattle Seahawks (9/24): Was limited during the practice week with a lingering shoulder injury and was listed as a gameday inactive for the first time in his career, breaking a streak of 39 consecutive games played dating back to the 2010 season opener.

▶vs. New Orleans Saints (9/30): Returned to action and got the start as part of a two-tight end set...Finished with one catch for 16 yards.

▶at Indianapolis Colts (10/7): Started as part of a three-TE set and finished with one catch for 6 yards.

▶at Houston Texans (10/14): Made another impactful scoring play in primetime, this time a career-long 48-yard reception resulting in a TD that put the Packers ahead 35-17 in the fourth quarter...On the play, a third-and-1, ran through an attempted jam by S Glover Quin, while the Texans rushed seven defenders at QB Aaron Rodgers...Turned to see Rodgers throw a perfect strike as he was being hit, and caught the ball at the 32-yard line, running untouched the rest of the way for the score...Also made a key 14-yard reception on a shovel pass in the first quarter, running over S Troy Nolan and fighting his way to the Houston 6-yard line to set up a TD pass from Rodgers to WR James Jones on the following play.

►at St. Louis Rams (10/21): Appeared on 29 offensive plays, but did not record any statistics.

►vs. Jacksonville Jaguars (10/28): Played on offense but did not record any statistics.

▶vs. Arizona Cardinals (11/4): Once again took advantage of an opportunity to make arguably the game's most impactful play...Was on the receiving end of a 72-yard TD pass from Rodgers to extend the Packers' lead to 31-17 on the final play of the third quarter, thwarting what was beginning to look like an Arizona comeback...On the play, lined up in the backfield in front of Rodgers who took the snap from the shotgun...Emerged through the line as if he was lead blocking for RB Alex Green, freezing LB Paris Lenon, who he then passed on a seam route, entering into a secondary void of defenders...Caught a perfect throw from Rodgers at the 43-yard line and outran the rest of the defense to the end zone for what was a career-long 72-yard catch, the longest pass play by the Packers through nine games of the 2012 season...Play marked the longest TD reception by a Green Bay TE since Paul Coffman's 78-yard catch at Miami on Oct. 28, 1979, and combining his 48-yard TD at Houston, he became the first Packers TE since the AFL-NFL merger in 1970 to have two catches of 45-plus yards in the same season.

►at Detroit Lions (11/18): Played on both offense and special teams, but did not record any statistics.

▶at New York Giants (11/25): Played on both offense and special teams, but

did not record any statistics.

#### 2 Mason Crosby, K, 6th Year, Colorado

**2012 Season:** Veteran specialist who has gone 12-for-20 on FG attempts and converted each of his 31 PAT tries...Has also boomed 27 touchbacks through 11 games.

▶vs. San Francisco 49ers (9/9): Did not attempt a FG, but did make both of his PAT tries and boomed three touchbacks on his four kickoffs.

- ▶vs. Chicago Bears (9/13): Converted each of his first three FG attempts on the young season, boasting makes of 48, 35 and 54 yards during the game...The 54-yarder came early in the fourth quarter and marked the longest FG by a Packer in Lambeau Field history, besting the previous record of 53 yards...Also had a hand in the game's most memorable play, a fake FG late in the second quarter that resulted in a 27-yard TD pass from P Tim Masthay to TE Tom Crabtree...On the fake, released out to the left side of the field mocking a potential pass pattern...Drew CB Charles Tillman away from the shovel pass inside to Crabtree, thus creating one less defender in the pursuit of the ball...Also hit three of his five kickoffs for touchbacks and was successful on all three PAT attempts.
- ▶at Seattle Seahawks (9/24): Converted both of his FG tries during the game, htiting from both 29 and 40 yards in the third quarter to pull the Packers to within a point at 7-6 after being shut out in the first half...Also kicked two of his four kickoffs for touchbacks.
- ▶vs. New Orleans Saints (9/30): Did not attempt a FG, but was good on all four of his PATs...Was efficient in the kickoff game, helping to limit explosive return man Darren Sproles to just 91 yards on three returns (30.3 avg.), also hitting two touchbacks.
- ▶at Indianapolis Colts (10/7): Had his most challenging day as a professional, missing both FG attempts on the afternoon, including a 51-yarder he pulled wide left that would have tied the score 30-30 with :03 remaining in regulation...First miss was a 52-yarder he pushed wide to the right late in the third quarter...Did have a productive day on kickoffs, hitting five touchbacks without allowing a return.
- ▶at Houston Texans (10/14): Did not officially attempt a FG (had a make negated by a defensive penalty), but was successful on each of his six PAT tries and also hit four touchbacks on kickoffs.
- ▶at St. Louis Rams (10/21): Tied his season high with three successful FG tries, converting from 47, 23 and 48 yards out...Marked his 19th career game with three or more FGs...Missed a 58-yard try before halfitme that would have tied the franchise record kick he made at Minnesota in Week 7 of 2011...Successfully executed a surprise onside kick on the kickoff that followed the Packers' first TD in the first quarter...Bounced a high kick off the turf that was bobbled by CB Trumaine Johnson and eventually recovered by LB Jamari Lattimore at the Rams' 49-yard line...Capped the ensuing possession with a 47-yard field goal...Has now succeeded on four of his last five onside kicks dating back to the 2009 playoffs...Also converted each of his PAT tries and had three touchbacks on traditional kickoffs.
- ▶vs. Jacksonville Jaguars (10/28): Was 1-for-2 on FG attempts, missing a 32-yard FG off the right upright in the third quarter, his first miss inside of 50 yards in 2012...Later converted from 25 yards late in the fourth quarter to extend the Green Bay lead to 24-15 with less than a minute remaining in the game.
- ▶vs. Arizona Cardinals (11/4): Missed his first FG attempt, a 44-yarder, wide to the left in the first quarter, but rallied to make a 33-yarder early in the third...Converted all four PAT attempts and hit three touchbacks, contributing to a field position battle that the Packers won by more than 260 yards during the game (579-316).
- ▶at Detroit Lions (11/18): Had yet another difficult day, pulling FG attempts of 50 and 38 yards wide to the left, both of which would have tied the game's score in the second and fourth quarters, respectively...Recovered to make a 39-yarder with :19 remaining in the fourth quarter to extend Green Bay's lead to 24-20, and forcing Detroit to attempt a desperation TD drive in the waning moments.
- ▶at New York Giants (11/25): Missed his first attempt from 55 yards out in the first quarter but rallied to later convert from 28 yards in the second. Streaks & Milestones
- · Has 13 FGs of 50 yards or more in his career, and 19 games with three

or more FGs.

- Reached 700 points after 89 career games, the second-fastest player to hit the 700-point mark in club history behind only RB Paul Hornung (87 contests).
- In his career, is 143-of-185 (77.3) on FGs, and 287-of-289 on PATs (99.3).

#### 76 Mike Daniels, DE, Rookie, Iowa

**2012 Season:** Young defender who has appeared as an interior pass rusher in the team's various sub-packages as a rookie...For the season, has appeared in nine games and posted eight tackles (five solo), two sacks and a fumble recovery.

▶vs. San Francisco 49ers (9/9): Listed as a gameday inactive for his first NFL game.

- ▶vs. Chicago Bears (9/13): Made his NFL debut against the division-rival Bears, appearing on 14 plays and finishing with one solo tackle that was also his first career sack...Play came in the fourth quarter when he fought off a block from veteran C Roberto Garza and wrapped up QB Jay Cutler as he stepped forward in the pocket for a 1-yard loss.
- ►at Seattle Seahawks (9/24): Appeared in the game on defense, but did not record any statistics.
- ►vs. New Orleans Saints (9/30): Appeared on both defense and special teams, recording an assisted tackle on defense.
- ▶at Indianapolis Colts (10/7): Returned to the inactive list following the activation of DE Mike Neal from reserve/suspended.
- ►at Houston Texans (10/14): Was once again active with starting NT B.J. Raji sidelined by an ankle injury...Appeared on 20 plays and posted a careerhigh three tackles (two solo).
- ►at St. Louis Rams (10/21): Saw 17 defensive snaps but did not record any statistics
- ▶vs. Jacksonville Jaguars (10/28): Played 12 defensive snaps, most of which came after fellow rookie DE Jerel Worthy left the game with a concussion.
- ▶vs. Arizona Cardinals (11/4): Part of the rotation up front with Worthy inactive for the game due to the effects of his concussion... Appeared on 20 plays and finished with three tackles (two solo) and his second sack of the season... Sack came late in the second quarter when he executed a twist with LB Clay Matthews, looping around the outside of the protection and closing quickly on QB John Skelton, dropping him for a 10-yard loss to help stall a two-minute drive before halftime.
- ▶at Detroit Lions (11/18): Appeared in the rotation up front, seeing time on eight defensive plays...Made his first career fumble recovery just before halftime, falling on a ball that was slapped from the grip of QB Matthew Stafford by LB Dezman Moses...The ensuing possession led to a FG attempt for the Packers just before halftime.
- ►at New York Giants (11/25): Saw action on 22 defensive plays and finished with two tackles (one solo) and a pressure.

#### 62 Evan Dietrich-Smith, C/G, 3rd Year, Idaho State

**2012 Season:** Initially the primary reserve at each of the three interior OL positions, who now figures as the permanent starter at LG...Has appeared in all 11 games with two starts...First saw his most extended scrimmage action in Week 9 vs. Arizona as the first man off the bench when RT Bryan Bulaga suffered a hip injury and did not return...Moved into the starting lineup at LG at Detroit in Week 11 with regular starter T.J. Lang moving to RT in the absence of the injured Bulaga, who was placed on injured reserve.

- ▶vs. San Francisco 49ers (9/9): Appeared in the game exclusively on special teams.
- ►vs. Chicago Bears (9/13): Participated on special teams, playing an integral role in the game's most memorable play, a 27-yard TD pass on a fake field goal attempt late in the second quarter...As part of the protection unit on the play, blocked out on S Chris Conte, driving the DB away from the line of scrimmage and helping to create the wide lane used by TE Tom Crabtree as he raced into the end zone to give the Packers a 10-0 lead (following PAT).
- ▶at Seattle Seahawks (9/24) at Indianapolis Colts (10/7): Played on special teams
- ▶at Houston Texans (10/14): Played on special teams and also saw his first

scrimmage action of the season, entering the game as an extra lineman for four plays on offense.

- ►at St. Louis Rams (10/21): Appeared in the game on special teams as a member of the placement protection units.
- ▶vs. Jacksonville Jaguars (10/28): Played on special teams and also saw four plays as an extra blocker on offense, including a 6-yard gain by RB Alex Green to convert a third-and-1 in the third quarter.
- ▶vs. Arizona Cardinals (11/4): Saw his extensive action on offense to this point in the season, coming in as the top reserve of front after Bulaga suffered a hip injury early in the second quarter and did not return... Substituted at LG with regular starter T.J. Lang kicking out to RT in place of Bulaga...Helped keep the offense on track to the tune of 384 yards and five scoring drives (four TDs, one FG), including 176 rushing yards, the most by the team since Oct. 25, 2009 (at Cleveland).
- ▶at Detroit Lions (11/18): Made his first start of the season and first since Week 16 of 2011, opening at LG...Held his ground against a deep and talented Detroit front, particularly on the team's go-ahead drive late in the fourth quarter that saw them span 82 yards in six plays, capping it with a 22-yard TD pass from QB Aaron Rodgers to WR Randall Cobb with 1:55 remaining...On the play, teamed with LT Marshall Newhouse to effectively pick up a line stunt by DE Willie Young and DT Nick Fairley, locking on to Fairley long enough for Rodgers to line up the throw.
- ▶at New York Giants (11/25): Started at LG.

## 80 Donald Driver, WR, 14th Year, Alcorn State

- **2012 Season:** All-time leading receiver in franchise history, has played in all 11 games with one start and made eight catches for 77 yards (9.6 avg.) and two TDs.
- ►vs. San Francisco 49ers (9/9): Appeared in the game on offense, but did not record any statistics.
- ▶vs. Chicago Bears (9/13): Played in the game on offense and caught a 26-yard TD from QB Aaron Rodgers in the fourth quarter that extended the Green Bay lead to 23-3...The scoring play was his lone reception of the game and marked the 60th receiving TD of his career.
- ►at Seattle Seahawks (9/24): Appeared in the game on offense, but did not record any statistics.
- ▶vs. New Orleans Saints (9/30): Finished with one catch for 3 yards.
- ▶at Indianapolis Colts (10/7): Game marked his 197th in a Green Bay uniform, moving him past QB Bart Starr for No. 2 all-time in team history behind QB Brett Favre (255)...Made one catch for 14 yards, a key play that came with :25 remaining in the fourth quarter...The catched moved the Packers to the Indianapolis 33-yard line for a 51-yard FG attempt to tie the game near the end of regulation.
- ►at Houston Texans (10/14): Appeared in the game but did not record any statistics.
- ▶at St. Louis Rams (10/21): Finished with one catch for two yards.
- ▶vs. Jacksonville Jaguars (10/28): Saw extended action in his 200th career game with both WR Greg Jennings (groin) and WR Jordy Nelson (hamstring) sidelined with injuries...Finished with two catches for 10 yards (5.0 avg.), including a 4-yard TD in the fourth quarter that gave the Packers a two-possession, 21-12 lead...Scoring play marked the 62nd overall TD of his career, tying him with RB Paul Hornung for fifth all-time for the most overall TDs in franchise history...Also joined Favre as just the second player in club annals to reach the 200-games played mark, also becoming just the 22nd WR in NFL history to accomplish the feat.
- ▶vs. Arizona Cardinals (11/4): Finished with one catch for 10 yards...The reception gave him an even 5,000 career receiving yards at Lambeau Field, the only player in franchise history to achieve that feat at the stadium...Also made a block on CB William Gay to help spring WR Randall Cobb's 13-yard TD catch on a quick screen play in the first quarter.
- ▶at Detroit Lions (11/18): Made his first start of the season and posted one catch for 12 yards...Catch converted a key third down on the offense's first scoring drive, moving the chains on a third-and-9 for a drive that was capped three plays later on a 20-yard TD pass from Rodgers to TE Jermichael Finley.
- ightharpoonup at New York Giants (11/25): Appeared briefly on offense but did not record any statistics.

#### Streaks & Milestones

- Sits atop the franchise record book for the most receptions (743) and the most receiving yards (10,137) in team history. Also ranks No. 1 in franchise history for the most 1,000-yard seasons with seven, highlighted by six straight from 2004-09, also a team record.
- Has caught 50-plus passes in a season a franchise-record nine times in his career (2002-10), topping WRs James Lofton and Sterling Sharpe (seven each).
- Ranks No. 2 in team history for most games played with 202, trailing only QB Brett Favre (255).
- With 61 career TD receptions, ranks No. 3 in franchise annals behind only Don Hutson (99) and Sharpe (65).
- Has played in all 16 games in eight of his 13 seasons in the NFL.
- Is tied for fourth in club history with 22 career 100-yard receiving games.
- Reached 50 catches for nine consecutive seasons (2002-10) a team record – and had over 1,000 yards receiving in six straight seasons (2004-09).
- Ranks first in receptions (363) and yards (5,000) at Lambeau Field.
- Ranks No. 2 all-time in team history for total yards from scrimmage (10,354; 217 rush, 10,137 rec.), trailing only RB Ahman Green (11,048; 8,322 rush, 2,726 rec.).

## 88 Jermichael Finley, TE, 5th Year, Texas

**2012 Season:** Athletic tight end who has played in all 11 games with 10 starts and ranks fourth on the team with 35 catches for 388 yards (11.1 avg.) and two TDs.

- ▶vs. San Francisco 49ers (9/9): Started at TE and finished with seven catches for 47 yards (6.7 avg.) and a TD...Capped 10-play, 80-yard drive to score the team's first TD of the young season, catching a 1-yard slant between two defenders in the end zone in the second quarter.
- ▶vs. Chicago Bears (9/13): Collected four catches for 26 yards (6.5 avg.).
- ▶at Seattle Seahawks (9/24): Finished with four catches for a team-high 60 yards (15.0 avg.)...Two of his catches converted key third downs on a pair of second-half scoring drives, including his game-long 31-yarder that continued a march toward the offense's first FG in the third quarter.
- ▶vs. New Orleans Saints (9/30): Was particularly productive with his limited opportunities, finishing with 54 yards on four catches (13.5 avg.), seeing each of his receptions move the chains for first downs.
- ▶at Indianapolis Colts (10/7): Finished with three catches for 11 yards (3.7 average)...Suffered a shoulder injury diving for a deep throw near the sideline in the third quarter and did not return.
- ▶at Houston Texans (10/14): Missed much of the practice week rehabilitating the injured shoulder but returned in time to play in the game...Saw more monitored reps and finished with two catches for 12 yards (6.0 avg.).
- ►at St. Louis Rams (10/21): Started and finished with two catches for 31 yards (15.5 avg.), making a pair of catches on a 2-minute drive late in the first half that helped set up a 58-yard FG attempt by K Mason Crosby.
- ▶vs. Jacksonville Jaguars (10/28): Started and finished with two catches for 24 yards (12.0 avg.)...Had his game-long 20-yard catch in the first quarter, a play that gave the Packers first-and-goal from the Jacksonville 5-yard line...The offense would score the game's first TD on a pass from QB Aaron Rodgers to WR Randall Cobb on the following play.
- ▶vs. Arizona Cardinals (11/4): Started at TE and posted one catch for 7 yards... Made a good block on LB Paris Lenon to help spring Cobb's 13-yard TD on a WR screen that opened the game's scoring in the first quarter.
- ▶at Detroit Lions (11/18): Posted a season-high 66 receiving yards on three catches (22.0 avg.) and a TD, in what was his most impactful performance through the season's first 10 games...Scored his first TD since Week 1 to cap the team's third possession of the game early in the second quarter... On the play, went from the right side of the line into the middle of the field, beneath C Jeff Saturday, G Josh Sitton and RB James Starks, who had released into the right flat on a screen play...The screen caused LBs DeAndre Levy and Stephen Tulloch to vacate the middle, leaving Finley by himself to make the catch at the 15-yard line and race the rest of the way, diving through defenders near the goal line for the score...Later added his season-long 40-yard reception to kick-start the game-winning TD drive late in the fourth quarter...Long gain came on a second-and-10 from the

Green Bay 29-yard line when he ran a quick out to the right side, catching the pass from Rodgers just beyond the line of scrimmage before turning upfield...Received a pair of blocks from both Cobb and Nelson, while managing to stay in bounds as he jetted up the right sideline...Broke tackle attempts by LB Stephen Tulloch and CB Chris Houston, before eventually being dragged down by S Ricardo Silva at the Detroit 31-yard line...The offense would cash in three plays later on a 22-yard TD pass from Rodgers to Cobb that gave the Packers their first lead, 21-20, with 1:55 remaining in the game.

▶at New York Giants (11/25): Started and posted three catches for 51 yards (17.0 avg.)...Made an alert reception of an errant throw by Rodgers that was affected when the QB was hit by DE Justin Tuck...Finley followed the deflection in the air and secured it for a 16-yard gain, saving a potential INT.

#### 49 Robert François, LB, 3rd Year, Boston College

- **2012 Season:** Versatile backup linebacker and special teams performer, has played in all 11 games as a core player on special teams and ranks second on the team with a career-high eight coverage tackles.
- ▶vs. San Francisco 49ers (9/9): Appeared in the game on special teams and was credited with a tackle on the punt coverage team.
- ▶vs. Chicago Bears (9/13): Appeared in the game on special teams and recorded a tackle on the punt team when he wrapped up and carried the dangerous WR Devin Hester out of bounds on a fourth-quarter punt return that went for only 1 yard.
- ►at Seattle Seahawks (9/24): Played in the game on special teams and was credited with one coverage tackle.
- ►vs. New Orleans Saints (9/30): Appeared in the game on special teams, but did not record any statistics.
- ▶at Indianapolis Colts (10/7): Helped lead the coverage units, notching a tackle on the punt team as part of a unit that limited Indianapolis to just two returns for 13 yards (6.5 avg.) on seven kicks.
- ►at Houston Texans (10/14): Led the way on the coverage units with two jarring tackles as a member of the kickoff team, twice dropping returner Keshawn Martin inside the Houston 20-yard line.
- ►at St. Louis Rams (10/21): Played on special teams but did not record any statistics.
- ▶vs. Jacksonville Jaguars (10/28): Performed well in his usual role on special teams, recording a tackle on kickoff coverage...Was also part of the punt return/rush unit that blocked P Bryan Anger's second-quarter attempt allowing LB Dezman Moses to recover the ball in the end zone...Rushed off the left edge, teaming with LB Jamari Lattimore to occupy blockers, freeing up CB Davon House to streak into the backfield...Marked the Packers' first punt block since the 2003 season and the first they'd returned for a TD since 1990.
- ►vs. Arizona Cardinals (11/4): Played on special teams, but did not record any statistics.
- ►at Detroit Lions (11/18): Played on special teams, but did not record any statistics.
- ▶at New York Giants (11/25): Appeared on special teams, where he collected his eighth coverage tackle of the season, making a stop on the kickoff team.

## **61** Brett Goode, LS, 5th Year, Arkansas

- **2012 Season:** Reliable long snapper who has performed the job for the past four-plus seasons, having appeared in all 75 regular-season games and six playoff contests since joining the club.
- ►vs. San Francisco 49ers (9/9): Snapped for each of Masthay's six punts, four of which were down inside the 20-yard line.
- ▶vs. Chicago Bears (9/13): Snapped for all three of Crosby's successful FG attempts, including his 54-yarder in the fourth quarter that set a new team record for a FG by a Packers kicker at Lambeau Field...Also centered the game's highlight play, a fake field goal attempt in the second quarter that resulted in a 27-yard TD pass from Masthay to TE Tom Crabtree...On the play, snapped the ball to the holder Masthay and then threw a cut-block that wiped out DE Israel Idonije, allowing a clear path for Crabtree to take the shovel pass from Masthay and dart up the field for the score.

- ►at Seattle Seahawks (9/24): Centered both of Crosby's successful thirdquarter FGs and all six of Masthay's punts, three of which were downed inside the 20-yard line.
- ▶vs. New Orleans Saints (9/30): Snapped for all four PATs and both punts during the game...Was on the front end of a successfully executed trick play for the second time in three weeks when his direct snap to FB John Kuhn on a second-quarter fake punt on a fourth-and-1 resulted in a 5-yard gain that extended an eventual TD drive.
- ▶at Indianapolis Colts (10/7): Delievered snaps for each of Crosby's unsuccessful second-half FG tries and also all seven of Masthay's punts.
- ►at Houston Texans (10/14): Snapped for each of Crosby's six PAT tries in addition to Masthay's five punt attempts (one blocked).
- ▶at St. Louis Rams (10/21): Centered all four of Crosby's FG attempts, three of which he converted to mark a new season high...Also snapped for Masthay's three punts, and was part of a coverage team that forced all three to be fair caught, two of them inside the 20-yard line.
- ▶vs. Jacksonville Jaguars (10/28): Snapped for each of Masthay's five punts and also both of Crosby's FG attempts...Also delivered a shotgun snap to Masthay after the FG unit audibled out of the traditional FG formation... Masthay attempted a deep pass that fell incomplete.
- ▶vs. Arizona Cardinals (11/4): Delivered snaps for each of Masthay's six punts, three of which were downed inside the 20-yard line, and also both of Crosby's two FG attempts and all four PATs...Also recorded his first coverage tackle of the season when he brought down explosive return man CB Patrick Peterson following an 8-yard punt return in the fourth quarter.
- ▶at Detroit Lions (11/18): Appeared in his 80th career game (including playoffs), snapping for each of the team's six placements (three FG attempts, three PATs) and four punts.
- ►at New York Giants (11/25): Snapped for each of Crosby's FG attempts and all four Masthay punts.

#### 20 Alex Green, RB, 2nd Year, Hawaii

- **2012 Season:** Young runner who has come back from the knee injury that prematurely ended his rookie season in 2011 and assumed lead RB duties following a significant foot injury to Cedric Benson...For the season, has carried 97 times for a team-leading 302 yards (3.1 avg.) and made 14 catches for 110 yards (7.9 avg.).
- ▶vs. San Francisco 49ers (9/9): Dressed for the game, but did not play.
- ▶vs. Chicago Bears (9/13): Made his season debut, his first regular-season action since Week 7 of 2011, and carried twice for 2 yards (1.0 avg.).
- ▶at Seattle Seahawks (9/24): Dressed for the game, but did not play.
- ightharpoonup vs. New Orleans Saints (9/30): Played on special teams, but did not record any statistics.
- ▶at Indianapolis Colts (10/7): Saw extended action after Benson suffered a foot injury in the second quarter...Finished with career highs in carries (10) and yards (63), and ripped off his career-long 41-yard run to set up a goahead TD late in the fourth quarter...On the play, took a handoff from QB Aaron Rodgers on the first play of the drive...Followed a lead block from TE Ryan Taylor through the hole off LG and then put a move on S Tom Zbikowski in the open field before cutting back to the right past S Antoine Bethea and racing up the sideline where he was pushed out of bounds at the Indianapolis 8-yard line...Set up a TD pass from Rodgers to James Jones on the next play that gave Green Bay a 27-22 lead with 4:34 remaining...Marked the longest run by a Packer since RB Ryan Grant's 80-yarder vs. Oakland on Dec. 11, 2011.
- ▶at Houston Texans (10/14): Made the first start of his NFL career and acquitted himself very well against a talented Texans defense that entered the game ranked No. 3 in the NFL in yards allowed...Carried 22 times for 65 yards (3.0 avg.), providing the needed balance to offset a Rodgers-led passing game that racked up 338 yards and six TDs during the game... Also added one catch for 8 yards...Made an excellent pick-up of a blitz by LB Bradie James in the fourth quarter on what was a seven-man pressure, allowing Rodgers time to find TE Tom Crabtree for a 48-yard TD pass that extended the Packers lead to 35-17.
- ▶at St. Louis Rams (10/21): Started for the second consecutive week and had a challenging day against St. Louis' active front...Finished with 20 carries for 35 yards (1.8 avg.), often meeting penetrating Rams defenders in the

backfield...Did make marked contributions in the passing game where he had a career-high four catches for 29 yards (7.3 avg.).

- ▶vs. Jacksonville Jaguars (10/28): Started at RB and once again had trouble finding consistent running lanes, carrying 22 times for 54 yards (2.5 avg.)...Added four catches for 28 yards (7.0 avg.).
- ▶vs. Arizona Cardinals (11/4): Contributed to a balanced rushing attack that churned out 176 yards on 39 attempts, adding 11 carries of his own for 53 yards (4.8 avg.)...Team rushing total was the most by the Packers since Oct. 25, 2009, at Cleveland and he was among four players to have 25-plus rushing yards, a first for the Packers since Nov. 2, 2003, at Minnesota... Also chipped in two receptions for 25 yards (12.5 avg.), including a season-long 19-yarder.
- ▶at Detroit Lions (11/18): Yielded primary RB duties to James Starks, and appeared in spot duty on six offensive snaps...Did not register on the stat sheet with either a rush or reception.
- ▶at New York Giants (11/25): Returned to regular action on offense, carrying a team-high 10 times for 30 yards (3.0 avg.)...Also made three catches for 20 yards (6.7 avg.).

#### 6 Graham Harrell, QB, 1st Year, Texas Tech

- **2012 Season:** The team's primary backup behind reigning league MVP QB Aaron Rodgers...Has appeared in three games thus far, having completed 1-of-2 pass attempts for 11 yards...Made his NFL debut in Week 4 vs. New Orleans when Rodgers was briefly sidelined...Played extensively in all four of the team's exhibition contests, completing 45-of-78 attempts for 484 yards with three TDs and two INTs.
- ▶vs. San Francisco 49ers (9/9): Dressed for the game, but did not play, serving as the No. 2 QB behind Rodgers.
- ▶vs. Chicago Bears (9/13): Dressed, but did not see any action.
- ▶at Seattle Seahawks (9/24): Dressed for the game, but did not play.
- ▶vs. New Orleans Saints (9/30): Made his regular-season NFL debut in the third quarter when Rodgers was forced to leave the game after being poked in the eye...Inherited a first-and-goal at the New Orleans 2-yard line, but on his first snap, got stepped on by C Jeff Saturday while retreating to hand off to RB Cedric Benson...Tried to complete the exchange, but fumbled and surrendered possession to the Saints.
- ▶at Indianapolis Colts (10/7): Did not play.
- ▶at Houston Texans (10/14): Came on in relief of Rodgers late in the game with the Packers comfortably ahead 42-24...Handed off seven times and did not attempt a pass.
- ►at St. Louis Rams (10/21) at Detroit Lions (11/18): Dressed for the game, but did not play.
- ▶at New York Giants (11/25): Entered the game in place of Rodgers for the final drive of the fourth quarter with the team trailing by 28 points... Attempted the first two passes of his career, completing one to FB John Kuhn for an 11-yard gain.

#### 50 A.J. Hawk, LB, 7th Year, Ohio State

- **2012 Season:** Productive, assignment-sure defender enjoying his seventh season, having played in 105 of a possible 107 regular-season games with 102 starts in his six-plus years...Has started all 11 games and leads the defense with 95 tackles (73 solo) and also has one sack.
- ▶vs. San Francisco 49ers (9/9): Led the defense with a team-high 17 tackles (12 solo)...One of his stops came when he teamed with DB Charles Woodson to stop RB Frank Gore on a third-and-1 at the Green Bay 25-yard line late int he first half to force a FG.
- ▶vs. Chicago Bears (9/13): Finished with five tackles (three solo)...Stuffed a screen pass to RB Matt Forté in the first quarter, beating a block by C Roberto Garza to drop Forté for a 1-yard loss.
- ►at Seattle Seahawks (9/24): Tied for the lead among LBs with eight tackles (all solo), helping to hold Seattle to just 14 first downs and 238 total yards during the game.
- ▶vs. New Orleans Saints (9/30): Started on defense, but was featured in a more limited role with the defense in DB-heavy personnel groupings to match the Saints' spread attack...Finished with five tackles (all solo).
- ▶at Indianapolis Colts (10/7): Appeared on 50 plays, finishing with eight tackles (six solo)...Made a tackle for loss when he shot through the line

- on the Colts' second drive and dropped RB Vick Ballard for a 2-yard loss... Also thwarted a sneak by QB Andrew Luck on a fourth-and-1 play in the first quarter to force a turnover on downs.
- ▶at Houston Texans (10/14): Made the 100th game of his career an active one, leading the defense with 10 tackles (eight solo) and his first sack of the season...Sack came on the Texans first drive of the second half when he knifed through C and LG and dropped QB Matt Schaub for a 12-yard loss...Also was a critical part of the run defense that limited Pro Bowl RB Arian Foster to just 29 yards on 17 carries, a 1.7-yard average that was a career-low (min. 15 attempts).
- ▶at St. Louis Rams (10/21): Finished with nine tackles (eight solo)...Made a no-gain stop of TE Lance Kendricks after a reception on a two-minute drive before halftime.
- ▶vs. Jacksonville Jaguars (10/28): Posted nine tackles (three solo) as part of a defense that yielded just one TD and held the opponent under 355 total yards (341) for the third consecutive week...Sacrificed himself by crashing hard on a blitz on the Jaguars' opening drive, occupying both the C and RG, allowing LB Brad Jones to sack QB Blaine Gabbert for an 8-yard loss. ▶vs. Arizona Cardinals (11/4): Started his 100th career game and saw time on
- ▶vs. Arizona Cardinals (11/4): Started his 100th career game and saw time on 36 defensive plays, finishing with four tackles (three solo).
- ▶at Detroit Lions (11/18): Earned one of the weekly defensive game balls for hsi performance after finishing with a team-high 10 tackles (eight solo, one for loss)...Tackle for loss came when he sniffed out a screen pass on the Lions' third drive of the first quarter, racing past G Rob Sims to drop RB Mikel Leshoure for a 2-yard loss.
- ►at New York Giants (11/25): Started and saw time on 57 defensive plays, tying for second on the defense with 10 tackles (nine solo).

#### 29 Casey Hayward, CB, Rookie, Vanderbilt

- **2012 Season:** Promising rookie defender who has taken on a starting role in the secondary due to injuries and is also a contributor on special teams...For the season, has made 35 tackles (28 solo), to go with his team-leading five INTs and a team-best 18 passes defensed...The five picks are tied for second most in the NFL among all players (most among rookies) and are the most by a Packers rookie since CB Mike McKenzie posted six in 1999...By collecting the first four over a consecutive three week stretch, (Weeks 5-7), he became the first Packers rookie since S Tom Flynn in 1984 to record four INTs in a three-game span...Has also added three tackles on special teams.
- ►vs. San Francisco 49ers (9/9): Made his NFL debut on special teams, recording a tackle in kickoff coverage when he brought down RB Kendall Hunter after a 31-yard return in the fourth quarter.
- ▶vs. Chicago Bears (9/13): Saw extended action on defense as part of the various sub-packages, primarily as the team's fourth CB in the dime personnel grouping...Finished with three tackles (all solo), as part of a defense that helped hold the Bears to just 74 net passing yards during the game.
- ▶at Seattle Seahawks (9/24): Saw playing time on defense as part of the team's DB-heavy subpackages, finishing with one solo tackle and his first career pass defensed...Broke up a pass from QB Russell Wilson to WR Golden Tate on a third-down play that forced a punt in the second quarter... Also recorded a tackle on special teams.
- ►vs. New Orleans Saints (9/30): Saw extended scrimmage action against the Saints spread attack, finishing with a season-high eight tackles (six solo) and a pass defensed...Broke up a third-down pass from QB Drew Brees intended for WR Marques Colston in the second quarter to force a punt.
- ▶at Indianapolis Colts (10/7): Appeared on 43 plays and finished with two tackles (both solo) and his first career INT...Recorded the INT early in the fourth quarter when he was matched in coverage with veteran WR Reggie Wayne...Mirrored Wayne on an out-and-up route down the sideline and got his head around in time to pick off QB Andrew Luck's throw.
- ▶at Houston Texans (10/14): Saw action on 30 plays and added his second and third INTs of the season in the second half, becoming the first Packers rookie to post a multi-INT game since CB Mike McKenzie during the 1999 season (Jan. 2, 2000)...Finished the game with a team-high four passes defensed...First INT came at the end of an impressive three-play sequence in the fourth, where he defended three consecutive passes from QB Matt Schaub intended for WR Keshawn Martin...The first was an out-and-up

that he deflected in the end zone, the second a quick that he also broke up, and the third was his first INT, on a fade to the end zone that he again got his head around in time to spot before tipping it to himself and intercepting it behind the goal line...Made his second INT on the Texans next possession when he was trailing WR DeVier Posey in a deep zone coverage and was able to corral a deflection by S Jerron McMillian and return it 20 yards. ▶at St. Louis Rams (10/21): Made his first career start at RCB in the absence of the injured Sam Shields (shin/ankle)...Finished with five tackles (three solo) and his fourth INT of the season...INT came late in the third quarter when he was matched against WR Chris Givens on a go-route down the left sideline...LBs Clay Matthews and Erik Walden both got pressure off the edge, forcing QB Sam Bradford to rush an underthrown ball that Hayward turned in time to intercept...Possession resulted in a 23-yard FG by K Mason Crosby that extended Green Bay's lead to 20-6 in the fourth quarter...With his fourth INT since the Week 5 game at Indianapolis, he became the first Packers rookie since Flynn in 1984 to have four over a three game span.

▶vs. Jacksonville Jaguars (10/28): Started at RCB and finished with five tackles (four solo) and two passes defensed.

▶vs. Arizona Cardinals (11/4): Started his third consecutive game and finished with six tackles (five solo), two passes defensed and a forced fumble...One of his passes defensed came in the third quarter when he converged with TE Rob Housler on a short pass, deflecting the high into the air where it was eventually intercepted by LB Erik Walden...Forced fumble came in the fourth quarter when he punched the ball loose from WR Andre Roberts following a 14-yard gain, but the ball rolled out of bounds.

▶at Detroit Lions (11/18): Turned in another excellent performance against the division-rival Lions, starting at RCB and posting five tackles (four solo), a team-high four passes defensed and his fifth INT of the season...Broke up back-to-back passes on the Lions' opening drive, first breaking quickly to deflect a short throw to TE Brandon Pettigrew on second down and then converging with WR Calvin Johnson on a crossing route, tackling the WR and dislodging the ball on third down, to force a punt...Interception came late in the first half and thwarted a promising Lions drive before halftime... On the play, dropped into a zone coverage and intercepted a QB Matthew Stafford pass intended for WR Titus Young at the Green Bay 28-yard line, returning it 20 yards...Nearly had a second INT late in the fourth quarter when he broke up a sideline throw from Stafford to Young on a third-and-13 with less than two minutes remaining in the game.

▶at New York Giants (11/25): Saw more limited action as Davon House assumed the starting role at RCB...Appeared on 21 plays and finished with two passes defensed, including breaking up and nearly interception a third-down throw by QB Eli Manning on the Giants' second drive of the game.

#### 31 Davon House, CB, 2nd Year, New Mexico State

**2012 Season:** Carried the momentum of a strong offseason into the 2012 training camp where he was vying for the No. 2 CB position on defense...Suffered a shoulder injury in the exhibition opener at San Diego (Aug. 9) and was sidelined for the remainder of the preseason...Spent the early portion of the season rehabilitating the injury, but made his season debut at St. Louis in Week 7...Has played in five games with four starts and posted 13 tackles (12 solo), a sack and 11 passes defensed.

▶vs. San Francisco 49ers (9/9): Practiced during the week with a protective harness on his shoulder but was listed as a gameday inactive.

▶vs. Chicago Bears (9/13) - at Houston Texams (10/14): Inactive.

▶at St. Louis Rams (10/21): Made his season debut at St. Louis after fellow CB Sam Shields (shin/ankle) was rendered inactive due to injury...Served as the team's dime CB, appearing on 22 defensive plays and made one tackle and a team-high three passes defensed, the first defensive statistics of his career...Made an impressive play on a fourth-and-2 from the Green Bay 14-yard line in the second quarter...Converged on a slant by WR Brandon Gibson, breaking up the pass to force a turnover on downs and keep the Rams from scoring.

▶vs. Jacksonville Jaguars (10/28): Started his first career game on defense as the team's third CB minus Shields...Appeared on 55 defensive plays and finished with two solo tackles and two passes defensed...Also had a key hand in one of the game's most defining plays when he blocked a second-

quarter punt that was recovered by LB Dezman Moses in the end zone for a TD...On the play, crept down toward the line of scrimmage from his jammer position on the perimeter to the left edge of the Packers' rush... Came clean on his rush and made a perfect block of P Bryan Anger's kick, deflecting it backward toward the end zone where a mob of players failed to handle it before Moses secured it on the ground...Marked the Packers first blocked punt since Sept. 29, 2003 (LB Marcus Wilkins) and the first that was returned for a TD since Dec. 2, 1990 (S Tiger Greene).

▶vs. Arizona Cardinals (11/4): Started for the second consecutive week and finished with a career-high five tackles (four solo) and a pass defensed... Broke up a QB John Skelton throw intended for WR Michael Floyd in the fourth quarter, a ball that went through his hands for what would have been an INT.

▶at Detroit Lions (11/18): Started his third straight game with the defense opening in its nickel alignment...Appeared on all 72 defensive plays (a career-high) and finished with two tackles (both solo), his first career sack and two passes defensed...Sack came in the fourth quarter when he charged forward from a shallow zone coverage as QB Matthew Stafford stepped out of a collapsing pocket and dropped him for a 3-yard loss... Contributed to a pass defense that limited Stafford to just 17-of-39 passing for 266 yards, two INTs and a 54.0 rating (a season-low through 10 games).

▶at New York Giants (11/25): Made the start at RCB as the No. 2 CB in the team's base defense...Finished with three tackles (all solo) and a team-high three passes defensed.

#### 85 Greg Jennings, WR, 7th Year, Western Michigan

**2012 Season:** Standout big-play threat who ranks in the top 10 in franchise history in receptions (7th, 401), receiving yards (8th, 6,249) and touchdown catches (t-5th-50)...Suffered a groin injury in the season opener vs. San Francisco and then re-aggravated the injury in Week 4 vs. New Orleans causing him to be shut down for the subsequent six weeks... For the season, has made 12 catches for 78 yards (6.5 avg.) and a TD.

►vs. San Francisco 49ers (9/9): Finished with five catches for 34 yards (6.8 avg.).

▶vs. Chicago Bears (9/13): Missed the practice week following a groin injury suffered in the fourth quarter of the season opener vs. San Francisco...Was challenged by the short turnaround for the Thursday night game was listed as a gameday inactive.

▶at Seattle Seahawks (9/24): Returned to the lineup and got the start, finishing with a team-high six catches for 35 yards (5.8 avg.).

▶vs. New Orleans Saints (9/30): Played in the game in the first half, making one catch, a 9-yard TD that put the Packers ahead 14-7 (following PAT) early in the second quarter...Aggravated his groin injury later in the quarter and did not return for the second half...TD was the 50th of his career, moving him past Lofton and into a tie for No. 5 in team history with Max McGee.

▶at Indianapolis Colts (10/7): Was ruled out of the game early in the week after being shut down by the coaching and training staffs, in an attempt to allow him to fully rehabilitate the nagging groin injury.

▶at Houston Texans (10/14) - at Detroit Lions (11/18): Inactive.

►at New York Giants (11/25): Returned to action during the practice week on a limited basis, but remained inactive for the game.

#### Streaks & Milestones

- His total of 1,265 receiving yards in 2010 was the 12th highest in club history...Is now also tied for fourth in franchise annals with 22 100-yard receiving games.
- Of his 50 career TD catches, 18 have been at least 40 yards in length.

#### 43 M.D. Jennings, S, 2nd Year, Arkansas State

**2012 Season:** Young defender who has taken on an increased role from scrimmage following an injury to veteran S Charles Woodson (collarbone)...Has appeared in all 11 games with five starts and made 30 tackles (26 solo), an interception that he returned for a TD and five passes defensed...Has also added six tackles on special teams, the third-highest total on the club.

▶vs. San Francisco 49ers (9/9): Appeared in the game on both defense and

special teams, but did not record any statistics.

- ►vs. Chicago Bears (9/13): Played on special teams, but did not record any statistics.
- ▶at Seattle Seahawks (9/24): Appeared in the game on both defense and special teams, but did not record any statistics...Was at the center of the controversial play that decided the game in Seattle's favor when he jumped to intercept a ball in the end zone as time expired...Despite what was ultimately determined to be simultaneous possession, an official review determined that the ball changed hands and was in fact wrestled away by WR Golden Tate, giving the Seahawks a 14-12 victory (following PAT).
- ▶vs. New Orleans Saints (9/30): Appeared in the game on defense and special teams in the first half, but suffered a shoulder injury and did not return... Was credited with two solo tackles on defense before leaving the game.
- ▶at Indianapolis Colts (10/7): Played on special teams and also briefly on defense...Tallied a tackle in punt coverage, his first special teams stop of the season.
- ▶at Houston Texans (10/14): Saw action on both defense and special teams, seeing 28 plays on defense and making a career-high eight tackles (all solo)...Made an impressive solo stop in the fourth quarter on a crossing route by Pro Bowl WR Andre Johnson, trailing the receiver across the field and closing on him after only a 2-yard gain...Also added a tackle in kickoff coverage.
- ▶at St. Louis Rams (10/21): Received his first career start and appeared on 27 defensive plays, finishing with three solo tackles...Was a key part of the well-executed surprise onside kick the Packers called late in the first quarter...On the play, teamed with CB Jarrett Bush to hit Rams CB Trumaine Johnson as he leapt to receive the ball, jarring it loose and allowing LB Jamari Lattimore to make the recovery...Also later added a tackle on the kickoff coverage team.
- ▶vs. Jacksonville Jaguars (10/28): Started at FS as Morgan Burnett moved over to SS in the absence of injured veteran Charles Woodson (collarbone) who was inactive for the game...Saw action on a career-high 65 plays and finished with seven tackles (six solo) and two passes defensed...Continued to contribute extensively on special teams where he also posted a coverage tackle.
- ▶vs. Arizona Cardinals (11/4): Once again started at FS and appeared on 57 plays, finishing with three tackles (one solo) and two passes defensed.
- ▶at Detroit Lions (11/18): Made the most impactful play of his young career when he returned an INT 72 yards for a TD in the third quarter against the division rival...INT was the first of his career and came when he was trailing TE Tony Scheffler on a deep crossing pattern...QB Matthew Stafford's throw was behind Scheffler, who reached back to catch it, but instead bobbled it into the air where it was secured by Jennings...He side-stepped a tackle attempt by T Riley Reiff near the sideline early in the return and went untouched the rest of the way before being tackled into the end zone by WR Titus Young...The TD gave Green Bay a 14-10 lead and was the longest INT return for a TD by a Packer since S Aaron Rouse's 99-yarder vs. Indianapolis, Oct. 19, 2008...For the game, finished with two tackles (both solo) and two passes defensed.
- ▶at New York Giants (11/25): Started at FS, and appeared on 45 defensive plays, finishing with five tackles (four solo).

#### 59 Brad Jones, LB, 4th Year, Colorado

- **2012 Season:** One of the team's leading special teams players who has moved into the starting lineup in the middle of the Packers' defense following season-ending injuries to LBs Desmond Bishop (hamstring) and D.J. Smith (knee)...Has appeared in all 11 games with five starts and recorded 45 tackles (28 solo), a sack and a forced fumble...Also had two tackles on special teams prior to being elevated to the starting lineup.
- ▶vs. San Francisco 49ers (9/9): Appeared in the game on special teams...Did not record any statistics, but made a key block on a fourth-quarter punt return that allowed WR Randall Cobb to turn the corner and race down the sideline for a 75-yard TD.
- ▶vs. Chicago Bears (9/13): Played on special teams but did not record any statistics
- ►at Seattle Seahawks (9/24): Appeared in the game on special teams, and was credited with a tackle in kickoff coverage.

- ▶vs. New Orleans Saints (9/30): Played in the game on special teams, and although he did not record any statistics, he led the charge in helping to contain dangerous return man Darren Sproles to just one punt return for 4 yards and three kickoff returns for 91 yards (30.3 avg.).
- ▶at Indianapolis Colts (10/7): Played on special teams and finished with a tackle on the punt coverage unit, helping to limit the Colts to just two returns for 13 yards (6.5 avg.) on seven punts.
- ▶at Houston Texans (10/14): Came on in relief of an injured Smith who suffered a knee injury in the second quarter and did not return...Wound up playing 17 plays on defense and finished with two solo tackles...One of his tackles was for loss as he sliced between C and LG and dropped RB Arian Foster for a 1-yard loss just before halftime.
- ►at St. Louis Rams (10/21): Started his first game of the season and his first career game at ILB (had previously made 13 at OLB)...Opened at the 'Mack' LB position and appeared on 60 plays, finishing with eight tackles (two solo).
- ▶vs. Jacksonville Jaguars (10/28): Had an especially productive day in his second start, leading the defense with 12 tackles (nine solo), a sack and a forced fumble...Had his first sack of the season come on the Jaguars first drive of the game when he joined fellow ILB A.J. Hawk on a blitz and came free inside to drop QB Blaine Gabbert for an 8-yard loss...Later in the first half, disengaged from a block by G Uche Nwaneri and came back to knock the ball loose from RB Rashad Jennings on a short gain...The fumble was recovered by S Morgan Burnett, the defense's first fumble recovery of the season and the first forced fumble of his career.
- ▶vs. Arizona Cardinals (11/4): Finished with a team-high nine tackles (six solo) and a pass defensed...Broke up a third-down pass from QB John Skelton to WR Larry Fitzgerald, pushing the WR out of bounds and preventing him from maintaining possesion, forcing a punt.
- ▶at Detroit Lions (11/18): Started and posted six tackles (three solo, one for loss)...Tackle for loss came on a second down play in the fourth quarter with the Lions threatening inside the Green Bay 10-yard line...Shot between C and LG and met RB Mikel Leshoure in the backfield for a 2-yard loss...The ensuing third down fell incomplete and Detroit was forced into a FG attempt.
- ►at New York Giants (11/25): Appeared on all 65 defensive plays, finishing with eight tackles (six solo, one for loss).

#### 89 James Jones, WR, 6th Year, San Jose State

- **2012 Season:** Veteran WR who has taken advantage of injuries and increased opportunities to have his most productive start to a season to this point in his career...Has 42 catches for 495 yards (11.8 avg.) and has already set a new career high with eight TDs (tied for No. 3 in the NFL)... By catching two TDs in each game between Weeks 4-6, he became just the second player in team history to do so in three straight games, joining Don Hutson (1943).
- ▶vs. San Francisco 49ers (9/9): Started the game as part of a three-WR set and finished with four catches for a game-high 81 yards (20.3 avg.) and a TD...Scored on a 10-yard TD pass from QB Aaron Rodgers with 6:05 remaining to pull the Packers to within one score at 30-22.
- ▶vs. Chicago Bears (9/13): Finished the game with two receptions for -1 yards (-0.5 avg.).
- ▶at Seattle Seahawks (9/24): Placed second on the team with both five catches and 55 yards (11.0 avg.)...Three of his five grabs moved the chains on key third downs.
- ▶vs. New Orleans Saints (9/30): Started and posted the second multi-TD game of his career (also vs. Chicago, Dec. 25, 2011), finishing with five catches for 56 yards (11.2 avg.) and two scores during the game...First TD came in the first quarter on a second reaction that saw Rodgers roll to his left and fire a pass for TE Jermichael Finley in the end zone that Jones stepped in front of and plucked for a 12-yard TD to open the game's scoring...Second TD came in the second quarter when he beat CB Jabari Greer to the inside and hauled in a 14-yard TD from Rodgers to put Green Bay ahead 21-7 (following PAT)...Later sealed the game with an excellent catch on a critical third-and-3 with under two minutes remaining...On the play, caught a stop-fade from Rodgers despite a pass interference on Greer allowing the Packers to run out the remaining time and secure a 28-27 win.

- ▶at Indianapolis Colts (10/7): Finished with his second multi-TD outing in as many weeks, tying for a team-high four catches for 46 yards (11.5 avg.) and two TDs against the Colts...First TD came on a third down from the Indianapolis 6-yard line when he caught a short pass from Rodgers and battled his way to the pylon to extend the Green Bay lead to 14-0 in the second quarter...Later helped reclaim the lead for the Packers when he caught a bullet from Rodgers between defenders in the end zone for an 8-yard score that put the team in front 27-22...With the catch, became the second Packer in as many years to post back-to-back multi-TD games, joining Jordy Nelson (Weeks 10-11, 16-17, 2011), and has now scored five or more TDs in four consecutive seasons.
- ▶at Houston Texans (10/14): Totaled three catches for 33 yards (11.0 avg.) and two TDs, joining Hutson (1943) as the only other player in franchise history to post three consecutive multi-TD games in a season... Also became the first Packer to post seven or more TD receptions in the season's first six games since Billy Howton had eight in 1956...First TD came late in the first quarter when he dragged across the field in front of S Danieal Manning, diving to make the 6-yard catch in the end zone to give Green Bay a 14-0 lead...Second TD was an exceptional catch in the fourth quarter that extended the Packers lead to 42-17, effectively putting the game away...On the play, released to the outside in single coverage against CB Kareem Jackson along the right sideline...Dove in the end zone to make a full-extension catch of a Rodgers throw, securing the ball as he went to the ground for his seventh TD of the still young season...Also drew a 28-yard defensive pass interference penalty on Jackson in the second quarter that set up a TD pass from Rodgers to WR Jordy Nelson on the following play.
- ▶at St. Louis Rams (10/21): Started and posted six catches for 53 yards (8.8 avg), with a long of 17...Had three of his catches for 32 yards (10.7 avg.) on the team's second-half opening drive that spanned 80 yards in 12 plays, took 6:56 off the clock and culminated with a Rodgers 5-yard TD pass to WR Randall Cobb.
- ▶vs. Jacksonville Jaguars (10/28): Once again got the start and led the offense with a team-high seven catches and 78 yards (11.1 avg.)...Appeared on a season-high 66 plays in the absence of WR Greg Jennings (groin) and WR Jordy Nelson (hamstring), who were both deactivated for the game...Drew a pair of second-half penalties against CB William Middleton, the first of which was an unnecessary roughness late hit after an 11-yard catch in the third quarter...Later drew a defensive pass interference flag on the DB on a third-and-7 play that extended a Green Bay drive that resulted in a 25-yard FG by K Mason Crosby that effectively sealed the game, 24-15.
- ▶vs. Arizona Cardinals (11/4): Led the team in receiving with four catches for 61 yards (15.3 avg.), including his career-high eighth TD grab of the season in the second quarter...On the play, beat CB Jamell Fleming down the left sideline, going up over the defender to haul in the pass from Rodgers, a 28-yard strike that extended the Green Bay lead to 21-7 just before halftime.
- ▶at Detroit Lions (11/18): Had a quiet day by his 2012 standards, finishing with two catches for 33 yards (16.5 avg.).
- ►at New York Giants (11/25): Started at WR. but was held without a reception for the first time this season.

#### 30 John Kuhn, FB, 7th Year, Shippensburg

- **2012 Season:** Reliable fullback and utility-man who does a little of everything in the Green Bay offense...Has played in 87 of 91 games (95 of 99 including playoffs) during his five-plus seasons in Green Bay, appearing in all 16 regular-season contests in four of those seasons...Suffered a hamstring injury at St. Louis in Week 7, and landed on the inactive list vs. Jacksonville in Week 8 (also vs. Arizona in Week 9), the first game missed due to injury in his career...In 2012, has 16 carries for 55 yards (3.4 avg.) and a TD and has caught 11 passes for 119 yards (10.8 avg.).
- ▶vs. San Francisco 49ers (9/9): Appeared in the game on both offense and special teams, but did not record any statistics.
- ▶vs. Chicago Bears (9/13): Carried the ball twice for 1 yard on offense (0.5 avg.) and had three receptions for 23 yards (7.7 avg.)...Also notched a tackle on special teams when he took down WR Devin Hester in the open field following a 7-yard punt return in the third quarter.

- ►at Seattle Seahawks (9/24): Played on both offense and special teams, collecting three catches for 25 yards (8.3 avg.), and also carrying once for 2 yards.
- ▶vs. New Orleans Saints (9/30): Lone carry was a meaningful one as he took a direct snap from the punt protector position on a second-quarter fourth-and-1 play, burrowing forward for a 5-yard gain...Successful fake punt resulted in a first down and the offense would score a TD nine plays later to extend Green Bay's lead to 21-7 (following PAT)...Also had a productive blocking day in front of RB Cedric Benson, who ran for a season-high 84 yards on 18 carries (4.7 avg.)...Added a tackle in punt coverage.
- ▶at Indianapolis Colts (10/7): Had one catch for 6 yards and also carried twice for 9 yards (4.5 avg.), the first of which resulted in his first rushing TD of the season...Found the end zone on a 2-yard burst off of LG to open the scoring with 2:07 remaining in the first quarter.
- ►at Houston Texans (10/14): Carried twice for 6 yards (3.0 avg.), but was also helpful in protection against the Texans' varied pressure packages, helping QB Aaron Rodgers find time to complete 24-of-37 attempts for 338 yards and six TDs.
- ▶at St. Louis Rams (10/21): Made the most of his opportunities as part of a productive day for the offense, carrying three times for 16 yards (5.3 avg.) and had one reception for 16 yards...Reception moved the sticks on a drive that ended three plays later on a 39-yard TD pass from Rodgers to WR Randall Cobb.
- ▶vs. Jacksonville Jaguars (10/28): Missed the practice week after suffering a hamstring injury late in the second half at St. Louis...Was a gameday inactive for just the third time in his career, the first due to injury, snapping a streak of 46 consecutive games played (including playoffs).
- ▶vs. Arizona Cardinals (11/4): Inactive.
- ▶at Detroit Lions (11/18): Returned to action after missing the previous two games with a hamstring injury...Played on offense, carrying one time for minus 1 yard...Was credited with making a tackle of CB Jacob Lacey following a second-quarter Aaron Rodgers INT, limiting the return to just 10 yards.
- ►at New York Giants (11/25): Started at FB with the offense opening in a two-back formation and finished with four carries for 17 yards (4.3 avg)...Also had three catches for 49 yards (16.3 avg.), highlighted by his career-long 32-yard catch-and-run in the second quarter.

#### 70 T.J. Lang, G. 4th Year, Eastern Michigan

- **2012 Season:** Ascending member of the team's core who was signed to a contract extension during the 2012 preseason...Started each of the first nine games at LG before moving outside to RT following a season-ending hip injury to T Bryan Bulaga in Week 9.
- ▶vs. San Francisco 49ers (9/9): Opened the game at LG and was faced with the task of blocking standout DE Justin Smith for the balance of the game...Helped limit Smith to what was ultimately one tackle in the official game statistics and was part of a line that allowed QB Aaron Rodgers time to complete 30-of-44 attempts for 303 yards and two TDs.
- ▶vs. Chicago Bears (9/13): Started at LG...Contributed in his role on special teams where as a member of the placement protection unit, he helped block for a 27-yard TD pass from P Tim Masthay to TE Tom Crabtree on a successfully executed fake FG...On the play, teamed with G Josh Sitton to combination-block DT Henry Melton, before releasing to the next level and leading the way for Crabtree to get into the open and race into the end zone.
- ►at Seattle Seahawks (9/24): Part of a protection unit that recovered from a difficult first half to help put together three second-half scoring drives without allowing a sack over the final two quarters.
- ▶vs. New Orleans Saints (9/30): Played a key role in an impressive bounce-back performance by the offensive line that saw the team produce 421 yards of offense and four TD drives during the game...Also kept Rodgers upright to complete 31-of-41 passes for 319 yards and four TD passes, without being sacked during the game...Offense produced 30 first downs, the most by the team since they had 31 at Detroit on Nov. 12, 1989.
- ▶at Indianapolis Colts (10/7): Started at LG during what was an up-and-down offensive effort...Helped the offense produce 179 yards and three TD drives in the first half...Released cleanly from the line and made a good open-

field block on LB Jerrell Freeman on an 18-yard screen pass to RB Cedric Benson that set up the Packers first TD in the opening quarter...Also helped engage DT Drake Nevis to the inside on a run play in the fourth quarter that resulted in RB Alex Green's 41-yard carry, the team's longest of the season through five games.

- ▶at Houston Texans (10/14): Part of a proficient offensive outing that included 427 yards of offense and six TD drives on the road against a previously undefeated opponent...Helped protect Rodgers to the tune of 24-of-37 for 338 yards and a franchise-record-tying six TD passes, while only being sacked twice...Rodgers became just the fourth QB in league history to eclipse the 330-yard mark and throw six TDs with no INTs in the same game.
- ▶at St. Louis Rams (10/21): Helped protect Rodgers to the tune of 30-of-37 passing for 342 yards and three TDs on what was another prolific passing day for the offense...The offensive line righted itself early in the game and did not surrender a sack in the final three quarters, during which time Rodgers completed 17-of-22 for 177 yards and two TDs, leading four scoring drives (two TD, two FG).
- ▶vs. Jacksonville Jaguars (10/28): Started at LG...Part of the protection unit on each of Rodgers' two TD passes, the second of which moved him past Bart Starr for the second most in franchise history (153).
- ▶vs. Arizona Cardinals (11/4): Opened the game at his customary LG spot but shifted out to RT after regular starter Bulaga suffered a hip injury in the second quarter and did not return...Played the remainder of the game at RT and helped block for an offense that accumulated 384 yards and produced five scoring drives (four TDs, one FG)...Allowed Rodgers to complete 14-of-30 for 218 yards and four TD passes, while only being sacked once during the game...Also part of a run-blocking unit that pounded out 176 yards on 39 attempts (4.5 avg.), the most rushing yards by the Packers in more than three years (Oct. 25, 2009 at Cleveland).
- ▶at Detroit Lions (11/18): Started at RT for the first time since Week 16 of 2011, just the fifth start of his career at either tackle position...Helped maintain control of a talented Detroit front, holding the group to just three sacks during the game, while allowing Rodgers to complete 19-of-27 for 236 yards and two TDs, a 106.4 QB rating...The rating was his ninth consecutive of over 100 (including playoffs) in indoor games.
- ▶at New York Giants (11/25): Started at RT for the second consecutive week.

#### 57 Jamari Lattimore, LB, 2nd Year, Middle Tennessee State

- **2012 Season:** A core special teams player and reserve defender who may compete for playing time at an ILB position that has been hit with injuries this season...Has played in nine games, and has recorded four tackles and a recovered onside kick on special teams.
- ▶vs. San Francisco 49ers (9/9): Listed as a gameday inactive due to an ankle injury suffered late in the preseason that limited him in practice during the week leading up to the game.
- ▶vs. Chicago Bears (9/13): Made his season debut on special teams but did not record any statistics.
- ▶at Seattle Seahawks (9/24): Inactive.
- ▶vs. New Orleans Saints (9/30) at Houston Texans (10/14): Returned to the lineup, appearing on special teams, but did not record any statistics.
- ▶at St. Louis Rams (10/21): Played on special teams, recording his first coverage stop of the season and also recovering a surprise onside kick by K Mason Crosby in the first quarter...The recovery was the end of a hustle play that saw him come from the opposite side of the field to corral the ball after Rams CB Trumaine Johnson lost control of it and Packers LB Terrell Manning was unable to collect it himself...Possession led to a 47-yard Crosby FG that extended the Green Bay lead to 10-3.
- ▶vs. Jacksonville Jaguars (10/28): Appeared on special teams and was part of another impactful play as a member of the punt return unit that blocked a second quarter attempt by P Bryan Anger and saw LB Dezman Moses fall on it for a TD...Teamed with LB Robert Francois to occupy blockers on their rush off the left edge, freeing up CB Davon House to make the clean block of Anger's kick..Almost recovered it himself, but had the ball elude his grasp as he tried to pick it up near the end zone.
- ▶vs. Arizona Cardinals (11/4): Played on special teams and also saw eight snaps on defense, but did not record any statistics.

- ▶at Detroit Lions (11/18): Led the team with a career-high three coverage tackles, making two on the kickoff team and one on a punt return.
- ►at New York Giants (11/25): Played on special teams, but did not record any statistics.

#### 56 Terrell Manning, LB, Rookie, North Carolina State

**2012 Season:** Played in the season opener on special teams but suffered a concussion and despite returning to practice, was not active again on gameday until Week 7 at St. Louis...Has appeared in four games.

- ▶vs. San Francisco 49ers (9/9): Made his NFL debut on special teams, but did not record any statistics.
- ►vs. Chicago Bears (9/13): Missed the practice week with symptoms of a concussion suffered in the season opener and was listed as an inactive on gameday.
- ►at Seattle Seahawks (9/24): Returned to practice after being cleared during the week, but was an inactive on gameday.
- ▶vs. New Orleans Saints (9/30): Inactive.
- ▶at Indianapolis Colts (10/7): Inactive.
- ▶at Houston Texans (10/14): Inactive.
- ▶at St. Louis Rams (10/21): Returned to the gameday lineup following the season-ending knee injury to fellow LB D.J. Smith...Appeared exclusively on special teams, where he recorded his first tackle as a member of the kickoff coverage unit.
- ▶vs. Jacksonville Jaguars (10/28): Was again active and played on special teams, but did not record any statistics.
- ▶vs. Arizona Cardinals (11/4): Played on special teams and recorded a tackle on kickoff coverage... Suffered a shoulder injury late in the game and did not return
- ▶at Detroit Lions (11/18): Inactive (shoulder).
- ▶at New York Giants (11/25): Inactive.

#### 8 Tim Masthay, P, 3rd Year, Kentucky

- **2012 Season:** Established specialist whose marked consistency and improvement was rewarded with a contract extension during the 2012 training camp...For the season, has punted 52 times for 2,289 yards (44.0 avg., 40.0 net), landing 26 inside the 20-yard line (No. 3 in the NFL), while also having just four touchbacks...Also was credited with his first career TD pass after shoveling the ball to TE Tom Crabtree on a fake FG play in Week 2 that resulted in a 27-yard TD.
- ▶vs. San Francisco 49ers (9/9): Opened the season with a difference-making performance against the 49ers...Punted six times for 289 yards (48.6 avg., 41.5 net), landing four of them inside the 20-yard line and three of them inside the 10...Limited San Francisco to just one return and left them with an average starting position at their own 16-yard line following his six attempts.
- ▶vs. Chicago Bears (9/13): Followed up his solid opener with another memorable performance...Punted five times for 238 yards (47.6 avg., 42.0 net), landing three inside the 20-yard line and limiting WR Devin Hester to just 8 yards on two returns (4.0 avg.)...Highlight play of his night came from his role as the team's holder for placements...Flipped a shovel pass to TE Tom Crabtree on a fake FG attempt late in the second quarter that went for a 27-yard TD to convert a fourth-and-26...Was credited with his first career TD pass, becoming the first Green Bay punter to throw one since Ron Widby threw a 68-yarder to WR Dave Davis at Houston on Nov. 19, 1972.
- ▶at Seattle Seahawks (9/24): Punted six times for 267 yards (44.5 avg, 43.7 net), downing three of his kicks inside the 20-yard line, including one at the Seattle 1 late in the second quarter.
- ▶vs. New Orleans Saints (9/30): Was limited to just two punts for 82 yards (41.0 avg., 39.0 net), limiting the dangerous returner RB Darren Sproles to just one return for 4 yards and placing his other attempt out of bounds at the New Orleans 9-yard line.
- ▶at Indianapolis Colts (10/7): Delivered another consistent performance, punting seven times for 316 yards (45.1 avg., 43.3 net), with a long of 58 against his initial NFL team...Landed four inside the 20-yard line for the second time in 2012, and limited the Colts to just two returns for 13 yards (6.5 avg.)...Marked the sixth time in his career that he has landed four-plus kicks inside the 20.

- ▶at Houston Texans (10/14): Punted four times for 171 yards (42.8 avg., 30.4 net), landing three of those inside the 20...Had his numbers skewed by a fourth-quarter blocked punt that came as the result of a missed blocking assignment up front...The ball was recovered in the end zone for a Houston TD, the first block he's surrendered in his career.
- ▶at St. Louis Rams (10/21): Punted three times for 116 yards (38.7 avg., 38.7 net), landing two inside the 20 and not allowing a return...Also held for all four of Crosby's FG attempts, including the three makes, a season high through Week 7.
- ▶vs. Jacksonville Jaguars (10/28): Punted five times for 225 yards (45.0 avg., 41.0 net), landing one inside the 20 and also having a touchback... Attempted his second pass of the season on another fake FG play, this time an audible was called pre-snap and he lined up in the shotgun behind center with Crosby motioning out wide...Rolled to his left and attempted to throw back deep to the right side for TE D.J. Williams, but the pass fell incomplete.
- ▶vs. Arizona Cardinals (11/4): Finished with six punts for 255 yards (42.5 avg., 36.0 net), landing three inside the 20-yard line...Contributed to a field position battle that the Packers won by 263 yards (579-316)...Saw his final punt later in the fourth quarter muffed by CB Patrick Peterson at the Arizona 10-yard line and it was recovered by CB Jarrett Bush at the 2... Already holding a 14-point lead, the Packers kneeled on the ball three times to run out the remaining clock.
- ▶at Detroit Lions (11/18): Punted four times for 176 yards (44.0 avg., 44.0 net), landing two inside the 20-yard line and holding prolific returner WR Stefan Logan without a return...One of his kicks was again downed by Bush at the Detroit 2-yard line and another was fair caught by Logan at the 8
- ►at New York Giants (11/25): Punted four times for 154 yards (38.5 avg., 38.5 net), holding the Giants without a return.

#### 52 Clay Matthews, LB, 4th Year, Southern California

- 2012 Season: All-Pro defender who is in the conversation among the leading defensive player of the year candidates at the season's midpoint... Enjoyed the healthiest training camp and preseason of his career, participating in every practice and starting each of the team's four exhibition games...Returned to the ROLB position in 2012 after spending the 2010-11 seasons at LOLB...Started each of the first nine games while rarely leaving the field and has posted 40 tackles (26 solo), a team-leading nine sacks (tied for the second most in the NFL), a forced fumble and three passes defensed...Suffered a hamstring injury in Week 9 vs. Arizona that landed him on the gameday inactive list following the team's bye in Week 11 at Detroit, just the second game of his career missed due to injury (vs. Miami, Week 6, 2010).
- ▶vs. San Francisco 49ers (9/9): Made a welcomed return to the ROLB position he last played in 2009, finishing the season opener with four tackles (three solo) and 2½ sacks...Beat LT Joe Staley twice for sacks of QB Alex Smith during the game, the seventh multi-sack outing of his career and his most in a game since the three he had vs. Buffalo on Sept. 19, 2010.
- ▶vs. Chicago Bears (9/13): Had one of the most dominant outings of his career, finishing with seven tackles (six solo) and a career-high 3½ sacks and a pass defensed against the rival Bears...Combined with his efforts in Week 1, the six sacks matched his personal best for the most sacks in a two-game span in his career (also had six in Weeks 1-2 of 2010)...The 3½ sacks were the most in a game by a Green Bay defender since DE Kabeer Gbaja-Biamila had four at Chicago on Jan. 2, 2005, and the yardage total (29) was the second-highest of his career and helped result in a net passing total of 74 yards...Contributions led a defense that limited the Bears to just 168 total yards during the game, the fewest surrendered by the Packers in the rivalry game since Nov. 30, 1975.
- ▶at Seattle Seahawks (9/24): Had an active game, finishing with six tackles (four solo)...Played the role of a spy on QB Russell Wilson at various times, including a third-down play in the fourth quarter where he pressured the rookie QB into a throw-away that led to a punt...Also drew a hold on LT Russell Okung on another drive in the fourth quarter.
- ▶vs. New Orleans Saints (9/30): Finished with seven tackles (five solo) and a sack...Started the game with a bang, chasing down a handoff to RB Pierre

- Thomas on third-and-1 on the Saints' first possession, stopping the RB for no gain to force a punt...The ensuing possession led to Green Bay's first TD of the game...Lined up in various positions during the game and surged through the middle of the line of scrimmage in the third quarter to drop QB Drew Brees for a 10-yard loss, his seventh sack of the season...The sack gave him 36½ for his career, moving him past Tony Bennett and into the No. 6 spot in franchise history in his fourth season.
- ▶at Indianapolis Colts (10/7): Appeared on an exhausting 96 plays, finishing with three tackles (two solo), a sack that included a forced fumble and five QB hits...Sack came in the second quarter when he beat LT Anthony Costanzo around the edge and hit QB Andrew Luck before he released the ball, forcing a fumble that carromed all the way out of bounds, resulting in a third-and-12 and a subsequent punt...Later ran a stunt with DE Mike Neal, tying up both LG Jeff Linkenbach and Costanzo, allowing Neal to turn the corner on the outside to drop Luck for a 9-yard loss.
- ▶at Houston Texans (10/14): Did not trigger the sack column but was a menace in the run game and was a key part of a front that limited Pro Bowl RB Arian Foster to a career-low 1.7-yard average (min. 15 att.) on 17 carries for 29 yards...Had back-to-back plays to thwart a drive in the first quarter, first beating LT Duane Brown to trip up Foster for a 1-yard loss in the backfield and then exploding between C and LG to force QB Matt Schaub into a throwaway on third down that forced a punt.
- ▶at St. Louis Rams (10/21): Finished with four tackles (two solo), a sack and a pass defensed...Sack was his ninth of the season and came in the third quarter when he used an outside rush to fight past LT Joe Barksdale to chase down a rolling QB Sam Bradford, dropping him for a 9-yard loss.
- ▶vs. Jacksonville Jaguars (10/28): Posted four tackles (all solo), including one for loss while also netting three QB hits and a pass defensed...Drew a holding call on LT Eugene Monroe in the first quarter that forced and third-and-18...Later shed TE Marcedes Lewis on a toss play to his side and buried RB Rashad Jennings for a 2-yard loss.
- ▶vs. Arizona Cardinals (11/4): Started the game and appeared on 35 plays before suffering a hamstring injury in the third quarter...Fell awkwardly while wrapping up QB John Skelton and limped off following the play and did not return.
- ▶at Detroit Lions (11/18): Missed the practice week following the team's Week 10 bye while rehabilitating the injury...Was a gameday inactive for the first time since Week 17 of 2011 (rest) and the just the second time in his career (Week 6 of 2010, also hamstring).
- ▶at New York Giants (11/25): Inactive (hamstring).

#### 22 Jerron McMillian, S, Rookie, Maine

- **2012 Season:** Rookie defender who plays regularly on special teams and also rotates both at safety and other positions as a member of the sub-defenses...Has appeared in all 11 games and tallied 23 tackles (17 solo), an INT, a fumble recovery and 11 passes defensed.
- ▶vs. San Francisco 49ers (9/9): Made his NFL debut, appearing on both defense and special teams in the season opener...Finished with one solo tackle on defense.
- ▶vs. Chicago Bears (9/13): Saw his role increase significantly after becoming the No. 1 SS in the nickel defense when veteran DB Charles Woodson moved down into the slot CB...Appeared on 44 plays and finished with three tackles (one solo), two passes defensed and the first INT of his career in the fourth quarter.
- ▶at Seattle Seahawks (9/24): Played extensively as the SS in the team's nickel and dime subpackages, finishing with two solo tackles and a pass defensed...Broke up a third-down pass from QB Russell Wilson intended for WR Ben Obamanu in the first quarter to force a punt...Also had what appeared to be his second INT in as many weeks negated by a roughing-the-passer penalty in the fourth quarter.
- ▶vs. New Orleans Saints (9/30): Again saw extended action with the defense employing several DB-heavy personnel groupings to match New Orleans' spread attack...Finished with three tackles (one solo).
- ►at Indianapolis Colts (10/7): Saw action on 81 plays and finished with an assisted tackle and a pass defensed.
- ▶at Houston Texans (10/14): Appeared on 26 plays on defense and finished with two solo tackles and a pass defensed...Pass defensed came late in

the fourth quarter when he had underneath coverage on a pass from QB T.J. Yates intended for WR Keshawn Martin...Leapt to tip the throw and his deflection was secured by CB Casey Hayward for his second INT of the game.

- ►at St. Louis Rams (10/21): Rotated with Jennings, appearing on 20 plays and finishing with two tackles (one solo).
- ▶vs. Jacksonville Jaguars (10/28): Participated on 30 plays, both in a rotation with Jennings and also in place of the injured Charles Woodson (collarbone)...Finished with two solo tackles...Had a tackle for loss on a third-down play in the fourth quarter when he dropped RB Rashad Jennings in the left flat for a 2-yard loss to force a FG attempt.
- ▶vs. Arizona Cardinals (11/4): Rotated in the secondary, appearing on 36 plays and finishing with three tackles (all solo) and a season-high three passes defensed.
- ▶at Detroit Lions (11/18): Appeared on 24 defensive snaps and finished with three tackles (all solo), two passes defensed and his first career fumble recovery...One of his passes defensed came when he batted down a fourth-and-15 throw from QB Matthew Stafford to TE Tony Scheffler on an attempted comeback drive late in the fourth quarter, forcing a turnover on downs...Was also credited with his first career fumble recovery when he snagged a lateral out of mid-air as WR Calvin Johnson tried to keep a desperation play alive on the final play of regulation.
- ►at New York Giants (11/25): Appeared on 28 defensive plays and finished with a solo tackle.

#### 54 Dezman Moses, LB, Rookie, Tulane

- **2012 Season:** One of four non-drafted free agent rookies to make the opening-day roster in 2012, following an offseason program and training camp that saw him make the transition from collegiate DE to a stand-up OLB at the pro level...Was pressed into starting duty following a season-ending wrist injury to LB Nick Perry and a hamstring injury that sidelined LB Clay Matthews in Week 11...Has played in each of the 11 games, with two starts and has posted 24 tackles (eight solo), three sacks and a forced fumble...Also has five stops on the various coverage units and scored his first career TD, recovering a blocked punt in the end zone vs. Jacksonville in Week 8, becoming the first Packer to score on a blocked punt since S Tiger Greene on Dec. 2, 1990.
- ▶vs. San Francisco 49ers (9/9): Made his NFL debut on special teams and appeared briefly on defense, where he was credited with one assisted tackle.
- ▶vs. Chicago Bears (9/13): Appeared on 18 defensive plays as part of various sub-packages and finished with one assisted tackle... Was also credited with a QB hit and a pressure by the coaching staff.
- ►at Seattle Seahawks (9/24): Appeared in the game on defense and special teams, and tied for the team lead with two coverage tackles, both coming in punt coverage.
- ▶vs. New Orleans Saints (9/30): Played on both defense and special teams, and was credited with one tackle on the coverage units...Tackle came on a controversial fourth-quarter kickoff return by RB Darren Sproles...It appeared Moses jarred the ball loose and recovered the fumble on the play, but the ruling on the field was that the runner was down and the Saints retained possession.
- ▶at Indianapolis Colts (10/7): Saw five plays on defense and finished with an assisted tackle...Also played on special teams but did not record any statistics.
- ▶at Houston Texans (10/14): Appeared on 16 defensive plays, finishing with an assisted tackle...Was also credited with a tackle on the kickoff coverage team.
- ►at St. Louis Rams (10/21): Played six snaps on defense, finishing with one solo tackle...Was also credited with his first career sack after running QB Sam Bradford out of bounds after an aborted shotgun snap late in the second quarter...The no-gain play stalled a two-minute drive and forced a FG attempt.
- ▶vs. Jacksonville Jaguard (10/28): Scored his first career TD after recovering a blocked punt in the end zone in the second quarter...The punt was blocked by CB Davon House and after the ball was bobbled by several players, Moses dove to secure to give the Packers a 14-3 lead (following

- PAT)...With the recovery, became the first Packer since Greene on Dec. 2, 1990, to return a blocked punt for a TD...Also saw eight snaps on defense and finished with an assisted tackle.
- ▶vs. Arizona Cardinals (11/4): Saw his role increased significantly when Matthews suffered a hamstring injury in the third quarter and did not return...Replaced Matthews for the duration of the game and finished having appeared on 42 plays, collecting four assisted tackles and two QB hits...Also recorded a stop on special teams.
- ▶at Detroit Lions (11/18): Started in place of the injured Matthews at ROLB and appeared on a season-high 56 plays...Finished with three tackles (one solo), four QB hits, a sack and the first forced fumble of his career... Was credited with his second sack of the season for a play that came just before halftime...On the play, he abandoned an upfield rush as QB Matthew Stafford stepped up in the pocket to scramble...Slapped the ball from the QB's low carriage, forcing a fumble that was recovered by DE Mike Daniels and ultimately resulted in a FG for Green Bay on the last play of the half... Also drew a holding call on T Riley Reiff in the fourth quarter on a play that saw him still manage to fight off the block and drop RB Mikel Leshoure for a 2-yard loss.
- ▶at New York Giants (11/25): Once again started in place of the injured Matthews, appearing on all 65 defensive plays...Recorded a team-leading 11 tackles (six solo), including the defense's lone sack, a 6-yard takedown of QB Eli Manning in the second quarter...Also registered the first pass defensed of his career when he leaped to bat a Manning pass at the line of scrimmage on a fourth-down play in the second half to force a turnover on downs.

#### 96 Mike Neal, DE, 3rd Year, Purdue

- **2012 Season:** Powerful, athletic defensive end and inside pass rusher who figures prominently up front in the team's sub defenses...Missed the first four regular-season games while serving a suspension for violation of the league's performance-enhancing drug policy...Since coming off of the suspension, has appeared in seven games, posting nine tackles (six solo) and two sacks.
- ▶at Indianapolis Colts (10/7): Made his awaited 2012 debut in his home state after going through a week of practice and being activated the day before the game...Flashed the play-making ability that made him a promising prospect when healthy his rookie season, appearing on 32 plays and recording a sack and three QB hits during the game...The sack came on a stunt with LB Clay Matthews in the second quarter, when he went around the outside and corraled QB Andrew Luck for a 9-yard loss, moving Indianapolis from Green Bay's 26-yard line back to the 35 where an ultimate 53-yard FG attempt was unsuccessful...Sack was the second of his career and first since Oct. 10, 2010 at Washington.
- ►at Houston Texans (10/14): Saw action on 28 plays, helping to fill the void in the absence of NT B.J. Raji, who was sidelined with an ankle injury... Finished with three tackles (two solo) and a QB hit.
- ▶at St. Louis Rams (10/21): Appeared on nine defensive plays, finishing with a solo tackle...Suffered a knee injury in the first quarter, but later returned to the game after halftime.
- ▶vs. Jacksonville Jaguars (10/28): Played 25 defensive snaps and tallied an assisted tackle...Suffered an ankle injury in the second half and did not return.
- ▶vs. Arizona Cardinals (11/4): Substituted on 24 defensive plays and finished with two solo tackles, including his second sack of the season...Sack came on a third down on the Cardinals' opening possession when he fought past G Daryn Colledge and dropped QB John Skelton for a 10-yard loss... Second tackle came on a third down in the fourth quarter when he stuffed RB Larod Stephens-Howling for a 2-yard loss to force an eventual turnover on downs.
- ►at Detroit Lions (11/18): Rotated up front and appeared on 14 plays, finishing with one assisted tackle.
- ►at New York Giants (11/25): Saw time on 14 plays for the second consecutive week and was credited with a pressure.

#### 87 Jordy Nelson, WR, 5th Year, Kansas State

**2012 Season:** Fifth-year wideout who remains at the forefront of the team's arsenal in 2012 after posting career highs in every receiving category (catching 68 passes for 1,263 yards and 15 TDs) in 2011...For the season, has played in 10 games with eight starts...Suffered a hamstring injury in practice prior the Week 8 game vs. Jacksonville and was listed as an inactive...Returned to action vs. Arizona in Week 9 and suffered an ankle injury in the first half and did not return...Has recorded 45 catches for a team-leading 648 yards (14.4 avg.) and six TDs.

▶vs. San Francisco 49ers (9/9): Started and finished with five catches for 64 yards (12.8 avg.)...Was also on the receiving end of a two-point conversion pass from QB Aaron Rodgers in the fourth quarter to pull Green Bay to within eight points at 23-15.

▶vs. Chicago Bears (9/13): Led the team with both six catches and 84 yards (14.0 avg.) during the game.

►at Seattle Seahawks (9/24): Finished with two catches for 19 yards (9.5 avg.).

▶vs. New Orleans Saints (9/30): Rediscovered the chemistry with Rodgers that made the duo so prolific in 2011, leading the team with both his season-high eight catches and 93 yards receiving (11.6 avg), along with his first TD of the young season...TD came in the fourth quarter when he beat a jam from CB Patrick Robinson at the line, catching a slant from Rodgers and fighting his way past both Robinson and CB Corey White to get into the end zone.

▶at Indianapolis Colts (10/7): Recorded two catches for 29 yards (14.5 avg.). ▶at Houston Texans (10/14): Had a near-dominant performance in primetime, equaling his career highs with nine catches and three TDs, and posting a game-high 121 yards (13.4 avg.)...Marked his second three-TD outing over the past seven games (also vs. Detroit, 1/1/12), becoming the first NFL player to accomplish the feat since WR Santana Moss in 2005-06 with Washington and the first Packer to do so since WR Sterling Sharpe in 1994...First TD opened the game's scoring on the Packers first drive when he beat CB Johnathan Joseph down the right sideline for a 41-yard score... Scored again on a first-and-10 from the Texans' 21-yard line when he was matched in single coverage against DB Alan Ball, first faking to the outside before turning into the post where he caught a dart from Rodgers just inside the goal line, absorbing a hit from Ball to finish the play...Final TD capped a 16-play, 80-yard drive by the Packers to open the second half... Ran a corner route from the right slot against S Glover Quin, wrestling the ball into his body to give Green Bay a 28-10 lead midway through the third quarter.

▶at St. Louis Rams (10/21): Led the team in receiving for the second consecutive week, finishing the game with eight catches for a season-high 122 yards (15.3 avg.) and a TD...Saw his season-long catch come in the first quarter on what was a defensive-offsides free play, when he beat CB Janoris Jenkins on a go-route down the right sideline for 52 yards... Finished the drive two plays later by hauling in a back-shoulder fade from Rodgers for a 3-yard TD, putting the Packers ahead 7-3...Five of his eight catches converted third downs as Rodgers continued to look his way to keep the chains moving during the game.

▶vs. Jacksonville Jaguars (10/28): Suffered a hamstring injury during the practice week and was listed as a gameday inactive...Marked the first regular-season game he'd missed since Week 9 of 2009 (knee), seeing his consecutive games played streak (including playoffs) snapped at 53.

▶vs. Arizona Cardinals (11/4): Returned to action and started the game...Went to the ground to catch a pass on a red-zone play on the offense's second drive of the first quarter and got his foot caught awkwardly underneath him...Suffered an ankle injury on the play and did not return.

▶at Detroit Lions (11/18): Participated during the practice week following the team's Week 10 bye and was active on gameday, starting at WR and finishing with three catches for 45 yards (15.0 avg.)...Also made a key block along the sideline on TE Jermichael Finley's 40-yard catch-and-run late in the fourth quarter...Pushed CB Chris Houston into S Ricardo Silva, effectively wiping out two players and freeing Finley down the sideline for a play that kick-started the team's game-winning TD drive.

►at New York Giants (11/25): Had one of the team's lone highlights in an otherwise forgettable game, scoring on a 61-yard TD pass from Rodgers

on the offense's fourth play from scrimmage in the first quarter...On the play, beat CB Corey Webster on a stop-and-go double-move down the right sideline to tie the score at 7-7 in the game's early going...Finished with two catches for a team-high 71 yards (35.5 avg.).

## 74 Marshall Newhouse, T, 3rd Year, Texas Christian

**2012 Season:** Second-year starter who has settled in at LT and opened each of the first 11 games at the key position protecting QB Aaron Rodgers' blind side.

▶vs. San Francisco 49ers (9/9): Opened the season as a starter for the first time in his career and afforded himself well at LT against a formidable right side of the San Francisco front seven...Matched against the standout LB/DE tandem of Aldon Smith and Justin Smith for much of the game, helping to limit the duo to four tackles and a sack (that came on a rollout outside the pocket) on 61 offensive plays.

▶vs. Chicago Bears (9/13): Started and appeared on all 68 plays at LT...Also saw six snaps as part of the placement protection unit including the team's second-quarter fake FG attempt that resulted in a 27-yard TD pass from P Tim Masthay to TE Tom Crabtree...On the play, went low off the snap and provided obstruction to both DE Julius Peppers and DE Corey Wootton, who were both unable to get to Crabtree as he crossed the formation to catch the shovel pass.

▶at Seattle Seahawks (9/24): Overcame what was a rocky start for the offense with a bounce-back effort in the second half...Part of a line that helped produce three scoring drives after halftime and did not allow a sack over the final two quarters.

▶vs. New Orleans Saints (9/30): Fared well in protection despite drawing the assignment of talented RDE Will Smith for the majority of the game...Part of a protection unit that did not allow a sack during the game and allowed Rodgers to complete 31-of-41 for 319 yards and four TDs...Offense accounted for 421 total yards and 30 first downs, the most by the Packers since 31 at Detroit on Nov. 12, 1989.

▶at Indianapolis Colts (10/7): Part of an uneven performance by the offense that produced three TD drives in the first half, but stagnated after halftime and didn't score again until there was 4:30 remaining in the fourth quarter...Made a good block at the line of scrimmage on OLB Dwight Freeney on RB Alex Green's 41-yard run in the fourth quarter, helping to create the wide lane used by Green to emerge into the second level.

▶at Houston Texans (10/14): Part of an offense that turned in its best performance of the season to date, netting 427 total yards and six TD drives against what was the NFL's No. 3-ranked defense entering the game... Helped create consistent time for Rodgers to complete 24-of-37 attempts for 338 yards and a career-high and franchise-record-tying six TD passes, while only being sacked twice by the Texans' formidable pass rush... Yardage total was the most surrendered by Houston since Week 3 of 2011 and a high for the Packers through six games...Drew a critical personal foul penalty against S Danieal Manning in the third quarter following a third down play...Manning was seen punching his facemask at the bottom of a pile and the flag resulted in an automatic first down at the Houston 2-yard line...Green Bay would score a TD two plays later to extend its lead to 28-10 (following PAT).

▶at St. Louis Rams (10/21): Spent much of the game matched against emerging DE Robert Quinn...Got off to a rocky start, but ultimately limited Quinn to just one tackle (a 4-yard sack) during the game...Overall, helped allow time for Rodgers to complete 30-of-37 attempts for 342 yards and three TDs, as the offense produced six scoring drives (three TDs, three FGs).

▶vs. Jacksonville Jaguars (10/28): Started at LT on what was another challenging day for the offense...Both TD drives culminated with Rodgers passes, the second of which moved him past Bart Starr for the second most in franchise history (153).

▶vs. Arizona Cardinals (11/4): Part of an OL that overcame an injury to RT Bryan Bulaga to still have a prolific outing against a Cardinals defense that ranked No. 6 in the NFL in yards allowed entering the game...Offense racked up 384 yards and produced five scoring drives (four TDs, one FG), led by Rodgers, who threw four TD passes and was only sacked once on the afternoon...Also helped support a ground game that totaled 176 yards on 39 rushing attempts (4.5 avg.), the most by the Packers since Oct. 25,

2009, at Cleveland.

▶at Detroit Lions (11/18): Started at LT and helped attempt to control a deep and talented Detroit front...Part of an offense that put together an impressive two-minute drive near the end of regulation that saw them span 82 yards in six plays, capping it with a 22-yard TD pass from Rodgers to WR Randall Cobb...On the play, teamed with newly inserted LG Evan Dietrich-Smith to pick up a line stunt by DT Nick Fairley and DE Willie Young... Pushed Young past Rodgers, giving him enough time to complete the throw and give Green Bay its the lead, 21-20.

▶at New York Giants (11/25): Started at LT.

#### 53 Nick Perry, LB, Rookie, Southern California

**2012 Season:** Physically impressive rookie defender who made immediate contributions early in the season before suffering knee and wrist injuries, the latter of which ended his season...Drafted by the Packers with the No. 28 overall selection in the first round and was in the process of making the difficult transition from collegiate DE to professional OLB when his season was cut short and he was placed on injured reserve, Nov. 7...Appeared in the first six games, making five starts and collecting 29 tackles (18 solo) and two sacks...Suffered the wrist injury in Week 2 vs. Chicago and played through it before further evaluation dictated surgery...Also suffered a knee injury at Houston in Week 6 that held him out of action in Weeks 7-9 before the decision was made to shut him down because of the wrist.

▶vs. San Francisco 49ers (9/9): Made his NFL debut as the starter at LOLB, and finished tied for second on the defense with a season-high nine tackles (seven solo).

▶vs. Chicago Bears (9/13): Rotated with Erik Walden at LOLB, seeing action on 20 plays, but did not record any statistics.

▶at Seattle Seahawks (9/24): Started at LOLB and tallied eight tackles (two solo) and his first career sack...Sack came in the third quarter when he fought past RT Breno Giacomini and chased down QB Russell Wilson for a 19-yard loss...Forced a third-and-32 on a drive that ultimately ended with a punt.

►vs. New Orleans Saints (9/30): Started and played as part of a rotation with Walden, netting four tackles (all solo).

▶at Indianapolis Colts (10/7): Did not start, but saw his snaps split almost evenly with Walden and finished with seven tackles (four solo) and a sack on the afternoon...Sack was bittersweet as he came free off the left side and delivered a jarring hit to QB Andrew Luck, knocking the ball loose on what was initially an 8-yard loss...The play was flagged as officials ruled that he led with the crown of his helmet on the hit and a 15-yard unneccessary roughness penalty was enforced, nullifying the fumble and lost yardage.

▶at Houston Texans (10/14): Started at LOLB and appeared on 10 plays, making a solo tackle...Suffered a knee injury early in the second quarter and did not return.

►at St. Louis Rams (10/21): Missed the practice week due to the knee injury and was inactive on gameday.

▶vs. Jacksonville Jaguars (10/28): Inactive (knee).

▶vs. Arizona Cardinals (11/4): Inactive.

#### 79 Ryan Pickett, DT, 12th Year, Ohio State

**2012 Season:** Productive, reliable pro who remains a steady contributor in this his 12th season...Has started each of the first 11 games up front and leads the team's defensive linemen with 48 tackles (14 solo).

▶vs. San Francisco 49ers (9/9): Started at LDE and finished with two assisted tackles.

▶vs. Chicago Bears (9/13): Started and appeared on 30 plays, finishing with three assisted tackles...Part of a defensive effort that limited the Bears to just 168 total yards during the game, the fewest surrendered by the Packers in the rivalry game since Nov. 30, 1975.

►at Seattle Seahawks (9/24): Turned in an excellent performance, finishing with 10 tackles (four solo) and helping to spearhead a defense that allowed just 91 yards in the second half and only 238 total yards during the game.

►vs. New Orleans Saints (9/30): Started at LDE and posted three assisted

▶vs. New Orleans Saints (9/30): Started at LDE and posted three assisted tackles...Suffered a shoulder injury that limited him during the game... Helped limit New Orleans to just 45 rushing yards on 19 carries (2.4 avg.).

▶at Indianapolis Colts (10/7): Appeared on 43 plays with the team mostly employing its sub-defenses and recorded five assisted tackles.

▶at Houston Texans (10/14): Started at NT in the absence of the injured B.J. Raji (ankle) and appeared on 32 plays, leading a run defense that limited the Texans to just 99 yards on 31 carries (3.2 avg.)...Finished with three tackles (two solo) as part of the effort that held Pro Bowl RB Arian Foster to a career-low (min. 15 attempts) 1.7-yard average on 17 carries (29 yards).

►at St. Louis Rams (10/21): Again anchored the defensive line with Raji still sidelined, appearing on 27 plays and finishing with four tackles (three solo) against his original NFL team.

▶vs. Jacksonville Jaguars (10/28): Opened the game at LDE with Raji making his return to the lineup...Finished with seven tackles (two solo) as an integral part of a run defense that limited Jacksonville to just 62 yards on 20 carries (3.1 avg.) during the game.

►vs. Arizona Cardinals (11/4): Led the defensive line with four tackles (one solo), keying a run defense that held Arizona to just 54 yards on 18 carries (3.0 avg.) during the game.

▶at Detroit Lions (11/18): A recipient of one of the defensive game balls after turning in a well-rounded performance that saw him finish with three tackles (one solo) and a pair of key pressures that resulted in big plays for others on defense...The first came on a third down int he first quarter when he shot between C and RG and flushed QB Matthew Stafford wide to the right where he was ultimately sacked for a 9-yard loss by S Morgan Burnett...The second saw him walk RG Stephen Peterman into Stafford's face late in the second quarter, forcing a hurried throw that was intercepted by CB Casey Hayward.

▶at New York Giants (11/25): Started at LDE as the defense opened in its base alignment...Appeared on 52 defensive snaps and finished with four tackles (one solo).

#### 81 Andrew Quarless, TE, 3rd Year, Penn State

**2012 Season:** Opened the season on the reserve/physically unable to perform list after missing the entire offseason program and training camp while rehabilitiating a severe knee injury he suffered in Week 13 of 2011...Was activated from reserve/PUP on Nov. 7 following the end of the league-issued three-week roster exemption, during which he'd returned to practice with the club.

►at Detroit Lions (11/18): Did not participate in practice late in the week and was inactive on gameday.

▶at New York Giants (11/25): Inactive.

## 90 B.J. Raji, DT, 4th Year, Boston College

**2012 Season:** One of the top players in the league at his position, he continues to have a significant, if not always statistically glamorous impact up front for the Green Bay defense...Started each of the first five games before suffering an ankle injury at Indianapolis that caused him to miss the Houston contest, snapping a streak of 57 consecutive games played including playoffs (42 starts)...Returned for the Week 8 contest vs. Jacksonville...For the season, has appeared in nine games (all starts) and has 24 tackles (12 solo).

▶vs. San Francisco 49ers (9/9): Started and posted two tackles (one solo).

▶vs. Chicago Bears (9/13): Led the defensive line by seeing time on 47 plays and finishing with five tackles (two solo, one for loss)...Marked his first five-tackle game since Week 7 of 2011.

►at Seattle Seahawks (9/24): Finished with six tackles (two solo), helping to key a run defense that limited standout RB Marshawn Lynch to a 3.9-yard average on 25 carries during the game.

▶vs. New Orleans Saints (9/30): Was credited with two tackles (one solo) and was part of a stingy run defense that limited the Saints to just 45 yards on 19 carries (2.4 avg.).

▶at Indianapolis Colts (10/7): Started and appeared on the first 15 defensive snaps before rolling his ankle while engaged in a block in the second quarter...Did not return to the game following the injury and finished with one solo tackle.

►at Houston Texans (10/14): Missed the practice week with the ankle injury suffered the week prior and was inactive on gameday.

▶at St. Louis Rams (10/21): Inactive.

▶vs. Jacksonville Jaguars (10/28): Returned to action after missing the previous two games...Started at NT and led the defensive line by appearing on 52 plays, finishing with three tackles (one solo)...Helped limit the Jacksonville rushing attack to 62 yards on 20 attempts (3.1 avg.), including a paltry 16 in the second half.

►vs. Arizona Cardinals (11/4): Led the defensive line by playing on 41 plays... Did not record any statistics but helped clog the middle as part of a run defense that allowed the Cardinals just 54 yards on 18 attempts (3.0 avg.). ►at Detroit Lions (11/18): Started and appeared on 48 plays, finishing with one solo tackle and four pressures...Had one of his better pass rush games, consistently pushing the middle of the pocket into QB Matthew Stafford, who the defense held to a season-low 17 completions and 54.0 rating (through 10 games).

►at New York Giants (11/25): Led the defensive line by appearing on 54 defensive plays, finishing with four tackles (three solo)...Had another solid push rush performance, as he was credited with three pressures and a QB hit.

#### 28 Sean Richardson, S, Rookie, Vanderbilt

**2012 Season:** One of four non-drafted rookie free agents to make the team's roster out of training camp on the strength of a solid preseason that saw him lead the defense with 16 tackles (12 solo) and a fumble recovery... Suffered a hamstring injury in the final preseason game and was sidelined throughout the early portion of the regular season...Has now appeared in five regular-season games, mostly on special teams...Has four tackles on the various coverage units and also one solo tackle on defense.

▶vs. San Francisco 49ers (9/9): Listed as a gameday inactive for the season opener.

▶vs. Chicago Bears (9/13) - at Houston Texans (10/14): Inactive.

►at St. Louis Rams (10/21): Returned to practice during the week and made his NFL debut on special teams against the Rams, but did not record any statistics

▶vs. Jacksonville Jaguars (10/28): Once again played on special teams, making his first career coverage tackle as a member of the kickoff team.

▶vs. Arizona Cardinals (11/4): Appeared on special teams and led the coverage units with two tackles, one each on both the kickoff and punt teams.

▶at Detroit Lions (11/18): Saw the first scrimmage action of his career in the second half, coming on in place of M.D. Jennings, who was being treated for cramps...Appeared on 15 defensive plays and finished with one solo tackle...Also posted a tackle on the kickoff coverage unit.

▶at New York Giants (11/25): Played on special teams.

## 12 Aaron Rodgers, QB, 8th Year, California

**2012 Season:** Reigning league MVP who appears to have rounded into his exceptional form at the season's midpoint...For the season, has completed 252-of-379 attempts for 2,838 yards and 28 TDs against just seven INTs...He ranks No. 1 in the NFL passer rating (105.6) and his TD total is second...Was named NFC Offensive Player of the Week for his performance in Week 4 vs. New Orleans and again for his Week 6 outing at Houston, when he threw for 338 yards and a career-high and franchise-record-tying six TD passes...Was also the NFC Offensive Player of the Month for October...Threw his 150th career TD pass in Week 7 at St. Louis, eclipsing Dan Marino's NFL record for fewest INTs (69) at the 150-mark, having thrown just 42 in his eight-year career...His 22 TD passes between Weeks 4-9 set a new record for the most over a six-game span in franchise history...Also has 39 rushing attempts for 187 yards (4.8 avg.).

▶vs. San Francisco 49ers (9/9): Opened the season by completing 30-of-44 attempts for 303 yards and two TDs with one INT...Has now posted 300-yard games in back-to-back season openers and did so against a 49ers defense that allowed just four 300-yard passing games in all of 2011... Marked the 23rd 300-yard outing of his career and the 30th consecutive home game with a TD pass, a franchise record.

▶vs. Chicago Bears (9/13): Completed 22-of-32 attempts for 219 yards and a TD to go along with one INT...Led four scoring drives (three FGs, one TD) and extended his team-record home-game TD pass streak to 31 games.

▶at Seattle Seahawks (9/24): Finished the game 26-of-39 passing for 223 yards...Overcame a difficult first half that saw the pocket regularly collapsed by the Seahawks' front seven to the tune of eight sacks...

Rebounded in the second half to complete 13-of-24 for 137 yards with no sacks as he led three scoring drives (two FG, one TD) to give the Packers a 12-7 advantage late in the fourth quarter.

▶vs. New Orleans Saints (9/30): Earned NFC Offensive Player of the Week honors after guiding the offense to its most prolific outing to this point in the young season, a 421-yard output that resulted in four TD drives and a 28-27 win...Completed 31-of-41 for 319 yards and four TD passes for a unit that produced 30 first downs, the most by the Packers since they had 31 at Detroit on Nov. 12, 1989...Threw TD passes to James Jones (2), Jordy Nelson and Greg Jennings, the last one an 11-yard bullet to Nelson on a slant to cap a 7-play, 57-yard drive to put Green Bay ahead for good... Drew a facemask penalty on S Malcolm Jenkins when the defender got his hand inside the QB's helmet on a third-quarter scramble, poking him in the eye...Forced him to miss the following play, a first-and-goal from the Saints' 2-yard line that saw backup QB Graham Harrell fumble a handoff exchange and give possession to New Orleans.

▶at Indianapolis Colts (10/7): Finished what was an up-and-down day having completed 21-of-33 attempts for 243 yards and three TDs with one INT... Was also the team's leading rusher during the game, carrying five times for 57 yards (11.4 avg.), a regular-season career-high total on the ground... Started the game fast, leading the offense to the first of its three first-half TDs on the second possession of the first quarter...Threw TD passes to both Jones and WR Randall Cobb in the second quarter, staking Green Bay to a 21-3 halftime lead...Opened the second half with an INT to CB Jerraud Powers on a throw that was tipped at the line, the beginning of a challenging two quarters for the offense...Rebounded late in the fourth quarter to hit Jones for another TD, an 8-yarder that gave Green Bay a 27-22 lead with 4:30 remaining...Following a go-ahead scoring drive by the Colts, moved the offense 47 yards in four plays, setting up a game-tying 51-yard FG try by K Mason Crosby.

▶at Houston Texans (10/14): Had one of the most remarkable passing performances of his prolific career, completing 24-of-37 attempts for 338 yards and a career-high six TDs...Even more remarkable was that the effort came on the road in a charged environment against a Houston defense that ranked No. 3 in the NFL in yardage (275.6) and No. 4 in scoring defense (14.6 ppg.) entering the game...TD pass total tied the franchise record set by Matt Flynn in the 2011 season finale vs. Detroit (1/1/12) and he became just the fourth QB in NFL history to throw for 330 yards, six TDs and no INTs in a game, joining Tom Brady, Mark Rypien and Y.A. Tittle...Started the offense fast with TDs on two of the team's first three possessions in the first quarter, getting the Packers out to a 14-0 lead in the first frame... Found Nelson for three TDs during the game, the first of which was a perfectly placed 41-yard deep ball along the right sideline to cap the team's opening drive of the game...Opened the second half with a methodical 16-play, 80-yard TD drive that spanned 6:44 and ended with a 1-yard TD throw to Nelson on a corner route in the end zone and extended the lead to 28-10...Also tossed a pair of TDs to Jones, joined WR Don Hutson (1943) as the only two players in franchise history to score two TDs in three consecutive games...Long play was a third-and-1 rollout on the second play of the fourth quarter when he courageously took a big hit from LB Brooks Reed, but was able to get the throw into the hands of a wide open TE Tom Crabtree, who ran untouched down the sideline for a 48-yard TD.

▶at St. Louis Rams (10/21): Continued the momentum from his spectacular outing the previous week, completing 30-of-37 attempts for 342 yards and three TDs with no INTs...His 81.1 completion percentage was the second highest of his career and set a single-game franchise record among QBs with 35-plus attempts, while the three TDs gave him 16 between Weeks 4-7, also a franchise record over a four-game regular-season stretch... Saw his two longest completions come on a pair of defensive-offsides free plays, beginning with a 52-yard strike to Nelson that set up a TD in the first quarter, and later on a 39-yard TD to Cobb that effectively put the game away late in the fourth...Each of the team's three TD drives spanned 80 yards, highlighted by the 12-play march that took 6:56 off the clock to open the second half...Capped the drive by finding Cobb for a 5-yard TD in the back of the end zone, the 150th scoring throw of his career...With the TD, broke Dan Marino's NFL record for the fewest number of INTs at the 150-TD mark (69-42)...Joined Marino (62) as just the second player

in league history to reach the 150-TD mark in 80 or fewer games, doing so in his 76th.

▶vs. Jacksonville Jaguars (10/28): Played his way through an admittedly choppy game that saw the offense struggle to find its rhythm...Completed 22-of-35 attempts for 186 yards and two TDs, the second of which moved him past Bart Starr for second place all-time in franchise history (153)... The TD was a 4-yard strike to WR Donald Driver, giving him 21 TD passes for the season and making him the first player in NFL history to have 20-plus TD passes in the first eight games in back-to-back seasons (24 in 2011)...Also set the franchise record for the most TD passes over a five-game span, having thrown 18 dating back to the team's Week 4 contest vs. New Orleans.

▶vs. Arizona Cardinals (11/4): Led what was the most balanced effort for the offense to this point in the season, completing 14-of-30 attempts for 218 yards and four TDs with one INT...With the four-TD outing, joined Marino, Peyton Manning and Brett Favre as the only QBs in NFL history to have 10 or more games with four-plus TD passes in a three-season span...One of his most critical plays during the game came after he'd completed a handoff to RB James Starks in the second quarter...Starks gained 5 yards on the play, but had the ball stripped by LB Paris Lenon...Rodgers alertly followed the play and dove to recover the ball at the Green Bay 32-yard line...With the maintained possession, he hit Jones seven plays later for a 28-yard TD to give Green Bay a 21-7 advantage with just under two minutes to play in the first half...Saw his final TD pass come on the last play of the third quarter when he executed a play-action fake to RB Alex Green and threw a perfect ball to Crabtree, who released on a seam route out of the backfield...Crabtree caught the ball at the Packers' 43-yard line and went the rest of the way for a 72-yard TD, the team's longest pass play through nine games...Also carried the ball eight times for 33 yards. including a season-long 25-yard scramble on the Packers' first scoring drive in the first quarter.

▶at Detroit Lions (11/18): Overcame an afternoon filled with pass-rush pressure and lack of rhythm to engineer a key game-winning TD drive that culminated with a 22-yard TD pass to Cobb with 1:55 remaining to give Green Bay the lead, 21-20...Finished the game having completed 19-of-27 attempts for 236 yards, two TDs and an INT, good for a 106.4 QB rating... The rating was was his ninth consecutive of 100-plus in indoor games (including playoffs)...First TD pass came in the second quarter when he sold a developing screen play to right side and came back to the middle of the field in the face of pressure, finding Finley wide open near the 15-yard line, where he would make the catch and go the rest of the way for the score...The game-winner to Cobb capped a six-play, 82-yard scoring drive and came on a corner route to the left side of the end zone, where he lofted a perfect pass just before being hit by DE Willie Young.

▶at New York Giants (11/25): Had one of the most challenging games of his prolific career as a starter, facing a dominant Giants' pass rush that disrupted the pocket throughout the game...Finished having completed 14-of-25 attempts for 219 yards with one TD and one INT...Hit Nelson for a 61-yard TD on the offense's fourth play from scrimmage, perfectly executing a stop-and-go double-move to tie the game's score 7-7...Had a difficult time from that point on, falling victim to five sacks and several other pressures up front that affected the unit's rhythm and execution for the remainder of the game.

#### 33 Brandon Saine, RB, 2nd Year, Ohio State

**2012 Season:** Reserve RB and special teams player who appeared in each of the first six games before suffering a significant knee injury in kickoff coverage in the second half at Houston (Oct. 14) that ended his season...Placed on injured reserve, Oct. 15.

►vs. San Francisco 49ers (9/9) - at Indianapolis Colts (10/7): Appeared in each game on special teams, but did not record any statistics.

►at Houston Texans (10/14): Appeared on special teams but suffered a knee injury covering a third-quarter kickoff and did not return.

## 63 Jeff Saturday, C, 14th Year, North Carolina

**2012 Season:** Veteran stalwart up front, signed with the Packers as an unrestricted free agent on March 13, 2012, after playing for 13 seasons

with the Indianapolis Colts...Quickly acclimated himself to his new team while progressively picking up the scheme after playing his entire career in a different offense...For his career, has played in 208 games with 199 starts

►vs. San Francisco 49ers (9/9): Made his Packers debut in the season opener, as part of a protection unit that allowed QB Aaron Rodgers time to complete 30-of-44 attempts for 303 yards and two TDs.

▶vs. Chicago Bears (9/13): Appeared on all 68 offensive plays...Helped block for a ground game that netted 112 yards on 25 running plays (4.5 avg.).

▶at Seattle Seahawks (9/24): Helped the offense bounce back from a difficult first half, centering a unit that produced three second-half scoring drives and did not allow a sack over the final two quarters...Also had a key fumble recovery inside the Green Bay 5-yard line late in the fourth quarter after RB Cedric Benson was stripped behind the line of scrimmage.

▶vs. New Orleans Saints (9/30): Led an offensive line that helped produce 421 yards of total offense and four TD drives during the game...Allowed Rodgers to complete 31-of-41 for 319 yards and four TD passes, without being sacked...Finished the game with a six-quarter sackless streak for the OL going back to the second half at Seattle...Also helped clear the way for Benson to rush for 84 yards on 18 carries, a healthy 4.7-yard average that provided great balance for the offense.

▶at Indianapolis Colts (10/7): Returned to Indianapolis to face the franchise he spent the first 13 years of his NFL career playing for...Helped the offense to a fast start that saw 179 yards and three first-half TD drives.

▶at Houston Texans (10/14): Part of a blocking unit that help clear the way for the team's most prolific offensive output to this point in the season... Helped the offense produce 427 yards, the most given up by Houston since Week 3 of 2011, including a 24-of-37, 338-yard, six-TD passing performance by Rodgers....The six TDs were a new career high for the QB and he became just the fourth player in NFL history to throw for 330 yards, six TDs and no INTs in a game.

▶at St. Louis Rams (10/21): Part of an OL that allowed Rodgers time to complete 30-of-37 attempts for 342 yards and three TDs, putting together six scoring drives (three TD, three FG) and not allowing a sack after the first quarter...Rodgers' 81.1 completion percentage was the second highest of his career and set a single-game franchise record by a QB with more than 35 attempts...Had the awareness to get off quick snaps on a pair of defensive offsides free plays during the game...The first of which resulted in a game-long 52-yard completion to Rodgers to Nelson in the first quarter, and the second became a 38-yard TD pass from Rodgers to WR Randall Cobb, effectively putting the game away in the fourth.

▶vs. Jacksonville Jaguars (10/28): Centered what was a challenging day for the offense...Still managed to allow Rodgers to post a 95.7 QB rating, completing 22-of-35 attempts for 186 yards and two TDs.

▶vs. Arizona Cardinals (11/4): Part of an offense that gained 384 total yards and produced five scoring drives (four TDs, one FG) against what was the NFL's No. 6 yardage and No. 4 scoring defense entering the game...Helped block for a rushing attack that churned out a season-high 176 yards on 39 attempts (4.5 avg.), the most by the Packers since Oct. 25, 2009 (at Cleveland)...Within that total, the offense featured four players with 25 or more rushing yards (Rodgers, Cobb, Alex Green, James Starks), a first for Green Bay since Nov. 2, 2003, at Minnesota.

▶at Detroit Lions (11/18): Started against the powerful Lions interior defensive line...Helped create time for Rodgers to complete 19-of-27 for 236 yards and two TDs, a 106.4 QB rating...Held his ground just long enough in protection against standout DT Ndamukong Suh on Rodgers' game-winning 22-yard TD pass to Cobb that gave Green Bay a 21-20 lead with 1:55 remaining in regulation.

▶at New York Giants (11/25): Started at C.

## 78 Derek Sherrod, T, 2nd Year, Mississippi State

- Opened the 2012 season on the reserve/physically unable to perform list after missing the entire offseason program and training camp while rehabilitating a broken leg suffered in Week 15 of 2011.
- Appeared in five games as a rookie in 2011, seeing time at tackle with injuries to veteran LT Chad Clifton and second-year RT Bryan Bulaga.
- · Saw his most significant action in Week 5 at Atlanta when he played

RT for most of the game with Bulaga sidelined and Clifton exiting on the second series.

 Was a first-team All-America selection by CBSSports.com and Rivals. com in 2010 and earned first-team All-SEC honors from the coaches and the media.

#### 37 Sam Shields, CB, 3rd Year, Miami

**2012 Season:** Maturing defender who has moved into a starting role at RCB in the team's base defense opposite opposite Tramon Williams... Appeared in the first six games with five starts, making 22 tackles (17 solo), an INT and seven passes defensed...Suffered a shin/ankle injury at Houston in Week 6 and did not return to the game.

▶vs. San Francisco 49ers (9/9): Appeared on defense and special teams... Finished with one solo tackle on defense, including a key third-down stop of RB Frank Gore after a 1-yard completion on a swing pass to force a punt in the fourth quarter.

▶vs. Chicago Bears (9/13): Had another solid performance after reclaiming starting duties at CB on the strength of his outing in the season opener... Opened the game at RCB and appeared on 60 defensive plays, finishing with an assisted tackle and a pass defensed...Played a key role in helping to limit Chicago to just 74 net passing yards and spent much of the game matched against Bears rookie WR Alshon Jeffery, whom he helped hold to just one catch for 7 yards.

▶at Seattle Seahawks (9/24): Started at RCB and appeared on all but one defensive play (55), finishing with four solo tackles and two passes defensed...One pass defensed came on the game's final drive when he broke up a deep throw along the left sideline from QB Russell Wilson intended for WR Golden Tate.

▶vs. New Orleans Saints (9/30): Had an up-and-down day in coverage against the Saints' spread attack, finishing with five tackles (four solo) and a pass defensed...Also was credited with a tackle on special teams.

▶at Indianapolis Colts (10/7): Started at RCB and finished with a career-high seven tackles (five solo) and two passes defensed...One of his passes defensed came when he dislodged a throw from QB Andrew Luck to WR Donnie Avery on a third-and-long in the second quarter to force a FG attempt that was ultimately missed...Also made a third-down stop by closing fast on a shallow crossing route by Avery in the first quarter, stopping the WR after a 4-yard gain to force a punt.

▶at Houston Texans (10/14): Again started at RCB and had a solid day in coverage, finishing with four tackles (three solo) and his first INT of the season...INT came on Houston's first drive of the fourth quarter when he read a comeback route by WR Keshawn Martin and dove to intercept a low throw from QB Matt Schaub...Play marked the seventh INT of his career... Was injured on Houston's next play from scrimmage when in pursuit of a run play, he was inadvertently kicked in the lower leg by a teammate and did not return

▶at St. Louis Rams (10/21) - at New York Giants (11/25): Inactive (shin/ankle).

#### 71 Josh Sitton, G. 5th Year, Central Florida

**2012 Season:** Solid interior blocker who has started 57 of a possible 59 games at RG over the last three-plus seasons, including every contest in 2012.

▶vs. San Francisco 49ers (9/9): Started at RG and helped control an active 49ers front in pass protection, allowing QB Aaron Rodgers time to complete 30-of-44 attempts for 303 yards and two TDs.

▶vs. Chicago Bears (9/13): Played all 68 offensive snaps...Also had six plays on special teams in placement protection including the fake FG attempt late in the second quarter that resulted in a 27-yard TD pass from P Tim Masthay to TE Tom Crabtree...Teamed with G T.J. Lang to combination-block DT Henry Melton at the snap and finished the play by pinning the defender to the inside, also walling off the wide lane used by Crabtree to race into the end zone for the score.

▶at Seattle Seahawks (9/24): Part of a protection unit that recovered from a challenging first half to produce three scoring drives in the second half (two FG, one TD) that staked Green Bay to a 12-7 lead in the fourth quarter...Line allowed Rodgers to complete 13-of-24 for 137 yards without being sacked in the second half.

▶vs. New Orleans Saints (9/30): Helped the offense have its best performance in the season's first quarter...Blocked for a unit that generated a 421 yards and four TD drives, allowing Rodgers to complete 31-of-41 for 319 yards without being sacked...The 30 first downs produced by the offense were the most by the Packers since they posted 31 at Detroit on Nov. 12, 1989. ▶at Indianapolis Colts (10/7): Helped extend the unit's streak to eight quarters without allowing a sack with a clean first half that included 179 total yards of offense and three TD drives...Made a good block when he released on a first-quarter screen pass to RB Cedric Benson, shoving LB Moise Fokou in the open field on what was an 18-yard gain.

▶at Houston Texans (10/14): Helped protect for what was an especially productive day on offense as the team accumulated 427 total yards and produced 42 points against what was the NFL's No. 3-ranked defense entering the game...Was matched regularly against standout Texans DE J.J. Watt, who he fared very well against and was not responsible for either of the defender's two sacks during the game...Part of an OL that allowed Rodgers time to complete 24-of-37 attempts for 338 yards and a career-high six TDs while only being sacked twice during the game...The QB became just the fourth player in NFL history to eclipse the 330-yard mark with six TDs and no INTs.

▶at St. Louis Rams (10/21): Contributed to another productive outing for the offense as the unit racked up 402 total yards and six scoring drives (three TD, three FG)...Helped create time for Rodgers to complete 30-of-37 attempts for 342 yards and three TDs, an 81.1 completion percentage that was the second highest of his career in the regular season.

▶vs. Jacksonville Jaguars (10/28): Part of a challenging day for the offense that saw them put together just three scoring drives (two TDs, one FG)... Did allow Rodgers time to complete 22-of-35 for 186 yards and two TDs, the second of which moved him into second place in tam history for career TD passes (153).

▶vs. Arizona Cardinals (11/4): Helped contribute to a balanced, productive day on offense, one that saw the team rack up 384 yards of offense, including 176 on the ground, the most by the Packers in more than three years (at Cleveland, Oct. 25, 2009)...Also part of a protection unit that allowed Rodgers to be sacked just once while completing 14-of-30 attempts for 218 yards and four TDs.

▶at Detroit Lions (11/18): Part of an offense that conquered a charged road environment and deep Detroit defensive line en route to a 24-20 win... Helped allow time for Rodgers to complete 19-of-27 attempts for 236 yards and two TDs with one INT, for a 106.4 QB rating...The rating was Rodgers' ninth consecutive of 100-plus at an indoor game (including playoffs), and Sitton is the only OL to have started each of those games, opening all nine at RG.

▶at New York Giants (11/25): Started at RG.

## 51 D.J. Smith, LB, 2nd Year, Appalachian State

**2012 Season:** Young defender who assumed starting duty at the 'Mack' LB position in 2012 following a season-ending injury suffered by Desmond Bishop (hamstring) in the team's exhibition opener at San Diego (Aug. 9)... Had opened each of the first six games and posted career highs with 42 tackles (35 solo), two sacks and four passes defensed before suffering a significant knee injury at Houston (Oct. 14) and was placed on injured reserve, Oct. 17.

▶vs. San Francisco 49ers (9/9): Started at LB and finished tied for second on the defense with nine tackles (all solo, a career high in that respect).

▶vs. Chicago Bears (9/13): Led the way with 10 tackles (six solo) and notched his first career sack on the first play from scrimmage...On the sack, blitzed through the left side of the offensive line and fought past RB Matt Forté to drop QB Jay Cutler for a 13-yard loss.

►at Seattle Seahawks (9/24): Started and appeared on 54 defensive plays, recording six tackles (five solo).

►vs. New Orleans Saints (9/30): Finished with six tackles (four solo) and a career-high three passes defensed...On several plays, drew the difficult coverage assignment of RB Darren Sproles, who he helped limit to five catches for 44 yards and a long reception of 20.

▶at Indianapolis Colts (10/7): Posted eight tackles (all solo), a sack and a pass defensed...Sack came in the second quarter when he blitzed from

the right edge of the defense and chased down QB Andrew Luck for no gain, his second sack of the season...Pass defensed came when he batted down a Luck pass at the line of scrimmage in the third quarter to force a FG attempt.

▶at Houston Texans (10/14): Started the game and appeared on 28 plays making three solo tackles...Suffered a knee injury in the second quarter when LT Duane Brown blocked him from the side toward the end of a play and his leg buckled beneath him...Did not return to the game and was announced as lost for the season the following day.

#### 97 Vic So'oto, LB, 2nd Year, Brigham Young

**2012 Season:** Re-signed by Green Bay, Nov. 12, after spending the early portion of the season with the Oakland Raiders...Joined the club after rookie LB Nick Perry was placed on injured reserve (wrist), Nov. 7, and LB Clay Matthews suffered a hamstring injury vs. Arizona (Nov. 4)...Initially entered the NFL as a non-drafted free agent with the Packers, July 28, 2011, and made the opening-day roster on the strength of a strong end to the preseason a year ago...Played in seven games during the 2011 regular season, finishing with seven tackles (five solo) and a sack on defense, while also adding three tackles on special teams.

►at Detroit Lions (11/18): Was active on gameday after joining the team earlier in the week and participating in practice... Appeared on two defensive plays, but did not record any statistics.

▶at New York Giants (11/25): Inactive.

#### 44 James Starks, RB, 3rd Year, Buffalo

**2012 Season:** Third-year ball-carrier who suffered a turf toe injury in the preseason opener at San Diego (Aug. 9) and did not practice for the remainder of the summer...Returned to the gameday lineup in Week 6 at Houston following a foot injury to RB Cedric Benson that was suffered the week before...For the season, has carried 56 times for 189 yards (3.4 avg) and has two catches for 15 yards (7.5 avg.).

- ▶vs. San Francisco 49ers (9/9): Inactive (toe).
- ►vs. Chicago Bears (9/13): Returned to practice on a limited basis late in the week, but remained inactive on gameday.
- ▶at Seattle Seahawks (9/24) at Indianapolis Colts (10/7): Inactive.
- ▶at Houston Texans (10/14): Re-entered the picture at RB after Benson suffered a significant injury at Indianapolis in Week 5...Was active on gameday for the first time in 2012 and made his season debut in the second half, carrying five times for 11 yards (2.2 avg.) as the Packers attempted to run out the remaining clock in a lopsided 42-24 victory.
- ▶at St. Louis Rams (10/21): Dressed for the game, but did not play.
- ▶vs. Jacksonville Jaguars (10/28): Saw a handful of plays in the second half of the game, carrying one time for 8 yards and making one catch for 9 yards. ▶vs. Arizona Cardinals (11/4): Started the game and saw his most extended action to this point in the season, leading the team's productive rushing attack with 17 carries for 61 yards (3.6 avg.)...Marked the most carries he'd received in a regular-season game since his NFL debut on Dec. 5, 2010...Contributed to a team total of 176 yards on 39 attempts (4.5 avg.), the most rushing yards by the Packers since Oct. 25, 2009, at Cleveland... Also one of four Green Bay rushers to eclipse the 25-yard mark during the game (also Randall Cobb, Alex Green, Aaron Rodgers), the first time the
- ▶at Detroit Lions (11/18): Assumed lead RB duties coming off of his impressive showing vs. Arizona in Week 9 and the team's Week 10 bye...Carried a regular-season career-high 25 times for 74 yards (3.0 avg.), often driving forward and earning tough yards against a stingy Detroit run defense... Started the offense's game-winning two-minute drive late in the fourth quarter with a game-long 11-yard burst through the middle of the line, kick-starting a drive that culminated with a TD five plays later.

Packers accomplished the feat since Nov. 2, 2003, at Minnesota.

►at New York Giants (11/25): Carried eight times for a team-high 35 yards (4.4 avg.).

#### 82 Ryan Taylor, TE, 2nd Year, North Carolina

**2012 Season:** A core special teams player and developing contributor on offense, has appeared in every game, predominantly on special teams, where he has four coverage tackles...Has also contributed as a blocker on

offense, but has yet to register any receiving statistics.

- ▶vs. San Francisco 49ers (9/9): Appeared on both offense and special teams, but did not record any statistics.
- ▶vs. Chicago Bears (9/13): Again played on both offense and special teams, but did not record any statistics.
- ▶at Seattle Seahawks (9/24): Saw 19 snaps on offense, many of which came in the second half as part of multiple-TE formations, including lining up in the backfield alongside TE D.J. Williams in a lead-blocking FB role...Also added first two tackles of the season on special teams.
- ▶vs. New Orleans Saints (9/30): Played extensively on offense with Williams inactive...Also factored on special teams, where he was credited with a tackle after bringing down RB Darren Sproles following a 4-yard punt return in the first quarter.
- ▶at Indianapolis Colts (10/7): Appeared on both offense and special teams... Had a hand in the team's longest offensive play, a 41-yard run by RB Alex Green in the fourth quarter...Lined up in the backfield as part of an inverted wishbone formation and served as a lead blocker through the line of scrimmage...Threw a good block on LB Jerrell Freeman, allowing Green entry to the second level where he made a pair of defenders miss...Green sprinted all the way to the Indianapolis 8-yard line, where QB Aaron Rodgers would find WR James Jones for a TD on the following play.
- ►at Houston Texans (10/14): Saw 13 plays on offense and also played on special teams but did not record any statistics.
- ▶at St. Louis Rams (10/21): Played on both offense and special teams but did not record any statistics...Was a part of the kickoff team that executed a surprise onside kick in the first quarter, helping to clear out Rams players near the bottom of a pile, allowing LB Jamari Lattimore to secure the ball.
- ▶vs. Jacksonville Jaguars (10/28): Appeared on both offense and special teams...Part of the punt rush that blocked a second-quarter attempt by P Bryan Anger and allowed LB Dezman Moses to recover the ball in the end zone for a TD...Marked the first blocked punt by the Packers since Sept. 29, 2003, and the first returned for a TD since Dec. 2, 1990.
- ▶vs. Arizona Cardinals (11/4): Had a memorable outing on special teams... First, had a hand in the tackle on the game's opening kickoff, helping to corral RB Williams Powell at the Arizona 16-yard line...After the Cardinals ensuing three-and-out, made a devastating block on S Rashad Johnson, taking the defender off his feet to help spring WR Randall Cobb's 28-yard return
- ▶at Detroit Lions (11/18): Played on both offense and special teams, but did not record any statistics.
- ▶at New York Giants (11/25): Appeared on special teams and also saw three plays on offense.

#### 64 Greg Van Roten, G, Rookie, Pennsylvania

**2012 Season:** Signed by Green Bay on July 25 after going undrafted in the spring and unsigned following a tryout with the San Diego Chargers... Played his way onto the practice squad with a solid training camp and preseason and was signed to the active roster on Oct. 13 after RB Cedric Benson was placed on injured reserve with a foot injury.

- ▶at Houston Texans (10/14): Was signed from the practice squad to the active roster on Saturday, Oct. 13, but was listed as a gameday inactive.
- ▶at St. Louis Rams (10/21): Inactive.
- ►vs. Jacksonville Jaguars (10/28): Dressed for the first time in his career, but did not see any action during the game.
- ►vs. Arizona Cardinals (11/4): Was again active on gameday, but did not play. ►at Detroit Lions (11/18): Made his NFL debut on special teams as a member of the kickoff return unit.
- ►at New York Giants (11/25): Played on special teams, but did not record any statistics.

#### 93 Erik Walden, LB, 5th Year, Middle Tennessee State

**2012 Season:** Veteran OLB who is enjoying the finest season of his career in 2012...Entered the season in a rotation with first-round draft pick Nick Perry at the LOLB post opposite LB Clay Matthews, but has since become a full-time starter after Perry suffered an injury in Week 6 and was ultimately placed on injured reserve (wrist)...Has appeared in 10 games with six starts and registered 46 tackles (31 solo), a career-high-tying

three sacks, an INT and four passes defensed.

- ▶vs. Chicago Bears (9/13): Made his season debut in Week 2 after serving a one-game suspension the week of the season opener...Was featured prominently in a rotation with Nick Perry at the LOLB position, seeing action on 36 plays and finishing with five tackles (three solo) and a half-sack.
- ▶at Seattle Seahawks (9/24): Appeared on 30 defensive plays, both in a rotation with Perry and also part of various subpackages that featured multiple LBs...Finished with seven tackles (four solo)...Pressured QB Russell Wilson into an errant throw that appeared to be intercepted by S Jerron McMillian in the fourth quarter, but finished the play by tackling Wilson and was called for a controversial roughing-the-passer penalty that instead gave the Seahawks a first down.
- ▶vs. New Orleans Saints (9/30): Rotated with Perry throughout the game, finishing with two solo tackles.
- ▶at Indianapolis Colts (10/7): Received his first start of the season at LOLB and split snaps with Perry, finishing with three tackles (two solo) and a career-high three passes defensed...All three of his pass break-ups came on third-down plays...First pass defensed came on a third-down play on the Colts' opening drive of the game to force a punt...Later delivered a crushing hit on WR Nathan Palmer as the ball arrived on a third-and-goal play from the Green Bay 6-yard line to force a FG in the second quarter... Last one came in the fourth quarter when he dropped into a zone in the middle of the field and deflected a pass intended for TE Coby Fleener near the end zone, forcing another FG attempt.
- ▶at Houston Texans (10/14): Came on in relief of an injured Perry (knee) early on and finished the game having appeared on 57 plays, making two assisted tackles...Sniffed out a third-down screen to RB Arian Foster, covering the back until QB Matt Schaub threw the ball away to bring up a punt. ▶at St. Louis Rams (10/21): Started at LOLB with Perry sidelined due to a knee injury suffered at Houston and appeared on 59 of 60 defensive plays... Was the defense's game ball recipient after leading the unit with 12 tackles (eight solo) and a half-sack...Tackle total was the second highest of his career (16 in Week 17 of 2010)...Made a tackle for loss early in the second quarter when he dropped WR Chris Givens for a 2-yard loss in the open field on a shallow crossing pattern...Half-sack came on the Rams' second possession when he fought off RT Barry Richardson and dropped QB Sam Bradford at the line of scrimmage.
- ▶vs. Jacksonville Jaguars (10/28): Again started in place of the injured Perry and appeared on all 77 defensive plays, finishing with a solo tackle and a OR bit
- ▶vs. Arizona Cardinals (11/4): Tallied four tackles (two solo), four QB hits and his first career INT during the game...INT came on Arizona's first drive of the second half when CB Casey Hayward converged on a QB John Skelton pass intended for TE Rob Housler, deflecting the ball high into the air... Walden camped under it and collected it for the INT, returning it two yards to the Cardinals' 17-yard line...The offense would convert the extra possession into a 33-yard FG four plays later.
- ▶at Detroit Lions (11/18): Carried an added pass rush burden with Matthews sidelined due to a hamstring injury suffered vs. Arizona in Week 9...Started at LOLB and appeared on 68 defensive plays, finishing with nine tackles (eight solo) and two sacks...Marked his first multi-sack outing since the regular-season finale in 2010 when he posted three vs. Chicago...First sack came early in the second quarter when he fought off RT Gosder Cherilus and dropped QB Matthew Stafford as he stepped up in the pocket near the line of scrimmage...Second sack came on a very similar play in the fourth quarter when he again peeled off of his rush and nabbed Stafford at the line on third down to force a punt.
- ►at New York Giants (11/25): Started at LOLB and participated in 34 plays, finishing with one solo tackle and a QB hit.

## 34 Johnny White, RB, 2nd Year, North Carolina

**2012 Season:** Second-year runner and special teams player who was claimed off of waivers from the Buffalo Bills on Oct. 15 following a season-ending injury to RB Brandon Saine (knee)...Initially a fifth-round draft choice of the Bills who appeared in 12 games for the club in 2011 and three more earlier this season...Since joining the Packers, has appeared in four games, playing on special teams.

- ►at St. Louis Rams (10/21): Joined the team in the week leading up to the game, but was inactive on gameday.
- ▶vs. Jacksonville Jaguars (10/28): Was part of the gameday lineup and made his Packers debut on special teams, but did not record any statistics.
- ▶vs. Arizona Cardinals (11/4): Once again was active for the game, appearing on special teams.
- ►at Detroit Lions (11/18): Played on special teams, but did not record any statistics.
- ►at New York Giants (11/25): Saw time on special teams early in the game, but suffered a concussion in the first half and did not return.

#### 84 D.J. Williams, TE, 2nd Year, Arkansas

- **2012 Season:** Showed significant strides throughout the 2012 offseason program and early in training camp where he displayed the skills that made him a dangerous receiving threat in college...Battled back and foot injuries during training camp, but started the first two preseason contests and finished with five catches for 40 yards (8.0 avg.)...Suffered a hamstring injury in practice prior to the Week 6 game at Houston and was inactive... Has appeared in nine games during the regular season with two starts and has made four catches for 37 yards (9.3 avg.).
- ▶vs. San Francisco 49ers (9/9): Appeared on both offense and special teams, but did not record any statistics.
- ▶vs. Chicago Bears (9/13): Participated on both offense and special teams and made his first reception of the season, a 6-yard catch in the second half.
- ▶at Seattle Seahawks (9/24): Finished with one catch for 11 yards, a play that moved Green Bay off of its own 1-yard line on a drive in the first quarter... Appeared on 37 plays during the game, seeing time in various multiple-TE sets and also lining up in the backfield and serving as a lead blocker on various running plays...Also recorded a tackle on special teams.
- ▶vs. New Orleans Saints (9/30): Inactive.
- ▶at Indianapolis Colts (10/7): Returned to action and received his first career start as part of a three-TE formation...Appeared on 22 offensive plays and finished with two catches for 20 yards (10.0 avg.), the first multi-catch outing of his career.
- ►at Houston Texans (10/14): Sustained a hamstring injury in practice the week leading up to the game and was listed as a gameday inactive.
- ▶at St. Louis Rams (10/21): Played on both offense and special teams, but did not record any statistics.
- ▶vs. Jacksonville Jaguars (10/28): Was again featured in the starting lineup as a second TE...Appeared on 25 offensive plays, where he contributed as a blocker but did not record any receiving statistics.
- ▶vs. Arizona Cardinals (11/4): Appeared on offense, both in his traditional TE spot and also out of the backfield as a blocker in a FB role...Suffered a hamstring injury in the second half and did not return.
- ightharpoonup at Detroit Lions (11/18): Played on offense and special teams, but did not record any statistics.
- ▶at New York Giants (11/25): Appeared on offense and special teams...Made the first kickoff return of his career when he caught an intentionally high kick by K Lawrence Tynes just before halftime and advanced it 12 yards.

#### 38 Tramon Williams, CB, 6th Year, Louisiana Tech

- 2012 Season: Former non-drafted free agent and practice-squad player who has developed into one of the top players at his position in the league...Appears to have regained the form that made him one of the most formidable cover men in the game in 2010 after suffering a shoulder injury in the 2011 season opener that nagged him throughout the season...Has started each of the team's 11 games in 2012 and has posted 45 tackles (39 solo), two INTs and ranks No. 2 on the team with 16 passes defensed. ▶vs. San Francisco 49ers (9/9): Started at LCB and finished with four tackles (all solo).
- ▶vs. Chicago Bears (9/13): Delivered an excellent performance against the rival Bears, finishing with four tackles (all solo), two INTs and two passes defensed...Found himself matched against standout WR Brandon Marshall for much of the game and was part of an effort that helped limit him to just two catches for 24 yards (12.0 avg.)...Game marked the second regular-season multi-INT game of his career (also Week 11 of 2011 vs.

Tampa Bay)...First INT came late in the first half when he undercut a crossing route intended for WR Earl Bennett, diving to collect QB Jay Cutler's throw and secure the ball...Turnover resulted in a 35-yard Mason Crosby FG before halftime that extended the Green Bay lead to 13-0...Second INT came in the fourth quarter when he leapt to tip a deep Cutler pass intended for Marshall...Tipped the ball to himself before scampering 38 yards down the sideline on the return...The offense wasted little time taking advantage, as QB Aaron Rodgers hit WR Donald Driver for a 26-yard TD on the ensuing play to put the game out of reach at 23-3.

- ▶at Seattle Seahawks (9/24): Appeared on all 56 defensive plays and finished with two tackles (one solo), a key part of a pass defense that allowed just 111 net passing yards and held Seattle WRs to a mere six catches during the game.
- ▶vs. New Orleans Saints (9/30): Had a busy day against the Saints' spread attack that attempted 54 passes during the game...Finished with nine tackles (seven solo) and tied for the team lead with three passes defensed. ▶at Indianapolis Colts (10/7): Started and appeared on all 96 defensive plays, posting six tackles (all solo, one for loss) and was credited with a career-high five passes defensed by the coaching staff...Passes defensed were the most by a Packer since Charles Woodson was credited with six at Minnesota on Oct. 23, 2011...Broke up a third-and-1 pass from QB Andrew Luck to WR T.Y. Hilton just before halftime to force a punt...Had what appeared to be his third INT of the season in the third quarter when he dove to snare a pass from Luck intended for Hilton, but replay reviews showed the ball hitting the turf and the play was ruled incomplete...Also had another near-INT go through his hands in the back of the end zone in the fourth quarter...Tackle for loss came when he ran RB Donald Brown out of bounds for a 2-yard loss in the fourth quarter.
- ▶at Houston Texans (10/14): Started against his initial NFL team and finished with six tackles (all solo) and three passes defensed...Helped contain standout WR Andre Johnson, who finished the game with just 75 receiving yards on eight catches (9.4 avg.).
- ▶at St. Louis Rams (10/21): Appeared on all 60 defensive plays and finished with four tackles (three solo), helping to hold the Rams passing game in check for the balance of the afternoon.
- ▶vs. Jacksonville Jaguars (10/28): Finished with five tackles (four solo) and two passes defensed...Helped the pass defense settle in during the second half when they allowed just 92 net passing yards on 13-of-24 attempts.
- ▶vs. Arizona Cardinals (11/4): Drew the challenge of often matching Cardinals' standout WR Larry Fitzgerald, whom the defense limited to six catches for 74 yards (15.3 avg.)...Finished with two solo tackles.
- ▶at Detroit Lions (11/18): Drew a difficult assignment for the second consecutive game, this time facing Pro Bowl WR Calvin Johnson for much of the afternoon...Johnson finished with 143 yards on five catches, but 53 of them came on a bomb opposite Williams' side of the field, 25 on a TD play he was not responsible for and another 30 on a desperation lateral play at the end of regulation...Finished with one solo tackle during the game as part of a pass defense that held QB Matthew Stafford to a season-low 17 completions and 54.0 rating through his first 10 games.
- ►at New York Giants (11/25): Finished with two tackles (one solo) and a pass defensed.

#### 98 C.J. Wilson, DE, 3rd Year, East Carolina

- **2012 Season:** Third-year man who has played in 40 of 42 possible games in his two-plus professional seasons...Serves as the starter at RDE in the team's base 3-4 defense, where he continues to anchor steadily against opposing rushing attacks...Suffered a groin injury in the season opener and missed the Week 2 contest vs. Chicago...Has started seven of the 10 games in which he's played and tallied 32 tackles (14 solo), a career-high 2½ sacks and a pass defensed.
- ▶vs. San Francisco 49ers (9/9): Started at RDE and posted four tackles (three solo) before departing with a groin injury during the game.
- ▶vs. Chicago Bears (9/13): Was limited during the practice week and missed his first game since the 2010 season opener his rookie year, a streak of 37 straight games.
- ▶at Seattle Seahawks (9/24): Posted four tackles (two solo) on 15 defensive snaps.

- ▶vs. New Orleans Saints (9/30): Started at RDE and finished with three tackles (one solo) and his second career sack...Sack came in the fourth quarter when he fought his way past G Ben Grubbs and dropped QB Drew Brees for a 7-yard loss, his first sack since Week 9 of 2010.
- ▶at Indianapolis Colts (10/7): Started at RDE and saw extended action on defense after fellow DL B.J. Raji was lost to an ankle injury in the second quarter...Finished with a season-high five tackles (two solo).
- ▶at Houston Texans (10/14): Continued to play an important role in the absence of Raji, who remained sidelined and was inactive due to the ankle injury suffered the week before...Started and appeared on 34 plays, helping to key a run defense that held Pro Bowl RB Arian Foster to a career-low 1.7-yard rushing average (min. 15 att.) on 17 carries for 29 yards...Also made his career-high second sack of the season on the game's opening play when he bull-rushed RG Antoine Caldwell and dropped QB Matt Schaub for a 2-yard loss.
- ►at St. Louis Rams (10/21): Finished with three tackles (one solo) and was credited with a half-sack for teaming with LB Erik Walden on a zero-yard stop of QB Sam Bradford in the first quarter.
- ▶vs. Jacksonville Jaguars (10/28): Finished with four tackles (one solo).
- ▶vs. Arizona Cardinals (11/4): Played on 19 defensive plays, posting three tackles (two solo).
- ▶at Detroit Lions (11/18): Appeared on just 13 plays with the defense employing its sub-packages for most of the game agains the Lions' spread attack...Finished with one assisted tackle.
- ►at New York Giants (11/25): Started with the team opening in its base 3-4 alignment and appeared on 14 plays, tallying two assisted tackles... Suffered a knee injury early in the game that he attempted to play through, but ultimately came out of the game and did not return.

#### 21 Charles Woodson, DB, 15th Year, Michigan

- **2012 Season:** Veteran team leader and playmaker who was enjoying a transition to playing safety in the team's base defense, while resuming his slot CB role in the various sub-packages...Suffered a broken collarbone at St. Louis in Week 7 that will sideline him for an extended period of time, with a hopeful return late in the season...Had started each of the first seven games at SS and ranked third on the team with 44 tackles (36 solo), 1½ sacks, an INT, a forced fumble and five passes defensed at the time of his injury
- ▶vs. San Francisco 49ers (9/9): Appeared in his 200th career contest, starting at SS and finishing with three tackles (all solo), 1½ sacks and a forced fumble...Sack total was the second-highest single-game output of his career behind the two sacks he posted vs. Seattle as a member of the Oakland Raiders on Sept. 30, 2001...Forced fumble came when he punched the ball loose from WR Mario Manningham on a tackle near the sideline in the first quarter, but the ball bounced out of bounds.
- ▶vs. Chicago Bears (9/13): Maintained his productivity with a strong performance against the rival Bears...Posted five tackles (four solo) and his first INT of the season, the 55th of his career, moving him into a tie with Aeneas Williams for 19th all time...INT came on a third-down play in the third quarter when he stepped in front of a QB Jay Cutler throw intended for WR Earl Bennett.
- ▶at Seattle Seahawks (9/24): Part of a pass defense that limited Seattle to just 111 net passing yards, including a mere 42 in the second half... Finished with five tackles (two solo) and two passes defensed.
- ▶vs. New Orleans Saints (9/30): Placed second on the defense with 12 tackles (11 solo) and a pass defensed.
- ▶at Indianapolis Colts (10/7): Appeared on all 96 defensive plays, finishing with 10 tackles (eight solo) and a pass defensed...Broke up a QB Andrew Luck pass intended for WR Reggie Wayne in the fourth quarter...Also came up in run support to make a no-gain stop of RB Vick Ballard in the third quarter.
- ▶at Houston Texans (10/14): Again saw action on all 62 defensive plays, finishing with three tackles (all solo) in an impressive all-around performance by a Packers defense that held the Texans more than 50 yards below their season average of 371.8 yards entering the game...Made significant contributions in run support, helping to hold RB Arian Foster to just 29 yards on 17 carries, a 1.7-yard average that was a career-low (min. 15 att.)...Also

held up on the back end where the defense forced three interceptions and a combined rating of 45.4 between the Texans' two QBs.

- ▶at St. Louis Rams (10/21): Finished with six tackles (five solo) and played every defensive snap before suffering a broken collarbone in the fourth quarter when he tackled WR Brandon Gibson after a 5-yard gain...Stayed in for the last play of that series, but did not return for the Rams' final drive of the game...Injury was similar to the one he suffered in the first half of Super Bowl XLV and will likely sideline him for the third quarter of the regular season.
- ▶vs. Jacksonville Jaguars (10/28): Missed the game due to the collarbone injury suffered the previous week, the first game he's missed due to injury (has missed two regular-season finales for rest) since Nov. 29, 2007.
- ▶vs. Arizona Cardinals (11/4) at New York Giants (11/25): Inactive.

## 99 Jerel Worthy, DE, Rookie, MIchigan State

- **2012 Season:** Explosive, powerful big man whom the Packers traded up to select in the second round of the 2012 NFL Draft...Has made strides throughout the season and has seen extended playing time as the season's progressed...Suffered a concussion blocking on a kickoff return in Week 8 vs. Jacksonville and was inactive for the following week's contest vs. Arizona (Nov. 4)...For the season, has appeared in 10 games with two starts and made 17 tackles (nine solo) and two sacks.
- ▶vs. San Francisco 49ers (9/9): Made his NFL debut in the season opener, appearing on both defense and on special teams, but did not record any statistics
- ▶vs. Chicago Bears (9/13): Made his first career start at RDE in place of the injured C.J. Wilson (groin), and appeared on 37 defensive plays, making five tackles (three solo) and collecting his first career sack...Sack came on Chicago's final drive of the game when he threw QB Jay Cutler for a 4-yard loss...Also participated on special teams where he had a hand in one of the game's most memorable plays as part of the placement protection unit.... Lined up to the left side of the formation on what was a fake FG attempt late in the second quarter...At the snap, threw a block on S Craig Steltz while P Tim Masthay shoveled a pass to TE Tom Crabtree, who took it 27 yards for a TD to give Green Bay a 10-0 lead.
- ►at Seattle Seahawks (9/24): Played on 29 defensive plays and recorded an assisted tackle.
- ▶vs. New Orleans Saints (9/30): Rotated on defense and registered two solo tackles.
- ▶at Indianapolis Colts (10/7): Played extensively on defense following the departure of fellow DL B.J. Raji, who exited in the second quarter with an ankle injury and did not return...Appeared on 54 plays and finished with one solo tackle and two pressures.
- ▶at Houston Texans (10/14): Got the start at LDE in the absence of Raji, who remained sidelined and was listed as an inactive due to the ankle injury suffered the week before...Led the defensive line by appearing on 55 plays and had arguably his best performance to this point in the season...Finished with five tackles (three solo), two QB hits and a sack...The sack came on a third down on the Texans' second drive of the first quarter...Used an inside rush to beat G Antoine Caldwell into the pocket and dropped QB Matt Schaub for a 10-yard loss...Also showed up against the run where he was part of a unit that held RB Arian Foster to a career-low 1.7-yard average (min. 15 att.) during the game.
- ▶at St. Louis Rams (10/21): Led the defensive line by playing 48 snaps and finished with an assisted tackle.
- ▶vs. Jacksonville Jaguars (10/28): Appeared on 26 defensive plays before suffering a concussion on a kickoff return in the second half that caused him to miss the remainder of the game.
- ▶vs. Arizona Cardinals (11/4): Missed the practice week due to the concussion and was inactive for the first time as a pro.
- ►at Detroit Lions (11/18): Returned to action during the practice week and was active on gameday...Participated on 17 defensive plays and finished with a pressure.
- ▶at New York Giants (11/25): Saw action in the base defense after C.J. Wilson departed with a knee injury in the first half...Ultimately saw time on 20 plays and finished with one assisted tackle.

#### 58 Frank Zombo, LB, 3rd Year, Central Michigan

- **2012 Season:** Opened the 2012 season on the reserve/physically unable to perform list after missing the entire offseason program and training camp with a hamstring injury suffered in the spring...Began practicing with the team in Week 7 and was activated and added to the 53-man roster on Nov. 3 prior to the team's Week 9 contest vs. Arizona...Made his season debut at Detroit in Week 11.
- ►vs. Arizona Cardinals (11/4): Completed his third week of full participation in practice and was activated and thus added to the 53-man roster the day before the game...Was a healthy scratch for the game.
- ►at Detroit Lions (11/18): Made his 2012 debut, playing an important role as part of a rotation at ROLB in place of an inactive Clay Matthews (hamstring)...Rotated with rookie LB Dezman Moses, appearing on 18 defensive plays, where he was credited with two QB hits...Also appeared briefly on special teams.
- ▶at New York Giants (11/25): Saw his most extended action of 2012, rotating and playing the balance of the second half at LOLB after spelling LB Erik Walden...Played on 31 defensive snaps and finished with four tackles (two solo).