

PACKERS WEEKLY MEDIA INFORMATION PACKET

CHICAGO BEARS VS GREEN BAY PACKERS MONDAY, NOVEMBER 4, 2013 @ 7:40 PM CST · LAMBEAU FIELD



Packers Public Relations • Lambeau Field Atrium • 1265 Lombardi Avenue • Green Bay, WI 54304 • 920/569-7500 • 920/569-7201 fax Jason Wahlers, Aaron Popkey, Sarah Quick, Tom Fanning, Jonathan Butnick

VOL. XV; NO. 15

GREEN BAY, OCT. 29, 2013

WEEK 9

CHICAGO (4-3) AT GREEN BAY (5-2) Monday, Nov. 4 ● Lambeau Field ● 7:40 p.m. CST

GREEN BAY TO HOST BEARS IN MONDAY NIGHT MATCHUP

The Packers will host the Bears in Week 9, the first meeting between the teams on *Monday Night Football* in Green Bay since 1997 and the third ever (also 1986) at Lambeau Field.

- The Packers extended their winning streak to four games with a 44-31 victory at Minnesota on Sunday night, the most points ever scored by Green Bay at the Metrodome.
- ► Green Bay has now had a winning streak of four or more games each of the past five seasons (2009-13), the only NFL team to do so over that span.
- ► Monday night will mark game No. 187 in the NFL's oldest rivalry. The Bears hold a 92-88-6 edge in the series (includes two playoff games, 1-1).
- It will be a matchup between two of the top three scoring teams in the NFL, with Chicago checking in at No. 2 (30.4) and Green Bay at No. 3 (30.3).
- ► The Packers have won six straight and eight of the last nine meetings against the Bears (including playoffs). Green Bay has swept the season series in three of the last four seasons (2009, 2011-12).
- Green Bay's current six-game winning streak against Chicago is its longest since a seven-game streak from 2000-03.
- Seven of the last 10 meetings between the Packers and Bears (including postseason) have been decided by eight points or less.
- This marks the eighth consecutive season (2006-13) that the divisional rivals have squared off in a prime-time contest (see page 2 for more).
- ▶ This is the 21st consecutive season (1993-2013) that Green Bay is appearing on *Monday Night Football*, the second-longest streak in the league behind only Denver's 22-year span (1992-2013). It is the Packers' lone *MNF* appearance this season.
- ► This Monday's night's game is the second in a stretch of three primetime games for the Packers in the four weeks, with the Week 11 contest at the N.Y. Giants on Sunday night subject to flexible scheduling.
- ► The game against Chicago is the second of back-to-back NFC North contests for Green Bay. The Packers are in the midst of a six-game stretch that sees them play four divisional games.
- ► Green Bay enters Monday night's game having won 14 of its last 15 regular-season games against NFC North foes. The Packers' .933 winning percentage in the division over that span ranks No. 1 in the NFL.
- ► When the Packers take the field against the Bears on Monday, they will be looking to extend their home divisional winning streak to 11 games.
- ► Green Bay's 10-game winning streak against NFC North foes is tied for the second longest (2000-02) in franchise history since the league went to a divisional format in 1967. The Packers won 18 straight games against NFC Central opponents from 1994-98.
- Since 2006, Green Bay has a 34-10 overall record (.773) in NFC North games (No. 2 in the NFL) and a 19-3 mark (.864) at home (No. 2).
- ► The Packers have won 10 consecutive regular-season games at home and 23 of their last 24 (.958) at Lambeau Field.

WITH THE CALL

ESPN is in its eighth season as host of the most successful series in sports television history, *Monday Night Football*. Play-by-play man **Mike Tirico** is joined by analyst **Jon Gruden** for the 44th season of *MNF* broadcasts, with **Lisa Salters** reporting from the sidelines.



- ► The contest also will air as a simulcast locally on WBAY (ABC, Ch. 2) in Green Bay and WISN (ABC, Ch. 12) in Milwaukee.
- ► Milwaukee's WTMJ (620 AM), airing Green Bay games since 1929, heads up the 50-station Packers Radio Network, with Wayne Larrivee (play-by-play) and two-time Packers Pro Bowler Larry McCarren (color) calling the action. The duo is in its 15th season of broadcasts together across the Packers Radio Network, which covers 42 markets in six states.
- ► WestwoodOne Sports will air the game across the country. Kevin Harlan (play-by-play) and Boomer Esiason (analyst) will call the action, with Hub Arkush reporting from the sidelines. Jim Gray hosts pregame and halftime shows.
- ► The broadcast is also available on Sirius Satellite Radio (WTMJ feed) as part of the network's NFL Sunday Drive.

REGULAR SEASON

| <u>Date</u> | Opponent | Time (CT) | <u>TV</u> |
|-----------------|-----------------------------------|--------------|-----------|
| Sun., Sept. 8 | at San Francisco 49ers | L, 28-34 | (69,732) |
| Sun., Sept. 15 | WASHINGTON REDSKINS | W, 38-20 | (78,020) |
| Sun., Sept. 22 | at Cincinnati Bengals | L, 30-34 | (64,633) |
| Sun., Sept. 29 | Open Date | | |
| Sun., Oct. 6 | DETROIT LIONS (Gold Pkg.) | W, 22-9 | (78,200) |
| Sun., Oct. 13 | at Baltimore Ravens | W, 19-17 | (71,319) |
| Sun., Oct. 20 | CLEVELAND BROWNS | W, 31-13 | (77,804) |
| Sun., Oct. 27 | at Minnesota Vikings | W, 44-31 | (64,134) |
| Mon., Nov. 4 | CHICAGO BEARS | . 7:40 p.m. | ESPN |
| Sun., Nov. 10 | PHILADELPHIA EAGLES (Gold Pkg. |) 12 p.m. | FOX |
| Sun., Nov. 17 | at New York Giants | .*7:30 p.m. | NBC |
| Sun., Nov. 24 | MINNESOTA VIKINGS | *12 p.m. | FOX |
| Thu., Nov. 28 | at Detroit Lions | 11:30 a.m. | FOX |
| Sun., Dec. 8 | ATLANTA FALCONS | *7:30 p.m. | NBC |
| Sun., Dec. 15 | at Dallas Cowboys | *3:25 p.m. | FOX |
| Sun., Dec. 22 | PITTSBURGH STEELERS | *3:25 p.m. | CBS |
| Sun., Dec. 29 | at Chicago Bears | *12 p.m. | FOX |
| *—Start time an | nd broadcast may shift due to NFL | flexible sch | eduling |

NFL POSTSEASON DATES

| Jan. 4-5 | AFC and NFC Wild Card Playoffs |
|--------------------------|--|
| Jan. 11-12 | AFC and NFC Divisional Playoffs |
| Jan. 19 | AFC and NFC Championship Games |
| Jan. 26 | AFC-NFC Pro Bowl |
| Feb. 2 Super Bowl XLVIII | , MetLife Stadium, New York/New Jersey |







DIVISIONAL DRIVE

The game against Chicago on Monday night is the second of back-to-back NFC North games and one of four over a six-week span for Green Bay.

► The Packers have a 34-10 (.773) overall regular-season record against NFC North opponents under Head Coach **Mike McCarthy**, a divisional mark that ranks **No. 2 in the NFL** since 2006:

| Team 1. New England 2. Green Bay | Div. W-L Record 37-9 34-10 | <u>Pct.</u> .804 .773 |
|----------------------------------|----------------------------------|------------------------------------|
| 3. San Diego 4. Indianapolis | 30-13 29-14 | .698 .674 |
| 5. Pittsburgh | 29-15 | .659 |

- ▶In the Packers' 44 divisional games under McCarthy, they have registered a plus-26 turnover differential and have outscored their opponents 1,143 to 797. Green Bay has held NFC North foes to 20 points or less in 27 of those contests and to 10 points or less in 12 of the games.
- ► The Packers have won 19 of 22 NFC North games at home under McCarthy, which ranks **No. 2 in the NFL** over that span:

| <u>Team</u> | Home Div. Record | Pct. |
|-----------------|------------------|------|
| 1. New England | 20-3 | .870 |
| 2. Green Bay | 19-3 | .863 |
| 3. Indianapolis | 17-4 | .810 |

- ► Green Bay has won 10 straight home games against divisional foes, its longest winning streak since a 10-game streak from 2000-02.
- ► A look at the top home divisional winning streaks by Green Bay in the regular season since the league went to a divisional format in 1967:

| <u>Seasons</u> | Home Div. Winning Streak |
|------------------|--------------------------|
| 1. 1994-98 | 18 |
| 2t. 2010-current | 10 |
| 2t. 2000-02 | 10 |

► Green Bay's 37-34 loss at Minnesota last season in Week 17 snapped the Packers' 12-game winning streak in regular-season NFC North games, which was the longest divisional winning streak in team history since the league went to a divisional format in 1967:

| <u>Seasons</u> | Divisional Winning Streak |
|----------------------|----------------------------------|
| 1. 2010-2012 | 12 |
| 2t. 1996-97, 2001-02 | 8 |
| 4. 1997-98 | 7 |

- ►The Packers are off to a 2-0 start in the division this season, with wins vs. Detroit in Week 5 and at Minnesota in Week 8. It is the third straight season that Green Bay has gotten off to a 2-0 start in NFC North games.
- ▶Green Bay has finished with a winning record in divisional games in every season under McCarthy (2006-12). The only other team in the league to accomplish that feat each of the past seven seasons was the New England Patriots. The streak of seven straight seasons with a winning record in divisional games is also a franchise record, topping the previous mark of five straight from 2000-04.

RIVALRY UNDER THE LIGHTS

This week's game against Chicago is the second in a stretch of three prime-time games in four weeks for the Packers, with a Week 11 contest at the N.Y. Giants on Sunday night subject to flexible scheduling.

- ► For the Packers and the Bears, this marks the eighth consecutive season (2006-13) that the NFC North rivals have met in a prime-time game. It is the first *Monday Night Football* meeting between the clubs since 2010.
- ► It will be the first time since 1997 that the clubs have met on *MNF* at Lambeau Field, with the last four meetings at Chicago (2002-03, 2008, 2010). The 2002 game was played in Champaign, III.
- ► This will be the 11th time that Green Bay and Chicago have met on *Monday Night Football*, which is the most against any one opponent for the Packers. It is tied for No. 5 as far as the most meetings in *Monday Night Football* history (since 1970):

| <u>Teams</u> | MNF Meetings |
|-----------------------|--------------|
| 1. Broncos-Raiders | 17 |
| 2. Cowboys-Redskins | 15 |
| 3t. Bears-Vikings | 12 |
| 3t. Dolphins-Jets | 12 |
| 5t. Packers-Bears | 11 |
| 5t. Cowboys-Eagles | 11 |
| 5t. Patriots-Dolphins | 11 |

- ▶ The Packers and Bears have split (5-5) the previous 10 meetings on MNF.
- ► This will be just the third time that the Packers have hosted Chicago on *MNF* in the 11 meetings between the clubs (1986, 1997).
- ► Since 2006, the Packers and Bears have met four times on Sunday night (2006-07, 2009, 2011), twice on MNF (2008, 2010) and once on Thursday night (2012).
- ► This will be the 18th time that the division rivals have met in a primetime contest. Green Bay holds a 10-7 edge in those games (5-5 on MNF, 4-1 on Sunday night, 1-1 on Thursday night).
- ► Since 2009, the Packers are 9-3 overall (.750) in prime-time games.

STAT OF THE WEEK

- ►In Green Bay's 44-31 victory this past Sunday night at Minnesota, the Packers received a spark from a pair of long touchdowns within just over two minutes of each other in the second quarter.
- ► With just over 3:30 remaining in the first half, QB Aaron Rodgers found WR Jordy Nelson for a 76-yard TD pass. Just over two minutes later, rookie CB Micah Hyde returned a punt 93 yards for a touchdown.
- ► For the Packers, it marked just the **second time in franchise history** that they had a 75-yard TD catch and a 90-yard punt return for a TD in the same game.
- ►The only other time Green Bay accomplished that feat in a game came vs. Tampa Bay on Oct. 2, 1983. In that contest, WR Phillip Epps returned a punt 90 yards for a score and QB Lynn Dickey found FB Jessie Clark for a 75-yard TD pass. Ironically, both of those scores came in the same quarter as well (first quarter).
- ▶The Packers also became the first NFL team to post a 90-yard punt return/75-yard TD catch in a game since the San Francisco 49ers did so vs. Washington on Nov. 21, 1988. WR John Taylor had a 95-yard punt return for a TD and WR Jerry Rice caught an 80-yard TD pass from QB Joe Montana.

BEARS AT PACKERS - WEEK 9

SUCCESS AGAINST FAMILIAR FOES

QB **Aaron Rodgers** has posted a combined 110.7 passer rating in the regular season against NFC North opponents during his career, connecting on 679 of 973 passes (69.8 percent) for 8,170 yards and 64 TDs with 15 INTs.

► A look at where Rodgers **ranks in NFL history** (min. 500 attempts) in several categories against divisional foes:

| Quarterback | Passer Rating | |
|----------------------------|---------------|--|
| 1. Aaron Rodgers, GB | 110.7 | |
| 2. Steve Young, TB/SF | 98.2 | |
| 3. Peyton Manning, IND/DEN | 95.9 | |

| Quarterback | Completion Pct. | |
|----------------------------|-----------------|--|
| 1. Aaron Rodgers, GB | 69.8 | |
| 2. Peyton Manning, IND/DEN | 66.2 | |
| 3. Matt Schaub, ATL/HOU | 66.0 | |

| Quarterback | Yards/Attempt |
|-----------------------------|---------------|
| 1. Aaron Rodgers, GB | 8.40 |
| 2. Kurt Warner, STL/NYG/ARI | 8.36 |
| 3. Steve Young, TB/SF | 8.02 |

| <u>Quarterback</u> | TD/INT Ratio | |
|----------------------------|---------------|--|
| 1. Aaron Rodgers, GB | 4.27 (64/15) | |
| 2. Tom Brady, NE | 2.70 (127/47) | |
| 3. Gary Danielson, DET/CLE | 2.44 (39/16) | |

| Quarterback 1. Aaron Rodgers, GB | Interception Pct. 1.54 |
|------------------------------------|---------------------------|
| 2. Alex Smith, SF/KC | 1.64 |
| 3. Neil O'Donnell, PIT/NYJ/CIN/TEN | 1.86 |

- ▶ In his last 12 regular-season starts against NFC North opponents, Rodgers has completed 267 of 375 passes (71.2 percent) for 3,304 yards and 28 touchdowns with three INTs for a **119.7 passer rating**.
- ► Including playoffs, Rodgers has a 26-7 record (.788) as a starter against divisional foes.
- ►In Green Bay's 44-31 victory at Minnesota on Sunday night, Rodgers completed 24 of 29 passes for 285 yards and two TDs with no INTs for a 130.6 passer rating.
- ▶Rodgers has posted a passer rating of at least 130.0 in five of his last six starts against the Vikings. He posted a 140-plus rating in three straight games against the Vikings (2010-11), becoming the first NFL quarterback since the 1970 merger to accomplish that feat against one opponent.
- ► According to the Elias Sports Bureau, Rodgers' 117.9 career rating against Minnesota ranks **No. 1 in NFL history** (since the 1970 AFL-NFL merger) vs. a single opponent (min. 250 attempts), ahead of Chargers QB Dan Fouts' 112.6 rating vs. the Cleveland Browns and Rodgers' 111.0 rating against the Detroit Lions.
- ► Rodgers has a regular-season passer rating of 102.7 against the Bears during his career, completing 227 of 329 passes (69.0 percent) for 2,486 yards and 19 TDs with six INTs.

STREAKING AT HOME

The Packers' win in Week 7 vs. Cleveland was their 10th consecutive regular-season victory at Lambeau Field.

▶ Green Bay's home winning streak is the third-longest current home streak in the NFL:

| <u>Team</u> | Home Winning Streak |
|--------------|---------------------|
| 1t. Seattle | 11 |
| 1t. Denver | 11 |
| 3. Green Bay | 10 |

- ▶ During the Packers' 10-game home winning streak, they have outscored their opponents 302-152 and have a plus-6 turnover ratio.
- ► Green Bay's lone regular-season loss at home over the past 22 games came in the 2012 season opener vs. San Francisco. That loss snapped a 13-game home winning streak for the Packers, which was tied for the fourth longest in franchise history:

| <u>Seasons</u> | Home Winning Streak |
|----------------------|---------------------|
| 1. 1995-98 | 25 |
| 2. 1929-32 | 20 |
| 3. 1923-26 | 14 |
| 4t. 1961-62, 2010-11 | 13 |

WHAT TO WATCH FOR ON MONDAY NIGHT

- ▶ The Packers have posted at least 350 yards of offense in all seven games this season and each of the last 10 dating back to last season. That is the second-longest current streak in the NFL behind only Denver (12).
- ► Green Bay has had an 80-yard rusher in each of the last six games. That is the longest streak in a single season in franchise history.
- ►The Packers have had at least one 100-yard receiver in six of seven games this season and rank No. 1 in the NFL with eight 100-yard receivers on the season.
- ► Green Bay has turned the ball over just twice in its last four games.
- ► The Packers have not punted in five straight quarters. This past Sunday at Minnesota, Green Bay had its first zero-punt game in the regular season since Dec. 17, 1989, at Chicago.
- ► Green Bay has registered 20 sacks over its last five games. The Packers have recorded at least three sacks in five consecutive games, the longest stretch since a five-game streak in 2010 (Weeks 1-5).
- ► Including playoffs, the Packers have posted 12 takeaways against the Bears in the last five meetings between the clubs.
- ► In his last four regular-season games against Chicago, QB Aaron Rodgers has completed 94 of 135 passes (69.6 percent) for 1,090 yards and 12 TDs with two INTs for a 117.2 passer rating.
- ► RB **Eddie Lacy** has rushed for 395 yards over the last four games, No. 1 in the NFL over that span.
- ►WR Jordy Nelson has posted a 18.2-yard receiving average over his last 10 regular-season games, catching 45 passes for 817 yards and nine TDs. He has caught at least one TD pass in six of his last eight games.
- ► WR James Jones has caught five TD passes in his last three games against the Bears.
- ▶ P **Tim Masthay** needs to place one punt inside the 20 to move into sole possession of the No. 2 spot in team history (since 1976). With 85 career punts inside the 20, he is currently tied for No. 2 with Josh Bidwell.





KEEPING THE CHAINS MOVING

In Green Bay's 44-31 win at Minnesota on Sunday night, the Packers converted on 13 of 18 third-down opportunities, the best performance by a team in the NFL this season and the best by Green Bay since 1998.

► According to STATS LLC, the Packers' 72.2 conversion percentage was tied for their second-best mark on third down since 1991:

| <u>Opponent</u> | Third-Down Conversion Rate |
|-------------------------|----------------------------|
| 1. vs. Dallas, 11/23/97 | 76.5 (13-17) |
| 2t. at Minnesota, 10/ | /27/13 72.2 (13-18) |
| 2t. at Chicago, 9/11/95 | 72.2 (13-18) |
| 2t. vs. Detroit, 9/6/98 | 72.2 (13-18) |

- ► Green Bay's offense ranked No. 9 in the league on third down last season, converting 90 of 213 opportunities (42.3 percent).
- ►It was the sixth straight season (2007-12) that Green Bay's offense finished in the top 10 on third down, one of only three teams in the league to do so over that span (New Orleans, New England).
- ►The Packers got off to a slow start by their standards this season, converting on just 12 of 33 third-down opportunities (36.4 percent) in their first three games. That ranked No. 17 in the league through Week 3.
- ▶In the last two games, Green Bay has converted 20 of its 31 third-down chances (64.5 percent). The Packers' recent surge has helped them move up to **No. 3 in the league rankings** through Week 8:

| <u>Team</u> | Third-Down Conversion Rate |
|----------------|----------------------------|
| 1. Denver | 50.5 |
| 2. San Diego | 49.4 |
| 3. Green Bay | 46.4 |
| 4. Carolina | 45.3 |
| 5. New Orleans | 42.9 |

- ►The Packers converted at a 48.1-percent clip on third down in 2011, good for No. 3 in the NFL behind only New Orleans (56.7) and San Diego (48.8).
- ►Two of the top four seasons in team history since the 1970 AFL-NFL merger have come under Head Coach **Mike McCarthy**:

| <u>Season</u> | Third-Down Conversion Rate |
|---------------|----------------------------|
| 1. 1995 | 49.1 |
| 2. 2011 | 48.1 |
| 3. 2004 | 47.3 |
| 4. 2009 | 47.0 |

►A look at where Green Bay's offense ranks in the NFL on third down since 2009:

| <u>Team</u> | Third-Down Conversion Rate |
|----------------|----------------------------|
| 1. New Orleans | 48.00 |
| 2. New England | 44.88 |
| 3. Green Bay | 44.85 |
| 4. San Diego | 44.43 |
| 5. Atlanta | 44.35 |

SEEING A RETURN

In the Packers' win at Minnesota on Sunday night, rookie CB **Micah Hyde** returned a punt 93 yards for a TD in the second quarter, becoming the eighth player in franchise history to post a punt return of 90-plus yards for a score.

► Hyde's return against the Vikings is tied for the fourth-longest punt return in team annals:

| <u>Player</u> | Longest Punt Return |
|-------------------------------|---------------------|
| 1. Steve Odom, 11/10/74 | 95t |
| 2t. Mark Lee, 11/8/81 | 94t |
| 2t. Tramon Williams, 11/18/07 | 94t |
| 4t. Micah Hyde, 10/27/13 | 93t |
| 4t. Veryl Switzer, 11/7/54 | 93t |

► Hyde has 10 punt returns on the season for 186 yards, an 18.6-yard average that leads the NFL through Week 8:

| <u>Player</u> 1. Micah Hyde, GB | Punt Return Avg. 18.6 |
|------------------------------------|--------------------------|
| 2. Tandon Doss, BAL | 17.8 |
| 3. Dwayne Harris, DAL | 15.8 |
| 4. Devin Hester, CHI | 13.3 |
| 5. Travis Benjamin, CLE | 11.7 |

►The single-season franchise record for the most punt return yards by a Green Bay rookie is 306 by Switzer in 1954.

STARTING FAST

In the Packers' win over the Vikings on Sunday night, QB **Aaron Rodgers** led the offense on a 14-play, 90-yard drive on the team's first series that was capped off with a 11-yard TD pass to WR **Jordy Nelson**.

- ▶For Green Bay, it marked the fourth straight game that they scored points on its opening possession of the game (two field goals, two TDs). That is the longest streak for the Packers since they scored on the opening drive in five straight games in 2011 (Weeks 7, 9-12).
- ► The Packers have scored 23 points this season on their opening possessions, which is good for No. 5 in the NFL through Week 8:

| <u>Team</u> | Points On First Possession |
|----------------|----------------------------|
| 1. Denver | 28 |
| 2. Dallas | 27 |
| 3t. Cincinnati | 24 |
| 3t. San Diego | 24 |
| 5. Green Bay | 23 |

- ► With their 23 points through seven games this season, the Packers have already eclipsed their scoring output on opening drives last season. Green Bay was tied for No. 25 in the NFL last season with 21 points on opening possessions.
- ► Green Bay led the league in the category in 2011 when they posted 59 points on opening drives.
- ► The Packers have posted 44 points this season in the first quarter of games, which is tied for No. 8 in the NFL.

BEARS AT PACKERS - WEEK 9

SACKING PACK

In the win at Minnesota this past Sunday, Green Bay's defense recorded three sacks, the team's fifth straight game with at least three sacks.

- ► For the Packers, it marked the first time they posted three-plus sacks in five consecutive games since the team did so in five straight contests to start the 2010 season.
- ► Green Bay has 20 sacks over its last five games, an average of 4.0 sacks per game that ranks tied for No. 2 in the league over that span behind only Kansas City (4.5 per game).
- ► The Packers are tied for No. 10 in the NFL this season with 23 sacks. Their recent surge has helped propel them into the top five in the league in sacks per game through Week 8:

| Team 1. Kansas City 2. Poltimore | Sacks Per Game (2013) 4.50 |
|--|-------------------------------|
| Baltimore New Orleans | 3.57 3.43 |
| 4. Buffalo 5. Green Bay | 3.38 3.29 |

- ► Green Bay finished No. 4 in the league last season with 47 sacks, the second time they had finished in the top five in the NFL in the category in three seasons (also 2010).
- ► The Packers' sack total in 2012 was tied for the fifth best in franchise history since team sacks began to be recorded in 1963:

| <u>Season</u> | <u>Sacks</u> |
|----------------------|--------------|
| 1. 2001 | 52 |
| 2. 1998 | 50 |
| 3t. 1978, 1985 | 48 |
| 5t. 1966, 2010, 2012 | 47 |

► Since 2010, Green Bay has registered 146 sacks, which ranks No. 2 in the NFL over that span:

| <u>Team</u> | Sacks (Since 2010) |
|---------------|--------------------|
| 1. St. Louis | 159 |
| 2. Green Bay | 146 |
| 3. Cincinnati | 145 |

► The Packers have had 12 different players register at least one full sack this season, which is tied for No. 3 in the NFL through Week 8:

| <u>Team</u> | Players With A Sack |
|-------------------------------|---------------------|
| 1. Cleveland | 15 |
| 2. Oakland | 13 |
| 3t. Green Bay, Arizona, New O | Orleans 12 |

▶ Green Bay had 15 different players record a sack in 2012, No. 2 in the NFL behind only Cleveland (16). The Packers' 2012 total tied the singleseason franchise record:

| <u>Season</u> | Packers With A Sack |
|----------------------|---------------------|
| 1t. 1987, 2012 | 15 |
| 3t. 2003, 2009, 2010 | 14 |

SACKS FROM THE BACKS

With his 10-yard sack of QB Joe Flacco in Week 6 at Baltimore, CB **Micah Hyde** became the fourth Green Bay defensive back to register a sack this season as he joined S **M.D. Jennings** and CBs **Davon House** and **Tramon Williams**.

- ► With four different defensive backs already recording at least one full sack this season, the Packers have tied the single-season franchise record (since 1982) set in 1986, 2003, 2009 and 2012.
- ► Green Bay ranks **No. 2 in the NFL** through Week 8 as far as defensive backs with at least one full sack this season:

| <u>Team</u> | DBs/Full Sack |
|--------------------------------------|---------------|
| 1. Oakland | 5 |
| 2. Green Bay | 4 |
| 3t. Carolina, Cleveland, Kansas City | 3 |

► Green Bay's defensive backs have generated 23.0 sacks since 2009, which is tied for No. 3 in the NFL over that span:

| <u>Team</u> | Sacks by DBs |
|------------------------|--------------|
| 1. N.Y. Jets | 26.5 |
| 2. New Orleans | 24.0 |
| 3t. Green Bay, Oakland | 23.0 |

CLAMPING DOWN

After allowing 916 yards of offense in the first two contests this season, an average of 458.0 yards per game, the Packers have come on strong in that area of late, allowing just 1,402 yards over their past five contests.

► Green Bay's average of 280.4 yards per game allowed since Week 3 ranks No. 3 in the NFL over that span:

| <u>Team</u> | Yards Allowed (Since Week 3) |
|---------------|------------------------------|
| 1. Carolina | 260.8 |
| 2. Houston | 272.6 |
| 3. Green Bay | 280.4 |
| 4. Pittsburgh | 296.8 |
| 5. Seattle | 309.0 |
| | |

- ▶ Through Week 2, the Packers checked in at No. 29 in the league in yards allowed per game. With the team's recent strong play, Green Bay has moved up 18 spots to No. 11 in the league rankings in yards allowed per game (331.1).
- ► Green Bay has held its opponent to less than 300 yards of total offense in four of the last five games, highlighted by a season-low 216 yards allowed to Cleveland in Week 7. The Packers held their opponent to less than 300 yards four times all last season.
- ► The Packers have allowed 126 first downs this season, good for No. 5 in the NFL through Week 8:

| <u>Team</u> | First Downs Allowed |
|---------------|---------------------|
| 1. Houston | 111 |
| 2. Baltimore | 116 |
| 3. Pittsburgh | 120 |
| 4. Carolina | 122 |
| 5. Green Bay | 126 |





GROUND GAME COMING AROUND

The Packers matched their season high with 182 rushing yards at Minnesota on Sunday night, their third 180-yard rushing game this season.

►Three of the Packers' top four rushing performances since 2009 have come in the last five games:

| Opponent | Rushing Yards |
|----------------------------|---------------|
| 1. at Cleveland, 10/25/09 | 202 |
| 2t. at Cincinnati, 9/22/13 | 182 |
| 2t. at Minnesota, 10/27/13 | 182 |
| 3. vs. Detroit, 10/6/13 | 180 |

- ► Green Bay's three 180-yard rushing games already this season are the most by the Packers in a season since they posted three in 2004.
- ►In seven games this season, the Packers have rushed for 990 yards on 207 carries (4.78 avg). Green Bay ranks **No. 3 in the NFL** in rushing yards per game through Week 8:

| <u>Team</u> | Rushing Yards (Per Game) |
|--------------------------------|--------------------------|
| 1. San Francisco | 153.0 |
| Philadelphia | 150.4 |
| 3. Green Bay | 141.4 |
| 4. Seattle | 140.6 |
| 5. Oakland | 138.9 |

►The Packers' 990 rushing yards this season are the most by the team through seven games since Green Bay posted 1,107 yards on the ground in 1978. A look at the top totals through seven games **since 1978**:

| Season | Rushing Yards (First Seven Games) |
|---------|-----------------------------------|
| 1. 1978 | 1,107 |
| 2. 2013 | 990 |
| 3. 1985 | 988 |

- ► For the Packers, the last time that they had ranked in the top five in the league in rushing at any point in the season prior to 2013 was when they finished the 2003 season ranked No. 3 in the league.
- ► Since Week 3, Green Bay has averaged 157.6 yards per game on the ground, No. 2 in the league over that span:

| <u>Team</u> | Rushing Yards (Per Game) |
|------------------|--------------------------|
| 1. San Francisco | 172.3 |
| 2. Green Bay | 157.6 |
| 3. Washington | 155.8 |

► Green Bay's average of 4.78 yards per carry this season ranks No. 3 in the NFL through Week 8:

| <u>Team</u> | Rushing Avg. |
|-----------------|--------------|
| 1. Washington | 4.98 |
| 2. Philadelphia | 4.97 |
| 3. Green Bay | 4.78 |

► The last time Green Bay finished in the top five in the league in yards per carry was in 2003 when it ranked No. 2 with a 5.05-yard average.

RACKING UP YARDS

Green Bay posted 580 yards of total offense in Week 2 against the Redskins, the second-best performance in team history behind only a 628-yard effort at Philadelphia on Nov. 11, 1962.

► Through Week 8, the Packers have generated 3,072 yards of total offense, an average of 438.9 yards per game that ranks No. 2 in the NFL:

| <u>Team</u> | Yards Per Game |
|--------------|----------------|
| 1. Denver | 466.4 |
| 2. Green Bay | 438.9 |
| 3. Detroit | 416.0 |

► The Packers' 3,072 yards of offense this season are the **most through** seven games in franchise history. A look at the top yardage totals in team annals through the first seven contests:


| Season | Yards (First Seven Games) |
|---------|---------------------------|
| 1. 2013 | 3,072 |
| 2. 2011 | 2,963 |
| 3. 1983 | 2,810 |

- ►The Packers registered 438 yards of offense in their win at Baltimore in Week 6, Green Bay's eighth straight game with 385-plus yards, a new franchise record. The previous long was seven in 2011 (Weeks 1-7).
- ► Green Bay is averaging 297.4 passing yards per game this season, good for No. 5 in the league:

| <u>Team</u> | Passing Yards Per Game |
|----------------|------------------------|
| 1. Denver | 358.5 |
| 2. Detroit | 317.9 |
| 3. New Orleans | 310.7 |
| 4. Atlanta | 300.4 |
| 5. Green Bay | 297.4 |

- ► Combined with a ground game that ranks No. 4 in the NFL through Week 8, the Packers are the **only team in the NFL** that ranks in the top five in both passing and rushing offense this season.
- ►The Packers have posted 350-plus yards of offense in all seven games this season, one of only two teams in the NFL to eclipse the 350-yard mark in every game this season (Denver, seven games).
- ► Green Bay has recorded 350-plus total yards in 10 straight games dating back to last season, the second-longest current streak in the league behind only the Broncos' 12-game streak.
- ► The Packers have finished in the top 10 in total offense in six of the last seven seasons, with 2012 (No. 13) the lone exception over that span:

| <u>Season</u> | Yards Per Game/Ranking |
|---------------|------------------------|
| 2006 | 341.1 (9th) |
| 2007 | 370.7 (2nd) |
| 2008 | 351.1 (8th) |
| 2009 | 379.1 (6th) |
| 2010 | 358.1 (9th) |
| 2011 | 405.1 (3rd) |
| 2012 | 359.4 (13th) |



BEARS AT PACKERS - WEEK 9

YAC FOR THE PACK

In QB **Aaron Rodgers'** franchise-record-tying 480-yard passing day against the Redskins in Week 2 at Lambeau Field, 295 of those yards came after the catch.

- ► According to STATS LLC, it was the most yards after catch registered in a game by an NFL team since STATS began recording the statistic in 1993
- ► A look at the top five single-game performances when it comes to yards after the catch in the NFL since 1993:

| <u>Team</u> | Yards After Catch |
|------------------------------------|-------------------|
| 1. Green Bay, vs. Was. (9/15/13) | 295 |
| 2. New Orleans, at Dal. (12/23/12) | 281 |
| 3. Pittsburgh, vs. Den. (11/5/06) | 273 |
| 4. Minnesota, vs. Ari. (11/7/10) | 271 |
| 5t. Denver, vs. Bal. (9/15/13) | 270 |
| 5t. Detroit, at Phi. (9/23/07) | 270 |

► Three of the top five single-game performances by the Packers since 1992 (according to STATS) have come in the last five seasons:

| <u>Opponent</u> | Yards After Catch |
|----------------------------|-------------------|
| 1. vs. Washington, 9/15/13 | 295 |
| 2. at Minnesota, 10/5/09 | 262 |
| 3. vs. Miami, 9/11/94 | 228 |
| 4t. vs. Tampa Bay, 9/25/94 | 226 |
| 4t. vs. Detroit, 1/1/12 | 226 |

► Green Bay ranks No. 5 in the league in yards after the catch this season and No. 4 in the category since 2008:

| <u>Team</u> | YAC/Game (2013) |
|----------------|-----------------|
| 1. Denver | 184.1 |
| 2. Atlanta | 179.4 |
| 3. Detroit | 172.9 |
| 4. New Orleans | 168.1 |
| 5. Green Bay | 166.3 |

| <u>Team</u> | Yards After Catch (Since 2008) |
|----------------|--------------------------------|
| 1. New Orleans | 12,627 |
| 2. New England | 12,392 |
| 3. Dallas | 11,807 |
| 4. Green Bay | 11,729 |
| 5. San Diego | 11,548 |

► A look at the Packers' YAC totals each season since 2008 and where that ranked in the NFL. It includes four straight top-six finishes:

| <u>Season</u> | Yards (Game) /Ranking |
|---------------|-----------------------|
| 2008 | 103.5 (14th) |
| 2009 | 136.9 (6th) |
| 2010 | 133.3 (5th) |
| 2011 | 150.6 (3rd) |
| 2012 | 136.1 (4th) |

HITTING TRIPLE DIGITS

In the Packers' Week 2 victory vs. Washington, WRs **James Jones** (178 yards) and **Randall Cobb** (128 yards) both registered single-game career highs for receiving yards.

- ▶It was the second straight week that the offense featured a pair of 100-yard receivers, with Cobb (108) and WR **Jordy Nelson** (130) each eclipsing the 100-yard mark at San Francisco in Week 1.
- ▶It marked the **first time in franchise history** that the Packers had a pair of 100-yard receivers in back-to-back games.
- With eight 100-yard receivers already this season, the Packers rank No.1 in the league in the category:

| <u>/ers (2013)</u> |
|--------------------|
| |
| |
| |

- ► Since 2008, the Packers have had a 100-yard receiver 51 times, with a season high of 10 in 2010. Green Bay had eight in 2008, nine in 2009, 10 in 2010, nine in 2011 and seven in 2012.
- ▶The Packers rank No. 2 in the NFL in 100-yard receivers since 2008:

| <u>Team</u> | 100-Yard Receivers (2008-13) |
|----------------|------------------------------|
| 1. New England | 59 |
| 2. Green Bay | 51 |
| 3. New Orleans | 50 |
| 4. Atlanta | 48 |
| 5. Dallas | 46 |

► A look at the top seasons in franchise history as far as the number of 100-yard receivers:

| <u>Season</u> | 100-Yard Receivers |
|-----------------|--------------------|
| 1. 1995 | 11 |
| 2. 2010 | 10 |
| 3t. Six seasons | 9 |

- ▶In Week 7 vs. Cleveland, WR Jarrett Boykin became the fourth Green Bay wide receiver to post a 100-yard receiving game this season, joining Cobb, Jones and Nelson. The four different WRs is the most by an NFL team this season.
- ►With four different WRs posting 100-yard games this season, the Packers have tied the single-season franchise record set in 2012.
- ►The Packers' WRs have accounted for 1,663 yards, an average of 237.6 yards per game that ranks **No. 2 in the NFL** through Week 8:

| <u>Team</u> | Receiving Yards/Game (WRs) |
|----------------|----------------------------|
| 1. Denver | 249.0 |
| 2. Green Bay | 237.6 |
| 3. N.Y. Giants | 202.9 |

▶Green Bay set a single-season franchise record in 2011 with 3,667 receiving yards from its wide receivers, an average of 229.2 yards per game. That also led the NFL that season.



THE DOPE ON THIS WEEK'S OPPONENT:

Packers vs. Bears:

All-time, regular season:

87-91-6

All-time, postseason: 1-1 All-time, in Green Bay: 32-22-0

Streaks: The Packers have won six straight and eight of the last

nine meetings (including playoffs). **Last meeting, regular season:**

Dec. 16, 2012, at Soldier Field, Packers won, 21-13.

Last meeting, regular season, in Green Bay:

Sept. 13, 2012, at Lambeau Field, Packers won, 23-10.

COACHES CAPSULES

Mike McCarthy: 85-44, .659, (incl. 6-4 postseason); 8th NFL season

Marc Trestman: 4-3, .571; 1st NFL season

Head to Head: Never met

vs. Opponent: McCarthy 10-5 vs. Bears; Trestman 0-0 vs. Packers

MIKE McCARTHY...Is in his eighth year as the Packers' 14th head coach.

- ▶ Joined Vince Lombardi and Mike Holmgren as the only coaches to guide the Packers to a Super Bowl title with a win over Pittsburgh in Super Bowl XLV.
- ► Has led the Packers to playoff appearances in five of his seven seasons at the helm, and the team's five postseason berths over the past six seasons are the most by an NFC team.
- ► Led Green Bay to 47 regular-season victories from 2009-12, the second most in the NFL over that span and the second most in franchise history over a four-year period.
- ► His .659 winning percentage (including playoffs) ranks No. 2 among active NFL coaches (min. 50 games).
- ► Was named Packers head coach on Jan. 12, 2006, his first headcoaching job after 13 years as an NFL assistant.
- ▶ Became the first Packers coach since Lombardi to lead the team to a championship game in his second season (2007).

MARC TRESTMAN...Is in his first year as the Bears' 14th head coach.

- ► Was the head coach of the Canadian Football League's Montreal Alouettes for five seasons (2008-12) and led the club to back-to-back Grey Cup championships in 2009-10. Was named the CFL's Coach of the Year in 2009.
- ▶ During his time in Montreal, compiled a 59-31 (.656) regular-season record, which included four East Division titles, and a 5-3 record (.625) in the playoffs.
- ► Has 17 years of NFL coaching experience, including eight as an offensive coordinator and 13 working with quarterbacks. Coached for the Vikings, Browns, Lions, Cardinals, Dolphins, 49ers and Raiders.
- ▶ During his time in the NFL, he helped his teams to eight playoff appearances, two conference championship games and a Super Bowl appearance (XXXVII as offensive coordinator of the Raiders).

THE PACKERS-BEARS SERIES

- ► No two teams have met on the gridiron more than the Packers and Bears. Monday night they face off for the 187th time.
- ► Starting in 1923, the clubs met for 59 straight years until both games in 1982 were canceled as part of a strike-shortened season.
- ▶ During the 2010 season, the teams squared off in the playoffs for just the second time in the history of the series. With a berth in Super Bowl XLV on the line, the Packers emerged victorious, 21-14, in the NFC Championship Game at Soldier Field.

► The last time Green Bay led the overall series? On the heels of its three straight NFL championships, 1932, when the Packers led 11-10-5.

NOTABLE CONNECTIONS

Packers LB Nate Palmer is a Chicago native and attended Simeon High School...Packers tight ends coach Jerry Fontenot was a third-round draft choice of the Bears in 1989 and was a mainstay at center in his eight seasons (1989-96) in Chicago...Green Bay wide receivers coach Edgar Bennett finished his playing career in Chicago (1998-99)...Packers director of player development Rob Davis served as Chicago's long snapper for all 16 games in 1996...Packers assistant offensive line coach Joel Hilgenberg's older brother, Jay, was a seven-time Pro Bowl selection (1985-91) at center for the Bears...Packers CB Tramon Williams and Bears T Jordan Mills are cousins; both attended Louisiana Tech and Assumption High School in Napoleonville, La. ... Packers assistant head coach/inside linebackers coach Winston Moss and senior personnel executive Alonzo Highsmith played at the University of Miami when Bears head coach Marc Trestman was on the coaching staff there... Packers director of research and development Mike Eayrs held the same position in Minnesota when Trestman was on the Vikings' coaching staff...Packers head coach Mike McCarthy coached on the staff at the University of Pittsburgh with Bears quarterbacks coach Matt Cavanaugh and running backs coach Skip Peete...Bears assistant head coach/defensive coordinator Mel Tucker played defensive back at the University of Wisconsin from 1992-95 and was on the Ohio State staff when Packers LB A.J. Hawk played for the Buckeyes...Bears offensive quality control coach Carson Walch is from Milwaukee...Bears defensive backs coach Jon Hoke worked on Packers defensive coordinator Dom Capers' staff in Houston...Hoke was also Packers CB Tramon Wiliams' position coach when Williams was with the Texans during the 2006 preseason...Bears DE Julius Peppers was a key member of the Carolina defenses that Packers defensive line coach Mike Trgovac coordinated from 2003-08... Bears defensive quality control coach Chris Harris also played in Carolina when Trgovac ran the Panthers' defense...Packers WR Jordy Nelson played at Kansas State when Bears linebackers coach Tim Tibesar was on the staff there...Packers RB Eddie Lacy played at Alabama when Bears wide receivers coach Mike Groh was on the staff there...Bears RB Michael Bush played at Louisville when Packers secondary-cornerbacks coach Joe Whitt Jr. was on the staff there...Bush and Bears QB Josh McCown played for the Raiders when Packers secondary-safeties coach Darren Perry was on Oakland's staff...Former college teammates include Packers G Josh Sitton and Bears WR Brandon Marshall (Central Florida), Packers LB Nick Perry and Bears DT Christian Tupou (Southern California), and Packers WR Myles White and Mills (Louisiana Tech).

LAST MEETING, REGULAR SEASON

Dec. 16, 2012, at Soldier Field; Packers won, 21-13.

- ► Green Bay clinched its second straight NFC North title with the win at Soldier Field, the Packers' sixth straight victory over the Bears.
- ► QB Aaron Rodgers connected on 23 of 36 passes for 291 yards and three TDs with no INTs for a 116.8 passer rating.
- ► All three of Rodgers' TD passes were to WR James Jones, a career high for him and the fourth multi-TD game of his career.
- ►WR Randall Cobb led the offense with 115 receiving yards on six receptions (19.2 avg.).
- ► Green Bay's defense limited QB Jay Cutler to just 135 yards on 12-of-21 passing, with CB Casey Hayward posting an interception. The Bears had just three players and only one wide receiver (Brandon Marshall, 6-56) catch a pass.
- ►The Packers held the Bears to just 190 yards of total offense on the afternoon.

BEARS AT PACKERS - WEEK 9

FIRST THINGS FIRST

Through Week 8, Green Bay has averaged 438.9 yards per game, good for No. 2 in the league. Some of that success can be attributed to the Packers' production on first down.

► The Packers have averaged 6.28 yards on first down this season, good for **No. 4 in the league**:

| <u>Team</u> | Avg. On First Down |
|---------------|--------------------|
| 1. Chicago | 6.81 |
| 2. San Diego | 6.43 |
| 3. Denver | 6.31 |
| 4. Green Bay | 6.28 |
| 5. Cincinnati | 6.12 |
| | |

- ► The Packers finished No. 9 in the NFL in the category in 2010 (5.75 avg.), No. 6 in 2011 (6.29 avg.) and No. 30 last season (4.79 avg.).
- ► Green Bay has posted 161 first downs this season, an average of 23.0 per game that ranks No. 4 in the NFL through Week 8:

| <u>Team</u> | First Downs/Game (2013) |
|---------------|-------------------------|
| 1. Denver | 28.1 |
| 2. San Diego | 24.4 |
| 3. Detroit | 23.1 |
| 4. Green Bay | 23.0 |
| 5. Washington | 22.9 |

- ► The Packers recently posted at least 23 first downs in five straight regular-season games (Week 16, 2012-Week 3, 2013), the longest streak by the club in franchise history.
- ► Green Bay has finished in the top 10 in the league in total first downs each of the last two seasons, checking in at No. 5 in the NFL in 2011 with 353 and tied for No. 7 in 2012 with 341.
- ► The Packers rank No. 6 in the league in total first downs since 2011:

| <u>Team</u> | First Downs (Since 2011) |
|-----------------|--------------------------|
| 1. New England | 1,001 |
| 2. Detroit | 916 |
| 3. New Orleans | 915 |
| 4. Denver | 891 |
| 5. Philadelphia | 861 |
| 6. Green Bay | 855 |

► Green Bay has posted nine plays of more than 30 yards on first down this season, tied for No. 1 in the NFL through Week 8:

| <u>Team</u> | 31-Plus-Yard Gains |
|------------------|--------------------|
| 1t. Chicago | 9 |
| 1t. Green Bay | 9 |
| 1t. Philadelphia | 9 |
| 4. Denver | 8 |
| 5t. Cincinnati | 7 |
| 5t. Cleveland | 7 |

LONG-DISTANCE DEDICATION

When QB **Aaron Rodgers** connected with WR **Jordy Nelson** on a 76-yard TD pass in the second quarter of the Packers' 44-31 victory over Minnesota, it marked Rodgers' 13th career TD pass of 70-plus yards.

► With the 13 TD passes of 70-plus yards since 2008, Rodgers ranks

No. 1 among NFL quarterbacks in the category over that span:

| <u>Quarterback</u> | 70-Yard TDs (Since 2008) |
|-------------------------------|--------------------------|
| 1. Aaron Rodgers, GB | 13 |
| 2. Eli Manning, NYG | 10 |
| 3t. Drew Brees, NO; Tony Rome | o, DAL 7 |
| 5. Matt Ryan, ATL | 6 |

- ► Rodgers ranks No. 2 in franchise history in 70-yard TD passes behind only QB Brett Favre (15).
- ► Rodgers posted a career-high four TD passes of 70-plus yards in 2011 and three in 2009. He recorded one in 2008, two in 2010 and one in 2012. Rodgers has two 70-yard TD passes already this season.
- ► Rodgers is the **only quarterback in the league** to have at least one 70-yard TD pass each of the last six seasons (2008-13).

CONTROLLING THE CLOCK

In Sunday's game at Minnesota, the Packers dominated the time of possession by controlling the clock for 40:54 in the 44-31 victory over the Vikings.

- ► For Green Bay, it was its best single-game performance since recording a time of possession of 41:39 vs. San Francisco on Nov. 22, 2009.
- ▶ The Packers rank No. 7 in the NFL in time of possession this season:

| Team | Time of Possession |
|----------------|--------------------|
| | |
| 1. Carolina | 33:40 |
| 2. New Orleans | 33:24 |
| 3. San Diego | 33:18 |
| 4. Houston | 32:37 |
| 5. Kansas City | 32:33 |
| 6. Detroit | 32:04 |
| 7. Green Bay | 31:57 |

- ► After losing the time-of-possession battle in the season opener at San Francisco with only 21:25 for the game, the Packers have had the edge in time of possession in each of the last six contests.
- ► The Packers' best mark under Head Coach **Mike McCarthy** was a league-best average of 33:03 in 2009. It was also Green Bay's best single-season mark since the statistic began to be recorded in 1977.
- ► Green Bay ranked No. 15 in the league last season in the category at 30:26.
- ► The Packers have had 17 TD drives of 60-plus yards this season, which is tied for No. 2 in the NFL through Week 8:

| <u>Team</u> | TD Drives/60-Plus Yards |
|-------------------------------|-------------------------|
| 1. Denver | 25 |
| 2t. Green Bay, Cincinnati, De | etroit 17 |
| San Francisco | |
| 6. Chicago | 16 |

► Green Bay ranked No. 4 in the NFL last season with 33 TD drives of 60-plus yards.



100-YARD CLUB

After not having a 100-yard rusher over a 44-game span in the regular season (Week 6, 2010-Week 1, 2013), the Packers have had a running back eclipse the 100-yard mark in three of their last six games.

► With the three 100-yard rushers this season, Green Bay is **tied for No.**1 in the NFL through Week 8:

| <u>Team</u> | 100-Yard Rushers (2013) |
|-------------------|-------------------------|
| 1t. Green Bay | 3 |
| 1t. Oakland | 3 |
| 1t. Philadelphia | 3 |
| 4t. Houston | 2 |
| 4t. Minnesota | 2 |
| 4t. N.Y. Jets | 2 |
| 4t. San Diego | 2 |
| 4t. San Francisco | 2 |

- ► For the Packers, it is their most 100-yard rushers in a season since they also had three in 2009.
- ► With three different RBs already recording 100-yard games this season, the Packers have tied the single-season franchise mark for the most 100-yard rushers in a season.
- ▶The only other seasons that saw Green Bay feature three different 100-yard rushers were 1961 (Paul Hornung, Tom Moore, Jim Taylor), 1979 (Steve Atkins, Terdell Middleton, Nate Simpson), 1985 (Jessie Clark, Gerry Ellis, Eddie Lee Ivery) and 2006 (Ahman Green, Noah Herron, Vernand Morency).
- ► According to the Elias Sports Bureau, the Packers became the first NFL team since the 1989 Washington Redskins (Gerald Riggs, Jamie Morris, Earnest Byner) to have three different running backs top the 100-yard mark in the first five games of a season.

FLYING TO THE QUARTERBACK

LB **A.J. Hawk** registered a career-high three sacks in the Week 6 win at Baltimore and finished the contest with five total tackles for loss.

- ► Hawk is the only inside linebacker in the league to register three sacks in a game this season and one of five linebackers to do so, joining Chiefs LBs Justin Houston (twice) and Tamba Hali, Ravens LB Terrell Suggs and Colts LB Robert Mathis.
- ► Even more impressive, Hawk became just the second Green Bay inside linebacker to record three sacks in a game since sacks became an official statistic in 1982.
- ► A look at the only two inside linebackers to ever register a three-sack game for the Packers (position based on the official gamebook):

| Inside Linebacker A.J. Hawk, at Bal., 10/13/13 | <u>Sacks</u> 3.0 | |
|---|---------------------|--|
| Bryce Paup, vs. TB, 9/15/91 | 3.0 | |

► Hawk leads the team with 72 tackles (51 solo) this season. With 944 career tackles, he needs only nine more tackles to move into the top five in franchise history (No. 5 LeRoy Butler, 953). Hawk has either led the team or finished second in tackles in six of his seven seasons in Green Bay.

HOME COOKING

The Packers have won 23 of their last 24 and 29 of their last 31 games at Lambeau Field in the regular season.

► Green Bay's .935 winning percentage (29-2) at home since Week 10 of 2009 ranks **No. 1 in the NFL** over that span:

| <u>Team</u> 1. Green Bay | W-L Record 29-2 | <u>Pct.</u> .935 |
|-----------------------------|--------------------|---------------------|
| 2. New England | 28-3 | .903 |
| 3. Baltimore | 26-5 | .839 |

► The Packers have averaged 31.7 points per game at home since 2009, No. 1 in the league over that span. Green Bay has posted 30-plus points in 17 of 35 home games since '09 and nine 40-point games.

| <u>Team</u> | Points Per Game/Home (Since 2009) |
|----------------|-----------------------------------|
| 1. Green Bay | 31.7 |
| 2. New England | 31.6 |
| 3. New Orleans | 31.3 |

►The defense has done its part as well at home since 2009, generating 80 turnovers at Lambeau Field. With Green Bay's offense posting only 34 giveaways over that span, the Packers have a plus-46 turnover ratio at home, No. 1 in the league since '09.

| <u>Team</u> | TO Differential/Home (Since 2009) |
|-------------------|-----------------------------------|
| 1. Green Bay | plus-46 |
| 2t. New England | plus-45 |
| 2t. San Francisco | plus-45 |

► With the 80 takeaways at home since 2009, the Packers rank No. 3 in the league in that category:

| <u>Team</u> | Takeaways/Home (Since 2009) |
|-------------------|-----------------------------|
| 1t. Chicago | 81 |
| 1t. San Francisco | 81 |
| 3. Green Bay | 80 |

- ▶ Green Bay has generated at least two takeaways in 23 of 35 home games since 2009. The Packers have a 22-1 mark (.956) in those games. The Packers have posted four or more takeaways at Lambeau Field in nine of those contests.
- ▶The Packers' win over Tennessee last year in Week 16 gave the team its third straight season with at least seven wins at home. It marked the second-longest streak in franchise history behind only a span of five straight seasons (1994-98) with seven or more victories at home.
- ► A look at the most home victories over a three-season span in franchise history:

| <u>Seasons</u> | Home Wins |
|-----------------------------|-----------|
| 1t. 1995-97, 1996-98 | 23 |
| 3t. 1994-96, 2010-12 | 22 |
| 5t. 2000-02, 2009-11 | 21 |

THE DOPE SHEET (Y)

BEARS AT PACKERS - WEEK 9

PUT IT ON THE BOARD

The Packers have scored 212 points in their opening seven games, a 30.3-point average that ranks No. 3 in the NFL.

► A look at the top scoring averages in the league through Week 8:

| <u>Team</u> | Points/Game (2013) |
|----------------|--------------------|
| 1. Denver | 42.9 |
| 2. Chicago | 30.4 |
| 3. Green Bay | 30.3 |
| 4. Dallas | 28.8 |
| 5. New Orleans | 28.0 |

► Green Bay ranked No. 5 in scoring in 2012 (27.1), the sixth consecutive campaign (2007-12) that it finished in the top 10 in the league in scoring. The Packers were joined by New England as the only teams to accomplish that feat over the past six seasons:

| <u>Team</u> | Points/Game (2012) |
|----------------|--------------------|
| 1. New England | 34.8 |
| 2. Denver | 30.1 |
| 3. New Orleans | 28.8 |
| 4. Washington | 27.3 |
| 5. Green Bay | 27.1 |

► The Packers' scoring average from 2011-12 was the best in franchise history over a two-year span since the team entered the NFL in 1921:

| <u>Seasons</u> | Points/Game |
|----------------|-------------|
| 1. 2011-12 | 31.0 |
| 2. 2010-11 | 29.6 |
| 3. 1961-62 | 28.8 |

CONSISTENCY AT LAMBEAU

The Packers have scored at least 22 points in every regular-season game at Lambeau Field since 2011, a stretch of 19 games that is the longest current streak in the league.

► A look at the longest current home streaks in the NFL:

| <u>Team</u> 1. Green Bay | 22-Plus Points (Consec. Games) |
|-----------------------------|--------------------------------|
| 2. Denver | 13 |
| 3. Dallas | 10 |

- ► The Packers' streak of 19 straight games with at least 22 points at home is the **longest in franchise history** and the longest in the league since New Orleans posted a 20-game streak at home from 2007-09.
- ► Green Bay has posted a league-high nine games with 35-plus points at home since 2011:

| <u>Team</u> | 35-Point Games/Home |
|----------------|---------------------|
| 1. Green Bay | 9 |
| 2. New Orleans | 8 |
| 3. Denver | 7 |

PROLIFIC PACKERS

Over the past three-plus seasons, Green Bay has been one of the most productive offenses in the NFL.

► A glance at where the Packers rank in several offensive categories since 2010:

| <u>Team</u> | Points Per Game |
|----------------|-----------------|
| 1. New England | 31.6 |
| 2. Green Bay | 29.0 |
| 3. New Orleans | 28.9 |

| <u>Team</u> | 30-Point Games |
|----------------|----------------|
| 1. New England | 35 |
| 2. New Orleans | 27 |
| 3. Green Bay | 25 |

| <u>Team</u> | 40-Point Games |
|----------------|----------------|
| 1. Green Bay | 11 |
| 2. New England | 10 |
| 3. New Orleans | 7 |

| <u>Team</u> | Total Touchdowns |
|----------------|-------------------------|
| 1. New England | 210 |
| 2. Green Bay | 192 |
| 3. New Orleans | 190 |

| <u>Team</u> | Passing Touchdowns |
|----------------|--------------------|
| 1. New Orleans | 141 |
| 2. Green Bay | 137 |
| 3. New England | 119 |

| <u>Team</u> | Net Yards Per Game |
|-----------------|--------------------|
| 1. New Orleans | 414.2 |
| 2. New England | 395.6 |
| 3. Detroit | 386.2 |
| 4. Philadelphia | 383.2 |
| 5. Green Bay | 382.5 |

| <u>Team</u> | Net Passing Yards/Game |
|----------------|------------------------|
| 1. New Orleans | 308.4 |
| 2. Detroit | 287.4 |
| 3. Green Bay | 276.0 |
| 4. New England | 272.6 |
| 5. Dallas | 269.0 |

► A look at Green Bay's regular-season record **since 2006** by point total:

| Points Scored | GB Record Since 2006 |
|----------------------|-----------------------------|
| 30-plus | 46-4 (.920) |
| 21-29 | 24-16 (.600) |
| 11-20 | 6-12 (.333) |
| 10 or less | 3-8 (.273) |



BEARS AT PACKERS – WEEK 9

GOING OVER 50

In the Week 5 win vs. Detroit, WR **Randall Cobb** recorded a 67-yard run in the third quarter, the longest by a Packer since RB Brandon Jackson's 71-yard run at Washington on Oct. 10, 2010.

- ►For the Packers, it marked the second straight game that they had a run of 50-plus yards. In the Week 3 contest at Cincinnati, rookie RB **Johnathan Franklin** registered a 51-yard run in the third quarter, the longest by a Green Bay rookie since RB Samkon Gado's 64-yard TD run vs. Detroit on Dec. 11, 2005.
- ► With Cobb's 67-yard run in Week 5 against the Lions, it marked the first time since 2001 that the Packers posted a run of 50-plus yards in backto-back games in the same season.
- ►In 2001, RB Ahman Green registered a 61-yard run at Minnesota in Week 6 and then followed that up with a 63-yard TD run in the Packers' next game vs. Tampa Bay in Week 8.
- ► The Packers are tied for No. 2 in the NFL with the two runs of 50-plus vards this season:

| <u>Team</u> | 50-Yard Runs |
|---------------|--------------|
| 1. Chicago | 3 |
| 2t. Green Bay | 2 |
| 2t. Buffalo | 2 |
| 2t. Minnesota | 2 |

- ► Green Bay's two runs of 50-plus yards through seven games are already the most in a season since the team posted two 50-yarders in 2009. That season, RB Ryan Grant posted a 62-yard TD run at Chicago in Week 14 and a 62-yard TD run vs. Seattle in Week 16.
- ►The last time the Packers had more than two runs of 50-plus yards in a season came in 2003 when they finished the season tied for No. 3 in the NFL with four runs of 50-plus yards.

MAKING GAINS

In the first seven games this season, Green Bay's offense has been effective when it comes to generating big gains, with 35 plays of 20-plus yards (29 passes and six runs).

► Green Bay is **tied for No. 5 in the league** in total plays of 20-plus yards and **No. 2 in the NFL** in plays of 20-plus yards per game:

| <u>Team</u> | Plays of 20-Plus Yards |
|------------------------|------------------------|
| 1. Philadelphia | 45 |
| 2. Denver | 40 |
| 3. San Francisco | 38 |
| 4. Detroit | 37 |
| 5t. Green Bay, Seattle | 35 |

| <u>Team</u> | Plays of 20-Plus Yards/Game |
|------------------|-----------------------------|
| 1. Philadelphia | 5.63 |
| 2t. Green Bay | 5.00 |
| 2t. Denver | 5.00 |
| 4. San Francisco | 4.75 |
| 5. Detroit | 4.63 |

► The Packers were tied for No. 12 in the NFL last season with 63 plays of 20-plus yards and ranked No. 6 in 2011 with 78 plays of 20-plus yards.

►The big plays have helped the Packers average 6.49 yards per play so far this season, which ranks No. 1 in the NFL:

| <u>Team</u> 1. Green Bay | <u>Yards Per Play (2013)</u> 6.49 |
|-----------------------------|--------------------------------------|
| 2. Denver | 6.42 |
| 3. San Diego | 6.12 |

►The Packers have finished in the top 10 in yards per play in four of seven seasons under Head Coach Mike McCarthy. A look at Green Bay's season average each year since 2006 and its league ranking:

| <u>Season</u> | Yards Per Play/Ranking |
|---------------|------------------------|
| 2006 | 5.03 (19th) |
| 2007 | 6.02 (2nd) |
| 2008 | 5.55 (11th) |
| 2009 | 5.82 (9th) |
| 2010 | 5.73 (6th) |
| 2011 | 6.56 (2nd) |
| 2012 | 5.58 (14th) |

STEPPING UP

In the Week 7 win over the Cleveland Browns at Lambeau Field, the Packers allowed just 13 points, bringing the total points allowed over a three-game span to 39.

- ▶The 39 points given up by Green Bay in that three-game stretch (Weeks 5-7) were the fewest allowed by the Packers over a three-game span in the same season since they allowed the same number in Weeks 11-13 of 2010.
- ► Since Week 5, the Packers rank No. 7 in the league in scoring defense:

| <u>Team</u> | Points/Game (Since Week 5) |
|------------------|----------------------------|
| 1. San Francisco | 12.50 |
| 2. San Diego | 14.00 |
| 3. Kansas City | 14.25 |
| 4. Pittsburgh | 14.33 |
| 5. Carolina | 15.00 |
| 6. Cincinnati | 15.75 |
| 7. Green Bay | 17.50 |

- ▶The Packers allowed 88 points in their first three games, an average of 29.3 points per game that ranked No. 28 in the league through Week 3. With Green Bay's recent surge with its scoring defense, the Packers have moved up 12 spots to No. 16 in the league rankings with an average of 22.8 points allowed per game this season.
- ▶ Dating back to last season, the Packers have allowed 20 or fewer points in eight of their last 12 games. Green Bay's average of 20.8 points per game allowed since Week 13 last season ranks No. 6 in the NFL over that span.
- ►The Packers have won 12 consecutive regular-season games when they have allowed 20 or fewer points.

BEARS AT PACKERS - WEEK 9

NOT IN A GIVING MOOD

The Packers have turned the ball over just two times during their current four-game winning streak, including three games over that span with no turnovers.

► Green Bay has turned the ball over nine times this season, which is tied for No. 5 in the NFL through Week 8:

| <u>iiveaways</u> |
|------------------|
| 6 |
| 7 |
| 8 |
| 9 |
| į |

► Since 2009, Green Bay has turned the ball over 77 times, which ranks No. 2 in the NFL over that span:

| <u>Team</u> | Total Giveaways Since 2009 |
|------------------|----------------------------|
| 1. New England | 74 |
| 2. Green Bay | 77 |
| 3. San Francisco | 85 |
| 4. Atlanta | 92 |
| 5. Baltimore | 93 |

► The three best giveaway seasons in franchise history have come under Head Coach Mike McCarthy's direction:

| <u>Season</u> | Total Giveaways |
|----------------|-----------------|
| 1. 2011 | 14 |
| 2t. 2009, 2012 | 16 |
| 4. 1972 | 19 |

► Green Bay has registered 25 zero-turnover games since 2009, No. 3 in the NFL over that span:

| <u>Team</u> | Zero-Turnover Games Since 2009 |
|------------------|--------------------------------|
| 1. New England | 29 |
| 2. San Francisco | 26 |
| 3. Green Bay | 25 |
| 4. Baltimore | 22 |
| 5. Atlanta | 19 |

- ►The Packers and the 49ers were the only teams in the NFL to have at least four zero-turnover games each of the past four seasons (2009-12).
- ► Green Bay turned the ball over just 16 times last season, which was **tied** for No. 2 in the league.
- ► Green Bay is 56-16 (.778) in the regular season under McCarthy when it doesn't have a giveaway or turns it over just once. A look at the Packers' record by the number of giveaways they have in a game since 2006:

| Giveaways In Game | GB Record Since 2006 |
|-------------------|----------------------|
| None | 30-5 (.857) |
| One | 26-11 (.703) |
| Two | 18-13 (.581) |
| Three-plus | 5-11 (.313) |

OUTSIDE THE ZONE

Through seven games this season, the Packers once again find themselves among the league leaders in points outside the red zone.

► Green Bay ranks No. 4 in the NFL in total points outside the red zone through Week 8:

| Team 1. Denver | Pts. Outside Red Zone (2013) |
|--------------------------------|------------------------------|
| 2. New Orleans | 75 |
| Philadelphia | 74 |
| 4. Green Bay | 70 |
| 5. Cincinnati | 66 |

- ►In 2012, the Packers ranked No. 1 in the league for the second straight season in scoring (155) and total TDs outside the red zone (17).
- ► In 2011, the Packers led the NFL in both scoring outside the red zone (154 points) and TDs outside the red zone (20).
- ▶By doing so in 2011 and 2012, the Packers became the **first NFL team** to register back-to-back 150-point seasons outside the red zone since the statistic began to be recorded by STATS LLC in 1995.
- ► Green Bay ranks **No. 1 in the NFL** with 379 points outside the red zone since 2011:

| <u>Team</u> | Pts. Outside Red Zone (Since 2011) |
|------------------|------------------------------------|
| 1. Green Bay | 379 |
| 2. New Orleans | 338 |
| 3. Denver | 310 |
| 4. Dallas | 306 |
| 5. San Francisco | 292 |

- ▶The Packers have finished in the top 10 in the league in scoring outside the red zone in five of the last six seasons, checking in at No. 2 in 2007 (150 points), tied for No. 10 in 2008 (103 points) and No. 3 in 2009 (134 points). Green Bay was tied for No. 14 in the league in 2010 with 100 points outside the red zone.
- ►The Packers were joined by the Dallas Cowboys as the **only two teams in the league** to score 100-plus points outside the red zone each of the last six seasons (2007-12).
- ► A look at the top scoring seasons outside the red zone recorded by the Packers **since 1995** (according to STATS LLC):

| <u>Season</u> 1, 2012 | Points Outside Red Zone |
|-----------------------|-------------------------|
| 2. 2011 | 154 |
| 3. 2007 | 150 |
| 4. 2001 | 145 |
| 5. 1998 | 141 |

| Season | TDs Outside Red Zone |
|--------------------------------|----------------------|
| 1. 2011 | 20 |
| 2. 2012 | 17 |
| 3t. 1998, 2001, 2003, 2007, 20 | 009 16 |





AT THE HELM

Having led Green Bay to the playoffs in five of his seven seasons as head coach, **Mike McCarthy** is joined by Vince Lombardi and Mike Holmgren as the only coaches to guide the Packers to a Super Bowl win with a victory over Pittsburgh in Super Bowl XLV.

- ► McCarthy joined Pittsburgh's Bill Cowher (2005) as the only Super Bowlwinning coaches to lead their respective teams to three road wins as the No. 6 seed in the postseason en route to a world title.
- ►Including playoffs, McCarthy has an 85-44 record since taking over as head coach in 2006, a .659 winning percentage that ranks No. 2 among current NFL head coaches (minimum 50 games):

| <u>Coach</u> 1. John Harbaugh, BAL | Winning Pct660 (66-34) |
|---|--------------------------------------|
| 2. Mike McCarthy, GB 3. Sean Payton, NO | . 659 (85-44) .658 (73-38) |
| 4. Bill Belichick, CLE/NE 5. Mike Smith, ATL | .655 (211-111) .641 (59-33) |

► McCarthy's .600 winning percentage in the playoffs (6-4) ranks No. 3 in franchise history:

| Coach | Playoff Winning Pct. |
|----------------------------|----------------------|
| 1. Vince Lombardi, 1959-67 | .900 (9-1) |
| 2. Mike Holmgren, 1992-98 | .643 (9-5) |
| 3. Mike McCarthy, 2006-13 | .600 (6-4) |

►With a win this past Sunday at Minnesota, McCarthy moved ahead of Holmgren for the No. 3 spot in team history as far as overall victories:

| Coach | Overall Wins |
|----------------------------|--------------|
| 1. Curly Lambeau, 1921-49 | 212 |
| 2. Vince Lombardi, 1959-67 | 98 |
| 3. Mike McCarthy, 2006-13 | 85 |
| 4. Mike Holmgren, 1992-98 | 84 |
| 5. Mike Sherman, 2000-05 | 59 |

► McCarthy won his 75th career game (including playoffs) at Detroit in Week 11 of 2012, tying Kansas City's Andy Reid for the fastest to 75 wins among active NFL head coaches. It is the third fastest in team history:

| <u>Coach</u> | Games Needed For 75 Wins |
|---------------------------|--------------------------|
| 1t. Mike McCarthy, GB | 114 |
| 1t. Andy Reid, PHI/KC | 114 |
| 3. Mike Shanahan, OAK/DEN | /WAS 119 |
| 4. Tom Coughlin, JAX/NYG | 140 |

| <u>Coach</u> | Games Needed For 75 Wins |
|-------------------|--------------------------|
| 1. Vince Lombardi | 102 |
| 2. Mike Holmgren | 111 |
| 3. Mike McCarthy | 114 |
| 4. Curly Lambeau | 117 |

- ► McCarthy has guided the Packers to four seasons with 11-plus wins (2007, 2009, 2011-12). That is tied with Lombardi (1961-63, 1966) and Holmgren (1995-98) for the most by a coach in franchise history.
- ► Since McCarthy took over in 2006, the Packers are **tied for No. 2 in the NFL** in regular-season winning percentage:

| <u>Team</u> | Winning Pct. |
|------------------|--------------|
| 1. New England | .783 (94-26) |
| 2t. Green Bay | .664 (79-40) |
| 2t. Indianapolis | .664 (79-40) |
| 4t. Baltimore | .630 (75-44) |
| 4t. New Orleans | .630 (75-44) |

WINNING WAYS

With a win in Week 15 at Chicago in 2012, Green Bay posted its fourth straight 10-win season, tying a franchise record that was done three other times in club annals (1929-32, 1995-98, 2001-04).

► A victory vs. Tennessee in Week 16 brought the Packers' win total from 2009-12 to 47, which ranks second in franchise history:

| Seasons | Regular-Season Wins |
|------------|---------------------|
| 1. 1995-98 | 48 |
| 2. 2009-12 | 47 |
| 3. 1994-97 | 46 |

- ► Green Bay and New England were the only two teams in the league to win at least 10 regular-season games each of the last four seasons (2009-12).
- ► A look at the top regular-season win totals in the league since 2009:

| <u>Team</u> | Regular-Season Wins (Since 2009) |
|----------------|----------------------------------|
| 1. New England | 55 |
| 2. Green Bay | 52 |
| 3. New Orleans | 50 |
| 4. Atlanta | 47 |
| 5. Baltimore | 46 |

- ► The Packers were the only NFC team and one of three teams in the league (Baltimore, New England) to make the playoffs each of the past four seasons (2009-12).
- ► Including playoffs, the Packers have won 57 games since 2009, No. 2 in the league over that span:

| <u>Team</u> | Total Wins (Since 2009) |
|----------------|-------------------------|
| 1. New England | 58 |
| 2. Green Bay | 57 |
| 3. New Orleans | 54 |
| 4. Baltimore | 53 |
| 5. Atlanta | 48 |

► The Packers enter Monday night's contest having won 33 of their last 41 regular-season games, an .805 winning percentage that ranks No. 1 in the NFL over that span.

BEARS AT PACKERS - WEEK 9

STOUT UP FRONT

The Packers have held their opponents to less than 115 net rushing yards in all seven games this season, allowing an average of 83.6 yards per game on the ground. Green Bay is the **only team in the NFL** that hasn't given up 115-plus rushing yards in a game this season.

▶ Green Bay checks in at No. 4 in the league and No. 2 in the NFC in rushing defense through Week 8:

| <u>Team</u> | Rushing Yards Allowed/Game |
|--------------|----------------------------|
| 1. N.Y. Jets | 77.9 |
| 2. Carolina | 79.3 |
| 3. Denver | 81.5 |
| 4. Green Bay | 83.6 |
| 5. Arizona | 88.3 |

► Over its last five games, Green Bay has allowed 387 rushing yards on 107 carries (3.6 avg.), an average of 77.4 yards per game that ranks **No.** 2 in the league since Week 3:

| <u>Team</u> | Rushing Yards/Game (Since Week 3) |
|---------------|-----------------------------------|
| 1. Carolina | 67.2 |
| 2. Green Bay | 77.4 |
| 3. N.Y. Jets | 84.0 |
| 4. Washington | 92.4 |
| 5. Oakland | 93.6 |

- ►The Packers allowed less than 85 rushing yards in four straight games (Weeks 3, 5-7), the longest single-season streak since a seven-game streak in 2009 (Weeks 9-15).
- ► The Packers have allowed 3.70 yards per carry this season, which ranks No. 10 in the NFL through Week 8.
- ► Green Bay's defense has limited the number of explosive gains this season, allowing just 15 runs of 10-plus yards in the opening seven games:

| Team 10-Y | ard Runs |
|--------------------------------------|----------|
| 1. N.Y. Jets | 12 |
| 2. Oakland | 13 |
| 3t. Baltimore, Cleveland, Pittsburgh | 14 |
| 6. Green Bay | 15 |

- ▶The Packers led the league in rushing defense in 2009 by allowing an average of 83.3 yards per game that set a franchise record. Green Bay ranked No. 18 in 2010 (114.9 ypg), No. 14 in 2011 (111.8 ypg) and No. 17 last season (118.5 ypg).
- ► A look at Green Bay's regular-season record since 2009 by rushing yards allowed:

| Rushing Yards Allowed | GB Record Since 2009 |
|-----------------------|----------------------|
| Less than 75 | 16-3 (.842) |
| 75-99 | 13-4 (.765) |
| 100-124 | 15-4 (.789) |
| 125-149 | 4-3 (.571) |
| 150-plus | 4-5 (.444) |

KEEPING THEM OUT

Since defensive coordinator **Dom Capers** joined the staff in 2009, the Packers have been one of the best defenses in the league when it comes to points and touchdowns allowed.

►The Packers rank No. 4 in the league in both scoring defense and overall touchdowns allowed since 2009:

| <u>Team</u> | Points Allowed/Game |
|------------------|---------------------|
| 1. Pittsburgh | 17.6 |
| 2. San Francisco | 17.7 |
| 3. Baltimore | 18.2 |
| 4. Green Bay | 19.6 |
| 5. New England | 19.7 |

| <u>Team</u> | Overall TDs Allowed |
|------------------|---------------------|
| 1. Baltimore | 126 |
| 2. Pittsburgh | 131 |
| 3. San Francisco | 134 |
| 4. Green Bay | 158 |
| 5. Miami | 160 |

► Green Bay's defense has been particularly stingy when it comes to rushing TDs given up, ranking tied for No. 3 in the NFL in that category since '09:

| <u>Team</u> | Rushing TDs Allowed |
|------------------|---------------------|
| 1. Pittsburgh | 37 |
| 2. San Francisco | 38 |
| 3t. Green Bay | 39 |
| 3t. Baltimore | 39 |
| 5. New England | 43 |

- ► The Packers have allowed an average of 22.6 points per game this season, which ranks No. 16 in the league.
- The Packers allowed 101 touchdowns from 2009-11, the fewest allowed by the team over a three-year span since Green Bay gave up 99 touchdowns from 2001-03.
- ► Green Bay ranked No. 11 in 2012 (21.0 ppg) and No. 19 in 2011 (22.4 ppg).
- ► That came on the heels of a 2010 Super Bowl campaign that saw Green Bay finish No. 2 in the NFL at 15.0 points per game, the team's best scoring-defense mark since its Super Bowl title team of 1996 (13.1 ppg.).
- ► It was the second consecutive top-10 finish in scoring defense for the Packers after they ranked No. 7 in the league in 2009 at 18.6 ppg.
- ► Green Bay is 56-9 (.862) under Head Coach **Mike McCarthy** when it allows 20 or fewer points and 74-18 (.804) when it allows less than 30 points. A look at the Packers' regular-season record **since 2006** by points allowed:

| Points Allowed | GB Record Since 2006 |
|----------------|----------------------|
| 10 or less | 21-1 (.955) |
| 11-20 | 35-8 (.814) |
| 21-29 | 18-9 (.667) |
| 30-plus | 5-22 (.185) |



DIFFERENTIAL MAKES A DIFFERENCE

Green Bay has finished in the top 10 in the league in turnover differential each of the past six seasons (2007-12), the only team in the NFL to accomplish that feat over that span. The Packers have a minus-2 turnover differential through seven games this season.

► A look at where Green Bay ranks in the category since 2009:

| <u>Team</u> | Turnover Margin (Since 2009) |
|------------------|------------------------------|
| 1. New England | plus-83 |
| 2. Green Bay | plus-63 |
| 3. San Francisco | plus-49 |

- ► Green Bay has won the turnover battle or come out even in 34 of its last 41 games (Week 1 vs. San Francisco, Week 4 vs. New Orleans, Week 12 at the N.Y. Giants, Week 15 at Chicago, Week 17 at Minnesota last season, Week 1 at San Francisco and Week 6 at Baltimore this season the lone exceptions over that span).
- ►The Packers were the only team in the NFL in 2011 to either win the turnover battle or came out even in the category in every game.
- ► Green Bay ranked **No. 2 in the league** in 2011 with a plus-24 turnover differential, trailing only San Francisco (plus-28). That mark was tied for No. 2 in franchise history. Two of the top five ratios have come under Head Coach **Mike McCarthy**:

| <u>Season</u> | Turnover Margin |
|---------------|-----------------|
| 1. 1943 | plus-26 |
| 2t. 1941 | plus-24 |
| 2t. 1965 | plus-24 |
| 2t. 2009 | plus-24 |
| 2t. 2011 | plus-24 |

▶ During McCarthy's tenure, the Packers have a 57-6 (.905) regularseason record when they come out ahead in the game in turnover ratio, and a 9-24 (.273) mark when they lose the takeaway battle:

| Turnover Margin | GB Record Since 2006 |
|------------------|----------------------|
| minus-3 or worse | 0-2 (.000) |
| minus-2 | 2-9 (.182) |
| minus-1 | 7-13 (.350) |
| even | 13-10 (.565) |
| plus-1 | 26-3 (.897) |
| plus-2 | 14-1 (.933) |
| plus-3 or better | 17-2 (.895) |
| | |

2013 HONOR ROLL

K Mason Crosby

NFC Special Teams Player of the Week - Week 5 (vs. Detroit)

QB Aaron Rodgers

NFC Offensive Player of the Week – Week 2 (vs. Washington) FedEx Air NFL Player of the Week – Week 2 (vs. Washington)

RB James Starks

FedEx Ground NFL Player of the Week – Week 2 (vs. Washington)

PICKING PACK

The Packers have finished in the top eight in the league in INTs every season under Head Coach **Mike McCarthy** (2006-12), the **only team in the league** to do so over that span. Green Bay has three interceptions this season.

▶The Packers rank No. 4 in the NFL with 52 interceptions since 2011:

| <u>Team</u> | Interceptions (Since 2011) |
|--------------------------|----------------------------|
| 1. Chicago | 54 |
| 2t. New England, Seattle | 53 |
| 4. Green Bay | 52 |

- ►In 2011, the Packers led the league in interceptions (31) for the second time in three seasons (2009).
- ► Green Bay's interception total in 2011 was the best by the team since the 1970 AFL-NFL merger and the most since the Packers also recorded 31 INTs in 1962. A look at the best team totals since 1970:

| <u>Season</u> 1. 2011 | Interceptions 31 |
|--------------------------|---------------------|
| 2t. 1981 | 30 |
| 2t. 2009 | 30 |

- ▶The Packers' two INTs for touchdowns in Week 9 at San Diego in 2011 gave them three for the season, their franchise-record fourth straight season recording at least three interception returns for TDs. The last NFL team to register four straight seasons with at least three INT returns for TDs was the Los Angeles Rams from 1983-86.
- ►The Packers' 1,948 INT return yards from 2008-11 were the most by an NFL team over a four-year period since the merger. A look at where Green Bay ranks in several interception categories since 2008:

| Team 1. Green Bay 2t. Chicago 2t. New England | Interceptions 128 110 110 |
|--|---|
| <u>Team</u> 1. Chicago 2. Green Bay 3. Tampa Bay | Interception TDs 18 17 15 |
| <u>Team</u> 1. Green Bay 2. Tampa Bay 3. Chicago | INT Return Yardage 2,211 1,719 1,713 |

▶ During McCarthy's tenure, the Packers have a 43-7 (.860) regularseason record when they post at least two INTs. A look at Green Bay's record since 2006 by the number of interceptions they had in the game:

| <u>Interceptions</u> | GB Record Since 2006 |
|----------------------|----------------------|
| Zero | 9-19 (.321) |
| One | 27-14 (.659) |
| Two | 25-4 (.862) |
| Three | 11-3 (.786) |
| Four-plus | 7-0 (1.000) |

BEARS AT PACKERS - WEEK 9

TAKE IT AWAY NOW

Since Head Coach **Mike McCarthy** took over in 2006, Green Bay has been one of the most productive teams in the league when it comes to taking the ball away from its opponents.

►This season, Green Bay has recorded seven takeaways in the first six games. The Packers have generated 229 takeaways since '06, No. 3 in the league over that span:

| <u>Team</u> | Total Takeaways Since 2006 |
|----------------|----------------------------|
| 1. Chicago | 265 |
| 2. New England | 245 |
| 3. Green Bay | 229 |
| 4. Arizona | 222 |
| 5. N.Y. Giants | 217 |

► Since **Dom Capers** took over as defensive coordinator in 2009, the Packers have posted at least 32 takeaways in three of four seasons (2009-11):

| <u>Team</u> | Total Takeaways Since 2009 |
|------------------|----------------------------|
| 1. New England | 157 |
| 2. Chicago | 156 |
| 3. N.Y. Giants | 142 |
| 4. Green Bay | 140 |
| 5. San Francisco | 134 |

- ► Green Bay's takeaway total of 110 from 2009-11 was the best three-year mark by the club since it generated 116 turnovers from 2001-03.
- ► The Packers have a **55-13 record** (.809) when they record **at least two takeaways** in a game under McCarthy. A look at the Packers' record by the number of takeaways they have had in a game since 2006:

| Takeaways In Game | GB Record Since 2006 |
|-------------------|----------------------|
| None | 3-14 (.176) |
| One | 21-13 (.618) |
| Two | 24-7 (.774) |
| Three-plus | 31-6 (.838) |

- ► Since 2008, the Packers have registered at least 100 takeaway points in four of five seasons. The lone exception was in 2012, when Green Bay registered 53 takeaway points. Green Bay has 23 takeaway points this season.
- ► A glance at the top takeaway point totals in the league since 2008:

| <u>Team</u> | Takeaway Points (Since 2008) |
|----------------|------------------------------|
| 1. New England | 611 |
| 2. Green Bay | 570 |
| 3. New Orleans | 555 |
| 4. Baltimore | 545 |
| 5. Chicago | 539 |

► The Packers have finished in the top five in the league in takeaway points in four of the last five seasons, checking in at No. 1 in 2008 (124 points), tied for No. 1 in 2009 (141 points), No. 5 in 2010 (111 points) and No. 5 in 2011 (118 points).

POUNDING IT OUT

After falling a yard shy of the 100-yard mark in Week 5 vs. Detroit, RB **Eddie Lacy** posted his first career 100-yard rushing game with a 120-yard effort at Baltimore in Week 6.

- ► Lacy finished with 94 rushing yards this past Sunday at Minnesota, his fourth straight game with at least 80 rushing yards. He became the **first Green Bay rookie in franchise history** to register 80-plus rushing yards in four consecutive games.
- ► Lacy has 446 rushing yards this season, despite missing most of the Week 2 game vs. Washington and all of Week 3 at Cincinnati due to a concussion. He ranks No. 1 in the league among rookies in rushing yards this season:

| <u>Rookie</u> 1. Eddie Lacy, GB | Rushing Yards 446 |
|------------------------------------|----------------------|
| 2. Zac Stacy, STL | 348 |
| 3. Andre Ellington, ARI | 333 |

► Lacy already ranks No. 5 in franchise history for the most rushing yards in a season by a Green Bay rookie:

| <u>Rookie</u> | Rushing Yards |
|---------------------------|---------------|
| 1. John Brockington, 1971 | 1,105 |
| 2. Samkon Gado, 2005 | 582 |
| 3. Gerry Ellis, 1980 | 545 |
| 4. Kenneth Davis, 1986 | 519 |
| 5. Eddie Lacy, 2013 | 446 |

- ► With Lacy's last three games and RB **Johnathan Franklin's** 103-yard effort at Cincinnati in Week 3, the Packers have had a rookie RB post at least 80 yards rushing in five consecutive games for the **first time in franchise history**. The previous record was three games in 1971.
- ► Lacy has rushed for 395 yards over the last four games, **No. 1 in the NFL** over that span:

| <u>Player</u> | Rushing Yards (Since Week 5) | |
|-----------------------|------------------------------|--|
| 1. Eddie Lacy, GB | 395 | |
| 2. Jamaal Charles, KC | 346 | |
| 3. Zac Stacy, STL | 344 | |

- ► When Lacy got the start in Week 1 at San Francisco, he became just the third Green Bay rookie to start at running back in a season opener since the 1970 AFL-NFL merger.
- ► A look at the three Green Bay rookies who have started at RB in the season opener since the 1970 merger:

| <u>Player</u> | Date/Opponent |
|------------------|---------------------------------|
| John Brockington | Sept. 19, 1971, vs. N.Y. Giants |
| Brandon Jackson | Sept. 9, 2007, vs. Philadelphia |
| Eddie Lacy | Sept. 8, 2013, at San Francisco |

► Lacy posted an even more rare feat when he scored on a 2-yard run in the fourth quarter. According to the Elias Sports Bureau, he became the first Packer running back to record a rushing touchdown in his first career game since RB Ralph Earhart did so on a 72-yard run against the Boston Yanks on Sept. 17, 1948.





AMONG THE LEADERS

Through Week 8 this season, QB **Aaron Rodgers** once again finds himself among the league leaders in several categories:

| <u>Quarterback</u> | Passer Rating |
|------------------------|---------------|
| 1. Peyton Manning, DEN | 119.4 |
| 2. Philip Rivers, SD | 111.1 |
| 3. Drew Brees, NO | 109.2 |
| 4. Aaron Rodgers, GB | 108.0 |
| 5. Tony Romo, DAL | 101.7 |

| Quarterback Pas | ssing TDs |
|---|-----------|
| 1. Peyton Manning, DEN | 29 |
| 2. Drew Brees, NO | 19 |
| 3. Tony Romo, DAL | 18 |
| 4t. Andy Dalton, CIN; Matthew Stafford, DET | Γ 16 |
| 6t. Aaron Rodgers, GB; Philip Rivers, SD | 15 |

| <u>Quarterback</u> | Passing Yards/Game |
|--------------------------|--------------------|
| 1. Peyton Manning, DEN | 364.88 |
| 2. Drew Brees, NO | 327.14 |
| 3. Matthew Stafford, DET | 327.13 |
| 4. Matt Ryan, ATL | 317.57 |
| 5. Aaron Rodgers, GB | 313.00 |

| <u>Quarterback</u> | Yards/Attempt |
|------------------------|---------------|
| 1. Aaron Rodgers, GB | 8.80 |
| 2. Peyton Manning, DEN | 8.77 |
| 3. Michael Vick, PHI | 8.62 |

| <u>Quarterback</u> | Yards/Completion |
|-------------------------|------------------|
| 1. Michael Vick, PHI | 15.78 |
| 2. Colin Kaepernick, SF | 14.02 |
| 3. Aaron Rodgers, GB | 13.12 |

| <u>Quarterback</u> | 25-Yard Passes |
|------------------------|----------------|
| 1. Peyton Manning, DEN | 26 |
| 2. Aaron Rodgers, GB | 23 |
| 3. Drew Brees, NO | 21 |

| <u>Quarterback</u> | Completion Pct. |
|------------------------|-----------------|
| 1. Philip Rivers, SD | 73.9 |
| 2. Peyton Manning, DEN | 71.2 |
| 3. Drew Brees, NO | 67.5 |
| 4. Matt Ryan, ATL | 67.2 |
| 5. Aaron Rodgers, GB | 67.1 |

- ► Rodgers' passing-yardage total of 2,191 is the second most by a quarterback in franchise history through the first seven games of the season, trailing only his output two seasons ago (2,372 in 2011).
- ► Rodgers led the league in passer rating (108.0) for the second consecutive season in 2012, becoming the first QB to do so since Peyton Manning led the NFL in the category in three straight seasons (2004-06).

► Rodgers' combined passer rating of 114.9 from 2011-12 was the best two-season passer rating in NFL history (min. 700 att.):

| <u>Quarterback</u> | Passer Rating |
|---------------------------------|---------------|
| 1. Aaron Rodgers, GB, 2011-12 | 114.9 |
| 2. Peyton Manning, IND, 2004-05 | 113.0 |
| 3. Aaron Rodgers, 2010-11 | 112.1 |

► With 39 TD passes on the season in 2012, Rodgers now has two of the top three single-season totals in franchise annals:

| Quarterback | Passing TDs |
|-------------------------|-------------|
| 1. Aaron Rodgers, 2011 | 45 |
| 2t. Aaron Rodgers, 2012 | 39 |
| 2t. Brett Favre, 1996 | 39 |

- ▶ Rodgers threw 25 TD passes in the first nine games last season, the second straight year he had thrown 25-plus TDs in the opening nine contests. He is the only quarterback in NFL history to post 25-plus TD passes in his team's first nine games in two different seasons (28 TD passes in 2011).
- ► The Packers have averaged 28.25 points per game in Rodgers' 85 career regular-season starts, No. 1 among QBs since 1950 (min. 50 starts):

| Quarterback | Points Per Game |
|------------------------------|-----------------|
| 1. Aaron Rodgers, GB | 28.25 |
| 2. Tom Brady, NE | 27.77 |
| 3. Norm Van Brocklin, LA/PHI | 27.14 |

► A look at where Rodgers ranks in several categories **since 2011** (min. 1,000 attempts):

| <u>Quarterback</u> 1. Aaron Rodgers, GB | Passer Rating 113.6 |
|--|------------------------|
| 2. Drew Brees, NO | 104.4 |
| 3. Tony Romo, DAL | 97.0 |

| <u>Quarterback</u> | Touchdowns |
|----------------------|-------------------|
| 1. Drew Brees, NO | 108 |
| 2. Aaron Rodgers, GB | 99 |
| 3. Tom Brady, NE | 82 |

| Quarterback | Yards/Attempt |
|----------------------|---------------|
| 1. Aaron Rodgers, GB | 8.54 |
| 2. Drew Brees, NO | 8.10 |
| 3. Cam Newton, CAR | 7.87 |

| Quarterback | Completion Pct. |
|----------------------|-----------------|
| 1. Aaron Rodgers, GB | 67.6 |
| 2. Drew Brees, NO | 67.1 |
| 3. Tony Romo, DAL | 65.9 |

| Quarterback | TD/INT Ratio |
|----------------------|---------------|
| 1. Aaron Rodgers, GB | 5.50 (99/18) |
| 2. Tom Brady, NE | 3.15 (82/26) |
| 3. Drew Brees, NO | 2.84 (108/38) |

BEARS AT PACKERS - WEEK 9

A RATINGS SUCCESS

Since taking over as the starter in 2008 (85 starts), **QB Aaron Rodgers** has posted more 100-plus passer rating games (min. 15 attempts) than any other quarterback in the league:

| Quarterback | 100-Rating Games (Since '08) |
|----------------------|------------------------------|
| 1. Aaron Rodgers, GB | 51 |
| 2. Drew Brees, NO | 48 |
| 3. Philip Rivers, SD | 43 |

▶ Rodgers' 43 games with a 100-plus rating in his first 75 career starts set an NFL record among QBs whose careers started since 1970:

| <u>Quarterback</u> | 100-Rating Games (First 75 Starts) |
|----------------------|------------------------------------|
| 1. Aaron Rodgers, | GB 43 |
| 2. Tony Romo, DAL | 40 |
| 3. Philip Rivers, SD | 36 |

- ► Rodgers posted a 100-plus passer rating in 12 consecutive games (Games 1-12) in 2011, a streak that **topped the NFL single-season mark** of nine set by Colts QB Peyton Manning in 2004.
- ► A look at where Rodgers' ranks in the NFL **since 2011** (min. 15 att.):

| <u>Quarterback</u> | 100-rating games |
|----------------------|------------------|
| 1. Aaron Rodgers, GB | 26 |
| 2. Drew Brees, NO | 24 |
| 3. Tom Brady, NE | 22 |

| Quarterback 1 | 30-rating games |
|--|-----------------|
| 1. Aaron Rodgers, GB | 11 |
| 2. Drew Brees, NO | 7 |
| 3t. M.Ryan, ATL; T.Romo, DAL; P.Mannin | g, DEN 6 |

PICKING UP YARDS

QB **Aaron Rodgers** once again finds himself among the league leaders in yards per attempt, with his 8.80-yard average checking in at **No. 1 in the league this season** through Week 8.

► Rodgers ranks No. 3 in the category in NFL history (min. 1,500 attempts):

| Quarterback | Yards/Attempt (Career) |
|----------------------|------------------------|
| 1. Otto Graham, CLE | 8.63 |
| 2. Sid Luckman, CHI | 8.42 |
| 3. Aaron Rodgers, GB | 8.19 |

- ▶ Rodgers has finished in the top 10 in the category each season since he became the starter in 2008, one of only two QBs (Texans QB Matt Schaub) in the league to do so over that span. Rodgers finished in the top five in every season but one (9th in 2008).
- ► Rodgers posted a career-best average of 9.25 yards per attempt in 2011, the fourth-best single-season mark by an NFL quarterback since the merger behind only Rams QB Kurt Warner (9.88 in 2000), Falcons QB Chris Chandler (9.65 in 1998) and Raiders QB Ken Stabler (9.41 in 1976).
- ► In 85 career starts, Rodgers has posted an average of 8.00 yards per attempt or better in 49 of those games. The Packers have a 40-9 record (.816) in those contests.

TAKING HIS PLACE AMONG THE GAME'S BEST

Rodgers surpassed the 1,500-attempt plateau for his career in 2010, the benchmark to qualify for passer rating in the NFL record book.

► Rodgers has completed 1,919 of 2,914 passes (65.9 percent) in his career for 23,852 yards and 186 touchdowns with 50 interceptions for a 105.2 passer rating in the regular season, No. 1 in NFL history:

| <u>Quarterback</u> 1. Aaron Rodgers, GB | Career Passer Rating 105.2 |
|--|-------------------------------|
| 2. Steve Young, TB/SF | 96.8 |
| 3. Peyton Manning, IND/DEN | 96.7 |
| 4. Tony Romo, DAL | 96.1 |
| 5. Philip Rivers, SD | 95.6 |

- ►With his league-leading 108.0 passer rating last season, Rodgers became only the **second quarterback in NFL history** to register four straight 100-plus passer rating seasons, joining 49ers QB Steve Young (1991-94).
- ►With 4,295 passing yards in 2012, Rodgers brought his total in five seasons as a starter to 21,332. That ranks **No. 1 in NFL history** for the most passing yards by a QB in his first five seasons as a starter, topping the previous mark held by Peyton Manning (20,618, 1998-2002).
- ►In 85 career regular-season starts, Rodgers has eclipsed the century mark in passer rating 51 times and recorded 31 games of 300-plus vards.
- ►Where Rodgers ranks among active NFL quarterbacks since he took over as the starter in 2008 (min. 1,000 attempts):

| or do the starter in 2000 (min. 1,000 attempto). | | |
|---|--|--|
| Quarterback 1. Drew Brees, NO 2. Aaron Rodgers, GB 3. Philip Rivers, SD | Passing Yards 27,020 23,523 23,335 | |
| Quarterback 1. Drew Brees, NO 2. Aaron Rodgers, GB 3. Philip Rivers, SD | <u>Passing TDs</u> 209 185 160 | |
| Quarterback 1. Aaron Rodgers, GB 2. Drew Brees, NO 3. Peyton Manning, IND/DEN | Passer Rating 105.9 101.1 100.6 | |
| Quarterback 1. Aaron Rodgers, GB 2. Philip Rivers, SD 3. Drew Brees, NO | <u>Yards/Attempt</u> 8.24 8.15 7.94 | |
| Quarterback 1. Tom Brady, NE 2. Aaron Rodgers, GB 3. Sam Bradford, STL | 1.6 1.7 2.2 | |
| Quarterback 1. Drew Brees, NO 2. Aaron Rodgers, GB 3. Philip Rivers, SD | 25-Yard Passes 214 206 186 | |
| Quarterback 1. Michael Vick, PHI 2. Cam Newton, CAR 3. Aaron Rodgers, GB | Rushing Yards 2,000 1,676 1,501 | |





TAKING CARE OF THE BALL

Since taking over as the starter in 2008, QB **Aaron Rodgers** has been one of the best in the league when it comes to limiting interceptions.

► Rodgers has thrown just 49 interceptions as a starter. His career INT percentage of 1.72 (50 INTs on 2,914 attempts) ranks **No. 1 in NFL history** (min. 1,500 attempts):

| <u>Quarterback</u> | Career INT Pct. |
|------------------------------------|-----------------|
| 1. Aaron Rodgers, GB | 1.72 |
| 2. Tom Brady, NE | 2.06 |
| 3. Neil O'Donnell, PIT/NYJ/CIN/TEN | 2.11 |

▶ Rodgers also ranks **No. 1 in league annals** in career TD/INT ratio:

| <u>Quarterback</u> | TD/INT Ratio |
|-----------------------|----------------|
| 1. Aaron Rodgers, GB | 3.72 (186/50) |
| 2. Tom Brady, NE | 2.66 (343/129) |
| 3. Steve Young, TB/SF | 2.17 (232/107) |

- ► At the time of Rodgers' 150th career TD pass (Week 7 last season), he had thrown just 42 career INTs. That easily bested Dolphins QB Dan Marino's **NFL record** of 69 INTs at the time of his 150th career TD pass.
- ► Rodgers holds two of the three lowest interception-percentage marks (min. 200 attempts) in a season in team history:

| <u>Quarterback</u> | Season INT Pct. |
|-------------------------|-------------------------|
| 1t. Aaron Rodgers, 2011 | 1.20 (6 INTs, 502 att.) |
| 1t. Bart Starr, 1966 | 1.20 (3 INTs, 251 att.) |
| 3. Aaron Rodgers, 2009 | 1.29 (7 INTs, 541 att.) |

▶ Rodgers **leads the league** with 47 zero-interception games since 2008:

| <u>Quarterback</u> 1. Aaron Rodgers, GB | Zero-INT Games 47 |
|--|----------------------|
| 2. Joe Flacco, BAL | 43 |
| 3. Tom Brady, NE | 42 |

- ▶Rodgers saw his streak of 41 straight regular-season starts without a two-INT game come to an end in Week 3 at Cincinnati, the longest streak by an NFL QB since the 1970 AFL-NFL merger. The previous record was 27 straight games by QB Neil O'Donnell from 1997-99.
- ►In Week 1 at San Francisco, Rodgers' streak of 159 consecutive passing attempts in the regular season without an interception came to an end. It is tied for the fourth-longest streak in team history.

HITTING HIS MARK

QB **Aaron Rodgers** completed 371 of 552 passes last season, a 67.2 completion percentage that ranked **No. 3 in the league**.

► Rodgers set a single-season franchise record with his 68.3 completion percentage (343-502) in 2011. He holds the top two and three of the top four single-season marks in team annals:

| Quarterback 1. Aaron Rodgers, 2011 | Completion Pct. 68.3 |
|---|-------------------------|
| 2. Aaron Rodgers, 2012 | 67.2 |
| 3. Brett Favre, 2007 4. Aaron Rodgers, 2010 | 66.5 65.7 |
| 5. Brett Favre, 2003 | 65.3 |

► Rodgers ranks **No. 3 in NFL history** in career completion percentage (min. 1,500 attempts), connecting on 1,919 of 2,914 attempts:

| Quarterback | Career Completion Pct. |
|-----------------------------|------------------------|
| 1. Chad Pennington, NYJ/MIA | 66.0 |
| 2. Aaron Rodgers, GB | 65.9 |
| 3. Drew Brees, SD/NO | 65.7 |

► Rodgers finished last season with 371 completions, one shy of the single-season franchise mark:

| Quarterback | Completions |
|------------------------|--------------------|
| 1. Brett Favre, 2005 | 372 |
| 2. Aaron Rodgers, 2012 | 371 |
| 3. Brett Favre, 1994 | 363 |

► In Week 3 at Cincinnati, Rodgers moved past Bart Starr (1,808) for No. 2 on the all-time franchise list behind only Brett Favre (5,377).

THIRD DOWN IS THE CHARM

In Sunday's win at Minnesota, QB **Aaron Rodgers** posted a perfect 158.3 passer rating on third down for the third time in his career, connecting on all 10 of his passes for 172 yards and two TDs.

► A glance at where Rodgers ranks on third down in several categories since 2009 (min. 250 attempts):

| Quarterback 1. Aaron Rodgers, GB 2. Tom Brady, NE 3. Drew Brees, NO | Passer Rating 111.7 104.3 104.3 |
|--|--|
| Quarterback 1. Tom Brady, NE 2. Aaron Rodgers, GB 3. Ben Roethlisberger, PIT | TD/INT Ratio 8.17 (49/6) 4.60 (46/10) 2.69 (35/13) |
| Quarterback 1. Aaron Rodgers, GB 2. Drew Brees, NO 3. Philip Rivers, SD | <u>Yards/Attempt</u> 9.20 8.35 8.32 |
| Quarterback 1t. Aaron Rodgers, GB 1t. Eli Manning, NYG 3. Philip Rivers, SD | 25-Yard Passes 58 58 50 |

- ► Rodgers has completed 43 of 69 passes for 618 yards and three TDs with two INTs for a 93.8 passer rating on third down this season.
- ▶In 2012, Rodgers threw for 1,298 yards and nine TDs with one INT on 92-of-144 passing (63.9 percent) on third down. He ranked No. 1 in the league in third-down passer rating (110.8), No. 1 in yards per attempt (9.01) on third down and No. 2 in 25-yard passes (15) on third down.
- ▶In '09, Rodgers ranked No. 1 in the NFL with a 133.5 rating. No other quarterback in the league threw for as many yards (1,710) or touchdowns (14) on third down as Rodgers, and his passer rating was the best in the NFL since Kurt Warner's 137.3 rating in 1999 with St. Louis.
- ► In 85 career regular-season starts, Rodgers has posted a 100-plus passer rating on third down in 48 of those contests.

BEARS AT PACKERS - WEEK 9

COOL UNDER FIRE

For just the third time as a starter and the first time since Dec. 27, 2009, vs. Seattle, QB **Aaron Rodgers** posted a perfect 158.3 passer rating against the blitz against the Vikings this past Sunday.

- ► Rodgers completed all five of his passes for 109 yards and a TD against the blitz (when a defender not lined up on the line of scrimmage rushes the QB, or more than four players rush the QB) for the perfect rating.
- ► A look at where Rodgers ranked in three categories against the blitz in **2012** (min. 60 attempts):

| Quarterback 1. Robert Griffin III, WAS 2. Alex Smith, SF 3. Tom Brady, NE 4. Aaron Rodgers, GB | Passer Rating 142.9 127.4 119.5 117.4 |
|---|---------------------------------------|
| Quarterback 1. Tom Brady, NE 2. Aaron Rodgers, GB 3t. Andy Dalton, CIN; Peyton Manning | Passing TDs 15 14 g, DEN 11 |
| Quarterback1. Robert Griffin III, WAS2. Aaron Rodgers, GB3. Alex Smith, SF | 12.9 11.0 10.3 |

- ►In 85 career starts, Rodgers has posted a 100-plus passer rating against the blitz 42 times (31-11 record in those games). That includes 23 games with a 125-plus rating.
- ►In seven games this season, Rodgers has a 100.0 rating against the blitz, connecting on 32 of 59 passes for 526 yards and four TDs with one INT.
- ►A glance at where some of Rodgers' numbers against the blitz rank among active quarterbacks **since 2009** (according to STATS LLC, min. 300 attempts):

| Quarterback 1. Aaron Rodgers, GB 2. Tom Brady, NE 3. Drew Brees, NO | Passer Rating 112.9 103.9 103.1 |
|---|--|
| Quarterback1. Aaron Rodgers, GB2. Peyton Manning, IND/DEN3. Eli Manning, NYG | TD Percentage 7.61 6.64 6.57 |
| Quarterback 1. Aaron Rodgers, GB 2. Philip Rivers, SD 3. Drew Brees, NO | Yards/Attempt 9.49 8.84 8.43 |
| Quarterback 1. Aaron Rodgers, GB 2. Philip Rivers, SD 3. Eli Manning, NYG | 25-Yard Passes 68 66 64 |

▶In 2011, Rodgers ranked **No. 1 in the NFL** against the blitz with a 131.4 passer rating (85 of 125, 1,500 yards, 11 TDs, two INTs). He also led the league with an average of 12.0 yards per attempt vs. the blitz.

►The top seasons against the blitz in the NFL since 1993 (according to STATS LLC):

| <u>Quarterback</u> | Passer Rating |
|----------------------------------|---------------|
| 1. Robert Griffin III, WAS, 2012 | 142.9 |
| 2. Peyton Manning, IND, 2004 | 136.8 |
| 3. Aaron Rodgers, GB, 2011 | 131.4 |
| <u>Quarterback</u> | Yards/Attempt |
| 1. Aaron Rodgers, GB, 2011 | 12.00 |
| 2. Robert Griffin III, WAS, 2012 | 10.57 |
| 3. Ben Roethlisberger, PIT, 2004 | 10.48 |

IN THE ZONE

QB **Aaron Rodgers** has been one of the most efficient signal-callers in the league in the red zone since taking over as the starter, and he is off to another strong start in 2013 in that area, connecting on 24 of 36 passes for 152 yards and 10 TDs with no INTs.

► A glance at where some of Rodgers' numbers inside the 20 rank through Week 8 (min. 20 attempts):

| Quarterback | Red-Zone Rating |
|------------------------|-----------------|
| 1. Peyton Manning, DEN | 127.2 |
| 2. Aaron Rodgers, GB | 114.8 |
| 3. Drew Brees, NO | 108.4 |

| <u>Quarterback</u> | Completion Pct. |
|------------------------|-----------------|
| 1. Peyton Manning, DEN | 79.3 |
| 2. Ryan Tannehill, MIA | 67.9 |
| 3. Aaron Rodgers, GB | 66.7 |

- ► Among QBs with 50-plus attempts, Rodgers ranked No. 2 in the NFL in red-zone rating last season (109.9), No. 2 in 2011 (107.0), No. 3 in 2010 (107.4), No. 4 in 2009 (107.7) and No. 2 in 2008 (106.8).
- ►A look at where Rodgers ranks among active quarterbacks (min. 150 attempts) in three red-zone categories since 2008:

| Quarterback | Red-Zone Rating |
|----------------------------|------------------------|
| 1. Aaron Rodgers, GB | 108.4 |
| 2. Peyton Manning, IND/DEN | 107.3 |
| 3. Drew Brees, NO | 101.5 |

| <u>Quarterback</u> | Red-Zone TDs |
|------------------------|--------------|
| 1. Drew Brees, NO | 137 |
| 2. Aaron Rodgers, GB | 118 |
| 3. Peyton Manning, DEN | 113 |

| l | TD/INT Ratio (min. 30 TDs) |
|-------------------------------|----------------------------|
| 1. Aaron Rodgers, GB | 59.50 (118/2) |
| 2. Peyton Manning, IND/DEN | 28.25 (113/4) |
| 3. Jason Campbell, WAS/OAK/Ci | HI/CLE 22.00 (44/2) |

► In 85 career starts, Rodgers has posted a 100-plus rating in the red zone in 52 of those games.



BIG-PLAY WAYS

WR **Jordy Nelson** leads the team in all three receiving categories this season with 39 receptions for 649 yards (16.6 avg.) and seven TDs. His average of 92.7 receiving yards per game ranks No. 3 in the NFL:

| <u>Player</u> | Receiving Yards/Game |
|------------------------|----------------------|
| 1. Calvin Johnson, DET | 117.3 |
| 2. Josh Gordon, CLE | 97.0 |
| 3. Jordy Nelson, GB | 92.7 |
| 4. A.J. Green, CIN | 91.8 |
| 5t. Antonio Brown, PIT | 90.0 |
| 5t. Jimmy Graham, NO | 90.0 |

▶ Nelson is tied for No. 5 in the NFL this season with his seven TD grabs:

| <u>Player</u> <u>Rec</u> | eiving TDs |
|---|------------|
| 1. Wes Welker, DEN | 9 |
| 2t. Dez Bryant, DAL; Jimmy Graham, NO; | 8 |
| Julius Thomas, DEN | |
| 5t. Jordy Nelson, GB; Vernon Davis, SF; | 7 |
| Calvin Johnson, DET; Marvin Jones, CIN | |

► Nelson has an average of 17.0 yards per catch since 2011, **No. 3 in the league** over that span among players with 120-plus receptions:

| Player 1. Vincent Jackson, SD/TB 2. Torrey Smith, BAL 3. Jordy Nelson, GB | Receiving Avg. 18.0 17.9 17.0 |
|---|---|
| 4. Calvin Johnson, DET | 16.9 |
| 5. Steve Smith, CAR | 15.8 |

Nelson has nine catches of 25-plus yards this season, which is tied for No. 1 in the NFL through Week 8:

| <u>Player</u> 1t. Jordy Nelson, GB | 25-Yard Catches |
|---------------------------------------|-----------------|
| 1t. DeSean Jackson, PHI | 9 |
| 1t. Alshon Jeffery, CHI | 9 |
| 1t. Demaryius Thomas, DEN | 9 |
| 5. Torrey Smith, BAL | 8 |

▶ Nelson is tied for No. 7 in the NFL in 25-yard catches since 2011:

| <u>Player</u> 1. Calvin Johnson, DET | 25-Yard Catches 45 |
|---|-----------------------|
| 2. Vincent Jackson, SD/TB | 35 |
| 3. Demaryius Thomas, DEN | 34 |
| 4. A.J. Green, CIN | 33 |
| 5t. Brandon Marshall, MIA/CHI | 32 |
| 5t. Torrey Smith, BAL | 32 |
| 7t. Jordy Nelson, GB | 31 |
| 7t. Dez Bryant, DAL | 31 |
| 7t. Victor Cruz, NYG | 31 |
| 7t. Julio Jones, ATL | 31 |

▶ Nelson is tied for No. 1 in the NFL in TD catches since 2011:

| <u>Player</u> | Receiving TDs |
|-------------------------|---------------|
| 1t. Jordy Nelson, GB | 29 |
| 1t. Dez Bryant, DAL | 29 |
| 3t. Jimmy Graham, NO | 28 |
| 3t. Rob Gronkowski, NE | 28 |
| 3t. Calvin Johnson, DET | 28 |

▶ Nelson ranks **No. 2 in the league** in TD catches at home since 2011:

| <u>Player</u> | Receiving TDs (Home) |
|------------------------|----------------------|
| 1. Jimmy Graham, NO | 20 |
| 2. Jordy Nelson, GB | 17 |
| 3t. Dez Bryant, DAL | 16 |
| 3t. Rob Gronkowski, NE | 16 |

- ▶ In his last 16 games played at Lambeau Field, Nelson has caught at least one TD pass in 11 of those contests. In 2011, he became the **first NFL player** to catch a TD pass in all eight of his team's home games since the league went to a 16-game schedule in 1978.
- ▶In Week 6 of 2011 vs. St. Louis, Nelson moved into a tie for the No. 2 spot in team history for the most 80-yard TD catches with the third of his career. WR Greg Jennings holds the career franchise mark with four.
- ► With three TD grabs of 80-plus yards during his career, Nelson is tied for No. 2 among active NFL players:

| <u>Player</u> | 80-Yard TD Catches |
|-----------------------------------|--------------------|
| 1. Greg Jennings, GB/MIN | 4 |
| 2t. Jordy Nelson, GB; Mike Wallac | e, PIT/MIA 3 |

JUMPING RIGHT IN

With veteran WR James Jones sidelined the last two games due to a knee injury sustained at Baltimore in Week 6, second-year wideout **Jarrett Boykin** has stepped into a starting role and has made the most of the increased playing time.

- ▶ Boykin got his first NFL start in Week 7 vs. Cleveland and posted career highs for receptions (eight) and receiving yards (103), adding the first TD grab of his career when he hauled in a 20-yard pass from QB Aaron Rodgers in the fourth quarter.
- ▶ Boykin became the first undrafted player to register a 100-yard receiving game for the Packers since WR Ruvell Martin did so in 2006.
- ▶ Boykin leads the team in both receptions (13) and receiving yards (192) over the past two games.
- ► Boykin's receiving-yardage total over the past two contests is **tied for** No. 6 in the NFL:

| <u>Player</u> | Rec. Yards (Weeks 7-8) |
|------------------------|------------------------|
| 1. Calvin Johnson, DET | 484 |
| 2t. Harry Douglas, ATL | 270 |
| 2t. A.J. Green, CIN | 270 |
| 4. Jordan Reed, WAS | 224 |
| 5. Vincent Jackson, TB | 217 |
| 6t. Jarrett Boykin, GB | 192 |
| 6t. Eric Decker, DEN | 192 |

BEARS AT PACKERS - WEEK 9

JONES JOINS SELECT COMPANY

WR **James Jones** led the league with 14 touchdown catches last season, becoming the first Packer to lead the NFL in TD catches in a season since WR Sterling Sharpe did so with a franchise-record 18 in 1994.

► A look at the top receiving-TD totals in the league last season:

| <u>Player</u> | Receiving TDs |
|---------------------------|---------------|
| 1. James Jones, GB | 14 |
| 2. Eric Decker, DEN | 13 |
| 3. Dez Bryant, DAL | 12 |
| 4t. A.J. Green, CIN | 11 |
| 4t. Rob Gronkowski, NE | 11 |
| 4t. Brandon Marshall, CHI | 11 |

▶Jones' 2012 season total is tied for No. 4 in franchise history:

| <u>Player</u> | Receiving TDs |
|---------------------------|---------------|
| 1. Sterling Sharpe, 1994 | 18 |
| 2. Don Hutson, 1942 | 17 |
| 3. Jordy Nelson, 2011 | 15 |
| 4t. Antonio Freeman, 1998 | 14 |
| 4t. James Jones, 2012 | 14 |

► Since the start of 2012, Jones has caught 16 TD passes, which is **tied** for No. 3 in the league over that span:

| <u>Player</u> | Receiving TDs |
|--|----------------------|
| 1. Dez Bryant, DAL | 20 |
| 2. Jimmy Graham, NO | 17 |
| 3t. James Jones, GB ; four others | 16 |

- ▶ In Green Bay's Week 6 win last season at Houston, Jones caught two TD passes for the third consecutive game. By doing so, he joined WR Don Hutson (Nov. 14-Dec. 5, 1943) as the **only two players in franchise history** to catch two TD passes in three straight games, according to the Elias Sports Bureau.
- ▶ Jones' seven TD catches through the first six games last season were the most by a Packer in the opening six games since WR Billy Howton caught eight TD passes in the first six games in 1956.
- ▶ In the Packers' win over the Redskins this season in Week 2, Jones posted career highs in catches (11) and receiving yards (178), including nine receptions for 152 yards in the first half alone.
- ▶ Jones became just the **fifth player in franchise history** to post 11-plus catches and 175-plus receiving yards in a game (Don Hutson did so twice):

| <u>Player</u> | Catches/Yards |
|------------------------------------|---------------|
| Don Hutson, vs. CleR, 10/18/42 | 13/209 |
| Don Hutson, vs. Card-Pitt, 10/8/44 | 11/207 |
| James Lofton, at Den., 10/15/84 | 11/206 |
| Don Beebe, vs. SF, 10/14/96 | 11/220 |
| Javon Walker, at Ind., 9/26/04 | 11/200 |
| James Jones, vs. Was., 9/15/13 | 11/178 |

FINDING FINLEY

With his season-high eight receptions last season in Week 17 at Minnesota, TE **Jermichael Finley** brought his season total to 61 receptions, the most by a tight end in franchise history. He is the only Green Bay TE to register three 55-catch seasons:

| <u>Tight End</u> 1. Jermichael Finley, 2012 | Receptions 61 |
|--|------------------|
| 2. Paul Coffman, 1979 | 56 |
| 3t. Paul Coffman, 1981 | 55 |
| 3t. Jermichael Finley, 2009, 2011 | 55 |

► Finley finished third on the team with the 61 catches for 667 yards (10.9 avg.) and two TDs. He now holds three of the top seven single-season yardage totals by a tight end in team annals:

| Tight End | Receiving Yards |
|----------------------------|-----------------|
| 1. Paul Coffman, 1983 | 814 |
| 2. Jermichael Finley, 2011 | 767 |
| 3. Paul Coffman, 1979 | 711 |
| 4. Paul Coffman, 1981 | 687 |
| 5. Mark Chmura, 1995 | 679 |
| 6. Jermichael Finley, 2009 | 676 |
| 7. Jermichael Finley, 2012 | 667 |

► From Week 11 last season through Week 7 this season, Finley caught 57 passes for 696 yards (12.2 avg.) and four TDs. His reception total over that span ranked No. 5 among NFL tight ends:

| Tight End | Rec. (Wk. 11-2012-Wk. 7, 2013) |
|-------------------------|--------------------------------|
| 1. Jason Witten, DAL | 79 |
| 2. Jimmy Graham, NO | 77 |
| 3. Tony Gonzalez, ATL | 67 |
| 4. Antonio Gates, SD | 63 |
| 5. Jermichael Finley, G | B 57 |

- ► Finley's average of 53.5 receiving yards per game from Week 11 last season through Week 7 this season ranked No. 5 among NFL tight ends with 35-plus receptions over that span.
- ► Finley had five-plus catches in five straight regular-season games (Weeks 15-17, 2012; Weeks 1-2 in 2013), a franchise-record streak for TEs.
- ► A look at where Finley ranks among Green Bay tight ends in career receiving yards and receptions (games played in parentheses):

| Tight End | Receiving Yards |
|-------------------------------|-----------------|
| 1. Paul Coffman, 1978-85 | 4,223 (119) |
| 2. Jermichael Finley, 2008-13 | 2,785 (70) |
| 3. Ron Kramer, 1957-64 | 2,594 (89) |

| Tight End | Receptions |
|-------------------------------|------------|
| 1. Paul Coffman, 1978-85 | 322 (119) |
| 2. Bubba Franks, 2000-07 | 256 (114) |
| 3. Jermichael Finley, 2008-13 | 223 (70) |



MASTERFUL PERFORMANCES

By clearing the 150-punt mark for his career in 2012, P **Tim Masthay** qualified in the franchise record books for career gross punting average. He ranks **No. 1 in team history**:

| <u>Player</u> | Career Punting Avg. |
|----------------------------|---------------------|
| 1. Tim Masthay, 2010-13 | 44.3 |
| 2. Craig Hentrich, 1994-97 | 42.8 |
| 3. Dick Deschaine, 1955-57 | 42.6 |

- ► Masthay has posted a gross average of 45.3 yards (No. 16 in the league) and a 39.7-yard net average (No. 19 in the NFL) this season.
- ▶In 2012, Masthay posted a 43.5-yard gross average, a 38.9-yard net average and placed 30 of his 70 punts inside the 20 (tied for No. 7 in the NFL) in 2012.
- ► Masthay matched the team record for the most punts inside the 20 in a season (since 1976):

| <u>Player</u> 1t. Tim Masthay, 2012 1t. Sean Landeta, 1998 | Punts Inside 20 30 30 |
|---|-----------------------------|
| 3. Craig Hentrich, 1996 | 28 |
| 4t. Craig Hentrich, 1995, 1997 | 26 |
| 4t. Josh Bidwell, 2002 | 26 |

► Masthay also set a team record last season for net punting average (since 1976). He now holds the top three marks in franchise history:

► With one punt inside the 20 vs. Cleveland in Week 7, Masthay moved into a tie for the No. 2 spot in franchise history for the most career punts inside the 20 (since 1976):

| <u>Player</u> 1. Craig Hentrich, 1994-97 | Punts Inside 20 104 |
|---|------------------------|
| 2t. Tim Masthay, 2010-13 | 85 |
| 2t. Josh Bidwell, 2000-03 | 85 |
| 4. David Beverly, 1975-80 | 79 |

RACKING UP POINTS

K **Mason Crosby** has connected on 17 of 19 field goals (89.5 percent) this season, with his first miss coming in Week 6 at Baltimore on a 44-yard attempt.

- ► Crosby made his first 10 field goals to start the season, the second-best start of his career behind only his streak of 16 straight FGs to start the 2011 season.
- ▶ Dating back to 2012, Crosby had made 14 consecutive field goals in the regular season before the miss against the Ravens, which is tied for the fourth-longest streak in team history.

► A look at the longest FG streaks in team annals:

| <u>Player</u> | Consec. FGs Made |
|----------------------------------|------------------|
| 1. Mason Crosby, 2010-11 | 23 |
| 2. Chris Jacke, 1993 | 17 |
| 3. Chris Jacke, 1989-90 | 15 |
| 4t. Mason Crosby, 2012-13 | 14 |
| 4t. Ryan Longwell, 2002; 2002-03 | 3 14 |

- ► Crosby tied a single-game franchise record with five made FGs vs. Detroit in Week 5, matching Jacke (two games with five FGs) and Longwell (one game).
- ► Crosby followed that up with four made FGs in the 19-17 win at Baltimore in Week 6, giving him nine FGs in a two-game span. That is the most by a Green Bay kicker over a two-game span in franchise history.
- ► Crosby has 74 points this season (17 FGs, 23 extra points), which ranks No. 3 in the NFL this season among kickers.

| Kicker 1. Matt Prater, DEN 2. Stephen Gostkowski, NE 3. Mason Crosby, GB 4t. Nick Folk, NYJ | Points (2013) 79 77 74 69 |
|---|---------------------------|
| 4t. Steven Hauschka, SEA | 69 |

► With 14 points against the Vikings this past Sunday, Crosby moved past WR Don Hutson for the No. 2 spot on the all-time franchise scoring list.

| Player 1. Ryan Longwell, 1997-2004 | Career Points 1,054 |
|--|------------------------|
| 2. Mason Crosby, 2007-13 3. Don Hutson, 1935-45 | 836 823 |
| 4. Chris Jacke, 1989-96 | 820 |
| 5. Paul Hornung, 1957-62, 1964-66 | 760 |

- ► Crosby reached the 800-point mark for his career in his 100th regularseason game (Week 5 vs. Detroit), the **fastest to 800 points in franchise history** (Longwell, 107 games).
- ► Crosby ranks No. 2 in franchise annals for 100-point seasons:

| <u>Player</u> | 100-Point Seasons |
|-----------------------------------|-------------------|
| 1. Ryan Longwell, 1997-2004 | 8 |
| 2. Mason Crosby, 2007-13 | 6 |
| 3t. Paul Hornung, 1960-61, 1964 | 3 |
| 3t. Chris Jacke, 1989, 1993, 1996 | 3 |

- Crosby's 762 points from 2007-12 set an NFL record for the most scored by a player in his first six seasons in the league, topping the previous mark of 755 by Indianapolis K Mike Vanderiagt (1998-2003).
- ► Crosby ranks No. 3 in the NFL in scoring since entering the NFL in 2007:

| <u>Player</u> | Points (Since 2007) |
|----------------------------|---------------------|
| 1. David Akers, PHI/SF/DET | 892 |
| 2. Stephen Gostkowski, NE | 839 |
| 3. Mason Crosby, GB | 836 |

BEARS AT PACKERS - WEEK 9

CLAY FINDS HIS WAY TO THE QUARTERBACK

LB **Clay Matthews** ranked No. 5 in the league last season with 13.0 sacks, despite missing four games due to a hamstring injury:

| <u>Player</u> | Sacks (2012) |
|----------------------|--------------|
| 1. J.J. Watt, HOU | 20.5 |
| 2. Aldon Smith, SF | 19.5 |
| 3. Von Miller, DEN | 18.5 |
| 4. Cameron Wake, MIA | 15.0 |
| 5. Clay Matthews, GB | 13.0 |

- ► Matthews has finished in the top five in the league in sacks in two of the last three seasons (No. 4 in 2010 with 13.5 sacks).
- ► Matthews has registered 45.5 sacks since entering the NFL in 2009, which is **tied for No. 5 in the league** over that span:

| <u>Player</u> | Sacks (Since 2009) |
|-----------------------|--------------------|
| 1. Jared Allen, MIN | 64.0 |
| 2. DeMarcus Ware, DAL | 61.5 |
| 3. Tamba Hali, KC | 53.0 |
| 4. Robert Mathis, IND | 49.5 |
| 5t. Clay Matthews, GB | 45.5 |
| 5t. Cameron Wake, MIA | 45.5 |

► Matthews ranks No. 3 in team history in 10-sack seasons and No. 5 in two-sack games:

| <u>Player</u> | 10-Sack Seasons |
|---------------------------------------|-----------------|
| 1t. Reggie White, 1993, 1995, 1997-98 | 4 |
| 1t. Kabeer Gbaja-Biamila, 2001-04 | 4 |
| 3. Clay Matthews, 2009-10, 2012 | 3 |

| <u>Player</u> | Two-Sack Games |
|----------------------------------|----------------|
| 1. Reggie White, 1993-98 | 16 |
| 2. Kabeer Gbaja-Biamila, 2000-08 | 15 |
| 3. Tim Harris, 1986-90 | 14 |
| 4. Aaron Kampman, 2002-09 | 10 |
| 5. Clay Matthews, 2009-13 | 9 |

► Matthews ranks No. 5 in team history with 45.5 career sacks (games played in parentheses):

| <u>Player</u> | Career Sacks |
|----------------------------------|--------------|
| 1. Kabeer Gbaja-Biamila, 2000-08 | 74.5 (124) |
| 2. Reggie White, 1993-98 | 68.5 (95) |
| 3. Tim Harris, 1986-90 | 55.0 (76) |
| 4. Aaron Kampman, 2002-09 | 54.0 (112) |
| 5. Clay Matthews, 2009-13 | 45.5 (62) |

- ► Matthews was named to his fourth straight Pro Bowl in 2012, becoming the **first Packer** to earn Pro Bowl recognition in each of his first four seasons in the league.
- ► When Matthews intercepted Giants QB Eli Manning at New York in Week 13 of 2011 and returned the pick 38 yards for a score, it marked the third straight season that he had scored a defensive TD.

► Since entering the NFL in 2009, Matthews has registered 148.0 quarter-back knockdowns/hurries, which is good for No. 6 in the NFL over that span (according to STATS LLC):

| <u>Player</u> | QB Knockdowns/Hurries |
|-----------------------|-----------------------|
| 1. Tamba Hali, KC | 177.5 |
| 2. DeMarcus Ware, DAL | 175.0 |
| 3. Jared Allen, MIN | 164.5 |
| 4. Trent Cole, PHI | 155.5 |
| 5. Cameron Wake, MIA | 151.0 |
| 6. Clay Matthews, GB | 148.0 |

- ► Matthews is the **only player in franchise history** to score a defensive TD in each of his first three seasons in the league (2009-11).
- ► He received first-team All-Pro honors from *The Associated Press* in 2010, the first Packer LB to earn that recognition since Tim Harris in 1989. Matthews finished second to only Pittsburgh S Troy Polamalu in the *AP* Defensive Player of the Year voting in 2010.
- ▶ In 2009, Matthews set a Packers rookie record with 10 sacks on his way to earning Pro Bowl honors, the first Green Bay rookie to be named to the all-star game since Hall of Fame WR James Lofton in 1978.
- ► A look at where Matthews' sack total in his first 20 pro games ranks in NFL history (since 1982):

| <u>Player</u> | <u>Sacks</u> |
|---|--------------|
| 1. Aldon Smith, SF | 18.5 |
| 2. Clay Matthews, GB | 17.0 |
| 3t. L. O'Neal, SD; J. Abraham, NYJ; V. Miller DEN | 16.5 |

DANIELS GETTING IT DONE

Second-year DE **Mike Daniels** registered a career-high two sacks in the Packers' win at Minnesota this past Sunday as he became the first Green Bay defensive lineman to record a two-sack game since DE Jarius Wynn posted two sacks at Chicago on Sept. 25, 2011.

▶ Daniels has registered three sacks over the past two games, which is tied for No. 2 in the league over that span:

| <u>Player</u> | Sacks (Since Week 7) |
|--------------------------|----------------------|
| 1. Robert Quinn, STL | 4.0 |
| 2t. Mike Daniels, GB | 3.0 |
| 2t. John Abraham, ARI | 3.0 |
| 2t. Charles Johnson, CAR | 3.0 |
| 2t. Chris Jones, NE | 3.0 |
| 2t. Mario Williams, BUF | 3.0 |

- ▶ Daniels is the first Green Bay defensive lineman to register three sacks over a two-game span since DT B.J. Raji did so in Weeks 15-16 in 2010.
- ▶ Daniels leads the team with a career-high four sacks already this season. He has also been credited with seven QB hits on the season by the coaches, good for No. 2 on the team through Week 8:

| <u>Player</u> | QB Hits |
|------------------|---------|
| 1. Clay Matthews | 9 |
| 2. Mike Daniels | 7 |
| 3. Mike Neal | 6 |



BREAKING DOWN THE ROSTER

The Packers' current 53-man roster is composed of 23 offensive players, 27 defensive players and three specialists.

- ► Of the 53 players on Green Bay's roster, 32 of them (60.4 percent) were drafted by the Packers.
- ► With 10 non-drafted free agents on the roster having entered the league with Green Bay, 42 of the 53 players (79.2 percent) began their pro careers with the Packers.
- ▶ Nearly half of the players (26 of 53, 49.1 percent) on Green Bay's roster entered the league as a sixth-round or seventh-round pick or as an undrafted player. More than a third of the players (18, 34.0 percent) on the roster were not drafted.
- ▶ Only 14 of the 53 players on the roster (26.4 percent) were selected in the first three rounds of the draft.
- ▶ Of the 53 players on the roster, 44 of them (83.0 percent) are 28 years old or younger. The Packers' current roster features 14 rookies.

| GREEN BAY'S ROSTER | | | | |
|--------------------|----------------|-----------|------------|--|
| BY AGE (| as of Nov. 4) | | | |
| 21-24 | 23 players | 29-32 | 7 players | |
| 25-28 | 21 players | 33-plus | 2 players | |
| BY EXPE | RIENCE | | | |
| R-1 | 16 players | 6-9 | 11 players | |
| 2-3 | 10 players | 10-plus | 2 players | |
| 4-5 | 14 players | | | |
| BY DRAF | BY DRAFT ROUND | | | |
| 1st | 7 players | 6th/7th | 8 players | |
| 2nd/3rd | 7 players | Undrafted | 18 players | |
| 4th/5th | 13 players | | | |

▶ Of the 53 players on the Packers' Week 1 roster, 50 of them had never seen regular-season action with another NFL team. According to the Elias Sports Bureau, that ranked No. 1 in the league this season:

| <u>Team</u> | Week 1 Roster |
|-------------------------------------|---------------|
| 1. Green Bay | 50 |
| 2. Atlanta | 44 |
| 3. Dallas | 41 |
| 4t. Houston, New England, St. Louis | 40 |

- ► The Packers had three rookie free agents make the Week 1 roster (S Chris Banjo, LB Andy Mulumba, G Lane Taylor), one that featured 11 rookies overall. Green Bay has had at least three non-drafted free agents make the opening-day roster each of the last four seasons.
- ► With the three rookie free agents on the opening-day roster this season, it brought the Packers' four-year total (2010-13) to 13 undrafted free agents on the Week 1 roster. According to Elias, that is tied for the third most in the NFL over that span:

| <u>Team</u> | Rookie FAs/Week 1 Roster (2010-13) |
|------------------|------------------------------------|
| 1. St. Louis | 17 |
| 2. Cleveland | 16 |
| 3t. Green Bay | 13 |
| 3t. Jacksonville | 13 |
| 3t. New England | 13 |

STIFLING SIGNAL-CALLERS

Under defensive coordinator **Dom Capers**, Green Bay's defense has been one of the best in the league in opponent passer rating.

▶Since 2009, opposing quarterbacks have completed 1,442 of 2,516 passes (57.3 percent) for 17,544 yards and 110 touchdowns with 106 interceptions against the Packers. The 75.9 passer rating registered by opposing signal-callers over that span ranks No. 2 in the NFL:

| <u>Team</u> | Opp. Passer Rating (Since 2009) |
|--------------|---------------------------------|
| 1. N.Y. Jets | 73.8 |
| 2. Green Bay | 75.9 |
| 3. Baltimore | 76.4 |

► Green Bay has held its opponents to a passer rating of less than 80 in 39 of 71 games since 2009. The Packers have a **37-2 mark (.949)** in those games:

| Team <80-Rating Games (S | | <80-Rating Games (Since 2009) |
|--------------------------|---------------|-------------------------------|
| | 1. N.Y. Jets | 43 (29-14) |
| | 2t. Green Bay | 39 (37-2) |
| | 2t. Baltimore | 39 (32-7) |
| | | |

► A look at the Packers' record by opponent passer rating since 2009:

| Passer Rating | GB Record Since 2009 |
|---------------|----------------------|
| Less than 70 | 27-1 (.964) |
| 71-79 | 10-1 (.909) |
| 80-89 | 8-4 (.667) |
| 90-99 | 1-2 (.333) |
| 100-plus | 6-11 (.353) |

YOUTH IS SERVED

Based on Week 1 rosters, the Packers checked in as the ninth-youngest team in the NFL this season.

- ▶ Green Bay's opening-day roster had an average age of 25.64, which was the fourth youngest in the NFC behind Seattle (24.98), San Francisco (25.43) and Dallas (25.58). AFC squads with younger rosters were Cleveland (25.25), Jacksonville (25.28), Buffalo (25.45), Kansas City (25.57) and the N.Y. Jets (25.58).
- ➤ Since General Manager **Ted Thompson** took over in 2005, the Packers' Week 1 roster has been among the 10 youngest in the league each season. That included a string of four straight seasons (2006-09) where Green Bay either had or were tied for the youngest roster in the NFL.
- ► A look at the average ages of the Packers' Week 1 rosters since 2005:

| <u>Season</u> | Average Age/League Ranking |
|---------------|----------------------------|
| 2005 | 26.19 (9th-tied) |
| 2006 | 25.57 (1st) |
| 2007 | 25.72 (1st) |
| 2008 | 25.57 (1st-tied) |
| 2009 | 25.70 (1st) |
| 2010 | 25.92 (5th) |
| 2011 | 25.74 (3rd-tied) |
| 2012 | 25.70 (6th) |
| 2013 | 25.64 (9th) |

BEARS AT PACKERS - WEEK 9

ON THE ROAD AGAIN

Green Bay went 7-1 away from Lambeau Field in 2011, with the seven road wins setting a single-season franchise record.

- ► The Packers have been able to stay above the .500 mark on the road during Head Coach **Mike McCarthy's** tenure, a notable achievement in the National Football League.
- ► Since 2006, McCarthy's first season as the head coach in Green Bay, only 10 of 32 NFL teams have regular-season road records above .500.

| <u>Team</u> | W-L Record | Pct. |
|--------------------------------|------------|------|
| 1. New England | 43-17-0 | .717 |
| 2. New Orleans | 35-24-0 | .593 |
| Indianapolis | 34-25-0 | .576 |
| 4. Philadelphia | 34-25-1 | .575 |
| 5. N.Y. Giants | 35-26-0 | .574 |
| 6. Green Bay | 34-26-0 | .567 |
| 7t. Dallas | 32-28-0 | .533 |
| 7t. San Diego | 32-28-0 | .533 |
| 9. Pittsburgh | 31-29-0 | .517 |
| 10. Chicago | 30-29-0 | .508 |

314 AND COUNTING

Another packed house at Lambeau Field against the Browns in Week 7 brought the stadium's consecutive-sellouts streak to 314 games (296 regular season, 18 playoffs).

- ▶The league's longest-tenured stadium, Lambeau Field is hosting its 57th season of football in 2013. A total of 635,610 fans made their way through the turnstiles for the nine home contests in 2012.
- ► Across American professional sports, only Boston's Fenway Park (1912) and Chicago's Wrigley Field (1914) have longer tenures.

THE LAMBEAU ADVANTAGE

The crown jewel of the National Football League, Lambeau Field has long been known as one of the tougher venues to play in, particularly during the harsh Wisconsin winter.

- ▶ Re-establishing home-field advantage after a 4-4 mark in 2008 was one of the goals of 2009, and with the Packers finishing 6-2 at home, they accomplished that goal. Green Bay followed that up with a 7-1 mark at Lambeau Field in 2010, a perfect 8-0 record in 2011, the first undefeated home mark since 2002, and a 7-1 mark last season.
- ► Head Coach **Mike McCarthy** stated consistently upon his arrival in Green Bay that one of the team's goals would be to reclaim the mystique of playing at Lambeau Field. Mission accomplished. The team is 44-9 (.830) at home over its past 53 regular-season games.
- ► Since Ron Wolf and Mike Holmgren began the revitalization of the franchise in 1992, Green Bay owns the best home record in the NFL. A look at the top regular-season home W-L records since the '92 season:

| | <u>eam</u> Green Bay | W-L Record 132-39-0 | <u>Pct.</u> .772 |
|----|-------------------------|------------------------|---------------------|
| 2. | Pittsburgh | 122-48-1 | .716 |
| 3. | New England | 121-51-0 | .703 |
| 4. | Denver | 121-52-0 | .699 |
| 5. | Baltimore (since '96) | 96-42-1 | .694 |

HOT AT HOME

The Packers' win over Dallas at Lambeau in Week 10 of 2009 was the first step to a 7-1 finish and a playoff berth for Green Bay.

►Since that win, the Packers have been one of the best teams in the league at home. Green Bay's lone regular-season defeats since then came to Miami in 2010 (Week 6) and in the 2012 season opener vs. San Francisco:

| <u>Team</u> | W-L Record | <u>Pct.</u> |
|--|--------------|--------------|
| 1. Green Bay | 29-2 | .935 |
| New England Baltimore | 28-3 26-5 | .903 .839 |

IN THE FREE-AGENCY ERA

Talk of unrestricted free agency in the early '90s led many to forecast tough times for the small-town Green Bay Packers.

- ► However, Green Bay has remained among the most successful teams since the advent of free agency in 1993. The Packers have won 10 or more games 13 times since '93 and captured nine division crowns.
- ► A look at the most successful teams in the free-agency era:

IN THE LEAGUE RANKINGS, 2013







| GREEN BAY (Team) | | CHICAGO (Team) | |
|------------------------------|------------|--------------------------------|------------|
| <u>Category</u> <u>NFC</u> | <u>NFL</u> | <u>Category</u> <u>NFC</u> | <u>NFL</u> |
| Turnover Margin (-2) 12T | 20T | Turnover Margin (+7) 4 | 5T |
| Points Scored (30.3) 2 | 3 | Points Scored (30.4)1 | 2 |
| Points Allowed (22.6) 6 | 16 | Points Allowed (29.4) 14 | 29 |
| Total Offense (438.9) 1 | 2 | Total Offense (367.7) 6 | 10 |
| Rushing (141.4)3 | 3 | Rushing (112.9)7 | 14 |
| Passing (297.4) 4 | 5 | Passing (254.9) 8 | 11 |
| Total Defense (331.1) 4 | 11 | Total Defense (391.0) 12 | 27 |
| vs. Rush (83.6) | 4 | vs. Rush (117.3) 15 | 25 |
| vs. Pass (247.6)8 | 21 | vs. Pass (273.7)12T | 27T |
| Third-Down Offense (46.4%) 1 | 3 | Third-Down Offense (36.1%). 10 | 21 |
| Third-Down Defense (35.8%) 5 | 10 | Third-Down Defense (44.3%). 14 | 28 |
| Red-Zone Offense (50.0%)11 | 18T | Red-Zone Offense (65.4%)2 | 5 |
| Red-Zone Defense (72.7%) 16 | 32 | Red-Zone Defense (50.0%)6 | 11 |
| GREEN BAY (Individual) | | CHICAGO (Individual) | |
| Category NEC | | Category NEC | NEI |

| GREEN BAY (Individua | 11) | | CHICAGO (Individual) | |
|------------------------------|------------|------------|---------------------------------------|------|
| <u>Category</u> | <u>NFC</u> | <u>NFL</u> | <u>Category</u> NFC | NFL |
| Passing: Rodgers (108.0). | 2 | 4 | Passing: Cutler (91.7) | 3 12 |
| Rushing: Lacy (446) | 10 | 13T | Rushing: Forte (533)6 | 8 |
| Receptions: Nelson (39) | 10 | 23T | Receptions: Marshall (46) | 10T |
| Rec. Yds.: Nelson (649) | 4 | 7 | Rec. Yds.: Marshall (540) 11 | 21 |
| Interceptions: 3 players (1) | 29T | 48T | Interceptions: Jennings/Tillman (3)57 | T 8T |
| Sacks: Daniels (4.0) | . 14T | 31T | Sacks: Briggs/Williams (2.0) . 447 | 92T |



2013 SCHEDULE NOTES

| 2013 OPP0 | ONENTS | | | |
|-----------|------------------------|--------|--------------------|----|
| 8 | | Record | NFL Rar Offense | |
| | Atlanta Falcons | (2-5) | 11 | 22 |
| | at Baltimore Ravens | (3-4) | 20 | 16 |
| | Chicago Bears | (4-3) | 10 | 27 |
| | at Cincinnati Bengals | (6-2) | 9 | 8 |
| | Cleveland Browns | (3-5) | 24 | 7 |
| | at Dallas Cowboys | (4-4) | 14 | 32 |
| | Detroit Lions | (5-3) | 3 | 25 |
| | Minnesota Vikings | (1-6) | 29 | 30 |
| | at New York Giants | (2-6) | 21 | 18 |
| | Philadelphia Eagles | (3-5) | 5 | 31 |
| | Pittsburgh Steelers | (2-5) | 23 | 4 |
| | at San Francisco 49ers | (6-2) | 13 | 9 |
| | Washington Redskins | (2-5) | 7 | 29 |

A LOOK AT THE SCHEDULE

The Green Bay Packers' 93rd NFL regular-season schedule is headlined by four prime-time games (subject to flexible scheduling) and a Thanksgiving contest at Detroit.

- ► Green Bay's schedule includes seven games against 2012 playoff teams, with three of those contests (Atlanta, Minnesota, Washington) at Lambeau Field and four on the road (Baltimore, Cincinnati, Minnesota, San Francisco). The Packers will travel to play both of the teams that played in Super Bowl XLVII (Baltimore and San Francisco).
- ► The Packers have two prime-time contests at home (vs. Chicago on *Monday Night Football* in Week 9 and vs. Atlanta on Sunday night in Week 14) and two on the road (Sunday night contests at Minnesota in Week 8 and at the N.Y. Giants in Week 11). Green Bay plays at Detroit on Thanksgiving in a nationally televised contest.
- ► The Packers' bye was in Week 4, the earliest their open date has come on the schedule since they had a Week 4 bye in 1999.
- ► For the first time since entering the National Football League in 1921, Green Bay does not have back-to-back road games on its schedule.
- ► The Packers have 14 games on Sunday, including seven straight to start the season, one Monday night game and the Thursday game on Thanksgiving.
- ► For just the second time in eight seasons under Head Coach **Mike**McCarthy (also 2010), the Packers opened the season on the road, this year against San Francisco on Sunday, Sept. 8. Green Bay opened its season against the 49ers for the second straight year and at San Francisco for the first time in franchise history.
- ► In Week 2, the Packers opened their home slate against the Redskins for the first time since 1933, when they hosted the Boston Redskins in the season opener.
- ► Green Bay headed into its Week 4 bye with a road contest at Cincinnati in Week 3, and then hosted Detroit in Week 5, the third time in the past five seasons that the Lions have visited Lambeau Field in October.
- ► The Packers traveled to Baltimore in Week 6 to take on the Ravens, the second straight season that Green Bay had visited the defending Super Bowl champions (N.Y. Giants in 2012).
- ► Green Bay's Week 8 trip to Minnesota for a Sunday night contest kicked off a stretch of three prime-time games in four weeks for the Packers.
- ▶ In Week 9, the Packers will host the Bears in a Monday night game, the 21st consecutive season that Green Bay has appeared on *Monday Night Football* (1993-2013). It marks the eighth straight season (2006-13) that the division rivals have squared off in a prime-time contest.
- ▶ Green Bay stays home on a short week to host the Eagles in Week 10 before traveling to New York for the second straight season to play the Giants in a Sunday night contest.
- ► The Packers visit Detroit on Thanksgiving (Week 13) for the fourth time in seven seasons (2007, 2009, 2011) and then return home for their final scheduled prime-time contest against Atlanta in Week 14 on Sunday night.
- ▶ The Packers' lone NFC North contest in the final month of the season comes in Week 17 at Chicago, the second time under McCarthy (also 2006) that Green Bay has closed out the regular season at Soldier Field. The Packers visit Dallas in Week 15 and host Pittsburgh in the home finale in Week 16.

STREAKS & MILESTONES - REGULAR SEASON

18 RANDALL COBB

- ➤ Set a single-season franchise record with a league-high 2,342 combined net yards in 2012, topping the previous team mark of 2,250 yards by RB Ahman Green in 2003.
- ► Has three kick return scores (two punts, one kickoff) in his career, which ties him for No. 2 in franchise history behind only RB Travis Williams' six return TDs (one punt, five kickoffs).
- ► Is tied for No. 5 in the NFL with the three total kick return TDs since 2011.

2 MASON CROSBY

- ► His 762 points from 2007-12 rank No. 1 in NFL history for the most points scored by a player in his first six seasons, topping the mark of Indianapolis K Mike Vanderjagt (755, 1998-2003).
- ► In 2011, set a franchise record with a 58-yard field goal in Week 7 at Minnesota, eclipsing the mark of 56 yards he held (Week 1 at Philadelphia, 2010; Week 5 at Atlanta, 2011).
- ► Ranks No. 2 in team annals with 836 career points, having surpassed Don Hutson (823) this season at Minnesota in Week 8.
- ► Reached the 800-point mark for his career in his 100th game, the fastest in franchise history ahead of Longwell (107 games).
- ► Ranks No. 2 in team history for the most 100-point seasons with six, trailing only K Ryan Longwell (eight).
- ► Made 23 straight field goals from Week 13 of 2010 through Week 10 of 2011, the longest regular-season streak in franchise history as he eclipsed Chris Jacke's mark of 17 (1993).
- ► For his career, has hit 110 of 121 field goals (90.9 percent) from 39 yards and closer.
- ► Has hit 43 of 60 field goals (71.6 percent) from 40-49 yards.
- ► Has hit 16 of 36 field goals (44.4 percent) from 50-plus yards.

88 JERMICHAEL FINLEY

- ► Set a single-season franchise record for the most catches by a tight end with 61 in 2012.
- ► Is the only tight end in franchise history to register three 55-catch seasons (2009, 2011, 2012).
- ► Ranks No. 2 all-time among Green Bay tight ends with three 100-yard receiving games in his career, trailing only Paul Coffman (six).
- ► Ranks No. 2 among TEs in team history with 2,785 receiving yards, having surpassed Ron Kramer (2,594) in Week 2 vs. Washington.
- ►Is No. 3 among TEs in team annals with 223 receptions. Needs 34 more catches to move past No. 2 Bubba Franks (256).
- ►In Week 4 vs. New Orleans last season, surpassed 2,000 career receiving yards in his 52nd career game, fastest among tight ends in franchise history (Coffman, 66 games).

50 A.J. HAWK

- ▶ Is tied for No. 2 in franchise history for the most seasons leading the team in tackles with four (2006, 2008, 2010, 2012). He trails only LB Nick Barnett, who led the team in tackles five times (2003-05, 2007, 2009).
- ► Has either led the team or finished second in tackles in six of his seven seasons in Green Bay. Has posted 100-plus tackles in six of seven seasons.
- ► Currently has 944 career tackles and is nine tackles shy of moving into the top five in team history (since defensive stats began to be recorded by coaches in 1975). Trails No. 5 LeRoy Butler (953 career tackles) by nine tackles.

89 JAMES JONES

- ► Led the NFL with 14 TD catches in 2012, the first Packer to lead the league in the category since WR Sterling Sharpe did so with a franchise-record 18 in 1994.
- Caught at least two TD passes in three straight games in 2012 (Weeks 4-6), joining Don Hutson (1943) as the only players in franchise history to accomplish that feat.
- ► Has caught at least five TD passes each of the past four seasons (2009-12), the first Packer to do so since WR Antonio Freeman accomplished the feat in six consecutive seasons (1996-2001).
- ▶ Is the only offensive player on the Packers to play in every regularseason game since the start of the 2009 season.
- ► Ranks No. 11 in franchise history with 36 career TD catches. Needs four more TD grabs to move past Paul Coffman (39) for the No. 10 spot.

8 TIM MASTHAY

- ► Ranks No. 1 in franchise history (min. 150 punts) with a 44.3-yard gross punting average.
- ► Set a single-season franchise record with his 45.6-yard gross average in 2011, surpassing Craig Hentrich's 45.0-yard mark in 1997.
- ► Tied Sean Landeta's single-season franchise record (1998) by placing 30 punts inside the 20-yard line in 2012.
- ► Holds the top three single-season marks for net punting average in franchise history (since 1976) with a 38.93 average in 2012, a 38.56 average in 2011 and a 37.65 average in 2010.
- ►Is tied for No. 2 in franchise annals (since 1976) with Josh Bidwell for the most punts inside the 20 with 85 in his career. Trails only Craig Hentrich (104) in team history.



Two years after he co-founded the Packers with Curly Lambeau, George Calhoun began writing a piece called The Dope Sheet, which served as the official press release and game program from 1921-24.

STREAKS & MILESTONES - REGULAR SEASON

52 CLAY MATTHEWS

- ►Only player in franchise history to be named to the Pro Bowl each of his first four seasons in the league (2009-12).
- ▶Only player in team history to score a defensive TD in each of his first three seasons in the league (2009-11).
- ►His 17 sacks in his first 20 games were the most by an NFL player to start his career at the time, eclipsing the mark of 16.5 set by Leslie O'Neal (1986, 1988) and John Abraham (2000-01).
- ► Is the first NFL player since sacks became an official stat in 1982 to post a double-digit sack total and a defensive TD in each of his first two seasons in the league.
- ► First player in franchise annals to post 10-plus sacks in each of his first two years in the NFL.
- ▶ Ranks No. 5 in team history with 45.5 career sacks.
- ► His 29.5 sacks from 2009-11 were tied for No. 1 in team history with Tony Bennett for the most sacks by a Packer in his first three seasons in the league.
- ▶Is tied for No. 5 in the NFL with 45.5 sacks since 2009.
- ► Set a franchise rookie record with 10 sacks in 2009.

87 JORDY NELSON

- ► Is tied for No. 1 in the NFL with 29 TD catches since 2011 and ranks No. 2 in the league with 17 TD grabs at home over that span.
- ►His 22 TD grabs from 2011-12 were the most by a Packer over a twoyear span since WR Antonio Freeman posted 26 TDs from 1997-98.
- ► Caught 15 TD passes in 2011, joining WRs Sterling Sharpe (18 in 1994) and Don Hutson (17 in 1942) as the only players in franchise annals to catch 15-plus TD passes in a season.
- ► Is tied for No. 2 among active players with three career TD catches of 80-plus yards.

12 AARON RODGERS

- ▶ Ranks No. 1 in NFL history with a 105.2 career passer rating.
- ►Set an NFL single-season record in 2011 with a 122.5 passer rating and set team marks for TD passes (45), passing yards (4,643), completion percentage (68.3), yards per attempt (9.25), TD/INT ratio (7.50) and 300-yard games (eight).
- ▶ Posted 21,332 passing yards from 2008-12, the most in NFL history by a guarterback in his first five seasons as a starter.
- ►Threw a TD pass in 35 straight regular-season games at Lambeau Field from 2008-12, a team record (previous mark was 25 by Brett Favre, 1992-96). It was the second-longest home streak in NFL history behind Dan Marino's 39-game streak from 1983-88.
- ► Tied a single-game franchise record with six TD passes at Houston in Week 6 of 2012, matching Matt Flynn's mark (Jan. 1, 2012, vs. Detroit).
- ►In 85 regular-season starts, has 31 career 300-yard games, 35 three-TD games and 47 zero-INT games.
- ► Has posted a 100-plus passer rating 51 times. Set an NFL record for quarterbacks whose careers started since 1970 with 43 games with a 100-plus passer rating in his first 75 starts.
- ► Posted a 100-plus passer rating in four straight seasons (2009-12), one of only two QBs in league history to accomplish that feat (Steve Young, 1991-94).
- ▶Is the only QB in team history with three 400-yard passing games, including a 480-yard effort vs. Washington in Week 2 this season that

tied a franchise record.

- ► When he hit the 150-TD mark for his career, he had thrown just 42 INTs to that point, the fewest in NFL history as he surpassed Dan Marino's mark of 69 INTs at the time of his 150th TD pass.
- ► In 2009, became first QB in NFL history to throw 30 or more TDs, seven or fewer INTs, and rush for five TDs in the same season.
- ► Has registered a passer rating over 110.0 in four or more consecutive games three times in his career (Weeks 3-7, 2009; Week 9, Weeks 11-13, 2010; Weeks 1-7, 9-12, 2011), one of only two quarterbacks in franchise history (Bart Starr, 1966) to accomplish the feat in a single season.
- ► Is the only NFL QB since the 1970 merger to post four straight 110-plus rating games in three straight seasons (2009-11).
- ▶ Posted four or more rushing TDs in three straight seasons (2008-10), becoming only the second Packers QB to accomplish that feat (Tobin Rote, 1954-56), and eclipsed 300 rushing yards in back-to-back seasons (2009-10), the first since Rote in 1954-56.
- ► Ranks No. 2 in team history with 186 TD passes, having surpassed Bart Starr (152) in Week 8 of 2012.
- ►With 18 career rushing TDs, ranks No. 2 in team history among QBs behind only Tobin Rote (29).

PACKERS IN WEEKLY

2013 TEAM RANKINGS NFL Offense NFL Defense <u>Week</u> Opp. **Total** Rush **Pass Total** Rush **Pass** at SF 26T 20T WAS at Cin (bye) DET at Bal CLE at Min CHI PHI at NYG MIN at Det ATI at Dal PIT at Chi Packers in 2012 Packers in 2011 Packers in 2010 Packers in 2009 Packers in 2008 Packers in 2007 Packers in 2006 Packers in 2005 Packers in 2004 Packers in 2003 Packers in 2002 Packers in 2001 Packers in 2000 Packers in 1999 Packers in 1998 Packers in 1997 Packers in 1996 Packers in 1995 Packers in 1994 Packers in 1993

PACKERS STARTERS - OFFENSE

WR Jordy Nelson, 6th Year, Kansas State, D2a-08

- Leads the team in receptions (39), receiving yards (649) and receiving TDs (seven), Ranks No. 3 in the NFL in receiving yards per game (92.7).
- ► Is tied for No. 1 in the NFL with 29 TD catches since 2011 and ranks No. 2 in the league with 17 TD grabs at home over that span.
- ► With 15 TD catches in 2011, became only the third player in franchise history to catch 15 or more TDs in a season, joining WRs Sterling Sharpe (18 in 1994) and Don Hutson (17 in 1942).
- ▶ Became the first player since the 1970 AFL-NFL merger to post three 80-yard TD grabs over an eight-game span in the regular season (Week 16, 2010-Week 6, 2011).

LT David Bakhtiari, Rookie, Colorado, D4a-13

- ▶ Became just the fourth Green Bay rookie to start at LT in the season opener since the 1970 AFL-NFL merger and the first since 1985.
- ► Earned second-team All-Pacific-12 honors from the conference's coaches each of his last two seasons (sophomore and junior) at Colorado.
- ► Was named to the watch lists for both the Outland Trophy and the Lombardi Award in 2012.
- ▶ Opened 22 games at LT over his final two seasons after starting at right tackle as a redshirt freshman in 2010.

LG Josh Sitton, 6th Year, Central Florida, D4b-08

- ► Has started 69 games since 2009, the most by an offensive lineman in a Green Bay uniform over that span.
- ► Was named to his first career Pro Bowl in 2012, becoming the first Green Bay guard to be selected since Marco Rivera in 2004.
- ► Was named 2010 Offensive Lineman of the Year by the NFL Alumni Association.
- ► According to STATS LLC, allowed only 7.5 sacks in his first four seasons as a starter (2009-12).
- ► Was the only Packer on either side of the ball to not miss a snap from 2009-10.

C Evan Dietrich-Smith, 4th Year, Idaho State, FA-10

- ▶ Appeared in all 16 games last season with a career-high six starts (four at LG, two at C).
- ► Has started games at three different positions during his career (nine at C. five at LG, two at RG).
- ▶ Rejoined the Packers in Week 17 of 2010 after being released at the end of training camp that season; spent the first four weeks of the season with Seattle.
- ► Was the only non-drafted rookie to make the Packers' opening-day roster in 2009.
- Set an Idaho State record with 44 starts on the offensive line, playing all five positions in his college career, including the last two years at LT.

RG T.J. Lang, 5th Year, Eastern Michigan, D4-09

- Started 15 of 16 games last season (12 at LG, three at RT) and has started 37 contests since 2011.
- ► Has started games at four different positions on the line as a pro (27 at LG, seven at RG, five at RT, two at LT).
- ► Started games at both tackle spots in his first season (2009) and became the first Packers rookie to start consecutive games at left tackle since Chad Clifton in 2000.
- ► Began his college career as a defensive lineman, but converted to the offensive line as a sophomore and started 36 straight games (10 at RT, 26 at LT) over his final three years.

RT Don Barclay, 2nd Year, West Virginia, FA-12

- ► Appeared in all 16 games in 2012, the only Green Bay rookie on the offensive side of the ball to do so last season.
- ► Including playoffs, has started 13 consecutive games at RT.
- ► Was one of four rookie free agents to make the Packers' opening-day roster in 2012.
- Started three years at LT for West Virginia and tied a school record by playing in 52 career games, including 39 consecutive contests.

TE Jermichael Finley, 6th Year, Texas, D3-08

- ▶ Played in all 32 contests over the last two seasons and ranked No. 3 on the team last season with 61 catches, the most ever by a Green Bay tight end, for 667 yards (10.9 avg.) and two TDs.
- ▶ Is the only tight end in team history to register three 55-catch seasons.
- ► Set a career high with 767 receiving yards in 2011, the No. 2 mark in franchise annals behind only Paul Coffman's 814 yards in 1983.
- ► Ranks No. 2 on the all-time franchise list among tight ends for receiving yards (2,785) and No. 3 for receptions (223).

WR James Jones, 7th Year, San Jose State, D3a-07

- ► Led the NFL with 14 TD catches in 2012, becoming the first Packer to lead the league in TD catches since WR Sterling Sharpe did so with a franchise-record 18 in 1994.
- ► Has caught 16 TD passes since 2012, which is tied for No. 3 in the NFL.
- ► Has caught at least five TD passes each of the past four seasons (2009-12), becoming the first Packer to do so since WR Antonio Freeman accomplished the feat in six straight seasons (1996-2001).
- ► Played in all 16 games each season from 2009-12, one of only six NFL wide receivers to do so over that span.

QB Aaron Rodgers, 9th Year, California, D1-05

- ► His career passer rating of 105.2 ranks No. 1 in NFL history.
- ▶ Ranks No. 4 in the NFL this season in passer rating (108.0), No. 5 in passing yards per game (313.0), No. 1 in yards per attempt (8.80), No. 2 in 25-vard passes (23) and No. 5 in completion percentage (67.1).
- ▶ Posted 21,332 passing yards from 2008-12, which ranks No. 1 in league history for the most passing yards by a QB in his first five seasons as a starter (previous record was Peyton Manning, 20,618, 1998-2002).
- ▶ In 85 regular-season starts (57-28 record), has posted 31 games with 300-plus passing yards, 47 without an interception and 51 with a 100-plus passer rating.
- ▶ In 2011, set an NFL record with a 122.5 passer rating and set franchise marks for TD passes (45), passing yards (4,643), completion percentage (68.3), yards per attempt (9.25) and 300-yard games (eight) on his way to earning NFL Most Valuable Player honors from *The Associated Press*.

RB Eddie Lacy, Rookie, Alabama, D2-13

- ► Ranks No. 1 in the league among rookies with 446 rushing yards this season, despite missing one full game and nearly all of another due to a concussion.
- ▶ Became just the third Green Bay rookie since the merger to start the season opener at RB, joining Brandon Jackson (2007) and John Brockington (1971).
- ► Earned first-team All-Southeastern Conference following his first full season as the starter in 2012, rushing for 1,322 yards and 17 TDs on 204 carries (6.5 avg.). The 17 rushing TDs were a single-season school record and his yardage total was the sixth highest in school annals.
- ► A member of national championship teams in three of his four years on campus at Alabama, he finished with the highest yards-per-carry average (6.8) in school history for players with 300-plus attempts.

FB John Kuhn, 8th Year, Shippensburg, W-07 (Pit)

- ► Has played in 98 of 103 games (105 of 110 including playoffs) during his six seasons in Green Bay, appearing in all 16 regular-season contests in four of those seasons.
- Selected to the Pro Bowl in 2011, becoming the first Green Bay fullback to be honored since William Henderson in 2004.
- ► Only player on the team to have a rushing and receiving touchdown each season from 2008-11, and was the first Packer to achieve that feat since RB Ahman Green (2001-04).
- ▶ Led the team with four rushing TDs in 2011 and led the running backs with six total TDs.

PACKERS STARTERS - DEFENSE

LDE B.J. Raji, 5th Year, Boston College, D1a-09

- ► Earned his first bid to the Pro Bowl in 2011, becoming the first Green Bay defensive tackle since Bob Brown in 1972 to be voted to the all-star team
- ► Has played in 60 games since 2010 (including playoffs), tied for the fourth most in the NFL by a defensive lineman over that span.
- ▶ Led all NFL nose tackles with 6½ sacks in 2010, the third most recorded by a nose tackle since 1990 (according to STATS LLC).
- ► Named to the *Pro Football Weekly*/PFWA All-Rookie team in 2009, the first Green Bay defensive lineman to be selected since DE Vonnie Holliday in 1998.

NT Ryan Pickett, 13th Year, Ohio State, UFA-06 (StL)

- ► Has played in 185 of a possible 199 regular-season games during his career, missing just nine contests due to injury.
- ► Was the only Green Bay defensive lineman to start all 16 games last season and led the line with 75 tackles (27 solo).
- ► Key component of Packers' No. 1-ranked rushing defense in 2009 (franchise-record 83.3 yards allowed per game), the first time in team history that Green Bay led the league in that category.
- ➤ Signed with Green Bay as an unrestricted free agent in 2006 after spending five seasons with St. Louis (2001-05). Led all NFL defensive linemen with 115 tackles in 2005.

RDE Johnny Jolly, 5th Year, Texas A&M, D6a-06

- ► Has played in 55 career games for the Packers with 44 starts and has recorded 212 tackles (111 solo), three sacks, an interception, 22 passes defensed, four fumble recoveries and one forced fumble.
- ► Returned to the team this season following a three-year hiatus due to an NFL-issued suspension for violation of the league's substance-abuse policy.
- ► Posted a career-high 11 passes defensed in 2009, the most by a Green Bay defensive lineman since the team began recording the statistic in 1980.
- ► Had a blocked FG, an interception and a fumble recovery in 2009, becoming the first Packer since CB Doug Evans (1993) to record all three in the same season.

LOLB Nick Perry, 2nd Year, Southern California, D1-12

- ► Held the starting role at LOLB for the first six games of his rookie campaign in 2012 before succumbing to a wrist injury that ended his season.
- ▶ Registered 29 tackles (18 solo) and two sacks in 2012.
- ► Earned first-team All-Pacific-12 recognition as a junior at Southern California in 2011, registering a team-high and career-best 9.5 sacks. His sack total led the Pac-12 and was tied for No. 14 nationally.
- ► Was one of six finalists for the Hendricks Award in 2011, which is given to the nation's top defensive end.

BLB A.J. Hawk, 8th Year, Ohio State, D1-06

- ► Has either led the team or finished second in tackles in six of his seven seasons in Green Bay. Led the team with 142 tackles (105 solo) in 2012.
- ► Has appeared in 117 of a possible 119 regular-season games in his career, starting 114 of them.
- ► Tied for No. 1 among NFL linebackers in 2010 with a career-high three interceptions. Earned first career Pro Bowl selection in 2010.
- ► Has posted 944 tackles (673 solo), 16½ sacks, eight interceptions, 36 passes defensed, two forced fumbles and five fumble recoveries during his career.

MLB Brad Jones, 5th Year, Colorado, D7-09

- ► Ranks No. 2 on the team with 38 tackles (28 solo) this season and has added a sack, a forced fumble and a fumble recovery.
- ► Came on in relief of D.J. Smith, who sustained a season-ending knee injury in 2012 in Week 6 at Houston, and made his first career start on the inside (13 starts at OLB) at St. Louis in Week 7. Registered 99 tackles (69 solo), two sacks and a forced fumble in his 10 starts last season.

- ► Became a core member on special teams in 2011, appearing in a career-high 15 games and recording a career-best 11 coverage tackles.
- Worked at OLB for his first three seasons, including his rookie campaign of 2009 that saw him start seven games and register a career-high four sacks.

ROLB Clay Matthews, 5th Year, Southern California, D1b-09

- ► Is tied for No. 5 in the NFL since entering the league in 2009 with 45.5 sacks.
- ▶ Became the first Packer in team history to earn Pro Bowl recognition in each of his first four seasons in the NFL (2009-12).
- ▶ Is the only player in franchise history to score a defensive TD (interception or fumble return) in each of his first three seasons in the NFL (2009-11).
- Named first-team All-Pro by The Associated Press in 2010, the first Green Bay LB to earn that honor since Tim Harris in 1989. Finished second to Pittsburgh safety Troy Polamalu in the AP's Defensive Player of the Year voting.

LCB Tramon Williams, 7th Year, Louisiana Tech, FA-06

- ► Is tied for No. 6 in the league in interceptions (15) and ranks No. 5 in the NFL in INT return yards (296) since 2010 (including playoffs).
- ► Ranked No. 2 on the team with 24 passes defensed last season, which matched his career high set in 2011.
- ▶ Despite suffering a shoulder injury in the 2011 season opener, went on to start 15 games that season and post career highs for tackles (65) and passes defensed (24). Also added four interceptions.
- ► With three interceptions during the 2010 playoffs, tied Joe Laws (1944) and Craig Newsome (1996) for the franchise single-postseason record.

RCB Sam Shields, 4th Year, Miami, FA-10

- ► Has started every game this season and leads the team with 13 passes defensed.
- ► Was limited to 10 games with eight starts last season due to injury, but registered 38 tackles (28 solo), three interceptions, 15 passes defensed (No. 3 on the team) and a sack.
- ► Made an impact in 2010 after making the team as a non-drafted rookie, earning the nickel CB job despite playing the position only one season in college.
- ► In Green Bay's NFC Championship win over Chicago in the 2010 season, became the first rookie in NFL history to record two INTs and a sack in a postseason contest.

SS Morgan Burnett, 4th Year, Georgia Tech, D3-10

- ► Ranked No. 2 on the team with a career-high 137 tackles (95 solo) in 2012 and was the only player on the club with a sack (two), an interception (two), a fumble recovery and a forced fumble.
- ▶ Participated in all 1,088 plays for Green Bay's defense in 2012, one of only four non-offensive linemen in the NFL to appear in 100 percent of his team's snaps.
- ►Enjoyed his first full season as a pro in 2011, joining DT B.J. Raji as the only two Green Bay defensive players to start all 16 regular-season games.
- ► Started the first four games of the 2010 season at SS before sustaining a season-ending knee injury vs. Detroit in Week 4.

FS M.D. Jennings, 3rd Year, Arkansas State, FA-11

- ► Saw the first scrimmage action of his career in 2012, appearing in all 16 contests with 10 starts. Moved into the starting lineup permanently in Week 8 after veteran Charles Woodson sustained a broken collarbone.
- ► Started the final nine games at FS and finished the season with 46 tackles (41 solo), six passes defensed and an INT that he returned for a TD.
- ► Also contributed regularly on special teams in 2012, finishing with a career-high 10 tackles (tied for No. 3 on the team).
- ► Joined LBs Jamari Lattimore and Vic So'oto as the three non-drafted rookies to make Green Bay's opening-day roster in 2011.

2013 REGULAR-SEASON STATISTICS

| | Packers | Opponent |
|--------------------|----------------|----------|
| TOTAL FIRST DOWNS | 161 | 126 |
| Rushing | 53 | 31 |
| Passing | 93 | 83 |
| Penalty | 15 | 12 |
| 3rd Down: Made/Att | 45/97 | 34/95 |
| 3rd Down Pct | 46.4 | 35.8 |
| 4th Down: Made/Att | 3/5 | 5/11 |
| 4th Down Pct | 60.0 | 45.5 |
| POSSESSION AVG | 31:57 | 28:03 |
| TOTAL NET YARDS | 3072 | 2318 |
| Avg. Per Game | 438.9 | 331.1 |
| Total Plays | 473 | 425 |
| Avg. Per Play | 6.5 | 5.5 |
| NET YARDS RUSHING | 990 | 585 |
| Avg. Per Game | 141.4 | 83.6 |
| Total Rushes | 207 | 158 |
| NET YARDS PASSING | 2082 | 1733 |
| Avg. Per Game | 297.4 | 247.6 |
| Sacked/Yards Lost | 17/109 | 23/132 |
| Gross Yards. | 2191 | 1865 |
| Att./Completions | 249/167 | 244/149 |
| Completion Pct | 67.1 | 61.1 |
| HAD INTERCEPTED | 4 | 3 |
| PUNTS/AVERAGE | 24/45.3 | 35/44.5 |
| Net Punting Avg | 24/39.7 | 35/35.1 |
| PENALTIES/YARDS | 47/483 | 55/448 |
| FUMBLES/BALL LOST | 10/5 | 8/4 |
| TOUCHDOWNS | 23 | 20 |
| Rushing | 6 | 6 |
| Passing | 15 | 12 |
| Returns | 2 | 2 |
| CCODE DA DEDIODE | | |

| Returns | | | | | | | | 2 |
|--|-----------------------------|--|----------------------------|-------------------------------------|-----------------|-----------------------|--|------------------------------------|
| SCORE BY PERIODS PACKERS OPPONENTS | | | 21 44 28 | Q2 63 23 | Q3 62 27 | Q4 43 80 | OT 0 0 | PTS 212 158 |
| SCORING Mason Crosby. Jordy Nelson. Jermichael Finley Eddie Lacy Randall Cobb James Jones James Starks Jarrett Boykin Johnathan Franklin Micah Hyde. M.D. Jennings PACKERS | TD 0 7 3 3 2 2 2 1 1 1 1 23 | -Ru 0 0 0 3 0 0 2 0 1 0 6 | -Pa 0 7 3 0 2 2 0 1 0 0 15 | -Rt 0 0 0 0 0 0 0 0 0 0 0 0 1 1 1 2 | K-PAT 23/23 | FG 17/19 | \$ 0 0 0 0 0 0 0 0 0 0 0 0 0 0 0 0 0 0 0 | PTS 74 42 18 18 12 12 66 66 66 212 |
| OPPONENTS2-Pt Conversions: Packers | 20 s <i>0-0</i> | 6 , Ор | 12 pon | 2 ents 0-2 | 17/18 ? | 7/10 | 0 | 158 |

SACKS: Mike Daniels 4, A.J. Hawk 3, Clay Matthews 3, Nick Perry 3, Jamari Lattimore 2, Tramon Williams 2, Davon House 1, Micah Hyde 1, M.D. Jennings 1, Johnny Jolly 1, Brad Jones 1, Mike Neal 1, PACKERS 23, OPPONENTS 17

| RUSHING | No | Yds | Avg | Long | TD |
|--------------------|-----|-----|------|------|----|
| Eddie Lacy | 112 | 446 | 4.0 | 37 | 3 |
| James Starks | 41 | 244 | 6.0 | 32t | 2 |
| Johnathan Franklin | 19 | 107 | 5.6 | 51 | 1 |
| Aaron Rodgers | 28 | 106 | 3.8 | 18 | 0 |
| Randall Cobb | 4 | 78 | 19.5 | 67 | 0 |
| John Kuhn | 3 | 9 | 3.0 | 4 | 0 |
| PACKERS | 207 | 990 | 4.8 | 67 | 6 |
| OPPONENTS | 158 | 585 | 3.7 | 32 | 6 |

| RECEIVING | | No | Yds | Avq | Long | TD |
|--------------------|------|-----|--------|------|----------|-----|
| Jordy Nelson | | 39 | 649 | 16.6 | 76t | 7 |
| Randall Cobb | | 29 | 378 | 13.0 | 38 | 2 |
| Jermichael Finley | | 25 | 300 | 12.0 | 52 | 3 |
| , | | | | | | |
| James Jones | | 20 | 349 | 17.5 | 83t | 2 |
| Jarrett Boykin | | 14 | 235 | 16.8 | 43 | 1 |
| Eddie Lacy | | 12 | 78 | 6.5 | 31 | 0 |
| Myles White | | 6 | 44 | 7.3 | 15 | 0 |
| Andrew Quarless | | 6 | 41 | 6.8 | 10 | 0 |
| James Starks | | 5 | 44 | 8.8 | 15 | 0 |
| Johnathan Franklin | | 4 | 30 | 7.5 | 10 | 0 |
| John Kuhn | | 4 | 24 | 6.0 | 8 | 0 |
| Ryan Taylor | | 2 | 11 | 5.5 | 8 | 0 |
| Jeremy Ross | | 1 | 8 | 8.0 | 8 | 0 |
| PACKERS | | 167 | 2191 | 13.1 | 83t | 15 |
| OPPONENTS | | 149 | 1865 | 12.5 | 63 | 12 |
| INTERCEPTIONS | | No | Yds | Avg | Long | TD |
| Davon House | | 1 | 11 | 11.0 | 11 | 0 |
| Mike Neal | | 1 | 5 | 5.0 | 5 | 0 |
| | | 1 | ე 1 | | - | - |
| Sam Shields | | | | 1.0 | 1 | 0 |
| PACKERS | | 3 | 17 | 5.7 | 11 | 0 |
| OPPONENTS | | 4 | 9 | 2.3 | 9 | 0 |
| PUNTING No | Yds | Avq | Net | тв | In 20 LG | Blk |
| Tim Masthay 24 | 1088 | _ | | 4 | 7 61 | 0 |
| PACKERS 24 | | | | 4 | 7 61 | 0 |
| OPPONENTS | 1556 | | | 5 | 11 61 | Ö |
| | | | | | | |
| PUNT RETURNS | Ret | FC | Yds | Avq | Long | TD |
| Micah Hyde | 10 | 1 | 186 | 18.6 | 93t | 1 |
| Randall Cobb | 3 | 5 | 23 | 7.7 | 16 | 0 |
| Jeremy Ross | 2 | 2 | 20 | 10.0 | 11 | 0 |
| John Kuhn | 1 | 0 | 0 | 0.0 | 0 | 0 |
| PACKERS | 16 | 8 | 229 | 14.3 | 93t | 1 |
| OPPONENTS | 7 | 7 | 55 | 7.9 | 38 | 0 |
| OPPONENTS | , | , | 55 | 7.9 | 30 | U |
| KICKOFF RETURNS | | No | Yds | Avg | Long | TD |
| Jeremy Ross | | 6 | 75 | 12.5 | 21 | 0 |
| Johnathan Franklin | | 3 | 60 | 20.0 | 26 | 0 |
| Randall Cobb | | 1 | 10 | 10.0 | 10 | 0 |
| Michael Hill | | i | 19 | 19.0 | 19 | 0 |
| John Kuhn | | i | 19 | 19.0 | 19 | 0 |
| PACKERS | | 12 | 183 | 15.3 | 26 | 0 |
| | | | | | | 1 |
| OPPONENTS | • | 25 | 808 | 32.3 | 109t | 1 |
| FIELD GOALS | 1-19 | 20- | 29 3 | 0-39 | 40-49 | 50+ |
| Mason Crosby | 1/1 | | 5/5 | 4/4 | 5/6 | 2/3 |
| PACKERS | 1/1 | | //5 | 4/4 | 5/6 | 2/3 |
| OPPONENTS | 0/0 | | /2 | 2/2 | 2/3 | 1/3 |
| OFF UNENTO | 0/0 | | 14 | 212 | 2/3 | 1/3 |

Crosby: () (28G) (41G, 19G, 26G) (26G, 52G, 31G, 42G, 45G) (45G, 44N, 31G, 50G, 31G) (26G, 52N) (30G, 20G, 45G)
Opponents: (48N, 27G, 33G) (50N) (52N) (53G) (23G) (46G, 44G) (36G)

| <u>PASSING</u> | Att | Cmp | Yds | Cmp% | Yds/Att | TD | TD% | Int | Int% | Long | Sack/Lost | Rating |
|----------------|-----|-----|------|------|---------|----|-----|-----|------|------|-----------|--------|
| Aaron Rodgers | 249 | 167 | 2191 | 67.1 | 8.80 | 15 | 6.0 | 4 | 1.6 | 83t | 17/109 | 108.0 |
| PACKERS | 249 | 167 | 2191 | 67.1 | 8.80 | 15 | 6.0 | 4 | 1.6 | 83t | 17/109 | 108.0 |
| OPPONENTS | 244 | 149 | 1865 | 61.1 | 7.64 | 12 | 4.9 | 3 | 1.2 | 63 | 23/132 | 96.1 |



2013 REGULAR-SEASON DEFENSIVE STATISTICS

Official totals - based on coaches' film review, through Oct. 27 at Minnesota

| | Total | | | Sacks/ | Int/ | Fum | For | Pass |
|------------------|----------------|------|-------------|--------------|--------------|-----|------------|------|
| <u>Player</u> | Tackles | Solo | <u>Asst</u> | <u>Yards</u> | Yards | Rec | <u>Fum</u> | Def |
| A.J. Hawk | . 72 | 51 | 21 | 3.0/18.0 | 0/0 | 1 | 0 | 2 |
| Brad Jones | | 28 | 10 | 1.0/6.0 | 0/0 | 1 | 1 | 1 |
| M.D. Jennings | . 34 | 28 | 6 | 1.0/4.0 | 0/0 | 1 | 0 | 2 |
| Tramon Williams | | 20 | 13 | 2.0/12.0 | 0/0 | 0 | 0 | 6 |
| Sam Shields | . 31 | 28 | 3 | 0.0/0.0 | 1/1 | 0 | 0 | 13 |
| Morgan Burnett | . 30 | 24 | 6 | 0.0/0.0 | 0/0 | 0 | 0 | 4 |
| Jamari Lattimore | . 25 | 20 | 5 | 2.0/2.0 | 0/0 | 0 | 0 | 0 |
| Nick Perry | . 24 | 15 | 9 | 3.0/19.0 | 0/0 | 0 | 2 | 1 |
| Clay Matthews | . 22 | 14 | 8 | 3.0/23.0 | 0/0 | 0 | 2 | 1 |
| Mike Neal | | 11 | 11 | 1.0/4.0 | 1/5 | 0 | 0 | 1 |
| Micah Hyde | . 21 | 17 | 4 | 1.0/10.0 | 0/0 | 0 | 1 | 0 |
| Johnny Jolly | . 20 | 11 | 9 | 1.0/2.0 | 0/0 | 0 | 0 | 0 |
| B.J. Raji | . 20 | 9 | 11 | 0.0/0.0 | 0/0 | 0 | 0 | 0 |
| Ryan Pickett | . 19 | 5 | 14 | 0.0/0.0 | 0/0 | 0 | 0 | 2 |
| Jerron McMillian | | 14 | 2 | 0.0/0.0 | 0/0 | 0 | 0 | 1 |
| Mike Daniels | . 15 | 9 | 6 | 4.0/26.0 | 0/0 | 0 | 0 | 0 |
| Davon House | . 14 | 13 | 1 | 1.0/6.0 | 1/11 | 0 | 0 | 8 |
| Andy Mulumba | . 11 | 4 | 7 | 0.0/0.0 | 0/0 | 0 | 0 | 0 |
| Chris Banjo | . 9 | 7 | 2 | 0.0/0.0 | 0/0 | 0 | 0 | 1 |
| Datone Jones | . 7 | 3 | 4 | 0.0/0.0 | 0/0 | 1 | 0 | 0 |
| Nate Palmer | . 7 | 3 | 4 | 0.0/0.0 | 0/0 | 0 | 0 | 0 |
| C.J. Wilson | | 2 | 4 | 0.0/0.0 | 0/0 | 0 | 0 | 0 |
| Robert Francois | . 2 | 0 | 2 | 0.0/0.0 | 0/0 | 0 | 0 | 0 |
| Jarrett Bush | . 1 | 1 | 0 | 0.0/0.0 | 0/0 | 0 | 0 | 0 |
| Casey Hayward | . 1 | 0 | 1 | 0.0/0.0 | 0/0 | 0 | 0 | 0 |
| Totals | | 337 | 163 | 23.0/132.0 | 3/17 | 4 | 6 | 43 |

SPECIAL TEAMS

| <u>Player</u> | TT | FR | FF |
|--------------------|----|----|----|
| Davon House | 7 | 0 | 0 |
| Micah Hyde | 5 | 0 | 0 |
| Chris Banjo | 3 | 0 | 0 |
| Sam Barrington | 3 | 0 | 0 |
| Jamari Lattimore | 3 | 0 | 0 |
| Andy Mulumba | 3 | 0 | 0 |
| Brandon Bostick | 2 | 0 | 0 |
| Robert Francois | 2 | 0 | 1 |
| Chris Harper | 2 | 0 | 0 |
| John Kuhn | 2 | 0 | 0 |
| Tim Masthay | 2 | 0 | 0 |
| Jerron McMillian | 2 | 0 | 0 |
| Jarrett Boykin | 1 | 0 | 0 |
| Johnathan Franklin | 1 | 0 | 0 |
| James Nixon | 1 | 0 | 0 |
| Jake Stoneburner | 1 | 0 | 0 |
| Totals | 40 | 0 | 1 |

DEFENSIVE SCORING

| | Int Fum | | | |
|---------------|---------|-----|-----|-----------------|
| <u>Player</u> | TD | Ret | Ret | <u>Safeties</u> |
| M.D. Jennings | 1 | 0 | 1 | 0 |
| Totals | 1 | 0 | 1 | 0 |

MISCELLANEOUS TACKLES

| <u>Player</u> | <u>Tackles</u> |
|-------------------|----------------|
| Randall Cobb | 2 |
| Jarrett Boykin | 1 |
| Jermichael Finley | 1 |
| Totala | 4 |

<u>Defensive touchdowns (1):</u> Jennings — 24-yard fumble return at Cincinnati (9/22)

THE DOPE SHEET THE

| | AL DUADETICAL DOO | St. Tall School | 0.377 | CAMES CITY | CHAPTER STATE | NFL | BOOK CONTRACTOR OF THE PARTY OF | Section 1 de Prints |
|-----------------|------------------------------|-----------------|-------------|------------|--------------------|---------------|---------------------------------|--|
| No | ALPHABETICAL ROS | | Ht | Wt | Birthdate | Exp | College | High School Hometown |
| 69 | Bakhtiari, David | T | 6-4 | 300 | 9/30/91 | R | Colorado | San Mateo, Calif. |
| <u>32</u> 67 | Banjo, Chris | | 5-10 6-4 | 207 305 | 2/26/90 4/18/89 | R 2 | SMU West Virginia | <u>Sugar Land, Texas</u> Harmony, Pa. |
| 58 | Barrington, Sam | | 6-1 | 235 | 10/5/90 | R | South Florida | Jacksonville, Fla. |
| 86 | Bostick, Brandon | | 6-3 | 250 | 5/3/89 | 1 | Newberry | Florence, S.C. |
| 93 | Boyd, Josh | DE | 6-3 | 310 | 8/3/89 | R | Mississippi State | Philadelphia, Miss. |
| 11 | Boykin, Jarrett | WR | 6-2 | 218 | 11/4/89 | 2 | Virginia Tech | Matthews, N.C. |
| 42 | Burnett, Morgan | S | 6-1 | 209 | 1/13/89 | 4 | Georgia Tech | College Park, Ga. |
| 24 | Bush, Jarrett | | 6-0 | 200 | 5/21/84 | 8 | Utah State | Vacaville, Calif. |
| <u>2</u> 76 | Crosby, Mason | | 6-1 6-0 | 207 300 | 9/3/84 5/5/89 | 7 2 | <u>Colorado</u> Iowa | Georgetown, Texas Blackwood, N.J. |
| 62 | Dietrich-Smith, Evan | | 6-2 | 308 | 7/19/86 | 4 | Idaho State | Salinas, Calif. |
| 88 | Finley, Jermichael | | 6-5 | 247 | 3/26/87 | 6 | Texas | Diboll, Texas |
| 23 | Franklin, Johnathan | | 5-10 | 205 | 10/23/89 | R | UCLA | Los Angeles, Calif. |
| 61 | Goode, Brett | LS | 6-1 | 255 | 11/2/84 | 6 | Arkansas | Fort Smith, Ark. |
| 10 | Harper, Chris | WR | 6-1 | 228 | 9/10/89 | R | Kansas State | Wichita, Kan. |
| 50 | Hawk, A.J | | 6-1 | 247 | 1/6/84 | 8 | Ohio State | Centerville, Ohio |
| <u>29</u> 31 | Hayward, Casey | | 5-11 6-0 | 192 195 | 9/9/89 7/10/89 | 3 | Vanderbilt New Mexico State | Perry, Ga. Palmdale, Calif. |
| 33 | Hyde, Micah | | 6-0 | 197 | 12/31/90 | R | lowa | Fostoria, Ohio |
| 43 | Jennings, M.D. | | 6-0 | 187 | 7/25/88 | 3 | Arkansas State | Calhoun City, Miss. |
| 97 | Jolly, Johnny | DT | 6-3 | 325 | 2/21/83 | 5 | Texas A&M | Houston, Texas |
| 59 | Jones, Brad | LB | 6-3 | 242 | 4/1/86 | 5 | Colorado | East Lansing, Mich. |
| 95 | Jones, Datone | | 6-4 | 285 | 7/24/90 | R | UCLA | Compton, Calif. |
| 89 | Jones, James | | 6-1 | 208 | 3/31/84 | 7 | San Jose State | San Jose, Calif. |
| 30 | Kuhn, John | | 6-0 | 250 | 9/9/82 | 8 | Shippensburg | York, Pa. |
| <u>27</u> 70 | Lacy, Eddie | | 5-11 6-4 | 230 318 | 6/2/90 9/20/87 | R 5 | Alabama Eastern Michigan | Geismar, La. Birmingham, Mich. |
| 57 | Lattimore, Jamari | | 6-2 | 230 | 10/6/88 | 3 | Middle Tennessee State | Hialeah, Fla. |
| 8 | Masthay, Tim | P | 6-1 | 200 | 3/16/87 | 4 | Kentucky | Murray, Ky. |
| 52 | Matthews, Clay | LB | 6-3 | 255 | 5/14/86 | 5 | Southern California | Agoura Hills, Calif. |
| 22 | McMillian, Jerron | S | 5-11 | 203 | 4/2/89 | 2 | Maine | Hillside, N.J. |
| 55 | Mulumba, Andy | | 6-3 | 260 | 1/30/90 | R | Eastern Michigan | Montreal, Quebec |
| 96 | Neal, Mike | | 6-3 | 285 | 6/26/87 | 4 | Purdue | Merrillville, Ind. |
| <u>87</u> 74 | Nelson, Jordy | | 6-3 6-4 | 217 319 | 5/31/85 9/29/88 | <u>6</u> 4 | Kansas State Texas Christian | Riley, Kan. |
| 25 | Nixon, James | CB | 6-0 | 186 | 2/2/88 | 1 | California (Pa.) | <u>Dallas, Texas</u> Hamden, Conn. |
| 51 | Palmer, Nate | LB | 6-2 | 248 | 9/23/89 | R | Illinois State | Chicago, III. |
| 53 | Perry, Nick | | 6-3 | 265 | 4/12/90 | 2 | Southern California | Detroit, Mich. |
| 79 | Pickett, Ryan | | 6-2 | 340 | 10/8/79 | 13 | Ohio State | Zephyrhills, Fla. |
| 81 | Quarless, Andrew | | 6-4 | 252 | 10/6/88 | 4 | Penn State | Uniondale, N.Y. |
| 90 | Raji, B.J. | | 6-2 | 337 | 7/11/86 | 5 | Boston College | Washington Township, N.J. |
| <u>12</u> 37 | Rodgers, AaronShields, Sam | | 6-2 5-11 | 225 | 12/2/83 | 9 4 | California | Chico, Calif. |
| 71 | Sitton, Josh. | G | 6-3 | 184 318 | 12/8/87 6/16/86 | 6 | Miami Central Florida | Sarasota, Fla. Pensacola, Fla. |
| 44 | Starks, James | RB | 6-2 | 218 | 2/25/86 | 4 | Buffalo | Niagara Falls, N.Y. |
| 85 | Stoneburner, Jake | | 6-3 | 249 | 8/25/89 | R | Ohio State | Dublin, Ohio |
| 65 | Taylor, Lane | G | 6-3 | 324 | 11/22/89 | R | Oklahoma State | Arlington, Texas |
| 82 | Taylor, Ryan | TE | 6-3 | 254 | 11/16/87 | 3 | North Carolina | Winston-Salem, N.C. |
| 9 | Wallace, Seneca | | 5-11 | 205 | 8/6/80 | 10 | Iowa State | Rancho Cardova, Calif. |
| 19 | White, Myles | | 6-0 | 182 | 3/30/90 | R 7 | Louisiana Tech | Livonia, Mich. |
| 38 98 | Williams, Tramon | CB | 5-11 6-3 | 191 306 | 3/16/83 3/30/87 | 4 | Louisiana Tech East Carolina | Napoleonville, La. Pinetown, N.C. |
| | Wilson, C.J | | 0-3 | 300 | 3/30/01 | - 4 | Last Garonna | i ilictowii, N.O. |
| Practice S | <u>Squad</u> | | | | | | | |
| 77 | Adams, Aaron | T | 6-5 | 303 | 5/16/89 | R | Eastern Kentucky | Greenacres, Fla. |
| 54 | Aiyewa, Victor | | 6-1 | 237 | 2/4/89 | 111 | Washington | Missouri City, Texas |
| 68 | Collins, Bryan | | 6-3 | 301 | 11/7/90 | R | SMU | Keller, Texas |
| 72 | Gerhart, Garth | | 6-1 | 310 | 10/21/88 | 1 | Arizona State | Norco, Calif. |
| 34 | Hill, Michael | | 5-10 | 210 | 8/14/89 | R R | Missouri Western Catawba | St. Joseph, Mo. |
| 20 16 | Rolle, Jumal | CB | 6-0 6-2 | 188 213 | 5/28/90 9/4/87 | K | Wisconsin | Wilson, N.C. Palatine, III. |
| 83 | Walker, Tyrone | | 5-10 | 191 | 8/25/90 | R | Illinois State | Indianapolis, Ind. |
| | Walker, Tyrone | | 0 10 | 101 | 0/20/00 | | mmoio otato | matanapono, ma. |
| Reserve/F | Physically Unable to Perform | | | | | | | |
| 28 | Richardson, Sean | S | 6-2 | 216 | 1/21/90 | 2 | Vanderbilt | Aug. 27 |
| 78 | Sherrod, Derek | | 6-5 | 321 | 4/23/89 | 3 | Mississippi State | Aug. 27 |
| 73 | Tretter, JC | T | 6-4 | 307 | 2/12/91 | R | Cornell | Aug. 27 |
| 99 | Worthy, Jerel | DE | 6-2 | 308 | 4/26/90 | 2 | Michigan State | Aug. 27 |
| Injured Re | eserve | | | | | | | |
| 75 | Bulaga, Bryan | т | 6-5 | 314 | 3/21/89 | 4 | Iowa | Aug. 27 |
| 18 | Cobb, Randall* | | 5-10 | 192 | 8/22/90 | 3 | Kentucky | Oct. 15 |
| 16 | Dorsey, Kevin | | 6-1 | 207 | 2/23/90 | R | Maryland | Aug. 27 |
| 13 | Cunningham, Sederrik | | 5-11 | 192 | 7/14/89 | R | Furman | Aug. 6 |
| 49 | Francois, Robert | | 6-2 | 255 | 5/14/85 | 4 | Boston College | Oct. 7 |
| 26 | Harris, DuJuan | RB | 5-8 | 203 | 9/3/88 | 11 | Troy | Aug. 27 |
| 64 | Van Roten, Greg | | 6-3 | 303 | 2/26/90 | 2 | Pennsylvania | Oct. 15 |

^{*} designated for return

THE DOPE SHEET

| | | | | - | | NFL | - | How | Reg. season |
|-------------|-----------------------------|----------|------|-----|-----|--------|------------------------|--------------|--------------|
| No | NUMERICAL ROSTER | Pos | Ht | Wt | Age | Exp | College | Acquired | GP/GS/DNP/IA |
| 2 | Mason Crosby | K | 6-1 | 207 | 29 | 7 | Colorado | D6c-07 | 7/0/0/0 |
| 8 | Tim Masthay | P | 6-1 | 200 | 26 | 4 | Kentucky | FA-10 | 7/0/0/0 |
| 9 | Seneca Wallace | QB | 5-11 | 205 | 33 | 10 | Iowa State | FA-13 | 0/0/7/0 |
| 10 | Chris Harper | WR | 6-1 | 228 | 24 | R | Kansas State | W-13 (SF) | 2/0/0/0 |
| 11 | Jarrett Boykin | | 6-2 | 218 | 24 | 2 | Virginia Tech | FA-12 | 7/2/0/0 |
| 12 | Aaron Rodgers | QB | 6-2 | 225 | 29 | 9 | California | D1-05 | 7/7/0/0 |
| 19 | Myles White | | 6-0 | 182 | 23 | R | Louisiana Tech | FA-13 | 2/0/0/0 |
| 22 | Jerron McMillian | | 5-11 | 203 | 24 | 2 | Maine | D4b-12 | 7/2/0/0 |
| 23 | Johnathan Franklin | | 5-10 | 205 | 24 | R | UCLA | D4c-13 | 7/0/0/0 |
| 24 | Jarrett Bush | | 6-0 | 200 | 29 | 8 | Utah State | W-06 (Car) | 3/0/1/3 |
| 25 | James Nixon | | 6-0 | 186 | 25 | 11 | California (Pa.) | FA-12 | 2/0/0/1 |
| 27 | Eddie Lacy | RB | 5-11 | 230 | 23 | R | Alabama | D2-13 | 6/6/0/1 |
| 29 | Casey Hayward | CB | 5-11 | 192 | 24 | 2 | Vanderbilt | D2b-12 | 1/0/0/6 |
| 30 | John Kuhn | FB | 6-0 | 250 | 31 | 8 | Shippensburg | W-07 (Pit) | 6/2/0/1 |
| 31 | Davon House | CB | 6-1 | 195 | 24 | 3 | New Mexico State | D4-11 | 7/1/0/0 |
| 32 | Chris Banjo | S | 5-10 | 207 | 23 | R | SMU | FA-13 | 7/1/0/0 |
| 33 | Micah Hyde | CB | 6-0 | 197 | 22 | R | lowa | D5a-13 | 7/1/0/0 |
| 37 | Sam Shields | CB | 5-11 | 184 | 25 | 4 | Miami | FA-10 | 7/7/0/0 |
| 38 | Tramon Williams | CB | 5-11 | 191 | 30 | 7 | Louisiana Tech | FA-06 | 7/7/0/0 |
| 42 | Morgan Burnett | S | 6-1 | 209 | 24 | 4 | Georgia Tech | D3-10 | 4/4/0/3 |
| 43 | M.D. Jennings | S | 6-0 | 195 | 25 | 3 | Arkansas State | FA-11 | 7/7/0/0 |
| 44 | James Starks | RB | 6-2 | 218 | 27 | 4 | Buffalo | D6-10 | 4/1/0/3 |
| 50 | A.J. Hawk | LB | 6-1 | 242 | 29 | 8 | Ohio State | D1-06 | 7/7/0/0 |
| 51 | Nate Palmer | LB | 6-2 | 248 | 24 | R | Illinois State | D6-13 | 4/2/0/3 |
| 52 | Clay Matthews | | 6-3 | 255 | 27 | 5 | Southern California | D1b-09 | 4/4/0/3 |
| 53 | Nick Perry | LB | 6-3 | 265 | 23 | 2 | Southern California | D1-12 | 5/4/0/2 |
| 55 | Andy Mulumba | LB | 6-3 | 260 | 23 | R | Eastern Michigan | FA-13 | 7/1/0/0 |
| 57 | Jamari Lattimore | LB | 6-2 | 237 | 25 | 3 | Middle Tennessee State | FA-11 | 7/3/0/0 |
| 58 | Sam Barrington. | | 6-1 | 235 | 23 | R | South Florida | D7c-13 | 6/0/0/1 |
| 59 | Brad Jones | | 6-3 | 242 | 27 | 5 | Colorado | D7-09 | 4/4/0/3 |
| 61 | Brett Goode. | LS | 6-1 | 255 | 28 | 6 | Arkansas | FA-08 | 7/0/0/0 |
| 62 | Evan Dietrich-Smith | | 6-2 | 308 | 27 | 4 | Idaho State | FA-10 | 7/7/0/0 |
| 65 | Lane Taylor | G | 6-3 | 324 | 23 | R | Oklahoma State | FA-13 | 4/0/0/3 |
| 67 | Don Barclay | T/G | 6-4 | 305 | 24 | 2 | West Virginia | FA-12 | 7/7/0/0 |
| 69 | David Bakhtiari | | 6-4 | 300 | 22 | R | Colorado | D4a-13 | 7/7/0/0 |
| 70 | T.J. Lang | | 6-4 | 318 | 26 | 5 | Eastern Michigan | D4-09 | 7/7/0/0 |
| 71 | Josh Sitton | G | 6-3 | 318 | 27 | 6 | Central Florida | D4b-08 | 7/7/0/0 |
| 74 | Marshall Newhouse | | 6-4 | 319 | 25 | 4 | Texas Christian | D5b-10 | 7/0/0/0 |
| 76 | Mike Daniels | DE | 6-0 | 300 | 24 | 2 | lowa | D4a-12 | 7/0/0/0 |
| 79 | Ryan Pickett | | 6-2 | 338 | 34 | 13 | Ohio State | UFA-06 (StL) | 7/7/0/0 |
| 81 | Andrew Quarless | TE | 6-4 | 252 | 25 | 4 | Penn State | D5a-10 | 7/3/0/0 |
| 82 | Ryan Taylor. | | 6-3 | 254 | 25 | 3 | North Carolina | D7a-11 | 5/0/0/2 |
| 85 | Jake Stoneburner | | 6-3 | 249 | 24 | R | Ohio State | FA-13 | 2/0/0/0 |
| 86 | Brandon Bostick | | 6-3 | 250 | 24 | 1 | Newberry | FA-13 | 5/0/0/2 |
| 87 | | | 6-3 | 217 | 28 | 6 | Kansas State | D2a-08 | 7/7/0/0 |
| 88 | Jordy Nelson | | 6-5 | 247 | 26 | 6 | Texas | D3-08 | 6/5/0/1 |
| 89 | James Jones. | | 6-1 | 208 | 29 | 7 | San Jose State | D3a-07 | 5/5/0/2 |
| 90 | B.J. Raji | | 6-2 | 337 | 27 | 5 | Boston College | D1a-09 | 7/7/0/0 |
| 93 | Josh Bovd. | DE | 6-3 | 310 | 24 | R | Mississippi State | D5b-13 | 2/0/0/5 |
| 95 | Datone Jones | | 6-4 | | 23 | n R | UCLA UCLA | D1-13 | |
| | | | | 285 | | 4 | | | 7/0/0/0 |
| 96 | | | 6-3 | 285 | 26 | | Purdue Texas A&M | D2-10 | 7/3/0/0 |
| 97 | Johnny Jolly | | 6-3 | 325 | 30 | 5 4 | | D6a-06 | 7/5/0/0 |
| 98 | C.J. Wilson | DE | 6-3 | 305 | 26 | 4 | East Carolina | D7-10 | 5/0/0/2 |
| D | harried. | | | | | | | | |
| Practice S | - | OB | | 040 | 00 | 0 | Minner | EA 40 | 0/0/0/0 |
| 16 | Scott Tolzien | | 6-2 | 213 | 26 | 3 | Wisconsin | FA-13 | 0/0/0/0 |
| 20 | Jumal Rolle | | 6-0 | 188 | 23 | R | Catawba | FA-13 | 0/0/0/0 |
| 34 | Michael Hill | | 5-10 | 210 | 24 | R | Missouri Western | FA-13 | 2/0/0/0 |
| 54 | Victor Aiyewa | | 6-1 | 237 | 24 | 1 | Washington | FA-13 | 0/0/0/0 |
| 68 | Bryan Collins. | | 6-3 | 301 | 22 | R | SMU | FA-13 | 0/0/0/0 |
| 72 | Garth Gerhart | | 6-1 | 310 | 25 | 1 | Arizona State | FA-13 | 0/0/0/0 |
| 77 | Aaron Adams | | 6-5 | 303 | 24 | R | Eastern Kentucky | FA-13 | 0/0/0/0 |
| 83 | Tyrone Walker | WR | 5-10 | 191 | 23 | R | Illinois State | FA-13 | 0/0/0/0 |
| | | | | | | | | | |
| | hysically Unable to Perform | _ | | | | - | M I. 120 | EA 10 | |
| 28 | Sean Richardson. | | 6-2 | 216 | 23 | 2 | Vanderbilt | FA-12 | 0/0/0/0 |
| 73 | JC Tretter | <u>I</u> | 6-4 | 307 | 22 | R | Cornell | D4b-13 | 0/0/0/0 |
| 78 | Derek Sherrod. | | 6-6 | 321 | 24 | 3 | Mississippi State | D1-11 | 0/0/0/0 |
| 99 | Jerel Worthy | DE | 6-2 | 304 | 23 | 2 | Michigan State | D2a-12 | 0/0/0/0 |
| | | | | | | | | | |
| Injured Re | | | | | | | | | |
| 13 | Sederrik Cunningham | WR | 5-11 | 192 | 24 | R | Furman | FA-13 | 0/0/0/0 |
| 16 | Kevin Dorsey | | 6-1 | 207 | 23 | R | Maryland | D7b-13 | 0/0/0/0 |
| 18 | Randall Cobb* | WR | 5-10 | 192 | 23 | 3 | Kentucky | D2-11 | 5/4/0/0 |
| 26 | DuJuan Harris | RB | 5-8 | 203 | 25 | 1 | Troy | FA-12 | 0/0/0/0 |
| 49 | Robert François | LB | 6-2 | 250 | 28 | 4 | Boston College | FA-09 | 4/0/0/0 |
| 64 | Greg Van Roten | | 6-3 | 303 | 23 | 2 | Pennsylvania | FA-12 | 3/0/0/2 |
| 75 | Bryan Bulaga | | 6-5 | 314 | 24 | 4 | lowa | D1-10 | 0/0/0/0 |
| * designate | d for roturn | | | | | | | | |

^{*} designated for return

THE DOPE SHEET

ROSTER BY POSITION

QUARTERBACK (2)

Aaron Rodgers Seneca Wallace

FULLBACK (1)

John Kuhn

RUNNING BACK (3)

Johnathan Franklin

Eddie Lacy James Starks

WIDE RECEIVER (5)

Jarrett Boykin Chris Harper James Jones Jordy Nelson Myles White

TIGHT END (5)

Brandon Bostick
Jermichael Finley
Andrew Quarless
Jake Stoneburner
Ryan Taylor

OFFENSIVE LINE (7)

David Bakhtiari
Don Barclay
Evan Dietrich-Smith
T.J. Lang
Marshall Newhouse
Josh Sitton
Lane Taylor

DEFENSIVE LINE (7)

Josh Boyd Mike Daniels Johnny Jolly <u>Datone Jones</u> Ryan Pickett B.J. Raji C.J. Wilson

LINEBACKER (9)

Sam Barrington
A.J. Hawk
Brad Jones
Jamari Lattimore
Clay Matthews
Andy Mulumba
Mike Neal (also DE)
Nate Palmer
Nick Perry

CORNERBACK (7)

Jarrett Bush
Casey Hayward
Davon House
Micah Hyde
James Nixon
Sam Shields
Tramon Williams

SAFETY (4)

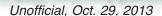
Chris Banjo Morgan Burnett M.D. Jennings Jerron McMillian

SPECIALIST (3)

Mason Crosby Brett Goode Tim Masthay

Rookies and first-year players are underlined

| PRONUNCIATION GUIDE | |
|---------------------------------------|---------------------------|
| David Bakhtiari bock-tee-R-ee | Andy Mulumba moo-LOOM-bah |
| Don BarclayBAR-clay | Ryan Pickett |
| Brett Goode | Andrew Quarless |
| Datone Jones | B.J. Raji |
| John KuhnKOON | Josh Sitton |
| Tim Masthay MASS-tay | Tramon Williams trah-MAHN |
| Jerron McMillian juh-RON mick-MILL-in | |
| | |




OFFENSE

| WR: LT: LG: C: RG: RT: TE: WR: QB: RB: | 87 <u>69</u> 71 62 70 67 88 89 12 <u>27</u> | Jordy Nelson <u>David Bakhtiari</u> Josh Sitton Evan Dietrich-Smith T.J. Lang Don Barclay Jermichael Finley James Jones Aaron Rodgers <u>Eddie Lacy</u> | 19 74 65 67 65 74 81 86 11 9 | Myles White Marshall Newhouse Lane Taylor Don Barclay Lane Taylor Marshall Newhouse Andrew Quarless Brandon Bostick Jarrett Boykin Seneca Wallace James Starks | 10 82 85 | Chris Harper Ryan Taylor Jake Stoneburner Johnathan Franklin |
|---|--|---|---|--|----------------|---|
| FB: | 30 | John Kuhn | 77 | damos otarks | <u>20</u> | <u>oomaman rankiii</u> |
| | | com ram | | DEFENSE | | |
| LDE: | 90 | B.J. Raji | 98 | C.J. Wilson | <u>95</u> | <u>Datone Jones</u> |
| NT: | 79 | Ryan Pickett | <u>93</u> | Josh Boyd | | |
| RDE: | 97 | Johnny Jolly | 76 | Mike Daniels | 96 | Mike Neal |
| LOLB: | 53 | Nick Perry | 96 | Mike Neal | | |
| BLB: | 50 | A.J. Hawk | <u>58</u> | Sam Barrington | | |
| MLB: | 59 | Brad Jones | 57 | Jamari Lattimore | | |
| ROLB: | 52 | Clay Matthews | <u>55</u> | Andy Mulumba | <u>51</u> | Nate Palmer |
| LCB: | 38 | Tramon Williams | 31 | Davon House | <u>33</u> | Micah Hyde |
| RCB: | 37 | Sam Shields | 29 | Casey Hayward | 24 | Jarrett Bush |
| 00 | 40 | Mauren Dumett | 00 | Laurana Mandilliana | 25 | James Nixon |
| SS: | 42 | Morgan Burnett | 22 | Jerron McMillian | | |
| FS: | 43 | M.D. Jennings | <u>32</u> | <u>Chris Banjo</u> | | |
| | | | SI | PECIAL TEAMS | | |
| K: | 2 | Mason Crosby | 8 | Tim Masthay | | |
| P: | 8 | Tim Masthay | 2 | Mason Crosby | | |
| H: | 8 | Tim Masthay | | | | |
| PR: | <u>33</u> | Micah Hyde | <u>23</u> | Johnathan Franklin | | |
| KR: | <u>23</u> | Johnathan Franklin | <u>33</u> | <u>Micah Hyde</u> | | |
| LS: | 61 | Brett Goode | 82 | Ryan Taylor | | |
| | | | | | | |

Rookies and first-year players are underlined

COACH LOCATIONS

- ► Coaches' Box: Dom Capers (defensive coordinator), Joel Hilgenberg (assistant offensive line), Ben McAdoo (quarterbacks), Scott McCurley (defensive quality control), John Rushing (offensive assistant/special teams) and Joe Whitt (secondary cornerbacks).
- ▶ Sideline: Edgar Bennett (wide receivers), James Campen (offensive line), Tom Clements (offensive coordinator), Mike Eayrs (research and development), Jerry Fontenot (tight ends), Kevin Greene (outside linebackers), Mark Lovat (strength and conditioning coordinator), Chad Morton (special teams assistant), Winston Moss (inside linebackers/asst. head coach), Darren Perry (secondary safeties), Shawn Slocum (special teams coordinator), Mike Trgovac (defensive line) and Alex Van Pelt (running backs).



HOW THE PACKERS WERE BUILT

| Year | Record | Draft (32) | Waivers (3) | Free Agents (18) |
|------|--------|---------------------------|-----------------------|-------------------------|
| 2005 | 4-12 | QB Aaron Rodgers D1 | | |
| 2006 | 8-8 | LB A.J. Hawk D1 | CB Jarrett Bush (Car) | DT Ryan Pickett (UFA) |
| | | DT Johnny Jolly D6a | | CB Tramon Williams |
| 2007 | 13-3 | WR James Jones D3a | FB John Kuhn (Pit) | |
| | | K Mason Crosby D6c | | |
| 2008 | 6-10 | WR Jordy Nelson D2a | | LS Brett Goode |
| | | TE Jermichael Finley D3 | | |
| | | G Josh Sitton D4b | | |
| 2009 | 11-5 | DT B.J. Raji D1a | | |
| | | LB Clay Matthews D1b | | |
| | | G T.J. Lang D4 | | |
| | | LB Brad Jones D7 | | |
| 2010 | 10-6 | DE/LB Mike Neal D2 | | C/G Evan Dietrich-Smith |
| | | S Morgan Burnett D3 | | P Tim Masthay |
| | | TE Andrew Quarless D5a | | CB Sam Shields |
| | | T Marshall Newhouse D5b | | |
| | | RB James Starks D6 | | |
| | | DE C.J. Wilson D7 | | |
| 2011 | 15-1 | CB Davon House D4 | | S M.D. Jennings |
| | | TE Ryan Taylor D7a | | LB Jamari Lattimore |
| 2012 | 11-5 | LB Nick Perry D1 | | T/G Don Barclay |
| | | CB Casey Hayward D2b | | TE Brandon Bostick |
| | | DE Mike Daniels D4a | | WR Jarrett Boykin |
| | | S Jerron McMillian D4b | | CB James Nixon |
| 2013 | 5-2 | DE Datone Jones D1 | WR Chris Harper (SF) | S Chris Banjo |
| | | RB Eddie Lacy D2 | | LB Andy Mulumba |
| | | T David Bakhtiari D4a | | TE Jake Stoneburner |
| | | RB Johnathan Franklin D4c | | G Lane Taylor |
| | | CB Micah Hyde D5a | | QB Seneca Wallace |
| | | DE Josh Boyd D5b | | WR Myles White |
| | | LB Nate Palmer D6 | | |
| | | LB Sam Barrington D7c | | |

TEAM STATISTICS/STARTERS

| OFFENSE | First Downs Third | Fourth 1 | Total Offense | Net Rushing | Net Passing | QB | Punts Punts | Pen Fumbles | 2-pt |
|--------------------------|--------------------|----------|---------------|-------------|-------------|---------------|---------------|----------------|-----------|
| Date/Opp 1 2 3 4 OT | Tot Ru Pa Pe Downs | Downs P | PI Yds Avg | Att Yds TD | Att-Com-Int | Yds TD Sacked | No/Avg NetAvg | No/Yds No-Lost | Conv Poss |
| 9/8 at SF 7 7 7 7 0 | 23 5 16 2 4-10 | 0-0 58 | 58 385 6.6 | 19 63 1 | 37-21-1 | 322 3 2 | 6/46.2 44.8 | 5/44 1-1 | 0-0 13 |
| 9/15 Was 10 14 14 0 0 | 28 10 18 0 4-10 | 1-1 70 | 70 580 8.3 | 24 139 1 | 42-34-0 | 441 4 4 | 3/40.3 37.3 | 4/40 1-1 | 0-0 11 |
| 9/22 at Cin 0 16 14 0 0 | 27 11 12 4 4-13 | 0-2 7 | 77 399 5.2 | 30 182 1 | 43-26-2 | 217 1 4 | 3/43.3 43.3 | 4/55 2-2 | 0-0 12 |
| 10/6 Det 3 3 10 6 0 | 16 3 11 2 7-16 | 0-0 64 | 64 449 7.0 | 33 180 0 | 30-20-0 | 269 1 1 | 3/47.0 33.7 | 10/72 2-0 | 0-0 10 |
| 10/13 at Bal 3 3 10 3 0 | 15 6 9 0 6-17 | 0-0 6 | 65 438 6.7 | 30 140 0 | 32-17-1 | 298 1 3 | 6/54.8 41.8 | 8/55 3-1 | 0-0 14 |
| 10/20 Cle 14 3 0 14 0 | 26 7 14 5 7-13 | 0-0 66 | 66 357 5.4 | 29 104 1 | 36-25-0 | 253 3 1 | 3/30.0 30.0 | 10/97 1-0 | 0-0 10 |
| 10/27 at Min 7 17 7 13 0 | 26 11 13 2 13-18 | 2-2 73 | 73 464 6.4 | 42 182 2 | 29-24-0 | 282 2 2 | 0/0.0 0.0 | 6/120 0-0 | 0-0 8 |
| 11/4 Chi | | | | | | | | | |
| 11/10 Phi | | | | | | | | | |
| 11/17 at NYG | | | | | | | | | |
| 11/24 Min | | | | | | | | | |
| 11/28 at Det | | | | | | | | | |
| 12/8 Atl | | | | | | | | | |
| 12/15 at Dal | | | | | | | | | |
| 12/22 Pit | | | | | | | | | |
| 12/29 at Chi | | | | | | | | | |
| SEASON 44 63 62 43 0 | 161 53 93 15 45-97 | 3-5 473 | 3 3072 6.5 | 207 990 6 | 249-167-4 2 | 082 15 17 | 24/45.3 39.7 | 47/483 10-5 | 0-0 78 |

| DEI | ŦΕΙ | NSE | | | | | | Fir | st D | owns | 5 | Third | Fourth | Tota | I Offe | nse | Net | Rushi | ng | Net Passing | | | QB | Punts | Punts | Pen | Fumbles | 2-pt | |
|--------|-----|-----|----|----|----|----|----|-----|------|------|----|-------|--------|------|--------|-----|-----|-------|----|-------------|------|-----|--------|---------|--------|--------|---------|------|------|
| Date/0 | Орр | | 1 | 2 | 3 | 4 | ОТ | Tot | Ru | Pa | Pe | Downs | Downs | PI | Yds | Avg | Att | Yds | TD | Att-Com-Int | Yds | TD: | Sacked | No/Avg | NetAvg | No/Yds | No-Lost | Conv | Poss |
| 9/8 | at | SF | 7 | 7 | 7 | 13 | 0 | 23 | 6 | 17 | 0 | 9-18 | 1-1 | 75 | 494 | 6.6 | 34 | 90 | 1 | 39-27-0 | 404 | 3 | 2 | 5/47.2 | 38.2 | 11/85 | 0-0 | 0-0 | 13 |
| 9/15 | | Was | 0 | 0 | 7 | 13 | 0 | 18 | 3 | 15 | 0 | 3-11 | 1-2 | 58 | 422 | 7.3 | 17 | 108 | 0 | 40-26-1 | 314 | 3 | 1 | 5/36.8 | 34.6 | 7/78 | 0-0 | 0-1 | 11 |
| 9/22 | at | Cin | 14 | 0 | 7 | 13 | 0 | 19 | 5 | 12 | 2 | 4-11 | 0-0 | 56 | 297 | 5.3 | 24 | 82 | 2 | 28-20-1 | 215 | 2 | 4 | 3/43.7 | 43.7 | 5/43 | 5-3 | 0-0 | 12 |
| 10/6 | | Det | 0 | 3 | 0 | 6 | 0 | 19 | 5 | 12 | 2 | 7-15 | 0-1 | 64 | 286 | 4.5 | 19 | 64 | 0 | 40-25-0 | 222 | 1 | 5 | 6/51.8 | 42.8 | 7/50 | 1-0 | 0-1 | 10 |
| 10/13 | at | Bal | 0 | 0 | 3 | 14 | 0 | 15 | 2 | 11 | 2 | 2-14 | 1-2 | 61 | 360 | 5.9 | 22 | 47 | 0 | 34-20-0 | 313 | 2 | 5 | 9/41.7 | 31.9 | 6/40 | 2-1 | 0-0 | 14 |
| 10/20 | | Cle | 0 | 3 | 3 | 7 | 0 | 17 | 5 | 9 | 3 | 7-18 | 2-5 | 68 | 216 | 3.2 | 23 | 83 | 0 | 42-17-1 | 133 | 1 | 3 | 3/44.3 | 31.7 | 12/106 | 0-0 | 0-0 | 10 |
| 10/27 | at | Min | 7 | 10 | 0 | 14 | 0 | 15 | 5 | 7 | 3 | 2-8 | 0-0 | 43 | 243 | 5.7 | 19 | 111 | 3 | 21-14-0 | 132 | 0 | 3 | 4/46.5 | 23.3 | 7/46 | 0-0 | 0-0 | 8 |
| 11/4 | | Chi | | | | | | | | | | | | | | | | | | | | | | | | | | | |
| 11/10 | | Phi | | | | | | | | | | | | | | | | | | | | | | | | | | | |
| 11/17 | at | NYG | | | | | | | | | | | | | | | | | | | | | | | | | | | |
| 11/24 | | Min | | | | | | | | | | | | | | | | | | | | | | | | | | | |
| 11/28 | at | Det | | | | | | | | | | | | | | | | | | | | | | | | | | | |
| 12/8 | | Atl | | | | | | | | | | | | | | | | | | | | | | | | | | | |
| 12/15 | at | Dal | | | | | | | | | | | | | | | | | | | | | | | | | | | |
| 12/22 | | Pit | | | | | | | | | | | | | | | | | | | | | | | | | | | |
| 12/29 | at | Chi | | | | | | | | | | | | | | | | | | | | | | | | | | | |
| SEAS | SON | | 28 | 23 | 27 | 80 | 0 | 126 | 31 | 83 | 12 | 34-95 | 5-11 | 425 | 2318 | 5.5 | 158 | 585 | 6 | 244-149-3 | 1733 | 12 | 23 | 35/44.5 | 35.1 | 55/448 | 8-4 | 0-2 | 78 |

| OFFE | NSI | VE STA | ARTERS | | | | | | | | | | | | | | |
|-------|-----|--------|-----------|----------|------------|-------------|----------|------------------|--------|-----------|------------|---------|-----------|----------|--------|--------|----|
| | | | <u>WR</u> | WR | <u>TE</u> | <u>LT</u> | LG | C | RG | RT | 2nd TE | 3WR | QB | RB | FB | 3rd TE | WR |
| 9/8 | at | SF | J.Nelson | R.Cobb | J.Finley | D.Bakhtiari | J.Sitton | E.Dietrich-Smith | T.Lang | D.Barclay | 1 | J.Jones | A.Rodgers | E.Lacy | | | |
| 9/15 | | Was | J.Nelson | J.Jones | A.Quarless | D.Bakhtiari | J.Sitton | E.Dietrich-Smith | T.Lang | D.Barclay | 1 | | A.Rodgers | E.Lacy | J.Kuhn | | |
| 9/22 | at | Cin | J.Nelson | R.Cobb | J.Finley | D.Bakhtiari | J.Sitton | E.Dietrich-Smith | T.Lang | D.Barclay | 1 | J.Jones | A.Rodgers | J.Starks | | | |
| 10/6 | | Det | J.Nelson | R.Cobb | J.Finley | D.Bakhtiari | J.Sitton | E.Dietrich-Smith | T.Lang | D.Barclay | 1 | J.Jones | A.Rodgers | E.Lacy | | | |
| 10/13 | at | Bal | J.Nelson | R.Cobb | J.Finley | D.Bakhtiari | J.Sitton | E.Dietrich-Smith | T.Lang | D.Barclay | 1 | J.Jones | A.Rodgers | E.Lacy | | | |
| 10/20 | | Cle | J.Nelson | J.Boykin | J.Finley | D.Bakhtiari | J.Sitton | E.Dietrich-Smith | T.Lang | D.Barclay | A.Quarless | S | A.Rodgers | E.Lacy | | | |
| 10/27 | at | Min | J.Nelson | J.Boykin | A.Quarless | D.Bakhtiari | J.Sitton | E.Dietrich-Smith | T.Lang | D.Barclay | / | | A.Rodgers | E.Lacy | J.Kuhn | | |

11/4 Chi 11/10 Phi 11/17 at NYG 11/24 Min 11/28 at Det 12/8 Atl 12/15 at Dal 12/22 Pit 12/29 at Chi

DEFENSIVE STARTERS

| | | | LDE | NIT | DDE | 1010 | DID | MID | DOLD. | 0 | LOD | DOD | 00 | FC | 0 |
|-------|----|-----|------------|-----------|---------|-------------|------------|-------------|------------|---------|------------|-----------|-------------|------------|--------------|
| | | | <u>LDE</u> | NT | RDE | <u>LOLB</u> | <u>BLB</u> | <u>MLB</u> | ROLB | 3rd CB | <u>LCB</u> | RCB | <u>ss</u> | <u>FS</u> | <u>3rd S</u> |
| 9/8 | at | SF | B.Raji | R.Pickett | J.Jolly | N.Perry | A.Hawk | B.Jones | C.Matthews | | T.Williams | S.Shields | J.McMillian | M.Jennings | |
| 9/15 | | Was | B.Raji | R.Pickett | J.Jolly | N.Perry | A.Hawk | B.Jones | C.Matthews | | T.WIlliams | S.Shields | J.McMillian | M.Jennings | |
| 9/22 | at | Cin | B.Raji | R.Pickett | | N.Perry | A.Hawk | B.Jones | C.Matthews | M.Hyde | T.Williams | S.Shields | C.Banjo | M.Jennings | |
| 10/6 | | Det | B.Raji | R.Pickett | | M.Neal | A.Hawk | B.Jones | C.Matthews | D.House | T.Williams | S.Shields | M.Burnett | M.Jennings | |
| 10/13 | at | Bal | B.Raji | R.Pickett | J.Jolly | M.Neal | A.Hawk | J.Lattimore | N.Perry | | T.Williams | S.Shields | M.Burnett | M.Jennings | |
| 10/20 | | Cle | B.Raji | R.Pickett | J.Jolly | A.Mulumba | A.Hawk | J.Lattimore | N.Palmer | | T.Williams | S.Shields | M.Burnett | M.Jennings | |
| 10/27 | at | Min | B.Raji | R.Pickett | J.Jolly | M.Neal | A.Hawk | J.Lattimore | N.Palmer | | T.Williams | S.Shields | M.Burnett | M.Jennings | |
| 11/4 | | Chi | | | - | | | | | | | | | _ | |

10/27 at Min 11/4 Chi 11/10 Phi 11/17 at NYG 11/24 Min 11/28 at Det 12/8 Atl 12/15 at Dal 12/22 Pit

12/29 at Chi

| RUSH | <u> </u> | <u>IG</u> | E.L | асу | | | : | J.Fı | rankli | in | | : | J.S | tarks | ; | | | A.F | lodge | ers | | | J.K | uhn | | | : | R.C | obb | | | |
|---------|----------|-----------|-----|-----|---------|----|-----|------|------------|------|----|-----|-----|------------|---------|-----|-----|-----|-------|------|----|-----|-----|-----|----------|----|-------------|-------|---------|-------|-------|----|
| | | | No | Yds | Avg | Lg | TD: | No | <u>Yds</u> | Avg | Lg | TD: | No | <u>Yds</u> | Avg | Lg | TD: | No | Yds | Avg | Lg | TD: | No | Yds | Avg | Lg | <u>TD</u> : | No | Yds . | Avg | Lg 1 | D |
| 9/8 a | ıt | SF | 14 | 41 | 2.9 | 7 | 1 : | 0 | 0 | 0.0 | Ō | 0 : | 0 | 0 | 0.0 | Ō | 0 : | 2 | 13 | 6.5 | 7 | 0 | 1 | 3 | 3.0 | 3 | 0 : | 2 | 6 | 3.0 | 3 | 0 |
| 9/15 | | Was | 1 | 10 | 10.0 | 10 | 0 : | 0 | 0 | 0.0 | 0 | 0: | 20 | 132 | 6.6 | 32t | 1 | 3 | -3 | -1.0 | -1 | 0 | 0 | 0 | 0.0 | 0 | 0: | 0 | 0 | 0.0 | 0 | 0 |
| 9/22 a | ıt | Cin | | (Ir | nactive |) | : | 13 | 103 | 7.9 | 51 | 1 : | 14 | 55 | 3.9 | 13 | 0 | 3 | 24 | 8.0 | 18 | 0 | | (1 | nactive) | | : | 0 | 0 | 0.0 | 0 | 0 |
| 10/6 | | Det | 23 | 99 | 4.3 | 13 | 0: | 3 | 1 | 0.3 | 3 | 0: | | (| Inactiv | e) | : | 5 | 8 | 1.6 | 6 | 0 | 0 | Ò | 0.0 | 0 | 0: | 2 | 72 | 36.0 | 67 | 0 |
| 10/13 a | ıt | Bal | 23 | 120 | 5.2 | 37 | 0 : | - 1 | -3 | -3.0 | -3 | 0: | | ì | Inactiv | e) | : | 5 | 21 | 4.2 | 12 | 0 | 1 | 2 | 2.0 | 2 | 0 : | 0 | 0 | 0.0 | 0 | 0 |
| 10/20 | | Cle | 22 | 82 | 3.7 | 13 | 1: | 2 | 6 | 3.0 | 4 | 0: | | ì | Inactiv | e) | : | 4 | 12 | 3.0 | 5 | 0 | 1 | 4 | 4.0 | 4 | 0: | (Inju | ired Re | serve | - DFF | ₹) |
| 10/27 a | ıt | Min | 29 | 94 | 3.2 | 17 | 1 : | 0 | 0 | 0.0 | 0 | 0: | 7 | 57` | 8.1 | 25t | 1 | 6 | 31 | 5.2 | 14 | 0 | 0 | 0 | 0.0 | 0 | 0: | | ired Re | | | |
| 11/4 | | Chi | | | | | : | | | | | : | | | | | : | | | | | | | | | | : | () | | | | ′ |
| 11/10 | | Phi | | | | | : | | | | | : | | | | | | | | | | | | | | | : | | | | | |
| 11/17 a | ıt. | NYG | | | | | : | | | | | : | | | | | ; | | | | | | | | | | : | | | | | |
| 11/24 | | Min | | | | | : | | | | | : | | | | | : | | | | | | | | | | : | | | | | |
| 11/28 a | ıt | Det | | | | | : | | | | | : | | | | | : | | | | | | | | | | : | | | | | |
| 12/8 | | Atl | | | | | : | | | | | : | | | | | | | | | | : | | | | | : | | | | | |
| 12/15 a | ıt | Dal | | | | | : | | | | | : | | | | | : | | | | | | | | | | : | | | | | |
| 12/22 | | Pit | | | | | : | | | | | : | | | | | : | | | | | | | | | | : | | | | | |
| 12/29 a | ıt | Chi | | | | | : | | | | | : | | | | | : | | | | | | | | | | : | | | | | |
| SEASOI | | | 112 | 446 | 4.0 | 37 | 3 : | 19 | 107 | 5.6 | 51 | 1: | 41 | 244 | 6.0 | 32t | 2 | 28 | 106 | 3.8 | 18 | 0 | 3 | 9 | 3.0 | 4 | 0 : | 4 | 78 | 19.5 | 67 | 0 |
| CAREEI | R | | 112 | 446 | 4.0 | 37 | 3 : | 19 | 107 | 5.6 | 51 | 1 : | 274 | 1178 | 4.3 | 40 | 4 | 331 | 1548 | 4.7 | 35 | 18 | 158 | 477 | 3.0 | 18 | 11 | 16 | 215 | 13.4 | 67 | 0 |

| PASSII | NG | A.R | odgers | | | | | | | | ī | S.Wa | allace | | | | | | | |
|---------------|-----|------------|--------|------|---------|----------|-----|-----|------------|-------|---|------|--------|------|------|---------------|----|-----|-----|------|
| | | <u>Att</u> | Com | Pct | Yds | Sk/Yd | TD | Lg | <u>Int</u> | Rtng | Т | Att | Com | Pct | Yds | Sk/Yd | TD | Lg | Int | Rtng |
| 9/8 at | SF | 37 | 21 | 56.8 | 333 | 2/11 | 3 | 38 | 1 | 102.6 | Т | | | | | (Did Not Play |) | _ | | _ |
| 9/15 | Was | 42 | 34 | 81.0 | 480 | 4/39 | 4 | 57 | 0 | 146.0 | Т | | | | | (Did Not Play |) | | | |
| 9/22 at | Cin | 43 | 26 | 60.5 | 244 | 4/27 | 1 | 30 | 2 | 64.5 | Т | | | | | (Did Not Play |) | | | |
|)10/6 | Det | 30 | 20 | 66.7 | 274 | 1/5 | 1 | 83t | 0 | 106.8 | Т | | | | | (Did Not Play |) | | | |
| 10/13 at | Bal | 32 | 17 | 53.1 | 315 | 3/17 | 1 | 64t | 1 | 84.8 | Т | | | | | (Did Not Play |) | | | |
| 10/20 | Cle | 36 | 25 | 69.4 | 260 | 1/7 | 3 | 39 | 0 | 117.8 | Т | | | | | (Did Not Play |) | | | |
| 10/27 at | Min | 29 | 24 | 82.8 | 285 | 2/3 | 2 | 76t | 0 | 130.6 | Т | | | | | (Did Not Play |) | | | |
| 11/4 | Chi | | | | | | | | | | Т | | | | | | | | | |
| 11/10 | Phi | | | | | | | | | | Т | | | | | | | | | |
| 11/17 at | NYG | | | | | | | | | | Т | | | | | | | | | |
| 11/24 | Min | | | | | | | | | | Т | | | | | | | | | |
| 11/28 at | Det | | | | | | | | | | Т | | | | | | | | | |
| 12/8 | Atl | | | | | | | | | | Т | | | | | | | | | |
| 12/15 at | Dal | | | | | | | | | | Т | | | | | | | | | |
| 12/22 | Pit | | | | | | | | | | Т | | | | | | | | | |
| 12/29 at | Chi | | | | | | | | | | Т | | | | | | | | | |
| SEASON | | 249 | 167 | 67.1 | 2191 | 17/109 | 15 | 83t | 4 | 108.0 | Т | 0 | 0 | 0.0 | 0 | 0/0 | 0 | 0 | 0 | 0.0 |
| CAREER | | 2914 | 1919 | 65.9 | 23852 2 | 228/1421 | 186 | 93t | 50 | 105.2 | | 764 | 452 | 59.2 | 4808 | 55/314 | 31 | 90t | 18 | 81.3 |

| RECEI | <u>VINC</u> | <u>ì</u> R. | Cobb |) | | | J.F | inley | | | | J.J | ones | | | | J.N | lelso | n | | | J.B | oykir | 1 | | | A.G | uarl | ess | | |
|----------|-------------|-------------|----------|--------|-------|-------|-----|-------|---------|-----|-------|-----|------------|---------|-----|-----------|-----|------------|------|-----|------|-----|-------|------|----|-----|-----|------------|------|------|---|
| | | No | Yds | Avg | Lg | TD . | No | Yds | Avg | Lg | TD . | No | <u>Yds</u> | Avg | Lg | <u>TD</u> | No | <u>Yds</u> | Avg | Lg | TD. | No | Yds | Avg | Lg | TD. | No | <u>Yds</u> | Avg | Lg T | D |
| 9/8 at | SF | 7 | 108 | 15.4 | 38 | 1: | 5 | 56 | 11.2 | 13 | 1: | 0 | 0 | 0.0 | 0 | 0 | : 7 | 130 | 18.6 | 37 | 1: | 0 | 0 | 0.0 | 0 | 0: | 0 | 0 | 0.0 | 0 | 0 |
| 9/15 | Was | 9 | 128 | 14.2 | 35t | 1 : | 6 | 65 | 10.8 | 27 | 1 : | 11 | 178 | 16.2 | 57 | 0 | 3 | 66 | 22.0 | 37 | 2 : | 0 | 0 | 0.0 | 0 | 0 : | 1 | 7 | 7.0 | 7 | 0 |
| 9/22 at | Cin | 5 | 54 | 10.8 | 26 | 0: | 0 | 0 | 0.0 | 0 | 0: | 4 | 34 | 8.5 | 13 | 1 : | : 8 | 93 | 11.6 | 30 | 0: | 0 | 0 | 0.0 | 0 | 0: | 3 | 21 | 7.0 | 10 | 0 |
| 10/6 | Det | 4 | 35 | 8.8 | 22 | 0 : | 6 | 32 | 5.3 | 10 | 0 : | 4 | 127 | 31.8 | 83t | 1 | 5 | 82 | 16.4 | 31 | 0 : | 0 | 0 | 0.0 | 0 | 0 : | 0 | 0 | 0.0 | 0 | 0 |
| 10/13 at | Bal | 4 | 53 | 13.3 | 18 | 0 : | 3 | 75 | 25.0 | 52 | 0 : | 1 | 10 | 10.0 | 10 | 0 | 4 | 113 | 28.3 | 64t | 1 : | 1 | 43 | 43.0 | 43 | 0 : | 0 | 0 | 0.0 | 0 | 0 |
| 10/20 | Cle | (lı | njured I | Reserv | e - D | FR) : | 5 | 72 | 14.4 | 26 | 1: | | (| Inactiv | e) | | 5 | 42 | 8.4 | 17 | 1: | 8 | 103 | 12.9 | 39 | 1: | 0 | 0 | 0.0 | 0 | 0 |
| 10/27 at | Min | (lı | njured I | Reserv | e - D | FR) | | (| Inactiv | e) | : | | (| Inactiv | e) | | 7 | 123 | 17.6 | 76t | 2 : | 5 | 89 | 17.8 | 27 | 0 : | 2 | 13 | 6.5 | 8 | 0 |
| 11/4 | Chi | | | | | : | | | | | : | | | | | | : | | | | : | | | | | : | | | | | |
| 11/10 | Phi | | | | | : | | | | | : | | | | | | : | | | | : | | | | | : | | | | | |
| 11/17 at | NYG | i | | | | : | | | | | : | | | | | | : | | | | : | | | | | : | | | | | |
| 11/24 | Min | | | | | : | | | | | : | | | | | | : | | | | : | | | | | : | | | | | |
| 11/28 at | Det | | | | | : | | | | | : | | | | | | : | | | | : | | | | | : | | | | | |
| 12/8 | Atl | | | | | : | | | | | : | | | | | | : | | | | : | | | | | : | | | | | |
| 12/15 at | Dal | | | | | : | | | | | : | | | | | | : | | | | : | | | | | : | | | | | |
| 12/22 | Pit | | | | | : | | | | | : | | | | | | : | | | | : | | | | | : | | | | | |
| 12/29 at | Chi | | | | | : | | | | | : | | | | | | : | | | | : | | | | | : | | | | | |
| SEASON | | 29 | 378 | 13.0 | 38 | 2 | 25 | 300 | 12.0 | 52 | 3 : | 20 | 349 | 17.5 | 83t | 2 | 39 | 649 | 16.6 | 76t | 7 : | 14 | 235 | 16.8 | 43 | 1 | 6 | 41 | 6.8 | 10 | 0 |
| CAREER | | 134 | 1707 | 12.7 | 61 | 11 : | 223 | 2785 | 12.5 | 62t | 20 :2 | 271 | 3837 | 14.2 | 83t | 36 | 256 | 3925 | 15.3 | 93t | 35 ; | 19 | 262 | 13.8 | 43 | 1: | 30 | 315 | 10.5 | 23 | 1 |

| RECEIVING | J.R | loss | | | : | R.Ta | aylor | | | | В.В | ostic | ck | | | E.La | асу | | | : | J.Fr | ankl | in | | : | J.S | tark | s | | |
|--|-----------------------------|------------------------------------|---|-----------------------------|--|---|---|---|--|-----------|--------------------------------------|---|---|--|-----------|------|------------|---------|----|-----|------|------------|-----|----|-----|-----|------------|--------|------|-----------|
| | No | | Avg | Lg | TD: | No | <u>Ýds</u> | Avg | Lg : | TD : | No | <u>Yds</u> | Avg | Lg | <u>TD</u> | No | <u>Yds</u> | Avg | Lg | TD: | No | <u>Yds</u> | Avg | Lg | TD: | No | <u>Yds</u> | Avg | Lg : | <u>TD</u> |
| 9/8 at SF | 0 | 0 | 0.0 | | 0: | 0 | 0 | 0.0 | 0 | 0 | | (Ir | nactive |) | | 1 | 31 | 31.0 | 31 | 0: | 0 | 0 | 0.0 | 0 | 0: | 1 | 8 | 8.0 | 8 | 0 |
| 9/15 Was | 0 | 0 | | | 0 : | 0 | 0 | 0.0 | 0 | 0 | 0 | 0 | 0.0 | 0 | 0 | 0 | 0 | 0.0 | 0 | 0 : | 0 | 0 | 0.0 | 0 | 0 : | 4 | | | 15 | 0 |
| 9/22 at Cin | 1 | 8 | 8.0 | 8 | 0: | 2 | 11 | 5.5 | 8 | 0 | 0 | 0 | 0.0 | 0 | 0 | | (In | active) |) | : | 3 | 23 | 7.7 | 10 | 0: | 0 | 0 | 0.0 | 0 | 0 |
| 10/6 Det | (| Not W | ith Tea | m) | : | 0 | 0 | 0.0 | 0 | 0 | | (Ir | nactive |) | | 1 | -2 | -2.0 | -2 | 0 : | 0 | 0 | 0.0 | 0 | 0: | | (Ir | active |) | |
| 10/13 at Bal | | | ith Tea | | : | 0 | 0 | 0.0 | 0 | 0 | 0 | Ò | 0.0 | 0 | 0 | 1 | 5 | 5.0 | 5 | 0 : | 1 | 7 | 7.0 | 7 | 0: | | | active | | |
| 10/20 Cle | | | ith Tea | | : | | (lı | nactive | 9) | | 0 | 0 | 0.0 | 0 | 0 | 5 | 26 | 5.2 | 7 | 0: | 0 | 0 | 0.0 | 0 | 0: | | | active | | |
| 10/27 at Min | | | ith Tea | | : | | | nactive | | | 0 | 0 | 0.0 | 0 | 0 | 4 | 18 | 4.5 | 9 | 0 : | 0 | 0 | 0.0 | 0 | 0: | 0 | | 0.0 | 0 | 0 |
| 11/4 Chi | , | | | , | : | | (| | , | | | - | | - | - | | | | - | - ; | - | - | | - | - ; | - | - | | - | • |
| 11/10 Phi | | | | | : | | | | | | | | | | | | | | | : | | | | | | | | | | |
| 11/17 at NYG | | | | | : | | | | | | | | | | | | | | | : | | | | | : | | | | | |
| 11/24 Min | | | | | : | | | | | | | | | | | | | | | : | | | | | : | | | | | |
| 11/28 at Det | | | | | : | | | | | | : | | | | | | | | | : | | | | | : | | | | | |
| 12/8 Atl | | | | | : | | | | | | | | | | | | | | | : | | | | | : | | | | | |
| 12/15 at Dal | | | | | : | | | | | | | | | | | | | | | : | | | | | : | | | | | |
| 12/13 at Dai | | | | | : | | | | | | | | | | | | | | | : | | | | | : | | | | | |
| 12/29 at Chi | | | | | : | | | | | | | | | | | | | | | : | | | | | : | | | | | |
| SEASON | 1 | 0 | 8.0 | 8 | 0: | 2 | 11 | 5.5 | 8 | 0 | 0 | 0 | 0.0 | 0 | _ | 12 | 78 | 6.5 | 31 | 0 | 4 | 30 | 7.5 | 10 | 0 : | 5 | 44 | 8.8 | 15 | _ |
| | | 8 8 | | | | | 26 | 6.5 | | 1 | _ | 0 | | | | | 78 | 6.5 | 31 | 0: | | 30 | | | 0: | | | | | 0 |
| CAREER | 1 | 8 | 8.0 | 8 | 0 : | 4 | 26 | 6.5 | 11 | 1 | 0 | U | 0.0 | 0 | U | 12 | 78 | 6.5 | 31 | 0 : | 4 | 30 | 7.5 | 10 | 0 . | 40 | 306 | 7.7 | 17 | U |
| | | | | | | | | | | | | | | | | | | | | | | | | | | | | | | |
| DE051/41/6 | | | | | : | | | | | | | | | | | : | | | | : | | | | | : | | | | | |
| RECEIVING | | | | | : | | /hite | | | : | | arpe | | | | | | | | : | | | | | : | | | | | |
| | No | <u>Yds</u> | Avg | | | No | Yds . | | | TD | No | Yds | Avg | | <u>TD</u> | | | | | : | | | | | : | | | | | |
| 9/8 at SF | No 0 | <u>Yds</u> 0 | 0.0 | 0 | 0: | <u>No</u> (| <u>Yds</u> Practio | ce Squ | ad) | <u>TD</u> | <u>No</u> (| <u>Yds</u> Not W | Avg /ith Tea | am) | <u>TD</u> | | | | | | | | | | | | | | | |
| 9/8 at SF 9/15 Was | No | <u>Yds</u> 0 0 | 0.0 | 0 | | <u>No</u> (| Yds Praction Praction | ce Squ ce Squ | ad) ad) | <u>TD</u> | <u>No</u> (| <u>Yds</u> Not W Not W | Avg /ith Tea /ith Tea | am) am) | <u>TD</u> | | | | | | | | | | | | | | | |
| 9/8 at SF 9/15 Was 9/22 at Cin | No 0 0 | Yds 0 0 (I | 0.0 0.0 nactive | 0 0 | 0: | <u>No</u> ((| Yds Practic Practic Practic | ce Squ ce Squ ce Squ | ad) ad) ad) | <u>TD</u> | <u>No</u> (| Yds Not W Not W Not W | Avg /ith Tea /ith Tea /ith Tea | am) am) am) | <u>TD</u> | | | | | | | | | | | | | | | |
| 9/8 at SF 9/15 Was 9/22 at Cin 10/6 Det | No 0 0 | 9 | 0.0 0.0 nactive 0.0 | 0 0 | 0: | <u>No</u> (| Yds practic Practic Practic Practic | ce Squ ce Squ ce Squ ce Squ | ad) ad) ad) ad) | <u>TD</u> | <u>No</u> (| Yds Not W Not W Not W Not W | Avg /ith Tea /ith Tea /ith Tea /ith Tea | am) am) am) am) | <u>TD</u> | | | | | | | | | | | | | | | |
| 9/8 at SF 9/15 Was 9/22 at Cin 10/6 Det 10/13 at Bal | No 0 0 | Yds 0 0 (I 0 9 | 0.0 0.0 nactive 0.0 4.5 | 0 0 0 0 0 8 | 0: | <u>No</u> (((((((((((((((((((| Yds Practic Practic Practic Practic Practic | ce Squ ce Squ ce Squ ce Squ ce Squ | ad) ad) ad) ad) ad) | | <u>No</u> (| Yds Not W Not W Not W Not W Not W | Avg /ith Tea /ith Tea /ith Tea /ith Tea /ith Tea | am) am) am) am) am) | | | | | | | | | | | | | | | | |
| 9/8 at SF 9/15 Was 9/22 at Cin 10/6 Det 10/13 at Bal 10/20 Cle | No 0 0 0 2 1 | Yds 0 0 (I 0 9 | 0.0 0.0 nactive 0.0 4.5 8.0 | 0 0 e) 0 8 8 | 0 0 0 0 | No (| Yds A Practic Practic Practic Practic Practic | ce Squ ce Squ ce Squ ce Squ ce Squ 9.0 | ad) ad) ad) ad) ad) | 0 | No (| Yds Not W Not W Not W Not W Not W O | Avg /ith Tea /ith Tea /ith Tea /ith Tea /ith Tea | am) am) am) am) am) am) | 0 | | | | | | | | | | | | | | | |
| 9/8 at SF 9/15 Was 9/22 at Cin 10/6 Det 10/13 at Bal 10/20 Cle 10/27 at Min | No 0 0 | Yds 0 0 (I 0 9 | 0.0 0.0 nactive 0.0 4.5 8.0 | 0 0 0 0 0 8 | 0: | <u>No</u> (((((((((((((((((((| Yds A Practic Practic Practic Practic Practic | ce Squ ce Squ ce Squ ce Squ ce Squ | ad) ad) ad) ad) ad) | | <u>No</u> (| Yds Not W Not W Not W Not W Not W | Avg /ith Tea /ith Tea /ith Tea /ith Tea /ith Tea | am) am) am) am) am) | | | | | | | | | | | | | | | | |
| 9/8 at SF 9/15 Was 9/22 at Cin 10/6 Det 10/13 at Bal 10/20 Cle 10/27 at Min 11/4 Chi | No 0 0 0 2 1 | Yds 0 0 (I 0 9 | 0.0 0.0 nactive 0.0 4.5 8.0 | 0 0 e) 0 8 8 | 0 0 0 0 | No (| Yds A Practic Practic Practic Practic Practic | ce Squ ce Squ ce Squ ce Squ ce Squ 9.0 | ad) ad) ad) ad) ad) | 0 | No (| Yds Not W Not W Not W Not W Not W O | Avg /ith Tea /ith Tea /ith Tea /ith Tea /ith Tea | am) am) am) am) am) am) | 0 | | | | | | | | | | | | | | | |
| 9/8 at SF 9/15 Was 9/22 at Cin 10/6 Det 10/13 at Bal 10/20 Cle 10/27 at Min 11/4 Chi 11/10 Phi | No 0 0 0 2 1 | Yds 0 0 (I 0 9 8 | 0.0 0.0 nactive 0.0 4.5 8.0 | 0 0 e) 0 8 8 | 0 0 0 0 | No (| Yds A Practic Practic Practic Practic Practic | ce Squ ce Squ ce Squ ce Squ ce Squ 9.0 | ad) ad) ad) ad) ad) | 0 | No (| Yds Not W Not W Not W Not W Not W O | Avg /ith Tea /ith Tea /ith Tea /ith Tea /ith Tea | am) am) am) am) am) am) | 0 | | | | | | | | | | | | | | | |
| 9/8 at SF 9/15 Was 9/22 at Det 10/6 Det 10/13 at Bal 10/20 Cle 10/27 at Min 11/4 Chilling | No 0 0 0 2 1 | Yds 0 0 (I 0 9 8 | 0.0 0.0 nactive 0.0 4.5 8.0 | 0 0 e) 0 8 8 | 0 0 0 0 | No (| Yds A Practic Practic Practic Practic Practic | ce Squ ce Squ ce Squ ce Squ ce Squ 9.0 | ad) ad) ad) ad) ad) | 0 | No (| Yds Not W Not W Not W Not W Not W O | Avg /ith Tea /ith Tea /ith Tea /ith Tea /ith Tea | am) am) am) am) am) am) | 0 | | | | | | | | | | | | | | | |
| 9/8 at SF 9/15 Was 9/22 at Cin 10/6 Det 10/13 at Bal 10/20 Cle 10/27 at Min 11/14 Phi 11/17 at NYG 11/24 Min | No 0 0 0 2 1 | Yds 0 0 (I 0 9 8 | 0.0 0.0 nactive 0.0 4.5 8.0 | 0 0 e) 0 8 8 | 0 0 0 0 | No (| Yds A Practic Practic Practic Practic Practic | ce Squ ce Squ ce Squ ce Squ ce Squ 9.0 | ad) ad) ad) ad) ad) | 0 | No (| Yds Not W Not W Not W Not W Not W O | Avg /ith Tea /ith Tea /ith Tea /ith Tea /ith Tea | am) am) am) am) am) am) | 0 | | | | | | | | | | | | | | | |
| 9/8 at SF 9/15 Was 9/22 at Cin 10/6 Det 10/13 at Bal 10/20 Cle 10/27 at Min 11/4 Chi 11/10 Phi 11/17 at NYG 11/24 Min 11/28 at Det | No 0 0 0 2 1 | Yds 0 0 (I 0 9 8 | 0.0 0.0 nactive 0.0 4.5 8.0 | 0 0 e) 0 8 8 | 0 0 0 0 | No (| Yds A Practic Practic Practic Practic Practic | ce Squ ce Squ ce Squ ce Squ ce Squ 9.0 | ad) ad) ad) ad) ad) | 0 | No (| Yds Not W Not W Not W Not W Not W O | Avg /ith Tea /ith Tea /ith Tea /ith Tea /ith Tea | am) am) am) am) am) am) | 0 | | | | | | | | | | | | | | | |
| 9/8 at SF 9/15 Was 9/22 at Cin 10/6 Det 10/13 at Bal 10/20 Cle 10/27 at Min 11/14 Phi 11/17 at NYG 11/24 Min | No 0 0 0 2 1 | Yds 0 0 (I 0 9 8 | 0.0 0.0 nactive 0.0 4.5 8.0 | 0 0 e) 0 8 8 | 0 0 0 0 | No (| Yds A Practic Practic Practic Practic Practic | ce Squ ce Squ ce Squ ce Squ ce Squ 9.0 | ad) ad) ad) ad) ad) | 0 | No (| Yds Not W Not W Not W Not W Not W O | Avg /ith Tea /ith Tea /ith Tea /ith Tea /ith Tea | am) am) am) am) am) am) | 0 | | | | | | | | | | | | | | | |
| 9/8 at SF 9/15 Was 9/22 at Cin 10/6 Det 10/13 at Bal 10/20 Clen 10/27 at Min 11/4 Chi 11/10 Phi 11/17 at NYG 11/24 Min 11/28 at Det | No 0 0 0 2 1 | Yds 0 0 (I 0 9 8 | 0.0 0.0 nactive 0.0 4.5 8.0 | 0 0 e) 0 8 8 | 0 0 0 0 | No (| Yds A Practic Practic Practic Practic Practic | ce Squ ce Squ ce Squ ce Squ ce Squ 9.0 | ad) ad) ad) ad) ad) | 0 | No (| Yds Not W Not W Not W Not W Not W O | Avg /ith Tea /ith Tea /ith Tea /ith Tea /ith Tea | am) am) am) am) am) am) | 0 | | | | | | | | | | | | | | | |
| 9/8 at SF 9/15 Was 9/22 at Cin 10/6 Det 10/13 at Bal 10/20 Cle 10/27 at Min 11/10 Phi 11/17 at NYG 11/24 Min 11/28 at Det 12/8 Atl | No 0 0 0 2 1 | Yds 0 0 (I 0 9 8 | 0.0 0.0 nactive 0.0 4.5 8.0 | 0 0 e) 0 8 8 | 0 0 0 0 | No (| Yds A Practic Practic Practic Practic Practic | ce Squ ce Squ ce Squ ce Squ ce Squ 9.0 | ad) ad) ad) ad) ad) | 0 | No (| Yds Not W Not W Not W Not W Not W O | Avg /ith Tea /ith Tea /ith Tea /ith Tea /ith Tea | am) am) am) am) am) am) | 0 | | | | | | | | | | | | | | | |
| 9/8 at SF 9/15 Was 9/22 at Cin 10/6 Det 10/13 at Bal 10/20 Cle 10/27 at Min 11/4 Chi 11/10 Phi 11/17 at NYG 11/24 Min 11/28 at Det 12/8 Atl 12/15 at Dal | No 0 0 0 2 1 | Yds 0 0 (I 0 9 8 | 0.0 0.0 nactive 0.0 4.5 8.0 | 0 0 e) 0 8 8 | 0 0 0 0 | No (| Yds A Practic Practic Practic Practic Practic | ce Squ ce Squ ce Squ ce Squ ce Squ 9.0 | ad) ad) ad) ad) ad) | 0 | No (| Yds Not W Not W Not W Not W Not W O | Avg /ith Tea /ith Tea /ith Tea /ith Tea /ith Tea | am) am) am) am) am) am) | 0 | | | | | | | | | | | | | | | |
| 9/8 at SF 9/15 Was 9/22 at Cin 10/6 Det 10/13 at Bal 10/20 Cle 10/27 at Min 11/10 Phi 11/17 at NYG 11/24 Min 11/28 at Det 12/15 at Dal 12/22 Pit | No 0 0 0 2 1 | Yds 0 0 (I 0 9 8 | 0.0 0.0 nactive 0.0 4.5 8.0 7.0 | 0 0 e) 0 8 8 | 0 0 0 0 | No (| Yds A Practic Practic Practic Practic Practic 9 35 | ce Squ ce Squ ce Squ ce Squ ce Squ 9.0 | ad) ad) ad) ad) ad) 9 15 | 0 | No ((() () () 0 0 | Yds Not W Not W Not W Not W Not W O | Avg /ith Tea /ith Tea /ith Tea /ith Tea /ith Tea | am) am) am) am) am) am) | 0 | | | | | | | | | | | | | | | _ |

| RUSHI | <u>ING</u> | | E.L | асу | | | | | | | | : | J.S | tark | S | | | | | | : | | A.F | Rodg | ers | | | | | | |
|----------|------------|----|------------|-------|----|-----------|-----------|------------|------|------|----|----|------------|-------|-----|---------|-----------|------------|-------|-----------|-----|-----------|------------|-------|-----------|-----------|----|------------|-------|------|-----------|
| | | | Firs | st Ha | lf | | , | Seco | nd F | lalf | | : | Fire | st Ha | ılf | | | Sec | ond I | Half | : | | Firs | st Ha | alf | | ; | Sec | ond H | Half | |
| | | No | <u>Yds</u> | Avg | Lg | <u>TD</u> | <u>No</u> | <u>Yds</u> | Avg | Lg | TD | No | <u>Yds</u> | Avg | Lg | TD | <u>No</u> | <u>Yds</u> | Avg | <u>Lg</u> | TD: | <u>No</u> | <u>Yds</u> | Avg | <u>Lg</u> | <u>TD</u> | No | <u>Yds</u> | Avg | Lg | <u>TD</u> |
| 9/8 at | SF | 5 | 4 | 8.0 | 3 | 0 | 9 | 37 | 4.1 | 7 | 1 | 0 | 0 | | 0 | 0 | 0 | 0 | 0.0 | 0 | 0: | 0 | 0 | 0.0 | 0 | 0 | 2 | 13 | 6.5 | 7 | 0 |
| 9/15 | Was | 1 | 10 | 10.0 | 10 | 0 | 0 | 0 | 0.0 | 0 | 0 | 8 | 55 | 6.9 | 20 | 0 | 12 | 77 | 6.4 | 32t | 1 : | 0 | 0 | 0.0 | 0 | 0 | 3 | -3 | -1.0 | -1 | 0 |
| 9/22 at | Cin | | | | (1 | nactiv | e) | | | | | 14 | 55 | 3.9 | 13 | 0 | 0 | 0 | 0.0 | 0 | 0: | 1 | 2 | 2.0 | 2 | 0 | 2 | 22 | 11.0 | 18 | 0 |
| 10/6 | Det | 13 | 53 | 4.1 | 8 | 0 | 10 | 46 | 4.6 | 13 | 0 | : | | | (| Inactiv | e) | | | | : | 1 | 1 | 1.0 | 1 | 0 | 4 | 7 | 1.8 | 6 | 0 |
| 10/13 at | Bal | 8 | 65 | 8.1 | 37 | 0 | 15 | 55 | 3.7 | 17 | 0 | : | | | (| Inactiv | e) | | | | : | 0 | 0 | 0.0 | 0 | 0 | 5 | 21 | 4.2 | 12 | 0 |
| 10/20 | Cle | 11 | 50 | 4.5 | 13 | 1 | 11 | 32 | 2.9 | 11 | 0 | : | | | (| Inactiv | e) | | | | : | 3 | 13 | 4.3 | 5 | 0 | 1 | -1 | -1.0 | -1 | 0 |
| 10/27 at | Min | 13 | 31 | 2.4 | 17 | 0 | 16 | 63 | 3.9 | 11 | 1 | 2 | 9 | 4.5 | 7 | 0 | 5 | 48 | 9.6 | 25t | 1: | 1 | 12 | 12.0 | 12 | 0 | 5 | 19 | 3.8 | 14 | 0 |
| 11/4 | Chi | | | | | | | | | | | : | | | | | | | | | : | | | | | | | | | | |
| 11/10 | Phi | | | | | | | | | | | : | | | | | | | | | : | | | | | | | | | | |
| 11/17 at | NYG | | | | | | | | | | | : | | | | | | | | | : | | | | | | | | | | |
| 11/24 | Min | | | | | | | | | | | : | | | | | | | | | : | | | | | | | | | | |
| 11/28 at | Det | | | | | | | | | | | : | | | | | | | | | : | | | | | | | | | | |
| 12/8 | Atl | | | | | | | | | | | : | | | | | | | | | : | | | | | | | | | | |
| 12/15 at | Dal | | | | | | | | | | | : | | | | | | | | | : | | | | | | | | | | |
| 12/22 | Pit | | | | | | | | | | | : | | | | | | | | | : | | | | | | | | | | |
| 12/29 at | Chi | | | | | | | | | | | : | | | | | | | | | : | | | | | | | | | | |
| SEASON | | 51 | 213 | 4.2 | 37 | 1 | 61 | 233 | 3.8 | 17 | 2 | 24 | 119 | 5.0 | 20 | 0 | 17 | 125 | 7.4 | 32t | 2 | 6 | 28 | 4.7 | 12 | 0 | 22 | 78 | 3.5 | 18 | 0 |

| RUSH | <u> 111</u> | NG | | J.F | rankl | in | | | | | | |
|-------|-------------|-----|-----------|------------|-------|----|----|----|------------|------|------|----|
| | | | | Firs | t Ha | lf | | ; | Seco | nd H | lalf | |
| | | | <u>No</u> | <u>Yds</u> | Avg | Lg | TD | No | <u>Yds</u> | Avg | Lg | TD |
| | at | SF | 0 | 0 | 0.0 | 0 | 0 | 0 | 0 | 0.0 | 0 | 0 |
| 9/15 | | Was | 0 | 0 | 0.0 | 0 | 0 | 0 | 0 | 0.0 | 0 | 0 |
| | at | Cin | 0 | 0 | 0.0 | 0 | 0 | 13 | 103 | 7.9 | 51 | 1 |
| 10/6 | | Det | 3 | 1 | 0.3 | 3 | 0 | 0 | 0 | 0.0 | 0 | 0 |
| | at | Bal | 1 | -3 | -3.0 | -3 | 0 | 0 | 0 | 0.0 | 0 | 0 |
| 10/20 | | Cle | 2 | 6 | 3.0 | 4 | 0 | 0 | 0 | 0.0 | 0 | 0 |
| | at | Min | 0 | 0 | 0.0 | 0 | 0 | 0 | 0 | 0.0 | 0 | 0 |
| 11/4 | | Chi | | | | | | | | | | |
| 11/10 | | Phi | | | | | | | | | | |
| | at | NYG | | | | | | | | | | |
| 11/24 | | Min | | | | | | | | | | |
| 11/28 | at | Det | | | | | | | | | | |
| 12/8 | | Atl | | | | | | | | | | |
| 12/15 | at | Dal | | | | | | | | | | |
| 12/22 | | Pit | | | | | | | | | | |
| 12/29 | at | Chi | | | | | | | | | | |
| | N | | 6 | | 0.7 | | 0 | | | 7.9 | 51 | |

| PAS | SII | NG | A | .Rodg | jers | | | | | | | | | | | | | | | | | |
|-------|-----|-----|-----|---------|------|------------|-------|-----------|-----|------------|-------|----|-----|------|------|------|-------|----|-----|------------|-------|--|
| | | | F | irst Ha | alf | | | | | | | | Sec | cond | Half | | | | | | | |
| | | | Att | Com | Pct | <u>Yds</u> | Sk/Yd | <u>TD</u> | Lg | <u>Int</u> | Rtng | At | t (| Com | Pct | Yds | Sk/Yd | TD | Lg | <u>Int</u> | Rtng | |
| 9/8 | at | SF | 23 | 14 | 60.9 | 203 | 1/8 | 2 | 31 | 1 | 100.5 | 1 | 4 | 7 | 50.0 | 130 | 1/3 | 1 | 38 | 0 | 106.3 | |
| 9/15 | | Was | 31 | 26 | 83.9 | 335 | 3/27 | 3 | 57 | 0 | 144.0 | 1 | 1 | 8 | 72.7 | 145 | 1/12 | 1 | 37 | 0 | 145.1 | |
| 9/22 | at | Cin | 14 | 7 | 50.0 | 64 | 3/21 | 0 | 22 | 0 | 62.8 | 2 | 9 | 19 | 65.5 | 180 | 1/6 | 1 | 30 | 2 | 65.3 | |
| 10/6 | | Det | 17 | 11 | 64.7 | 88 | 1/5 | 0 | 25 | 0 | 77.6 | 1 | 3 | 9 | 69.2 | 186 | 0/0 | 1 | 83t | 0 | 137.5 | |
| 10/13 | at | Bal | 21 | 10 | 47.6 | 116 | 3/17 | 0 | 34 | 0 | 64.8 | 1 | | 7 | 63.6 | 199 | 0/0 | 1 | 64t | 1 | 99.6 | |
| 10/20 | | Cle | 18 | 12 | 66.7 | 111 | 0/0 | 1 | 26 | 0 | 101.9 | 1 | | 13 | 72.2 | 149 | 1/7 | 2 | 39 | 0 | 133.8 | |
| 10/27 | at | | 16 | 13 | 81.3 | 169 | 1/2 | 2 | 76t | 0 | 150.3 | 1 | 3 | 11 | 84.6 | 116 | 1/1 | 0 | 27 | 0 | 103.8 | |
| 11/4 | | Chi | | | | | | | | | | l | | | | | | | | | | |
| 11/10 | | Phi | | | | | | | | | | l | | | | | | | | | | |
| 11/17 | at | | | | | | | | | | | l | | | | | | | | | | |
| 11/24 | | Min | | | | | | | | | | l | | | | | | | | | | |
| 11/28 | at | | | | | | | | | | | | | | | | | | | | | |
| 12/8 | | Atl | | | | | | | | | | l | | | | | | | | | | |
| 12/15 | at | | | | | | | | | | | l | | | | | | | | | | |
| 12/22 | | Pit | | | | | | | | | | | | | | | | | | | | |
| 12/29 | at | Chi | | | | | | | | | | | | | | | | | | | | |
| SEAS | ON | | 140 | 93 | 66.4 | 1086 | 12/80 | 8 | 76t | 1 | 105.8 | 10 | 9 | 74 | 67.9 | 1105 | 5/29 | 7 | 83t | 3 | 110.8 | |

| RECEIVIN | | | | | | | | _ | | | ones | | | | | | | | | | Cobb | | | | _ | | | | |
|---|---|---|---|---|--|--|---|---|--|---------------------------------------|--|-----------------------------------|--|---|--|--|---|---------------------------------------|-----------------------------|---|---|---|-----------------------------------|----------------------------|------------------------|---|---|-----------------------------------|---------------------------------|
| 9/8 at SF 9/15 Was 9/22 at Cin 10/6 Det 10/13 at Bal 10/20 Cle 10/27 at Min 11/4 Chi 11/10 Phi 11/17 at NYG 11/24 Min 11/28 at Det 12/8 Atl 12/12 Tillow | No 5 1 2 3 2 3 3 3 | st Hal Yds A 85 1: 14 14 26 1: 44 14 40 2: 24 3: 94 3: | vg Lc 7.0 3 ² 4.0 1 ⁴ 3.0 22 4.7 25 0.0 3 ⁴ 8.0 13 | 0 1 1 2 0 6 0 4 0 8 0 | No 2 2 6 2 2 2 | <u>Yds</u> 45 52 | 22.5 26.0 11.2 19.0 36.5 9.0 | 37 37 37 30 31 64t 17 11 | TD 1 1 0 0 1 1 1 0 | No 1 | 152 1 22 1 | 0.0 16.9 11.0 2.5 | | TD 0 0 0 0 0 (Inact (Inact | No 2 2 2 0 ive) | Yds 0 26 12 | d Hai Avg 0.0 13.0 6.0 61.0 0.0 | 17 Lg 0 14 7t 83t 0 | TD 0 0 1 1 0 | | 96 1 | Avg 2.0 3.7 3.0 0.0 3.3 (| | | | 72 32 51 5 0 0FR) | d Ha l Avg 18.0 11.0 12.8 5.0 0.0 | | TD 0 0 0 0 0 |
| SEASON | | | 7.2 76 | 3 | 20 | 322 | 16.1 | 64t | 4 | | 189 1 | | 57 | 0 | 6 | 160 | 26.7 | 83t | 2 | | 218 1 | | 35t | 2 | 11 | 160 | 14.5 | 38 | 0 |
| 9/8 at SF 9/15 Was 9/22 at Cin 10/6 Det 10/13 at Bal 10/20 Clei 10/27 at Min 11/10 Phi 11/17 at NYG 11/28 at Det 12/8 Atl 12/15 at Dal 12/22 Pit 12/29 at Chi | Firs No. 4 4 0 2 0 3 | st Hal Yds A 43 10 30 1 0 0 | vg Lo 0.8 13 7.5 14 0.0 (5.5 10 0.0 (| 3 1 4 1 0 0 0 0 0 0 5 1 | No 1 2 0 4 3 | Yds 13 35 0 21 75 25 | 13.0 17.5 0.0 | f Lg 13 27 0 7 52 15 | TD 0 0 0 0 0 0 0 0 0 0 0 0 0 0 0 0 0 0 0 | Fire | 7 10 1 0 0 0 | lf | Lg 0 7 10 0 0 0 8 | TD 0 0 0 0 0 0 0 0 0 0 0 0 0 0 0 0 0 0 0 | | 74s 0 0 11 0 0 0 | d Hall Avg 0.0 0.0 5.5 0.0 0.0 0.0 | Lg 0 0 7 0 0 0 0 | TD 0 0 0 0 0 | Fire | 36 0 | alf | Lg 8 15 0 | (In | | 9 0 0 0 0 0 0 0 0 0 0 0 0 0 0 0 0 0 0 0 | d Ha l Avg 0.0 0.0 0.0 0.0 | | TD 0 0 0 0 0 |
| SEASON | 13 | 131 10 |).1 26 | 3 | 12 | 169 | 14.1 | 52 | 0 | 4 | 30 | 7.5 | 10 | 0 | 2 | 11 | 5.5 | 7 | 0 | 5 | 44 | 8.8 | 15 | 0 | 0 | 0 | 0.0 | 0 | 0 |
| | | | | | | | | | | | | | | | | | | | | | | | | | | | | | |
| RECEIVIN | Fir: | Frankl st Hal Yds A | in f vg <u>Lç</u> 0.0 (| 0 | No 0 | <u>Yds</u> 0 | 0.0 | Lg 0 | <u>TD</u> | First No | acy st Ha Yds A | ılf Avg 31.0 | 31 | <u>TD</u> | No 2 | Yds 0 | 0.0 | Lg 0 | <u>TD</u> | Fir s No 0 | Soyki st Ha | alf Avg 0.0 | Lg 0 | TD | No 2 | Yds 0 | 0.0 | Lg : | TD |
| 9/8 at SF 9/15 Was 9/22 at Cin 10/6 Det 10/13 at Bal 10/20 Cle 10/27 at Min 11/10 Phi 11/17 at NYG | First No. 0 0 0 0 0 1 0 0 0 0 0 0 0 0 0 0 0 0 0 | Frankl st Hal Yds A 0 (0 (0 (7 (0 (| in f vg <u>L</u> g | 0 0 0 0 0 0 0 0 0 0 0 0 0 0 0 | No | <u>Yds</u> | Avg 0.0 0.0 7.7 0.0 0.0 0.0 | Lg | | Fir No | acy st Ha Yds A 31 3 0 -2 -5 5 | ılf Avg | | 0 | No ? | Yds 0 0 | Avg | Lg | | Firs <u>No</u> | st Ha Yds | 0.0 0.0 0.0 0.0 0.0 0.0 0.0 6.5 | | | No Y | 9 0 0 0 0 43 77 | Avg | Lg : | |
| 9/8 at SF 9/15 Was 9/22 at Cin 10/6 Cle 10/13 at Bal 10/20 Cle 10/27 at Min 11/14 Chi 11/17 at NYG 11/24 Min 11/28 at Det 12/18 Atl 12/15 at Dal 12/22 Pit 12/29 at Chi | Fire No : 0 0 0 0 1 0 0 0 0 0 0 0 0 0 0 0 0 0 0 | Frankl st Hal Yds A 0 (0 (0 (7 (0 (0 (7 (0 (0 (0 (0 (0 (0 (0 (0 (0 (0 | in f 20.0 (0.0 0.0 (0.0 0.0 (0.0 7.0 7.0 0.0 (0.0 | 0 | No 0 0 3 0 0 0 | Yds 0 0 23 0 0 0 | Avg 0.0 0.0 7.7 0.0 0.0 0.0 | Lg 0 0 10 0 0 0 | 0 0 0 0 0 0 | First No. 1 | acy st Ha Yds 4 31 3 0 -2 -5 5 19 | 11.0 0.0 -2.0 5.0 6.3 | 31 0 -2 5 5 9 | 0 0 (In 0 0 0 | No 3 0 0 0 0 0 0 0 0 0 0 0 0 0 0 0 0 0 0 | Yds 0 0 0 0 0 0 0 21 -1 | 0.0 0.0 0.0 0.0 5.3 -1.0 | 0 0 0 0 7 -1 | 0 0 0 0 0 | Firs No 0 0 0 0 0 4 2 | st Ha Yds , 0 0 0 0 0 26 29 | hlf Avg 0.0 0.0 0.0 0.0 0.0 0.0 6.5 14.5 | 0 0 0 0 0 15 18 | 0 0 0 0 0 0 | No 3 0 0 0 0 0 1 4 3 3 | Yds 0 0 0 0 43 77 60 | Avg 0.0 0.0 0.0 0.0 43.0 19.3 20.0 | Lg 0 0 0 0 43 39 27 | 0 0 0 0 0 1 0 |
| 9/8 at SF 9/15 Was 9/22 at Cin 10/6 Det 10/13 at Bal 10/20 Cle 10/27 at Min 11/4 Chi 11/17 at NYG 11/24 Min 11/28 at Det 12/8 Atl 12/15 at Dal 12/22 Pit 12/29 at Chi SEASON | Fire No 0 0 0 0 1 0 0 0 0 0 0 0 0 0 0 0 0 0 0 | 7 7 7 | in f va Le 0.0 (0.0 (0.0 (0.0 (0.0 (0.0 (0.0 (0.0 | 0 | No 0 0 3 0 0 0 | Yds 0 0 23 0 0 0 | Avg 0.0 0.0 7.7 0.0 0.0 0.0 | 0 0 10 0 0 0 | 0 0 0 0 0 0 | Firs No 1 0 1 1 1 1 | acy st Ha Yds 4 31 3 0 -2 -5 5 19 | 11.0 0.0 -2.0 5.0 6.3 | 31 0 -2 5 | 0 0 (In: 0 0 | No 3 0 0 0 0 0 0 0 0 0 0 0 0 0 0 0 0 0 0 | 9 0 0 0 0 0 0 21 | 0.0 0.0 0.0 0.0 5.3 -1.0 | 0 0 0 0 7 | 0 0 0 0 | Firs No 0 0 0 0 0 4 2 | 9 | hlf Avg 0.0 0.0 0.0 0.0 0.0 0.0 6.5 14.5 | 0 0 0 0 0 15 | 0 0 0 0 0 | No 3 0 0 0 0 0 1 4 3 3 | Yds 0 0 0 0 43 77 60 | 0.0 0.0 0.0 0.0 0.0 43.0 19.3 | 0 0 0 0 0 43 39 | 0 0 0 0 0 |
| 9/8 at SF 9/15 Was 9/22 at Cin 10/6 Cle 10/13 at Bal 10/20 Cle 10/27 at Min 11/14 Chi 11/17 at NYG 11/24 Min 11/28 at Det 12/18 Atl 12/15 at Dal 12/22 Pit 12/29 at Chi | Fir. No 0 0 0 0 0 1 0 0 0 0 0 0 0 0 0 0 0 0 0 | 7 7 7 7 7 7 7 7 7 7 7 7 7 7 7 7 7 7 7 | in f yvg Le 0.0 (0.0 (0.0 (0.0 (0.0 (0.0 (0.0 (0.0 | 0 0 0 0 0 0 0 0 0 0 0 0 0 0 0 0 0 0 0 | No 0 0 0 0 0 0 0 0 0 0 0 0 0 0 0 0 0 0 0 | 23 econ Yds 9 Square 1 Square 1 Square 1 Square 1 Square 1 Square 2 Square 1 Square 2 Square 1 Square 2 Square 3 Square 2 Square 3 Square 4 Square 6 Square 6 Square 7 Square 8 Square 9 Square 9 Square 9 Square 9 Square 9 Square 9 Square | 7.7 d Hal Avg Avg Add add) | Lg 0 0 0 10 0 0 0 0 0 0 0 0 0 0 0 0 0 0 0 | 0 0 0 0 0 0 0 0 | Firs. No. 1 1 0 1 1 1 3 3 | acy st Ha Yds 4 31 3 0 -2 -5 5 19 | 11.0 0.0 -2.0 5.0 6.3 | 31 0 -2 5 5 9 | 0 0 (In 0 0 0 | No 3 0 0 0 0 0 0 0 0 0 0 0 0 0 0 0 0 0 0 | Yds 0 0 0 0 0 0 0 21 -1 | 0.0 0.0 0.0 0.0 5.3 -1.0 | 0 0 0 0 7 -1 | 0 0 0 0 0 | Firs No 0 0 0 0 0 4 2 | st Ha Yds , 0 0 0 0 0 26 29 | hlf Avg 0.0 0.0 0.0 0.0 0.0 0.0 6.5 14.5 | 0 0 0 0 0 15 18 | 0 0 0 0 0 0 | No 3 0 0 0 0 0 1 4 3 3 | Yds 0 0 0 0 43 77 60 | Avg 0.0 0.0 0.0 0.0 43.0 19.3 20.0 | Lg 0 0 0 0 43 39 27 | 0 0 0 0 0 1 0 |

| | | M. | Bu | rnet | tt | | : | J.E | Bush | 1 | | : | M.I | Dan | iels | | : | R.I | Fran | cois | | | A. H | awk | | | : | C.F | layv | vard | | |
|-------|----|-------------|----|---------------------|---------------|------------|------|----------------|-----------------|------------------|-------------------|-------------|----------------|----------|------------------|-------------------|-------------|-----------|-----------------|------------------|-------------------|----------------|-------------|-----------------|------------------|-------------------|-------------|-----------|------------|----------------------|------------------|-----------|
| 9/8 | at | SF <u>U</u> | Ι | <u>A</u> (lr | Sk nactive | <u>Int</u> | PD : | <u>UT</u> 1 | <u>A</u> | <u>Sk</u> 0-0 | <u>Int</u> 0-0 | PD 0 | UT 0 | <u>A</u> | <u>Sk</u> 0-0 | <u>Int</u> 0-0 | PD 0 | <u>UT</u> | <u>A</u> | Sk 0-0 | <u>Int</u> 0-0 | PD 0 | <u>UT</u> 5 | <u>A</u> | <u>Sk</u> 0-0 | <u>Int</u> 0-0 | PD : | <u>UT</u> | <u>A</u> (| <u>Sk</u> Inactiv | <u>Int</u> e) | <u>PD</u> |
| 9/15 | | Was | | | active | | : | | (| Inactive) | | : | 2 | 1 | 0-0 | 0-0 | 0 : | 0 | 0 | 0-0 | 0-0 | 0 | : 3 | 3 | 0-0 | 0-0 | 0: | | | Inactiv | | |
| 9/22 | at | Cin | | (Ìr | nactive |) | | | (| Inactive) | 1 | : | 2 | 0 | 1-3 | 0-0 | 0 : | 0 | 0 | 0-0 | 0-0 | 0 | : 10 | 3 | 0-0 | 0-0 | 0: | | Ì | Inactiv | e) | |
| 10/6 | | Det | 4 | 2 | 0-0 | 0-0 | 2 : | 0 | 0 | 0-0 | 0-0 | 0 : | 1 | 2 | 0-0 | 0-0 | 0 : | 0 | 2 | 0-0 | 0-0 | 0 | 9 | 3 | 0-0 | 0-0 | 0: | | Ì | Inactiv | e) | |
| 10/13 | at | Bal | 9 | 2 | 0-0 | 0-0 | 0 : | | (| Inactive) | 1 | : | 1 | 1 | 0-0 | 0-0 | 0 : | | (Inju | red Re | serve) | | 9 | 3 | 3-18 | 0-0 | 1 : | | Ì | Inactiv | e) | |
| 10/20 | | Cle | 4 | 0 | 0-0 | 0-0 | 1 | | (Dic | l Not Pla | ay) | : | 1 | 0 | 1-10 | 0-0 | 0 : | | (Inju | red Re | serve) | | 9 | 5 | 0-0 | 0-0 | 1: | | Ì | Inactiv | e) | |
| 10/27 | at | Min | 7 | 2 | 0-0 | 0-0 | 1 : | 0 | 0 | 0-0 | 0-0 | 0 : | 2 | 1 | 2-13 | 0-0 | 0 : | | (Inju | red Re | serve) | | 6 | 0 | 0-0 | 0-0 | 0 : | 0 | 1 | 0-0 | 0-0 | 0 |
| 11/4 | | Chi | | | | | : | | | | | : | | | | | : | | | | | | : | | | | : | | | | | |
| 11/10 | | Phi | | | | | : | | | | | : | | | | | : | | | | | | : | | | | : | | | | | |
| 11/17 | at | NYG | | | | | : | | | | | : | | | | | : | | | | | | : | | | | : | | | | | |
| 11/24 | | Min | | | | | : | | | | | : | | | | | : | | | | | | : | | | | : | | | | | |
| 11/28 | at | Det | | | | | | | | | | : | | | | | : | | | | | | : | | | | : | | | | | |
| 12/8 | | Atl | | | | | : | | | | | : | | | | | : | | | | | | : | | | | : | | | | | |
| 12/15 | at | Dal | | | | | : | | | | | : | | | | | : | | | | | | : | | | | : | | | | | |
| 12/22 | | Pit | | | | | : | | | | | : | | | | | : | | | | | | : | | | | ; | | | | | |
| 12/29 | at | Chi | | | | | : | | | | | : | | | | | : | | | | | | : | | | | : | | | | | |
| SEAS | NC | 2 | 4 | 6 | 0-0 | 0-0 | 4 : | 1 | 0 | 0-0 | 0-0 | 0 : | 9 | 6 | 4-26 | 0-0 | 0 | 0 | 2 | 0-0 | 0 | 0 | 51 | 21 | 3-18 | 0 | 2 : | 0 | 1 | 0-0 | 0-0 | 0 |
| CARE | ER | 21 | 6 | 73 | 3-28 | 6-1 | 32 | 70 | 22 | 1.5-13 | 3-42 | 26 | 20 | 14 | 6-37 | 0-0 | 1 : | 15 | 10 | 0-0 | 2-1 | 3 | 673 | 271 1 | 16.5-124.5 | 8-114 | 36 : | 43 | 13 | 0-0 | 6-81 | 25 |

| | | | D.Ho | use | | | : | М., | Jenn | ings | | : | B.J | one | es | | | J .I | Latt | tim | ore | | : | A.M | luluı | mba | | : | C.M | atth | news | | |
|-------|----|-----|-----------|-----------------|-----|------|------|-----|-----------------|------|-------|----------|-----|-----|---------|-----|----|-------------|------|-----|-----|-----|------------------|-----|-------|-----|------------|-----|-----|----------|---------|-------|----|
| | | | <u>UT</u> | Α | Sk | Int | PD : | UT | Α | Sk | Int I | PD: | UT | Α | Sk | Int | PD | UT | ΓΑ | ١. | Sk | Int | PD: | UT | Α | Sk | <u>Int</u> | PD: | UT | Α | Sk | Int | PD |
| 9/8 | at | SF | 0 | <u>A</u> | 0-0 | 0-0 | 0 | 8 | <u>A</u> | 0-0 | 0-0 | <u> </u> | 10 | 4 | 0-0 | | 0 | : 0 | | Ō | 0-0 | 0-0 | - 0 : | 0 | 0 | 0-0 | 0-0 | 0 : | 8 | <u>A</u> | 1-6 | 0-0 | 0 |
| 9/15 | | Was | 1 | 0 | 1-6 | 0-0 | 1 | 5 | 1 | 0-0 | 0-0 | 0 : | 5 | 1 | 0-0 | 0-0 | 0 | : 0 |) (|) | 0-0 | 0-0 | 0 : | 0 | 1 | 0-0 | 0-0 | 0 : | 1 | 3 | 0-0 | 0-0 | 0 |
| 9/22 | at | Cin | 2 | 0 | 0-0 | 0-0 | 0 | 4 | 1 | 1-4 | 0-0 | 0 : | 11 | 2 | 0-0 | 0-0 | 0 | : 0 |) (|) | 0-0 | 0-0 | 0 : | 0 | 1 | 0-0 | 0-0 | 0 : | 2 | 0 | 1-5 | 0-0 | 0 |
| 10/6 | | Det | 6 | 0 | 0-0 | 0-0 | 1 : | 3 | 0 | 0-0 | 0-0 | 2: | 2 | 3 | 1-6 | 0-0 | 1 | : 1 | 0 |) | 0-0 | 0-0 | 0 : | 2 | 1 | 0-0 | 0-0 | 0: | 3 | 3 | 1-12 | 0-0 | 1 |
| 10/13 | at | Bal | 1 | 0 | 0-0 | 0-0 | 3 : | 4 | 2 | 0-0 | 0-0 | 0 : | | (1 | Inactiv | re) | | : 5 | 5 2 | 2 | 0-0 | 0-0 | 0 : | 1 | 3 | 0-0 | 0-0 | 0 : | | (1 | nactive |) | |
| 10/20 | | Cle | 3 | 1 | 0-0 | 1-11 | 3 : | 2 | 1 | 0-0 | 0-0 | 0: | | (Ì | Inactiv | re) | | : 11 | 3 | 3 | 1-2 | 0-0 | 0: | 0 | 1 | 0-0 | 0-0 | 0: | | (Ì | nactive |) | |
| 10/27 | at | Min | 0 | 0 | 0-0 | 0-0 | 0 | 2 | 1 | 0-0 | 0-0 | 0 : | | () | Inactiv | re) | | : 3 | 3 (|) | 1-0 | 0-0 | 0 : | 1 | 0 | 0-0 | 0-0 | 0: | | (Ì | nactive |) | |
| 11/4 | | Chi | | | | | : | | | | | : | | , | | , | | : | | | | | : | | | | | : | | , | | , | |
| 11/10 | | Phi | | | | | | | | | | : | | | | | | : | | | | | : | | | | | : | | | | | |
| 11/17 | at | NYG | | | | | : | | | | | : | | | | | | : | | | | | : | | | | | : | | | | | |
| 11/24 | | Min | | | | | : | | | | | : | | | | | | : | | | | | : | | | | | : | | | | | |
| 11/28 | at | Det | | | | | : | | | | | : | | | | | | : | | | | | : | | | | | : | | | | | |
| 12/8 | | Atl | | | | | : | | | | | : | | | | | | : | | | | | : | | | | | : | | | | | |
| 12/15 | at | Dal | | | | | | | | | | : | | | | | | : | | | | | : | | | | | : | | | | | |
| 12/22 | | Pit | | | | | : | | | | | : | | | | | | : | | | | | : | | | | | : | | | | | |
| 12/29 | at | Chi | | | | | : | | | | | : | | | | | | : | | | | | : | | | | | : | | | | | |
| SEAS | NC | | 13 | 1 | 1-6 | 1-11 | 8 : | 28 | 6 | 1-4 | 0-0 | 2 : | 28 | 10 | 1-6 | 0-0 | 1 | : 20 |) 5 | 5 2 | 2-2 | 0-0 | 0 : | 4 | 7 | 0-0 | 0-0 | 0 : | 14 | 8 3 | 3-23 | 0-0 | 1 |
| CARE | ER | | 30 | 2 | 2-9 | 1-11 | 21 | 69 | 11 | 1-4 | 1-72t | 8 : | 152 | 68 | 8-52 | 0-0 | 7 | : 20 |) 5 | 5 2 | 2-2 | 0-0 | 0 : | 4 | 7 | 0-0 | 0-0 | 0: | 205 | 87 4 | 5.5-292 | 4-109 | 24 |

| | | J | l.Mc | Milli | an | | | ; D |).Jc | nes | 3 | | | J.J | olly | | | | : N | M.N | eal | | | | : N.F | err | у | | : | M.H | lyde | • | | |
|-------|-----|-----|----------------|----------|------------------|-------------------|-----------|-----|-----------|----------|------------------|-------------------|----------------|-----|----------|------------------|-------------------|------------------|-----|----------------|----------|------------------|-------------------|----------------|-----------|----------|------------------|-------------------|----------------|-----------|----------|------------------|-------------------|------------------|
| 9/8 | at | SF | <u>UT</u> 6 | <u>A</u> | <u>Sk</u> 0-0 | <u>Int</u> 0-0 | <u>PD</u> | L | <u>JT</u> | <u>A</u> | <u>Sk</u> 0-0 | <u>Int</u> 0-0 | PD 0 | UŢ | <u>A</u> | <u>Sk</u> 1-2 | <u>Int</u> 0-0 | <u>PD</u> | Ī | <u>JT</u> 2 | <u>A</u> | <u>Sk</u> 0-0 | <u>Int</u> 0-0 | PD 0 | <u>UT</u> | <u>A</u> | <u>Sk</u> 0-0 | <u>Int</u> 0-0 | PD 0 | <u>UT</u> | <u>A</u> | <u>Sk</u> 0-0 | <u>Int</u> 0-0 | <u>PD</u> |
| 9/15 | aı | Was | - | 0 | 0-0 | 0-0 | 0 | : | 1 | 0 | 0-0 | 0-0 | 0 | 9 | 1 | | 0-0 | 0 | : | 2 | 1 | 0-0 | 1-5 | 1 | . , | 2 | 0-0 | 0-0 | 1 | 0 | 0 | 0-0 | | 0 |
| 9/22 | o.t | Cin | 0 | 1 | | | 1 | : | 0 | 1 | 0-0 | 0-0 | 0 | | 0 | | 0-0 | 0 | : | 0 | 2 | 0-0 | 0-0 | ١ | : 2 | 2 | 0-0 | 0-0 | ή: | 2 | 1 | 0-0 | | 0 |
| 10/6 | aı | Det | 2 | 0 | 0-0 | 0-0 | 0 | : | 1 | 0 | 0-0 | 0-0 | 0 | . 0 | 0 | 0-0 | | 0 | : | 5 | 2 | 1 / | 0-0 | 0 | : 5 | 2 | 2-18 | 0-0 | 0: | 0 | 0 | 0-0 | | 0 |
| | - 4 | | 4 | 0 | | | 0 | : | 1 | U | | | 0 | _ | 0 | | | 0 | : | 0 | ٥ | 0.0 | | 0 | : 3 | | | | ٠. | 0 | U | | | 0 |
| 10/13 | at | Bal | 1 | U | | | U | : | U | ı | 0-0 | 0-0 | U | . 3 | 2 | | 0-0 | U | : | U | U | 0-0 | 0-0 | U | : 5 | - 1 | 1-1 | 0-0 | 0 : | 5 | ı | 1-10 | | U |
| 10/20 | | Cle | 0 | 0 | | 0-0 | 0 | : | Ü | 0 | 0-0 | 0-0 | 0 | 2 | 1 | | 0-0 | 0 | : | 0 | 0 | 0-0 | 0-0 | 0 | | | (Inactiv | , | : | 2 | 0 | | 0-0 | 0 |
| 10/27 | at | Min | 0 | 0 | 0-0 | 0-0 | 0 | : | 1 | 0 | 0-0 | 0-0 | 0 | 1 | 2 | 0-0 | 0-0 | 0 | : | 2 | 0 | 0-0 | 0-0 | 0 | : | | (Inactiv | e) | : | 4 | 2 | 0-0 | 0-0 | 0 |
| 11/4 | | Chi | | | | | | : | | | | | | | | | | | : | | | | | | : | | | | : | | | | | |
| 11/10 | | Phi | | | | | | : | | | | | | | | | | | : | | | | | | : | | | | : | | | | | |
| 11/17 | at | NYG | | | | | | : | | | | | | | | | | | : | | | | | | : | | | | : | | | | | |
| 11/24 | | Min | | | | | | : | | | | | | : | | | | | : | | | | | | : | | | | : | | | | | |
| 11/28 | at | Det | | | | | | : | | | | | | | | | | | : | | | | | | : | | | | : | | | | | |
| 12/8 | | Atl | | | | | | : | | | | | | : | | | | | : | | | | | | : | | | | : | | | | | |
| 12/15 | at | Dal | | | | | | : | | | | | | | | | | | : | | | | | | : | | | | : | | | | | |
| 12/22 | | Pit | | | | | | : | | | | | | : | | | | | : | | | | | | : | | | | : | | | | | |
| 12/29 | at | Chi | | | | | | | | | | | | | | | | | | | | | | | : | | | | : | | | | | |
| SEAS | NC | | 14 | 2 | 0-0 | 0-0 | 1 | : | 3 | 4 | 0-0 | 0-0 | 0 | 11 | 9 | 1-2 | 0-0 | 0 | : 1 | 11 | 11 | 1-4 | 1-5 | 1 | : 15 | 9 | 3-19 | 0-0 | 1: | 17 | 4 | 1-10 | 0-0 | 0 |
| CARE | ER | | 35 | 11 | 0-0 | 1-0 | 14 | : | 3 | 4 | 0-0 | 0-0 | 0 | 111 | 101 | 3-13 | 1-2 | 22 | : 2 | 26 | 24 6. | 5-48.5 | 1-5 | 1 | 33 | 20 | 5-46 | 0-0 | 1 : | 17 | 4 | 1-10 | 0-0 | 0 |

| | | R.P | Picket | tt | | | B.I | Raji | | | | C.E | Ban | jo | | | : 5 | s.s | hiel | ds | | | T.W | /illia | ams | | : | C.V | /ils | on | | |
|-------|----|-------|------------|------------------|-----|----------------|-------------|------|------------------|-------------------|----|-----|----------|-----|-------------------|---------|-----|-----|------|------------------|-------|-------------|-----|----------|------------------|-------------------|----------|-----|----------|------------------|-------------------|----|
| | | SF 2 | Α | Sk | Int | PD | UT | Α | Sk | Int | PD | UT | Α | Sk | Int | PD | : (| UT | Α | Sk | Int | PD : | UT | <u>A</u> | Sk | Int | PD: | UT | Α | Sk | Int | PD |
| 9/8 | at | SF 2 | A 3 | <u>Sk</u> 0-0 | 0-0 | PD 0 | <u>UT</u> 3 | 1 | <u>Sk</u> 0-0 | <u>Int</u> 0-0 | 0 | 0 | <u>A</u> | 0-0 | <u>Int</u> 0-0 | 0 | : - | 10 | 1 | <u>Sk</u> 0-0 | 0-0 | PD 3 | _2 | 1 | <u>Sk</u> 0-0 | <u>Int</u> 0-0 | <u> </u> | 0 | <u>A</u> | <u>Sk</u> 0-0 | <u>Int</u> 0-0 | 0 |
| 9/15 | | Was 0 | 0 | 0-0 | 0-0 | 1 | : 2 | 0 | 0-0 | 0-0 | 0 | 2 | 0 | 0-0 | 0-0 | 0 | : | 8 | 1 | 0-0 | 0-0 | 4: | 6 | 2 | 0-0 | 0-0 | 2: | | (| Inactiv | e) | |
| 9/22 | at | Cin 1 | 2 | 0-0 | 0-0 | 1 | : 0 | 3 | 0-0 | 0-0 | 0 | 2 | 1 | 0-0 | 0-0 | 0 | : | 3 | 1 | 0-0 | 1-1 | - 1 | 3 | 0 | 1-8 | 0-0 | 0 : | 0 | 1 | 0-0 | 0-0 | 0 |
| 10/6 | | Det 1 | 2 | 0-0 | 0-0 | 0 | : 0 | 2 | 0-0 | 0-0 | 0 | 0 | 0 | 0-0 | 0-0 | 0 | : | 3 | 0 | 0-0 | 0-0 | 2 : | 2 | 6 | 0-0 | 0-0 | 2: | | (| Inactiv | e) | |
| 10/13 | at | Bal 0 | 2 | 0-0 | 0-0 | 0 | : 1 | 2 | 0-0 | 0-0 | 0 | 1 | 1 | 0-0 | 0-0 | 0 | : | 1 | 0 | 0-0 | 0-0 | 0 | 1 | 3 | 0-0 | 0-0 | 0 : | 2 | 1 | 0-0 | 0-0 | 0 |
| 10/20 | | Cle 0 | 2 | 0-0 | 0-0 | 0 | : 2 | 2 | 0-0 | 0-0 | 0 | 2 | 0 | 0-0 | 0-0 | 1 | : | 0 | 0 | 0-0 | 0-0 | 2: | 3 | 1 | 1-4 | 0-0 | 0: | 0 | 0 | 0-0 | 0-0 | 0 |
| 10/27 | at | Min 1 | 3 | 0-0 | 0-0 | 0 | : 1 | 1 | 0-0 | 0-0 | 0 | 0 | 0 | 0-0 | 0-0 | 0 | : | 3 | 0 | 0-0 | 0-0 | 1 | 3 | 0 | 0-0 | 0-0 | 1: | 0 | 0 | 0-0 | 0-0 | 0 |
| 11/4 | | Chi | | | | | : | | | | | | | | | | : | | | | | | | | | | : | | | | | |
| 11/10 | | Phi | | | | | : | | | | | | | | | | : | | | | | | | | | | : | | | | | |
| 11/17 | at | NYG | | | | | : | | | | | : | | | | | : | | | | | : | | | | | : | | | | | |
| 11/24 | | Min | | | | | : | | | | | | | | | | : | | | | | | | | | | : | | | | | |
| 11/28 | at | Det | | | | | : | | | | | | | | | | : | | | | | | | | | | : | | | | | |
| 12/8 | | Atl | | | | | : | | | | | | | | | | : | | | | | | | | | | | | | | | |
| 12/15 | at | Dal | | | | | : | | | | | | | | | | : | | | | | | | | | | : | | | | | |
| 12/22 | | Pit | | | | | : | | | | | | | | | | : | | | | | | | | | | : | | | | | |
| 12/29 | at | Chi | | | | | : | | | | | | | | | | : | | | | | | | | | | : | | | | | |
| SEAS | | 5 | 14 | 0-0 | 0 | 2 | . 9 | 11 | 0-0 | 0 | 0 | 7 | 2 | 0-0 | 0-0 | 1 | : | 28 | 3 | 0-0 | 1-1 | 13 | 20 | 13 | 2-12 | 0-0 | 6 | 2 | 4 | 0-0 | 0-0 | 0 |
| CARE | | 424 | | 9.5-45.5 | 0-0 | 36 | 114 | 97 | 10.5-65.5 | 0-0 | 7 | 7 | 2 | 0-0 | | <u></u> | _ | | 23 | | 10-91 | 52 | | 67 | | | 117 | | 46 | 3.5-10 | 0-0 | 1 |

| | | 1 | N.P | alme | r | | | S.B | arri | ingto | n | | J.B | oyd | | | |
|-------|----|-----|-----|------|---------|-----|----|-----|------|---------|-----|----|-----|-----|---------|-----|----|
| | | ι | JT | Α | Sk | Int | PD | UT | Α | Sk | Int | PD | UT | Α | Sk | Int | PD |
| 9/8 | at | SF | | _(I | nactive | (1) | | : — | _(| Inactiv | e) | | : — | (In | active) | | |
| 9/15 | | Was | | (1 | nactive |) | | . 0 | 0 | 0-0 | 0-0 | 0 | : | (In | active) | | |
| 9/22 | at | Cin | 0 | 0 | 0-0 | 0-0 | 0 | : 0 | 0 | 0-0 | 0-0 | 0 | : | (In | active) | | |
| 10/6 | | Det | | (1 | nactive | :) | | . 0 | 0 | 0-0 | 0-0 | 0 | : | (In | active) | | |
| 10/13 | at | Bal | 0 | 0 | 0-0 | 0-0 | 0 | : 0 | 0 | 0-0 | 0-0 | 0 | : | (In | active) | | |
| 10/20 | | Cle | 3 | 3 | 0-0 | 0-0 | 0 | . 0 | 0 | 0-0 | 0-0 | 0 | . 0 | Ó | 0-0 | 0-0 | 0 |
| 10/27 | at | Min | 0 | 1 | 0-0 | 0-0 | 0 | : 0 | 0 | 0-0 | 0-0 | 0 | : 0 | 0 | 0-0 | 0-0 | 0 |
| 11/4 | | Chi | | | | | | : | | | | | : | | | | |
| 11/10 | | Phi | | | | | | : | | | | | : | | | | |
| 11/17 | at | NYG | | | | | | : | | | | | : | | | | |
| 11/24 | | Min | | | | | | : | | | | | : | | | | |
| 11/28 | at | Det | | | | | | : | | | | | : | | | | |
| 12/8 | | Atl | | | | | | : | | | | | : | | | | |
| 12/15 | at | Dal | | | | | | : | | | | | : | | | | |
| 12/22 | | Pit | | | | | | : | | | | | : | | | | |
| 12/29 | at | Chi | | | | | | : | | | | | : | | | | |
| SEAS | ON | | 3 | 4 | 0-0 | 0-0 | 0 | 0 | 0 | 0-0 | 0-0 | 0 | 0 | 0 | 0-0 | 0-0 | 0 |
| CARE | ER | | 3 | 4 | 0-0 | 0-0 | 0 | : 0 | 0 | 0-0 | 0-0 | 0 | . 0 | 0 | 0-0 | 0-0 | 0 |

DEFENSIVE FUMBLE STATISTICS

FORCED FUMBLES (6)
B.Jones — (1) at Cincinnati, Sept. 22 (J.Gresham)
C.Matthews — (2) at Cincinnati, Sept. 22 (B.Green-Ellis, A.Dalton)

N.Perry — (1) vs. Detroit, Oct. 6 (M.Stafford)

N.Perry — (1) at Baltimore, Oct. 13 (J.Flacco) M.Hyde — (1) at Baltimore, Oct. 13 (J.Flacco)

FUMBLE RECOVERIES (4)
A.Hawk — (1) at Cincinnati, Sept. 22 (J.Gresham)
M.Jennings — (1) at Cincinnati, Sept. 22 (B.Green-Ellis)
B.Jones — (1) at Cincinnati, Sept. 22 (A.Dalton)
D.Jones — (1) at Baltimore, Oct. 13 (J.Flacco)

QUARTERBACK SACKS (23-132)

```
9/8
               San Francisco:
                                            J.Jolly 1-2, C.Matthews 1-6
                                  (2-8)
9/15
                 Washington:
                                  (1-6)
                                            D.House 1-6
9/22
                   Cincinnati:
                                 (4-20)
                                            M.Daniels 1-3, M.Jennings 1-4, C.Matthews 1-5, T.Williams 1-8
                                            N.Perry 2-18, B.Jones 1-6, C.Matthews 1-12, M.Neal 1-4
10/6
                      Detroit:
                                 (5-40)
                    Baltimore:
                                 (5-29)
                                            A.Hawk 3-18, M.Hyde 1-10, N.Perry 1-1
10/13
        at
                                 (3-16)
                                            M.Daniels 1-10, J.Lattimore 1-2, T.Williams 1-4
10/20
                    Cleveland:
10/27
                   Minnesota:
                                 (3-13)
                                            M.Daniels 2-13, J.Lattimore 1-0
                     Chicago:
11/4
                 Philadelphia:
11/10
11/17
        at
                  N.Y. Giants:
11/24
                   Minnesota:
11/28
                      Detroit:
       at
                      Atlanta:
12/8
12/15
                       Dallas:
       at
                   Pittsburgh:
12/22
12/29
                     Chicago:
```

<u>SEASON TOTALS</u>: (23-Ĭ32) M.Daniels 4-26, A.Hawk 3-18, C.Matthews 3-23, N.Perry 3-19, J.Lattimore 2-2, T.Williams 2-12, D.House 1-6, M.Hyde 1-10, M.Jennings 1-4, J.Jolly 1-2, B.Jones 1-6, M.Neal 1-4

QUARTERBACK HITS (54) 9/8 at San Francisco: (5) C.Matthews 4, M.Neal 1

```
(5)
(8)
                                                 M.Daniels 2, C.Matthews 2, J.Jolly 1, B.Jones 1, M.Neal 1, T.Williams 1
9/15
                   Washington:
9/22
                                         (8)
                                                 C.Matthews 2, M.Daniels 1, A.Hawk 1, M.Jennings 1, B.Jones 1, D.Jones 1, T.Williams 1
        at
                     Cincinnati:
                                         (7)
(6)
10/6
                         Detroit:
                                                 N.Perry 3, B.Jones 1, C.Matthews 1, J.McMillian 1, M.Neal 1
                                                 A.Hawk 1, M.Hyde 1, D.Jones 1, J.Lattimore 1, M.Neal 1, N.Perry 1
A.Hawk 3, M.Daniels 2, M.Hyde 2, D.Jones 1, M.Neal 1, N.Palmer 1, B.Raji 1
10/13
                      Baltimore:
        at
10/20
                      Cleveland:
                                       (11)
10/27
        at
                     Minnesota:
                                         (9)
                                                 M.Daniels 2, J.Jolly 1, D.Jones 1, J.Lattimore 1, A.Mulumba 1, M.Neal 1, N.Palmer 1, T.Williams 1
11/4
                        Chicago:
11/10
                   Philadelphia:
11/17
                    N.Y. Giants:
        at
11/24
                     Minnesota:
11/28
        at
                         Detroit:
12/8
                         Atlanta:
12/15
                          Dallas:
                     Pittsburgh:
12/22
12/29
                        Chicago:
```

SEASON TOTALS: (54) C.Matthews 9, M.Daniels 7, M.Neal 6, A.Hawk 5, D.Jones 4, N.Perry 4, M.Hyde 3, B.Jones 3, T.Williams 3, J.Jolly 2, J.Lattimore 2, N.Palmer 2, M.Jennings 1, J.McMillian 1, A.Mulumba 1, B.Raji 1

PASSES DEFENSED (43)

| | | | \ | - |
|-------|----|----------------|------|--|
| 9/8 | at | San Francisco: | (4) | S.Shields 3, T.Williams 1 |
| 9/15 | | Washington: | (10) | S.Shields 4, T.Williams 2, D.House 1, M.Neal 1, N.Perry 1, R.Pickett 1 |
| 9/22 | at | Cincinnati: | `(3) | J.McMillian 1. R.Pickett 1. S.Shields 1 |
| 10/6 | | Detroit: | (11) | M.Burnett 2, M.Jennings 2, S.Shields 2, T.Williams 2, D.House 1, B.Jones 1, C.Matthews 1 |
| 10/13 | at | Baltimore: | `(4) | D.House 3, A.Hawk 1 |
| 10/20 | | Cleveland: | (8) | D.House 3, S.Shields 2, C.Banjo 1, M.Burnett 1, A.Hawk 1 |
| 10/27 | at | Minnesota: | (3) | M.Burnett 1, S.Shields 1, T.Williams 1 |
| 11/4 | | Chicago: | () | |
| 11/10 | | Philadelphia: | | |
| 11/17 | at | N.Y. Giants: | | |
| 11/24 | | Minnesota: | | |
| 11/28 | at | Detroit: | | |
| 12/8 | | Atlanta: | | |
| 12/15 | at | Dallas: | | |
| 12/22 | | Pittsburgh: | | |
| 19/90 | at | Chicago: | | |

12/29 at Chicago: <u>SEASON TOTALS</u>: (43) S.Shields 13, D.House 8, T.Williams 6, M.Burnett 4, A.Hawk 2, M.Jennings 2, R.Pickett 2, C.Banjo 1, B.Jones 1, C.Matthews 1, J.McMillian 1, M.Neal 1, N.Perry 1

INDIVIDUAL STATISTICS, SPECIAL TEAMS

| PUNTI | VG т.к | /lastha | ıy | | | | | |
|--------------|---------------|---------|------|----|------|----|----|------|
| | No | Yds | Avq | TB | In20 | Lq | Bk | Net |
| 9/8 at S | SF 6 | 277 | 46.2 | 0 | 1 | 51 | 0 | 44.8 |
| 9/15 V | Vas 3 | 121 | 40.3 | 0 | 1 | 51 | 0 | 37.3 |
| 9/22 at C | Cin 3 | 130 | 43.3 | 0 | 3 | 55 | 0 | 43.3 |
| 10/6 E | Det 3 | 141 | 47.0 | 2 | 1 | 60 | 0 | 33.7 |
| 10/13 at E | Bal 6 | 329 | 54.8 | 2 | 0 | 61 | 0 | 41.8 |
| 10/20 C | Cle 3 | 90 | 30.0 | 0 | 1 | 35 | 0 | 30.0 |
| 10/27 at N | ∕lin 0 | 0 | 0.0 | 0 | 0 | 0 | 0 | 0.0 |
| 11/4 C | Chi | | | | | | | |
| 11/10 F | Phi | | | | | | | |
| 11/17 at N | IYG | | | | | | | |
| 11/24 N | /lin | | | | | | | |
| 11/28 at E | Det | | | | | | | |
| 12/8 A | \tl | | | | | | | |
| 12/15 at D | Dal | | | | | | | |
| 12/22 F | Pit | | | | | | | |
| 12/29 at C | Chi | | | | | | | |
| SEASON | 24 | 1088 | 45.3 | 4 | 7 | 61 | 0 | 39.7 |
| CAREER | 220 | 9751 | 44.3 | 18 | 85 | 71 | 1 | 38.5 |

| KICKING | M.C | crosby | | | ickof | |
|--------------|---------|---------|-----|------------|-------|-----------|
| | FG | PAT | Pts | No. Ret | ТВ | TB Pct |
| 9/8 at SF | 0/0 | 4/4 | 4 | - | - | - |
| 9/15 Was | 1/1 | 5/5 | 8 | - | - | - |
| 9/22 at Cin | 3/3 | 3/3 | 12 | - | - | - |
| 10/6 Det | 5/5 | 1/1 | 16 | - | - | - |
| 10/13 at Bal | 4/5 | 1/1 | 13 | - | - | - |
| 10/20 Cle | 1/2 | 4/4 | 7 | 1 | 0 | 0.0 |
| 10/27 at Min | 3/3 | 5/5 | 14 | 4 | 3 | 42.9 |
| 11/4 Chi | | | | | | |
| 11/10 Phi | | | | | | |
| 11/17 at NYG | | | | | | |
| 11/24 Min | | | | | | |
| 11/28 at Det | | | | | | |
| 12/8 Atl | | | | | | |
| 12/15 at Dal | | | | | | |
| 12/22 Pit | | | | | | |
| 12/29 at Chi | | | | | | |
| SEASON | 17/19 | 23/23 | 74 | 5 | 3 | 37.6 |
| CAREER | 169/217 | 329/331 | 836 | 412 | 134 | 24.5 |
| | T.Ma | sthay | | | | |

| | | | | K No. | fs TB | |
|--------------|-----|-----|-----|----------|----------|------|
| | FG | PAT | Pts | Ret | TB | Pct |
| 9/8 at SF | 0/0 | 0/0 | 0 | 2 | 3 | 60.0 |
| 9/15 Was | 0/0 | 0/0 | 0 | 3 | 4 | 57.1 |
| 9/22 at Cin | 0/0 | 0/0 | 0 | 4 | 2 | 33.3 |
| 10/6 Det | 0/0 | 0/0 | 0 | 2 | 5 | 71.4 |
| 10/13 at Bal | 0/0 | 0/0 | 0 | 4 | 1 | 20.0 |
| 10/20 Cle | 0/0 | 0/0 | 0 | 3 | 2 | 40.0 |
| 10/27 at Min | 0/0 | 0/0 | 0 | 2 | 0 | 0.0 |
| 11/4 Chi | | | | | | |
| 11/10 Phi | | | | | | |
| 11/17 at NYG | | | | | | |
| 11/24 Min | | | | | | |
| 11/28 at Det | | | | | | |
| 12/8 Atl | | | | | | |
| 12/15 at Dal | | | | | | |
| 12/22 Pit | | | | | | |
| 12/29 at Chi | | | | | | |
| SEASON | 0/0 | 0/0 | 0 | 20 | 17 | 45.9 |
| CAREER | 0/0 | 0/0 | 0 | 22 | 17 | 43.6 |

ONSIDE KICK RECOVERIES

OWN KICKS (0/0)

OPPONENT KICKS (0/4)

Failed - J.Nelson vs. Det (Oct. 6)

Failed – J.Haden (Illegal Touch) vs. Cle (Oct. 20)

Failed – J.Robinson (Illegal Touch) at Min (Oct. 27)

Failed – J.Nelson at Min (Oct. 27)

| KICKOFF | J.Fr | anklir | า | | | R.C | obb | | | |
|----------------|------|--------|------|----|----|-------------|----------|-----------|--------|----|
| RETURNS | No | Yds | Avg | Lg | TD | : <u>No</u> | Yds | Avg | Lg | TD |
| 9/8 at SF | 0 | 0 | 0.0 | Ō | 0 | : 0 | 0 | 0.0 | 0 | 0 |
| 9/15 Was | 0 | 0 | 0.0 | 0 | 0 | : 1 | 10 | 10.0 | 10 | 0 |
| 9/22 at Cin | 0 | 0 | 0.0 | 0 | 0 | : 0 | 0 | 0.0 | 0 | 0 |
| 10/6 Det | 0 | 0 | 0.0 | 0 | 0 | : 0 | 0 | 0.0 | 0 | 0 |
| 10/13 at Bal | 0 | 0 | 0.0 | 0 | 0 | : 0 | 0 | 0.0 | 0 | 0 |
| 10/20 Cle | 1 | 26 | 26.0 | 26 | 0 | : | (Injured | l Reserve | - DFR) | |
| 10/27 at Min | 2 | 34 | 17.0 | 18 | 0 | : | (Injured | l Reserve | - DFR) | |
| 11/4 Chi | | | | | | : | | | | |
| 11/10 Phi | | | | | | : | | | | |
| 11/17 at NYG | | | | | | : | | | | |
| 11/24 Min | | | | | | : | | | | |
| 11/28 at Det | | | | | | : | | | | |
| 12/8 Atl | | | | | | : | | | | |
| 12/15 at Dal | | | | | | : | | | | |
| 12/22 Pit | | | | | | : | | | | |
| 12/29 at Chi | | | | | | : | | | | |
| SEASON | 3 | 60 | 20.0 | 26 | 0 | : 1 | 10 | 10.0 | 10 | 0 |
| CAREER | 3 | 60 | 20.0 | 26 | 0 | . 73 | 1915 | 26.2 | 108t | 1 |

ADDITIONAL KICKOFF RETURNS: J.Ross 3-40 at SF (Sept. 8), 1-14 vs. Was (Sept. 15), 2-21 at Cin (Sept. 22); M.Hill 1-19 at Bal (Oct. 13); J.Kuhn 1-19 vs. Cle (Oct. 20)

| PUNT | R.C | | | | | | | lyde | | | | | |
|----------------|-----|------------|---------|--------|-----|-----------|----|------------|------|----|-----|-----------|--|
| <u>RETURNS</u> | No | <u>Yds</u> | Avg | FC | Lg | <u>TD</u> | | <u>Yds</u> | Avg | FC | Lg | <u>TD</u> | |
| 9/8 at SF | 1 | 16 | 16.0 | 1 | 16 | 0 : | 0 | 0 | 0.0 | 0 | 0 | 0 | |
| 9/15 Was | 0 | 0 | 0.0 | 2 | 0 | 0 | 0 | 0 | 0.0 | 0 | 0 | 0 | |
| 9/22 at Cin | 0 | 0 | 0.0 | 1 | 0 | 0 : | 0 | 0 | 0.0 | 0 | 0 | 0 | |
| 10/6 Det | 2 | 7 | 3.5 | 0 | 7 | 0 | 2 | 7 | 3.5 | 0 | 5 | 0 | |
| 10/13 at Bal | 0 | 0 | 0.0 | 1 | 0 | 0 : | 5 | 68 | 13.6 | 0 | 23 | 0 | |
| 10/20 Cle | (Ir | njured F | Reserve | - DFR) | | | 1 | 18 | 18.0 | 1 | 18 | 0 | |
| 10/27 at Min | (Ir | njured F | Reserve | - DFR) | | : | 2 | 93 | 46.5 | 0 | 93t | 1 | |
| 11/4 Chi | , | • | | , | | | | | | | | | |
| 11/10 Phi | | | | | | | | | | | | | |
| 11/17 at NYG | | | | | | | | | | | | | |
| 11/24 Min | | | | | | | | | | | | | |
| 11/28 at Det | | | | | | | | | | | | | |
| 12/8 Atl | | | | | | : | | | | | | | |
| 12/15 at Dal | | | | | | | | | | | | | |
| 12/22 Pit | | | | | | | | | | | | | |
| 12/29 at Chi | | | | | | | | | | | | | |
| SEASON | 3 | 23 | 7.7 | 5 | 16 | 0 | 10 | 186 | 18.6 | 1 | 93t | 1 | |
| CAREER | 60 | 610 | 10.2 | 44 | 80t | 2 | 10 | 186 | 18.6 | 1 | 93t | 1 | |

ADDITIONAL PUNT RETURNS: J.Ross 1-9 at SF (Sept. 8), 1-11 vs. Was (Sept. 15); J.Kuhn 1-0 at Bal (Oct. 13)

SPECIAL TEAMS FUMBLE STATISTICS

FORCED FUMBLES (1)

R.Francois — at Cin., Sept. 22 (B.Tate)

FUMBLE RECOVERIES (0)

BLOCKED KICKS

PACKERS (1)

BLOCKED PUNTS

BLOCKED FIELD GOALS

BLOCKED PATs

(1) at Cincinnati, Sept. 22 (D.Jones)

DRIVE STATISTICS

PACKERS SCORING DRIVES (game-by-game)

| IAO | TACKERS SOCKING DRIVES (gaine by gaine) | | | | | | | | | |
|-------------|---|--------------|--------------|------|--------|-----|-------------------------------|-------------|--|--|
| Date | Opponent | Plays | Yards | Time | Result | Qtr | Scoring Play | Quarterback | | |
| 9/8 | at San Francisco | 6 | 80 | 1:47 | TD | 1 | A.Rodgers 5 pass to R.Cobb | A.Rodgers | | |
| 9/8 | at San Francisco | 8 | 62 | 1:16 | TD | 2 | A.Rodgers 12 pass to J.Finley | A.Rodgers | | |
| 9/8 | at San Francisco | 7 | 69 | 2:48 | TD | 3 | A.Rodgers 8 pass to J.Nelson | A.Rodgers | | |
| 9/8 | at San Francisco | 8 | 76 | 2:30 | TD | 4 | E.Lacy 2 run | A.Rodgers | | |
| 9/15 | Washington | 14 | 70 | 6:58 | FG | 1 | M.Crosby 28 field goal | A.Rodgers | | |
| 9/15 | Washington | 4 | 42 | 0:41 | TD | 1 | A.Rodgers 35 pass to R.Cobb | A.Rodgers | | |
| 9/15 | Washington | 8 | 75 | 3:13 | TD | 2 | A.Rodgers 14 pass to J.Nelson | A.Rodgers | | |
| 9/15 | Washington | 6 | 90 | 2:57 | TD | 2 | A.Rodgers 3 pass to J.Finley | A.Rodgers | | |
| 9/15 | Washington | 4 | 60 | 1:53 | TD | 3 | A.Rodgers 15 pass to J.Nelson | A.Rodgers | | |
| 9/15 | Washington | 4 | 80 | 1:34 | TD | 3 | J.Starks 32 run | A.Rodgers | | |
| 9/22 | at Cincinnati | 4 | 3 | 0:46 | FG | 2 | M.Crosby 41 field goal | A.Rodgers | | |
| 9/22 | at Cincinnati | 7 | 20 | 3:11 | FG | 2 | M.Crosby 19 field goal | A.Rodgers | | |
| 9/22 | at Cincinnati | 12 | 70 | 5:35 | FG | 2 | M.Crosby 26 field goal | A.Rodgers | | |
| 9/22 | at Cincinnati | 9 | 80 | 3:20 | TD | 3 | J.Franklin 2 run | A.Rodgers | | |
| 9/22 | at Cincinnati | 5 | 92 | 1:48 | TD | 3 | A.Rodgers 7 pass to J.Jones | A.Rodgers | | |
| 10/6 | Detroit | 15 | 72 | 7:50 | FG | 1 | M.Crosby 26 field goal | A.Rodgers | | |
| 10/6 | Detroit | 12 | 36 | 3:55 | FG | 2 | M.Crosby 52 field goal | A.Rodgers | | |
| 10/6 | Detroit | 5 | 76 | 2:20 | FG | 3 | M.Crosby 31 field goal | A.Rodgers | | |
| 10/6 | Detroit | 2 | 78 | 0:54 | TD | 3 | A.Rodgers 83 pass to J.Jones | A.Rodgers | | |
| 10/6 | Detroit | 9 | 56 | 4:35 | FG | 4 | M.Crosby 42 field goal | A.Rodgers | | |
| 10/6 | Detroit | 7 | 43 | 3:11 | FG | 4 | M.Crosby 45 field goal | A.Rodgers | | |
| 10/13 | at Baltimore | 6 | 53 | 1:49 | FG | 1 | M.Crosby 45 field goal | A.Rodgers | | |
| 10/13 | at Baltimore | 1 | 0 | 0:02 | FG | 2 | M.Crosby 31 field goal | None | | |
| 10/13 | at Baltimore | 6 | 38 | 3:04 | FG | 3 | M.Crosby 50 field goal | A.Rodgers | | |
| 10/13 | at Baltimore | 4 | 80 | 2:22 | TD | 3 | A.Rodgers 64 pass to J.Nelson | A.Rodgers | | |
| 10/13 | at Baltimore | 12 | 72 | 7:35 | FG | 4 | M.Crosby 31 field goal | A.Rodgers | | |
| 10/20 | Cleveland | 4 | 40 | 1:38 | TD | 1 | A.Rodgers 10 pass to J.Finley | A.Rodgers | | |
| 10/20 | Cleveland | 11 | 56 | 5:49 | TD | 1 | E.Lacy 1 run | A.Rodgers | | |
| 10/20 | Cleveland | 14 | 61 | 5:08 | FG | 2 | M.Crosby 26 field goal | A.Rodgers | | |
| 10/20 | Cleveland | 5 | 69 | 2:39 | TD | 4 | A.Rodgers 1 pass to J.Nelson | A.Rodgers | | |
| 10/20 | Cleveland | 4 | 54 | 2:23 | TD | 4 | A.Rodgers 20 pass to J.Boykin | A.Rodgers | | |
| 10/27 | at Minnesota | 14 | 90 | 7:24 | TD | 1 | A.Rodgers 11 pass to J.Nelson | A.Rodgers | | |
| 10/27 | at Minnesota | 17 | 70 | 8:24 | FG | 2 | M.Crosby 30 field goal | A.Rodgers | | |
| 10/27 | at Minnesota | 3 | 80 | 1:31 | TD | 2 | A.Rodgers 76 pass to J.Nelson | A.Rodgers | | |
| 10/27 | at Minnesota | 15 | 80 | 8:10 | TD | 3 | E.Lacy 1 run | A.Rodgers | | |
| 10/27 | at Minnesota | 9 | 74 | 5:32 | TD | 4 | J.Starks 25 run | A.Rodgers | | |
| 10/27 | at Minnesota | 10 | 53 | 6:36 | FG | 4 | M.Crosby 20 field goal | A.Rodgers | | |
| 10/27 | at Minnesota | 6 | 16 | 1:49 | FG | 4 | M.Crosby 45 field goal | A.Rodgers | | |

Scoring-Drive Length, Regular Season

| | Pac | kers | Opponent | | | | |
|---------------|-----------|------|----------|----|--|--|--|
| <u>Length</u> | <u>TD</u> | FG | TD | FG | | | |
| (minus) | 0 | 0 | 0 | 0 | | | |
| 0—9 | 0 | 2 | 1 | 0 | | | |
| 10—19 | 0 | 1 | 1 | 0 | | | |
| 20-29 | 0 | 1 | 1 | 1 | | | |
| 30-39 | 0 | 2 | 0 | 0 | | | |
| 40-49 | 2 | 1 | 1 | 0 | | | |
| 50-59 | 2 | 3 | 1 | 2 | | | |
| 60-69 | 5 | 1 | 1 | 3 | | | |
| 70—79 | 4 | 6 | 2 | 1 | | | |
| 80-89 | 5 | 0 | 8 | 0 | | | |
| 90—99 | 3 | 0 | 2 | 0 | | | |
| SEASON | 21 | 17 | 18 | 7 | | | |

Possessions at a glance

| Reg. Season | No. | Avg. Snaps | *3-Plays & Out | Snaps/ TD |
|-------------------|-----------|-----------------|-------------------|--------------|
| Packers | 78 | 6.1 | 14 | 22.5 |
| Opponent | 78 | 5.5 | 21 | 23.6 |
| *_loce if turnove | ar no fir | et downe or eco | rο | |

Game-Opening Drives

| - 1 | 9 | | | | | | |
|-----|--|--|---|--|--|--------------------------------------|--|
| | Pac | kers | | | Opp | onen | t |
| | Pts | FD | <u>Yds</u> | | Pts | FD | Yds |
| SF | 0 | 0 | 2 | | 0 | 0 | 8 |
| Was | 3 | 4 | 70 | | 0 | 1 | 20 |
| Cin | 0 | 2 | 34 | | 7 | 5 | 80 |
| Det | 3 | 5 | 72 | | 0 | 3 | 35 |
| Bal | 3 | 2 | 53 | | 0 | 0 | -10 |
| Cle | 7 | 2 | 40 | | 0 | 0 | 1 |
| Min | 7 | 6 | 90 | | 0 | 1 | 21 |
| Chi | | | | | | | |
| Phi | | | | | | | |
| NYG | | | | | | | |
| Min | | | | | | | |
| Det | | | | | | | |
| Atl | | | | | | | |
| Dal | | | | | | | |
| Pit | | | | | | | |
| Chi | | | | | | | |
| | 23 | 21 | 361 | | 7 | 10 | 155 |
| | SF Was Cin Det Bal Cle Min Chi Phi NYG Min Det Atl Dal Pit | Pac Pts SF 0 Was 3 Cin 0 Det 3 Bal 3 Cle 7 Min 7 Chi Phi NYG Min Det Atl Dal Pit Chi | Packers Pts FD SF 0 0 Was 3 4 Cin 0 2 Det 3 5 Bal 3 2 Cle 7 2 Min 7 6 Chi Phi NYG Min Det Atl Dal Pit Chi | Pac\text{Vector} Pts FD Yds SF 0 0 2 Was 3 4 70 Cin 0 2 34 Det 3 5 72 Bal 3 2 53 Cle 7 2 40 Min 7 6 90 Chi Phi NYG Min Det Atl Dal Pit Chi Chi Pit Chi | Packers Pts FD Yds SF 0 0 2 Was 3 4 70 Cin 0 2 34 Det 3 5 72 Bal 3 2 53 Cle 7 2 40 Min 7 6 90 Chi Phi NYG Min Det Atl Dal Pit Chi | Packers Opp Pts FD Yds Pts | Packers Oppowent Pts FD Yds Pts FD SF 0 0 2 0 0 Was 3 4 70 0 1 Cin 0 2 34 7 5 Det 3 5 72 0 3 Bal 3 2 53 0 0 Cle 7 2 40 0 0 Min 7 6 90 0 1 Chi Phi NYG Min N N Det Att D D N N Att D D N N N Pit C N N N N N N Att D N N N N N N N N N N N N N< |

Second-Half Opening Drives

| | | | Pac | kers | | Орр | onen | t |
|-------|----------|-----|------------|------|------------|-----|------|-----|
| Game | <u> </u> | | <u>Pts</u> | FD | <u>Yds</u> | Pts | FD | Yds |
| 9/8 | at | SF | 0 | 0 | 5 | 7 | 5 | 85 |
| 9/15 | | Was | 0 | 0 | -12 | 0 | 0 | 8 |
| 9/22 | at | Cin | 7 | 6 | 80 | 0 | 2 | 38 |
| 10/6 | | Det | 0 | 1 | 20 | 0 | 2 | 19 |
| 10/13 | at | Bal | 0 | 0 | 6 | 0 | 0 | -7 |
| 10/20 | | Cle | 0 | 3 | 40 | 0 | 0 | 9 |
| 10/27 | at | Min | 7 | 6 | 80 | 0 | 0 | -6 |
| 11/4 | | Chi | | | | | | |
| 11/10 | | Phi | | | | | | |
| 11/17 | at | NYG | | | | | | |
| 11/24 | | Min | | | | | | |
| 11/28 | at | Det | | | | | | |
| 12/8 | | Atl | | | | | | |
| 12/15 | at | Dal | | | | | | |
| 12/22 | | Pit | | | | | | |
| 12/29 | at | Chi | | | | | | |
| SEASO | NC | | 14 | 16 | 219 | 7 | 9 | 146 |

DRIVE STATISTICS

| YARDS-GAINED AN | A | LYSIS | S |
|------------------------|---|-------|---|
|------------------------|---|-------|---|

| | 1st Down | | 1st Down 2nd Down | | | 3rd Down | | 4th Down | | Season | | By Quarter | | | By Half | | | | | | | |
|-----------|----------|------------|-------------------|-----|------------|----------|------------|------------|-----|--------|------------|------------|------------|------------|---------|------------|-----|-----|------------|------------|------|----|
| | Att | <u>Yds</u> | Avg | Att | <u>Yds</u> | Avg | <u>Att</u> | <u>Yds</u> | Avg | Att | <u>Yds</u> | Avg | <u>Att</u> | <u>Yds</u> | Avg | <u>1st</u> | 2nd | 3rd | <u>4th</u> | <u>1st</u> | 2nd | OT |
| Packers | 212 | 1332 | 6.3 | 159 | 1013 | 6.4 | 97 | 677 | 7.0 | 5 | 50 | 10.0 | 473 | 3072 | 6.5 | 631 | 747 | 925 | 769 | 1378 | 1694 | 0 |
| Opponents | 182 | 1023 | 5.6 | 137 | 669 | 4.9 | 95 | 542 | 5.7 | 11 | 84 | 7.6 | 425 | 2318 | 5.5 | 401 | 532 | 581 | 804 | 933 | 1385 | 0 |

DRIVE ENGINEERING

| | Drives | Drives ended by | | | | | | | | | |
|-----------|---------|-----------------|----|-----|------|-----|------|----|-----|-----|----------------|
| QB | Started | TD | FG | MFG | PUNT | BLK | DOWN | TO | SAF | CLK | <u>Yielded</u> |
| A.Rodgers | 77 | 21 | 16 | 2 | 24 | 0 | 1 | 7 | 0 | 6 | 195 |
| No QB | 1 | 0 | 1 | 0 | 0 | 0 | 0 | 0 | 0 | 0 | 3 |
| Packers | 78 | 21 | 17 | 2 | 24 | 0 | 1 | 7 | 0 | 6 | 198 |
| Opponents | 78 | 18 | 7 | 3 | 35 | 0 | 4 | 7 | 0 | 4 | 144 |

RED-ZONE EFFICIENCY

| | Regular | Season |
|------------------------------|----------------|----------|
| | Packers | Opponent |
| Times Penetrated Opponent 20 | 28 | 22 |
| Total Scores | 24 | 20 |
| Touchdowns | 14 | 16 |
| Field Goals-Attempts | . 10-11 | 4-4 |
| Touchdown Percentage | 500 | .727 |
| Scoring Percentage | 857 | .909 |
| Turnovers | 1 | 0 |
| Downs | 0 | 2 |
| Missed Field Goals | 1 | 0 |
| Time Ran Out | 0 | 0 |
| Ended Not Trying To Score | 2 | 0 |
| Scores From Outside/At 20 | 14 | 5 |
| Touchdowns | 7 | 2 |
| Field Goals | 7 | 3 |

AVERAGE FIELD POSITION

| MULICIOL I ILLD I COITION | | |
|----------------------------------|---------|----------|
| | Regular | Season |
| | Packers | Opponent |
| Drives Started | 78 | 78 |
| Average Field Position | GB28 | OPP28 |
| Drives Started in Plus Territory | 10 | 7 |
| Scores | 6 | 5 |
| Touchdowns | 2 | 4 |
| Field Goals | 4 | 1 |
| Missed Field Goals | 0 | 1 |
| Punts | 2 | 0 |
| Turnovers | 1 | 0 |
| Turnover on Downs | 0 | 1 |
| Time Ran Out | 0 | 0 |
| Did Not Attempt to Score | 1 | 0 |
| Drives Started Inside Own 20 | 18 | 16 |

GOAL-TO-GO SITUATIONS, REGULAR SEASON

| | Summary | | | | | GTG Plays | | | | | |
|-----------|---------|-----------|------|----|-----|-----------|-----|------|-------|-----------|------|
| | Total | <u>TD</u> | Pct | FG | MFG | <u>TO</u> | CLK | DOWN | Plays | <u>TD</u> | Pct |
| Packers | 18 | 10 | .555 | 6 | 0 | 0 | 2 | 0 | 47 | 10 | .213 |
| Opponents | 12 | 8 | 667 | 2 | 0 | 0 | 0 | 2 | 34 | 8 | 235 |

2013 SUPERLATIVES

LONGEST RETURNS

Packers

| Type | Yards | Opp, Date | Player |
|---------|-------|------------------|------------|
| Punt | 93t | at Min, Oct. 27 | M.Hyde |
| Kickoff | 26 | vs. Cle, Oct. 20 | J.Franklin |
| Fumble | 24t | at Cin, Sept. 22 | M.Jennings |
| Punt | 23 | at Bal, Oct. 13 | M.Hyde |
| Kickoff | 21 | at Cin, Sept. 22 | J.Ross |

No. of returns 20-plus yards in length: 7 No. of returns 40-plus yards in length: 1

Opponent

| Type | Yards | Opp, Date | Player |
|------------------------|-------|------------------|-------------|
| <u>Type</u> Kickoff | 109t | at Min, Oct. 27 | C.Patterson |
| Kickoff | 86 | vs. Cle. Oct. 20 | T.Benjamin |
| Fumble | 58t | at Cin, Sept. 22 | T.Newman |
| Kickoff | 56 | vs. Clé, Oct. 20 | F.Whittaker |
| Kickoff | 51 | at Min. Oct. 27 | C.Patterson |

No. of returns 20-plus yards in length: 20 No. of returns 40-plus yards in length: 5

LONGEST PLAYS FROM SCRIMMAGE

| Packers | | | Oppo | nent | |
|--------------|---------|-----------------------|-------|---------|--------------------------|
| Yards | Opp. | Play | Yards | Opp. | <u>Play</u> |
| 83t | vs. Det | A.Rodgers to J.Jones | 63 | at Bal | J.Flacco to T.Doss |
| 76t | at. Min | A.Rodgers to J.Nelson | 59 | at Bal | J.Flacco to M.Brown |
| 67 | vs. Det | R.Cobb run | 45 | at Bal | J.Flacco to D.Clark |
| 64t | at Bal | A.Rodgers to J.Nelson | 44 | vs. Was | R.Griffin to P.Garcon |
| 57 | vs. Was | A.Rodgers to J.Jones | 43 | at SF | C.Kaepernick to A.Boldin |

Long run:

| 67 | vs. Det | R.Cobb |
|-----|---------|------------|
| 51 | at Cin | J.Franklin |
| 37 | at Bal | E.Lacy |
| 32t | vs. Was | J.Starks |
| 25t | at Min | J.Starks |

No. plays 20-plus yards: 35 No. plays 40-plus yards: 8

Long run:

| 32 | vs. Was | A.Morris |
|-----|---------|------------|
| 32 | vs. Was | A.Morris |
| 20 | vs. Det | R.Bush |
| 19t | at Min | C.Ponder |
| 17 | at Min | A Peterson |

No. plays 20-plus yards: 27 No. plays 40-plus yards: 5

MISCELLANEOUS

WEEKLY INACTIVES

11/28 at Detroit:

Atlanta:

Pittsburgh:

at Dallas:

at Chicago:

12/8

12/15

12/22

12/29

| at | San Francisco: | S.Barrington, B.Bostick, J.Boyd, M.Burnett, C.Hayward, N.Palmer, L.Taylor |
|----|----------------|---|
| | Washington: | J.Boyd, M.Burnett, J.Bush, C.Hayward, N.Palmer, L.Taylor, C.Wilson |
| at | Cincinnati: | J.Boyd, M.Burnett, J.Bush, C.Hayward, J.Kuhn, E.Lacy, L.Taylor |
| | Detroit: | B.Bostick, J.Boyd, C.Hayward, N.Palmer, J.Starks, G.Van Roten, C.Wilson |
| at | Baltimore: | J.Boyd, J.Bush, C.Hayward, B.Jones, C.Matthews, J.Starks, G.Van Roten |
| | Cleveland: | C.Hayward, B.Jones, J.Jones, C.Matthews, N.Perry, J.Starks, R.Taylor |
| at | Minnesota: | J.Finley, B.Jones, J.Jones, C.Matthews, J.Nixon, N.Perry, R.Taylor |
| | Chicago: | |
| | Philadelphia: | |
| at | N.Y. Giants: | |
| | Minnesota: | |
| | at at at | Washington: at Cincinnati: Detroit: at Baltimore: Cleveland: at Minnesota: Chicago: Philadelphia: at N.Y. Giants: |

SEASON TOTALS: C.Hayward (6), J.Boyd (5), M.Burnett (3), J.Bush (3), B.Jones (3), C.Matthews (3), N.Palmer (3), J.Starks (3), L.Taylor (3), B.Bostick (2), J.Jones (2), N.Perry (2), R.Taylor (2), G.Van Roten (2), C.Wilson (2), S.Barrington (1), J.Finley (1), J.Kuhn (1), E.Lacy (1), J.Nixon (1)

TIME SPENT IN THE LEAD

| | | _ | Packers | |
|-------|-----|-----------|------------------|----------|
| Oppo | ne | <u>nt</u> | . <u>In Lead</u> | Trailing |
| 9/8 | at | SF | 2:39 | 28:03 |
| 9/15 | | Was | 53:02 | 0:00 |
| 9/22 | at | Cin | 26:13 | 28:07 |
| 10/6 | | Det | 52:10 | 0:00 |
| 11/13 | at | Bal | 58:11 | 0:00 |
| 10/20 | | Cle | 57:22 | 0:00 |
| 10/27 | at | Min | 38:58 | 7:24 |
| 11/4 | | Chri | | |
| 11/10 | | Phi | | |
| 11/17 | at | NYG | | |
| 11/24 | | Min | | |
| 11/28 | at | Det | | |
| 12/8 | | Atl | | |
| 12/15 | at | Dal | | |
| 12/22 | | Pit | | |
| 12/29 | at | Chi | | |
| SEAS | 108 | ī | . 4:48:35 | 1:03:34 |
| SEAS | 108 | I AVG | 41:14 | 9:41 |

NON-OFFENSIVE SCORES

Packers (2): M.Jennings 24-yard fumble return at Cin, Sept. 22; M.Hyde 93-yard punt return at Min, Oct. 27

Opponent (2): T.Newman 58-yard fumble return at Cin, Sept. 22; C.Patterson 109-yard kickoff return at Min, Oct. 27

TWO-POINT CONVERSIONS

Packers (0-0):

Opponent (0-2):

PENALTIES AND REPLAY CHALLENGES

PENALTY STATISTICS

| <u> </u> | Packers Packers | Oppone |
|--|-----------------|--------|
| Times Penalized after Offensive Gain | 11 | 8 |
| Gains Wiped Out, Offensive Penalties | . 113 | 53 |
| Touchdowns Cost | 1 | 0 |
| Field Goals Cost | 0 | 0 |
| First Downs Lost | 3 | 1 |
| Intentional Grounding Penalties | 0 | 0 |
| Defensive Pass Interference, Times Flagged | 2 | 4 |
| Yards Given Up | 70 | 37 |
| Defensive 3rd/4th Down Flags (kept drive alive |) 6 | 7 |
| Kick/Punt Return Penalties | 4 | 5 |
| Return Yards Wiped Out | 6 | 4 |

Touchdowns nullified — GREEN BAY (1): A.Rodgers 10-yard pass to J.Nelson vs. Was (Sept. 15)

OPPONENTS (0):

2013 REPLAY CHALLENGES

PACKERS (0/1)

| Date, Opp. | Initial Ruling | Ruling |
|---------------|-------------------------------|--------------------|
| 10/20 vs. Cle | C.Ogbonnava 1 run. first down | Upheld, first down |

OPPONENTS (3/3)

| Date. | <u>, Opp.</u> | Initial Ruling | Ruling |
|-------|---------------|---|-----------------|
| 9/15 | vs. Was | R.Griffin 5 pass to P.Garcon, short of goal line | Reversed, TD |
| 9/15 | vs. Was | R.Griffin incomplete pass to S.Moss | Reversed, TD |
| 9/22 | at Cin | A.Rodgers 12 pass to R.Cobb, first down Reversed, short | of line to gain |

REPLAY ASSISTANT (2/2)

| Last | Last two minutes of the half, overtime, turnovers and scoring plays | | | | | | | | | | | |
|------|---|---|--------------|--|--|--|--|--|--|--|--|--|
| Date | , Opp. | Initial Ruling | Ruling | | | | | | | | | |
| 9/15 | vs. Was | A.Robinson fumble recovered by B.Jones Reversed, A.Robinson dow | n by contact | | | | | | | | | |
| 10/6 | vs. Det | A.Rodgers 27 pass to J.Jones TD Reversed, J.Jones of | ut of bounds | | | | | | | | | |

2013 PENALTIES ACCEPTED (47)

OFFENSE (23)
Holding (14) — J.Sitton (2) at SF (Sept. 8), at Bal (Oct. 13); D.Bakhtiari vs. Was (Sept. 15), at Cin (Sept. 22), vs. Det (Oct. 6), at Bal (Oct. 13), vs. Cle (Oct. 20); E.Dietrich-Smith vs. Was (Sept. 15); J.Boykin vs. Det (Oct. 6), J.Finley at Bal (Oct. 13); D.Barclay vs. Cle (Oct. 20), at Min (Oct. 27); A.Quarless vs. Cle (Oct. 20)

False Start (5) — D.Barclay vs. Was (Sept. 15), vs. Det (Oct. 6); R.Cobb vs. Det (Oct. 6); T.Lang at Bal (Oct. 13); J.Finley vs. Cle (Oct. 20)

Delay Of Game (1) - A.Rodgers vs. Det (Oct. 6)

Face Mask (1) — D.Bakhtiari at Min (Oct.

Illegal Use of Hands (1) — J.Sitton at SF (Sept. 8)

Personal Foul (1) — T.Lang at Bal (Oct.

DEFENSE (13)

Unnecessary Roughness (5) -N.Perry at Cin (Sept. 22); T.Williams at Cin (Sept. 22), vs. Cle (Oct. 20); J.McMillian vs. Det (Oct. 6); D.Jones at Min (Oct. 27)

Holding (2) — S.Shields at Bal (Oct. 13); T.Williams at Bal (Oct. 13)

Offside (2) - M.Neal at Bal (Oct. 13), vs. Cle (Oct. 20)

Pass Interference (2) — T.Williams (2) at Min (Oct. 27)

Face Mask (1) — A.Hawk vs. Cle (Oct. 20)

Illegal Contact (1) — S.Shields vs. Det (Oct. 6)

SPECIAL TEAMS (11)

Holding (3) — Team at SF (Sept. 8); D.House vs. Det (Oct. 6); A.Mulumba vs. Det (Oct. 6)

Illegal Block (2) — M.Daniels at SF (Sept. 8); J.Stoneburner at Min (Oct. 27)

Unnecessary Roughness (2) -R.Francois vs. Was (Sept. 15); R.Taylor at Cin (Sept. 22)

Illegal Formation (1) - M.Jennings vs. Det (Oct. 6)

Ineligible Man Downfield (1) -A.Quarless vs. Cle (Oct. 20)

Roughing the Kicker (1) -J.Stoneburner vs. Cle (Oct. 20)

Unsportsmanlike Conduct (1) — J.Jolly vs. Cle (Oct. 20)

WEEKLY INDIVIDUAL STATISTICAL LEADERS

PACKERS WEEKLY LEADERS

| | | | Rush | | | | | | | | Receivi | ing | | | | | | | | | | | |
|-------|------|----------------|-------------|---|-----------|-----|----------|----|------------|-----|-------------|-----|--------------|-------|-------------|---------|---------------|---|--|--|--|--|--|
| | | | Scoring | | Passing | | Carries | | Yards | : | Reception | ns | <u>Yards</u> | ; | Tackles (| Solo) | Sacks | | | | | | |
| 9/8 | at S | San Francisco: | 4 tied with | 6 | A.Rodgers | 333 | E.Lacy | 14 | : E.Lacy | 41 | 2 tied with | 7 | J.Nelson | 130 : | B.Jones ` | 14 (10) | : 2 tied with | 1 | | | | | |
| 9/15 | | Washington: | J.Nelson 1 | 2 | A.Rodgers | 480 | J.Starks | 20 | J.Starks | 132 | J.Jones | 11 | J.Jones | 178 : | S.Shields | 9 (8) | : D.House | 1 | | | | | |
| 9/22 | at | Cincinnati: | M.Crosby 1 | 2 | A.Rodgers | 244 | J.Starks | 14 | J.Franklin | 103 | J.Nelson | 8 | J.Nelson | 93 : | 2 tied with | 13 | : 4 tied with | 1 | | | | | |
| 10/6 | | Detroit: | M.Crosby 1 | 6 | A.Rodgers | 274 | E.Lacy | 23 | E.Lacy | 99 | J.Finley | 6 | J.Jones | 127 | A.Hawk | 12 (9) | N.Perry | 2 | | | | | |
| 10/13 | at | Baltimore: | M.Crosby 1 | 3 | A.Rodgers | 315 | E.Lacy | 23 | E.Lacy | 120 | 2 tied with | 4 | J.Nelson | 113 | A.Hawk | 12 (9) | : A.Hawk | 3 | | | | | |
| 10/20 | | Cleveland: | M.Crosby | 7 | A.Rodgers | 260 | E.Lacy | 22 | E.Lacy | 82 | J.Boykin | 8 | J.Boykin | 103 | 2 tied with | 14 | 3 tied with | 1 | | | | | |
| 10/27 | at | Minnesota: | M.Crosby 1 | 4 | A.Rodgers | 285 | E.Lacy | 29 | E.Lacy | 94 | J.Nelson | 7 | J.Nelson | 123 | M.Burnett | 9 (7) | : M.Daniels | 2 | | | | | |
| 11/4 | | Chicago: | | | | | | | | | | | | | | | : | | | | | | |
| 11/10 | | Philadelphia: | | | | | | | : | | | | | : | | | : | | | | | | |
| 11/17 | at | N.Y. Giants: | | | : | | | | : | | | | | : | | | : | | | | | | |
| 11/24 | | Minnesota: | | | : | | | | : | | | | | : | | | : | | | | | | |
| 11/28 | at | Detroit: | | | : | | | | : | | | | | : | | | : | | | | | | |
| 12/8 | | Atlanta: | | | : | | | | : | | | | | : | | | : | | | | | | |
| 12/15 | at | Dallas: | | | : | | | | : | | | | | : | | | : | | | | | | |
| 12/22 | | Pittsburgh: | | | : | : | | | : | | | | | : | | | : | | | | | | |
| 12/29 | at | Chicago: | | | | | • | | : | | • | | | : | | | : | | | | | | |
| | | | | | | | | | | | | | | | | | | | | | | | |

OPPONENTS WEEKLY LEADERS

| | | | | | | | | | Rush | | Receiving | | | | | | |
|-------|------|----------------|-------------------------------|------|--------------|-----------|-------------|-------|--------------|------------|-------------|-------|-------------|-------|-------------|---------|-----------------|
| | | | Scoring Passing Carries Yards | | | Reception | ons: | Yards | : | Tackles (S | iolo) | Sacks | | | | | |
| 9/8 | at S | San Francisco: | V.Davis | 12 : | C.Kaepernick | 412 | F.Gore | 21 | F.Gore | 44 | A.Boldin | 13 : | A.Boldin | 208: | N.Bowman | 8 (7) | A.Smith 1.5 |
| 9/15 | | Washington: | 3 tied with | 6: | R.Griffin | 320: | A.Morris | 13 | : A.Morris | 107: | P.Garcon | 8: | P.Garcon | 143 : | R.Doughty | 9 (5) | R.Kerrigan 2 |
| 9/22 | at | Cincinnati: | 5 tied with | 6: | A.Dalton | 235: | 2 tied with | 10 | G.Bernard | 50 : | 4 tied with | 4 : | M.Sanu | 68 : | V.Burfict | 11 (10) | : M.Johnson 1.5 |
| 10/6 | | Detroit: | K.Durham | 6: | M.Stafford | 262 : | R.Bush | 13 | R.Bush | 44 : | 4 tied with | 4 : | B.Pettigrew | 59 : | D.Levy | 14 (11) | 2 tied with 0.5 |
| 10/13 | at | Baltimore: | 2 tied with | 6 : | J.Flacco | 342 : | R.Rice | 14 | R.Rice | 34 : | 2 tied with | 4 : | T.Doss | 99 : | 3 tied with | 10 | E.Dumervil 2 |
| 10/20 | | Cleveland: | B.Cundiff | 7 : | B.Weeden | 149 | W.McGahee | 11 | : W.McGahee | 39 : | J.Cameron | 7 : | J.Cameron | 55 : | T.Ward | 11 (9) | 2 tied with 0.5 |
| 10/27 | at | Minnesota: | B.Walsh | 7 : | C.Ponder | 145 | A.Peterson | 13 | : A.Peterson | 60 : | K.Rudolph | 4 : | K.Rudolph | 51 : | E.Henderson | 14 (7) | 2 tied with 1 |
| 11/4 | | Chicago: | | : | | : | | | : | : | | : | | : | | | : |
| 11/10 | | Philadelphia: | | : | | : | | | : | : | | : | | : | | | : |
| 11/17 | at | N.Y. Giants: | | : | | : | | | : | : | | : | | : | | | : |
| 11/24 | | Minnesota: | | : | | : | | | | : | | | | | | | : |
| 11/28 | at | Detroit: | | | | | | | | | | | | | | | : |
| 12/8 | | Atlanta: | | | | | | | | : | | : | | : | | | |
| 12/15 | at | Dallas: | | : | | | | | : | | | : | | : | | | : |
| 12/22 | | Pittsburgh: | | : | | : | | | : | : | | : | | : | | | : |
| 12/29 | at | Chicago: | | : | | : | | | : | : | | : | | : | | | : |
| | | | | | | | | | | | | | | | | | |

TURNOVER STATISTICS AND NOTES

| TAI | TAKEAWAY ANALYSIS | | | | | | | | | | | | | | |
|------------|-------------------|------------|---|---|------------|---|------|----|------|------|--|--|--|--|--|
| | Р | acker | s | P | acker | s | | | | | | | | | |
| | | Take | | | Give | | | | | | | | | | |
| | | Aways | | 4 | Aways | 6 | | | NFC | NFL | | | | | |
| | | <u>Fum</u> | | | <u>Fum</u> | | Diff | | Rank | Rank | | | | | |
| SF | 0 | 0 | 0 | 1 | 1 | 2 | -2 | -2 | 14t | 25t | | | | | |
| WAS | 1 | 0 | 1 | 0 | 1 | 1 | 0 | -2 | 14t | 25t | | | | | |
| Cin | 1 | 3 | 4 | 2 | 2 | 4 | 0 | -2 | 12t | 22t | | | | | |
| BYE | - | - | - | - | - | - | - | - | 13t | 21t | | | | | |
| DET | 0 | 0 | 0 | 0 | 0 | 0 | 0 | -2 | 14t | 23t | | | | | |
| Bal | 0 | 1 | 1 | 1 | 1 | 2 | -1 | -3 | 15 | 25t | | | | | |
| CLE | 1 | 0 | 1 | 0 | 0 | 0 | 1 | -2 | 12t | 20t | | | | | |
| Min | 0 | 0 | 0 | 0 | 0 | 0 | 0 | -2 | 12t | 20t | | | | | |
| CHI | 0 | 0 | 0 | 0 | 0 | 0 | 0 | 0 | 0 | 0 | | | | | |
| PHI | 0 | 0 | 0 | 0 | 0 | 0 | 0 | 0 | 0 | 0 | | | | | |
| NYG | 0 | 0 | 0 | 0 | 0 | 0 | 0 | 0 | 0 | 0 | | | | | |
| MIN | 0 | 0 | 0 | 0 | 0 | 0 | 0 | 0 | 0 | 0 | | | | | |
| Det | 0 | 0 | 0 | 0 | 0 | 0 | 0 | 0 | 0 | 0 | | | | | |
| ATL | 0 | 0 | 0 | 0 | 0 | 0 | 0 | 0 | 0 | 0 | | | | | |
| Dal | 0 | 0 | 0 | 0 | 0 | 0 | 0 | 0 | 0 | 0 | | | | | |
| PIT | 0 | 0 | 0 | 0 | 0 | 0 | 0 | 0 | 0 | 0 | | | | | |
| <u>Chi</u> | 0 | 0 | 0 | 0 | 0 | 0 | 0 | 0 | 0 | 0 | | | | | |
| Total | 3 | 4 | 7 | 4 | 5 | 9 | -2 | -2 | 12t | 20t | | | | | |

HOME GAMES UPPERCASED IN BOLD

| ı | Takeaway Breakdown | |
|---|-----------------------------|----------|
| ı | | Opponent |
| ı | Total | 9 |
| ı | Interceptions 3 | 4 |
| ı | Fumble Rec 4 | 2 |
| ı | Fumble resulting in t'back0 | 1 |
| ı | Muffed Punt Rec 0 | 2 |
| ı | Points off Turnovers 23 | 28 |
| ı | Touchdowns 2 | 4 |
| ı | Field Goals3 | 0 |
| ı | Didn't attempt score 0 | i |

TOUCHDOWN RETURNS
Packers (1): M.Jennings 24-yard fumble return at Cin, Sept. 22

Opponent (1): T.Newman 58-yard fumble return at

| Nem Record |
|--|
| 3 turnover margin |
| 2 turnover margin |
| 1 turnover margin |
| 1 turnover margin |
| turnover margin |
| turnover margin |
| turnover margin |
| Lturnover margin |
| cording 0 takeaways |
| cording 1 takeaway |
| cording 2 takeaways 0-0 cording 3 takeaways 0-0 cording 4 takeaways 0-1 cording 5 takeaways 0-0 cording 0 giveaways 3-0 cording 1 giveaway 1-0 cording 2 giveaways 1-1 cording 3 giveaways 0-0 |
| cording 3 takeaways |
| cording 4 takeaways |
| cording 5 takeaways 0-0 cording 0 giveaways 3-0 cording 1 giveaway 1-0 cording 2 giveaways 1-1 cording 3 giveaways 0-0 |
| cording 0 giveaways 3-0 cording 1 giveaway 1-0 cording 2 giveaways 1-1 cording 3 giveaways 0-0 |
| cording 1 giveaway 1-0 cording 2 giveaways 1-1 cording 3 giveaways 0-0 |
| cording 2 giveaways 1-1 cording 3 giveaways 0-0 |
| cording 3 giveaways 0-0 |
| |
| cording 4 giveaways 0-1 |
| |
| cording 5 giveaways 0-0 |
| cording 0 interceptions 3-1 |
| cording 1 interception 2-1 |
| cording 2 interceptions 0-0 |
| cording 3 interceptions 0-0 |
| cording 4 interceptions 0-0 |
| urrendering 0 interceptions 4-0 |
| urrendering 1 interception 1-1 |
| urrendering 2 interceptions 0-1 |
| urrendering 3 interceptions0-0 |
| covering 0 fumbles 4-1 |
| covering 1 fumble 1-0 |
| covering 2 fumbles 0-0 |
| covering 3 fumbles 0-1 |
| sing 0 fumbles3-0 |
| sing 1 fumble2-1 |
| sing 2 fumbles0-1 |
| sing 3 fumbles0-0 |

TAKEAWAY SUMMARY (7)

| 9/8 | at : | San Francisco: | None |
|-------|------|----------------|---|
| 9/15 | | Washington: | M.Neal (interception) |
| 9/22 | at | Cincinnati: | A.Hawk (fumble recovery), M.Jennings (fumble recovery), B.Jones (fumble recovery), S.Shields (interception) |
| 10/6 | | Detroit: | None |
| 10/13 | at | Baltimore: | D.Jones (fumble recovery) |
| 10/20 | | Cleveland: | D.House (interception) |
| 10/27 | at | Minnesota: | None |
| 11/4 | | Chicago: | |
| 11/10 | | Philadelphia: | |
| 11/17 | at | N.Y. Giants: | |
| 11/24 | | Minnesota: | |
| 11/28 | at | Detroit: | |
| 12/8 | | Atlanta: | |
| 12/15 | at | Dallas: | |

Chicago: SEASON TOTALS: A. Hawk 1 (fumble recovery), D.House 1 (interception), M.Jennings 1 (fumble recovery), B.Jones 1 (fumble recovery), M.Neal 1 (interception), S.Shields 1 (interception)

Note: Only fumbles lost are credited. Fumbles in which the team maintained possession are not included.

GIVEAWAY SUMMARY (9)

Pittsburgh:

12/22

12/29 at

| 9/8 | at | San Francisco | : E.Lacy (fumble), A.Rodgers (interception) |
|-------|------|---------------|--|
| 9/15 | | Washington: | J.Jones (fumble) |
| 9/22 | at | Cincinnati: | A.Rodgers 2 (two interceptions), J.Franklin (fumble), J.Ross (muffed kickoff) |
| 10/6 | | Detroit: | None |
| 10/13 | at | Baltimore: | J.Kuhn (muffed punt), A.Rodgers (interception) |
| 10/20 | | Cleveland: | None |
| 10/27 | at | Minnesota: | None |
| 11/4 | | Chicago: | |
| 11/10 | | Philadelphia: | |
| 11/17 | at | N.Y. Giants: | |
| 11/24 | | Minnesota: | |
| 11/28 | at | Detroit: | |
| 12/8 | | Atlanta: | |
| 12/15 | at | Dallas: | |
| 12/22 | | Pittsburgh: | |
| 12/29 | at | Chicago: | |
| SEAS | ON 1 | TOTALS: A.B. | dgers 4 (four intercentions) J. Franklin 1 (fumble) J. Jones 1 (fumble), J. Kuhn 1 (muffed nunt) F |

TAKEAWAY POINTS Packers (23)

| Date | Opp. | Turnover | Result | Points |
|-------------|---------|--------------|--------|---------------|
| 9/22 | at Cin | Interception | FG | 3 |
| 9/22 | at Cin | Fumble | TD | 7 |
| 9/22 | at Cin | Fumble | FG | 3 |
| 10/13 | at Bal | Fumble | FG | 3 |
| 10/20 | vs. Cle | Interception | TD | 7 |
| | | | | |

Opponent (28)

| Opp. | Turnover | Result | Points 2 4 1 |
|--------|---------------------------|--|---|
| at SF | Fumble | TD | 7 |
| at Cin | Muffed Kickoff | TD | 7 |
| at Cin | Interception | TD | 7 |
| at Cin | Fumble | TD | 7 |
| | at SF at Cin at Cin | at SF Fumble at Cin Muffed Kickoff at Cin Interception | at SF Fumble TD at Cin Muffed Kickoff TD at Cin Interception TD |

SEASON TOTALS: A.Rodgers 4 (four interceptions), J.Franklin 1 (fumble), J.Jones 1 (fumble), J.Kuhn 1 (muffed punt), E.Lacy 1 (fumble), J.Ross 1 (muffed kickoff)

REGULAR-SEASON PLAYER PARTICIPATION

| NFL WEEK | 1 | 2 | 3 | 5_ | 6 | 7 | 8 | 9 | 10 | 11 | 12 | 13 | 14 | 15 | 16 | 17 | Season Totals - |
|-----------------------------------|------------------|-------------------|----------------|-------------------|------------|----------------|-------------------|-----|-----|--------|-----|--------|-----|--------|-----|--------|--------------------|
| <u>Player</u> | at SF | WAS | at CIN | DET | at BAL | CLE | at MIN | CHI | PHI | at NYG | MIN | at DET | ATL | at DAL | PIT | at CHI | GP GS DNP INA |
| Adams, Aaron | PS | PS | PS | PS | PS | PS | PS | | | | | | | | | | |
| Aiyewa, Victor | | | | | | PS | PS | | | | | | | | | | 7 7 0 0 |
| Bakhtiari, David Banjo, Chris | LT SUB | LT SUB | LT SS | LT SUB | LT SUB | LT SUB | LT SUB | | | | | | | | | | 7 1 0 0 |
| Barclay, Don | RT | RT | RT | RT | RT | RT | RT | | | | | | | | | | 7 7 0 0 |
| Barrington, Sam | INA | SUB | SUB | SUB | SUB | SUB | SUB | | | | | | | | | | 6 0 0 1 |
| Bostick, Brandon | INA | SUB | SUB | INA | SUB | SUB | SUB | | | | | | | | | | 5 0 0 2 |
| Boyd, Josh | INA | INA | INA | INA | INA | SUB | SUB | | | | | | | | | | 2 0 0 5 |
| Boykin, Jarrett | SUB | SUB | SUB | SUB | SUB | WR | WR | | | | | | | | | | 7 2 0 0 |
| Bulaga, Bryan | IR | IR | IR | IR | IR | IR | IR | | | | | | | | | | |
| Burnett, Morgan | INA | INA | INA | SS | SS | SS | SS | | | | | | | | | | 4 4 0 3 |
| Bush, Jarrett | SUB | INA | INA | SUB | INA | DNP | SUB | | | | | | | | | | 3 0 1 3 |
| Cobb, Randall | WR | SUB | WR | WR | WR | IR-DFR | IR-DFR | | | | | | | | | | 5 4 0 0 |
| Collins, Bryan | PS | PS | PS | PS | PS | PS | PS | | | | | | | | | | |
| Crosby, Mason | SUB | SUB | SUB | SUB | SUB | SUB | SUB | | | | | | | | | | 7 0 0 0 |
| Cunningham, Seder | | IR | IR | IR | IR | IR | IR | | | | | | | | | | 7 0 0 0 |
| Daniels, Mike | SUB | SUB | SUB | SUB | SUB | SUB | SUB | | | | | | | | | | 7 0 0 0 7 7 0 0 |
| Dietrich-Smith, Eva | n C IR | C IR | C IR | C IR | C IR | C IR | C IR | | | | | | | | | | 7 7 0 0 |
| Dorsey, Kevin Dunn, Reggie | in | in - | in - | PS | In - | PS | in - | | | | | | | | | | |
| Finley, Jermichael | TE | SUB | TE | TE | TE | TE | INA | | | | | | | | | | 6 5 0 1 |
| Francois, Robert | SUB | SUB | SUB | SUB | IR | IR | IR | | | | | | | | | | 4 0 0 0 |
| Franklin, Johnathan | | SUB | SUB | SUB | SUB | SUB | SUB | | | | | | | | | | 7 0 0 0 |
| Gerhart, Garth | - | - | - | - | PS | PS | PS | | | | | | | | | | |
| Goode, Brett | SUB | SUB | SUB | SUB | SUB | SUB | SUB | | | | | | | | | | 7 0 0 0 |
| Harris, DuJuan | IR | IR | IR | IR | IR | IR | IR | | | | | | | | | | |
| Harper, Chris | - | - | - | - | - | SUB | SUB | | | | | | | | | | 2 0 0 0 |
| Hawk, A.J. | BLB | BLB | BLB | BLB | BLB | BLB | BLB | | | | | | | | | | 7 7 0 0 |
| Hayward, Casey | INA | INA | INA | INA | INA | INA | SUB | | | | | | | | | | 1 0 0 6 |
| Hill, Michael | PS | PS | PS | SUB | SUB | - | PS | | | | | | | | | | 2 0 0 0 |
| House, Davon | SUB | SUB | SUB | 3CB | SUB | SUB | SUB | | | | | | | | | | 7 1 0 0 |
| Hyde, Micah | SUB | SUB | 3CB | SUB | SUB | SUB | SUB | | | | | | | | | | 7 1 0 0 7 7 0 0 |
| Jennings, M.D. | FS | FS | FS | FS | FS - | FS - | FS - | | | | | | | | | | 7 7 0 0 |
| Johnson, Charles Jolly, Johnny | PS RDE | PS RDE | PS SUB | PS SUB | RDE | RDE | RDE | | | | | | | | | | 7 5 0 0 |
| Jones, Brad | MLB | MLB | MLB | MLB | INA | INA | INA | | | | | | | | | | 4 4 0 3 |
| Jones, Datone | SUB | SUB | SUB | SUB | SUB | SUB | SUB | | | | | | | | | | 7 0 0 0 |
| Jones, James | 3WR | WR | 3WR | 3WR | 3WR | INA | INA | | | | | | | | | | 5 5 0 2 |
| Kuhn, John | SUB | FB | INA | SUB | SUB | SUB | FB | | | | | | | | | | 6 2 0 1 |
| Lacy, Eddie | RB | RB | INA | RB | RB | RB | RB | | | | | | | | | | 6 6 0 1 |
| Lang, T.J. | RG | RG | RG | RG | RG | RG | RG | | | | | | | | | | 7 7 0 0 |
| Lattimore, Jamari | SUB | SUB | SUB | SUB | MLB | MLB | MLB | | | | | | | | | | 7 3 0 0 |
| Masthay, Tim | SUB | SUB | SUB | SUB | SUB | SUB | SUB | | | | | | | | | | 7 0 0 0 |
| Matthews, Clay | ROLB | ROLB | ROLB | ROLB | INA | INA | INA | | | | | | | | | | 4 4 0 3 |
| McMillian, Jerron | SS | SS | SUB | SUB | SUB | SUB | SUB | | | | | | | | | | 7 2 0 0 |
| Mulumba, Andy | SUB | SUB | SUB | SUB | SUB | LOLB | SUB | | | | | | | | | | 7 1 0 0 7 3 0 0 |
| Neal, Mike Nelson, Jordy | SUB WR | SUB WR | SUB WR | LOLB WR | LOLB WR | SUB WR | LOLB WR | | | | | | | | | | 7 7 0 0 |
| Newhouse, Marshal | | SUB | SUB | SUB | SUB | SUB | SUB | | | | | | | | | | 7 0 0 0 |
| Nixon, James | PS | PS | PS | PS | SUB | SUB | INA | | | | | | | | | | 2 0 0 1 |
| Palmer, Nate | INA | INA | SUB | INA | SUB | ROLB | ROLB | | | | | | | | | | 4 2 0 3 |
| Perry, Nick | LOLB | LOLB | LOLB | SUB | ROLB | INA | INA | | | | | | | | | | 5 4 0 2 |
| Pickett, Ryan | NT | NT | NT | NT | NT | NT | NT | | | | | | | | | | 7 7 0 0 |
| Quarless, Andrew | SUB | TE | SUB | SUB | SUB | 2TE | TE | | | | | | | | | | 7 3 0 0 |
| Raji, B.J. | LDE | LDE | LDE | LDE | LDE | LDE | LDE | | | | | | | | | | 7 7 0 0 |
| Richardson, Sean | PUP | PUP | PUP | PUP | PUP | PUP | PUP | | | | | | | | | | |
| Rodgers, Aaron | QB | QB | QB | QB | QB | QB | QB | | | | | | | | | | 7 7 0 0 |
| Ross, Jeremy | SUB | SUB | SUB | | | | | | | | | | | | | | 3 0 0 0 |
| Sherrod, Derek | PUP | PUP | PUP | PUP | PUP | PUP | PUP | | | | | | | | | | |
| Shields, Sam | RCB | RCB | RCB | RCB | RCB | RCB | RCB | | | | | | | | | | 7 7 0 0 7 7 0 0 |
| Sitton, Josh Starks, James | LG SUB | L G SUB | LG RB | L G INA | LG INA | LG INA | L G SUB | | | | | | | | | | 7 7 0 0 4 1 0 3 |
| Stoneburner, Jake | PS | PS | PS | PS | PS | SUB | SUB | | | | | | | | | | 2 0 0 0 |
| Taylor, Lane | INA | INA | INA | SUB | SUB | SUB | SUB | | | | | | | | | | 4 0 0 3 |
| Taylor, Ryan | SUB | SUB | SUB | SUB | SUB | INA | INA | | | | | | | | | | 5 0 0 2 |
| Tolzien, Scott | PS | PS | PS | PS | PS | PS | PS | | | | | | | | | | |
| Tretter, JC | PUP | PUP | PUP | PUP | PUP | PUP | PUP | | | | | | | | | | |
| Van Roten, Greg | SUB | SUB | SUB | INA | INA | IR | IR | | | | | | | | | | 3 0 0 2 |
| Walker, Tyrone | - | - | - | - | - | PS | PS | | | | | | | | | | |
| Wallace, Seneca | DNP | DNP | DNP | DNP | DNP | DNP | DNP | | | | | | | | | | 0 0 7 0 |
| White, Myles | PS | PS | PS | PS | PS | SUB | SUB | | | | | | | | | | 2 0 0 0 |
| Williams, Tramon | LCB | LCB | LCB | LCB | LCB | LCB | LCB | | | | | | | | | | 7 7 0 0 |
| Wilson, C.J. | SUB | INA | SUB | INA | SUB | SUB | SUB | | | | | | | | | | 5 0 0 2 |
| Worthy, Jerel | PUP | PUP | PUP | PUP | PUP | PUP | PUP | | | | | | I | | | | |
| | | | | | | | | | | | | | | | | | |

STARTERS IN BOLD AT POSITION; DNP — Did not play; INA — Inactive; IR — Injured reserve; IR-DFR — Injured Reserve/Designated for return; PUP — Reserve/Physically unable to perform; PS — Practice squad; SUB — Substitute; 2TE — Started as second tight end; 3WR — Started as third wide receiver; 3CB — Started as third cornerback

SEASON-HIGHS/W-L BREAKDOWN

INDIVIDUAL

Longest Scoring Run — 32, J.Starks, Sept. 15 vs. Washington Longest Non-Scoring Run — 67, R.Cobb, Oct. 6 vs. Detroit

Longest Scoring Pass — 83, A.Rodgers to J.Jones, Oct. 6 vs. Detroit Longest Non-Scoring Pass — 57, A. Rodgers to J.Jones, Sept. 15 vs. Washington

Longest Kickoff Return — 26, J.Franklin, Oct. 20 vs. Cleveland Longest Punt Return — 93t, M.Hyde, Oct. 27 at Minnesota Longest Interception Return — 11, D.House, Oct. 20 vs. Cleveland Longest Fumble Return — 24t, M.Jennings, Sept. 22 at Cincinnati

Longest Punt — 61, T.Masthay, Oct. 13 at Baltimore

Longest Field Goal — 52, M.Crosby, Oct. 6 vs. Detroit Most Field Goals Attempted — 5, twice, most recently M.Crosby Oct. 13 at Baltimore Most Field Goals Made — 5, M.Crosby, Oct. 6 vs. Detroit

Most Touchdowns — 2, twice, most recently J.Nelson, Oct. 27 at Minnesota

Most Rushing Attempts — 29, E.Lacy, Oct. 27 at Minnesota Most Rushing Yards — 132, J.Starks, Sept. 15 vs. Washington

Most Passing Attempts — 43, A.Rodgers, Sept. 22 at Cincinnati Most Completions — 34, A.Rodgers, Sept. 15 vs. Washington Most Passing Yards — 480, A.Rodgers, Sept. 15 vs. Washington Most Touchdown Passes — 4, A.Rodgers, Sept. 15 vs. Washington

Most Receptions — 11, J.Jones, Sept. 15 vs. Washington Most Receiving Yards — 178, J.Jones, Sept. 15 vs. Washington

Most Total Yards from Scrimmage — 178, J.Jones, Sept. 15 vs. Washington

Most Defensive Interceptions - 1, three times, most recently D.House, Oct. 20 vs. Cleveland Most Tackles — 14, three times, most recently A.Hawk and J.Lattimore, Oct. 20 vs. Cleveland Most Solo Tackles — 11, J.Lattimore, Oct. 20 vs. Cleveland Most Sacks — 3, A.Hawk, Oct. 13 at Baltimore Most Passes Defensed — 4, S.Shields, Sept. 15 vs. Washington

<u>TEAM</u>

Offensive Most..

First Downs — 28, Sept. 15 vs. Washington Rushing Attempts — 42, Oct. 27 at Minnesota

Rushing Yards — 182, twice, most recently Oct. 27 at Minnesota Pass Attempts — 43, Sept. 22 at Cincinnati

Completions — 34, Sept. 15 vs. Washington

TDs Thrown — 4, Sept. 15 vs. Washington Ints. Thrown — 2, Sept. 22 at Cincinnati

Net Passing Yards — 441, Sept. 15 vs. Washington Offensive Plays — 77, Sept. 22 at Cincinnati

Total Offense — 580, Sept. 15 vs. Washington

Time of Possession — 40:54, Oct. 27 at Minnesota

Turnovers — 4, Sept. 22 at Cincinnati

Fumbles — 2, three times, most recently Oct, 13 at Baltimore

Fumbles Lost — 2, Sept. 22 at Cincinnati

Longest Scoring Drives

Plays — 17, Oct. 27 at Minnesota Yards — 92, Sept. 22 at Cincinnati

Time — 8:24, Oct. 27 at Minnesota

Shortest Scoring Drives

Plays — 1, Oct. 13 at Baltimore

Yards — 0, Oct. 13 at Baltimore

Time — 0:02, Oct. 13 at Baltimore

Defensive Fewest...

First Downs Allowed - 15, twice, most recently Oct. 27 at Minnesota

Rushing Att. Allowed — 17, Sept. 15 vs. Washington Rushing Yards Allowed — 47, Oct. 13 at Baltimore

Pass Att. Allowed — 21, Oct. 27 at Minnesota

Pass Comp. Allowed — 14, Oct. 27 at Minnesota

Net Passing Yards Allowed — 132, Oct. 27 at Minnesota

Total Plays Allowed — 43, Oct. 27 at Minnesota Total Yards Allowed — 216, Oct. 20 vs. Cleveland

Defensive Most..

Takeaways — 4, Sept. 22 at Cincinnati

Interceptions — 1, three times, most recently Oct. 20 vs. Cleveland

Fumbles Forced — 3, Sept. 22 at Cincinnati Fumbles Recovered — 3, Sept. 22 at Cincinnati

Passes Defensed — 11, Oct. 6 vs. Detroit

Sacks - 5, twice, most recently Oct. 13 at Baltimore

| 2013 | regular se | ason | 2012 | regular se | ason | 2011 r | egular sea | son | 1992-pro | | |
|--|------------|----------|-------------|------------|----------------|--------------|------------|----------------|----------|-------|---------|
| <u>Home</u> | Road | Overall: | <u>Home</u> | Road | <u>Overall</u> | : Home | Road | <u>Overall</u> | : Home | Road | Overall |
| Overall | 2-2 | 5-2 | 7-1 | 4-4 | 11-5 | : 8-0 | 7-1 | 15-1 | 132-39 | 89-85 | 219-124 |
| On Grass | 0-1 | 3-1 | 7-1 | 2-0 | 9-1 | 8-0 | 3-1 | 11-1 | 132-39 | 48-33 | 180-72 |
| On Artificial Surfaces | 2-1 | 2-1 | 0-0 | 2-4 | 2-4 | 0-0 | 4-0 | 4-0 | 0-0 | 39-52 | 39-52 |
| In Open-Air Stadiums | 1-2 | 4-2 | 7-1 | 1-2 | 8-3 | 8-0 | 3-1 | 10-1 | 132-39 | 53-53 | 186-92 |
| In Indoor Stadiums0-0 | 1-0 | 1-0 | 0-0 | 3-2 | 3-2 | 0-0 | 3-0 | 3-0 | 0-0 | 33-31 | 33-31 |
| vs. Division Opponents | 1-0 | 2-0 | 3-0 | 2-1 | 5-1 | 3-0 | 3-0 | 6-0 | 60-13 | 40-34 | 100-47 |
| vs. NFC | 1-1 | 3-1 : | 5-1 | 3-3 | 8-4 | : 6-0 | 6-0 | 12-0 | : 102-26 | 66-62 | 167-88 |
| vs. AFC | 1-1 | 2-1 : | 2-0 | 1-1 | 3-1 | : 2-0 | 1-1 | 3-1 | 30-13 | 21-23 | 51-36 |
| When scoring first3-0 | 1-0 | 4-0 | 5-0 | 1-1 | 6-1 | 6-0 | 2-0 | 8-0 | 91-15 | 53-33 | 144-48 |
| When Opponent scored first0-0 | 1-2 | 1-2 | 2-1 | 3-3 | 5-4 | : 2-0 | 5-1 | 7-1 | 40-24 | 34-52 | 74-76 |
| In overtime | 0-0 | 0-0 : | 0-0 | 0-0 | 0-0 | : 0-0 | 0-0 | 0-0 | · 5-3 | 1-5 | 6-8 |
| When leading after first quarter | 1-0 | 4-0 | 4-0 | 2-1 | 6-1 | : 8-0 | 2-0 | 10-0 | 77-11 | 47-21 | 124-32 |
| When leading at halftime | 2-1 | 5-1 | 5-0 | 3-1 | 8-1 | : 8-0 | 4-0 | 12-0 | 103-8 | 69-26 | 172-34 |
| When leading after third quarter3-0 | 2-1 | 5-1 | 5-0 | 3-1 | 8-1 | : 8-0 | 7-0 | 15-0 | 109-5 | 80-22 | 189-27 |
| When trailing after first quarter0-0 | 0-1 | 0-1 | 1-1 | 1-2 | 2-3 | : 0-0 | 3-1 | 3-1 | 25-21 | 15-40 | 40-61 |
| When trailing at halftime0-0 | 0-0 | 0-0 | 2-1 | 1-3 | 3-4 | 0-0 | 3-1 | 3-1 | 20-26 | 15-52 | 35-78 |
| When trailing after third quarter | 0-0 | 0-0 | 1-1 | 1-3 | 2-4 | 0-0 | 0-1 | 0-1 | 14-31 | 4-62 | 18-93 |
| When tied at halftime | 0-1 | 0-1 | 0-0 | 0-0 | 0-0 | 0-0 | 0-0 | 0-0 | 9-5 | 3-7 | 12-12 |
| On Thursday | 0-0 | 0-0 | 1-0 | 0-0 | 1-0 | 1-0 | 1-0 | 2-0 | 3-0 | 4-5 | 7-5 |
| On Friday | 0-0 | 0-0 : | 0-0 | 0-0 | 0-0 | : 0-0 | 0-0 | 0-0 | : 0-0 | 1-0 | 1-0 |
| On Saturday | 0-0 | 0-0 : | 0-0 | 0-0 | 0-0 | : 0-0 | 0-0 | 0-0 | : 1-0 | 2-0 | 3-0 |
| On Sunday/Early Games | 1-1 | 3-1 | 4-0 | 3-1 | 7-1 | 3-0 | 1-1 | 4-1 | 87-23 | 40-43 | 127-66 |
| On Sunday/Late Afternoon Games | 0-1 | 1-1 | 1-1 | 0-1 | 1-2 | <u>:</u> 2-0 | 4-0 | 6-0 | 21-10 | 18-19 | 39-28 |
| On Sunday/Night Games0-0 | 1-0 | 1-0 | 1-0 | 1-1 | 2-1 | : 1-0 | 1-0 | 2-0 | 11-2 | 10-3 | 21-5 |
| On Monday | 0-0 | 0-0 : | 0-0 | 0-1 | 0-1 | : 1-0 | 0-0 | 0-0 | 10-5 | 11-15 | 21-20 |
| When Packers had 100-yard rusher | 1-1 | 2-1 | 0-0 | 0-0 | 0-0 | : 0-0 | 0-0 | 0-0 | 34-8 | 26-9 | 60-17 |
| When Packers had 100-yard receiver | 2-1 | 5-1 | 2-0 | 3-1 | 5-1 | 5-0 | 4-0 | 9-0 | 61-14 | 37-30 | 98-44 |
| When Packers had 300-yard passer | 1-1 | 2-1 | 2-1 | 2-1 | 4-2 | 4-0 | 5-0 | 9-0 | 30-12 | 28-17 | 58-29 |
| When Opponent had 100-yard rusher 1-0 | 0-0 | 1-0 | 1-1 | 0-1 | 1-2 | 3-0 | 1-0 | 4-0 | 123-17 | 16-24 | 39-41 |
| When Opponent had 100-yard receiver1-0 | 0-1 | 1-1 | 3-0 | 1-1 | 4-1 | 4-0 | 4-0 | 8-0 | 40-13 | 24-30 | 64-43 |
| When Opponent had 300-yard passer 1-0 | 1-1 | 2-1 | 3-0 | 0-1 | 3-1 | : 4-0 | 4-0 | 8-0 | 20-7 | 14-16 | 34-23 |
| | | | | | | : | | | : | | |

TRANSACTIONS BY DATE

| 3/16 | Re-signed LB Robert Francois |
|-------|---|
| 3/21 | Re-signed LB Brad Jones |
| 3/26 | Signed K Giorgio Tavecchio |
| 4/2 | Signed CB Loyce Means |
| 4/9 | Signed TE Matthew Mulligan |
| 4/12 | Re-signed C/G Evan Dietrich-Smith |
| 4/15 | Signed WR Sederrick Cunningham |
| 4/17 | Signed LB Clay Matthews to con- |
| | tract extension |
| 4/24 | Waived RB Brandon Saine and LB |
| | D.J. Smith |
| 4/26 | Signed QB Aaron Rodgers to con- |
| | tract extension |
| 4/29 | Waived G Joe Gibbs |
| 5/10 | Signed T David Bakhtiari, LB Sam |
| -, | Barrington, DE Josh Boyd, QB |
| | Matt Brown, WR Kevin Dorsey, |
| | CB Micah Hyde, RB Johnathan |
| | Franklin, WR Charles Johnson, C |
| | Patrick Lewis, LB Andy Mulumba, |
| | LB Nate Palmer, RB Angelo |
| | Pease, DT Gilbert Peña, FB Ryan |
| | Roberson, TE Jake Stoneburner, G |
| | Lane Taylor, T JC Tretter and WR |
| | Myles White |
| 5/13 | Signed FB Jonathan Amosa, LB |
| 0/10 | Jarvis Reed (Wilson) I B Donte |
| | Savage CB Brandon Smith and |
| | Jarvis Reed (Wilson), LB Donte Savage, CB Brandon Smith and WR Tyrone Walker; Waived LB |
| | Micah Johnson and FB Rvan |
| | Roberson |
| 5/22 | Signed WR Alex Gillett |
| 5/28 | Signed S David Fulton |
| 5/30 | Signed RB Eddie Lacy |
| 6/3 | Re-signed CB Sam Shields |
| 6/11 | Signed WR Terrell Sinkfield |
| 6/17 | Released LB Desmond Bishop |
| 0, 11 | noiodoca EB Boomona Biomop |

Waived WR Terrell Sinkfield

Waived OB Matt Brown

7/19

7/23

| 7/25 | Signed DE Datone Jones and S |
|------|---|
| 7/29 | Ryan McMahon Signed S Chris Banjo and WR |
| 1/29 | Omarius Hines; Waived S Ryan |
| | McMahon |
| 8/6 | Signed WR Justin Wilson and QB |
| | Vince Young |
| 8/7 | Place WR Sederrik Cunningham |
| | (wrist) on injured reserve |
| 8/26 | Signed K Zach Ramirez; Waived |
| | WR Alex Gillett, QB Graham |
| | |

| 0/20 | Olgiloa it Zacii Hallilloz, Walvoa |
|------|-------------------------------------|
| | WR Alex Gillett, QB Graham |
| | Harrell, WR Omarius Hines, RB |
| | Angelo Pease, DT Gilbert Peña, K |
| | Giorgio Tavecchio and WR Justin |
| | Wilson |
| 8/27 | Waived K Zach Ramirez; Placed S |
| | Sean Richardson (neck), T Derek |
| | Sherrod (leg), T JC Tretter (ankle) |
| | and DE Jerel Worthy (knee) on |
| | recerve/physically unable to per- |

form; Placed T Bryan Bulaga (knee), WR Kevin Dorsey (toe), RB DuJuan Harris (knee) and LB Jarvis Reed (ankle) on injured Waived FB Jonathan Amosa, G Andrew Datko, S David Fulton, C Garth Gerhart, RB Alex Green,

T Kevin Hughes, WR Charles Johnson, G Patrick Lewis, LB Terrell Manning, CB Loyce Means, DT Jordan Miller, LB Dezman Moses, CB James Nixon, S Chaz Powell, LB Donte Savage, CB Brandon Smith, TE Jake Stoneburner, WR Tyrone Walker, WR Myles White and TE D.J. Wiliams; Released TE Matthew Mulligan and QB Vince Young

Signed QB Seneca Wallace; Signed T Aaron Adams, G Bryan Collins, RB Michael Hill, WR Charles Johnson, CB James Nixon, TE Jake Stoneburner, QB Scott Tolzien and WR Myles White to practice squad; Waived QB B.J. Coleman Waived WR Jeremy Ross Signed RB Michael Hill to active roster; Signed WR Reggie Dunn to practice squad Signed CB James Nixon to active 9/2

9/23 10/7

Signed CB James Nixon to active roster; Placed LB Robert Francois (Achilles) on injured reserve Signed C Garth Gerhart to practice squad; Released WR Reggie Dunn from practice squad 10/10

WR Charles Johnson signed by Cleveland Browns from practice 10/12

squad Signed WR Reggie Dunn to practice 10/14

squad Signed TE Jake Stoneburner and WR Myles White to active roster; Signed LB Victor Aiyewa to practice squad; Placed WR Randall Cobb on signed the squad; Placed WR Randall Cobb on the squad; Placed WR Randall Cobb on 10/15 injured reserve (knee) - designated for return; Placed G/C Greg Van Roten on injured reserve (foot) Signed WR Tyrone Walker to practice and the state of the stat

10/16 tice squad Claimed WR Chris Harper off waiv-10/18

ers from San Francisco 49ers; Waived RB Michael Hill

Signed RB Michael Hill to practice squad; Released WR Reggie Dunn from practice squad

TRANSACTIONS 1

| Adams, Aaror | |
|--------------------------|--|
| 9/2/13 | Signed to practice squad |
| Aiyewa, Victo | r - ĽB |
| | Signed to practice squad |
| Amosa, Jonat | han - FB |
| 5/13/13 | Signed |
| 8/31/13 | Waived |
| Bakhtiari, Dav | |
| 5/10/13 | Signed |
| Banjo, Chris - | · \$ |
| 7/29/13 | |
| Barrington, S | |
| 5/10/13 | Signed_ |
| Bishop, Desm | |
| 6/17/13 | |
| Boyd, Josh - | |
| 5/10/13 | Signed |
| Brown, Matt - | |
| | Signed |
| 7/23/13 | Waived |
| Bulaga, Bryar 8/27/13 | I - I |
| Cobb. Randal | |
| 10/15/13 | Placed on injured reserve (knee) - |
| 10/13/13 | designated for return |
| Coleman, B.J | |
| 9/2/13 | Waived |
| Collins, Bryan | |
| 9/2/13 | Signed to practice squad |
| Cunningham, | Sederrik - WR |
| 4/15/13 | Signed |
| 8/7/13 | Placed on injured reserve (wrist) |
| Datko, Andrev | w - G |
| 8/31/13 | Waived |
| Dietrich-Smit | |
| 4/12/13 | Re-signed |
| Dorsey, Kevir | ı - WR |
| 5/10/13 | Signed |
| 8/27/13 | Placed on injured reserve (toe) |
| Dunn, Reggie | Cigned to prestice equal |
| 9/30/13 | Signed to practice squad |
| 10/10/13 10/14/13 | Released from practice squad Signed to practice squad |
| 10/14/13 | Released from practice squad |
| | nereased HUIII practice Squau |
| Francois, Rob 3/16/13 | Re-signed |
| 10/7/13 | Placed on injured reserve (Achilles) |
| Franklin, John | |
| 5/10/13 | Signed |
| Fulton, David | |
| 5/28/13 | Signed |
| 8/31/13 | Waived |
| Gerhart, Garti | h - C |
| 8/31/13 | Waived |
| 10/10/13 | Signed to practice squad |
| Gibbs, Joe - 0 | |
| 4/29/13 | Waived |
| Gillett, Alex - | |
| 5/22/12 | Signed |

Signed Waived

5/22/13 8/26/13

```
Green, Alex - RB
8/31/13 Waived
Harper, Chris - WR
10/18/13 Claimed off waivers from San Francisco
49ers
Harrell, Graham - OB
8/26/13 Waived
Harris, DuJuan - RB
8/27/13 Placed on injured reserve (knee)
Hill, Michael - RB
9/2/13 Signed to practice squad
9/30/13 Signed to practice squad
10/22/13 Signed to practice squad
Hines, Omarius - WR
7/29/13 Signed to practice squad
Hines, Omarius - WR
7/29/13 Signed
8/26/13 Waived
Hughes, Kevin - T
8/31/13 Waived
Hyde, Micah - CB
5/10/13 Signed
9/2/13 Signed
10/12/13 Signed
10/12/13 Signed
10/12/13 Signed
10/12/13 Signed
9/2/13 Signed
10/12/13 Signed
10/12/13 Signed
10/12/13 Signed to practice squad
10/12/13 Signed by Cleveland Browns
Johnson, Charles - WR
5/10/13 Signed
10/12/13 Signed by Cleveland Browns
Johnson, Micah - LB
5/13/13 Waived
10/12/13 Signed
                                                                                                                                                                                                                                                                                                                                                                                                                                                                                                                                                                                                                                                                                                                                            Pease
                                                                                                                                                                                                                                                                                                                                                                                                                                                                                                                                                                                                                                                                                                                                 Peña,
5/1
8/2
                                                                                                                                                                                                                                                                                                                                                                                                                                                                                                                                                                                                                                                                                                                                            Powel
                                                                                                                                                                                                                                                                                                                                                                                                                                                                                                                                                                                                                                                                                                                                     8/2
8/2
                                                                                                                                                                                                                                                                                                                                                                                                                                                                                                                                                                                                                                                                                                                                        Reed 5/2
                                                                                                                                                                                                                                                                                                                                                                                                                                                                                                                                                                                                                                                                                                                                        Richai
                                                                                                                                                                                                                                                                                                                                                                                                                                                                                                                                                                                                                                                                                                                                        Robers
                                                                                                                                                                                                                                                                                                                                                                                                                                                                                                                                                                                                                                                                                                                                                                                  5/1
5/1
                                                                                                                                                                                                                                                                                                                                                                                                                                                                                                                                                                                                                                                                                                                                        Ross, 9/2
                                                                                                                                                                                                                                                                                                                                                                                                                                                                                                                                                                                                                                                                                                                                        Saine,
                                                                                                                                                                                                                                                                                                                                                                                                                                                                                                                                                                                                                                                                                                                                            Savagi
5/1
8/3
                                                                                                                                                                                                                                                                                                                                                                                                                                                                                                                                                                                                                                                                                                                                        Sherro
8/2
                                                                                                                                                                                                                                                                                                                                                                                                                                                                                                                                                                                                                                                                                                                                        Shield
                                                                                                                                                                                                                                                                                                                                                                                                                                                                                                                                                                                                                                                                                                                                            Sinkfie
                                                                                                                                                                                                                                                                                                                                                                                                                                                                                                                                                                                                                                                                                                                                        Smith
                                                                                                                                                                                                                                                                                                                                                                                                                                                                                                                                                                                                                                                                                                                                                                                  5/1
                                                                                                                                                                                                                                                                                                                                                                                                                                                                                                                                                                                                                                                                                                                                        Smith
4/2
                                                                                                                                                                                                                                                                                                                                                                                                                                                                                                                                                                                                                                                                                                                                        Stonel
                                                                                                                                                                                                                                                                                                                                                                                                                                                                                                                                                                                                                                                                                                                                                                                  5/1
                                                                                                                                                                                                                                                                                                                                                                                                                                                                                                                                                                                                                                                                                                                                                                   9/
10/1
               | Walved | W
                                                                                                                                                                                                                                                                                                                                                                                                                                                                                                                                                                                                                                                                                                                         8/26/13 Varied
Waived
Taylor, Lane - G
5/10/13 Signed
Tolzien, Scott - OB
9/2/13 Signed to practice squad
Tretter, JC - T
5/10/13 Signed
8/27/13 Placed on reserve/physics
               8/31/13 Released
Mulumba, Andy - LB
5/10/13 Signed
Nixon, James - CB
8/31/13 Waived
9/2/13 Signed to practice squad
10/7/13 Signed to active roster
Palmer, Nate - LB
5/10/13 Signed
                                                                                                                                                                                                                                                                                                                                                                                                                                                                                                                                                                                                                                                                                                                                                                                                                                                                                                                      Signed
Placed on reserve/physcially
                                                                                                                                                                                                                                                                                                                                                                                                                                                                                                                                                                                                                                                                                                                                        van Roten, Greg - G/C
10/15/13 Placed on injured reserve (foot)
```

| BY | PLAYER | |
|--|---|---|
| p, Angel p, Ang | o - RB Signed Waived - DT Signed Waived - S - S Waived h - K Signed Waived Displayed Waived Bigned Waived Displayed Displayed Sean - S Placed on injured reserve (knee) Sean - S Placed on reserve/physically unable to perform (neck) an - FB Signed Waived D - WR Waived D - WR Waived D - RB Re-signed Waived RB Re-signed Waived Waived Waived Waived D - CB Re-signed Waived | Walker, Tyrone - WR 5/13/13 Signed 8/31/13 Waived 10/16/13 Signed to practice squad Wallace, Seneca - QB 9/2/13 Signed to practice squad White, Myles - WR 5/10/13 Signed to practice squad 8/31/13 Waived 9/2/13 Signed to active roster Williams, D.J TE 8/31/13 Waived Wilson, Justin - WR 8/6/13 Signed Waived Worthy, Jerel - DE 8/27/13 Place on reserve/physically unable to perform (knee) Young, Vince - QB 8/6/13 Signed 8/31/13 Released |
| 9/2/13 15/13 :chio, G i 26/13 26/13 | Signed to practice squad Signed to active roster iorgio - K Signed Waived | |

THE LAST TIME

Regular-Season Games Only

RUSHING

200 Yards Rushing, Individual

BY PACKERS — Ahman Green, Dec. 28, 2003, vs. Denver (218 yards) BY OPPONENT — Adrian Peterson, Dec. 2, 2012, vs. Minnesota (210 yards)

100 Yards Rushing, Individual
BY PACKERS — Eddie Lacy, Oct. 13, 2013, at Baltimore (120 yards)
BY OPPONENT — Alfred Morris, Sept. 15, 2013, vs. Washington (107 yards)

100 Yards Rushing, Individual, One Half BY PACKERS — Johnathan Franklin, Sept. 22, 2013, at Cincinnati (103 yards in second half)

BY OPPONENT Adrian Peterson, Dec. 30, 2012, at Minnesota (108 yards in second half)

100 Yards Rushing and Receiving, Individual
BY PACKERS — Never
BY OPPONENT — Darrin Nelson, Nov. 13, 1983, at Minnesota (119 yards rushing, 137 receiving)

Two 100-Yard Rushers
BY PACKERS — Ryan Grant (106 yards) and DeShawn Wynn (106), Dec. 28, 2008, vs. Detroit

BY OPPONENT - Tony Dorsett (149 yards) and Robert Newhouse (101), Nov. 12, 1978, vs. Dallas at Milw.

Two 100-Yard Rushers and Two 100-Yard Receivers
BY PACKERS — Ryan Grant (106 yards) and DeShawn Wynn (106), Dec. 28, 2008, vs. Detroit, Donald Driver (111 yards) and Greg Jennings (101 yards), Dec. 28, 2008, vs. Detroit* BY OPPONENT — Never

*First time in NFL history

Four Touchdowns Rushing, Individual
BY PACKERS — Dorsey Levens, Jan. 2, 2000, vs. Arizona (8, 1, 5, 1 yards)
BY OPPONENT — DeAngelo Williams, Nov. 30, 2008, vs. Carolina (1, 1, 1, 1 yards)

Three Touchdowns Rushing, Individual
BY PACKERS — Ahman Green, Oct. 20, 2002, vs. Washington (24, 2, 8 yards)
BY OPPONENT — DeAngelo Williams, Nov. 30, 2008, vs. Carolina (1, 1, 1, 1 vards)

Two Touchdowns Rushing, Individual
BY PACKERS — Ryan Grant, Dec. 23, 2012, vs. Tennessee (7, 9 yards)
BY OPPONENT — Arian Foster, Oct. 14, 2012, at Houston (1, 1 yards)

PASSING

400 Yards Passing, Individual
BY PACKERS — Aaron Rodgers, Sept. 15, 2013, vs. Washington (480 yards)
BY OPPONENT — Colin Kaepernick, Sept. 8, 2013, at San Francisco (412 yards)

300 Yards Passing, Individual

BY PACKERS — Aaron Rodgers, Oct. 13, 2013, at Baltimore (315 yards) BY OPPONENT — Joe Flacco, Oct. 13, 2013, at Baltimore (342 yards)

Six Touchdown Passes, Individual BY PACKERS — Aaron Rodgers, Oct. 14, 2012, at Houston (41, 6, 21, 1, 48, 18

BY OPPONENT — Tommy Kramer, Sept. 28, 1986, at Minnesota (23, 13, 36, 2, 17, 7 yards)

Five Touchdown Passes, Individual
BY PACKERS — Aaron Rodgers, Oct. 14, 2012, at Houston (41, 6, 21, 1, 48, 18 yards)

BY OPPONENT — Matthew Stafford, Jan. 1, 2012, vs. Detroit (8, 13, 2, 5, 12 yards)

Four Touchdown Passes, Individual
BY PACKERS — Aaron Rodgers, Sept. 15, 2013, vs. Washington (35, 14, 3, 15 vards)

BY OPPONENT — Matthew Stafford, Jan. 1, 2012, vs. Detroit (8, 13, 2, 5, 12 yards)

Three Touchdown Passes, Individual
BY PACKERS — Aaron Rodgers, Oct. 20, 2013, vs. Cleveland (10, 1, 20)
BY OPPONENT — Robert Griffin III, Sept. 15, 2013, vs. Washington (6, 3, 9) yards)

Six Interceptions Thrown, Individual

BY PACKERS — Tom O'Malley, Sept. 17, 1950, vs. Detroit BY OPPONENT — Don Horn, Sept. 26, 1971, vs. Denver at Milw.

Five Interceptions Thrown, Individual
BY PACKERS — Brett Favre, Oct. 30, 2005, at Cincinnati
BY OPPONENT — Rich Gannon, Oct. 28, 1990, vs. Minnesota at Milw.

Four Interceptions Thrown, Individual
BY PACKERS — Brett Favre, Dec. 25, 2005, vs. Chicago
BY OPPONENT — Jay Cutler, Sept. 13, 2012, vs. Chicago

RECEIVING

10 or More Receptions, Individual

BY PACKERS — James Jones, Sept. 15, 2013, vs. Washington (11 receptions) BY OPPONENT — Anguan Boldin, Sept. 8, 2013, at San Francisco (13 receptions)

200 Yards Receiving, IndividualBY PACKERS — Javon Walker, Sept. 26, 2004, at Indianapolis (200 yards)
BY OPPONENT — Anquan Boldin, Sept. 8, 2013, at San Francisco (208 yards)

100 Yards Receiving, Individual
BY PACKERS — Jordy Nelson, Oct. 27, 2013, at Minnesota (123 yards)
BY OPPONENT — Pierre Garcon, Sept. 15, 2013, vs. Washington (143 yards)

100 Yards Receiving, One Half, Individual BY PACKERS — James Jones, Oct. 6, 2013, vs. Detroit (122 yards in second half)

BY OPPONENT — Anguan Boldin, Sept. 8, 2013, at San Francisco (135 yards in second half)

Two 100-Yard Receivers
BY PACKERS — James Jones (178 yards) and Randall Cobb (128 yards), Sept. 15, 2013, vs. Washington

BY OPPONENT — Calvin Johnson (244 yards) and Brandon Pettigrew (116), Jan. 1. 2012. vs. Detroit

Four Touchdown Receptions, Individual
BY PACKERS — Sterling Sharpe, Nov. 24, 1994, at Dallas (1, 36, 30, 5 yards)
BY OPPONENT — Never

<u>Three Touchdown Receptions, Individual</u>
BY PACKERS — James Jones, Dec. 16, 2012, at Chicago (29, 8, 6 yards)
BY OPPONENT — Vincent Jackson, Nov. 6, 2011, at San Diego (23, 5, 29 yards)

Two Touchdown Receptions, Individual

BY PACKERS — Jordy Nelson, Oct. 27, 2013, at Minnesota (11, 76 yards) BY OPPONENT — Vernon Davis, Sept. 8, 2013, at San Francisco (20, 2 yards)

INTERCEPTIONS

Four Interceptions, Individual
BY PACKERS — Willie Buchanon, Sept. 24, 1978, at San Diego
BY OPPONENT — Never

Three Interceptions, Individual

BY PACKERS — Tom Flynn, Oct. 28, 1984, vs. Detroit BY OPPONENT — Vencíe Glenn, Dec. 27, 1992, at Minnesota

Two Interceptions, Individual
BY PACKERS — Morgan Burnett, Dec. 2, 2012, vs. Minnesota
BY OPPONENT — Jason David, Nov. 24, 2008, at New Orleans

Interception Returned for Touchdown BY PACKERS — M.D. Jennings, Nov. 18, 2012, at Detroit (72 yards) BY OPPONENT — Kyle Arrington, Dec. 19, 2010, at New England (36 yards)

TOUCHDOWNS

Five Touchdowns, Individual
BY PACKERS — Paul Hornung, Dec. 12, 1965, at Baltimore (2-, 9-, 3-yard runs; 50-, 65-yard receptions) BY OPPONENT — Never

Four Touchdowns, Individual
BY PACKERS — Dorsey Levens, Jan. 2, 2000, vs. Arizona (8-, 1-, 5-, 1-yard

BY OPPONENT — DeAngelo Williams, Nov. 30, 2008, vs. Carolina (1-, 1-, 1-, 1-yard runs)

Three Touchdowns, Individual

BY PACKERS — James Jones, Dec. 16, 2012, at Chicago (29-, 8-, 6-yard receptions)

BY OPPONENT — Vincent Jackson, Nov. 6, 2011, at San Diego (23-, 5-, 29-yard receptions)

THE LAST TIME

FIELD GOALS/PATs

Five Field Goals Made, Individual

BY PACKERS — Mason Crosby, Oct. 6, 2013, vs. Detroit (26, 52, 31, 42, 45 yards)

BY OPPONENT — Jason Hanson, Nov. 27, 2003, at Detroit (42, 28, 49, 46, 32 yards)

Four Field Goals Made, Individual
BY PACKERS — Mason Crosby, Oct. 13, 2013, at Baltimore (45, 31, 50, 31 yards)
BY OPPONENT — Ryan Succop, Dec. 18, 2011, at Kansas City (19, 32, 46, 20 yards)

60-Yard Field Goal

BY PACKERS — Never

BY OPPONENT — David Akers, Sept. 9, 2012, vs. San Francisco (63 yards)

50-Yard Field Goal
BY PACKERS — Mason Crosby, Oct. 13, 2013, at Baltimore (50 yards)
BY OPPONENT — David Akers, Oct. 6, 2013, vs. Detroit (53 yards)

BY PACKERS — Johnny Jolly, Sept. 27, 2009, at St. Louis (48-yard Josh Brown attempt)

BY OPPONENT — Jay Ratliff, Nov. 7, 2010, vs. Dallas (54-yard Mason Crosby attempt)

Two-Point Conversion

BY PACKERS — Jordy Nelson, Sept. 9, 2012, vs. San Francisco (pass from Aaron Rodgers)

BY OPPONENT — Donald Brown, Oct. 7, 2012, at Indianapolis (rush)

Point After Touchdown Missed

PACKERS — Mason Crosby, Dec. 11, 2011, vs. Oakland (blocked, fifth attempt)

BY OPPONENT — Mike Nugent, Sept. 22, 2013, at Cincinnati (blocked, fourth attempt)

Blocked Point After Touchdown BY PACKERS — Datone Jones, Sept. 2 - Datone Jones, Sept. 22, 2013, at Cincinnati (Mike Nugent, fourth

BY OPPONENT — Desmond Bryant, Dec. 11, 2011, vs. Oakland (Mason Crosby, fifth attempt)

PUNTING

70-Yard Punt
BY PACKERS — Tim Masthay, Dec. 18, 2011, at Kansas City (71 yards)
BY OPPONENT — Jon Ryan, Sept. 24, 2012, at Seattle (73 yards)

60-Yard PuntBY PACKERS — Tim Masthay, Oct. 13, 2013, at Baltimore (61 yards)
BY OPPONENT — Sam Koch, Oct. 13, 2013, at Baltimore (61 yards)

<u>Blocked Punt</u> BY PACKERS — Davon House, Oct. 28, 2012, vs. Jacksonville (Bryan Anger, nunter)

BY OPPONENT — Bryan Braman, Oct. 14, 2012, at Houston (Tim Masthay, punter)

<u>10 Punts, Individual</u>
BY PACKERS — Jon Ryan, Nov. 19, 2006, vs. New England (10 punts; 459 yards)
BY OPPONENT — Chris Kluwe, Dec. 21, 2006, vs. Minnesota (10 punts; 434

No Punts

BY PACKERS — Oct. 27, 2013, at Minnesota BY OPPONENT — Nov. 22, 1981, at Tampa Bay

OTHER SPECIAL TEAMS

Kickoff Returned for Touchdown BY PACKERS — Randall Cobb, Sept. 8, 2011, vs. New Orleans (108 yards) BY OPPONENT — Cordarrelle Patterson, Oct. 27, 2013, at Minnesota (109 yards)

Punt Returned for Touchdown

BY PACKERS — Micah Hyde, Oct. 27, 2013, at Minnesota (93 yards) BY OPPONENT — Darren Sproles, Sept. 8, 2011, vs. New Orleans (72 yards)

Blocked (Opponent) Field Goal Returned for Touchdown
BY PACKERS — Willie Buchanon, Dec. 17, 1972, at New Orleans (57 yards)
BY OPPONENT — Shawn Springs, Nov. 1, 1999, vs. Seattle (61 yards)

BY PACKERS — Dezman Moses, Oct. 28, 2012, vs. Jacksonville (0 yards; Bryan Anger, punter)
BY OPPONENT — DeVier Posey, Oct. 14, 2012, at Houston (0 yards; Tim

Masthay, punter)

Recovered Own Onside Kick Attempt
BY PACKERS — Jamari Lattimore, Oct. 21, 2012, at St. Louis (Mason Crosby, kicker)

BY OPPONENT — Darrell Stuckey, Nov. 6, 2011, at San Diego (Nick Novak,

OTHER DEFENSE

Shutout Posted
BY PACKERS — Oct. 31, 2010, at N.Y. Jets (9-0) BY OPPONENT — Nov. 19, 2006, vs. New England (35-0)

Fumble Returned for Touchdown

BY PACKERS — M.D. Jennings, Sept. 22, 2013, at Cincinnati (24 yards) BY OPPONENT — Terence Newman, Sept. 22, 2013, at Cincinnati (58 yards)

<u>Safety Scored</u> BY PACKERS — Team, Jan. 3, 2010, at Arizona (Reggie Wells penalized for holding in the end zone)

BY OPPONENT — Rolando McClain, Dec. 11, 2011, vs. Oakland (Matt Flynn tackled)

Five Sacks, Individual
BY PACKERS — Vonnie Holliday, Dec. 22, 2002, vs. Buffalo
BY OPPONENT — Antwan Odom, Sept. 20, 2009, vs. Cincinnati

Four Sacks, Individual
BY PACKERS — Kabeer Gbaja-Biamila, Jan. 2, 2005, at Chicago
BY OPPONENT — Chris Clemons, Sept. 24, 2012, at Seattle

Three Sacks, Individual

BY PACKERS — A.J. Hawk, Oct. 13, 2013, at Baltimore BY OPPONENT — Everson Griffen, Dec. 30, 2012, at Minnesota

MISCELLANEOUS

No Penalties

BY PACKERS — Dec. 25, 2011, vs. Chicago BY OPPONENT — Dec. 14, 1997, at Carolina

Game Without Touchdown

BY PACKERS — Dec. 12, 2010, at Detroit BY OPPONENT — Oct. 16, 2011, vs. St. Louis

<u>50 Points, Game</u>
BY PACKERS — 55, Dec. 23, 2012, vs. Tennessee
BY OPPONENT — 51, Nov. 24, 2008, at New Orleans

40 Points, Game
BY PACKERS — 44, Oct. 27, 2013, at Minnesota
BY OPPONENT — 41, Jan. 1, 2012, vs. Detroit

<u>500 Yards Total Offense</u> BY PACKERS — 580, Sept. 15, 2013, vs. Washington BY OPPONENT — 575, Jan. 1, 2012, vs. Detroit

<u>Tie Game</u> Green Bay 17, Denver 17, Sept. 20, 1987, at Milwaukee

2-00

ದ ∞ ಜ ಕ

-400000

A.Boldin V.Davis K.Williams B.Miller F.Gore V.McDonald

٥^٢

PASS RECEIVING

RT 129.4 129.4 Z

a & &

9 0 0

2/8

39

C.Kaepernick

9 8 8

₽ m m

CMP YDS SK/YD T 21 333 2/11 (21 333 2/11 (21 333 2/11 (31 33) 2/11 (31

ΨŢ 37

PASSING

A.Rodgers

Total

Total

PASSING

PASS RECEIVING

₽ N RT 1 102.6 1 102.6

ATT CMP YDS SK/YD

90

34

Total

C.Kaepernick

2-000-

5 ~ ~ 8 8 ~ ~

44 63 63

RUSHING

AVG

YDS

RUSHING E.Lacy A.Rodgers R.Cobb J.Kuhn

Green Bay Packers

F.Gore K.Hunter

£°°

500

9

INTERCEPTIONS

38

333 YDS

21 9

Total

INTERCEPTIONS

E.Reid Total

0 6

0 ŋ

0

Total

them in the playoffs.

SAN FRANCISCO - The Green Bay Packers found a way to keep Colin Kaepernick in the pocket and stop all those read-options runs that hurt

They just had no answer for his arm.

Or his newest receiver.

Kaepernick threw for a career-high 412 yards and three touchdowns to outduel Aaron Rodgers, and the San Francisco 49ers held off the Packers 34-28 on Sunday in the season opener for both teams.

Rodgers threw for 333 yards and three touchdowns with one interception. Jordy Nelson caught seven passes for 130 yards, and Randall Cobb had seven for 108 yards.

The Packers lost to the 49ers for the third time in a year -- and eight months after that 45-31 defeat in a playoff game at Candlestick Park.

Anquan Boldin caught 13 passes for 208 yards and a touchdown in his 49ers debut after coming over in a trade from the Super Bowl champion Baltimore Ravens in the offseason.

Frank Gore scored a go-ahead, 1-yard touchdown with 5:47 remaining as the 49ers made it three straight against Rodgers and Co., including a Tight end Vernon Davis had six catches for 98 yards and two touchdowns. And San Francisco finished with 494 yards of total offense.

win at Green Bay to open last season.

Kaepernick led his team 80 yards on five plays to take the lead. The 49ers answered after Packers rookie Eddie Lacy put Green Bay ahead on a 2-yard run with 8:26 left.

The Packers tied the game at 21 in the third quarter when Rodgers connected with Jordy Nelson for an 8-yard touchdown pass.
Davis made a pretty, reaching 37-yard catch on San Francisco's ensuing drive, Matthews sacked Kaepernick for a 6-yard loss and the Niners settled

for a 27-yard field goal by Phil Dawson, who hooked a 48-yard attempt wide left earlier

Rodgers rallied the Packers for a 76-yard drive that Lacy capped with a 2-yard TD run before Kaepernick and the 49ers came back one last time.

OFFICIALS — Referee: Bill Leavy (127); Umpire: Ruben Fowler (71); Head Linesman: John McGrath (5); Line Judge: Mark Periman (9); Side Judge: Keith Parham (87); Field Judge: Jimmy Buchanan (86); Back Judge: Keith Ferguson (61); Replay Official: Larry Nemmers

STARTING LINEUPS

| San Francisco 49ers | Offense | | 74 J.Staley RDT 94 J.Smith | 0LB | ILB | A.Boone ILB | 0LB | V.Davis LCB | RCB | < NB | S | SS |
|---------------------|---------|-------------|----------------------------|-----|-----|-------------|-----|-------------|-----|------|----|----|
| | | WR | 17 | PI | O | RG | RT | II. | WR | OB | 8 | RB |
| ackers | Defense | E 90 B.Raji | | | | | | | | | | |
| Green Bay Pack | | | 69 D.Bakhtiari NT | | _ | | | | | | | |
| | | WR | ۱ | F@ | ပ | RG | H | 旦 | WR | WR | 89 | 2 |

GREEN BAY SUBSTITUTIONS — K 2 M.Crosby, P 8 T.Masthay, WR 10 J.Ross, WR 11 J.Boykin, 23 J.Franklin, CB 24 J.Bush, FB 30 J.Kuhn, CB 31 D.House, S 32 C.Banjo, CB 33 M.Hyde, RB 44 J.Starks, LB 49 R.Francois, LB 55 A.Mulumba, LB 57 J.Lattimore, LS 61 B.Goode, G/C 64 G.Van Roten, T74 M.Newhorlose, DE 76 M.Danieles, TE 81 A.Quarless, TE 82 R.Taylor, DE 95 D.Jones, DE 98 M.Neal, DE 98 C.Wilson. DID NOT PLAY — 0.8 9 S.Wallace II.ACTIVES — CB 29 C.Hayward, S 42 M.Burnett, LB 51 N.Palmer, LB 58 S.Barrington, G 65 L.Taylor, TE 86 B.Bostick, DE 93 J.Boyd.

| | Total 28 34 | Home 7 7 7 7 14 14 221 224 224 331 331 |
|--|--|--|
|) (33) | L 000 | Visitor 7 7 7 7 7 7 7 7 7 7 7 7 7 7 7 7 7 7 7 |
| 48WL (27) (33) | 4 1√ £1 | |
| | 6 | |
| wson | 0 | ne Info) Dawson kick) (13-83 6:59) Dawson kick) (3-147) PDawson kick) (3-14, 2:18) PDawson kick) (3-80, 2:14) Dawson kick) (9-80, 5:14) Inssiy kick) (7-69, 2-48) Inssiy kick) (7-69, 2-48) Inssiy kick) (7-69, 2-48) |
| () & missed) P. Dawson | -1 | ive Info) The Dawson kick (1:7) The Dawson kick) (1:6-80. The Dawson kick) (8-62. Chrosby kick) (7-69. Chrosby kick) (7-69. 2:30. 2:30. |
| FIELD GOALS (made () & missed) P. Dawso | Green Bay Packers San Francisco 49ers | Qtr Time Play Description (Extra Point) (Drive Info) 1 2:52 V.Davis 20 Vd. pass from C. Repennick (P. Dawson 1:05 1 0:55 A.Cobb 5 vd. pass from A. Rodgers (M. Crosby kid.) 2 8:57 A.Bodini 10 Vd. pass from C. Repennick (P. Dawson 2:0:16 2 1. Finley 12 Vd. pass from R. Rodgers (M. Crosby kid.) 3 9:46 V. Davis 2 Vd. pass from A. Rodgers (M. Crosby kid.) 4 14:17 P.Dawson 27 Vd. Field Goal (10-71 4:32) 4 8:26 E. Lavy 2 Vd. run M. M. Crosby kid. (18-75 2:30) 4 8:27 F. Gone 1 yd. run M. M. Crosby kid. (18-76 2:39) 4 6:27 P. Dawson 33 yd. Field Goal (11-76 4:26) |
| | VISITOR: HOME: | Team 49ers Packers 49ers 49ers Packers Packers Packers Packers Packers Packers Packers Packers Packers Packers |

| | | | | | GR | EEN | BA | V D | N BAY DEFEN | NSI | /E STATISTICS | S (offic | ial) | | | | | | | | |
|-------------|---------|---|---|----|----|-------|----|-----|-------------|-----|---------------|----------|------|----|----|------------|---|---|---|-----|---|
| | 5 | Ø | 틴 | Ħ | 숭 | QBH | 쁘 | 띮 | Ħ | Ö | | 5 | Α | 딥 | Ы | Sck | | 出 | 띮 | ᆵ | ы |
| B.Jones | 10 | 4 | 0 | 4 | 2 | 0 | 0 | 0 | 0-0 | 0 | B.Raji | က | - | 0 | 4 | 0-0 | | 0 | 0 | 0-0 | 0 |
| S.Shields | 10 | - | 0 | H | 2 | 0 | 0 | 0 | 0-0 | က | M.Hyde | က | 0 | 0 | က | 9 | | 0 | 0 | 0-0 | 0 |
| C.Matthews | ∞ | 2 | က | 10 | 9 | 4 | 0 | 0 | 0-0 | 0 | T.Williams | 2 | - | 0 | က | 0-0 | | 0 | 0 | 0-0 | - |
| A.Hawk | 2 | 4 | - | 6 | 2 | 0 | 0 | 0 | 0-0 | 0 | D.Jones | 0 | 2 | 0 | 2 | 9 | | 0 | 0 | 0-0 | 0 |
| M.Jennings | 00 | 0 | - | œ | 2 | 0 | 0 | 0 | 0-0 | 0 | C.Wilson | 0 | 2 | 0 | 2 | 9 | | 0 | 0 | 0-0 | 0 |
| J.McMillian | 9 | - | 0 | 7 | 2 | 0 | 0 | 0 | 0-0 | 0 | J.Jolly | - | - | 0 | 2 | 1-2 | | 0 | 0 | 0-0 | 0 |
| M.Neal | 2 | 2 | 0 | 7 | 2 | - | 0 | 0 | 0-0 | 0 | J.Bush | - | 0 | 0 | - | 9 | | 0 | 0 | 0-0 | 0 |
| R.Pickett | 2 3 0 5 | က | 0 | 2 | 9 | 0 0 0 | 0 | 0 | 0-0 | 0 | M.Daniels | 0 1 0 | - | 0 | - | 0-0 | 0 | 0 | 0 | 0-0 | 0 |
| N.Perry | က | - | 0 | 4 | 9 | 0 | 0 | 0 | 0-0 | 0 | Totals | 64 | 59 | D, | 33 | 2-8 2-8 | | 0 | 0 | 음 | 4 |

| Visitor | Home | : Visitor | Home |
|---|----------|---|---------|
| Packers | 49ers | Packers | 49ers |
| TOTAL FIRST DOWNS23 | 23 | FGs - PATs had blocked0-0 | 0-0 |
| By Rushing 5 | 9 | Net Punting Average44.8 | 38.2 |
| By Passing | 17 | TOTAL RETURN YARDS (not inc. kickoffs) 25 | 80 |
| By Penalty | 0 | No. and Yards Punt Returns2-25 | 2-8 |
| THIRD-DOWN EFFICIENCY | 9-18-20% | No. and Yards Kickoff Returns3-40 | 2-60 |
| FOURTH-DOWN EFFICIENCY 0-0-0% 1-1-100% | 1-1-100% | : No. and Yards Interception Returns0-0 | 1-0 |
| TOTAL NET YARDS385 | 494 | PENALTIES Number and Yards5-44 | 11-85 |
| Total Offensive Plays58 | 75 | FUMBLES Number and Lost1-1 | 0-0 |
| Average gain per offensive play6.6 | 9.9 | TOUCHDOWNS 4 | 4 |
| NET YARDS RUSHING 63 | 06 | . Rushing1 | - |
| Total Rushing Plays19 | 34 | . Passing | က |
| Average gain per rushing play3.3 | 2.6 | EXTRA POINTS Made-Attempts4-4 | 4-4 |
| Tackles for a loss-number and yards1-3 | 6-21 | Kicking Made-Attempts4-4 | 4-4 |
| NET YARDS PASSING322 | 404 | FIELD GOALS Made-Attempts0-0 | 2-3 |
| Times thrown - yards lost att. to pass 2-11 | 2-8 | RED-ZONE EFFICIENCY 4-4-100% | 3-2-60% |
| Gross yards passing333 | 412 | GOAL-TO-GO EFFICIENCY3-3-100% | 2-3-67% |
| PASS ATT-COMP-INT37-21-1 | 39-27-0 | SAFETIES | 0 |
| Average gain per pass play | 9.9 | FINAL SCORE | 34 |
| KICKOFFS Number-In EZ-Touchbacks5-4-3 | 7-6-4 | : TIME OF POSSESSION21:25 | 38:35 |
| PUNTS Number and Average6-46.2 | 5-47.2 | • • • • | |
| Had Blocked0 | 0 | | |

Rodgers was 34 for 42 for a career-high 480 yards and four touchdowns, wide receiver James Jones had a career-best 178 yards and James GREEN BAY, Wis. -- Aaron Rodgers led the Green Bay Packers' offense to a record-setting day. Starks ran for 132 yards and a score in a 38-20 win over the Washington Redskins. According to the Packers, it was the first time in NFL history that any team had a 450-yard passer and 125-yard rusher in the same game and Rodgers' 480 yards passing tied a franchise record set by former teammate Matt Flynn on Jan. 1, 2012, against the Lions. Sunday was also the first time that the Packers had a 400-yard passer and 100-yard rusher in the same game.

The Packers started sluggish, allowing three sacks of Rodgers in the first 9 minutes, then responded with touchdowns on three straight drives. Rodgers began the torrid stretch by hitting Randall Cobb for a 35-yard score late in the first quarter and then connected with Jordy Nelson on a 14-yard strike early in the second period to give the Packers a 17-0 lead.

The Packers defense forced a quick punt on Washington's next possesion and Rodgers once again marched the Packers' offense down the field, capping the 90-yard drive with a 3-yard strike to Jermichael Finley.

tion deep in Green Bay territory, and the Packers headed to the locker room with a 24-0 lead. By the time the team hit the tunnel, Rodgers had already Washington's offense struggled to get on track throughout the remainder of the half, as Redskins quarterback Robert Griffin III threw an intercepracked up 335 yards passing and three touchdowns, both career highs for a single half. Rodgers and the offense continued their assault in the second half, as Nelson hauled in his second score of the day, a 15-yard reception from Rodgers, and Starks dashed 32 yards for his first touchdown of the season. Griffin, in the second game of his much-anticipated return from right knee surgery, looked OK but didn't resemble the quarterback who confounded

OFFICIALS — Referee: Tony Corrente (99); Umpire: Fred Bryan (11); Head Linesman: George Hayward (54); Line Judge: Darryll Lewis (130); Side Judge: Ronald Torbert (62); Field Judge: Gary Cavaletto (60); Back Judge: Gregory Wilson (119); Replay Official: Howard Slavin

STARTING LINEUPS

| | _ | | (ett | _ | > | × | es | thews | iams | sple | Aillian | nings |
|-------------|---------|-------------|---------------|---------------------|------------------|--------------|---------------|------------|----------------|--------------|----------------|---------------|
| | efense | B.Raji | R.Pic | J.Joll | N.Per | A.Hav | B.Jon | C.Mat | IIW.T | S.Shie | J.Mcl | 43 M.Jennings |
| ers | ۵ | 90 | 79 | 97 | 53 | 20 | 29 | 52 | 38 | 37 | 22 | 43 |
| Bay Packers | | FDE | ¥ | RDE | LOLB | BLB | MLB | ROLB | LCB | RCB | SS | S |
| Green B | | J.Nelson | D.Bakhtiari | J.Sitton | E.Dietrich-Smith | T.Lang | D.Barclay | A.Quarless | J.Jones | A.Rodgers | E.Lacy | J.Kuhn |
| | | 87 | 69 | 7 | 62 | 20 | 29 | 8 | 88 | 12 | 27 | 30 |
| | | WR | L | Pe | ပ | RG | RT | 旦 | WR | QB | RB | 8 |
| | | | | | | | | | | | ther | |
| | nse | K.Golston | B.Cofield | S.Bowen | R.Kerrigan | L.Fletcher | P.Riley | B.Orakpo | D.Hall | 26 J.Wilson | B.Meriwea | B.Rambo |
| us | Defe | 64 | 96 | 72 | 9 | 59 | 26 | 86 | 23 | 26 | 31 | 24 |
| Redski | | | | | | | | | | RCB | | |
| Washington | Offense | 88 P.Garcon | 71 T.Williams | 78 K.Lichtensteiger | 63 W.Montgomery | 66 C.Chester | 74 T.Polumbus | 83 F.Davis | 85 L.Hankerson | 10 R.Griffin | 36 D.Young | 46 A.Morris |
| | | WR | ב | F@ | ပ | BG | FI | 旦 | WR | OB B | ピ | 88 |

GREEN BAY SUBSTITUTIONS — K 2 M.Crosby, P 8 T.Masthay, WR 10 J.Ross, WR 11 J.Boykin, WR 18 R.Cobb, RB 23 J.Franklin, CB 31 D.House, S 32 C.Banjo, CB 33 M.Hyde, RB 44 J.Starks, LB 49 R.Francois, LB 55 A.Mulumba, LB 57 J.Lattimore, LB 58 S.Barrington, LS 61 B.Goode, GlC 64 G.Van Roten, T 74 M.Newhouse, DE 76 M.Danieles, TE 82 R.Taylor, TE 86 B.Bostick, TE 88 J.Finley, DE 95 D.Jones, DE 96 M.Neal, DID NOT PLAY — OB 9 S.Wallace, IMACTIVES — CB 24 J.Bush, CB 29 C.Hayward, S 42 M.Burnett, LB 51 M.Palmer, G 65 L.Taylor, DE 93 J.Boyd, DE 98 G.Wilson.

| | | FIELD GOALS (made () & missed) |) & misse | e e | | | | |
|--|---|--|---|--------------------------------|--|--------------|---|---|
| J.Potter | | 50WR | M.Crosby | , fq | | (28) | | |
| VISITOR: HOME: | Washington Redski Green Bay Packers | Vashington Redskins reen Bay Packers | - 100€ | u 0‡ | છ | 4 1€0 | 000 | Total 20 38 |
| Team Packers Packers Packers Packers Packers Redskins Packers Packers Redskins | Otr Time 1 8:02 1 2:27 2 7:07 2 7:07 3 8:16 3 4:15 3 4:15 4 7:36 4 7:36 | Play Description (Extra Point) (Drive Info) M. Orsely 28 Vd. Helid Goal (14-70, G.S5) M. Grosby 28 Vd. Helid Goal (14-70, G.S5) J. Nelson 14 Vd. pass from A Rodgers (M. Crosby kick) (8-75, J. Finley 3 Vd. pass from A Rodgers (M. Crosby kick) (6-90, J. Hinley 3 Vd. pass from A Rodgers (M. Crosby kick) (6-90, Starton 6 Vd. pass from A Rodgers (M. Crosby kick) (4-60, Starton 6 Vd. pass from R. Griffin (J. Potter kick) (8-83, 4-0) J. Starks 32 Vd. run (M. Crosby kick) (4-80, 1-34) J. Read 3 Vd. pass from R. Griffin (J. Potter kick) (12-6) S. Moss 9 Vd. pass from R. Gri | 2) (kick) (4-4-2, 0.41) (kick) (6-9, 2.57) (kick) (4-60, 1.55) (3-83, 4.01) (12-80, 6.39) (4-4, 1.38) | 3:41) 3:13) 57) 1:53) | Visite Visite | Visito | Visitor 0 0 0 0 0 0 0 0 0 0 0 0 0 0 0 0 0 0 0 | Home 3 10 17 17 33 33 38 38 38 |

0-00-00-

9

| | Was | Washington Redskins | on Rec | dsking | cs. | | | | | G | reen Ba | Green Bay Packers | ers | | | |
|--|---------------|--------------------------------------|--|-----------------|----------------|----------------------|---|-----------------------------|---|-------------------------|-----------------------------------|---|---|---|------------------------------------|---------------------------|
| RUSHING | - | AT | YDS | Ā | AVG | P | | 욘 | RUSHING | | ЦΥ | YDS | AVG | P | | P |
| A Morris | | 73 | 107 | | 8.2 | 33 | | C | .l Starks | | 20 | 132 | 99 | 321 | | - |
| R. Griffin | | 4 | - | | 3 0 | 1 4 | | 0 0 | Flacy | | 3 | 1 | 10.0 | 5 5 | | - c |
| | | | • | | 9 | | |) | A.Rodaers | | - ო | ကု | -1.0 | 7 | | 0 |
| Total | | 17 | 108 | | 6.4 | 32 | | 0 | Total | | 24 | 139 | 5.8 | 32t | | - |
| PASSING ATT R.Griffin 40 Total 40 | | CMP YDS 26 320 26 320 | S SKYP 0 1/6 0 1/6 | • | 5 ε ε 2 4 4 | 2 4 4 | ■ 104 ■ 1 | RT 104.2 104.2 | PASSING A A.Rodgers Total | ATT C 1 42 42 42 | CMP YDS 34 480 34 480 | S SK/YD 30 4/39 30 4/39 | 5 4 4 | LG 57 57 | IN RT 0 146.0 0 146.0 | RT 16.0 16.0 |
| PASS RECEIVING P. Garcon S. Moss S. Moss J. Reed J. Morgan L. Paulsen A. Morris F. Davis F. Davis P. Davis P. Davis P. Davis P. Davis P. Davis | 45 | 0 ∞∞∞∞∞∞∞∞ | ADY 143.000000000000000000000000000000000000 | 4 | 2 | 2 46555277586 | | <u>A</u> 0-000000 | PASS RECEIVING J.Jones N.Cobb J.Starks J.Starks J.Nelson A.Quarless | <u> </u> | δ -ωω4ω- | YDS 178 128 65 36 66 7 | A 16.2 10.8 10.8 10.0 7.0 | LG 57 35t 27 27 15 37 | | 0 0++080 |
| Total | | - 52 | 320 | | 2.3 | ۸ 4 | | ာ က | Total | | 34 | 480 | 14.1 | 22 | | 4 |
| INTERCEPTIONS | | 9 | YDS | | AVG | Ľ | | 2 | INTERCEPTIONS | s | 9 | YDS | AVG | LG | | 욘 |
| Total | | 0 | 0 | | 0.0 | 0 | | 0 | M.Neal Total | | | 2 2 | 5.0 | വവ | | 00 |
| TING ca | NO S | _ | AVG 36.8 | NET 34.6 | E 0 | 3 IN20 | | 2 8 8 | rinG ithay | ð. S | YDS / | | NET T 37.3 | <u>≅</u> p ○ | N20 1 | LG |
| Total | | 184 | 36.8 | 34.6 | · | _ | က | 48 | Total | က | | 40.3 | 37.3 | 0 | - | 21 |
| PUNT RETURNS C.Thompson | 9 ≈ | YDS | | AVG 4.5 | ပ္ င | LG 6 | ក ក្រ ទ | e° | PUNT RETURNS | ۹ - | YDS | AVG 11.0 | υ c | <u>-</u> | | <u>د</u> د |
| (ont of bounds) | - | 0 | | 0.0 | 0 | | 0 | 0 | R.Cobb | 0 1 | 00 | 0.0 | | | . 0 0 | 00 |
| Returns | 2 | 6 | 7 | 4.5 | 0 | v | (0 | 0 | (downed) (out of bounds) Returns | | 001 | 0.0 | 500 | - | 00= | 000 |
| JRNS | 9 | YDS | AVG | ច | ပ္ပ | ១ | | 욘 | KICK RETURNS | 2 | YDS | 4 | ш | _ | re E | 욘 |
| C.Thompson | က | 29 | ÷ | 19.7 | 0 | 28 | ~ | 0 | J.Ross | - | 14 | 14.0 | | | 4 | 0 |
| (t'back) | 4 | 0 | ٠ | 0.0 | 0 | 0 | _ | 0 | R.Cobb | - | 10 | 10.0 | 0 | | 0 | 0 |
| Returns | က | 29 | 15 | 19.7 | 0 | 28 | Ф. | 0 | (ťback) Returns | 2 2 | 0 24 | 0.0 12.0 | | _ | 0 4 | 00 |
| FUMBLES Fun D.Hall Total | Own n Lost | Own Fum Lost Rec Yds 0 0 0 0 0 0 0 0 | /ds 7 0 | 5 0 0 | Opp Rec | Yds 0 | <u> </u> | Bds 0 | FUMBLES Fi J.Jones Total | m ⊢ − d | Own FumLost Rec Yds 1 1 0 0 | Yds TD | Opp FF Rec 0 0 | c | <u> </u> | Out 1 d |

| Visitor | Home | Visitor | Home |
|--|----------|---|--------------|
| Redskins | Packers | Redskins | Packers |
| TOTAL FIRST DOWNS18 | 28 | FGs - PATs had blocked0-0 | 0-0 |
| By Rushing 3 | 10 | Net Punting Average34.6 | 37.3 |
| By Passing | 18 | TOTAL RETURN YARDS (not inc. kickoffs)9 | 16 |
| By Penalty | 0 | No. and Yards Punt Returns2-9 | 1-1 |
| THIRD-DOWN EFFICIENCY 3-11-27% 4-10-40% | 1-10-40% | No. and Yards Kickoff Returns3-59 | 2-24 |
| FOURTH-DOWN EFFICIENCY1-2-50% 1 | 1-1-100% | : No. and Yards Interception Returns0-0 | 1-5 |
| TOTAL NET YARDS 422 | 280 | PENALTIES Number and Yards7-78 | 4-40 |
| Total Offensive Plays58 | 20 | FUMBLES Number and Lost0-0 | - |
| Average gain per offensive play7.3 | 8.3 | TOUCHDOWNS3 | 2 |
| NET YARDS RUSHING 108 | 139 | Rushing0 | - |
| Total Rushing Plays17 | 24 | . Passing3 | 4 |
| Average gain per rushing play6.4 | 5.8 | EXTRA POINTS Made-Attempts2-3 | 2-2 |
| Tackles for a loss-number and yards2-5 | 1-3 | Kicking Made-Attempts2-2 | 2-2 |
| NET YARDS PASSING 314 | 441 | : Passing Made-Attempts0-1 | 0-0 |
| Times thrown - yards lost att. to pass | 4-39 | : FIELD GOALS Made-Attempts0-1 | Ţ |
| Gross yards passing 320 | 480 | RED-ZONE EFFICIENCY 3-3-100% | 3-6-50% |
| PASS ATT-COMP-INT40-26-1 | 42-34-0 | GOAL-TO-GO EFFICIENCY 2-2-100% | 2-4-50% |
| Average gain per pass play7.7 | 9.6 | SAFETIES | 0 |
| KICKOFFS Number-In EZ-Touchbacks 4-2-2 | 7-6-4 | : FINAL SCORE | 38 |
| PUNTS Number and Average5-36.8 | 3-40.3 | TIME OF POSSESSION27:31 | 32:29 |
| Had Blocked0 | 0 | | |

CINCINNATI — Green Bay went out and let one get away on Sunday. Terence Newman returned a fumble 58 yards for a touchdown with 3 minutes, 47 seconds left, rallying the Cincinnati Bengals to a 34-30 victory.

Each team gave if away four times. Each team returned a fumble for a touchdown — M.D. Jennings ran one back for Green Bay. The Bengals blew

a 14-point lead, and the Packers let a 16-point lead get away in the second half. Green Bay scored 30 consecutive points and lost.
The second-half comeback completed an exhibitation week at Paul Brown Stadium for the Bannals, who heat AFC North rival Diffsburnth 20-10 on

The second-half comeback completed an exhilarating week at Paul Brown Stadium for the Bengals, who beat AFC North rival Pittsburgh 20-10 on Monday night with an impressive defensive game.

The defense made the difference again against Aaron Rodgers and Green Bay's high-powered but injury-depleted offense. Rodgers was 26 of 43 for 244 yards with a touchdown, but was sacked four times and threw two interceptions.

Green Bay lost tight end Jermichael Finley to a concussion and ran out of running backs. Eddie Lacy was inactive with a concussion, James Starks hurt a knee in the first half, and rookie Johnathan Franklin ran for 103 yards and a touchdown before limping off at the start of the final series. The Bengals were missing cornerback Dre Kirkpatrick, sidelined with a hamstring injury, but got plenty of pressure on Rodgers and made the

deciding furmover.

Trying to put the game away, Green Bay went for it on fourth-and-1 at the Cincinnati 30-yard line. Franklin was stripped of the ball, Reggie Nelson

picked it up and started to run, but fumbled and Newman scooped it up and went the rest of the way.
Procincial social two foundations within a 10-second scool in the first coords, claded by a fumble on a bishoff but wound un besided to also

Cincinnati scored two touchdowns within a 12-second span in the first quarter, aided by a fumble on a kickoff, but wound up having to play catch-up as its offense bogged down.

Andy Dalton was 20 of 28 for 235 yards with two touchdowns, an interception and a fumble.

OFFICIALS — Referee: Clete Blakeman (34); Umpire: Garth DeFelice (53); Head Linesman: Tony Veteri (36); Line Judge: Ron Marinucci (107); Side Judge: Greg Meyer (78); Field Judge: David Meslow (118); Back Judge: Terrence Miles (111); Replay Official: Dick Creed

| | | | | | (O) | STARTING LINEUPS | | | | | |
|----|------------|-------------|-----------|------|------------|------------------|----|---------------|--------------|------|-------------|
| | 0 | Green Bay | / Packers | | | | | Cincinnati | nati Bengals | SIS. | |
| | Offense | | | efei | nse | | | Offense | | ۵ | Defense |
| WR | 87 J.Nels | son | F | 29 | R.Pickett | WR | 12 | M.Sanu | E | 96 | C.Dunlap |
| 느 | 69 D.Bak | chtiari | LDE | 8 | B.Raji | 디 | 77 | A.Whitworth | Þ | 94 | D.Peko |
| ГG | 71 J.Sitt | on | LOLB | 53 | N.Perry | PT | 65 | C.Boling | Ы | 97 | G.Atkins |
| ပ | 62 E.Diet | trich-Smith | | 20 | A.Hawk | O | 64 | K.Cook | RDE | 93 | M.Johnson |
| RG | 70 T.Lan | Ö | | 26 | B.Jones | RG | 99 | K.Zeitler | 80 | 24 | A.Jones |
| R | 67 D.Bar | clay | | 25 | C.Matthews | RT | 7 | An.Smith | EB | 28 | R.Maualuga |
| 出 | 88 J.Finl. | ey | | 38 | T.Williams | <u> </u> | 84 | J.Gresham | P P | 22 | V.Burfict |
| WR | 18 R.Cot | qc | | 37 | S.Shields | WR | 9 | A.Green | CB | 23 | T.Newman |
| WR | 89 J.Jon | es | | 33 | M.Hyde | QB | 14 | A.Dalton | RCB | 29 | L.Hall |
| 0B | 12 A.Roc | dgers | SS | 32 | | HB. | 42 | B.Green-Ellis | SS | 43 | G.Iloka |
| 88 | 44 J.Star | 4 J.Starks | S | 43 | | 世 | 82 | T.Eifert | S | 20 | 20 R.Nelson |

GREEN BAY SUBSTITUTIONS— K 2 M.Crosby, P 8 T.Masthay, WR 10 J.Ross, WR 11 J.Boykin, S 22 J.McMillian, RB 23 J.Franklin, CB 31 D.House, LB 49 R.Francois, LB 51 N.Palmer, LB 55 A.Mulumba, LB 57 J.Lattimore, LB 58 S.Barrington, LS 61 B.Goode, G/C 64 G.Van Roten, T 74 M.Nawhouse, DE 76 M.Daniels, TE 81 A.Quarless, TE 82 R.Taylor, TE 86 B.Bostlick, DE 95 D.Jones, DE 96 M.Naal, DT 97 J.Jolly, DE 98 C.Wilson, DID NOT PLAY — 08 9 S.Wallace, INACTIVES — CB 24 J.Bush, RB 27 E.Lacy, CB 29 C.Hayward, FB J.Kuhn, S 42 M.Burnett, G 65 L.Taylor, DE 93 J.Boyd.

| R.Cobb 0 0 0 | A.Hawk 0 0 0 | M.Jennings 0 0 0 | Total 2 2 0 | | | TOTAL FIRST DOWNS | By Passing | By Penalty | THIRD-DOWN EFFICIENCY | FOURTH-DOWN EFFICIENCY. | TOTAL NET YARDS | I otal Unensive Plays | Average gain per offensive play. | Total Rushing Plays | Average dain per rushing play | Tackles for a loss-number and va | NET YARDS PASSING | Times thrown - vards lost att. to r | Gross vards passing | PASS ATT-COMP-INT | Average gain per pass play | KICKOFFS Number-In EZ-Touc | PUNTS Number and Average | Had Blocked |
|---------------------------------|----------------|------------------|--------------------|--|----------------------------|--|--|------------|-----------------------|---|-----------------------|---|--|---------------------|-------------------------------|----------------------------------|-------------------|-------------------------------------|---------------------|-------------------|----------------------------|----------------------------|--------------------------|-------------|
| | | Total | 34 | Home 7 | 4. | 4 4 | 4: | 4 5 | 4 | 51 | 27 | 5 | | | | 0 | 0 | 0 | 0 | 0 | - | 0 | 0 | က |
| | | ĭ | | 운 | | | | | | | | | | ᆵ | 9 | 0-0 | 0-0 | 0-0 | 0-0 | 0-0 | 0-0 | 0-0 | 0-0 | Ξ |
| | | D O | 0 | Visitor 0 | 00 | n 0 | 5 | 92, | | | 98 | | | 띮 | 0 | 0 | 0 | 0 | 0 | 0 | 0 | 0 | 0 | က |
| | _ | | | : | - | | | | | | - | | | 띮 | 0 | 0 | 2 | 0 | 0 | 0 | 0 | 0 | 0 | က |
| | 52WL | 4 0 | 3.0 | : | : | | | : | | : | : | 1 | | QBH | - | 0 | 2 | 0 | 0 | _ | 0 | 0 | 0 | ω |
| | | | | | - | | | - | | | - | | | Sck | - | 5 | 4 | 2 | 2 | 9 | 9 | 9 | 2 | 4-20 |
| | | യ∣⊴ | 7 | : | : | : | | : | | : | : | : | | 빍 | 2 | - 2 | 2 | - 2 | - 2 | _ | _ | _ | _ | 2 |
| | | - | | | - | | | - | | | - | - | a F | A TEL | 0 | 0 | 0 | 2 | 2 | - | - | - | - | 2 |
| | | | | : | - | : : | | : | | | : | 1 | ĘĊ | <u>-</u> | 2 | 2 | 2 | 0 | 0 | 0 | 0 | 0 | 0 | 55 |
| ଗ | aut | U 16 | 0 | | - | | | | | | (9 | | S S | | | | | | | | | | | 4 |
| FIELD GOALS (made () & missed) | M.Nugent | - C | 14 | Play Description (Extra Point) (Drive Info) G. Bernard 3 vd. run (M. Nugent kick) (10-80, 5:40) | (1-2, 0:12) | A.Crosby 41 yd. Field Goal (4-3, 0:46) | M.Crosby 19 yd. Field Goal (7-20, 3:11). | 00000 | roshv kick) (5-92. 1 | A.Green 20 yd. pass from A.Dalton (M.Nugent kick) (4-65, 1:40 | k blocked) (7-95, 2:4 | INEWILIALI DO YU. IUIIIDIE IECOVELY (IVI.INUGEIIL KICK) | GREEN BAY DEFENSIVE STATISTICS (official | | M.Daniels | D.House | C.Matthews | J.Jolly | M.Neal | D.Jones | J.McMillian | A.Mulumba | C.Wilson | Totals |
| LS | | | | 9 | ŠĆ. | :46) M Cro | 3:11) | 5:35 | | S | Kick | Z. | SNE | Int PD | 0 | | 0 | | | | 0 | | - | 0 |
| GOA | | | | Point nt kic | gent | 1-3, 111,0 | 7-20, | 12-70 | y Kick | Dalton | Daltor | overy | ij | | 0-0 | 0-0 | 0-0 | 0-0 | 0-0 | Ţ | 0-0 | 0-0 | 0-0 | 0-0 |
| 믭 | | | | Nuge | N.N. | M.Crosby 41 yd. Field Goal (4-3, 0:46) M.Jennings 24 yd. filmble refliro (M.C | oal | joal | ARG | m A. | om A. | 20 20 | \ ∖ | 띮 | - | - | - | 0 | 0 | 0 | 0 | 0 | 0 | 0 |
| 囸 | | | | J (E | 5 | -ield (| ield | ield (| s fron | iss fro | ass fr | | N B | QBH FF | _ | 0 | 0 | 0 | 0 | 0 | 0 | 0 | 0 | 0 |
| | | | | vd. r | B.Green-Ellis 2 yd. run (N | 7 yd. 24 yd | yd. | . yd. | yu | yd. | yd. | oo yu. | RE | 8 | _ | _ | _ | 0 | 0 | 0 | _ | 0 | 0 | 0 |
| | (56) | | | Desc | | Sby 4. | sby 18 | sby 26 | 7 IIIV | in 20 | es 11 | P | ত | Sck | 9 | 9 | 7 | 9 | 2 | 2 | φ | 5 | 5 | 0 |
| | (41) (19) (26) | ckers | ngals | Berr | 3.Gree | A.C. | M.Cro | M.Cro | l lone | A.Gree | M.Jon | .New | | 빍 | 13 | 13 | 2 | 2 | 4 | 4 | က | က | က | က |
| | 4 | 3av P. | Cincinnati Bengals | | | | | | | | | | | 出 | 7 | | _ | 3 | - | - | - | - | 0 | 0 |
| | | reen | ncinn | Time | 9:08 | 14:5 | 6:32 | 00.5 | 5:30 | 3:50 | 10:55 | 74.0 | | ~ i | = | 0 | 4 | 2 | დ | თ | e e | . 2 | - | 0 |
| | | Ē | 50 | ŧ, | · (| 0.0 | 121 | 0.0 | ი თ | က | 44 | 4 | | Þ | _ | - | | | | | | | | |
| | M.Crosby | VISITOR | HOME | Team Bengals | Bengals | Packers | Packers | Packers | Packers | Bengals | Bengals | pengals | | | B.Jones | A.Hawk | M.Jennings | N.Perny | M.Hyde | S.Shields | T.Williams | C.Banjo | R.Pickett | B.Raji |

| | Green B | Green Bay Packers | rs | | Γ | | ٥ | Cincinnati Bengals | ti Beng | sls | | | |
|--|---|--------------------------------------|-----------------------------------|----------------------|--------------------|--|------------------------------------|---------------------------------|---------------------------|---|--------------------|-----------------------------|-----------------|
| RUSHING .I Franklin | ₽ | YDS | AVG 7.9 | ت ا | ₽- | RUSHING G Bernard | | ¥ ₽ | Y DS | AVG | ے ت | F | ο - |
| J.Starks | 5 4 | 22 | 3.9 | - 5 | - 0 | B.Green-Ellis | | 2 0 | 29 29 | 2.9 | 유 | | |
| A.Rodgers Total | 30 3 | 24 182 | 8.0 | 18 | 0 - | A.Dalton Total | | 24 4 | 82 3 | 3.4 | 4 7 | | 0 2 |
| PASSING ATT A.Rodgers 43 Total 43 | CMP YDS 26 244 26 244 | 'DS SK/YD 244 4/27 244 4/27 | Η. | | RT 64.5 64.5 | PASSING A.Dalton Total | ATT Cl | CMP YDS 20 235 20 235 | S SK/YI 5 4/20 | 2 2 3 3 4 5 5 5 5 5 5 5 5 5 5 5 5 5 5 5 5 5 | 32 1 N | RT 105.5 105.5 | F 10.10 |
| CEIVIN | δ ∞αυ4 | YDS 93 34 | AVG 11.6 10.8 8.5 | 2 888 1388 | 6 00- | PASS RECEIVING M.Sanu G.Bernard A.Green | ត្ន | ৹ববব | ⋝ | Q 0 0 0 0 | _ | ₽00- | 000- |
| J.Franklin A.Quarless R.Taylor I. Ross | mm∼- | 233 11233 | 7.7 7.0 8.5 | ⊖ ⊖∞∝ | 0000 | J.Gresham M.Jones T.Eifert | | 4∞− | 27 38 7 | 6.8 12.7 7.0 | 721 | | 0-0 |
| Total | 26 | 244 | 9.4 | 30 | ·- | Total | | 20 | 235 | 11.8 | 32 | | 2 |
| INTERCEPTIONS S.Shields | 8 - | YDS | AVG 1.0 | ō – | P ° | INTERCEPTIONS T.Newman | S | 8 | XDS | AVG 9.0 | 5 000 | - | 600 |
| Total | - | _ | 1.0 | - | 0 | Total | | - 2 | | 4.5 | ၁၈ | | 00 |
| PUNTING NO T.Masthay 3 Total 3 | YDS 130 130 | AVG 7 43.3 43.3 | NET TB 43.3 0 43.3 0 | 33 33 | 5 5 55 | PUNTING K.Huber Total | გ ^{ოო} | YDS A 131 4 131 4 | AVG N 43.7 | NET TB 43.7 0 43.7 0 | IN20 1 | 55 55 55 | (5 LO LO |
| PUNT RETURNS N J.Ross R.Cobb (out of bounds) Returns | VDX 00 0 0 0 0 0 0 0 0 0 0 0 0 0 0 0 0 0 0 | S AVG 0.0 0.0 0.0 0.0 0.0 0.0 | D 0 8 | 5 0000 | P 0 0 0 0 | PUNT RETURNS B.Tate (downed) (out of bounds) Returns | 8 0 0 | 7 000 | AVG 0.0 0.0 0.0 | 5-00- | 2 0000 | E | 00000 |
| KICK RETURNS N J.Ross (out of bounds) (t'back) | NO YDS 2 21 1 0 3 0 | S AVG 1 10.5 0 0.0 0.0 | Ö 000 | LG | ٥٥٥ | KICK RETURNS B.Tate (t'back) | 0 4 2 | YDS 111 0 | AVG 27.8 0.0 | J 0 0 | 32 0 | ₽°° | 000 |
| Returns | 2 21 | | | 21 | 0 | Returns | 4 | Ξ | 27.8 | 0 | 32 | | 0 |
| FUMBLES FumLo | Own Lost Rec | Yds TD | Opp FF Rec | Yds T | Out | | FumLost | Own st Rec | ds TD | Opp FF Rec | Yds | Out DBds | ± « |
| J.Franklin 1 | | | 0 0 | 00 | 00 | R.Nelson | | 0 0 | 00 | 00 | 90 | 00 | 00 |
| C.Matthews 0 | - 0 0 | | 7 5 6 | 00 ~ | | B.Green-Ellis | | | | | 000 | 000 | 000 |
| .SI | 000 | | | 000 | 000 | B.Tate | < | | 000 | | 000 | 000 | 000 |
| | | | - 0 0 | 003 | 000 | C.Peerman | 000 | | 000 | | 000 | 000 | 000 |
| Total 2 | | | 2 - 0 | 27 | | M.Johnson T.Mays Total | 200 | 300 | 58 0 | - 0 - | 009 | 000 | 000 |
| TOTAL FIRST DOWNS | SNS : | | Visitor Packers | l a | Home angals | FGs - PATs had blocked. | block | 9 | | Visitor Packers | m | Home engals 0-1 | |
| By Rushing By Passing | | | 12.4 | | | Net Punting Average | N YARI | DS (not | inc. kic | 43.3 koffs) 1 | თ - - c | 43.7 | |
| THIRD-DOWN EFFICIENCY FOURTH-DOWN EFFICIENCY | ICIENCY | <u> </u> | 0-2-0% | 4 | 11-36% 0-0-0% | No. and Yards Kickoff Returns No. and Yards Interception Returns | Kickoff Kickoff Intercep | Wills Returns . tion Retu | rns | 2-21 | 4 | 4-111 2-9 | |
| TOTAL NET YARDS Total Offensive Plays | ω & | | 77 | | 297 56 | PENALTIES Number and Yards FUMBLES Number and Lost | mber a ber an | ind Yard d Lost | <u>s</u> | 4-55 | | 5-43 5-3 | |
| Average gain per offensive play. | fensive pla | | 5.2 | | 5.3 82 | TOUCHDOWNS Rushing | | | | | e − | 2 2 | |
| Total Rushing Plays Average gain per rushing play | sshing play | | 30 | | 3.4 | Passing | | | | | | 7 - | |
| Tackles for a loss-numb NET YARDS PASSING | umber and ING | yards | 2-5 | | 215 | EXTRA POINTS Made-Attempts Kicking Made-Attempts | Made: vttempts | -Attemp | ts | e. e | നന | 4-5 4-5 | |
| Times thrown - yards lost att. to pass Gross yards passing | ds lost att. g | to pass | 244 | 4-20 235 | -20 | FIELD GOALS Made-Attempts RED-ZONE EFFICIENCY | /ade-/ | vttempts SY | | 2-4-50% | က် | 00% | |
| PASS ATT-COMP-INT Average gain per pass play | NT | | ₹ : | | 0-1 6.7 | GOAL-TO-GO EFFICIENCY SAFETIES | FICE | NC. | | 2-4-50% | ċ | .2-100% 0 | |
| KICKOFFS Number-in EZ-Touchbacks PUNTS Number and Average | r-In EZ-To d Averag | ouchback le | (s6-5-2 3-43.3 | (.) | 6-4-3 3-43.7 | FINAL SCORE | SSIOI | 7 | | 30 | | 34 | |
| Had Blocked | ' : : : | | 0 0 | | 0 | | | | | | | | _ |

GREEN BAY, Wis. (AP) -- James Jones' 83-yard touchdown reception late in the third quarter was just the big-play spark the Packers needed to liven up an offense that otherwise settled for field goals in a 22-9 win Sunday over the undermanned Detroit Lions.

Mason Crosby kicked a franchise-tying five field goals, while the defense contained Reggie Bush and took advantage of an offense playing without star receiver Calvin Johnson, who had missed a couple days of practice during the week with a knee injury.

With Johnson out, Jones stole the show with a highlight-reel catch.

Jones had a step on his man down the left sideline, and Aaron Rodgers delivered a perfectly timed throw. With another defensive back closing in around the 15, Jones turned right about 45 degrees to get into the end zone for a 16-3 lead with 3:12 left in the third quarter. Jones, who finished with four catches for 127 yards, barely missed another long score after his foot grazed the sideline in the end zone late in the fourth quarter.

Rodgers was 20 for 30 for 274 yards, and Eddie Lacy ran for 99 yards on 23 carries in his return from a Week 2 concussion, as the Packers (2-2) and 4 their winning charle in Micropolish and their languages of the 20 to 30 to 30

extended their winning streak in Wisconsin over the Lions (3-2) to 23.

Randall Cobb set up Crosby's 31-yard field goal in the third quarter with a 67-yard dash into Lions territory after lining up in the backfield. Crosby

also was good from 26 and 52 yards in the first half and added makes from 42 and 45 in the fourth quarter.

The defense set the pace for Green Bay before the offense caught up, as the Packers recorded five sacks, all from their linebackers, including one

Bush was held to 44 yards on 13 carries and four catches for 25 yards. The Packers' improved run defense mostly contained the dangerous Bush on first-down runs, leaving the Lions with long second- and third-down situations.

from Clay Matthews before he left with a thumb injury.

Matthew Stafford finished 25 for 40 for 262 yards and the Lions' only touchdown came late when Stafford found Kris Durham for a 13-yard score.

OFFICIALS — Referee: Jerome Boger (23); Umpire: Tony Michalek (115); Head Linesman: Ed Camp (134); Line Judge: Tom Stephan (68); Side Judge: Allen Baynes (56); Field Judge: Dyrol Prioleau (109); Back Judge: Tony Steratore (112); Replay Official: Carl Madsen

STARTING LINEUPS Great Lions Gre

| Green Bay Packers | Offense Defense | WR 87 J.Nelson LDE 90 B.Raji | LT 69 D.Bakhtiari NT 79 R.Pickett | LG 71 J.Sitton LOLB 96 M.Neal | C 62 E.Dietrich-Smith BLB 50 A.Hawk | RG 70 T.Lang MLB 59 B.Jones | RT 67 D.Barclay ROLB 52 C.Matthews | TE 88 J.Finley LCB 38 T.Williams | WR 18 R.Cobb RCB 37 S.Shields | WR 89 J.Jones SS 42 M.Burnett | QB 12 A.Rodgers FS 43 M.Jennings | RB 27 E.Lacv CB 31 D.House |
|-------------------|-----------------|------------------------------|-----------------------------------|-------------------------------|-------------------------------------|-----------------------------|------------------------------------|----------------------------------|-------------------------------|-------------------------------|----------------------------------|----------------------------|
| | Defense | DE 94 E.Ansah | DT 98 N.Fairley | DT 90 N.Suh | DE 79 W.Young | MLB 55 S.Tulloch | OLB 54 D.Levy | RCB 31 R.Mathis | LCB 23 C.Houston | SS 27 G.Quin | FS 26 L.Delmas | CB 28 D.Bentlev |
| | Offens | | | | | | | 87 B.Pettigrew | | | | |
| | | WR | | ГG | ပ | RG | H | 出 | WR | OB | RB | 8 |

GREEN BAY SUBSTITUTIONS — K 2 M.Crosby, P 8 T.Masthay, WR 11 J.Boykin, S 22 J.McMillian, RB 23 J.Franklin, CB 24 J.Bush, FB 30 J.Kuhn, S 32 C.Banjo, CB 33 M.Hyde, RB 34 M.Hill, LB 49 R.Francois, LB 53 N.Perry, LB 55 A.Mulumba, LB 57 J.Lattimore, LB 58 S.Barrington, LS 61 B.Goode, 6 65 L.Taylor, T 774 M.Newhouse, DE 76 M.Daniels, TE 81 A.Quarless, TE 82 R.Taylor, DE 95 D.Jones, DT 97 J.Jolly, <u>DID NOT</u> J.B. 42 W. OR 95 S.Wallace, INACTIVES — CB 29 C.Hayward, RB 44 J.Starks, LB 51 N.Palmer, G/C 64 G.Van Roten, TE 86 B.Bostick, DE 93 J.Boyd, DE 98 C.Wilson.

| D.Akers | | FIELD GOALS (made () & missed) (53) M.Crosby | M.Crosby | ≘ & | (2) | (26) (52) (31) (42) (45) | 2) (45) | |
|--|---|---|---|-----------------|----------------|--------------------------|-------------|----------------------------------|
| VISITOR: HOME: | Detroit Lions Green Bay Packers | ins Packers | - 0 m | വ നന | ω 100 € | 4 00 | 000 | Total 9 22 |
| Team Packers Packers Lions Packers Packers Packers Packers | Otr Time 1:24 2 11:19 2 0:15 3 5:04 3 3 3:12 4 10:16 4 3:50 | Play Description (Extra Point) (Drive Info) Visito M.Crosby 28 vd. Field Goal (12-27, 750) M.Crospy 28 vd. Field Goal (12-38, 3.52) M.Crosby 28 vd. Field Goal (18-78, 3.22) M.Crosby 33 vd. Field Goal (18-78, 2.32) M. Crosby 33 vd. Field Goal (18-78, 2.32) J.Jones 83 vd. pass from A Rodgers (M.Crosby kick) (2-78, 0.54) M. Crosby 45 vd. Field Goal (18-48, 3.51) M.Crosby 45 vd. Field Goal (1-34, 3.11) | VISITE 0) 10 11 12 13 14 16 17 18 18 18 18 18 18 18 18 18 18 18 18 18 | k) (2-78, 0:54) | |) Visito | Visitor | Home 33 6 6 16 19 |
| Lions | 4 2:06 | K.Durham 13 yd. pass from M.Stafford (pass failed) (8-80, 1:44) | tailed) (8-80, 1 | :44) | | | ъ : : | 7.7 |

GREEN BAY DEFENSIVE STATISTICS (official)

| | | | | | | | | | | | | | Ì | | | | | | | |
|------------|---------|---|---|----|-----|-----|-----|---|-----|---|-------------|-------|---|---|---|-----|-----|---|-----|----|
| | 5 | ۷ | 턴 | Ę | 상 | QBH | 出 | 뜐 | Ħ | ŏ | | 5 | ۷ | 틴 | Н | Sck | BHF | 出 | | Δ. |
| A.Hawk | 6 | က | 0 | 12 | 2 | 0 | 0 | 0 | 0-0 | 0 | | 2 | - | 0 | က | 0-0 | 0 | 0 | | |
| M.Neal | 2 | က | က | ∞ | 4- | - | 0 | 0 | 0-0 | 0 | | - | 2 | - | က | 0-0 | 0 | 0 | | |
| T.Williams | 2 | 9 | 0 | 00 | 9 | 0 | 0 | 0 | 0-0 | 2 | | - | 2 | 0 | က | 0-0 | 0 | 0 | | |
| D.House | 9 | 0 | 0 | 9 | 9 | 0 | 0 | 0 | 0-0 | - | | 2 | 0 | 0 | 2 | 0-0 | 0 | 0 | | |
| M.Burnett | 4 | 2 | 0 | 9 | 9 | 0 | 0 | 0 | 0-0 | 2 | | 2 | 0 | 0 | 2 | 0-0 | - | 0 | | |
| C.Matthews | က | က | - | 9 | -12 | - | 0 | 0 | 0-0 | - | | 0 | 2 | 0 | 2 | 0-0 | 0 | 0 | | |
| N.Perny | က | 2 | 2 | 2 | 9 | က | - | 0 | 0-0 | 0 | | 0 | 2 | 0 | 2 | 0-0 | 0 | 0 | | |
| B.Jones | 2 | က | - | 2 | 9-1 | - | 0 | 0 | | - | | - | 0 | 0 | _ | 0-0 | 0 | 0 | | |
| M.Jennings | 3 0 1 3 | 0 | - | က | 9 | 0 | 0 0 | 0 | 0-0 | 2 | J.Lattimore | 1 0 0 | 0 | 0 | _ | 0-0 | 0 0 | 0 | 0-0 | |
| S.Shields | က | 0 | 0 | က | 9 | 0 | 0 | 0 | | 2 | | 20 | 3 | 6 | - | -40 | 7 | 0 | | _ |

| | | Detroit Lions | it Li | suc | | | | | | ğ | en Ba | Green Bay Packers | kers | | | | |
|---|-------|------------------|-------------|---------|--------|----------------|-------------|--------|----------------|---------|--|-------------------|--------------|------------|----------|------------|----------|
| RUSHING | | ATT | YDS | | AVG | ГG | ď | 2 | RUSHING | ۹ | ¥∐ | YDS | AVG | G | ГG | F | ٥ |
| R.Biish | | 5 | 7 | 14 | 3.4 | ~ | 0 | _ | Flacy | | 23 | 66 | 4.3 | cr. | ۲. | | 0 |
| J.Bell | | 22 | | 21 | 4.2 | | 6 | 0 | R.Cobb | | | 72 | 36 | | 67 | | |
| M.Stafford | | - | | Ţ | -1.0 | , | Ţ | 0 | A.Rodgers | | 2 | 00 | 1.6 | 9 | 9 | | 0 |
| | | | | | | | | | J.Franklin | | က | _ | 0 | 0.3 | က | | 0 |
| Total | | 19 | • | 64 | 3.4 | 2 | 20 | 0 | Total | | 33 | 180 | 5. | 5.5 | 29 | | 0 |
| PASSING A | ATT C | CMP YDS | | SK/YD . | 2 | G | Z | F | PASSING ATT | | CMP YDS | SKY | OT OY | | Z | H | _ |
| | | 25 262 25 262 | | 5/40 | | 25 | 00 | 89.8 | : | | 20 274 | | | 834 | 00 | = | |
| 040000000000000000000000000000000000000 | (| • | 5 | | 0,7 | | | f | 2412/11/01/01 | | • | 2 | 9 | | | F | |
| B Dattions | 5 | 2 | ב ב | - | 5 ° | ءَ دُ | 5 12 | ٥ د | PASS RECEIVING | | ۽ ج | מ מ | ¥ ' | 5 9 | 5 5 | = | ۰ د |
| T.Scheffler | | 4 | | 312 | 200 | 1 - | | 00 | J.Filley | | סו | 200 | 0.0 | ú. | 2 2 | | - |
| .I Bell | | 4 | | 2 2 | 7.5 | - | 200 | 0 | J.Ivelson | | c · | 82 | 9 | 4. | 2 | | _ |
| R.Bush | | 4 | | 32 | 6.3 | - | . 0 | 0 | J.Jones | | 4 | 127 | | ∞. | 831 | | |
| K.Durham | | က | ., | 200 | 10.0 | 5 | # | - | R.Cobb | | 4 | 32 | _∞ | ∞. | 22 | | 0 |
| R.Broyles | | 0.0 | 27 | 72 | 13.5 | 52 | ۷, | 00 | E.Lacy | | - | -5 | -5 | 0. | -5 | | 0 |
| K.Ugletree P Edwards | | 2 0 | | 0 4 | 0.0 | | — « | 00 | | | | | | | | | |
| Total | | 22 | 8 | 262 | 10.5 | 5 | 25 | - c | Total | | 20 | 274 | 13.7 | 7. | 83t | | _ |
| | , | 2 | ; | | 9 | | , | í | | | 9 | | | . (| | i | |
| Total | n | 2 C | ב ב ב | | 5 C | 5 C | 'r C | 2 0 | Total | | 2 C | ກ ວິ | 5 C | 5 0 | ے و د | = | ے د |
| | | • | | , | 3 | | , | , | | | , | • | | 2 | • | | , |
| 5 | | | AVG | _ | F | | N20 | 5 | Ž | - | | Ŋ | NET | TB | IN20 | LG | G |
| S.Martin | 9 (| 31 | 51.8 | 42.8 | | ~ ~ | 2 0 | 28 | thay | m o | 1 1 1 | 47.0 | 33.7 | 2 0 | - 1 | <u>ق</u> و | 09 |
| lotal | ٥ | | 5.1.8 | | | S.I. | 7 | 28 | lotal | | | 0.7 | 33./ | 7 | _ | ō | 0.9 |
| PUNT RETURNS | 2 | YDS | | AVG | 5 | _ | 2 | ٩ | RETURNS | 9 | YDS | AVG | G | ပ္ | ro D | ₽ | ٥ |
| M.Spurlock | 0 | 0 | | 0.0 | - | | 0 | 0 | M.Hyde | 2 | 7 | က် | 5. | 0 | 2 | _ | 0 |
| (ťback) | 2 | 0 | | 0.0 | 0 | | 0 | 0 | R.Cobb | 2 | 7 | က | 3.5 | 0 | 7 | _ | 0 |
| | | | | | | | | | (t'back) | 2 | 0 | 0 | 0.0 | 0 | 0 | _ | 0 |
| Returns | 0 | 0 | | 0.0 | - | | 0 | 0 | Returns | 4 | 14 | က | 5. | 0 | 7 | _ | 0 |
| KICK RETURNS | 2 | YDS | | AVG | S | _ | re | 욘 | KICK RETURNS | 9 | YDS | AVG | _o | 5 | ГG | ₽ | ٥ |
| M.Spurlock | 2 | 40 | | 20.0 | 0 | ., | 33 | 0 | (ťback) | 2 | 0 | 0 | 0.0 | 0 | 0 | _ | 0 |
| (t'back) | 2 | 0 | | 0.0 | 0 | | 0 | 0 | | | | | | | | | |
| Returns | 2 | 40 | | 20.0 | 0 | ., | 53 | 0 | Returns | 0 | 0 | 0 | 0.0 | 0 | 0 | _ | 0 |
| | Own | ٤ | | | ddO | | | Out | | Own | _ | | | ddO | | Out | = |
| FUMBLES Fu | ım | Fum Lost Rec Yds | Yds | 은 | FF Rec | Yds | | TD Bds | FUMBLES Fun | FumLost | Rec Yds | | 17日 | | Yds 1 | TDBds | s |
| M.Stafford | _ | 0 0 | 0 | 0 | 0 0 | _ | 0 | 0 | A.Rodgers | 1 | - | 9 | 0 0 | | 0 | 0 | 0 |
| R.Reiff | 0 | 0 | 0 | 0 | 0 0 | | 0 0 | 0 | J.Franklin | 0 | 0 | 0 | 0 0 | 0 | 0 | 0 | 0 |
| E.Ansah | 0 | 0 0 | 0 | 0 | 1 | | 0 0 | 0 | E.Lacv | 0 | - | 0 | 0 0 | 0 | 0 | 0 | 0 |
| | | | | | | | | | | | | 0 | 0 | 0 | 0 | 0 | 0 |
| Total | - | 0 | 0 | 0 | 1 | | 0 0 | 0 | | 2 0 | 2 | φ | 0 | 0 | 0 | 0 | 0 |
| | | | l | | | l | l | | | | | | | | | | Γ |

| Home | | 33.7 | | • | | | 10-72 | 2-0 | - | 0 | - | - | - | 0-0 | 2-2 | 0-2-0% | 0-1-0% | 0 | 22 | 32:19 | |
|---------|------------------------|-------------------------|---|-------------------------------|--|---|--------------------------------|----------------------------|---------------------------------|----------------------|-----------------------|----------------------------------|--|----------------------------|---|------------------------------|-----------------------------|--------------------------------|---------------------------------------|--------------------------------|--------------|
| Visitor | FGs - PATs had blocked | Net Punting Average42.8 | TOTAL RETURN YARDS (not inc. kickoffs)0 | No. and Yards Punt Returns0-0 | No. and Yards Kickoff Returns2-40 | : No. and Yards Interception Returns0-0 | PENALTIES Number and Yards7-50 | FUMBLES Number and Lost1-0 | TOUCHDOWNS | : Rushing0 | Passing1 | EXTRA POINTS Made-Attempts0-1 | : Kicking Made-Attempts0-0 | : Passing Made-Attempts0-1 | FIELD GOALS Made-Attempts1-1 | RED-ZONE EFFICIENCY 1-1-100% | GOAL-TO-GO EFFICIENCY0-0-0% | SAFETIES | FINAL SCORE | TIME OF POSSESSION27:41 | |
| Home | 16 | က | Ξ | 2 | 7-16-44% | %0-0-0 | 449 | 64 | 7.0 | 180 | 33 | 5.5 | 2-6 | 269 | 1-5 | 274 | 30-20-0 | 8.7 | 2-7-5 | 3-47.0 | 0 |
| Visitor | TOTAL FIRST DOWNS19 | By Rushing 5 | By Passing12 | By Penalty | THIRD-DOWN EFFICIENCY 7-15-47% 7-16-44% | FOURTH-DOWN EFFICIENCY0-1-0% | TOTAL NET YARDS286 | Total Offensive Plays 64 | Average gain per offensive play | NET YARDS RUSHING 64 | Total Rushing Plays19 | Average gain per rushing play3.4 | Tackles for a loss-number and yards2-7 | NET YARDS PASSING222 | Times thrown - yards lost att. to pass 5-40 | Gross yards passing262 | PASS ATT-COMP-INT40-25-0 | Average gain per pass play 4.9 | KICKOFFS Number-In EZ-Touchbacks3-2-2 | PUNTS Number and Average6-51.8 | Had Blocked0 |

Green Bay Packers

Baltimore Ravens

BALTIMORE — Aaron Rodgers threw a 64-yard touchdown pass to Jordy Nelson, Eddie Lacy ran for 120 yards and Mason Crosby Kicked four field goals as the Green Bay Packers beat the Baltimore Ravens 19-17 on Sunday.

GREEN BAY 19, BALT IMORE 17

ers — James Jones hurt his left knee on a first-quarter play, and Randall Cobb left for good after being struck on his right knee on a tackle by Matt Rodgers went 17 for 32 for 315 yards with one touchdown and one interception. He played most of the game without two of his top three receiv-Elam in the second quarter

Rodgers' 64-yarder to Nelson gave Green Bay a 16-3 lead late in the third quarter. After the Ravens closed to 19-17 on an 18-yard touchdown catch

by Dallas Clark with 2:04 remaining, Rodgers clinched the victory with a 52-yard completion to Jermichael Finley on a third-and-3.
Despite playing without injured linebackers Clay Matthews and Brad Jones, the Packers limited Baltimore to 47 yards rushing and registered five

sacks, including three by A.J. Hawk. Green Bay went up 9-0 in the third quarter when Crosby kicked a 50-yard field goal to cap a drive that featured a 43-yard pass play from Rodgers

Baltimore answered with its first score, a 23-yard field goal by Justin Tucker following a 59-yard completion from Joe Flacco to rookie Marlon to Jarrett Boykin.

Brown.

Harassed and hurried for much of the afternoon, Rodgers finally came up with a signature moment. Off of a play-fake, Rodgers rolled right and

Down 16-3, the Ravens began playing with a sense of urgency. Flacco directed a 10-play, 80-yard drive that ended with an 11-yard touchdown lofted a perfect spiral to Nelson, who had gotten behind Lardarius Webb.

pass to Jacoby Jones with 11:52 remaining.

Looking to enhance Green Bay's 16-10 lead, Rodgers and the Packers held onto the ball for just over 71/2 minutes before Crosby kicked a 31-yard Jones, who missed the previous four weeks with a knee injury, finished with two catches for 42 yards and had a 35-yard kickoff return. field goal with 4:17 remaining.

Flacco went 20 for 34 for 342 yards and got no help from the running game — Ray Rice finished with 34 yards on 14 carries and was stuffed three straight times inside the 5 during the second quarter.

OFFICIALS — Referee: Gene Steratore (114); Umpire: Bill Schuster (129); Head Linesman: Wayne Mackie (106); Line Judge: Jeff Seeman (45); Side Judge: Mike Weatherford (116); Field Judge: Bob Waggoner (25); Back Judge: Carl Paganelli (124); Replay Official: Paul Weidner

STARTING LINEUPS

| Baltimore Ravens | 82 T.Smith NT 9 | LT 60 E.Monroe DE 99 C.Canty | 72 K.Osemele RUSH 5 | 66 G.Gradkowski WILL 5 | 73 M.Yanda MIKE 5 | 74 M.Oher SAM 5 | 71 R.Wagner LCB 2 | 86 B.Bajema SS | 14 M.Brown FS 2 | 5 J.Flacco RCB 2 | 27 R.Rice CB |
|-------------------|-----------------|------------------------------|---------------------|--------------------------|-------------------|------------------|-------------------|----------------|-----------------|------------------|--------------|
| Green Bay Packers | 87 J.Nelson LDE | Z | 71 J.Sitton RDE | 62 E.Dietrich-Smith LOLB | 70 T.Lang BLB | 67 D.Barclay MLB | 88 J.Finley ROLB | 18 R.Cobb LCB | 89 J.Jones RCB | 12 A.Rodgers SS | 27 E.Lacy |

GREEN BAY SUBSTITUTIONS — K 2 M.Crosby, P 8 T.Masthay, WR 11 J.Boykin, S 22 J.McMillian, RB 23 J.Franklin, CB 25 J.Nixon, FB 30 J.Kuhn, CB 31 D.House, S 32 C.Banjio, CB 33 M.Hyde, RB 84 M.Hill, LB 51 N.Palmer, LB 55 A.Mulumba, LB 58 S.Barnington, LS 61 B.Goode, G 65 L.Taylor, T 44 M.Newhouse, DE 76 M.Daniels, TE 81 A.Quarless, TE 82 R.Taylor, TE 86 B.Bostick, DE 95 D.Jones, DE 98 C.Wilson.

DID NOT PLAY — CB 9 S.Wallace. INACTIVES — CB 24 J.Bush, CB 29 C.Hayward, RB 44 J.Starks, LB 52 C.Matthews, LB 59 B.Jones, G/C 64 G.Van Roten, DE 93 J.Boyd.

| | | FIELD GOALS (made () & missed) | & missed) | | | | | |
|-----------|--|---|--------------------|--------------|--|---------------|---|--------------------------------------|
| | (45) 44 | (45) 44WR (31) (50) (31) | J.Tucker | | | (23) | | |
| 0.00 | Green Bay Packers Baltimore Ravens | Packers Ravens | - ∞0 | N ∞0 | ω ნღ | 4 l∞ ‡ | b 000 | Total 19 17 |
| -00000444 | 13:11 0:00 6:06 4:34 2:12 11:52 4:17 2:04 | Play Description (Extra Point) (Drive Info) Visitor M.Crosby 45 of Hed Goal (6-53, 148) 3 M.Crosby 45 of Hed Goal (1-0, 0.02) 3 M.Crosby 50 of Hed Goal (1-0, 0.02) 9 J.Lucker 23 vd. Field Goal (1-0, 0.02) 9 J.Nelson 64 vd. pass from A Rodgers (M.Crosby kick) (1-80, 2.22) 9 J.Lochen 11 vd. pass from A Rodgers (M.Crosby kick) (10-80, 5.20) 16 M.Crosby 31 vd. Field Goal (1-22, 7.32) 16 M.Crosby 31 vd. Field Goal (1-22, 7.32) 16 M.Crosby 31 vd. Field Goal (1-22, 7.32) 16 D.Clark 18 vd. Field Goal (1-22, 7.32) 19 | (ick) (4 (10-8(| :22) | Info) Visitor State Stat | | Visitor 1000000000000000000000000000000000000 | Home 0 0 3 3 10 17 |

| | | | | | GB | EEN | B | \ \ | EFE | NSI | /E STATISTICS |) (offi | cial | _ | | | | | | | |
|-------------|------------|---|---|----|----|-----|---|--------|-----|-----|---------------|---------|------|-------|---|------|-----|---|---|-----|---|
| | 5 | Ø | 틴 | Ħ | 쏭 | QBH | Ш | 띮 | | В | | P | ۷ | 틴 | Ы | Sck | QBH | 胎 | 띮 | I P | ٥ |
| A.Hawk | 6 | က | 2 | 12 | 8 | - | 0 | 0 | | - | B.Raji | - | 2 | - | က | 0-0 | 0 | 0 | 0 | 0-0 | 0 |
| M.Burnett | 6 | 2 | 0 | Ξ | 9 | 0 | 0 | 0 | 0-0 | 0 | C.Banjo | - | - | 0 | 2 | 0-0 | 0 | 0 | 0 | 0-0 | 0 |
| J.Lattimore | 2 | 2 | 2 | 7 | 오 | - | 0 | 0 | 0-0 | 0 | M.Daniels | - | - | - | 7 | 0-0 | 0 | 0 | 0 | 9 | 0 |
| M.Hyde | 5 1 2 6 1- | _ | 2 | 9 | 10 | - | - | 0 | 0-0 | 0 | R.Pickett | 0 | 2 | 0 2 0 | 7 | 0-0 | 0 0 | 0 | 0 | 9 | 0 |
| N.Perny | 2 | - | - | 9 | Τ | - | - | 0 | 0-0 | 0 | D.House | - | 0 | 0 | - | 0-0 | 0 | 0 | 0 | 9-0 | က |
| M.Jennings | 4 | 2 | 0 | 9 | 오 | 0 | 0 | 0 | 0-0 | 0 | J.McMillian | - | 0 | 0 | - | 0-0 | 0 | 0 | 0 | 0-0 | 0 |
| J.Jolly | က | 2 | 0 | 2 | 9 | 0 | 0 | 0 | 0-0 | 0 | S.Shields | - | 0 | 0 | _ | 0-0 | 0 | 0 | 0 | 0-0 | 0 |
| A.Mulumba | - | က | 0 | 4 | 오 | 0 | 0 | 0 | 0-0 | 0 | D.Jones | 0 | - | 0 | - | 0-0 | - | 0 | _ | 9 | 0 |
| T.Williams | - | က | 0 | 4 | 오 | 0 | 0 | 0 | 0-0 | 0 | M.Neal | 0 | 0 | 0 | 0 | 0-0 | - | 0 | 0 | 9-0 | 0 |
| C.Wilson | 2 | - | 0 | က | 9 | 0 | 0 | 0 | 0-0 | 0 | Totals | 20 | 27 | 6 | 1 | 5-29 | 9 | 7 | - | 음 | 4 |

| | | 35 | 21 22 24 140 | 5.2 2.0 -3.0 4.7 | n ← ' m | 73227 | 00000 | R.Rice B.Pierce J.Flacco M.Brown Total | | 4 6 1 2 2 2 | | 34 9 6 -2 47 | 2.4 6.0 -2.0 2.1 | 15651 | | 00000 |
|--|---|--|---|--|---|--|--|---|--|---|--|--|---|----------------------------------|---|-----------------------------|
| ATT 32 32 32 | - CMP | 315 315 | SKYD 3/17 3/17 | 우 | 6 4 64 64 64 64 64 64 64 64 64 64 64 64 64 | <u> -</u> | RT 84.8 84.8 | PASSING J.Flacco Total | ATT 34 34 | CMP 20 20 | YDS 342 342 | SK/YD 5/29 5/29 | 6 2 2 | ප ස | Z 0 0 | RT 112.6 112.6 |
| PASS RECEIVING J.Melson Coobb J.Finley J.Kuhn J.Boykin J.Jones J.Frankin F.Tackin F.Tackin F.Tackin F.Tackin | | 8 44801 | 708 113 533 75 7 7 7 315 | AVG 28.3 28.3 25.0 25.0 10.0 10.0 18.5 18.5 18.5 18.5 18.5 18.5 18.5 18.5 | 7 9-0 4- 9 | 644 644 178 17 10 7 7 644 | P -0000000- | PASS RECEIVING Tooss Tooss Clark M.Brown R.Rice M.Joness | 5 NI | Σ 0 44ωωσσμ02 | | 708 899 811 71 72 82 84 84 84 84 84 | AVG 24.8 20.3 23.7 21.0 11.0 12.0 17.1 | 7 88485584508 | | 0 0-00-0000 |
| INTERCEPTIONS Total | Z | Q ° | YDS 0 | AVG | ٥ | 5 0 | 6 0 | INTERCEPTIONS J.Smith Total | SNS | 8 | | XDS 0 | AVG 0.0 | L o 0 | | ٥ |
| O o o | YDS 6 329 6 329 | | AVG N 54.8 2 | NET 1 41.8 41.8 | 18 2 2 | 1 N20 0 | LG | PUNTING S.Koch Total | 9 ග ග | YDS 375 375 | AVG 41.7 41.7 | | 31.9 31.9 | B IN20 | | 6 9 |
| PUNT RETURNS I M.Hyde J.Kuhn R.Cobb (downed) (t'back) Returns | 8 - 0 0 0 9 | XDX 688 000 000 000 000 000 000 000 000 000 | AVG 13.6 0.0 0.0 0.0 0.0 0.0 11.3 | <u>n</u> 00-00- | | 200008 800008 | ٩٠٠٠٠ | PUNT RETURNS T.Doss J.Jones (downed) (t'back) Returns | ž | | 4DS 38 0 0 38 38 | AVG 38.0 0.0 0.0 0.0 0.0 19.0 | <u>n</u> -000 - | LG 38 38 0 0 0 0 88 38 38 | | P 0 0 0 0 |
| KICK RETURNS I M.Hiil (*back) | δ – ω | YDS 19 0 | AVG 19.0 0.0 | 500 | | ಎ ೮ ೦ | 6 00 | KICK RETURNS J.Jones (ťback) | ž | | YDS 102 | AVG 25.5 0.0 | 5 0 0 | _ | 5 35 0 | £ ° ° |
| | - | 19 | 19.0 | 0 | | 19 | 0 | Returns | | 4 | 102 | 25.5 | 0 | ਲ | 2 | 0 |
| FUMBLES Fuminated Programmers Parkeline 1 D. Barciay 0 D. Barciay 0 D. Boykin 0 M. Hyde 0 M. M. Perry 0 D. Jones | Lost | Own Bec Y | QT 8by | F 00000 | > | Yds 1 | Out 10 Bds 0 0 0 0 0 0 0 0 0 0 0 0 0 0 0 0 0 0 0 | FUMBLES J.Flacco V.Leach E.Dumervil J.Ihedigbo | Fum L 2 0 0 0 | O 4 + 0 0 | Own Rec Yd 1 0 | F | 9 % | ₽ | | Bds 0 0 0 |
| TOTAL FIRST DOWNS By Rushing By Passing By Passing By Passing By Passing By Passing By Passing By Penalty THIRD-DOWN EFFICIENCY TOTAL NET YARDS PASSING TIMES thrown - yards lost att. to pass. Gross yards passing PASS ATT-COMP-INT Average gain per pass play. Average gain per pass play PASS ATT-COMP-INT Average gain per pass play PASS Number-in EZ-Touchbacks PUNTS Number and Average Had Blocked | WNS | COLORDON COL | o o o | ~ ^ & :::: <u>;;</u> ~ ::::::::::::::::::::::::::::::::::: | | 5 | mme answers and answers answers answers and answers answers answers answers and answers answers and and answers and answers and answers and answers and answers and and answers and answers and answers and answers and answers an | Total | ad bloowers and bloowers and bloowers and bloowers and bloowers as kickon as the property of t | cked cked cked as a second cked as a second cked as a second cked and L | (not ir. (not ir. s. | 0 0 8 8 8 8 8 8 8 8 8 8 8 8 8 8 8 8 8 8 | 1 2 2 4 .0 t | 2 + | Home Ravens 31.9 31.9 31.9 31.9 32.8 4-102 1-0 6-40 2-1 2-2 2-2 2-2 2-2 2-2 1-3-33% 1-3-33% | 1 |

GREEN BAY 31, CLEVEL AND 13

GREEN BAY, Wis. -- Aaron Rodgers shuffled around the field to make plays. He jokingly needled a young receiver about his first Lambeau leap. And perhaps even most importantly, he was one of the calming influences this week on a Packers team beset with injuries.

Rodgers threw for 260 yards and three touchdown passes, Eddie Lacy ran for another score, and the defense came up clutch in a grinding, 31-13 win Sunday over the Cleveland Browns.

Rodgers finished 25 for 36 in methodically carving up Cleveland (3-4) despite already being without two of his top targets in injured receivers

Then tight end Jermichael Finley left on a stretcher with about 10 minutes to go with a neck injury after a hit by Browns safety Tashaun Gipson on a 10-yard gain. The team later said Finley had movement and feeling in his extremities. James Jones and Randall Cobb.

The Packers pressed on during a rainy night. Coach Mike McCarthy praised Rodgers and the team's other veterans with helping young players called upon to fill the holes at receiver and linebacker. They came through, starting with receiver Jarrett Boykin. Making his first start with Jones and Cobb out, Boykin finished with eight catches for 103 yards and his first career touchdown.

Green Bay (4-2) won its third straight and took over first place in the NFC North. Lacy finished with 82 yards, while Finley had a 10-yard touchdown catch in the first quarter before leaving with the injury.

The defense took care of the rest against a struggling Brandon Weeden, recording three sacks of the Browns quarterback in spite of being without starting outside linebackers Clay Matthews and Nick Perry.
Still the Browns had hope late. Cleveland thought it caught a huge break after recovering an onside kick, only for the play to be erased by

offside penalty.

The Packers got the ball back, and Rodgers found Boykin for the touchdown. The second-year pro out of Virginia Tech had two Browns closing in

before leaping at about the 1 to stretch the ball out over the goal line and bring the lead back to 18

OFFICIALS — Referee: Jeff Triplette (42); Umpire: Butch Hannah (40); Head Linesman: Phil McKinnely (110); Line Judge: Jeff Bergman (32); Side Judge: David Wyant (16); Fleld Judge: Barry Anderson (20); Back Judge: Steve Freeman (133); Replay Official: Al Hynes

STARTING LINEUPS

| Green Bay Packers | | 87 J.Nelson LDE | 81 A.Quarless NT | 69 D.Bakhtiari RDE | 71 J.Sitton LOLB | 62 E.Dietrich-Smith BLB | 70 T.Lang MLB | 67 D.Barclay ROLB | 88 J.Finley LCB | WR 11 J.Boykin RCB 37 S.Shields | 12 A.Rodgers SS | 07 E 1 par. |
|-------------------|---------|-----------------|------------------|--------------------|------------------|-------------------------|---------------|-------------------|-----------------|---------------------------------|-----------------|--------------|
| | efense | 32 D.Bryant | 38 P.Taylor | 71 A.Rubin | 37 J.Sheard | 53 C.Robertson | 52 D.Jackson | 99 P.Kruger | 23 B.Skrine | 23 J.Haden | 39 T.Gipson | 13 T Ward |
| Seveland Browns | ă | RE (| IN E | " | | | | | | FCB 2 | FS | 00 |
| Cleveland | Offense | 12 J.Gordon | 82 G.Barnidge | 73 J.Thomas | 77 J.Greco | 55 A.Mack | 66 S.Lauvao | 72 M.Schwartz | 84 J.Cameron | 18 G.Little | 3 B.Weeden | 26 W McCahaa |
| | | WR | 世 | <u>ا</u> | Pe | ပ | RG | FI | 旦 | WR | OB B | BB |

GREEN BAY SUBSTITUTIONS — K 2 M.Crosby, P 8 T.Masthay, WR 10 C.Harper, WR 19 M.White, S 22 J.McMillian, RB 23 J.Franklin, GB 25 J.J.McMillian, PB 23 J.Franklin, GB 25 J.J.McMillian, BB 23 J.Franklin, GB 37 M.Hyde, LB 58 S.Barrington, LS 61 B.Goode, 66 St. Taylor, T 74 M.Nawhouse, DE 25 J.J.McMillian, BB 32 M.J. Taylor, T 74 M.Mawhouse, DE 75 M. Daniels, TE 85 J.Schoeburner, TE 86 B.Bostick, DE 93 J.Boyd, DE 95 J.D.D.B 96 M.Naal, DE 98 C.Wilson, <u>DID NOT PLAY</u>— GB 9 S.Wallace, CB 24 J.Bush, <u>INACTIVES</u>— CB 29 C.Hayward, RB 44 J.Starks, LB 52 C.Matthews, LB 53 N.Perry, LB 59 B.Jonnes, TE 22 R.Taylor, WR 89 J.Jones

| B.Cundiff | | | (46) (44) | (44) | | | | D D | OAL | s (made | FIELD GOALS (made () & missed) M.Crosby | a ∂ | | | | (26) | (26) 52SH | _ | | |
|---|--|---------------|---|------------------------|---|---|---|--|---|--|--|----------------------------------|-----|---------------|-------|--------------|-----------|---|------|-------------------------------|
| VISITOR: HOME: | Cleveland Browns Green Bay Packers | and I Bay | Brown Packe | IS | | | | | | | 1 0 41 | വ ന ന | | m ∞ 0 | | 4 7 4 | | 000 | Lioo | 13 13 31 |
| Team Packers Packers Browns Packers Packers Packers Packers Packers | Otr Time 1 12:22 1 3:44 2 5:11 2 5:03 3 6:03 4 8:30 4 6:09 | 9 2 + | Play Do J.Finley E.Lacy 1 B.Cundif M.Crosb B.Cundif J.Nelsor J.Camer J.Boykin | Cosby Indiff Ison Mero | Play Description (Extra Linley Uot, pass from AF E. Lacy, 1 yd. run (M. Crosby P. B. Cundiff 46 yd. Fleld Goal (1 M. Crosby 26 yd. Fleld Goal (1 B. Cundiff 44 yd. Fleld Goal (1 L. Nelson 1 yd. pass from AF L. Gameron 7 yd. pass from AF L. Bowkin 20 yd. pass from AF | M. (M.) (M.) (M.) Field Field Mass 1 | (Ext from Crost d Gos d Gos d Gos d Gos from from from from | A.Ro A.Ro al (12:31) (7-54) A.Ro A.Ro A.Ro | dgers (1117) (1118) (1119) (1149) (1149) (1149) (1149) | Play Description (Extra Point) (Drive Info) Liffield 10 Vid. pass from ARodgers (M. Crosby ke Le. Lacy 1 vid. run (M. Crosby kick) (11-56, 5-49) E. Lacy 1 vid. run (M. Crosby kick) (11-56, 5-49) M. Crosby kick) (12-60, 6:25) M. Crosby 2 vid. Field Goal (12-61, 5:08) E. B. Cundiff 44 vid. Field Goal (17-20, 1-45) I. Melson 1 vid. pass from A Rodgers (M. Crosby ki J. Grammero 2 vid. pass from B wedeen (B. Cundiff L. Bowkin 20 vid. pass from A Rodgers (M. Crosby ki J. Bowkin 20 vid. pass from A Rodgers (M. Crosby ki J. Bowkin 20 vid. pass from A Rodgers (M. Crosby ki J. Bowkin 20 vid. pass from A Rodgers (M. Crosby ki J. Bowkin 20 vid. pass from A Rodgers (M. Crosby ki J. Bowkin 20 vid. pass from A Rodgers (M. Crosby ki J. Bowkin 20 vid. pass from A Rodgers (M. Crosby ki J. Bowkin 20 vid. pass from A Rodgers (M. Crosby ki J. Bowkin 20 vid. pass from A Rodgers (M. Crosby ki J. Bowkin 20 vid. pass from A Rodgers (M. Crosby ki J. Bowkin 20 vid. pass from A Rodgers (M. Crosby ki J. Bowkin 20 vid. pass from A Rodgers (M. Crosby ki J. Bowkin 20 vid. pass from A Rodgers (M. Crosby ki J. Bowkin 20 vid. pass from A Rodgers (M. Crosby ki J. Bowkin 20 vid. pass from A Rodgers (M. Crosby ki J. Bowkin 20 vid. pass from A Rodgers (M. Crosby ki J. Bowkin 20 vid. pass from B Vid. | Play Description (Extra Point) (Drive Info) Lifiley 10 v. pass from A Rodgers (M.Crossy kick) (4-40, 1:38) Landrif 40 v. pass from A Rodgers (M.Crossy kick) (11-66, 5-49) R. Cundiff 46 vd. Field Goal (12-60, 6:25) M.Crossy 29 vd. Field Goal (14-61, 5:08) S. Cundiff 44 vd. Field Goal (12-60, 1:45) I. Melson 1 vd. pass from A Rodgers (M. Crosby kick) (5-69, 2:39) L. Chameno 2 vd. pass from B Weeder (B. Cundiff kick) (7-20, 2:21) L. Boykin 20 vd. pass from A Rodgers (M. Crosby kick) (4-54, 2:22) L. Boykin 20 vd. pass from A Rodgers (M. Crosby kick) (4-54, 2:22) | 1:38) 1:38) 1:39) 2:21) | | | | | | Visitor 0 0 0 0 0 0 0 0 0 0 0 0 0 0 0 0 0 0 0 | | Home 7 7 14 17 17 17 24 24 31 |
| | | | | | GRE | N N | BA |) E | FEN | SIVE | GREEN BAY DEFENSIVE STATISTICS | S (official | ja] | | | | | | | |
| | 5 | Α. | FFT | رن اک | ş | BH | | | Int P | ٥ | | Ь | ۷ | Ę | s | Sck | BH | | | t PD |
| J.Lattimore | = | ' က | - | | 1-5 | 0 0 | | 0 | - | | .Banjo | 2 | 0 | i | | | - | | 0 | 10 |
| A.Hawk | 6 | 2 | 0 | 4 | | က | 0 | | 0-0 | | M.Hyde | 2 | 0 | 0 | | | 2 | | | 0 0 |
| N.Palmer | က | က | 0 | 9 | 오 | _ | 0 | | 0-0 | | Rickett. | 0 | 2 | 0 | 2 | | 0 | | | 0 0 |
| M.Burnett | 4 | 0 | 0 | 4 | | 0 | 0 | | 0-0 | _ | M.Daniels | - | 0 | 0 | - | | 2 | | | 0 0 |
| D.House | က | _ | 0 | 4 | | 0 | 0 | | Ξ | | A.Mulumba | 0 | - | 0 | - | 0-0 | 0 | | | 0 0 |
| T.Williams | က | - | 0 | 4 | | 0 | 0 | | 0-0 | | D.Jones | 0 | 0 | 0 | 0 | | . | | | 0 0 |
| B.Raji | 2 | 2 | 0 | 4 | 오 | _ | 0 | | 0-0 | | M.Neal | 0 | 0 | 0 | 0 | | . | | | 0 0 |
| M.Jennings | 2 | _ | 0 | 3 | 9 | 0 | 0 | 0 | 0-0 | | S.Shields | 0 | 0 | 0 | 0 | | 0 0 | | | 0-0 |
| J.Jolly | 2 | - | 2 | 3 | 오 | 0 | 0 | 0 | 0-0 | | Totals | 4 | 20 | က | 64 3- | 3-16 | Ξ | 0 | + | 11 8 |

| | 음· | land | Brow | ns | • | (| í | | Ü | Green Bay Packers | ay Pac | kers | (| | 1 | |
|--|------------------|------------------------------------|-------------------------------|---------------------------------|----------------|----------------------------|---------------------------|--|-------------------|--|---|-------------------------------|-----------------------------------|---------------------------|-----------------------------|--|
| RUSHING | ⋖ | ₽₽ | YDS | AVG | _ | ر ت | 2 | RUSHING | | μ | YDS | V | G | ت ا | 2 | |
| W.McGahee | | = | 33 | 3.5 | | _∞ | 0 | E.Lacy | | 22 | 85 | | 3.7 | 3 | - | |
| B.Weeden | | 2 | 20 | 10.0 | | = | 0 | A.Rodgers | | 4 | 12 | | 3.0 | 2 | 0 | |
| C.Ogbonnaya | | 4 | 15 | 3.8 | | 6 | 0 | J.Franklin | | 2 | 9 | | 3.0 | 4 | 0 | |
| F.Whittaker | | ٠ 2 | Ξ, | 2.2 | | _ | 0 | J.Kuhn | | - | 4 | 4 | 4.0 | 4 | 0 | |
| M.Gray Total | | - 6 | 7 6 | 0.7.0 | · | 7 : | > 0 | Total | | oc | 2 | | 9 | 0 | + | |
| | | 2 | 3 | 5 | | = | > | loiai | | 67 | 5 | | 9 | 2 | - | |
| PASSING ATT B.Weeden 42 Total 42 | - | CMP YDS 17 149 17 149 | SK/YD 3/16 3/16 | 덕 | a e e | z | RT 48.6 48.6 | PASSING A.Rodgers Total | ATT C 36 36 | CMP YE 25 2 25 2 | YDS SK/YD 260 1/7 260 1/7 | YD TD 7 | 93 88 88 88 | <u>z</u> | RT 117.8 117.8 | |
| PASS RECEIVING J.Cameron G.Little J.Gordon F.Whittaker D.Bess | | 0 ~ 4000 | YDS 255 49 11 | AKG 7.9 7.9 10.5 6.5 5.5 | _ | Q 2040+ | P -0000 | PASS RECEIVING J.Boykin J.Finley J.Nelson E.Lacy M.White | 5 N | S & r r r r + + | 703 103 72 42 42 26 9 | • | 12.9 14.4 8.4 5.2 9.0 | LG 39 26 17 7 9 | L 000 | |
| | | 17 | 149 | 8.0 | - | 19 | - | Total | | 22 | 260 | | 10.4 | 39 | o (n | |
| INTERCEPTIONS | _ | ON ON | YDS | AVG | _ | တ္ | <u>D</u> | INTERCEPTIONS D House | S | 9 - | YDS | 4 | 11 0 11 0 | 5 E | ₽ ° | |
| | | 0 | 0 | 0.0 | | 0 | 0 | Total | | - | = | = = | 11.0 | = | 0 | |
| PUNTING NO S.Lanning 3 Total 3 | > | • | AVG 44.3 44.3 | 31.7 31.7 | ₽ | N20 | LG 56 56 56 | PUNTING T.Masthay Total | 9 ~ ~ | YDS | AVG 30.0 | 30.0 30.0 | B 0 | IN20 | 35 35 35 | |
| PUNT RETURNS I D.Bess T.Benjamin | <u>8</u> -0 | XDS 0 | AVG 0.0 | 50- | _ | 5 00 | ٤°° | PUNT RETURNS M.Hyde (t'back) | o O L L | YDS | | AVG 18.0 0.0 | 5-0 | 5 0 0 0 0 0 0 | £ °° | |
| (out of bounds) Returns | | 00 | 0.0 | 0 - | | 0 0 | 00 | Returns | - | 18 | | 18.0 | - | 18 | 0 | |
| KICK RETURNS I F.Whittaker T.Benjamin (t'back) Returns | δ ω + α 4 | YDS 103 86 0 0 189 | AVG 34.3 86.0 0.0 47.3 | Ü | | 5 88 0 88 0 88 0 88 | £ 0000 | KICK RETURNS J.Franklin J.Kuhn (t'back) Returns | N 2 | YDS 26 19 0 | • | AVG 26.0 19.0 0.0 22.5 | ñ | 26 19 0 26 26 | ₽°°°° | |
| FUMBLES Fum Q.Groves 0 Total 0 | Own Lost | Own Fum Lost Rec Yds 0 0 0 0 | at 0 0 0 0 0 | Opp FF Rec | 7 7 8 0 | - | Out TD Bds 0 0 0 0 | FUMBLES F M.Hyde Total | UmLc | Own FumLost Rec Yds 1 0 1 0 1 0 1 0 | Yds T | 5 00 | Opp FF Rec 0 0 | Yds T | Out TDBds 0 0 | |

| | Home | | Home |
|---|----------|--|--------------|
| Browns F | Packers | Browns | Packers |
| TOTAL FIRST DOWNS17 | 56 | FGs - PATs had blocked0-0 | 0-0 |
| By Rushing 5 | 7 | : Net Punting Average31.7 | 30.0 |
| By Passing9 | 14 | TOTAL RETURN YARDS (not inc. kickoffs) 0 | 59 |
| By Penalty 3 | 2 | No. and Yards Punt Returns1-0 | 1-18 |
| THIRD-DOWN EFFICIENCY 7-18-39% 7-13-54% | 7-13-54% | No. and Yards Kickoff Returns4-189 | 2-45 |
| FOURTH-DOWN EFFICIENCY 2-5-40% | %0-0-0 | : No. and Yards Interception Returns0-0 | - |
| TOTAL NET YARDS 216 | 357 | PENALTIES Number and Yards12-106 | 10-97 |
| Total Offensive Plays68 | 99 | FUMBLES Number and Lost0-0 | 1-0 |
| Average gain per offensive play3.2 | 5.4 | TOUCHDOWNS | 4 |
| NET YARDS RUSHING83 | 104 | . Rushing0 | - |
| Total Rushing Plays23 | 29 | . Passing1 | က |
| Average gain per rushing play3.6 | 3.6 | EXTRA POINTS Made-Attempts1-1 | 4-4 |
| Tackles for a loss-number and yards2-6 | 2-3 | Kicking Made-Attempts1-1 | 4-4 |
| NET YARDS PASSING133 | 253 | FIELD GOALS Made-Attempts2-2 | 1-2 |
| Times thrown - yards lost att. to pass 3-16 | 1-7 | RED-ZONE EFFICIENCY | 3-4-75% |
| Gross yards passing149 | 260 | GOAL-TO-GO EFFICIENCY1-2-50% | 2-3-67% |
| PASS ATT-COMP-INT42-17-1 | 36-25-0 | SAFETIES | 0 |
| Average gain per pass play3.0 | 8.9 | FINAL SCORE | 31 |
| KICKOFFS Number-In EZ-Touchbacks 4-2-1 | 6-4-2 | : TIME OF POSSESSION26:40 | 33:20 |
| PUNTS Number and Average3-44.3 | 3-30.0 | | |
| Had Blocked0 | 0 | | |

GREEN BAY 44, MINNESOTA 31

MINNEAPOLIS — Aaron Rodgers has the Green Bay Packers rolling, even without three of his best receivers. There's a powerful running game on his side now, as if Rodgers needed any more help.
Ignoring the injuries around him. Rodgers picked apart what's left of Minnesota's depleted defense by throwing two first-half touchdown passes to Jordy Nelson and guiding the Packers to a 44-31 victory Sunday night.
Missing Randall Cobb, James Jones and Jermichael Finley, Rodgers finished 24 for 29 for 285 yards to help the Packers (5-2) stay in first place

in the NFC North

Christian Ponder's encore went poorly for the Vikings (1-6), who sent out a different starting quarterback for the third straight week. Adrian Peterson gained a quiet 60 yards on 13 carries, Greg Jennings had just one catch against his old team and the Vikings offense counted only three plays in the third quarter as the Packers pulled away in their final game at the Metrodome, now known as Mall of America Field.

Ponder didn't furn the ball love, but he was again out of softs under power in the pocket all night. He finished 14 for 21 for 145 yards against

a defense missing three starting inebackers to injury and added a late to produce annique to make the payoffs. But they needed 199 yards rushing from Peterson and the best game of Ponders but they needed 199 yards rushing from Peterson and the best game. The Wikings, they have been been been been performed and they have been seen in purple. In his last leight games against the Vikings, Rodgers has 22 touchdowns and only three interceptions while competing roughly three quarters of his passes. The Packers have won seven of those Michain Hyde had a punt return for a touchdown for the Packers, who never punted and held the ball for more than two-thirds of the game to counteract Condamento's peening 109/yard kidoff return for a touchdown and a touchdown and a touchdown and a touchdown and a second on their first two possessions, running a total of 3 plays for 160 yards that drained 15 minutes and 48 seconds off the clock. The way Lacy has been pounding the ball, as the leading MPL rockie rusher. Rodgers hasn't had to come up with as many clutch throws with his top targets missing. Lacy and Starks book turns trampling an exhausted Vikings delense, with each guy contributing a touchdown on the ground and the Packers reaching a season-high 182 yards rushing.

The Packers converted 13 third downs and two fourth downs. The only time they had the ball and didn't score was the kneel-down at the end of

the game.

OFFICIALS — Referee: Scott Green (19); Umpire: Bruce Stritesky (102); Head Linesman: Tom Stabile (24); Line Judge: Michael Spanier (90); Side Judge: Larry Rose (128); Field Judge: Boris Cheek (41); Back Judge: Scott Helverson (93); Replay Official: Mark Burns

| | finnesota Vikings |
|------------------|-------------------|
| JPS | |
| STARTING LINEUPS | |
| | Green Bay Packers |
| | Green E |

| | | Green Bay | Packers | | | | Minne | sota Vikir | ıgs |
|----|----|------------------|---------|-------|---------------|----|---------------|------------|----------------|
| | δ | fense | ٥ |)efer | nse | | Offense | | Defense |
| WR | 87 | J.Nelson | | 8 | B.Raji | WR | 81 J.Simpson | | 96 B.Robison |
| ۱ | 69 | D.Bakhtiari | | 79 | R.Pickett | 5 | 75 M.Kalil | | 98 L.Guion |
| FG | 7 | J.Sitton | RDE | 26 | J.Jolly | Pe | 74 C.Johnson | 5 | 93 K.Williams |
| ပ | 62 | E.Dietrich-Smith | | 96 | M.Neal | ပ | 65 J.Sullivan | | 69 J.Allen |
| RG | 20 | T.Lang | | 20 | A.Hawk | RG | 63 B.Fusco | | 52 C.Greenway |
| FI | 67 | D.Barclay | | 22 | J.Lattimore | RT | 71 P.Loadholt | | 50 E.Henderson |
| 世 | 8 | A.Quarless | | 21 | N.Palmer | 旦 | 82 K.Rudolph | | 55 M.Mitchell |
| WR | Ξ | J.Boykin | | 38 | T.Williams | WR | 15 G.Jennings | | 21 J.Robinson |
| 89 | 12 | A.Rodgers | | 37 | S.Shields | 0B | 7 C.Ponder | | 20 C.Cook |
| 88 | 27 | E.Lacy | | 42 | M.Burnett | 里 | 28 A.Peterson | | 33 J.Sanford |
| 29 | 30 | J.Kuhn | | 43 | 43 M.Jennings | 8 | 42 J.Felton | | 34 A.Sendejo |

24 G CAREEN BAY SUBSTITUTIONS— K 43 M.Jennings
GREEN BAY SUBSTITUTIONS— K 2 M.Crosby, P 8 T.Masthay, WR 10 C.Harper, WR 19 M.White, S 22 J.McMillian, RB 23 J.Franklin, GB 29 C.Hayward, GB 31 D.House, S 32 C.Banio, CB 33 M.Hyde, RB 44 J.Starks, LB 55 A.Mulumba, LB 58 S.Barrington, LS 61 B.Goode, 65 L.Hayward, GB 31 D.House, S 32 C.Banio, CB 33 M.Hyde, RB 44 J.Starks, LB 55 A.Mulumba, LB 58 S.Barrington, LS 61 B.Goode, 65 L.Hayward, GB 31 D.House, LB 59 S.Barrington, LS 61 B.Goode, J. DiD NOT PLAY — OB 9 S.Wallace, INACTIVES — CB 25 J.Nixon, LB 52 C.Matthews, LB 53 N.Perry, LB 59 B.Jones, TE 82 R.Taylor, TE 88 J.Finley, WR 89 J.Jones.

| | | Total 44 31 | Home 7 7 7 7 7 7 110 110 110 110 110 110 110 | |
|----------------------------|--|--|---|---|
| | | H 00 | O 0 0 0 0 0 0 0 0 0 0 0 0 0 0 0 0 0 0 0 | |
| | | O | 볶 : : | |
| | (36) | | HBD 0 - 0 - 0 - 0 - 0 - 0 - 0 - 0 - | |
| | | 4 1€ 4 | Sc. 6000000000000000000000000000000000000 | |
| | | | F18884 | |
| | | % ∼0 | | |
| | | | (cial) | |
| | | 2 ⊵0 | UDT 1 1 1 1 1 1 1 1 1 | |
| (heecim 0 () cheem) | FIELD GOALS (made () & missed) B.Walsh | - | Play Description (Extra Point) (Drive Info) Chatterson 1992, Kickoff Terum (B.Walstrick) (0-0, 0:13) Chatterson 1992, Kickoff Terum (B.Walstrick) (14-90, 7:24) Microshy 304, Kickoff Terum (B.Walstrick) (14-90, 7:24) Microshy 304, Kickoff Terum (B.Walstrick) (14-25, 5:24) Microshy 304, Field Goal (14-22, 5:24) A.Peterson 8 yu. m. (B.Walstrick) (8-77, 1:26) Charmf 139, Unn (B.Walstrick) (8-77, 1:26) Charmf 139, Unn (B.Walstrick) (5-73, 1:29) Charmf 139, Unn (B.Walstrick) (5-73, 1:29) Charmf 139, Unn (B.Walstrick) (5-73, 1:29) Chonder 19 yd. run (B.Walstrick) (5-73, 1:29) C | |
| 9 | 2 | | Display (B. Wurth (B. Warth (B. Wart | |
| Š | Š | | Play Description (Extra Point) (Driva CPatterson 1109 ¼t (kkodr) fratur (B/MalS) (Patterson 11 vt. pass from A Hodgers (M.C. M.Crosby 20) vt. Field Goal (17-70, 824). Malcosby 20 vt. Field Goal (17-70, 824). Mylvas 93 vt. punt entro (M.Crosby kick) (F-80, 82 vt. punt entro (M.Crosby kick) (F-80, 82 vt. punt (M.Crosby kick) (F-80, 92 vt. punt (M.Crosby kick) (M.Crosby k | |
| 1 | בר ב | | xxtra likefi rekefi rek | |
| _ | L | | Deficion (E) 09 yd. kto 09 yd. Fled (d. Fled Cd. | |
| | | | 109 y 109 | |
| | (45) | (0 | Play Description (Extra CPatas Network McCrosby 2014; Feld Goal McCrosby 304; Feld Goal McCrosby 304; Feld Goal McCrosby 304; Feld Goal McGrosby 304; Feld Goal McGrosby 304; Feld Goal McGrosby 204; Feld Goal McGrosby 204; Feld Goal McGrosby 204; Feld Goal McGrosby 204; Feld Goal McGrosby 45 yd. Feld Goal McGrosby 45 yd. Feld Goal McGrosby 45 yd. Feld Goal CPonder 19 yd. run (B.Wal McGrosby 45 yd. Feld Goal WcGrosby 45 yd. Feld G | |
| | (30) (20) (45) | Green Bay Packers Minnesota Vikings | Palay N. Crown Cr | |
| | (30 | 3ay P | F | |
| ġ | | reen E innes | 144474 10:29 3:38 | |
| | | ō≥ | 000000844444 | |
| J. IIIIGy, WIN 09 J.JUIIGS | M.Crosby | VISITOR: HOME: | Teem Vikings Packers Packers Packers Packers Packers Vikings Packers P | , |

| | ľ | areen | Green Bay Packers | acker | s | | | _ | | [| dinnes | Minnesota Vikings | ngs | | | |
|---|-------------------|---------------------------|---|--|--|-----------------------------------|-----------------------------|--------------------|--|--------------------|------------------------------|--|---|----------------|---------------------------|---------------------------|
| RUSHING | | ¥Τ | ΛD | | AVG | 5 | | ᆮ | RUSHING | | ATT | YDS | AVG | _ | re Pe | 2 |
| E.Lacy | | 59 | ٠, | 94 | 3.2 | 17 | | - | A.Peterson | | 13 | 9 | 4.6 | | 17 | - |
| J.Starks | | 7 | ~, | 22 | 8.1 | 25t | _ | - | C.Ponder | | 2 | 38 | 7.6 | | 191 | - |
| A.Rodgers | | 9 | | 31 | 5.2 | 14 | _ | 0 | T.Gerhart | | - | 13 | 13.0 | _ | 13t | - |
| Total | | 42 | Ŧ | 182 | 4.3 | 25 | | 2 | Total | | 19 | 11 | 5.8 | | 191 | က |
| PASSING AT A.Rodgers Total | ATT C 29 29 | CMP Y 24 24 | YDS SI 285 285 | SK/YD 2/3 2/3 | 2 7 2 2 7 2 | LG 76t 76t | IN RT 0 130.6 0 130.6 | RT 0.0.6 | PASSING A C.Ponder Total | ATT C 21 21 | CMP YE | YDS SK/YD 145 3/13 145 3/13 | 3 0 TD | _ 5 ⇔ ⇔ | <u>z</u> | BT 86.4 86.4 |
| PASS RECEIVING J.Nelson J.Boykin M.White E.Lacy A.Quarless J.Kuhn | (5 | 0 ∠ 2 2 4 2 1 1 | YDS 123 35 35 13 7 | ~ | AVA 17.6 17.8 7.0 7.0 7.0 7.0 | 76t 76t 157 15 9 8 | | P ~00000 | PASS RECEIVING K Rudolph A.Peterson C.Patterson T.Gerhart J.Simpson G.Jennings J.Carlson | <u>o</u> | δ 4ωσσ | 708 23 26 26 15 18 18 3 | AVA 12.8 7.7 7.7 13.0 9.0 9.0 3.0 | | 2 75575800 | P 0000000 |
| Total | | 24 | 28 | 285 | 11.9 | 76t | | 2 | Total | | 14 | 145 | 10.4 | | 8 | 0 |
| INTERCEPTIONS | | 8 | YDS | | AVG | LG | | P | INTERCEPTIONS | S | 9 | YDS | AVG | | ار ا | Ð |
| Total | | 0 | | 0 | 0.0 | 0 | _ | 0 | Total | | 0 | 0 | 0.0 | _ | 0 | 0 |
| PUNTING | Q. | YDS | AVG | | NET TE | E E | N20 | LG | PUNTING | ŏ. | YDS / | AVG | NET | B < | IN20 | 5 |
| Total | 0 | 0 | 0.0 | | 0.0 | 0 | 0 | 0 | Total | 1 4 | 186 | 46.5 | 23.3 | 00 | | 23 |
| PUNT RETURNS M.Hyde (downed) | 8 2 2 | | YDS | AVG 46.5 0.0 | 500 | 1 6 | 93t 0 | 6 -0 | PUNT RETURNS | 9 | YDS | AVG | _ | ည | P _G | 5 |
| Returns | 2 | | 93 | 46.5 | 0 | 6 | 93t | - | Returns | 0 | 0 | 0.0 | 0 | 0 | 0 | 0 |
| KICK RETURNS J.Franklin (downed) (t'back) Returns | 80-00 | | 34 x 0 0 0 0 34 34 34 34 34 34 34 34 34 34 34 34 34 | AVG 17.0 0.0 0.0 17.0 | 50000 | ٦ | 2 ≈ 0 0 ≈ | ٥٥٥٥ | KICK RETURNS C.Patterson T.Gerhart (t'back) Returns | 8 1 2 2 9 9 | YDS 228 19 0 247 | AVG 3 45.6 19.0 0.0 41.2 | Q 00 0 0 0 | 0 0000 | 109t 1901 0 109t | 6-00- |
| FUMBLES Fu | M. | Own ost Rec | Own Fum Lost Rec Yds | 2 | Opp FF Rec | p c Yds | ₽ | Out | FUMBLES FL | um Lo | Own Fum Lost Rec Yds | Yds TD | 世 | | Yds TC | Out TDBds |
| Total | 0 | 0 | 0 0 | 0 | 0 | 0 | 0 0 | 0 | Total | 0 | 0 0 | 0 | 0 0 | 0 | 0 | 0 0 |
| | | | | | | | | | | | | | | | | |

| Visitor | Home | Visitor | Home |
|--|---------|---|--------------|
| Packers | Vikings | : Packers | Vikings |
| TOTAL FIRST DOWNS26 | 15 | FGs - PATs had blocked0-0 | 0-0 |
| By Rushing | 2 | : Net Punting Average | 23.3 |
| By Passing13 | 7 | TOTAL RETURN YARDS (not inc. kickoffs) 93 | 0 |
| By Penalty 2 | က | : No. and Yards Punt Returns2-93 | 0-0 |
| THIRD-DOWN EFFICIENCY13-18-72% | 2-8-25% | No. and Yards Kickoff Returns2-34 | 6-247 |
| FOURTH-DOWN EFFICIENCY 2-2-100% | %0-0-0 | No. and Yards Interception Returns0-0 | 0-0 |
| TOTAL NET YARDS464 | 243 | : PENALTIES Number and Yards6-120 | 7-46 |
| Total Offensive Plays73 | 43 | FUMBLES Number and Lost0-0 | 0-0 |
| Average gain per offensive play6.4 | 2.7 | : TOUCHDOWNS | 4 |
| NET YARDS RUSHING 182 | == | . Rushing | က |
| Total Rushing Plays42 | 19 | Passing2 | 0 |
| Average gain per rushing play4.3 | 2.8 | : Punt Returns1 | 0 |
| Tackles for a loss-number and yards6-14 | 0-0 | Kickoff Returns | - |
| NET YARDS PASSING | 132 | EXTRA POINTS Made-Attempts5-5 | 4-4 |
| Times thrown - yards lost att. to pass 2-3 | 3-13 | Kicking Made-Attempts5-5 | 4-4 |
| Gross yards passing 285 | 145 | FIELD GOALS Made-Attempts3-3 | - |
| PASS ATT-COMP-INT29-24-0 | 21-14-0 | : RED-ZONE EFFICIENCY 2-4-50% | 3-4-75% |
| Average gain per pass play9.1 | 5.5 | GOAL-TO-GO EFFICIENCY 1-2-50% | %0-0-0 |
| KICKOFFS Number-In EZ-Touchbacks 9-8-3 | 6-4-2 | SAFETIES | 0 |
| PUNTS Number and Average0-0.0 | 4-46.5 | FINAL SCORE 44 | 3 |
| Had Blocked0 | 0 | TIME OF POSSESSION40:54 | 19:06 |



69 David Bakhtiari, T., Rookie, Colorado

2013 Season: Drafted by the Packers with the first of three fourth-round selections (No. 129 overall) in 2013, he took over at left tackle with the starting offense following a season-ending knee injury to veteran Bryan Bulaga in the team's Family Night scrimmage (Aug. 3)...Has started each of the first seven games at LT.

- ▶at San Francisco 49ers (9/8): Became the first rookie to start at LT in a season opener for the Packers since Ken Ruettgers in 1985 and was matched regularly against Pro Bowlers LB Aldon Smith and DE Justin Smith for most of the game...Helped protect for an offense that produced four TD drives and 385 yards of offense behind a blocking unit that allowed just two sacks on the afternoon
- ▶vs. Washington Redskins (9/15): Started at LT for an offensive line that helped produce the second-highest total-yardage output (580) in franchise history...Helped neutralize the pass-rush tandem of LBs Ryan Kerrigan and Brian Orakpo, allowing time for QB Aaron Rodgers to complete 34 of 42 attempts for 480 yards and four TDs with no INTs...Also helped to clear running lanes for RB James Starks to gain 132 yards on 20 carries (6.6 avg.), adding a TD of his own...The performance made Rodgers and Starks the first pair of teammates in NFL history to each to surpass the 450-yard passing and 125-yard rushing benchmarks in the same game...Pushed Orakpo past the play on Starks' 32-yard TD run in the third quarter, the longest scoring run by a Packer since Ryan Grant's 47-yarder vs. Oakland on Dec. 11, 2011.
- ▶at Cincinnati Bengals (9/22): Part of a blocking unit that helped produce six scoring drives (three TDs, three FGs) and contributed to another successful day running the ball as the Packers gained 182 yards on 30 carries (6.1 avg.), the highest single-game total for the club since Oct. 25, 2009... Helped rookie RB Johnathan Franklin gain 103 yards on 13 carries (7.9 avg.), the first time the Packers produced back-to-back 100-yard rushers in consecutive games since Weeks 16-17 of the 2007 season...Made a good block to the outside on LB James Harrison on Franklin's 51-yard burst off the left side in the third quarter, the longest run by a Green Bay rookie since Samkon Gado's 64-yard TD vs. Detroit on Dec. 11, 2005.
- ▶vs. Detroit Lions (10/6): Started at LT and helped protect for an offense that produced 449 yards and six scoring drives (five FGs, one TD) during the game...Had a key block on WR Randall Cobb's 67-yard run off of his side in the third quarter, pinning DE Ezekiel Ansah to the inside and creating the lane used by Cobb to break into the second level...Marked the longest run by a Packer since RB Brandon Jackson's 71-yard run at Washington, Oct. 10, 2010...Also had a good pass set against DE Devin Taylor on Rodgers' 83-yard TD pass to WR James Jones later in the third quarter, the Packers' longest completion since Oct. 16, 2011.
- ▶at Baltimore Ravens (10/13): Had a strong outing despite being matched regularly against one of the more impactful defensive players in the NFL, LB Terrell Suggs...Held Suggs out of the sack column and allowed Rodgers time to complete 17 of 32 attempts for 315 yards and a TD...Also part of a run-blocking unit that maintained its momentum, clearing holes for 140 rushing yards on 30 attempts (4.7 avg.)...Made a good second-level block on LB Daryl Smith on the second play of the game, sealing the left side for a cutback run by RB Eddie Lacy that went for a game-long 37 yards, the beginning of an effort that saw Lacy gain 120 yards on 23 carries (5.2 avg.).
- ▶vs. Cleveland Browns (10/20): Started at LT and allowed time for Rodgers to complete 25-of-36 attempts for 260 yards and three TDs with no INTs as the offense put together five scoring drives (four TD, one FG) during the game.
- ▶at Minnesota Vikings (10/27): Had his finest performance to this point in the season, facing noted pass rusher Jared Allen almost exclusively throughout the game and keeping the veteran defender without a tackle on 73 offensive plays...Overcame the challenging conditions presented by the Metrodome as part of an offense that produced 464 yards and seven scoring drives (four TDs, three FGs)...Contributed to a balanced offensive attack that saw Rodgers complete 24 of 29 passes for 285 yards and two TDs, in addition to a ground game that racked up 182 rushing yards on 42

attempts (4.3 avg.).

32 Chris Banjo, S, Rookie, Southern Methodist

2013 Season: One of three non-drafted rookie free agents to make the opening-day roster out of training camp in 2013, joining G Lane Taylor and LB Andy Mulumba...Has appeared in each of the first six games, making one start on defense and also contributing on special teams...Has nine tackles (seven solo) and a pass defensed on defense and three on special teams.

- ►at San Francisco 49ers (9/8): Made his NFL debut, appearing on special teams and also seeing three plays on defense.
- ▶vs. Washington Redskins (9/15): Saw extended action on defense in a rotation with M.D. Jennings and Jerron McMillian, appearing on 27 plays and making two solo tackles...Also played on special teams, but did not record any statistics.
- ►at Cincinnati Bengals (9/22): With regular starter Morgan Burnett still sidelined by a hamstring injury, was elevated into the starting lineup, opening the game at SS with M.D. Jennings shifting to Burnett's FS post...Saw action on 54 defensive plays and finished with three tackles (two solo).
- ▶vs. Detroit Lions (10/6): Was relegated to special teams duty upon Burnett's return to action...Played on the various coverage teams, but did not record any statistics.
- ►at Baltimore Ravens (10/13): Was a force on special teams during the game, racking up a team-high three tackles on the coverage units, two as a member of the kickoff team and one on a punt return...Tripped up explosive return-man WR Jacoby Jones on a second-quarter punt for no gain and later stopped him again on a kickoff return, tackling him at the Baltimore 10-yard line in the fourth quarter...Also played 11 snaps on defense and tallied two tackles (one solo).
- ►vs. Cleveland Browns (10/20): Appeared on 24 defensive plays, coming on in relief of Jennings and finishing with two solo tackles and a pass defensed. ►at Minnesota Vikings (10/27): Saw time on both special teams and also 10 defensive plays, but did not record any statistics.

67 Don Barclay, T/G, 2nd Year, West Virginia

2013 Season: Entered the season as the starter at RT and has opened each of the first seven games at the position.

- ▶at San Francisco 49ers (9/8): Started at RT and contributed to a protection unit that yielded just two sacks (none charged to him) and amassed 385 yards of offense and four TD drives in a hostile road environment... Matched mostly against LB Ahmad Brooks, who he limited to just one tackle and kept out of the sack column.
- ▶vs. Washington Redskins (9/15): Started at RT for a unit that protected for one of the most prolific offensive performances in franchise history... The offense amassed 580 total yards on 70 plays (8.3 avg.), the second-highest single-game yardage total in team annals...Helped provide time for Rodgers to complete 34 of 42 passes for a career-high and franchise-record-tying 480 yards and four TDs with no INTs as he became just the second QB in NFL history to have 480-plus yards, four-plus TDs and no INTs in a game...Also helped clear lanes for RB James Starks to rush for 132 yards on 20 carries (6.6 avg.), making him and Rodgers the first pair of teammates in NFL history to surpass the 450-yard passing and 125-yard rushing plateaus in the same game.
- ▶at Cincinnati Bengals (9/22): Started at RT for what was a challenging day up front against a deep and talented Bengals defensive line...Helped block for what was once again a productive running game as the offense netted 182 yards on 30 rushing attempts (6.1 avg.) and produced a 100-yard rusher for the second consecutive week (RB Johnathan Franklin, 103 yards).
- ▶vs. Detroit Lions (10/6): Started at RT on what was an overall productive day for the offense...Part of a protection unit that allowed just one sack during the game and cleared the way for a ground game that rang up 180 yards on 33 attempts (5.5 avg.) and narrowly missed its third consecutive game with a different 100-yard rusher as RB Eddie Lacy finished with 99 yards on 23 attempts (4.3 avg.).

- ▶at Baltimore Ravens (10/13): Matched against noted pass rusher LB Elvis Dumervil for much of the game...Was part of an OL that helped the offense produce another impressive performance that featured 438 total yards, including 140 on 30 rushing attempts (4.7 avg.)...Helped block for rookie RB Eddie Lacy, who became the offense's fourth consecutive 99-plus-yard rusher, carrying 23 times for 120 yards (5.2 avg.).
- ▶vs. Cleveland Browns (10/20): Helped protect for a pass offense that despite injuries at the skill positions, saw Rodgers throw for 260 yards on 25-of-36 passing for three TDs and no INTs while only being sacked once...Helped clear the way for five scoring drives (four TDs, one FG) as the offense produced 357 total yards during the game.
- ▶at Minnesota Vikings (10/27): Part of a dominating offensive performance that saw the Packers roll up 464 total yards on 73 plays (6.4 avg.) and produce seven scoring drives (four TDs, three FGs), with no turnovers and no punts during the game...Consistent protection up front allowed Rodgers time to complete 24 of 29 attempts for 285 yards and two TDs, while only being sacked twice for minus-3 yards...Also helped create holes for a running game that produced 182 yards and two TDs on 42 rushing attempts (4.3 avg.).

58 Sam Barrington, LB, Rookie, South Florida

2013 Season: Rookie inside LB who has played in six games, appearing exclusively on special teams.

- ▶at San Francisco 49ers (9/8): Inactive.
- ▶vs. Washington Redskins (9/15): Made his NFL debut, appearing on special teams and collecting a tackle on the kickoff coverage unit.
- ►at Cincinnati Bengals (9/22) vs. Cleveland Browns (10/20): Played on special teams, but did not record any statistics.
- ►at Minnesota Vikings (10/27): Played on special teams, tallying a pair of tackles on the kickoff coverage unit.

86 Brandon Bostick, TE, 1st Year, Newberry College

2013 Season: Athletic TE with intriguing upside who made the opening-day roster after spending the 2012 season as a member of the Packers' practice squad...For the season, has appeared in four games, and been credited with one tackle on special teams.

- ▶at San Francisco 49ers (9/8): Inactive.
- ▶vs. Washington Redskins (9/15): Made his NFL debut in the game on special teams and also briefly on offense, but did not record any statistics.
- ▶at Cincinnati Bengals (9/22): Played on special teams.
- ▶vs. Detroit Lions (10/6): Inactive.
- ►at Baltimore Ravens (10/13): Played on special teams and was credited with a tackle as a member of the kickoff coverage unit.
- ▶vs. Cleveland Browns (10/20): Played on both offense and special teams, but did not record any statistics.
- ▶at Minnesota Vikings (10/27): Appeared on both special teams and in spot duty on offense, recording a tackle as a member of the kickoff coverage team.

93 Josh Boyd, DE, Rookie, Mississippi State

2013 Season: Rookie DL who was drafted by the Packers with the second of two fifth-round selections (No. 167 overall), was inactive for each of the first five games before making his NFL regular-season debut in Week 7 vs. Cleveland (Oct. 20).

- ▶at San Francisco 49ers (9/8): Inactive.
- ▶vs. Washington Redskins (9/15): Inactive.
- ▶at Cincinnati Bengals (9/22): Inactive.
- ▶vs. Detroit Lions (10/6): Inactive.
- ▶at Baltimore Ravens (10/13): Inactive.
- ▶vs. Cleveland Browns (10/20): Was activated on gameday due to a number of injuries affecting the roster and made his NFL debut, seeing seven plays on defense and three on special teams.
- ►at Minnesota Vikings (10/27): Appeared on three defensive plays, but did not record any statistics.

11 Jarrett Boykin, WR, 2nd Year, Virginia Tech

2013 Season: Second-year WR who serves as the team's No. 4 WR and a coverage player on the various special teams units...Has played in all seven games with two starts and made 14 catches for 235 yards (16.8 avg.) and a TD...Has also posted a tackle on special teams.

- ►at San Francisco 49ers (9/8): Played on special teams, but did not record any statistics.
- ▶vs. Washington Redskins (9/15): Tallied his first coverage tackle of the season, being credited with a solo stop as a member of the kickoff team.
- ►at Cincinnati Bengals (9/22): Played on special teams and also briefly on offense, but did not record any statistics.
- ▶vs. Detroit Lions (10/6): Played on special teams and also in spot duty on offense, but did not record any statistics.
- ▶at Baltimore Ravens (10/13): Was pressed into the most extended action on offense of his career after starters Randall Cobb and James Jones departed with knee injuries before halftime...Saw time on 58 plays and finished with one catch, a career-long 43-yard play in the third quarter...On the play, caught the ball at the line of scrimmage and shook free of CB Jimmy Smith, darting up the field and breaking tackle attempts by both LB Josh Bynes and S James Ihedigbo before being dragged down at the Baltimore 25-yard line...The drive culminated with a 50-yard FG by K Mason Crosby that extended the Green Bay lead to 9-0.
- ▶vs. Cleveland Browns (10/20): Was pressed into making his first NFL start with both Cobb and Jones sidelined and proved up to the task, delivering an impressive performance that included a game and career-high eight catches for 103 yards (12.9 avg.) and his first career TD...Marked the seventh 100-yard game by a Packer in 2013, the fourth WR to do so, tying a team record set in 2012...Drew a 21-yard pass interference penalty against CB Buster Skrine in the fourth quarter and finished the drive two plays later witha 20-yard TD catch...Scored the TD when he turned Skrine around on a post corner, catching the pass from QB Aaron Rodgers at the 5-yard line and then powering over an attempted tackle by Skrine, extending the ball over the goal line into the end zone.
- ▶at Minnesota Vikings (10/27): Started for the second consecutive week and followed up his breakout performance with another productive outing, this time catching five passes for 89 yards (17.8 avg.)...Had a pair of first down catches of 11 and 18 yards and also drew a defensive pass interference against CB Xavier Rhodes on the Packers' game-opening TD drive...Also had a key conversion in the third quarter when he found himself open in the middle of the field and worked back toward a scrambling Rodgers, diving to corral a low throw and then picking himself up to extend forward and move the chains on what was a third-and-16...Drive culminated with a 25-yard TD by RB James Starks that made the score 38-17 Green Bay... Also had his game-long 27-yard catch in the fourth quarter on a vertical route along the sideline against CB Josh Robinson.

42 Morgan Burnett, S, 4th Year, Georgia Tech

2013 Season: One of the veteran leaders of a young secondary, he made his season debut in Week 5 after sitting out the team's first three contests with a hamstring injury...Has appeared in four games (all starts at SS) and posted 30 tackles (24 solo) and three passes defensed.

- ►at San Francisco 49ers (9/8): Aggravated a hamstring injury during the practice week and was rendered inactive for the season opener, snapping a streak of 35 consecutive starts (including playoffs).
- ▶vs. Washington Redskins (9/15): Inactive.
- ▶at Cincinnati Bengals (9/22): Inactive.
- ▶vs. Detroit Lions (10/6): Returned to the practice field following the team's bye week and was a full participant in the preparation...Started the game at SS and appeared on all 67 defensive plays, posting six tackles (four solo) and two passes defensed...One of his passes defensed came late in the third quarter when he deflected a would-be TD pass from QB Matthew Stafford to WR Patrick Edwards in the end zone.
- ▶at Baltimore Ravens (10/13): Started and appeared on all 66 defensive plays, finishing with 11 tackles (nine solo)...Was an active part of a critical goal-line stand in the second quarter, assisting on tackles on three of the four plays that thwarted the Ravens, despite their starting with a first-and-goal from the Packers' 4-yard line.

▶vs. Cleveland Browns (10/20): Started and appeared on all 70 defensive plays, finishing with four tackles (all solo) and a pass defensed...Broke up a third down pass to WR Greg Little late in the first quarter to force a punt. ▶at Minnesota Vikings (10/27): Appeared on all 47 defensive plays and finished with nine tackles (seven solo) and a pass defensed.

24 Jarrett Bush, CB, 8th Year, Utah State

2013 Season: Special teams ace and reserve CB who has battled a hamstring injury in the season's early going...Has appeared in three games, playing mostly on special teams, but also in spot duty on defense...Has recorded a solo tackle on defense.

- ▶at San Francisco 49ers (9/8): Appeared both in his usual role on special teams and on defense, where he participated on 20 plays in the absence of regulars Morgan Burnett and Casey Hayward, who were sidelined with hamstring injuries...Finished with one solo tackle on defense.
- ▶vs. Washington Redskins (9/15): Suffered a hamstring injury during the week of practice and was rendered inactive on gameday...Marked the first game he'd missed since Week 16 of 2007, snapping a streak of 92 consecutive games played (including playoffs).
- ▶at Cincinnati Bengals (9/22): Missed the practice week as he continued to rehabilitate the hamstring injury and was again inactive for the game.
- ▶vs. Detroit Lions (10/6): Returned to action after missing the Week 3 contest, and appeared on special teams.
- ▶at Baltimore Ravens (10/13): Aggravated the hamstring injury in the previous week's game and was inactive on gameday.
- ▶vs. Cleveland Browns (10/20): Was limited during the practice week and although he was active and in uniform for the game, did not play.
- ▶at Minnesota Vikings (10/27): Returned to the field once again, appearing on special teams...Teamed with S M.D. Jennings to make a key block on S Andrew Sendejo early in the play that helped spring CB Micah Hyde's 93-yard punt return TD late in the second quarter.

18 Randall Cobb, WR, 3rd Year, Kentucky

- **2013 Season:** Emerging standout WR who has ascended to the forefront of the team's offense, and had appeared in five games with four starts before suffering a knee injury at Baltimore in Week 6 that will sideline him for an extended stretch during the regular season...Was placed on injured reserve with a designation to return, Oct. 15...At the time of his injury, owned a team-high 29 catches for 378 yards (13.0 avg.) and two TDs...A dynamic weapon who also lines up in the backfield, he also carried the ball four times for 78 yards (19.5 avg.)...Also appears occasionally on special teams where he has returned three punts for 23 yards (7.7 avg.) and one kickoff for 10 yards.
- ▶at San Francisco 49ers (9/8): Despite missing almost the entire preseason with an injury, started the regular season strong by tying for the team high with seven receptions for 108 yards (15.4 avg.) and a TD...Marked what was then the second-highest yardage total and fourth 100-yard receiving outing of his career...Scored the team's first points of the season late in the first quarter when he caught a quick out against CB Carlos Rogers inside the 5-yard line and dove to extend himself across the goal line to tie the game at 7-7...Also carried twice out of the backfield for 6 yards (3.0 avg.) and contributed on special teams where his lone punt return went for 16 yards.
- ▶vs. Washington Redskins (9/15): Had another oustanding outing, posting a new career high with 128 receiving yards on a career-high-tying nine catches and a TD...Scored his second TD in as many weeks on a 35-yard play late in the first quarter that started with the Packers facing fourth-and-3 from the Washington 35-yard line...Beat LB Perry Riley Jr. over the middle and then raced upfield past the remaining defenders to extend the Packers' lead to 10-0 (following PAT)...Helped contribute to the team's franchise-record 295 yards after the catch, the most ever in the NFL since STATS LLC began recording the statistic in 1993...Also marked the fourth time he has eclipsed the century mark in his last five regular-season games.
- ►at Cincinnati Bengals (9/22): Posted five catches for 54 yards (10.8 avg.)... Also had a hand in the game's deciding play in the fourth quarter... Following a fumble by RB Johnathan Franklin on a fourth-and-1 from the

Cincinnati 30-yard line, tackled S Reggie Nelson from behind, dislodging the ball, but the fumble was recovered by CB Terence Newman, who returned it 58 yards for a TD to put Cincinnati ahead, 34-30 (following PAT).

- ▶vs. Detroit Lions (10/6): Delivered one of the game's highlight plays with a career-long 67-yard burst off of left tackle in the third quarter...The gain marked the longest carry by a Packer since RB Brandon Jackson's 71-yarder at Washington, Oct. 10, 2010, and was the longest run by a Green Bay WR since James Lofton's 83-yard TD at the N.Y. Giants on Sept. 20, 1982...His carry, combined with WR James Jones' 83-yard TD, made the Packers the first team to have both a 65-yard run and an 80-yard reception in the same game since the L.A. Raiders did so on Nov. 5, 1989... On the play, took a handoff from Rodgers off of the left edge, following a pulling C Evan Dietrich-Smith...Jumped through a tackle attempt by S Louis Delmas and darted up the sideline before being dragged down at the Detroit 22-yard line, setting up a 26-yard FG by K Mason Crosby that increased the Packers' lead to 9-3...Also had four catches for 35 yards (8.8 avg.) and returned a pair of punts for 7 yards (3.5 avg.).
- ▶at Baltimore Ravens (10/13): Made four catches for 53 yards (13.3 avg.) in the first two quarters before suffering a knee injury before halftime that forced him from the game...Caught a 15-yard pass from Rodgers to move the ball to the Ravens' 11-yard line with less than a minute remaining in the second quarter, but sustained a low hit on his knee from S Matt Elam and did not return to the game.
- ►vs. Cleveland Browns (10/20): Was placed on injured reserve designated for return, Oct. 15 and was not part of the active roster on gameday.

2 Mason Crosby, K, 7th Year, Colorado

- **2013 Season:** Veteran specialist who has enjoyed a bounce-back season after a challenging 2012...Has converted 17 of his first 19 FG attempts through seven games in addition to making all 23 PATs...Earned NFC Player of the Week honors for his performance in a Week 5 win over Detroit that saw him deliver a franchise-record-tying five FGs.
- ►at San Francisco 49ers (9/8): Converted all four of his PAT tries, but did not attempt a FG during the game.
- ▶vs. Washington Redskins (9/15): Opened the game's scoring by converting his first FG attempt of the season, a 28-yard try that capped the offense's opening drive of the contest...Also converted all five of his PAT attempts.
- ▶at Cincinnati Bengals (9/22): Tallied the 22nd game of his career with threeor-more FG conversions, making kicks from 19, 26 and 41 yards during the game...Also succeeded on each of his three PATs.
- ▶vs. Detroit Lions (10/6): Earned NFC Special Teams Player of the Week honors for the fifth time in his career after tying a franchise record with his career-high five successful FG attempts during the game...Performance included makes of 26, 52, 31, 42 and 45 yards, helping to power a 22-9 victory over the Lions...The five FGs tied the record initially set by Chris Jacke on Nov. 11, 1990, that was later matched by Jacke again (Oct. 14, 1996) and Longwell on Sept. 24, 2000.
- ▶at Baltimore Ravens (10/13): Was the team's primary source of scoring for the second consecutive week, converting four out of five FG attempts in a closely-contested 19-17 victory...Tallied successful attempts of 45, 31, 50 and 31 yards, marking the first time in his career he has had made four or more FGs in back-to-back games and setting a new franchise record with nine FGs over a two-game span.
- ▶vs. Cleveland Browns (10/20): Converted one of his two FG tries, hitting from 26 yards just before halftime...Also was successful each of his four PATs.
- ▶at Minnesota Vikings (10/27): Was successful on all three of his FG attempts, including makes from 30, 20 and 45 yards, the 25th game of his career that he's had three or more FGs...During the game, surpassed WR Don Hutson (823) for No. 2 on the franchise's all-time scoring list...Also assumed kickoff responsibilities early in the game, after P Tim Masthay's opening kickoff was returned for a TD...Utilized a directional kickoff strategy for the remainder of the game, hitting three touchbacks.

Streaks & Milestones

 Has 16 FGs of 50 yards or more in his career, and 25 games with three or more FGs.

- Reached 800 points after 100 career games, the fastest player to hit the 800-mark in club history ahead of Longwell (107 contests).
- In his career, is 171 of 219 (78.1) on FGs, and 329 of 331 on PATs (99.4).

76 Mike Daniels, DE, 2nd Year, Iowa

2013 Season: Developing young defender who has added size and made marked improvement in his second season, serving as one of the team's top reserve defensive linemen...Plays most regularly in the sub-defenses as an interior pass rusher and has made 15 tackles (nine solo) and a team-leading four sacks through seven games.

►at San Francisco 49ers (9/8): Played on both special teams and defense... Appeared on 21 defensive plays, notching an assisted tackle.

▶vs. Washington Redskins (9/15): Had an impactful performance, appearing on 30 plays and posting three tackles (two solo) and two QB hits...Also shared a tackle for loss with LB Clay Matthews on a run by RB Alfred Morris where the defenders dropped him for a 1-yard loss.

▶at Cincinnati Bengals (9/22): Part of the defensive-line rotation once again, he performed well in 22 snaps of action, finishing with two tackles (both solo) and his first sack of the season...Sack came on a third down in the third quarter when he hustled to fight off LG Clint Boling to drop QB Andy Dalton for a 3-yard loss...Loss on the play forced a 52-yard FG attempt for Cincinnati on fourth down that was unscucessful.

▶vs. Detroit Lions (10/6): Played extensively with the team employing its nickel and dime defensive alignments for much of the game...Saw action on 30 plays and finished with three tackles (one solo, one for loss).

▶at Baltimore Ravens (10/13): Appeared on 37 plays, finishing with two tackles (one solo, one for loss)...Was part of a memorable goal-line stand by the defense that denied the Ravens points despite their starting with a first-and-goal from the Green Bay 4-yard line...Was part of the fourth-down stop on the series when he stood up LT Eugene Monroe and teamed with LB Jamari Lattimore and CB Micah Hyde to stop RB Bernard Pierce at the 1-yard line...Had a tackle for loss later in the game when he shed G Marshal Yanda and dropped RB Ray Rice for a 1-yard loss...Also drew a holding penalty against C Gino Gradkowski in the fourth quarter.

▶vs. Cleveland Browns (10/20): Appeared on 29 defensive plays and was credited with one tackle, a second-quarter sack of QB Brandon Weeden... On the play, fought his way past G Shawn Lauvao and dropped Weeden for a 10-yard loss...Was credited with two QB hits and two pressures during the game.

▶at Minnesota Vikings (10/27): Led the defensive line by appearing on 29 plays and delivered another impactful, productive performance, finishing with three tackles (two solo), a career-high two sacks, two QB hits and two pressures during the game...First sack came just before halftime when he walked C John Sullivan back into the pocket and shed him in time to take down QB Christian Ponder for a 6-yard loss...Later in the third quarter, rushed to the inside against G Charlie Johnson on a third down and disengaged to sack Ponder for a 7-yard loss, forcing a punt.

62 Evan Dietrich-Smith, C/G, 4th Year, Idaho State

2013 Season: Entered the season a starter for the first time in his career and has opened each of the first seven games at center...Took over as the starting center for the final two regular-season games and both postseason contests in 2012.

▶at San Francisco 49ers (9/8): Opened the season as a starter for the first time in his career, contributing on all 62 offensive plays at C...Centered an offense that produced 385 total yards and four TD drives and did not have an errant snap during the game.

▶vs. Washington Redskins (9/15): Part of an offensive line that protected for one of the most prolific offensive outputs in franchise history...The unit amassed 580 yards on 70 plays (8.3 avg.) and allowed QB Aaron Rodgers time to complete 34 of 42 attempts for a career-high and franchise-record-tying 480 yards and four TDs with no INTs...Also cleared holes for RB James Starks for rush for 132 yards and a TD on 20 carries (6.6 avg.), making him and Rodgers the first pair of teammates in franchise history to surpass the 400-yards passing and 100-yards rushing milestones in the same game...The tandem also became the first players in NFL history to eclipse the 450-yard passing and 125-yard rushing marks on a day that

saw the Packers post the second-highest single-game yardage output in franchise annals...Had a number of good blocks during the game, high-lighted by his combination block with G T.J. Lang on Redskins NT Barry Cofield, helping to seal the backside on Starks' 32-yard TD run in the third quarter.

▶at Cincinnati Bengals (9/22): Helped key a running game that churned out 182 yards on 30 attempts (6.1 avg.), the highest regular-season total by the Packers since Oct. 25, 2009...Blocked for both Starks and rookie RB Johnathan Franklin, who made a rousing debut on offense by carrying 13 times for 103 yards (7.9 avg.) and a TD in the second half...Franklin's total marked the highest rushing-yardage total by a rookie in a game where he received his first rushing attempt in franchise history...Franklin's outing, combined with Starks the week prior, gave the Packers their first back-to-back 100-yard rushing games since Weeks 16-17 of the 2007 season... Flattened DT Devon Still on Franklin's game-long 51-yard carry in the third quarter, the longest run by a Packers rookie since RB Samkon Gado's 64-yard TD vs. Detroit on Dec. 11, 2005.

▶vs. Detroit Lions (10/6): A key cog in an offensive gameplan that focused on containing the powerful Detroit interior combo of DTs Ndamukong Suh and Nick Fairley...Helped both guards throughout the game as part of a protection unit that cleared the way for 449 yards on 64 plays (7.0 avg.) and six scoring drives (five FGs, one TD)...Had a key block on WR Randall Cobb's 67-yard run off of LT in the third quarter, the longest run by a Packer since Oct. 10, 2010...On the play, kicked to the outside and blocked LB DeAndre Levy, helping to create the lane used by Cobb to break into the secondary.

▶at Baltimore Ravens (10/13): Centered a blocking unit that produced another balanced, productive offensive effort that was highlighted by 140 rushing yards on 30 attempts (4.7), including the team's fourth consecutive game with a 99-plus-yard rusher, this time RB Eddie Lacy, who pounded out 120 yards on 23 carries (5.2 avg.)...Made a good block on LB Josh Bynes on Lacy's game-long 37-yard run off of the left side on the offense's second play of the game.

▶vs. Cleveland Browns (10/20): Helped block for an offense that produced five scoring drives (four TDs, one FG) and allowed Rodgers to complete 25 of 36 attempts for 260 yards and three TDs with no INTs, as the line also allowed just one sack during the game.

▶at Minnesota Vikings (10/27): Centered what was a dominating offensive effort that featured 464 yards and 73 plays (6.4 avg.), resulting in seven scoring drives (four TDs, three FGs) in a road win over the division rivals... Part of a run-blocking unit that pounded out 182 yards and two TDs on 42 attempts (4.3 avg.) as both Lacy (94 yards) and Starks (57) found consistent running lanes up front...Came off the ball and flattened LB Erin Henderson on Starks' 25-yard TD run in the third quarter that extended the Green Bay lead to 38-17 (following PAT)...Also helped communicate in a challenging environment for a pass-protection unit that allowed Rodgers time to complete 24 of 29 attempts for 285 yards and two TDs with no INTs.

88 Jermichael Finley, TE, 6th Year, Texas

2013 Season: Veteran playmaker at TE who carried the momentum of a strong training camp into the regular season and has made 25 catches for 300 yards (12.0 avg.) and three TDs in six games (five starts)...Suffered a concussion on the opening drive at Cincinnati in Week 3 that held him out for the remainder of the game...Also sustained a significant neck injury vs. Cleveland in Week 7 that has him sidelined with an indefinite timetable for a return.

▶at San Francisco 49ers (9/8): Finished with five catches for 56 yards (11.2 avg.) and a TD...Scored the TD on a 12-yard play late in the second quarter, catching a quick out from QB Aaron Rodgers...Shed a tackle attempt by CB Perrish Cox near the sideline and then leapt over S Donte Whitner at the goal line, tying the game at 14-14 just before halftime...Marked his fourth straight regular season game with five-plus catches, the the longest such streak by a TE in team history.

▶vs. Washington Redskins (9/15): Built off of his solid peformance in the season opener by contributing six catches for 65 yards (10.8 avg.) and a TD against the Redskins...During the game, surpassed Ron Kramer (2,594)

for No. 2 in franchise history for receiving yards by a TE...Made an excellent reactionary play on his TD in the second quarter...Was stalled on an initial fade route in the end zone, but spun away from CB DeAngelo Hall to work back to a scrambling Rodgers, leaping high in the air to pull down a 3-yard TD that extended the Packers' lead to 24-0 (following PAT)...Had a memorable effort play in the third quarter when he caught a quick pass from Rodgers at the line of scrimmage before turning upfield, breaking a tackle by S Reed Doughty, shedding another attempt by CB Josh Wilson and then spinning off of S Baccari Rambo along the sideline and remaining in bounds, before finally being tackled after what went down as a 27-yard gain.

▶at Cincinnati Bengals (9/22): Started the game, but was removed after the Packers' first offensive series after suffering a concussion on a hit by S George Iloka on an intended pass and did not return.

▶vs. Detroit Lions (10/6): Returned to practice following the team's bye week and started at TE...Finished with a team-high six catches for 32 yards (5.3 avg.).

▶at Baltimore Ravens (10/13): Had a mostly quiet day, but came through when the offense needed him in the clutch, delivering a 52-yard catchand-run to convert a key third down in the waning moments of the fourth quarter, with the Packers clinging to a 19-17 lead...On the play, a third-and-3 from the Green Bay 27, beat S Matt Elam over the middle out of the right slot, catching a dart from Rodgers at the 37 and taking it all the way to the Baltimore 21-yard line, where the offense would run out the remaining 1:42...Finished the day with three catches for 75 yards (25.0 avg.).

▶vs. Cleveland Browns (10/20): With knee injuries shelving starting WRs Randall Cobb and James Jones, played an even bigger role in the team's passing attack, finishing with five catches for 72 yards (14.4 avg.) and a TD...Started with a bang on the offense's second play from scrimmage, catching a deep drag route and breaking a tackle, before being brought down for a gain of 26...Two plays later, made one of the more impressive plays of his career when he caught a quick out from Rodgers on the left side, spun inside away from LB Craig Robertson, before running over S Tashaun Gipson and powering through a pair of other would-be tacklers on his way to the end zone for a 10-yard TD...Play marked the 20th TD of his career, the fourth most by a Packers TE...Saw his performance end on a troubling note when he made a 10-yard catch over the middle, but was hit in the head/neck area by Gipson and was carted off the field.

▶at Minnesota Vikings (10/27): Missed the week of preparation as he recovered from the neck injury and was given an indefinite timetable for a return, rendering him inactive on gameday...Marked the first game he'd missed since Oct. 17, 2010, snapping a streak of 41 consecutive games played (including playoffs).

49 Robert Francois, LB, 4th Year, Boston College

2013 Season: Versatile backup linebacker and special teams performer who appeared in each of the first four games before suffering an Achilles injury in Week 5 that prematurely ended his season...Totaled two tackles on special teams and two assisted tackles on defense before being placed on injured reserve. Oct. 7.

►at San Francisco 49ers (9/8): Appeared in the game on special teams, but did not record any statistics.

▶vs. Washington Redskins (9/15): Played on special teams and was credited with making a tackle on the kickoff coverage unit.

▶at Cincinnati Bengals (9/22): Played on special teams and was credited with both a tackle and a forced fumble when he stripped WR Brandon Tate on the Packers' opening kickoff of the second half...The loose ball was recovered by Cincinnati RB Cedric Peerman.

▶vs. Detroit Lions (10/6): Saw his first action from scrimmage since Dec. 11, 2011, when he came on in relief of an injured Brad Jones late in the first half...Appeared on 12 defensive plays, registering two solo tackles, but suffered an injury to his Achilles tendon in the third quarter and did not return.

23 Johnathan Franklin, RB, Rookie, UCLA

2013 Season: Rookie ballcarrier who has added depth in the backfield and also participated on special teams in the season's early going...Has appeared in each of the first six games and totaled 19 carries for 107 yards

(5.6 avg.) and a TD on the ground, in addition to four receptions for 30 yards (7.5 avg.)...Has also returned three kickoffs for 60 yards (20.0 avg.).

▶at San Francisco 49ers (9/8): Dressed for the game and made his NFL debut as part of the kickoff return unit late in the fourth quarter.

▶vs. Washington Redskins (9/15): Played on special teams.

▶at Cincinnati Bengals (9/22): As one of only two active RBs, came on in relief of an injured James Starks (knee) after halftime and delivered an impressive performance, carrying 13 times for 103 yards (7.9 avg.) and a TD over the final two quarters...His 103 yards were the most in franchise history by a rookie RB in his first game with a rushing attempt and he became the first Green Bay rookie to rush for 100 yards on 13 or fewer carries since Steve Atkins ran for 110 yards on 12 carries (9.2 avg.) vs. New Orleans on Sept. 9, 1979...He also became the first Packers rookie to rush for over 100 yards in a regular-season game since RB Brandon Jackson had 113 vs. Detroit on Dec. 30, 2007, and the first Green Bay player to run for 100 yards in a half since RB Ryan Grant did so at Cleveland, Oct. 25, 2009...The outing was highlighted by a 51-yard burst off left tackle in the third quarter, a play that marked the longest run by a Green Bay rookie since Samkon Gado's 64-yard TD vs. Detroit, Dec. 11, 2005...Also chipped in three receptions for 23 yards (7.7 avg.).

▶vs. Detroit Lions (10/6): Served as the No. 2 RB behind fellow rookie Eddie Lacy with Starks sidelined due to the knee injury...Appeared on just seven offensive plays, carrying three times for 1 yard (0.3 avg.).

►at Baltimore Ravens (10/13): Played on special teams and also for one series on offense...Made one reception for 7 yards and had one carry that was stopped behind the the line for a 3-yard loss.

▶vs. Cleveland Browns (10/20): Saw limited action on offense, appearing on six plays and carrying twice for 6 yards (3.0 avg.)...One of his carries converted a third-and-1, continuing a drive that culminated with a 26-yard Mason Crosby FG before halftime.

▶at Minnesota Vikings (10/27): Was relegated exclusively to special teams duty with Starks returning to action from injury...Had two kickoff returns for 34 yards (17.0 avg.).

61 Brett Goode, LS, 6th Year, Arkansas

2013 Season: Reliable long snapper who has appeared in all 87 regular-season games and eight playoff contests since joining the club, including each of the first six contests of 2013.

►at San Francisco 49ers (9/8): Snapped for all four PATs and each of P Tim Masthay's six punts.

▶vs. Washington Redskins (9/15): Delivered snaps for all five PAT tries in addition to K Mason Crosby's first FG attempt of the season, a 28-yard make in the first quarter...Also snapped for each of Masthay's three punts.

►at Cincinnati Bengals (9/22): Snapped for all three of Crosby's successful FG attempts during the game, including makes of 19, 26 and 41 yards... Also centered each of the kicker's three PATs and Masthay's three punts.

▶vs. Detroit Lions (10/6): Centered all five of Crosby's franchise-record-tying FG conversions, marking just the fourth time in club history the number had been reached...Crosby was successful on attempts of 26, 52, 31, 42 and 45 yards, joining Chris Jacke (twice) and Ryan Longwell as the only two kickers in franchise history to achieve the feat.

▶at Baltimore Ravens (10/13): Snapped for another productive scoring day for the special teams as Crosby accounted for 13 of the Packers' 19 points (four FGs, one PAT) during the game...Centered the operation on FG conversions of 45, 31, 50, and 31 yards as Crosby set a franchise record with nine FGs over a two-game span.

▶vs. Cleveland Browns (10/20): Centered each of Crosby's FG attempts, including a make from 26 yards and all four PATs...Also snapped for Masthay's three punts.

▶at Minnesota Vikings (10/27): Snapped for all three of Crosby's successful FG attempts, including makes from 30, 20 and 45 yards during the game... Did not see action as a member of the punting unit as the game marked the first time since Dec. 17, 1989, that the Packers did not attempt a punt during a game.

10 Chris Harper, WR, Rookie, Kansas State

2013 Season: Rookie WR who was claimed off of waivers from the San Francisco 49ers, Oct. 18...Initially drafted by the Seattle Seahawks in the fourth round (No. 123 overall) of April's draft, but was released by the team at the conclusion of training camp and claimed by San Francisco... Has appeared in both games since joining the Packers, mostly on special teams, where he has posted two tackles on the coverage units.

- ▶vs. Cleveland Browns (10/20): Made his NFL debut on special teams, but did not record any statistics.
- ▶at Minnesota Vikings (10/27): Played on special teams and tied for the team high with two tackles on the coverage units, both coming as a member of the kickoff team.

50 A.J. Hawk, LB, 8th Year, Ohio State

2013 Season: Productive, assignment-sure defender who has played in 115 of a possible 117 regular-season games with 112 starts in his first eight-plus seasons...Has started each of the first seven games in 2013 and leads the team with 72 tackles (51 solo), three sacks, a fumble recovery and two passes defensed.

►at San Francisco 49ers (9/8): Posted nine tackles (five solo, one for loss), helping to set the tone for a run defense that limited San Francisco to 90 yards on 34 rushing attempts (2.6 avg.) during the game.

▶vs. Washington Redskins (9/15): Finished with six tackles (three solo).

▶at Cincinnati Bengals (9/22): Tied for the team high with 13 tackles (10 solo, one for loss) and also added a fumble recovery in his first-ever regular-season game near his hometown...Tackle for loss came on a first-quarter bootleg pass to TE Jermaine Gresham, who he wrestled down for a 1-yard loss...Contributed to what were four consecutive turnover drives forced by the Packers' defense, recovering a fumble ripped from Gresham by LB Brad Jones in the second quarter...Marked the fifth fumble recovery of his career and first since the 2010 season.

▶vs. Detroit Lions (10/6): Played extensively after injuries struck the ILB position, forcing opposite starter Brad Jones (hamstring) and top reserve Robert Francois (Achilles) from the game...Appeared on 60 plays and finished with a team-high 12 tackles (nine solo).

▶at Baltimore Ravens (10/13): Had one of the most impactful performances of his career, stepping forward with fellow starting LBs Jones (hamstring) and Clay Matthews (thumb) sidelined due to injuries...Posted 12 tackles (nine solo, five for loss), a career-high three sacks and a pass defensed... Saw his first sack come on the game's opening drive when he surged through the line of scrimmage to drop QB Joe Flacco for a 10-yard loss on a third down, forcing a punt...Had another sack in the second half when he again knifed between LG and LT, past a pass-protecting RB Ray Rice and nailed Flacco for a loss of 7 yards.

▶vs. Cleveland Browns (10/20): Started and appeared on 67 defensive plays, finishing with a team-high-tying 14 tackles (nine solo), three QB hits and one pass defensed.

▶at Minnesota Vikings (10/27): Saw action on all 47 defensive plays and finished with six tackles (all solo)...Shot through the line on the Vikings' first series in the first quarter and stopped RB Adrian Peterson for no gain.

29 Casey Hayward, CB, 2nd Year, Vanderbilt

2013 Season: Talented second-year playmaker who aggravated a hamstring injury during the preseason and was been sidelined throughout the early portion of the regular season...Eventually made his season debut at Minnesota in Week 8.

▶at San Francisco 49ers (9/8): Sidelined with a hamstring injury that was aggravated during the preseason, he landed on the inactive list for the first time in his career.

▶vs. Washington Redskins (9/15) - vs. Cleveland Browns (10/20): Inactive.

►at Minnesota Vikings (10/27): Made his awaited 2013 season debut, seeing action on 22 defensive plays and finishing with an assisted tackle.

31 Davon House, CB, 3rd Year, New Mexico State

2013 Season: Emerging defender who has also stood out on special teams in 2013...Has appeared in all seven games with one start and posted 14 tackles (13 solo), a sack, an INT and eight passes defensed on

defense...Is also the club's leading tackler on special teams where he has already contributed a career-high seven stops on the coverage units.

▶at San Francisco 49ers (9/8): Appeared in the game on special teams, recording a team and career-high three tackles on the coverage units, including two as a member of the punt team and one on the kickoff unit... One of his punt tackles came in the fourth quarter when he came from the opposite side of the field to take down WR Kyle Williams, limiting him to a 1-yard return.

▶vs. Washington Redskins (9/15): Earned a special teams game ball for his performance that featured a team-leading two tackles on the coverage units, one each on the kickoff and punt teams...Also saw extended action on defense, appearing on 26 plays and posting the second sack of his career and a pass defensed...Came in unblocked on a CB blitz off the left edge in the second quarter, patiently waiting for QB Robert Griffin III to carry out a ball fake before taking him down for a 6-yard loss.

▶at Cincinnati Bengals (9/22): Saw action on 35 defensive plays as an extra CB in the various subpackages, finishing with two solo tackles.

▶vs. Detroit Lions (10/6): Started as the team's No. 3 CB and went on to see action on 62 defensive plays, finishing with a career-high six tackles (all solo) and a pass defensed.

▶at Baltimore Ravens (10/13): Appeared on 14 defensive plays in the first half and posted one solo tackle and a trio of impressive passes defensed... The first pass break-up came along the sideline when he leapt to deflect an underthrown ball intended for WR Marlon Brown that he nearly intercepted...Later found himself matched against Brown on a similar deep ball down the sideline that he also batted away.

▶vs. Cleveland Browns (10/20): Had another productive outing, receiving one of the defensive game balls after appearing on 56 plays and finishing with four tackles (three solo and three passes defensed, including his first career INT...Picked off QB Brandon Weeden on a fourth-down play in the first quarter on what was an underthrown ball to WR Davone Bess near the sideline...Also had a pair of key pass break-ups in the fourth quarter...The first came on a fourth-and-15 play from the Green Bay 31-yard line when he swatted a deep ball away from WR Josh Gordon, forcing a turnover on downs...Later had another deflection of a third-down throw to Gordon that forced the Browns to attempt another fourth-down conversion.

▶at Minnesota Vikings (10/27): Played on defense and special teams...Saw 10 snaps from scrimmage and did not record any statistics...Notched on tackle as a member of the kickoff coverage team.

33 Micah Hyde, CB, Rookie, Iowa

2013 Season: Promising newcomer who turned in an impressive training camp and preseason and has translated that success into regular season play...Has appeared in each of the team's seven games with one start, and has tallied 21 tackles (17 solo) a sack and a forced fumble on defense and five coverage tackles on special teams...Also serves as the club's punt returner, and has returned 10 for 186 yards and a TD (18.6 avg. that ranks No. 1 in the NFL).

▶at San Francisco 49ers (9/8): Made his professional debut on both defense and special teams...Served as the team's nickel CB with Casey Hayward sidelined due to injury (hamstring)...Appeared on 25 defensive snaps and recorded three solo tackles.

▶vs. Washington Redskins (9/15): Saw time on 24 plays, but did not record any statistics.

▶at Cincinnati Bengals (9/22): Made his first professional start, opening the game as the third CB in the defense's nickel alignment...Finished with four tackles (three solo).

▶vs. Detroit Lions (10/6): Saw brief action on defense and also played on special teams, where he attempted the first punt returns of his career, gaining 7 yards on a pair of returns (3.5 avg.).

▶at Baltimore Ravens (10/13): Enjoyed extended playing time, coming on in relief of CB Davon House in the second quarter as the team's nickel CB and appearing on 37 plays...Finished with six tackles (five solo) and both his first career sack and forced fumble...Sack came on the opening drive of the second half when he blitzed off of the left edge and drilled QB Joe Flacco for a 10-yard loss, jarring the ball loose, though it was recovered by the Ravens...Play came on third down and forced a punt...Had another

tackle for loss when he tracked down WR Marlon Brown on an end-around later in the third quarter, dropping him for a 2-yard loss...Also enjoyed a productive day on special teams, returning five punts for 68 yards (13.6 avg.) with a long of 23.

▶vs. Cleveland Browns (10/20): Saw action on 21 defensive plays and finished with two solo tackles...Received the special teams game ball for his performance in the third phase, one that included a team-high three tackles on the coverage units (all on the kickoff team) and a punt return of 18 yards. ▶at Minnesota Vikings (10/27): Had one of the game's biggest plays, returning a second-quarter punt by P Jeff Locke 93 yards for the first TD of his career...Fielded the punt at the Green Bay 7-yard line and quickly shot forward between both converging Minnesota gunners...Ran up the right side of the field before cutting back to the left at the 30 to evade Locke and going the rest of the way down the left sideline untouched for the score, extending the Packers' lead to 24-10 before halftime...The return tied for the fourth-longest in team history...Also saw 19 plays on defense and finished with six tackles (four solo).

43 M.D. Jennings, S, 3rd Year, Arkansas State

2013 Season: Has started each of the first seven games at S...For the season, has posted 34 tackles (28 solo), a sack, a fumble recovery that he returned for a TD and two passes defensed.

- ▶at San Francisco 49ers (9/8): Played the entire game in the absence of the injured Morgan Burnett (hamstring), finishing with eight tackles (all solo, one for loss)...TFL came late in the second quarter when he came up in run support to stop RB Frank Gore for a 2-yard loss.
- ▶vs. Washington Redskins (9/15): Started at FS and contributed six tackles (five solo).
- ▶at Cincinnati Bengals (9/22): Had an impactful performance, starting at FS and appearing on 51 plays, finishing with five tackles (four solo, one for loss), and notching both his first career sack and first fumble recovery... Returned the fumble 24 yards for his second career TD, becoming the first Green Bay safety to score on a fumble return since Darren Sharper vs. Jacksonville, Dec. 19, 2004...On the play, alertly picked up a ball that had been jarred loose from RB BenJarvus Green-Ellis' grasp by LB Clay Matthews in the backfield, got up off of the ground and went the rest of the way untouched for the Packers' first TD of the game, pulling them to within 14-10 early in the second quarter...On Cincinnati's next possession, blitzed off the left side of the defense and chased QB Andy Dalton down across the field, dropping him for a 4-yard loss.
- ▶vs. Detroit Lions (10/6): Started at FS with Burnett returning to the starting lineup at the SS position...Appeared on all 67 defensive plays and posted three tackles (all solo) and two passes defensed.
- ►at Baltimore Ravens (10/13): Started at FS and finished with six tackles (four solo).
- ▶vs. Cleveland Browns (10/20): Started at FS and appeared on 46 plays before giving way to Chris Banjo in the second half...Finished with three tackles (two solo).
- ▶at Minnesota Vikings (10/27): Opened the game and saw time on 37 defensive plays, finishing with three tackles (two solo)...Also played on special teams where he made one of the key blocks on CB Micah Hyde's 93-yard punt return in the second quarter...On the play, teamed with CB Jarrett Bush at the beginning of the return to block S Andrew Sendejo, creating the lane used by Hyde to break clear of the coverage unit and get into the open field.

97 Johnny Jolly, DE, 5th Year, Texas A&M

2013 Season: Veteran defensive lineman who has returned to the club following a three-year hiatus due to an NFL-issued suspension for violation of the league's substance-abuse policy...Had his suspension lifted by the commissioner on March 4, 2013, and was legally cleared to rejoin the team for the conclusion of the offseason program in late May...Has appeared in each of the first seven games with five starts and has posted 20 tackles (11 solo) and a sack.

▶at San Francisco 49ers (9/8): Appeared in his first NFL game since 1/10/2010, starting at LDE and participating on 35 defensive plays... Finished with two tackles (one solo) and was credited with a 2-yard sack

for pressuring QB Colin Kaepernick out of bounds behind the line of scrimmage in the second quarter.

- ▶vs. Washington Redskins (9/15): Once again started at LDE and finished with three tackles (two solo, one for loss) and a QB hit during the game.
- ▶at Cincinnati Bengals (9/22): Appeared on 19 defensive plays and posted two assisted tackles.
- ▶vs. Detroit Lions (10/6): Tallied two tackles (both solo).
- ▶at Baltimore Ravens (10/13): Started at RDE and posted a season-high five tackles (three solo) as part of a run defense that yielded just 47 yards on 22 carries (2.1 avg.)...Was an active part of a second-quarter goal-line stand that saw the Ravens fail to convert despite having first-and-goal from the Green Bay 4-yard line...Finished one of the plays by tackling RB Ray Rice out of bounds at the 1-yard line.
- ▶vs. Cleveland Browns (10/20): Started and saw action on 20 plays, posting three tackles (two solo, two for loss), contributing to a run defense that limited the Browns to 83 rushing yards on 23 attempts (3.6 avg.), the fourth consecutive game the Packers held the opponent under the 85-yard mark.
- ▶at Minnesota Vikings (10/27): Started at RDE and appeared on 11 plays, tallying three tackles (one solo), a QB hit and a pressure.

59 Brad Jones, LB, 5th Year, Colorado

2013 Season: Starter at ILB who opened each of the first four games at the 'Mack' position before suffering a hamstring injury in the first half of the team's Week 5 game vs. Detroit...Missed the Weeks 6-8 contests due to the injury...Has posted 38 tackles (28 solo), a sack, a forced fumble, a fumble recovery and a pass defensed.

- ►at San Francisco 49ers (9/8): Started at LB and rarely came off the field, finishing with a team-leading 14 tackles (10 solo).
- ▶vs. Washington Redskins (9/15): Posted six tackles (five solo) and QB hit.
- ▶at Cincinnati Bengals (9/22): Had an active game tying for the team lead with 13 tackles (11 solo, one for loss) and both a forced fumble and fumble recovery...Forced his second career fumble in the second quarter when he came off of his initial man to bring down TE Jermaine Gresham following a 9-yard gain, ripping the ball from his grasp on his way to the ground, where it was recovered by LB A.J. Hawk...Two possessions later, came off of his rush on a third-down play to recover a ball that had been jarred loose from QB Andy Dalton on a sack by LB Clay Matthews, the first fumble recovery of his career.
- ▶vs. Detroit Lions (10/6): Started at ILB and recorded five tackles (two solo) and his first sack of the season before departing just before halftime with a hamstring injury...On the sack, came through on a blitz and battled past a block by TE Brandon Pettigrew in the backfield, dropping QB Matthew Stafford for a 6-yard loss.
- ►at Baltimore Ravens (10/13): Was ruled out during the practice week and was inactive on gameday.
- ▶vs. Cleveland Browns (10/20): Inactive.
- ▶at Minnesota Vikings(10/27): Inactive.

95 Datone Jones, DE, Rookie, UCLA

2013 Season: Drafted by the Packers with the No. 26 overall selection in the first round...Has contributed as part of the DL rotation, appearing mostly as inside rusher on passing downs...For the season, has played in all seven games and recorded seven tackles (three solo) and a fumble recovery, and has also blocked a PAT on special teams.

- ►at San Francisco 49ers (9/8): Made his NFL debut, appearing on 18 defensive plays and finishing with two assisted tackles.
- ▶vs. Washington Redskins (9/15): Appeared on 20 plays and posted one solo tackle.
- ▶at Cincinnati Bengals (9/22): Saw action on 10 defensive plays and notched an assisted tackle...Contributed on special teams by blocking an extra point following a Bengals TD in the fourth quarter, swatting K Mike Nugent's attempt cleanly to hold the Packers lead at 30-27...Marked the first blocked PAT by the Packers since DE Cullen Jenkins had one at Carolina, Oct. 3, 2005.
- ▶vs. Detroit Lions (10/6): Appeared on 23 defensive plays and finished with one solo tackle.

- ▶at Baltimore Ravens (10/13): Saw action on 17 plays and recorded an assisted tackle, a QB hit and a fumble recovery...Was involved in the first turnover play of his young career when late in the first half he disengaged from a rush and picked up a fumble that had been forced on a strip-sack by LB Nick Perry...Returned the ball 20 yards to the Baltimore 13-yard line, where he was tackled with :02 remaining in the half, setting up a 31-yard FG by K Mason Crosby.
- ▶vs. Cleveland Browns (10/20): Had a productive outing, appearing on 23 defensive plays and tallying three pressures and a QB hit.
- ▶at Minnesota Vikings (10/27): Appeared on 21 plays and finished with one solo tackle, two pressures and a QB hit.

89 James Jones, WR, 7th Year, San Jose State

- 2013 Season: Veteran WR who has picked up where he left off in 2012 as an established, consistent threat in the Green Bay offense...Started the first five games and posted 20 catches for 349 yards (17.5 avg.) and two TDs...Suffered a knee injury at Baltimore in Week 6 that landed him on the inactive list for the Weeks 7-8 contests vs. Cleveland (Oct. 20). ▶at San Francisco 49ers (9/8): Started at WR, but did not record any statistics
- ▶vs. Washington Redskins (9/15): Rebounded from a quiet first week, delivering an excellent performance that featured career highs in both catches (11) and receiving yards (178) and an impressive 16.2-yard average...Did the majority of his damage in the first half, collecting nine of his catches and 152 of the yards before halftime, helping to stake the Packers to a 24-0 lead at the intermission...Became the first Packer to have double-digit receptions since WR Donald Driver (10) at Detroit on Nov. 22, 2007, and his 11 were the most since Driver posted the same number at Minnesota, Dec. 24, 2004...The yardage total was the most by a Green Bay player since Driver had 191 at Minnesota, Sept. 12, 2006, and became the first Packer to have an 11-catch, 175-yard receiving game since Javon Walker had 11-200 at Indianapolis, Sept. 26, 2004...Ran past CB David Amerson on a go-route in the second quarter, taking advantage of a blown coverage that resulted in a 57-yard gain, his longest reception since a 65-yard TD at Detroit, Nov. 24, 2011...The primary contributor the team's yards after the catch total of 295, the highest single-game mark in franchise history and the most in the NFL since the statistic began being kept in 1993.
- ▶at Cincinnati Bengals (9/22): Finished with four catches for 34 yards (8.5 avg.) and his first TD of the season, scoring from 7 yards out in the third quarter to extend the Green Bay lead to 30-14 (following PAT)...Also drew a defensive holding call on CB Adam Jones in the end zone that ultimately led to a FG...On the next drive, drew an unnecessary roughness penalty against LB Vontaze Burfict on what was ultimately also a FG drive.
- ▶vs. Detroit Lions (10/6): Had another impactful performance that saw him contribute a game-high 127 receiving yards and a TD on four catches, a 31.8-yard average...The outing was highlighted by his career-long 83-yard catch-and-run TD in the third quarter that extending the Green Bay lead to 16-3 (following PAT)...On the play, ran a go-route on the outside against CB Chris Houston, and when S Louis Delmas played the middle of the field against WR Randall Cobb, Jones streaked past Houston, catching the ball at the Green Bay 46-yard line and outrunning the CB the rest of the way for the score...The catch bested his previous career long, a 79-yarder at Denver on Oct. 29, 2007, and the performance marked the ninth 100-yard receiving game of his career...Combined with Cobb's 67-vard run earlier in the quarter, the two became the first pair of teammates to have an 80-vard reception and 65-yard run in the same game since the Los Angeles Raiders accomplished the feat on Nov. 5, 1989...Directly contributed to Cobb's long run with a strong seal block on the outside against Houston that helped create the lane at the start of the run...Later beat Houston again on another contested ball, leaping to haul in a 39-yard pass despite a defensive pass interference flag.
- ►at Baltimore Ravens (10/13): Started the game and made one catch for 10 yards...Suffered a knee injury while blocking on a running play in the first quarter when another player was blocked into him...Exited the game and did not return.
- ▶vs. Cleveland Browns (10/20): Was sidelined due to the knee injury during the practice week and ruled inactive on gameday, the first game in nearly

five years that he'd missed due to injury (at New Orleans, 11/24/08), snapping a streak of 82 consecutive games played (including playoffs).

▶at Minnesota Vikings (10/27): Inactive.

30 John Kuhn, FB, 8th Year, Shippensburg

- **2013 Season:** Steady pro who has played in 98 games with the Packers (2007-13), the most by an offensive player on the roster over that span... Missed the Week 3 contest at Cincinnati with a hamstring injury but has appeared in six games with two starts and posted four catches for 24 yards (6.0 avg.) and three carries for 9 yards (3.0 avg.).
- ►at San Francisco 49ers (9/8): Played on both offense and special teams... Had one carry for 3 yards on offense and was credited with a special teams tackle as a member of the punt coverage unit.
- ▶vs. Washington Redskins (9/15): Started at FB and saw time on both special teams and on offense, but did not record any statistics...Suffered a hamstring injury during the game and did not return.
- ►at Cincinnati Bengals (9/22): Missed the practice week while rehabilitating the hamstring injury he suffered the week before and was inactive for the game...Marked just the third game he'd missed due to injury in his career.
- ▶vs. Detroit Lions (10/6): Played on special teams, but did not record any statistics.
- ▶at Baltimore Ravens (10/13): Played on offense and special teams as he continued to be eased back into the lineup...Finished with two receptions for 9 yards (4.5 avg.) and one carry for 2 yards.
- ▶vs. Cleveland Browns (10/20): Appeared on offense and special teams, making one catch for 8 yards and carrying the ball once for 4 yards.
- ▶at Minnesota Vikings (10/27): Started at FB and appeared on 29 offensive plays, finishing with one catch for 7 yards...The reception marked a key conversion of a fourth-and-1 from the Minnesota 35-yard line early in the second quarter, continuing what was ultimately a 17-play, 70-yard FG drive that culminated with a 30-yard FG by K Mason Crosby.

27 Eddie Lacy, RB, Rookie, Alabama

- **2013 Season:** Rookie ballcarrier who has emerged as the lead back in the Packers' offense, having carried 112 times for 446 yards (4.0 avg.) and three TDs...His yardage total leads all NFL rookies, despite his missing all but the first series in Week 2 vs. Washington and missing the entire Week 3 contest at Cincinnati due to a concussion...Has also made 12 catches for 78 yards (6.5 avg.) in the passing game.
- ▶at San Francisco 49ers (9/8): Had an up-and-down performance in his NFL debut, carrying 14 times for 41 yards (2.9 avg.) and a TD...Added a 31-yard reception on the offense's first TD drive in the first quarter, taking the ball all the way to San Francisco's 5-yard line on a screen pass from QB Aaron Rodgers...Rebounded from a costly second-quarter fumble to drive the running game in the second half, highlighted by a fourth-quarter drive in which he carried five times for 20 yards (4.0 avg.) and capped it with his first NFL TD, a 2-yard score that gave the Packers their first lead, 28-24... Became the third rookie to start the season opener at RB for Green Bay since the AFL-NFL merger in 1970, joining John Brockington (1971) and Brandon Jackson (2007).
- ▶vs. Washington Redskins (9/15): Started at RB, but suffered a concussion on the tail end of his first carry a 10-yard gain when S Brandon Meriweather's helmet made contact with his...Was removed from the game and did not return.
- ►at Cincinnati Bengals (9/22): Was sidelined during the practice week as he progressed through the NFL's concussion-testing protocol and was inactive for the game.
- ▶vs. Detroit Lions (10/6): Returned to action during the week of preparation and started the game at RB...Carried 23 times for 99 yards (4.3 avg.), finding consistent running lanes against a stout defensive front.
- ▶at Baltimore Ravens (10/13): Topped the century mark for the first time in his career with a memorable outing on the road against the defending champions...Carried 23 times for 120 yards (5.2 avg.) and set the tone almost immediately in what was a hard-fought, physical road win for Green Bay...Saw his first carry of the game go for 10 yards and made a sharp cutback on his second for what resulted in a season-long 37 yard burst off the left side...Repeatedly finished runs against a talented Ravens defense and

his yardage total was the most surrendered by Baltimore at home since RB Peyton Hillis had 144 on 9/26/10 as a member of the Cleveland Browns... Coupled with his 99-yard effort in Week 5, became the first Green Bay rookie since RB John Brockington in 1971 to have 99-plus rushing yards in consecutive games...Delivered the knockout blow on the final drive of the fourth quarter with the Packers clinging to a 19-17 lead, going for 4 yards off the left side on a critical third-and-2, alertly sliding down in bounds and allowing the Packers to run out the remaining 1:32 on the clock.

▶vs. Cleveland Browns (10/20): Started at RB and grounded out 82 yards on 22 carries (3.7 avg.), scoring his second TD of the season...Also added a season-high five catches for 26 yards (5.2 avg.)...Scored the TD on a 1-yard run in the first quarter the capped an 11-play scoring drive and extended the early Green Bay lead to 14-0 (following PAT).

▶at Minnesota Vikings (10/27): Had another gritty performance, carrying a season-high 29 times for 94 yards (3.2 avg.) and teaming with fellow RB James Starks (7-57) to add a powerful ground game to the offense's efficient passing attack...Consistently fell forward on runs and scored his third TD of the season on a 1-yard carry in the third quarter that extended the Green Bay lead to 31-17 (following PAT)...Also chipped in four catches for 18 yards (4.5 avg.) in the passing game.

70 T.J. Lang, G. 5th Year, Eastern Michigan

2013 Season: Veteran blocker who has made a successful transition to RG as part of what has been a balanced, productive offense in 2013...Has started each of the first seven games and his 38 starts over the last two-plus seasons are the most by a Green Bay OL.

▶at San Francisco 49ers (9/8): Opened the season making his first career start at his new RG position, and helped the offense to four TD drives and 385 total yards, while surrending just two sacks to the 49ers' attacking front

▶vs. Washington Redskins (9/15): Started at RG for a protection unit that bounced back from a rocky to start to contribute to what was a recordsetting day for the offense...Allowed QB Aaron Rodgers time to complete 34 of 42 attempts for a franchise-record-tying 480 yards and four TDs with no INTs...Also helped establish a strong running game that saw RB James Starks carry 20 times for 132 yards (6.6 avg.) and a TD, making him and Rodgers the first pair of teammates in NFL history to eclipse the 450-yard passing and 125-yard rushing marks in the same game.

▶at Cincinnati Bengals (9/22): Started at RG and split duty facing the talented DT tandem of Geno Atkins and Domata Peko for much of the game...Helped the offense produce another impressive rushing performance that yielded 182 yards on 30 attempts (6.1 avg.), the most in a game by the Packers since Oct. 25, 2009, at Cleveland (a game he started at LT)...Blocked for the second 100-yard rusher in as many weeks, as rookie RB Johnathan Franklin carried 13 times for 103 yards (7.9 avg.) and a TD, the first time the Packers have had back-to-back 100-yard rushers in consecutive games since Weeks 16-17 of the 2007 season...Made a good second-level block on LB Rey Maualuga on Franklin's 51-yard run in the third quarter, the longest by a Packers rookie since Dec. 11, 2005.

▶vs. Detroit Lions (10/6): Received one of the offense's game balls for his performance against the talented Lions' interior DL...Helped create consistent running lanes for a ground game that piled up 180 yards on 33 attempts (5.5 avg.) and consistently found holes up front...Made a pair of blocks on the backside of WR Randall Cobb's 67-yard run off of left tackle in the third quarter, the longest run by a Packer since Oct. 10, 2010... At the start of the play, started on DT Nick Fairley, before moving to the second level to get just enough of LB Stephen Tulloch to free Cobb into the secondary.

▶at Baltimore Ravens (10/13): A key part of an offensive line that battled a tough Baltimore front seven en route to a 19-17 road win for Green Bay... Helped block for a run game that produced a 100-yard rusher for the third time in four games as rookie RB Eddie Lacy ground out 120 rushing yards on 23 attempts (5.2 avg.), and the team rushing numbers were 30 attempts for 140 yards (4.7 avg.) during the game...Took turns matching up against perennial Pro Bowl DT Haloti Ngata, and acquitted himself well, including on the game's second play, when he walled him off on what was a 37-yard game-long cutback run by Lacy.

▶vs. Cleveland Browns (10/20): Part of a protection unit that helped provide Rodgers time to complete 25 of 36 passes for 260 yards and three TDs with no INTs, while only being sacked once during the game...The offense produced five scoring drives (four TD, one FG) en route to a 31-13 victory. ▶at Minnesota Vikings (10/27): Contributed to an offensive line that cleared the way for 464 yards and seven scoring drives (four TDs, three FGs) in what was an impressive offensive outing...Protected for Rodgers as he completed 24 of 29 attempts for 285 yards and two TDs with no INTs, while being sacked just twice, both on broken plays near the line of scrimmage...Also helped create balance with the running game as the Packers ripped off 182 rushing yards and two TDs on 42 attempts (4.3 avg.)...Made a key block to wall off DT Kevin Williams and create the running lane used by Starks on his 25-yard TD in the third quarter that increased the Green Bay lead to 38-17.

57 Jamari Lattimore, LB, 3rd Year, Middle Tennessee State

2013 Season: A core special teams player who has seen the most extended action of his career on defense due to injuries at the ILB position...Has appeared in all seven games with three starts and made 25 tackles (20 solo) and two sacks on defense, and also added three stops on special teams.

►at San Francisco 49ers (9/8): Played on special teams, but did not record any statistics.

►vs. Washington Redskins (9/15): Played on special teams, but did not record any statistics.

►at Cincinnati Bengals (9/22): Tallied a team-high two tackles on special teams, making a pair of stops on the kickoff coverage unit.

▶vs. Detroit Lions (10/6): Saw the first scrimmage action of his career, coming on in relief during the second half after both Brad Jones (hamstring) and Robert Francois (Achilles) departed with injuries...Appeared on 17 plays at ILB and finished with one solo tackle.

▶at Baltimore Ravens (10/13): Made his first career start at the 'Mack' LB position with Jones sidelined and Francois lost for the season...Turned in an impressive debut outing that included seven tackles (five solo, two for loss) and a QB hit...Made one of his TFLs on the game's second play when he shot through the line and dropped RB Ray Rice for a 2-yard loss...Made another play behind the line on the first play of the second half when he powered through FB Vonta Leach and tackled RB Bernard Pierce for a loss of 3 yards in the backfield...Was also part of an inspired goal line effort in the second quarter that saw the Ravens fail to score despite a first-and-goal from the Green Bay 4-yard line...Capped the series by teaming with CB Micah Hyde and DT Mike Daniels on the crucial fourth-down play to stop Pierce short of the goal line.

▶vs. Cleveland Browns (10/20): Received a defensive game ball for his effort in what was his second career start...Saw action on 51 defensive plays and finished with a team-high-tying 14 tackles (11 solo, one for loss) and his first career sack...Sack came in the third quarter when he blitzed and fought off a block by G Shawn Lauvao to take down QB Brandon Weeden for a 2-vard loss.

▶at Minnesota Vikings (10/27): Started his third consecutive game and finished with three tackles (all solo) and recorded a sack for the second week in a row...Sack came in the fourth quarter when he blitzed between RG and RT and burst past G Brandon Fusco, pursuing QB Christian Ponder as he stepped forward in the pocket and dropping him at the line of scrimmage.

8 Tim Masthay, P, 4th Year, Kentucky

2013 Season: Established specialist who continues to improve upon his own franchise records and has also undertaken the task of kicking off in 2013...Has punted 24 times for 1,088 yards (45.3 avg., 39.7 net), landing seven inside the 20-yard line...Has also boomed 15 touchbacks on kickoffs.

▶at San Francisco 49ers (9/8): Started the season strong with a six-punt outing that featured a gross average of 46.2 yards and a net of 44.8...Allowed just two returns for 8 yards (4.0 avg.)..Also undertook kickoff responsibilities for the first time in his career, netting three touchbacks in five attempts and making a solo tackle of CB Perrish Cox on a first-quarter return.

▶vs. Washington Redskins (9/15): Punted three times for 121 yards (40.3

avg., 37.3 net), landing one inside the 20-yard line...Also had seven kick-offs, booming four into the end zone for touchbacks.

▶at Cincinnati Bengals (9/22): Finished with three punts for 130 yards (43.3 avg. 43.3 net), landing all three inside the 20-yard line and not allowing a return...Also boomed two touchbacks on kickoffs and held for all three of K Mason Crosby's successful FG attempts and all three PATs during the game.

▶vs. Detroit Lions (10/6): Had three punts for 141 yards (47.0 avg., 33.7 net), landing one inside the 20-yard line...Drilled a career-high five kickoffs into the end zone for touchbacks...Also held for each of K Mason Crosby's franchise-record-tying five FGs, featuring makes from 26, 52, 31, 42 and 45 yards.

▶at Baltimore Ravens (10/13): Punted six times for 329 yards (54.8 avg., 41.8 net)...Also held for all five of Crosby's FG attempts, including four successful conversions (45, 31, 50, 31 yards), setting a new franchise record for FGs over a two-game span (nine).

▶vs. Cleveland Browns (10/20): Had three punts for 90 yards (30.0 avg, 30.0 net), including one landed inside the 20-yard line...Marked his 85th career punt inside the 20, tying with Josh Bidwell for the second-most in franchise history (since 1976), trailing only Craig Hentrich (104).

▶at Minnesota Vikings (10/27): Saw his opening kickoff returned for a TD and was relieved of that duty by Crosby for the purpose of directional kicking for the remainder of the game...Did not attempt a punt on the evening, the result of an efficient offense and special teams that produced 44 points on seven scoring drives (four TDs, three FGs) and a punt return TD...Marked the first time since Dec. 17, 1989 (at Chicago), that Green Bay did not attempt a punt during a regular-season game.

52 Clay Matthews, LB, 5th Year, Southern California

2013 Season: Standout defender who has delivered his typically impactful performances when available during what has been an injury-plagued early portion of the season...Started each of the first four games at ROLB, but was forced from the Week 3 contest at Cincinnati before halftime with a hamstring injury and later a broken thumb in the team's Week 5 game vs. Detroit...For the season, has posted 22 tackles (14 solo), three sacks, two forced fumbles and a pass defensed.

▶at San Francisco 49ers (9/8): Delivered an impactful performance, seeing time on 71 defensive plays and posting a career-high 10 tackles (eight solo), including three for loss and a sack...First TFL came on San Francisco's second drive when he shot inside of FB Bruce Miller and buried RB Kendall Hunter for a 7-yard loss...First sack of the season came late in the second quarter when he rushed to the inside of the protection and beat LG Mike lupati to take down QB Colin Kaepernick for a 6-yard loss...Dropped Kaepernick again in the third quarter when he once again exploded off the ball unblocked and stopped him for a 7-yard loss in the backfield on a designed QB run.

▶vs. Washington Redskins (9/15): Appeared on 55 plays and finished with four tackles (one solo, one for loss) and two QB hits...Tackle for loss came when he chased RB Alfred Morris from the backside on a running play and teamed with DE Mike Daniels to drop him for a 1-yard loss.

▶at Cincinnati Bengals (9/22): Rebounded from an unusually quiet outing the previous week to make a significant impact in a performance that was shortened due to injury...Finished with two tackles (both solo, both for loss), a sack and a career-high two forced fumbles (that were recovered by the Packers) despite exiting the game just before halftime with a hamstring injury...First forced fumble came on a third-and-1 play with the Packers trailing 14-3 in the second quarter...The Bengals attempted a running play to the opposite side off of RT, but Matthews read the play and exploded down the line unblocked, flying in to nail RB BenJarvus Green-Ellis and jar the ball loose, where it was recovered by S M.D. Jennings and returned 24-yards for a TD...Triggered his first sack-fumble of the season on the Bengals' next drive when he surged upfield against LT Andrew Whitworth before coming back toward the pocket to drill QB Andy Dalton and knock the ball out, where it was recovered by LB Brad Jones...His pair of turnovers resulted in 10 points amidst a 30-point unanswered stretch by Green Bay in the second and third quarters.

▶vs. Detroit Lions (10/6): Started and appeared on 42 defensive plays before

departing in the third quarter with a thumb injury...Finished with six tackles (three solo), his third sack of the season and a pass defensed...Suffered the injury on the sack play when he came free off the edge and dropped QB Matthew Stafford for a 12-yard loss.

►at Baltimore Ravens (10/13): Underwent surgery to repair his thumb following the Lions game and was rendered inactive.

▶vs. Cleveland Browns (10/20): Inactive.

▶at Minnesota Vikings (10/27): Inactive.

22 Jerron McMillian, S, 2nd Year, Maine

2013 Season: Second-year man who continues to compete for playing time in the secondary and is also a factor on special teams...Has appeared in all seven games with two starts and tallied 16 tackles (14 solo) and a pass defensed...Also has contributed two tackles on special teams.

►at San Francisco 49ers (9/8): With regular starter Morgan Burnett sidelined by a hamstring injury, started at SS with M.D. Jennings shifting to FS and appeared on all 75 defensive plays, tallying seven tackles (six solo) during the game.

►vs. Washington Redskins (9/15): Started at SS in the continued absence of Burnett and finished with five tackles (all solo).

▶at Cincinnati Bengals (9/22): Appeared on 12 defensive plays and finished with one assisted tackle and one pass defensed...Broke up a third-down pass intended for TE Jermaine Gresham in the second quarter to force a punt.

▶vs. Detroit Lions (10/6): Relegated to reserve duty with Burnett returning to action...Appeared on 20 defensive plays and posted two solo tackles...Also added a tackle as a member of the kickoff coverage team, dropping WR Micheal Spurlock at the Detroit 16-yard line in the first quarter.

►at Baltimore Ravens (10/13): Appeared on 22 defensive plays and had one solo tackle

▶vs. Cleveland Browns (10/20): Played exclusively on special teams and was credited with a tackle on the punt coverage unit.

▶at Minnesota Vikings (10/27): Appeared on special teams, where he had a hand in one of the game's impactful plays...Made a key block on CB Marcus Sherels to help create a lane at the beginning of a second-quarter punt return that CB Micah Hyde brought back for a 93-yard TD.

55 Andy Mulumba, LB, Rookie, Eastern Michigan

2013 Season: One of three non-drafted free agents to make the opening-day roster in 2013, joining S Chris Banjo and G Lane Taylor...A collegiate DE who has undertaken the conversion to OLB in the Packers' 3-4 defensive front, he has played in all seven games with one start and posted 10 tackles (three solo) on defense and three on special teams.

►at San Francisco 49ers (9/8): Made his professional debut on special teams, but did not record any statistics.

▶vs. Washington Redskins (9/15): Played on special teams, recording his first career coverage tackle on the punt team...Also saw his first action from scrimmage, appearing on eight defensive plays in the second half and recording an assisted tackle.

▶at Cincinnati Bengals (9/22): Participated on special teams, recording a solo tackle as a member of the kickoff coverage unit.

▶vs. Detroit Lions (10/6): Appeared on both defense and special teams... Entered the OLB rotation in the second half after LB Clay Matthews suffered a thumb injury and did not return...Appeared on 17 defensive plays and finished with a season-high three tackles (two solo)...Also tallied another special teams tackle as a member of the kickoff coverage unit.

►at Baltimore Ravens (10/13): Saw extended action with Matthews sidelined with the thumb injury, appearing on 37 defensive plays and recording four tackles (three solo) and a pressure.

►vs. Cleveland Browns (10/20): With injuries to Matthews and fellow OLB Nick Perry (foot), started his first career game, opening the contest at LOLB...Appeared on 60 plays and posted an assisted tackle.

►at Minnesota Vikings (10/27): Saw action on 14 defensive plays and posted one solo tackle and a QB hit.

96 Mike Neal, DE/LB, 4th Year, Purdue

- **2013 Season:** Multi-talented power player who began the 2013 season in a DE/OLB hybrid role that has him lining up in various places across the defensive front...Has seen the majority of his playing time as an OLB, having played in all seven games with three starts (at LOLB) and registering 22 tackles (11 solo), a sack, an INT and a pass defensed.
- ►at San Francisco 49ers (9/8): Saw split action in his debut role as a hybrid OLB/DE, ultimately appearing on 45 defensive plays and finishing with a career-high seven tackles (two solo).
- ▶vs. Washington Redskins (9/15): Saw 33 snaps split almost evenly between the two positions and finished with three tackles (two solo) and also posted the first INT of his career...INT of QB Robert Griffin III came late in the second quarter when he carried TE Logan Paulsen down the seam before passing him to the safety...Turned back to see a ball carrom off of the hands of WR Joshua Morgan and into the air where he collected it and returned it 5 yards.
- ►at Cincinnati Bengals (9/22): Saw action on 35 plays between the two postions and finished with two tackles (one solo).
- ▶vs. Detroit Lions (10/6): Had his finest performance as a pro, earning a defensive game ball after making his first career start at OLB and posting a career-high eight tackles (five solo, three for loss) and his first sack of the season...Beat RT Jason Fox on the Lions' two-minute drive before halftime, dropping QB Matthew Stafford for a 4-yard loss.
- ►at Baltimore Ravens (10/13): Started at LOLB and played extensively with fellow OLB Clay Matthews sidelined with a thumb injury...Appeared on 51 defensive plays and was credited with a QB hit.
- ▶vs. Cleveland Browns (10/20): Saw action on 34 defensive plays and was credited with a QB hit and a pressure.
- ▶at Minnesota Vikings (10/27): With both Matthews and fellow OLB Nick Perry (foot) remaining sidelined, he started at LOLB and appeared on 42 plays, finishing with two tackles (both solo) and both a QB hit and a pressure.

87 Jordy Nelson, WR, 6th Year, Kansas State

- **2013 Season:** Sixth-year veteran wideout who has bounced back from an injury-plagued 2012 season to re-establish himself as the difference-making downfield force he was during his breakout 2011 campaign...Has started each of the first seven games and leads the team with 39 catches, 649 receiving yards (16.6 avg.), and seven TDs.
- ▶at San Francisco 49ers (9/8): Despite missing all but one series of the preseason due to injury, he opened the regular season in stride, tying for a team high with seven catches for 130 yards (18.6 avg.) and a TD... Marked his 10th career 100-yard receiving game and the yardage output was his second highest ever in the regular season...Scored on an 8-yard slant from QB Aaron Rodgers late in the third quarter to tie the game at 21-21...Highlight catch came in the fourth quarter when he extended out over the sideline and kept both feet in bounds to secure a 37-yard pass from Rodgers at the San Francisco 13-yard line...The offense would score a TD four plays later to give Green Bay its first lead, 28-24.
- ▶vs. Washington Redskins (9/15): Had an efficient and impactful performance, contributing three catches for 66 yards (22.0 avg.) and two TDs in the 38-20 victory...Caught his first TD in the second quarter when he beat CB DeAngelo Hall on a skinny post to the end zone on a third-and-goal play from the 14-yard line...Second TD came in the third quarter when he twisted his body in the air to leap and secure a high back-shoulder throw by Rodgers in the end zone from 15 yards out, extended the Packers' lead to 31-0 (following PAT)...Also had his game-long 37-yard catch in the third quarter when he beat CB David Amerson down the sideline and hauled in the pass despite a defensive pass interference penalty on the play, setting up RB James Starks' 32-yard TD run on the ensuing play.
- ▶at Cincinnati Bengals (9/22): Had another productive day, finishing with team highs in both receptions (eight) and receiving yards (93)...Made another acrobatic sideline catch, this time on a 30-yard pass from Rodgers in the third quarter after getting behind CB Terence Newman and twisting his body to get both feet down in bounds...Set up a 7-yard TD pass from Rodgers to WR James Jones two plays later that extended the Green Bay lead to 30-14.

- ▶vs. Detroit Lions (10/6): Posted five catches for 82 yards (16.4 avg.)...Four of his catches moved the chains for first downs and his long grab of 31 yards came in the fourth quarter and was yet another acrobatic play along the sideline that saw him get both feet down in bounds in front of CB Rashean Mathis.
- ▶at Baltimore Ravens (10/13): Was the last man standing after fellow starting WRs Randall Cobb and James Jones departed with knee injuries before halftime, making his participation and contribution even more significant... Finished the game with four catches for a game-high 113 yards (28.3 avg.), highlighted by a 64-yard TD pass from Rodgers that helped put the game out of reach late in the third quarter...Made his first catch before halftime, beating CB Lardarius Webb to the inside on a 34-yard catch-and-run late in the second quarter...On the TD, gained an inside release and sped past Webb who had played up on a play-action run fake to the opposite side of the field...Raced into the secondary past both safeties and caught a perfectly placed throw from Rodgers at the Ravens' 10-yard line, going into the end zone to extend the lead to 16-3 (following PAT).
- ▶vs. Cleveland Browns (10/20): With both Cobb and Jones sidelined, started and appeared on 66 offensive plays, making five catches for 42 yards (8.4 avg.) and a TD...Found himself matched against emerging CB Joe Haden for most of the game...Caught a 1-yard TD pass on a slant in front of Haden in the fourth quarter that extended the Green Bay lead to 24-6 (following PAT).
- ▶at Minnesota Vikings (10/27): Delivered an outstanding performance on the road against the division rivals in primetime, making a game-high seven catches for 123 yards (17.6 avg.) and two TDs...First TD capped the offense's opening drive of the game, a 14-play, 90-yard march that answered the Vikings' return of the opening kickoff for a TD...On the play, ran a corner route from the right slot against CB Josh Robinson, catching a contested pass in the back of the end zone and getting both feet down as he went to the ground...Scored again in the second quarter on a third-and-6 from the Packers' 24-yard line...Again lined up in the right slot and released free down the seam where he caught a quick throw from Rodgers at the 33, breaking a tackle by LB Chad Greenway and cutting across the secondary with the ball, getting away from S Andrew Sendejo and continuing down the sideline for a 76-yard TD.

74 Marshall Newhouse, T, 4th Year, Texas Christian

- **2013 Season:** Experienced OL who serves as the top backup at both tackle positions on the offensive line...Has appeared in all seven games as a member of the placement protection units on special teams.
- ▶at San Francisco 49ers (9/8): Played in the game on special teams.
- ▶vs. Washington Redskins (9/15): Played on special teams.
- ▶at Cincinnati Bengals (9/22): Played on special teams.
- ▶vs. Detroit Lions (10/6): Played on special teams, including the FG protection unit that helped block for K Mason Crosby's franchise-record-tying five FGs during the game.
- ▶at Baltimore Ravens (10/13): Part of the protection unit on the placement team once again, helping to protect for each of Crosby's five FG attempts, including four conversions that helped him set the franchise record for the most successful FGs over a two-game stretch (nine).
- ▶vs. Cleveland Browns (10/20): Played on special teams, but also appeared on one snap as an extra blocker on offense.
- ▶at Minnesota Vikings (10/27): Appeared on special teams and also saw five plays as an extra blocker on offense.

25 James Nixon, CB, 1st Year, California (Pa.)

- **2013 Season:** Young speedster who was signed to the active roster from the Green Bay practice squad, Oct. 7...Made his NFL debut on special teams in the club's Week 6 contest at Baltimore.
- ▶at Baltimore Ravens (10/13): Made his NFL debut on special teams, but did not record any statistics.
- ▶vs. Cleveland Browns (10/20): Played on special teams and made his first career coverage tackle as a member of the punting unit.
- ▶at Minnesota Vikings (10/27): Inactive.

51 Nate Palmer, LB, Rookie, Illinois State

2013 Season: Newcomer seeking to make the transition from collegiate DE to professional OLB in the Packers' 3-4 defensive front...Has appeared in four games with two starts and posted six tackles (three solo).

- ▶at San Francisco 49ers (9/8): Inactive.
- ▶vs. Washington Redskins (9/15): Inactive.
- ▶at Cincinnati Bengals (9/22): Made his NFL debut on special teams, but did not record any statistics.
- ▶vs. Detroit Lions (10/6): Inactive.
- ►at Baltimore Ravens (10/13): Returned to the lineup with starting OLB Clay Matthews (thumb) sidelined, appearing on special teams and also seeing the first scrimmage action of his career...Appeared on eight defensive plays, but did not record any statistics.
- ▶vs. Cleveland Browns (10/20): Was pressed into starting duty with both Matthews and Nick Perry (foot) inactive for the game...Made his first career start at ROLB and faced the difficult challenge of squaring off with perennial Pro Bowl LT Joe Thomas for most of the game...Finished with six tackles (three solo), two pressures and a QB hit.
- ▶at Minnesota Vikings (10/27): Started for the second consecutive week at ROLB, seeing time on 38 plays and finishing with one assisted tackle and a QB hit.

53 Nick Perry, LB, 2nd Year, Southern California

- **2013 Season:** Top draft choice in 2012 who suffered a foot injury in the team's Week 6 contest at Baltimore that stunted what appeared to be marked progress in his second season...Flashed an improved pass rush array in the season's early going, having appeared in the first five games with four starts and posted 24 tackles (15 solo), a career-high three sacks, two forced fumbles and a pass defensed.
- ►at San Francisco 49ers (9/8): Returned to action and started his second consecutive season opener at LOLB, participating on 51 plays and posting four tackles (three solo).
- ▶vs. Washington Redskins (9/15): Posted four tackles (two solo) and the first pass defensed of his career...Capped a second-quarter rush by deflecting on a pass at the line of scrimmage that fell incomplete on third down and forced a Redskins punt.
- ▶at Cincinnati Bengals (9/22): Started at LOLB and participated on 47 plays, finishing with five tackles (two solo).
- ▶vs. Detroit Lions (10/6): Appeared on 39 defensive plays and delivered his most impactful performance as a pro, earning one of the defensive game balls after tallying five tackles (three solo, two for loss), a career-high two sacks and a forced fumble during the game...On his first sack, ripped his way underneath LT Riley Reiff, fighting his way through to drop QB Matthew Stafford for a 7-yard loss...Second sack included the forced fumble when he again fought past Reiff and stripped Stafford, though the ball was recovered by the Lions for a 9-yard loss.
- ▶at Baltimore Ravens (10/13): Started at ROLB with veteran OLB Clay Matthews sidelined due to a thumb injury...Appeared on 33 plays and finished with six tackles (five solo), a sack and a forced fumble...Sack came just before halftime when he ripped his way past LT Eugene Monroe and stripped QB Joe Flacco of the ball from behind...The ball was recovered by DE Datone Jones, who managed a 20-yard return to set up a 31-yard FG by K Mason Crosby on the final play of the first half.
- ▶vs. Cleveland Browns (10/20): Missed the practice week after what was announced as a foot injury suffered in the game at Baltimore...Was inactive on gameday.
- ►at Minnesota Vikings (10/27): Returned to practice late in the week, but was ultimately inactive for the game.

79 Ryan Pickett, DE, 13th Year, Ohio State

- **2013 Season:** Veteran DL in his 13th NFL season and eighth in Green Bay as a primary run-stuffer and unsung leader on the defensive line...Has started each of the first seven games and posted 19 tackles (five solo) and two passes defensed.
- ▶at San Francisco 49ers (9/8): Started at NT and helped set the tone for what was a strong showing up front for the run defense...Contributed five tackles (two solo) and consistently tied up blockers as the Packers' front

- limited San Francisco to 90 yards rushing on 34 attempts (2.6 avg.) during the game.
- ▶vs. Washington Redskins (9/15): Started and appeared on 16 plays...Tallied his first pass defensed of the season when he deflected a ball at the line of scrimmage in the first quarter.
- ▶at Cincinnati Bengals (9/22): Appeared on 25 plays and posted three tackles (one solo) and his second pass defensed in as many weeks...Batted a QB Andy Dalton pass down at the line of scrimmage, giving him more pass break-ups in three games of 2013 than he had in all of 2012.
- ▶vs. Detroit Lions (10/6): Started and saw time on 21 plays, finishing with three tackles (one solo).
- ▶at Baltimore Ravens (10/13): Started and saw action on 21 plays, recording two assisted tackles and helping to lead a run defense that yielded just 47 yards on 22 attempts (2.1 avg.) during the game.
- ▶vs. Cleveland Browns (10/20): Started and appeared on 26 plays, finishing with two assisted tackles as part of a run defense that limited the Browns to 83 yards on 23 rushing attempts (3.6 avg.).
- ▶at Minnesota Vikings (10/27): Started at NT and appeared on 16 plays, posting four tackles (one solo), including a no-gain stop of RB Adrian Peterson on a second-quarter carry...Part of a run defense that helped limit Peterson to 60 yards on 13 attempts (4.6 avg.).

81 Andrew Quarless, TE, 4th Year, Penn State

- **2013 Season:** Reserve TE who has returned to action after missing the entire 2012 season as he continued his rehabilitation from a significant knee injury...Has played in all seven games with three starts, contributing as a blocker both in-line and out of the backfield, and also in the receiving game, where he has six catches for 41 yards (6.8 avg.).
- ►at San Francisco 49ers (9/8): Played in the game on both offense and special teams, but did not record any statistics.
- ▶vs. Washington Redskins (9/15): Started the game as the lone TE and appeared on 33 plays, contributing in both the running and passing games...Made a 7-yard reception in the second quarter, his first reception since Dec. 4, 2011, at the N.Y. Giants...Also made a key block on James Starks' 32-yard TD run in the third quarter...On the play, lined up in the backfield and lead through the hole, clearing LB Perry Riley Jr. and freeing Starks to the second level on a TD that would extend the Green Bay lead to 38-7.
- ▶at Cincinnati Bengals (9/22): Saw extended action after starter Jermichael Finley departed following the opening offensive series with a concussion, appearing on 43 plays and making three catches for 21 yards (7.0 avg.).
- ▶vs. Detroit Lions (10/6): Played on both offense and special teams, but did not record any statistics.
- ▶at Baltimore Ravens (10/13): Made marked contributions as a blocker during the hard-fought victory...Stayed in as part of the protection unit and blocked DT Arthur Jones on QB Aaron Rodgers' 64-yard TD pass to WR Jordy Nelson late in the third quarter...As a lead blocker in the run game, also walled off DT Haloti Ngata on a 17-yard run by RB Eddie Lacy earlier in the game.
- ▶vs. Cleveland Browns (10/20): Started as part of a two-TE set and appeared on 35 offensive plays, but did not record any statistics.
- ▶at Minnesota Vikings (10/27): Was pressed into starting duty with TE Jermichael Finley sidelined with a neck injury suffered late in the game against Cleveland the week before...Had one of his more productive outings of the season in both the run and pass game, seeing time on 52 plays...Made two catches for 13 yards (6.5 avg.).

90 B.J. Raji, DT, 5th Year, Boston College

- **2013 Season:** Versatile, playmaking DT who has started each of the first seven games and posted 20 tackles (nine solo).
- ▶at San Francisco 49ers (9/8): Contributed to a run defense that delivered a strong debut performance against the 49ers...Posted four tackles (three solo) in helping to limit San Francisco to 90 yards on 34 carries (2.6 avg.).
- ▶vs. Washington Redskins (9/15): Posted two tackles (both solo).
- ▶at Cincinnati Bengals (9/22): Started and appeared on a defensive-line-leading 31 plays, collecting three assisted tackles.
- ▶vs. Detroit Lions (10/6): Started and participated on a defensive-line-leading

34 plays, finishing with two assisted tackles and helping to key a run defense that limited the Lions to just 64 yards on 19 attempts (3.4 avg.).

▶at Baltimore Ravens (10/13): Started an appeared on 39 plays, finishing with three tackles (one solo, one for loss) and a pressure...Recorded the TFL in the first quarter when he knifed between C and LG and dropped RB Bernard Pierce for a 3-yard loss.

▶vs. Cleveland Browns (10/20): Started and saw action on 34 plays, posting four tackles (two solo), a QB hit and a pressure...His pressure came in the first quarter when he walked LG John Greco back into QB Brandon Weeden, who was unable to follow through on his throw and delivered an underthrown ball toward the sideline that was intercepted by CB Davon House...The turnover resulted in a Packers TD drive that extended the Green Bay lead to 14-0.

▶at Minnesota Vikings (10/27): Appeared on 23 defensive snaps and finished with two tackles (one solo), including a no-gain stop of RB Adrian Peterson on a second-quarter carry...Also drew a holding penalty against G Brandon Fusco on the opening drive of the second half...Contributed to a run defense that limited Peterson to 60 yards on 13 attempts (4.6 avg.) during the game.

28 Sean Richardson, S, 2nd Year, Vanderbilt

- Opens the 2013 season on the reserve/physically unable to perform list as he continues to recovery from offseason surgery on his neck.
- One of four non-drafted free agents to emerge from training camp to make the team's opening-day roster in 2012.
- Battled a hamstring injury early in the 2012 regular season before appearing in five games, but then suffered the neck injury that landed him on injured reserve, Dec. 1.

12 Aaron Rodgers, QB, 9th Year, California

2013 Season: Pro Bowl QB enjoying his sixth season as the starter under center for the Packers...For the season, has completed 167 of 249 attempts (67.1 pct.) for 2,191 yards, 15 TDs and four INTs, a 108.0 rating...Has also carried 28 times for 106 yards (3.8 avg.)...Was named the NFC Offensive Player of the Week for his Week 2 outing against Washington in which he tied the franchise record with 480 yards passing and threw four TDs with no INTs.

▶at San Francisco 49ers (9/8): Despite seeing limited action in the preseason, got the offense off to a strong start in the season opener on the road, completing 21 of 37 passes for 333 yards and three TDs with one INT... The yardage total tied a franchise record for a Packers QB in a season opener, equaling the mark reached by both Lynn Dickey (1983) and Brett Favre (1999)...Passing efforts produced a pair of 100-yard WRs as both Randall Cobb and Jordy Nelson eclipsed the century mark...INT came after an on-target throw was mishandled by TE Jermichael Finley and collected by S Eric Reid...Also rushed twice for 13 yards (6.5 avg.), including a key 6-yard keeper off of left end to convert a third-and-1 and extend a tying TD drive in the third quarter.

▶vs. Washington Redskins (9/15): Had what was statistically one of the most dominating performances of his career, throwing for a career-high and franchise-record-tying 480 yards on 34-of-42 passing with four TDs and no INTs...Guided an offense that overcame a rocky start to mount three consecutive TD drives in the first half en route to a 24-0 halftime lead...His 335 yards and 26 completions in the first half were both career highs for a half and he became the first QB since New England's Tom Brady in 2009 to throw for 335-plus yards and three-plus TDs in the first half...Directed a balanced attack that also featured a 132-yard rushing performance by RB James Starks, making him and Rodgers the first pair of teammates in NFL history to eclipse the 450-yard passing and 125-yard rushing benchmarks in the same game...Became just the second QB in NFL history to throw for 480-plus yards, four-plus TDs and zero INTs in a game (Y.A. Tittle, Oct. 28, 1962)...The completion total tied his personal best and his 81.0 completion percentage set a franchise record for a QB with more than 40 attempts in a game...The offense's 580-yard output was the second-highest single-game effort in franchise history and the game marked his franchise-record third with more than 400 yards passing.

▶at Cincinnati Bengals (9/22): Had a statistically off day by his standards,

completing 26 of 43 attempts for 244 yards a TD and two INTs during the game...Marked the first regular-season game in which he'd thrown more than one INT since Oct. 24, 2010...Lost Finley to a concussion following the first offensive series and also saw the only two active RBs, Starks (knee) and rookie Johnathan Franklin (ankle) depart with injuries of their own at different points during the game...Still managed to lead three TD drives and mount a 30-14 lead, but was beset by the pair of second-half INTs and a fourth-quarter fumble by Franklin that was returned for a score. ▶vs. Detroit Lions (10/6): Guided the offense to a steady performance that included six scoring drives (one TD, five FGs)...Completed 20 of 30 attempts for 274 yards and a TD with no INTs...Yardage mark brought his season total to 1,331 yards, setting a new franchise record for the most by a Green Bay QB in the first four games of the season...Connected with WR James Jones on an 83-yard TD pass in the third quarter, hitting him in stride at the 46-yard line along the left side and watching the WR go the rest of the way for the TD, extending the Packers lead to 16-3 (following PAT)...Marked his 12th TD pass of 70-plus vards since 2008, the most in the NFL over that span and the second most in team history (Brett Favre - 15).

▶at Baltimore Ravens (10/13): Was once again forced to endure lineup changes on offense that came as a result of injuries, losing top receiving targets Cobb and Jones to knee injuries in the first half...Hung on to complete 17 of 32 attempts for 315 yards and a TD with one INT in a hard-fought victory on the road against the defending Super Bowl champions...Made critical throws in the second half to help the Packers extend and maintain their lead, highlighted by a perfectly placed 64-yard TD bomb to Nelson late in the third quarter that pushed the Green Bay lead to 16-3 (following PAT)... All but sealed the game late in the fourth quarter with a clutch third-down conversion on a throw over the middle to TE Jermichael Finley, a play that ruptured into a 52-yard gain downfield.

▶vs. Cleveland Browns (10/20): Went into the game without both Cobb and Jones, who were inactive, but managed to deliver a steady, productive outing that featured five scoring drives (four TDs, one FG) and saw him complete 25 of 36 attempts for 260 yards and three TDs with no INTs... Completed eight of his passes for 103 yards (12.9 avg.) to second-year WR Jarrett Boykin who was making his first career start, marking the seventh 100-yard WR for the Packers in 2013...Also found Finley and Nelson for TDs in what was an efficient outing that netted him a 117.8 QB rating. ▶at Minnesota Vikings (10/27): Had one of the most efficient, dominant regular-season performances of his career despite directing an offense devastated by injuries at the skill positions...Entered the game without Cobb, Finley and Jones and yet managed to complete 24 of 29 attempts for 285 yards and two TDs with no INTs, a 130.6 QB rating...Helped lead seven scoring drives (four TDs, three FGs) in the hostile Metrodome environment, staking the Packers to a 41-17 lead in the fourth quarter... Was also effective running the football, escaping the pocket six times for 31 yards (5.2 avg.), three of which converted third-down plays and continued separate TD drives...Led a critical 14-play, 90-yard TD march on the offense's opening drive of the game, answering Minnesota's return of the opening kickoff for a TD and settling the momentum at the start of the game...Capped the drive with a perfect throw to Nelson in the back of the end zone for an 11-yard TD...Found Nelson again in the second guarter on a free release down the seam from the Packers' 24-yard line, hitting him in stride and watching him break loose across the field for a 76-vard TD... Was particularly effective on third downs, completing 10 of 10 passes for 172 yards and two TDs (a perfect 158.3 rating)...Also repeatedly escaped the rush and found receivers downfield throughout the game, surrendering to only two sacks on broken plays near the line of scrimmage.

78 Derek Sherrod, T, 3rd Year, Mississippi State

- Opens the 2013 season on the reserve/physically unable to perform list, having spent the last year and a half rehabilitating a broken leg suffered in Week 15 of 2011.
- Appeared in five games as a rookie in 2011, seeing time at tackle with injuries to veteran LT Chad Clifton and second-year RT Bryan Bulaga.
- Saw his most significant action in Week 5 at Atlanta when he played RT for most of the game with Bulaga sidelined and Clifton exiting on the

second series.

 Was a first-team All-America selection by CBSSports.com and Rivals. com in 2010 and earned first-team All-SEC honors from the coaches and the media.

37 Sam Shields, CB, 4th Year, Miami

2013 Season: Solidified starter on the outside for the Green Bay defense who regularly matches up with the opponent's top wide receiver on gameday...For the season, has started all seven games and tallied 31 tackles (28 solo), an INT and a team-leading 13 passes defensed.

►at San Francisco 49ers (9/8): Started at RCB and appeared on all 75 defensive plays, posting a career-high 11 tackles (10 solo) and a team-leading three passes defensed...Used his noted speed to recover and break up a deep third-down throw to WR Kyle Williams along the sideline in the fourth quarter, swatting the ball away as it arrived to force a San Francisco punt. ►vs. Washington Redskins (9/15): Was awarded one of the defense's game balls after finishing with a team-high nine tackles (eight solo) and a career-high four passes defensed.

▶at Cincinnati Bengals (9/22): Met the challenge of facing one of the NFL's elite WRs in Bengals standout A.J. Green and was part of a concerted effort that limited him to just four catches for 46 yards (11.5 avg.) during the game...Contributed four tackles (three solo) and made his first INT of the young season...Made the pick at a critical time with the Packers trailing 14-0 late in the first quarter...Was matched in man-coverage with Green along the sideline, playing the WR perfectly on a quick-out to the sideline, before stepping in front of QB Andy Dalton's throw and being pushed out of bounds...The turnover led to a K Mason Crosby FG and the first three of the Packers' 30 unanswered points.

▶vs. Detroit Lions (10/6): Started and was on the field for all 67 defensive plays, finishing with three tackles (all solo) and a pair of passes defensed. ▶at Baltimore Ravens (10/13): Part of an effort that helped limit explosive WR Torrey Smith to just one catch for 12 yards, despite entering the game ranked No. 3 in the NFL in receiving yards...Appeared on 63 plays and finished with one solo tackle.

▶vs. Cleveland Browns (10/20): Appeared on all 70 defensive plays and finished with two passes defensed, helping to limit the Cleveland pass offense to 149 yards on 17 of 42 attempts.

▶at Minnesota Vikings (10/27): Played all 47 defensive snaps and posted three solo tackles and a pass defensed...Contributed to a pass defense that limited Minnesota to just 145 yards, including a mere 53 allowed to WRs.

71 Josh Sitton, G, 6th Year, Central Florida

2013 Season: Standout OL who has settled in following a switch to LG after playing his first five seasons on the right side...Has opened each of the first seven games at LG.

▶at San Francisco 49ers (9/8): Made his first career start at LG, after spending his first five seasons at RG...Faced with the difficult challenge of blocking All-Pro DE Justin Smith for the bulk of the game...Helped contribute to an offense that put together four TD drives and 385 yards of offense, and surrendered just two sacks during the game...Made a key block on LB NaVorro Bowman in the open field on a screen pass to RB Eddie Lacy in the first quarter, igniting what was eventually a 31-yard gain to the 49ers' 5-yard line.

▶vs. Washington Redskins (9/15): Despite being limited during the practice week by a back injury, started the game and participated on all 70 offensive plays...Part of a line that quickly rebounded from a challenging start to produce an overall dominating performance in the home opener...Helped block for an offense that rolled up 580 total yards, the second-highest single-game total in franchise history...Allowed QB Aaron Rodgers time to complete 34 of 42 attempts for a career-high 480 yards and four TDs, while also clearing lanes for RB James Starks to gain 132 yards on 20 carries (6.6 avg.), making the tandem the first pair of teammates in NFL history to eclipse the 450-yard passing and 125-yard rushing plateaus in the same game...Made an excellent drive-block on DE Stephen Bowen on Starks' 32-yard TD run in the third quarter, clearing the path for a scoring play that was sparked directly by his effort.

▶at Cincinnati Bengals (9/22): Started at LG and faced the task of blocking

the talented DT tandem of Geno Atkins and Domata Peko for much of the game, helping to limit the standout Atkins to zero tackles...Blocked for an offense that once again found success running the ball, with 30 attempts for 182 yards (6.1 avg.) and a TD...Opened holes for rookie RB Johnathan Franklin to become the Packers' second 100-yard rusher in as many weeks as he carried 13 times for 103 yards (7.9 avg.) and a TD in the second half, the first time the Packers had back-to-back 100-yard rushers since Weeks 16-17 of the 2007 season.

▶vs. Detroit Lions (10/6): Was the recipient of one of the offensive game balls for his dominating performance agains the Lions' talented interior DL...Part of an offense that produced 449 yards on 64 plays (7.0 average) and put together six scoring drives (five FGs, one TD)...Offensive performance was highlighted by a running game that churned out 180 yards on 33 attempts (5.5. avg.)...Had a key block on DT Ndamukong Suh on WR Randall Cobb's game-long 67-yard burst off of LT in the third quarter, keeping Suh inside to create the lane used by Cobb to escape into the secondary.

▶at Baltimore Ravens (10/13): Started at LG and helped the offense grind out what was at times a physically dominating performance up front against a talented Baltimore defense in a hostile road environment...Blocked for what was yet another productive day for the run game, an outing that saw Lacy run for 120 yards on 23 attempts (5.2 avg.), and the offense as a whole gain 140 yards on the ground on 30 attempts (4.7 avg.)...Pinned DT Chris Canty to the inside on Lacy's 37-yard cutback off the left side on the game's second play...Also maintained good protection on DE DeAngelo Tyson on Rodgers' 64-yard TD pass to WR Jordy Nelson late in the third quarter, a play that extended the Green Bay lead to 16-3 (following PAT) and was a big part of another 300-yard passing day for Rodgers.

▶vs. Cleveland Browns (10/20): Started at LG for what was a productive day for the offense, highlighted by five scoring drives (four TDs, one FG) and no turnovers...Helped allow time for Rodgers to complete 25 of 36 attempts for 260 yards and three TDs with no INTs and only one sack during the game...Also blocked for a running game that eclipsed the 100-yard mark once again, netting 104 yards and a TD on 29 attempts (3.6 avg.).

▶at Minnesota Vikings (10/27): Blocked for what was a balanced, efficient performance by an offense that racked up 464 total yards on 73 plays (6.4 avg.) and mounted seven scoring drives (four TDs, three FGs) during the game...Helped set the tone for a ground game that churned out 182 yards and two TDs on 42 rushing attempts (4.3 avg.)...Teamed with FB John Kuhn to flatten DT Letroy Guion on the backside of Starks' 25-yard TD run in the fourth quarter that extended the Green Bay lead to 38-17...Also protected Rodgers to the tune of 24 of 29 passing for 285 yards and two TDs with no INTs.

44 James Starks, RB, 4th Year, Buffalo

2013 Season: Powerful ballcarrier who has appeared in the season's first three games before suffering a knee injury at Cincinnati that sidelined him for Weeks 5-6...For the season has played in three games with one start and carried 34 times for 187 yards (5.5 avg.) and a TD and made five catches for 44 yards (8.8 avg.).

►at San Francisco 49ers (9/8): Spelled starter Eddie Lacy in the first half, appearing on two series in the second quarter and recording one catch for 8 yards.

▶vs. Washington Redskins (9/15): Came off the bench in the first quarter in relief of an injured Lacy (head), to deliver the strongest performance of his career...Carried 20 times for a career-high 132 yards (6.6 avg.) and a TD, snapping a streak of 45 games without a 100-yard rusher for the Packers... Joined QB Aaron Rodgers (480 passing yards) and the first pair of teammates in NFL history to eclipse the 450-yard passing and 125-yard rushing marks in the same game...Also became the first pair of Packers teammates to ever surpass the 400-yard passing and 100-yard rushing thresholds... Rushing yardage total was the most by a Packer since RB Ryan Grant had 137 on Dec. 13, 2009, at Chicago...Exploded for a 32-yard TD run in the third quarter that extended the Packers lead to 38-7, following his blocks near the line of scrimmage before breaking a pair of tackles in the secondary on his way to the end zone...Also fared well in the passing game, making four catches for 36 yards (9.0 avg.) and assisting in protection, where his pickup of a S Reed Doughty blitz in the third quarter allowed Rodgers

time to find WR Jordy Nelson in the end zone for a 15-yard TD.

- ▶at Cincinnati Bengals (9/22): Picked up where he left off the previous week running the football, carrying 14 times for 55 yards (3.9 avg.) in the first half...Suffered a knee injury just before halftime and was held out for the remainder of the game.
- ▶vs. Detroit Lions (10/6): Missed the week of practice due to the knee injury and was inactive on gameday.
- ▶at Baltimore Ravens (10/13): Inactive.
- ▶vs. Cleveland Browns (10/20): Inactive.
- ▶at Minnesota Vikings (10/27): Returned to action from the knee injury and picked up where he left off, contributing in a reserve role at RB, but making the most of his opportunities...Carried seven times for 57 yards (8.1 avg.) and a TD...Scored on a 25-yard run early in the fourth quarter...Took a handoff on a draw play and slashed between C and RG, breaking tackles by S Mistral Raymond and LB Chad Greenway at the second level before bursting away from S Andrew Sendejo in the secondary on his way to the end zone...On the TD drive, carried five times for 48 yards (9.6 avg.).

85 Jake Stoneburner, TE, Rookie, Ohio State

2013 Season: A non-drafted rookie who signed with the team following the draft after what was a productive career as a pass-catcher at Ohio State...Began the season as a member of the practice squad, but was signed to the active roster, Oct. 15...Has appeared in two games, playing mostly on special teams.

- ▶vs. Cleveland Browns (10/20): Was signed to the active roster at the start of the practice week and was active on gameday, making his NFL debut on special teams and also appearing briefly on offense.
- ▶at Minnesota Vikings (10/27): Played on special teams, where he was credited with a tackle as a member of the kickoff coverage unit and also saw two plays on offense.

65 Lane Taylor, G, Rookie, Oklahoma State

2013 Season: One of three non-drafted rookie free agents to make the opening-day roster, he entered the gameday lineup in Week 5 after an injury to G Greg Van Roten (foot)...Has played in two games on special teams.

- ▶at San Francisco 49ers (9/8): Inactive.
- ▶vs. Washington Redskins (9/15): Inactive.
- ▶at Cincinnati Bengals (9/22): Inactive.
- ▶vs. Detroit Lions (10/6): Made his NFL debut on special teams.
- ▶at Baltimore Ravens (10/13): Played on special teams.
- ▶vs. Cleveland Browns (10/20): Played on special teams.
- ▶at Minnesota Vikings (10/27): Played on special teams.

82 Ryan Taylor, TE, 3rd Year, North Carolina

- **2013 Season:** One of the leaders of the club's special teams and a reserve contributor on offense...Played in the first five games before suffering a knee injury at Baltimore in Week 6 that caused him to miss the team's Week 7 contest vs. Cleveland...For the season has also recorded a career-high two catches for 11 yards (5.5 avg.).
- ▶at San Francisco 49ers (9/8): Played in the game on special teams, but did not record any statistics.
- ▶vs. Washington Redskins (9/15): Played on special teams and saw time on six offensive plays, but did not record any statistics.
- ▶at Cincinnati Bengals (9/22): Saw the most extended action of his career from scrimmage after starting TE Jermichael Finley exited after the first offensive series with a concussion...Appeared on 34 plays and made a career-high two catches for 11 yards (5.5 avg.).
- ▶vs. Detroit Lions (10/6): Appeared on both offense and special teams, but did not record any statistics.
- ►at Baltimore Ravens (10/13): Made an impact play on special teams, blocking the first punt of his career in the second quarter...With the Ravens punting from their own 30-yard line, came through unblocked off the line and raced past punt protector S Anthony Levine...Dove forward and deflected P Sam Koch's kick, but it bounced toward the line of scrimmage where it was mishandled by FB John Kuhn and the possession was awarded back to Baltimore.
- ▶vs. Cleveland Browns (10/20): Suffered a knee injury during the previous

week's game that forced him to miss the week of practice and land on the inactive list for the game...Snapped a streak of 39 consecutive games played (including playoffs) that dated back to the second game of his rookie season in 2011.

▶at Minnesota Vikings (10/27): Inactive.

73 JC Tretter, T, Rookie, Cornell

- Rookie OL who will begin the season on the reserve/physically unable to perform list after suffering a significant ankle injury in the first practice of the Organized Team Activities in the spring.
- Chosen by Green Bay with the second of three fourth-round draft picks in 2013. Selected with 122nd overall pick.
- A four-year letterman and two-year starter for the Big Red who grew from a 238-pound freshman tight end to a 300-pound All-American left tackle during his time on campus and appeared in 40 games during his career.
- Earned unanimous first-team All-Ivy League honors, and was a first-team All-American (Football Championship Subdivision) selection by the *NFL Draft Report* as a senior in 2012.

64 Greg Van Roten, G/C, 2nd Year, Pennsylvania

2013 Season: Top backup along the interior who added the center position to his repertoire during the offseason program this spring...Had appeared in each of the first three games, but suffered a foot injury in practice following the bye week and was inactive in Weeks 5-6, before being placed on injured reserve, Oct. 15.

- ▶at San Francisco 49ers (9/8): Played on special teams.
- ▶vs. Washington Redskins (9/15): Played on special teams.
- ▶at Cincinnati Bengals (9/22): Played on special teams.
- ►vs. Detroit Lions (10/6): Suffered a foot injury in practice during the week and was inactive on gameday.
- ▶at Baltimore Ravens (10/13): Inactive.

9 Seneca Wallace, QB, 10th Year, Iowa State

2013 Season: Signed by Green Bay on Sept. 2 to serve as the primary backup to QB Aaron Rodgers...Veteran who spent time with both New Orleans and San Francisco during the 2013 preseason after sitting out the 2012 regular season.

- ▶at San Francisco 49ers (9/8): Dressed for the game as the team's No. 2 QB, but did not play.
- ▶vs. Washington Redskins (9/15) at Minnesota Vikings (10/27): Did not play.

19 Myles White, WR, Rookie, Louisiana Tech

2013 Season: Rookie non-drafted free agent who joined the team in the spring and parlayed a consistent training camp into a spot on the practice squad at the conclusion of the preseason...Was signed to the active roster, Oct. 15, after veteran WRs Randall Cobb and James Jones suffered knee injuries at Baltimore in Week 6...For the season, has appeared in two games and made six catches for 44 yards (7.3 avg.).

▶vs. Cleveland Browns (10/20): Was signed to the active roster at the start of the practice week with both Cobb and Jones likely sidelined for the game... Made his NFL debut, appearing on both offense and special teams...Saw action as the No. 3 WR on 47 offensive plays and finished with one catch for 9 yards.

►at Minnesota Vikings (10/27): Saw extended action for the second consecutive week, appearing on 58 plays and posting five catches for 35 yards (7.0 avg.).

38 Tramon Williams, CB, 7th Year, Louisiana Tech

2013 Season: Elder statesman in the secondary, a one time non-drafted free agent and practice-squad player who has gone on to appear in nearly 100 games for the Packers since 2007...For the season, has started all seven games and posted 33 tackles (20 solo), a career-high two sacks and six passes defensed.

▶at San Francisco 49ers (9/8): Joined fellow CB Sam Shields by appearing on all 75 defensive plays, starting at LCB and posting three tackles (two solo) and a pass defensed...Jumped an out pattern by TE Vernon Davis on the 49ers' second offensive play of the game, breaking up the throw and

nearly collecting his first INT of the season.

- ▶vs. Washington Redskins (9/15): Started at CB and finished with eight tackles (six solo), two passes defensed and a QB hit...Rotated between playing on the outside and also in the slot in the continued absence of regular nickel CB Casey Hayward (hamstring).
- ▶at Cincinnati Bengals (9/22): Appeared on all 56 defensive plays and finished with three tackles (all solo, one for loss) and a sack...Part of a concerted effort by the secondary to limit Pro Bowl WR A.J. Green, who finished the game with just four catches for 46 yards (11.5 avg.)...Made the third sack of his career in the third quarter when he blitzed from the slot, crashing between RT and RG to drop QB Andy Dalton for an 8-yard loss...Marked his first sack since Sept. 27, 2010, at Chicago.
- ▶vs. Detroit Lions (10/6): Started and appeared on all 67 defensive plays, finishing with eight tackles (two solo) and two passes defensed.
- ►at Baltimore Ravens (10/13): Played all 63 defensive plays and finished with four tackles (one solo).
- ▶vs. Cleveland Browns (10/20): Started and appeared on all 70 defensive plays, posting four tackles (three solo), including his career-high second sack of the season...Sack came in the third quarter when he blitzed and dropped QB Brandon Weeden for a 4-yard loss...Also part of a secondary that limited the Browns to just 149 yards passing, only 81 of which came from WRs during the game.
- ▶at Minnesota Vikings (10/27): Finished with three tackles (all solo), a QB hit and a pass defensed, helping to limit the Vikings to a mere 145 passing yards, only 53 of which went to WRs...Pass defensed came on a third down in the second quarter when he broke up a ball intended for WR Jerome Simpson and nearly intercepted it near the sideline.

98 C.J. Wilson, DE, 4th Year, East Carolina

- **2013 Season:** Reserve DL who has been in and out of the lineup in the early part of the season due to match-ups and added depth at the position...Has appeared in five games and recorded six tackles (two solo).
- ▶at San Francisco 49ers (9/8): Saw 20 snaps as a part of the defensive-line rotation...Part of a concerted effort to stop the 49ers' powerful running game, an outing that saw them finish with just 90 yards on 34 carries (2.6 avg.).
- ▶vs. Washington Redskins (9/15): Inactive.
- ►at Cincinnati Bengals (9/22): Returned to the gameday lineup, appearing on 11 defensive plays and posting an assisted tackle.
- ▶vs. Detroit Lions (10/6): Inactive.
- ▶at Baltimore Ravens (10/13): Returned to the gameday lineup and saw action on 10 plays, tallying three tackles (two solo).
- ►vs. Cleveland Browns (10/20): Appeared on nine defensive plays, but did not record any statistics.
- ►at Minnesota Vikings (10/27): Saw action on two defensive snaps, but did not record any statistics.

99 Jerel Worthy, DE, 2nd Year, MIchigan State

- Opens the 2013 season on the reserve/physically unable to perform list after suffering a significant knee injury late in the fourth quarter of the team's 2012 regular-season finale at Minnesota.
- Became a regular part of the defensive-line rotation early on in 2012, playing extensively in the sub-defenses and also contributing as a defensive end in the base 3-4.
- Appeared in 14 games with four starts and made 23 tackles (11 solo), in addition to $2\frac{1}{2}$ sacks and a forced fumble.

National Football League Game Summary

NFL Copyright © 2013 by The National Football League. All rights reserved. This summary and play-by-play is for the express purpose of assisting media in their coverage of the game; any other use of this material is prohibited without the written permission of the National Football League.

Updated: 10/28/2013

Date: Sunday, 10/27/2013

Green Bay Packers at Minnesota Vikings
at Mall of America Field at HHH Metrodome, Mpls, Mn

Game Day Weather

Game Day Weather

Temp: 65° F (18.3° C)
Played on Turf: UBU Speed Series S5M
Outdoor Weather: 51,

— Officials -

Referee: Green, Scott (19) Umpire: Stritesky, Bruce (102) Head Linesman: Stabile, Tom (24) Line Judge: Spanier, Michael (90) Side Judge: Rose, Larry (128) Field Judge: Cheek, Boris (41)

Back Judge: Helverson, Scott (93) Replay Official: Burns, Mark

- Lineups -

| Green | Bay Packers | | | | Minneso | ota Vikings | |
|---------------------|--|--|---|--|---|--|---|
| Offense | | Defense | | | Offense | | Defense |
| 87 J.Nelson | LDE | 90 B.Raji | WR | 81 | J.Simpson | LDE | 96 B.Robison |
| 69 D.Bakhtiari | NT | 79 R.Pickett | LT | 75 | M.Kalil | NT | 98 L.Guion |
| 71 J.Sitton | RDE | 97 J.Jolly | LG | 74 | C.Johnson | UT | 93 K.Williams |
| 62 E.Dietrich-Smith | LOLB | 96 M.Neal | С | 65 | J.Sullivan | RDE | 69 J.Allen |
| 70 T.Lang | BLB | 50 A.Hawk | RG | 63 | B.Fusco | SLB | 52 C.Greenway |
| 67 D.Barclay | MLB | 57 J.Lattimore | RT | 71 | P.Loadholt | MLB | 50 E.Henderson |
| 81 A.Quarless | ROLB | 51 N.Palmer | TE | 82 | K.Rudolph | WLB | 55 M.Mitchell |
| 11 J.Boykin | LCB | 38 T.Williams | WR | 15 | G.Jennings | LCB | 21 J.Robinson |
| 12 A.Rodgers | RCB | 37 S.Shields | QB | 7 | C.Ponder | RCB | 20 C.Cook |
| 27 E.Lacy | SS | 42 M.Burnett | FB | 42 | J.Felton | SS | 33 J.Sanford |
| 30 J.Kuhn | FS | 43 M.Jennings | НВ | 28 | A.Peterson | FS | 34 A.Sendejo |
| | Offense 87 J.Nelson 69 D.Bakhtiari 71 J.Sitton 62 E.Dietrich-Smith 70 T.Lang 67 D.Barclay 81 A.Quarless 11 J.Boykin 12 A.Rodgers 27 E.Lacy | 87 J.Nelson LDE 69 D.Bakhtiari NT 71 J.Sitton RDE 62 E.Dietrich-Smith LOLB 70 T.Lang BLB 67 D.Barclay MLB 81 A.Quarless ROLB 11 J.Boykin LCB 12 A.Rodgers RCB 27 E.Lacy SS | Offense Defense 87 J.Nelson LDE 90 B.Raji 69 D.Bakhtiari NT 79 R.Pickett 71 J.Sitton RDE 97 J.Jolly 62 E.Dietrich-Smith LOLB 96 M.Neal 70 T.Lang BLB 50 A.Hawk 67 D.Barclay MLB 57 J.Lattimore 81 A.Quarless ROLB 51 N.Palmer 11 J.Boykin LCB 38 T.Williams 12 A.Rodgers RCB 37 S.Shields 27 E.Lacy SS 42 M.Burnett | Offense Defense 87 J.Nelson LDE 90 B.Raji WR 69 D.Bakhtiari NT 79 R.Pickett LT 71 J.Sitton RDE 97 J.Jolly LG 62 E.Dietrich-Smith LOLB 96 M.Neal C 70 T.Lang BLB 50 A.Hawk RG 67 D.Barclay MLB 57 J.Lattimore RT 81 A.Quarless ROLB 51 N.Palmer TE 11 J.Boykin LCB 38 T.Williams WR 12 A.Rodgers RCB 37 S.Shields QB 27 E.Lacy SS 42 M.Burnett FB | Offense Defense 87 J.Nelson LDE 90 B.Raji WR 81 69 D.Bakhtiari NT 79 R.Pickett LT 75 71 J.Sitton RDE 97 J.Jolly LG 74 62 E.Dietrich-Smith LOLB 96 M.Neal C 65 70 T.Lang BLB 50 A.Hawk RG 63 67 D.Barclay MLB 57 J.Lattimore RT 71 81 A.Quarless ROLB 51 N.Palmer TE 82 11 J.Boykin LCB 38 T.Williams WR 15 12 A.Rodgers RCB 37 S.Shields QB 7 27 E.Lacy SS 42 M.Burnett FB 42 | Offense Defense Offense 87 J.Nelson LDE 90 B.Raji WR 81 J.Simpson 69 D.Bakhtiari NT 79 R.Pickett LT 75 M.Kalil 71 J.Sitton RDE 97 J.Jolly LG 74 C.Johnson 62 E.Dietrich-Smith LOLB 96 M.Neal C 65 J.Sullivan 70 T.Lang BLB 50 A.Hawk RG 63 B.Fusco 67 D.Barclay MLB 57 J.Lattimore RT 71 P.Loadholt 81 A.Quarless ROLB 51 N.Palmer TE 82 K.Rudolph 11 J.Boykin LCB 38 T.Williams WR 15 G.Jennings 12 A.Rodgers RCB 37 S.Shields QB 7 C.Ponder 27 E.Lacy SS 42 M.Burnett FB 42 J.Felton | Offense Defense Offense 87 J.Nelson LDE 90 B.Raji WR 81 J.Simpson LDE 69 D.Bakhtiari NT 79 R.Pickett LT 75 M.Kalil NT 71 J.Sitton RDE 97 J.Jolly LG 74 C.Johnson UT 62 E.Dietrich-Smith LOLB 96 M.Neal C 65 J.Sullivan RDE 70 T.Lang BLB 50 A.Hawk RG 63 B.Fusco SLB 67 D.Barclay MLB 57 J.Lattimore RT 71 P.Loadholt MLB 81 A.Quarless ROLB 51 N.Palmer TE 82 K.Rudolph WLB 11 J.Boykin LCB 38 T.Williams WR 15 G.Jennings LCB 12 A.Rodgers RCB 37 S.Shields QB 7 C.Ponder RCB 27 E.Lacy SS 42 M.Burnett FB 42 J.Felton SS |

Substitutions — Substitutions –

K 2 M.Crosby, P 8 T.Masthay, WR 10 C.Harper, WR 19 M.White, S 22 J.McMillian, RB 23 J.Franklin, CB 24 J.Bush, CB 29 C.Hayward, CB 31 D.House, S 32 C.Banjo, CB 33 M.Hyde, RB 44 J.Starks, LB 55 A.Mulumba, LB 58 S.Barrington, LS 61 B.Goode, G 65 L.Taylor, T 74 M.Newhouse, DE 76 M.Daniels, TE 85 J.Stoneburner, TE 86 B.Bostick, DE 93 J.Boyd, DE 95 D.Jones, DE 98 C.Wilson

K 3 B.Walsh, WR 14 Jo.Webb, WR 17 J.Wright, P 18 J.Locke, CB 24 A.Jefferson, CB 29 X.Rhodes, RB 32 T.Gerhart, CB 35 M.Sherels, S 36 R.Blanton, S 41 M.Raymond, LS 46 C.Loeffler, LB 51 L.Dean, LB 54 G.Hodges, LB 56 M.Mauti, LB 57 A.Cole, C 61 J.Berger, T 73 JM.Webb, WR 84 C.Patterson, TE 89 J.Carlson, DT 90 F.Evans, DT 95 S.Floyd, DE 97 E.Griffen

 QB 9 S.Wallace
 QB 16 M.Cassel, TE 86 C.Ford

 Not Active
 Not Active

CB 25 J.Nixon, LB 52 C.Matthews, LB 53 N.Perry, LB 59 B.Jones, TE 82 R.Taylor, TE 88 J.Finley, WR 89 J.Jones

QB 12 J.Freeman, DB 27 S.Prater, FB 40 R.Ellison, RB 44 M.Asiata, G 60 J.Baca, WR 83 R.Smith, DT 91 C.Baker

| | | Field Goals (made () & missed) ———————————————————————————————————— | | | | | | | | | | | | | |
|----------|-------------------|--|----|---|------|----|-------|--|--|--|--|--|--|--|--|
| M.Crosby | (30) (20) (4 | B.Walsh | | | (36) | | | | | | | | | | |
| | | 1 | 2 | 3 | 4 | ОТ | Total | | | | | | | | |
| VISITOR: | Green Bay Packers | 7 | 17 | 7 | 13 | 0 | 44 | | | | | | | | |
| HOME: | Minnesota Vikings | 7 | 10 | 0 | 14 | 0 | 31 | | | | | | | | |

| Scoring | Plays - |
|-----------------------------|---------|
|-----------------------------|---------|

| Team | Qtr | Time | Play Description (Extra Point) (Drive Info) | Visitor | Home |
|---------|-----|-------|---|---------|------|
| Vikings | 1 | 14:47 | C.Patterson 109 yd. kickoff return (B.Walsh kick) (0-0, 0:13) | 0 | 7 |
| Packers | 1 | 7:23 | J.Nelson 11 yd. pass from A.Rodgers (M.Crosby kick) (14-90, 7:24) | 7 | 7 |
| Packers | 2 | 10:29 | M.Crosby 30 yd. Field Goal (17-70, 8:24) | 10 | 7 |
| Vikings | 2 | 5:09 | B.Walsh 36 yd. Field Goal (11-62, 5:20) | 10 | 10 |
| Packers | 2 | 3:38 | J.Nelson 76 yd. pass from A.Rodgers (M.Crosby kick) (3-80, 1:31) | 17 | 10 |
| Packers | 2 | 1:30 | M.Hyde 93 yd. punt return (M.Crosby kick) | 24 | 10 |
| Vikings | 2 | 0:04 | A.Peterson 8 yd. run (B.Walsh kick) (8-77, 1:26) | 24 | 17 |
| Packers | 3 | 6:50 | E.Lacy 1 yd. run (M.Crosby kick) (15-80, 8:10) | 31 | 17 |
| Packers | 4 | 14:16 | J.Starks 25 yd. run (M.Crosby kick) (9-74, 5:32) | 38 | 17 |

National Football League Game Summary

NFL Copyright © 2013 by The National Football League. All rights reserved. This summary and play-by-play is for the express purpose of assisting media in their coverage of the game; any other use of this material is prohibited without the written permission of the National Football League.

Updated: 10/28/2013

| Packers | 4 | 6:10 | M.Crosby 20 yd. Field Goal (10-53, 6:36) | 41 | 17 |
|--------------|--------------|------|--|----|-----------|
| Vikings | 4 | 4:42 | T.Gerhart 13 yd. run (B.Walsh kick) (5-58, 1:28) | 41 | 24 |
| Packers | 4 | 2:53 | M.Crosby 45 yd. Field Goal (6-16, 1:49) | 44 | 24 |
| Vikings | 4 | 1:24 | C.Ponder 19 yd. run (B.Walsh kick) (5-73, 1:29) | 44 | 31 |
| Paid Attenda | ance: 64.134 | | | Ti | ime: 2:55 |

Final Individual Statistics

| | Gree | en Ba | y Pac | kers | | | | | | | | Mir | neso | ta Vik | ings | | | |
|------------------------|---------|-------|-------|-------|-------|------|-----|--------|---------|-------|--------|-----|-------|--------|-------|------|-------|------|
| RUSHING | | | ATT | YDS | AVG | | LG | TD | RUSH | ING | | | | ATT | YDS | AVG | LG | TD |
| E.Lacy | | | 29 | 94 | 3.2 | | 17 | 1 | A.Pete | erson | | | | 13 | 60 | 4.6 | 17 | 1 |
| J.Starks | | | 7 | 57 | 8.1 | | 25 | 1 | C.Pon | der | | | | 5 | 38 | 7.6 | 19 | 1 |
| A.Rodgers | | | 6 | 31 | 5.2 | | 14 | 0 | T.Gerl | nart | | | | 1 | 13 | 13.0 | 13 | 1 |
| Total | | | 42 | 182 | 4.3 | | 25 | 2 | Total | | | | | 19 | 111 | 5.8 | 19 | 3 |
| PASSING | ATT | СМР | YDS | SK/YD | TD | LG I | IN | RT | PASS | ING | | ATT | СМР | YDS | SK/YD | TD | LG IN | RT |
| A.Rodgers | 29 | 24 | 285 | 2/3 | 2 | 76 | 0 | 130.6 | C.Pon | der | | 21 | 14 | 145 | 3/13 | 0 | 18 0 | 86.4 |
| Total | 29 | 24 | 285 | 2/3 | 2 | 76 | 0 | 130.6 | Total | | | 21 | 14 | 145 | 3/13 | 0 | 18 0 | 86.4 |
| PASS RECEIVING | | TAR | REC | YDS | AVG | | LG | TD | PASS | RECE | IVING | | TAR | REC | YDS | AVG | LG | TD |
| J.Nelson | | 8 | 7 | 123 | 17.6 | | 76 | 2 | K.Rud | olph | | | 4 | 4 | 51 | 12.8 | 17 | 0 |
| J.Boykin | | 6 | 5 | 89 | 17.8 | | 27 | 0 | A.Pete | | | | 3 | 3 | 23 | 7.7 | 13 | 0 |
| M.White | | 7 | 5 | 35 | 7.0 | | 15 | 0 | C.Patt | erson | | | 3 | 2 | 26 | 13.0 | 17 | 0 |
| E.Lacy | | 4 | 4 | 18 | 4.5 | | 9 | 0 | T.Gerl | | | | 2 | 2 | 15 | 7.5 | 13 | 0 |
| A.Quarless | | 2 | 2 | 13 | 6.5 | | 8 | 0 | J.Simp | oson | | | 3 | 1 | 18 | 18.0 | 18 | 0 |
| J.Kuhn | | 2 | 1 | 7 | 7.0 | | 7 | 0 | G.Jeni | | | | 3 | 1 | 9 | 9.0 | 9 | 0 |
| | | | | | | | | | J.Carls | _ | | | 2 | 1 | 3 | 3.0 | 3 | 0 |
| Total | | 29 | 24 | 285 | 11.9 | | 76 | 2 | Total | | | | 20 | 14 | 145 | 10.4 | 18 | 0 |
| INTERCEPTIONS | | | NO | YDS | AVG | | LG | TD | INTE | RCEP | TIONS | | | NO | YDS | AVG | LG | TD |
| Total | | | 0 | 0 | 0 | | 0 | 0 | Total | | | | | 0 | 0 | 0 | 0 | 0 |
| PUNTING | NO | YDS | AVG | NET | ТВ | IN | 120 | LG | PUNT | ING | | NO | YDS | AVG | NET | ТВ | IN20 | LG |
| | | | | | | | | | J.Lock | e | | 4 | 186 | 46.5 | 23.3 | 0 | 1 | 53 |
| Total | 0 | 0 | 0 | 0 | 0 | | 0 | 0 | Total | | | 4 | 186 | 46.5 | 23.3 | 0 | 1 | 53 |
| PUNT RETURNS | | NO | YDS | AVG | FC | | LG | TD | PUNT | RETU | JRNS | | NO | YDS | AVG | FC | LG | TD |
| M.Hyde | | 2 | 93 | 46.5 | 0 | | 93 | 1 | | | | | | | | | | |
| [DOWNED] | | 2 | 0 | 0.0 | 0 | | 0 | 0 | | | | | | | | | | |
| Total | | 2 | 93 | 46.5 | 0 | | 93 | 1 | Total | | | | 0 | 0 | 0.0 | 0 | 0 | 0 |
| KICKOFF RETURNS | | NO | YDS | AVG | FC | | LG | TD | KICK | OFF R | ETURNS | | NO | YDS | AVG | FC | LG | TD |
| J.Franklin | | 2 | 34 | 17.0 | 0 | | 18 | 0 | C.Patt | erson | | | 5 | 228 | 45.6 | 0 | 109 | 1 |
| [DOWNED] | | 1 | 0 | 0.0 | 0 | | 0 | 0 | T.Gerl | nart | | | 1 | 19 | 19.0 | 0 | 19 | 0 |
| [TOUCHBACK] | | 2 | 0 | 0.0 | 0 | | 0 | 0 | [TOUC | CHBAC | K] | | 3 | 0 | 0.0 | 0 | 0 | 0 |
| Total | | 2 | 34 | 17.0 | 0 | | 18 | 0 | Total | | | | 6 | 247 | 41.2 | 0 | 109 | 1 |
| Green Bay P | Packers | | | | | | | | | | | | | | | | | |
| FUMBLES | | | | | l LOS | ST | OV | VN-REC | | | FORCED | OPF | P-REC | YDS | TD | OUT- | BDS | |
| Total | | | | C |) | 0 | | 0 | 0 | 0 | 0 | | 0 | 0 | 0 | | 0 | |
| Minnesota V FUMBLES | /ikings | | | EUM | l LOS | eT. | OV | VN-REC | VDS | TD | FORCED | OPE | P-REC | YDS | TD | OUT- | .RDS | |
| Total | | | | (| | 0 | | 0 | | 0 | 0 | JPF | 0 | 0 | | 501 | 0 | |
| iotai | | | | | • | J | | U | J | 0 | U | | U | J | U | | J | |

Final Team Statistics

| | Visitor Packers | Home Vikings |
|---|--------------------|-----------------|
| TOTAL FIRST DOWNS | 26 | 15 |
| By Rushing | 11 | 5 |
| By Passing | 13 | 7 |
| By Penalty | 2 | 3 |
| THIRD DOWN EFFICIENCY | 13-18-72% | 2-8-25% |
| FOURTH DOWN EFFICIENCY | 2-2-100% | 0-0-0% |
| TOTAL NET YARDS | 464 | 243 |
| Total Offensive Plays (inc. times thrown passing) | 73 | 43 |
| Average gain per offensive play | 6.4 | 5.7 |
| NET YARDS RUSHING | 182 | 111 |
| Total Rushing Plays | 42 | 19 |
| Average gain per rushing play | 4.3 | 5.8 |
| Tackles for a loss-number and yards | 6-14 | 0-0 |
| NET YARDS PASSING | 282 | 132 |
| Times thrown - yards lost attempting to pass | 2-3 | 3-13 |
| Gross yards passing | 285 | 145 |
| PASS ATTEMPTS-COMPLETIONS-HAD INTERCEPTED | 29-24-0 | 21-14-0 |
| Avg gain per pass play (inc.# thrown passing) | 9.1 | 5.5 |
| KICKOFFS Number-In End Zone-Touchbacks | 9-8-3 | 6-4-2 |
| PUNTS Number and Average | 0-0.0 | 4-46.5 |
| Had Blocked | 0 | 0 |
| FGs - PATs Had Blocked | 0-0 | 0-0 |
| Net Punting Average | 0.0 | 23.3 |
| TOTAL RETURN YARDAGE (Not Including Kickoffs) | 93 | 0 |
| No. and Yards Punt Returns | 2-93 | 0-0 |
| No. and Yards Kickoff Returns | 2-34 | 6-247 |
| No. and Yards Interception Returns | 0-0 | 0-0 |
| PENALTIES Number and Yards | 6-120 | 7-46 |
| FUMBLES Number and Lost | 0-0 | 0-0 |
| TOUCHDOWNS | 5 | 4 |
| Rushing | 2 | 3 |
| Passing | 2 | 0 |
| Punt Returns | 1 | 0 |
| Kickoff Returns | 0 | 1 |
| EXTRA POINTS Made-Attempts | 5-5 | 4-4 |
| Kicking Made-Attempts | 5-5 | 4-4 |
| FIELD GOALS Made-Attempts | 3-3 | 1-1 |
| RED ZONE EFFICIENCY | 2-4-50% | 3-4-75% |
| GOAL TO GO EFFICIENCY | 1-2-50% | 0-0-0% |
| SAFETIES | 0 | 0 |
| FINAL SCORE | 44 | 31 |
| TIME OF POSSESSION | 40:54 | 19:06 |

Ball Possession And Drive Chart

Green Bay Packers

| # | Time Recd | Time Lost | | How Ball Obtained | Drive Began | # Play | Yds Gain | Yds Pen | Net Yds | 1st Down | Last Scrm | How Given Up |
|---|--------------|--------------|------|----------------------|----------------|-----------|-------------|------------|------------|-------------|--------------|-----------------|
| 1 | 14:47 | 7:23 | 7:24 | Kickoff | GB 10 | 14 | 74 | 16 | 90 | 6 | * MIN 11 | Touchdown |
| 2 | 3:53 | 10:29 | 8:24 | Punt | GB 18 | 17 | 65 | 5 | 70 | 5 | * MIN 12 | Field Goal |
| 3 | 5:09 | 3:38 | 1:31 | Kickoff | GB 20 | 3 | 80 | 0 | 80 | 1 | GB 24 | Touchdown |
| 4 | 0:04 | 0:00 | 0:04 | Kickoff | | 0 | 0 | 0 | 0 | 0 | | End of Half |
| 5 | 15:00 | 6:50 | 8:10 | Kickoff | GB 20 | 15 | 95 | -15 | 80 | 6 | * MIN 1 | Touchdown |
| 6 | 4:48 | 14:16 | 5:32 | Punt | GB 26 | 9 | 84 | -10 | 74 | 5 | MIN 25 | Touchdown |
| 7 | 12:46 | 6:10 | 6:36 | Punt | GB 45 | 10 | 53 | 0 | 53 | 2 | * MIN 2 | Field Goal |
| 8 | 4:42 | 2:53 | 1:49 | Kickoff | MIN 43 | 6 | 16 | 0 | 16 | 1 | MIN 27 | Field Goal |
| 9 | 1:24 | 0:00 | 1:24 | Kickoff | MIN 44 | 2 | -3 | 0 | -3 | 0 | MIN 45 | End of Game |

(252) Average GB 32

Minnesota Vikings

| # | Time Recd | Time Lost | | How Ball Obtained | Drive Began | # Play | Yds Gain | Yds Pen | Net Yds | 1st Down | Last Scrm | How Given Up |
|---|--------------|--------------|------|----------------------|----------------|-----------|-------------|------------|------------|-------------|--------------|-----------------|
| 1 | 15:00 | 14:47 | 0:13 | Kickoff | | 0 | 0 | 0 | 0 | 0 | | Touchdown |
| 2 | 7:23 | 3:53 | 3:30 | Kickoff | MIN 12 | 5 | 26 | -5 | 21 | 1 | MIN 33 | Punt |
| 3 | 10:29 | 5:09 | 5:20 | Kickoff | MIN 20 | 11 | 52 | 10 | 62 | 3 | * GB 18 | Field Goal |
| 4 | 3:38 | 1:30 | 2:08 | Kickoff | MIN 20 | 4 | 20 | 0 | 20 | 1 | MIN 40 | Punt |
| 5 | 1:30 | 0:04 | 1:26 | Kickoff | MIN 23 | 8 | 51 | 26 | 77 | 4 | * GB 8 | Touchdown |
| 6 | 6:50 | 4:48 | 2:02 | Kickoff | MIN 20 | 3 | 4 | -10 | -6 | 0 | MIN 14 | Punt |
| 7 | 14:16 | 12:46 | 1:30 | Kickoff | MIN 18 | 3 | 3 | 0 | 3 | 0 | MIN 21 | Punt |
| 8 | 6:10 | 4:42 | 1:28 | Kickoff | MIN 42 | 5 | 58 | 0 | 58 | 4 | * GB 13 | Touchdown |
| 9 | 2:53 | 1:24 | 1:29 | Kickoff | MIN 27 | 5 | 29 | 44 | 73 | 2 | * GB 19 | Touchdown |
| | | | | | | | | | | | | |

(182) Average MIN 23

^{*} inside opponent's 20

| Time of | Possession by Quarter | 1st | 2nd | 3rd | 4th | ОТ | Total |
|---------|-----------------------|-------|------|-------|-------|----|-------|
| Visitor | Green Bay Packers | 11:17 | 6:06 | 12:58 | 10:33 | | 40:54 |
| Home | Minnesota Vikings | 3:43 | 8:54 | 2:02 | 4:27 | | 19:06 |

Kickoff Drive No.-Start Average Packers: 3 - GB 17 Vikings: 8 - MIN 23

Final Defensive Statistics

| Green Bay Packers | | | R | Special Teams | | | | | | | Misc | | | | | | | | | |
|--------------------------|-----|-----|------|---------------|-------|-----|-----|----|----|----|------|-----|-----|----|----|----|-----|-----|----|----|
| | TKL | AST | СОМВ | SK | / YDS | TFL | Q | IN | PD | FF | FR | TKL | AST | FF | FR | BL | TKL | AST | FF | FR |
| M.Burnett | 5 | 3 | 8 | 0 | 0 | 0 | 0 | 0 | 0 | 0 | 0 | 0 | 0 | 0 | 0 | 0 | 0 | 0 | 0 | 0 |
| M.Hyde | 3 | 2 | 5 | 0 | 0 | 0 | 0 | 0 | 0 | 0 | 0 | 0 | 1 | 0 | 0 | 0 | 0 | 0 | 0 | 0 |
| A.Hawk | 2 | 3 | 5 | 0 | 0 | 0 | 0 | 0 | 0 | 0 | 0 | 0 | 0 | 0 | 0 | 0 | 0 | 0 | 0 | 0 |
| M.Daniels | 3 | 0 | 3 | 2 | 13 | 2 | . 2 | 0 | 0 | 0 | 0 | 0 | 0 | 0 | 0 | 0 | 0 | 0 | 0 | 0 |
| J.Lattimore | 2 | 1 | 3 | 1 | 0 | 0 | 1 | 0 | 0 | 0 | 0 | 0 | 0 | 0 | 0 | 0 | 0 | 0 | 0 | 0 |
| S.Shields | 2 | 1 | 3 | 0 | 0 | 0 | 0 | 0 | 0 | 0 | 0 | 0 | 0 | 0 | 0 | 0 | 0 | 0 | 0 | 0 |
| M.Neal | 2 | 0 | 2 | 0 | 0 | 0 | 1 | 0 | 0 | 0 | 0 | 0 | 0 | 0 | 0 | 0 | 0 | 0 | 0 | 0 |
| M.Jennings | 2 | 0 | 2 | 0 | 0 | 0 | 0 | 0 | 0 | 0 | 0 | 0 | 0 | 0 | 0 | 0 | 0 | 0 | 0 | 0 |
| T.Williams | 1 | 1 | 2 | 0 | 0 | 0 | 0 | 0 | 1 | 0 | 0 | 0 | 0 | 0 | 0 | 0 | 0 | 0 | 0 | 0 |
| R.Pickett | 1 | 1 | 2 | 0 | 0 | 0 | 0 | 0 | 0 | 0 | 0 | 0 | 0 | 0 | 0 | 0 | 0 | 0 | 0 | 0 |
| A.Mulumba | 1 | 0 | 1 | 0 | 0 | 0 | 0 | 0 | 0 | 0 | 0 | 0 | 0 | 0 | 0 | 0 | 0 | 0 | 0 | 0 |
| B.Raji | 1 | 0 | 1 | 0 | 0 | 0 | 0 | 0 | 0 | 0 | 0 | 0 | 0 | 0 | 0 | 0 | 0 | 0 | 0 | 0 |
| J.Jolly | 0 | 1 | 1 | 0 | 0 | 0 | 1 | 0 | 0 | 0 | 0 | 0 | 0 | 0 | 0 | 0 | 0 | 0 | 0 | 0 |
| C.Hayward | 0 | 1 | 1 | 0 | 0 | 0 | 0 | 0 | 0 | 0 | 0 | 0 | 0 | 0 | 0 | 0 | 0 | 0 | 0 | 0 |
| D.House | 0 | 0 | 0 | 0 | 0 | 0 | 0 | 0 | 0 | 0 | 0 | 1 | 1 | 0 | 0 | 0 | 0 | 0 | 0 | 0 |
| J.Stoneburner | 0 | 0 | 0 | 0 | 0 | 0 | 0 | 0 | 0 | 0 | 0 | 1 | 0 | 0 | 0 | 0 | 0 | 0 | 0 | 0 |
| S.Barrington | 0 | 0 | 0 | 0 | 0 | 0 | 0 | 0 | 0 | 0 | 0 | 1 | 0 | 0 | 0 | 0 | 0 | 0 | 0 | 0 |
| C.Harper | 0 | 0 | 0 | 0 | 0 | 0 | 0 | 0 | 0 | 0 | 0 | 1 | 0 | 0 | 0 | 0 | 0 | 0 | 0 | 0 |
| Total | 25 | 14 | 39 | 3 | 13 | 2 | 5 | 0 | 1 | 0 | 0 | 4 | 2 | 0 | 0 | 0 | 0 | 0 | 0 | 0 |

TKL = Tackle AST = Assist COMB = Combined QH=QB Hit IN = Interception PD = Pass Defense FF = Forced Fumble FR = Fumble Recovery

| Minnesota Vikings | | | R | egular | Defens | ive Pla | ays | | | | | 9 | pecial ' | Team | ıs | | | Misc | | |
|-------------------|-----|-----|------|--------|--------|---------|-----|----|----|----|----|-----|----------|------|----|----|-----|------|----|----|
| | TKL | AST | СОМВ | SK | / YDS | TFL | QН | IN | PD | FF | FR | TKL | AST | FF | FR | BL | TKL | AST | FF | FR |
| E.Henderson | 7 | 7 | 14 | 0 | 0 | 2 | 0 | 0 | 0 | 0 | 0 | 0 | 0 | 0 | 0 | 0 | 0 | 0 | 0 | 0 |
| X.Rhodes | 7 | 0 | 7 | 0 | 0 | 0 | 0 | 0 | 0 | 0 | 0 | 0 | 0 | 0 | 0 | 0 | 0 | 0 | 0 | 0 |
| C.Greenway | 6 | 1 | 7 | 1 | 2 | 1 | 1 | 0 | 0 | 0 | 0 | 0 | 0 | 0 | 0 | 0 | 0 | 0 | 0 | 0 |
| J.Robinson | 5 | 2 | 7 | 0 | 0 | 0 | 0 | 0 | 0 | 0 | 0 | 0 | 0 | 0 | 0 | 0 | 0 | 0 | 0 | 0 |
| L.Guion | 3 | 3 | 6 | 1 | 1 | 1 | 1 | 0 | 0 | 0 | 0 | 0 | 0 | 0 | 0 | 0 | 0 | 0 | 0 | 0 |
| A.Sendejo | 3 | 3 | 6 | 0 | 0 | 1 | 0 | 0 | 0 | 0 | 0 | 0 | 1 | 0 | 0 | 0 | 0 | 0 | 0 | 0 |
| M.Mitchell | 2 | 3 | 5 | 0 | 0 | 0 | 0 | 0 | 0 | 0 | 0 | 0 | 1 | 0 | 0 | 0 | 0 | 0 | 0 | 0 |
| C.Cook | 4 | 0 | 4 | 0 | 0 | 0 | 0 | 0 | 0 | 0 | 0 | 0 | 0 | 0 | 0 | 0 | 0 | 0 | 0 | 0 |
| B.Robison | 2 | 2 | 4 | 0 | 0 | 1 | 0 | 0 | 0 | 0 | 0 | 0 | 0 | 0 | 0 | 0 | 0 | 0 | 0 | 0 |
| M.Raymond | 2 | 1 | 3 | 0 | 0 | 0 | 0 | 0 | 0 | 0 | 0 | 0 | 0 | 0 | 0 | 0 | 0 | 0 | 0 | 0 |
| K.Williams | 1 | 2 | 3 | 0 | 0 | 0 | 0 | 0 | 0 | 0 | 0 | 0 | 0 | 0 | 0 | 0 | 0 | 0 | 0 | 0 |
| A.Jefferson | 2 | 0 | 2 | 0 | 0 | 0 | 0 | 0 | 0 | 0 | 0 | 0 | 0 | 0 | 0 | 0 | 0 | 0 | 0 | 0 |
| J.Sanford | 1 | 1 | 2 | 0 | 0 | 0 | 0 | 0 | 0 | 0 | 0 | 0 | 0 | 0 | 0 | 0 | 0 | 0 | 0 | 0 |
| F.Evans | 1 | 1 | 2 | 0 | 0 | 1 | 0 | 0 | 0 | 0 | 0 | 0 | 0 | 0 | 0 | 0 | 0 | 0 | 0 | 0 |
| TEAM | 1 | 0 | 1 | 0 | 0 | 0 | 0 | 0 | 0 | 0 | 0 | 0 | 0 | 0 | 0 | 0 | 0 | 0 | 0 | 0 |
| E.Griffen | 0 | 1 | 1 | 0 | 0 | 0 | 1 | 0 | 0 | 0 | 0 | 0 | 0 | 0 | 0 | 0 | 0 | 0 | 0 | 0 |
| R.Blanton | 0 | 1 | 1 | 0 | 0 | 0 | 0 | 0 | 0 | 0 | 0 | 1 | 0 | 0 | 0 | 0 | 0 | 0 | 0 | 0 |
| A.Cole | 0 | 0 | 0 | 0 | 0 | 0 | 0 | 0 | 0 | 0 | 0 | 1 | 0 | 0 | 0 | 0 | 0 | 0 | 0 | 0 |
| L.Dean | 0 | 0 | 0 | 0 | 0 | 0 | 0 | 0 | 0 | 0 | 0 | 1 | 0 | 0 | 0 | 0 | 0 | 0 | 0 | 0 |
| Total | 47 | 28 | 75 | 2 | 3 | 7 | 3 | 0 | 0 | 0 | 0 | 3 | 2 | 0 | 0 | 0 | 0 | 0 | 0 | 0 |

First Half Summary

| M.Burnett A.Hawk M.Daniels M.Jennings | | | 2 2 | 2 2 0 0 | 5 4 2 2 | 0 0 1 0 | (| 5 | 0 0 0 0 1 1 0 0 | 0 0 0 | 0 | 0 0 0 | 0 0 0 0 | 0 0 0 | (| 0 0 0 0 0 0 | 0 0 | 0 0 0 0 | 0 0 0 0 | 0 0 0 | 0 0 0 | 0 0 0 |
|--|-------------|----------|----------|------------------|--------------------------|------------------|------|----------|--------------------------|-------------|----------------------|-------------|--------------------|-------------|---------|-------------------|--------|------------------------|------------------|-------------|--------------|-------------|
| A.Hawk | | | 2 | 2 | 4 | 0 | (|) | 0 0 | 0 | 0 | 0 | 0 | 0 | (| 0 | 0 | 0 | 0 | 0 | 0 | 0 |
| | | | | | | | | | | | | | - | | | | | ł | | | | |
| M.Burnett | | | 3 | 2 | 5 | 0 | (| J | U U | 0 | U | U | U | U | (|) U | 0 | 0 | 0 | 0 | 0 | U |
| | | | | | | | | | - | _ | | ^ | ا م | • | | | _ | - 1 | _ | | | • |
| | | TK | L AST | г сом | _ | SK / | | | - | IN | PD | FF | FR | TKL | AST | | FR | BL T | | AST | FF | FR |
| Green Bay Pa | ckers | | | | Regu | lar D | efen | sive I | Plays | | | | | Spe | ecial T | eams | | | | Misc | | |
| Total | | | 16 | 13 | 169 | 13.0 | | 76 | 2 | | Гotal | | | | | 12 | 9 | 95 | 10. | 6 | 17 | |
| J.Kuhn | | | 1 | 1 | 7 | 7.(| | 7 | 0 | | , ompst | -11 | | | | 1 | U | J | U. | 5 | J | |
| M.White | | | 3 | 2 | 7 | 3.5 | | 4 | 0 | | J.Simpso | _ | | | | 1 | 0 | 0 | 9. 0. | | 0 | |
| A.Quarless | | | 2 | 2 | 13 | 6.5 | | 8 | 0 | | G.Jennir | | | | | 2 | 1 | 9 | 9. | | 9 | |
| J.Boykin | | | 3 | 2 | 29 | 14.5 | | 18 | 0 | | C.Patter: | | | | | 3 | 2 | 26 | 13. | | 17 | |
| E.Lacy | | | 3 | 3 | 9 4 19 | 6.3 | | 9 | 2 0 | | Հ.Rudolք 4.Peters | | | | | 3 | 3 | 23 | 12. 7. | | 13 | |
| J.Nelson | VING | | TAR 4 | REC 3 | YDS 94 | AV 0 | | 1G 76 | TD | | PASS R | | IVING | | | TAR 3 | REC 3 | YDS 37 | AV 0 | | LG | TI |
| Total | | 16 | 13 | 169 | 1/2 | 2 | 76 | | 150.3 | | Total | | | | 13 | 9 | 95 | 1/6 | | 17 | 0 | 90. |
| A.Rodgers | | 16 | 13 | 169 | 1/2 | 2 | 76 | | 150.3 | | C.Ponde | r | | | 13 | 9 | 95 | 1/6 | | 17 | 0 | 90. |
| PASSING | | ATT | СМР | | SK/YD | TD | LG | | RT | | PASSIN | | | | | СМР | YDS | SK/YD | TD | LG | IN | R |
| Total | | | | 16 | 52 | 3.3 | 3 | 17 | 0 | Т | Γotal | | | | | | 13 | 60 | 4. | 6 | 17 | |
| J.Starks | | | | 2 | 9 | 4.5 | 5 | 7 | 0 | | | | | | | | | | | | | |
| A.Rodgers | | | | 1 | 12 | 12.0 | 0 | 12 | 0 | (| C.Ponde | r | | | | | 3 | 14 | 4. | 7 | 5 | |
| E.Lacy | | | | 13 | 31 | 2.4 | 4 | 17 | 0 | 7 | A.Peters | on | | | | | 10 | 46 | 4. | 6 | 17 | |
| RUSHING | | | | ATT | YDS | AVG | 3 | LG | TD | F | RUSHII | NG | | | | | ATT | YDS | AV | G | LG | Т |
| | | Gre | een Bay | / Pack | ers | | | | | | | | | | Minr | nesota | Viking | gs | | | | |
| Average Drive | Start | | | | | | | | | | | | | | | GB 1 | 6 | | | | MIN | 19 |
| Red Zone Effi | ciency | | | | | | | | | | | | | | | 1-2-509 | % | | | 1 | -2-50 | 0% |
| Fumbles-Num | ber and L | ost | | | | | | | | | | | | | | 0 - | 0 | | | | | - 0 |
| Penalties-Nun | | • | | | | | | | | | | | | | | 2 - 4 | - | | | | 5 - | |
| Pass Attempt: Punts-Numbe | - | | au miter | ceptea | | | | | | | | | | | 10 | 0 - 13 - | - | | | 1. | 3 - 9 2 - | |
| Times the | rown-yards | | | | | | | | | | | | | | 16 | -1 - 13 - i | | | | 4 | , 3 - 9 | 1-6 - 0 |
| | ırds Passin | U | | 4 | _ | | | | | | | | | | | 16 | | | | | | 95 |
| NET YARDS P | | | | | | | | | | | | | | | | 16 | | | | | | 89 |
| NET YARDS R | | | | | | | | | | | | | | | | | 2 | | | | | 60 |
| | ensive Play | /S | | | | | | | | | | | | | | 3 | 3 | | | | | 27 |
| TOTAL NET Y | ARDS | | | | | | | | | | | | | | | 21 | 9 | | | | 1 | 49 |
| THIRD DOWN | | | - | - | | | | | | | | | | | 7 | 7-9-789 | % | | | 2 | 2-5-40 | 0% |
| First Dow | ns Rushin | g-Passii | ng-by Pe | enalty | | | | | | | | | | | | 3 - 7 - | 2 | | | ; | 3 - 4 | - 2 |
| TOTAL FIRST | DOWNS | | | | | | | | | | | | | 5.00 | , | | 2 | | | | | 9 |
| | | | | | | | | | | | | | | Gree | en Bav | Packer | ·s | | Minn | esota | Vikir | nas |
| Vikings | 2 | | | | d. run (B. | | | | | 5) | | | | | | | | | | 24 | 4 | 17 |
| Packers | 2 | | | | punt retu | | | | | , | .it) (5 0t | , 11 | J-) | | | | | | | 24 | | 10 |
| Packers | 2 | | | | pass fro | | | | .Crosb | v kic | :k) (3-80 |). 1: | 31) | | | | | | | 1 | | 10 |
| Vikings | 2 | | | | Field Go | • | | |) | | | | | | | | | | | 10 | | 10 |
| Packers Packers | 1 2 | | | | . pass fro d. Field G | | | | | y KIC | K) (14-5 | 90, / | (:2 4) | | | | | | | 10 | 7 h | 7 7 |
| Vikings | | | | | 9 yd. kick | | | | | | | | 7-24) | | | | | | | |) | 7 |
| Team | • | | • | • | ion (Ext | | • | • | | • | | | | | | | | | ' | /isito | | lome |
| | | | | | | | | | | | Plays – | | | | | | | | | | | |
| Vikings | | | | 10 = 17 | | | | | Vikings | | | | | 12:37 | | | | | | | | |
| Packers | | | 7 | 17 = 24 | 4 | | | | Packers | S | | | | 17:23 | | | | | | | | |
| | | PE | RIOD SO | CORES | | | | | | | | | TIME | OF POS | SSESSI | ON | | | | | | |

First Half Summary

| Minnesota Vikings | | Regular Defensive Plays | | | | | | | | Special Teams | | | | | | Misc | | | | |
|-------------------|-----|-------------------------|------|----|-------|-----|----|----|----|---------------|----|-----|-----|----|----|------|-----|-----|----|----|
| | TKL | AST | СОМВ | SK | / YDS | TFL | QН | IN | PD | FF | FR | TKL | AST | FF | FR | BL | TKL | AST | FF | FR |
| E.Henderson | 4 | 4 | 8 | 0 | 0 | 1 | 0 | 0 | 0 | 0 | 0 | 0 | 0 | 0 | 0 | 0 | 0 | 0 | 0 | 0 |
| C.Greenway | 4 | 0 | 4 | 1 | 2 | 1 | 1 | 0 | 0 | 0 | 0 | 0 | 0 | 0 | 0 | 0 | 0 | 0 | 0 | 0 |
| J.Robinson | 2 | 1 | 3 | 0 | 0 | 0 | 0 | 0 | 0 | 0 | 0 | 0 | 0 | 0 | 0 | 0 | 0 | 0 | 0 | 0 |
| L.Guion | 1 | 2 | 3 | 0 | 0 | 0 | 0 | 0 | 0 | 0 | 0 | 0 | 0 | 0 | 0 | 0 | 0 | 0 | 0 | 0 |
| Total | 11 | 7 | 18 | 1 | 2 | 2 | 1 | 0 | 0 | 0 | 0 | 0 | 0 | 0 | 0 | 0 | 0 | 0 | 0 | 0 |

Play By Play First Quarter 10/27/2013

GB wins the coin toss and elects to defer. MIN elects to Receive, and GB elects to defend the north goal.

T.Masthay kicks 74 yards from GB 35 to MIN -9. C.Patterson for 109 yards, TOUCHDOWN.

Minnesota Vikings at 15:00

Minnesota Vikings

B.Walsh extra point is GOOD, Center-C.Loeffler, Holder-J.Locke.

3:43

| | B.Walsh extra point is GOOD | , Center-C | .Loeff | er, Ho | lder-J. | Locke | | | | | | | | |
|--------------------------|---------------------------------|--------------|----------|--------------|-----------|---------|-----------------|--------|---------------|-----------|--|--|--|----|
| | | GB 0 MI | N 7, 0 | plays | , 100 y | ards, | 0:13 drive, | 0:13 | 3 elapsed | | | | | |
| B.Walsh kicks 73 ya | rds from MIN 35 to GB -8. J.Fra | nklin to G | B 10 fc | or 18 ya | ards (A | .Cole |). | | | | | | | _ |
| Green Bay Packers | at 14:47, (1st play from scrim | nage 14:4 | 1) | | | | | | | | | | | |
| 1-10-GB 10 | (14:41) E.Lacy left end to GB | 14 for 4 y | ards (N | 1.Mitcl | hell). | | | | | | | | | |
| 2-6-GB 14 | (14:04) E.Lacy right tackle to | GB 14 for | no gai | n (C.G | reenw | ay). | | | | | | | | |
| 3-6-GB 14 | (13:25) (Shotgun) A.Rodgers | pass short | right to | J.Boy | kin to | GB 25 | 5 for 11 yard | ls (X. | Rhodes). | | | | | P1 |
| 1-10-GB 25 | (12:55) E.Lacy right end to G | B 20 for -5 | yards | (B.Rol | bison). | | | | | | | | | |
| 2-15-GB 20 | (12:21) (Shotgun) A.Rodgers | pass incon | iplete s | short ri | ght to | J.Boyl | kin. | | | | | | | |
| | PENALTY on MIN-X.Rhodes, | Defensive | Pass I | nterfer | ence, | 16 yar | ds, enforced | at G | B 20 - No P | lay. | | | | X2 |
| <u>1-10-GB 36</u> | (12:16) A.Rodgers pass short | middle to. | J.Boyk | in to M | IIN 46 | for 18 | 3 yards (E.He | ender | son; J.Sanf | ord). | | | | P3 |
| <u>1-10-MIN 46</u> | (11:37) E.Lacy left guard to M | MIN 45 for | 1 yard | (Team | n). | | | | | | | | | |
| 2-9-MIN 45 | (11:10) (Shotgun) A.Rodgers | pass short | right to | A.Qu | arless | to MII | N 37 for 8 ya | ards (| C.Greenwa | y). | | | | |
| 3-1-MIN 37 | (10:40) (Shotgun) E.Lacy up | the middle | to MIN | N 35 fo | or 2 yaı | ds (K. | .Williams; B | .Rob | ison). | | | | | R4 |
| <u>1-10-MIN 35</u> | (10:04) (Shotgun) A.Rodgers | pass short | left to | M.Whi | ite to N | AIN 3 | 1 for 4 yards | (C.C | look). | | | | | |
| 2-6-MIN 31 | (9:30) A.Rodgers pass incomp | plete deep | right to | J.Boy | kin. | | | | | | | | | |
| 3-6-MIN 31 | (9:24) (Shotgun) A.Rodgers s | crambles r | ight en | d to M | IN 19 | for 12 | yards (J.Rob | binso | n). | | | | | R5 |
| <u>1-10-MIN 19</u> | (8:47) (Shotgun) E.Lacy right | end to MI | N 20 f | or -1 ya | ards (E | .Hend | lerson; L.Gui | ion). | | | | | | |
| 2-11-MIN 20 | (8:11) (Shotgun) A.Rodgers p | ass short r | ight to | E.Lacy | y to M | IN 11 | for 9 yards (I | K.Wi | lliams). | | | | | |
| 3-2-MIN 11 | (7:28) (Shotgun) A.Rodgers | pass short | right | to J.N | elson | for 11 | yards, TOU | JCHI | OOWN. | | | | | P6 |
| | M.Crosby extra point is GOO | D, Center- | B.Goo | de, Ho | lder-T | Masth | nay. | | | | | | | _ |
| | GB | 7 MIN 7, | 14 pla | ys, 90 | yards | 1 pen | nalty, 7:24 d | lrive | , 7:37 elap | sed | | | | |
| • | yards from GB 35 to MIN -4. C. | | MIN | 12 for | 16 yar | ds (J.S | Stoneburner). | | | | | | | |
| Minnesota Vikings | at 7:23, (1st play from scrimm | age 7:16) | | | | | | | | | | | | |
| 1-10-MIN 12 | (7:16) A.Peterson right tackle | | | | | | | | | | | | | |
| 2-4-MIN 18 | (6:44) A.Peterson left guard to | | • | | | | | | | | | | | R1 |
| <u>1-10-MIN 24</u> | (6:09) PENALTY on MIN-M. | | | • | | | | No Pl | ay. | | | | | |
| 1-15-MIN 19 | (5:59) A.Peterson up the mide | lle to MIN | 19 for | no gai | n (A.H | lawk). | | | | | | | | |
| 2-15-MIN 19 | (5:19) C.Ponder scrambles rig | | | | • | | | | | | | | | |
| 3-10-MIN 24 | (4:41) (Shotgun) C.Ponder pa | _ | | | | | • | | | Burnett). | | | | |
| 4-1-MIN 33 | (4:01) J.Locke punts 49 yards | to GB 18, | Center | -C.Lo | effler, | downe | ed by MIN-A | \.Jeff | erson. | | | | | |
| Green Bay Packers | | | | | | | | | | | | | | |
| 1-10-GB 18 | (3:53) E.Lacy up the middle t | | • | | | E.Her | nderson). | | | | | | | |
| 2-3-GB 25 | (3:12) A.Rodgers pass incomp | | Ū | | | | | | | | | | | |
| 3-3-GB 25 | (3:06) (Shotgun) A.Rodgers p | | | | | | • | | k). | | | | | P7 |
| <u>1-10-GB 32</u> | (2:29) A.Rodgers pass short n | | • | | | • | | • | | | | | | |
| 2-6-GB 36 | (1:50) (Shotgun) A.Rodgers p | | | | | | | | | | | | | |
| 3-3-GB 39 | (1:13) (Shotgun) A.Rodgers p | | | - | | | for 5 yards | (J.Sa | nford). | | | | | P8 |
| 1-10-GB 44 | (:32) (Shotgun) E.Lacy left er | | | • | | | | | | | | | | |
| 2-5-GB 49 | (:07) E.Lacy right tackle to M | | • | , | | n; B.R | , | | | | | | | |
| END OF QUARTE | R Score | Time Poss | Fi R | irst Do P | owns X | Т | Effic 3 Down | | ies 4 Down | | | | | |
| Green Bay Packers | | 11:17 | 2 | 5 | 1 | 8 | 6/6 | • | 9/0 | | | | | |

0/1

0/0

Second Quarter Play By Play 10/27/2013 Green Bay Packers continued. 3-3-MIN 49 (15:00) (Shotgun) PENALTY on MIN-K. Williams, Defensive Offside, 5 yards, enforced at MIN 49 - No Play. Unabated to QB X9 1-10-MIN 44 (15:00) J.Starks right end to MIN 37 for 7 yards (E.Henderson). 2-3-MIN 37 (14:25) J.Starks left guard to MIN 35 for 2 yards (E.Henderson). (13:40) E.Lacy up the middle to MIN 35 for no gain (M.Mitchell). 3-1-MIN 35 Timeout #1 by GB at 13:00. (13:00) A.Rodgers pass short right to J.Kuhn to MIN 28 for 7 yards (J.Robinson; M.Raymond). 4-1-MIN 35 P10 1-10-MIN 28 (12:24) E.Lacy up the middle to MIN 11 for 17 yards (X.Rhodes). R11 1-10-MIN 11 (11:47) (Shotgun) E.Lacy left guard to MIN 10 for 1 yard (K.Williams; F.Evans). 2-9-MIN 10 (11:05) (Shotgun) A.Rodgers pass incomplete short right to M.White. 3-9-MIN 10 (10:59) (Shotgun) A.Rodgers sacked at MIN 12 for -2 yards (C.Greenway). 4-11-MIN 12 (10:33) M.Crosby 30 yard field goal is GOOD, Center-B.Goode, Holder-T.Masthay. GB 10 MIN 7, 17 plays, 70 yards, 1 penalty, 8:24 drive, 4:31 elapsed M.Crosby kicks 65 yards from GB 35 to end zone, Touchback. Minnesota Vikings at 10:29 1-10-MIN 20 (10:29) C.Ponder pass short right to K.Rudolph to MIN 26 for 6 yards (M.Burnett). 2-4-MIN 26 (9:54) A.Peterson right end to MIN 43 for 17 yards (T.Williams). R2 (9:16) A.Peterson left tackle to MIN 47 for 4 yards (A.Mulumba). 1-10-MIN 43 2-6-MIN 47 (8:37) C.Ponder pass incomplete short right [J.Jolly]. 3-6-MIN 47 (8:28) (Shotgun) C.Ponder pass incomplete deep left to K.Rudolph. PENALTY on GB-D.Jones, Unnecessary Roughness, 15 yards, enforced at MIN 47 - No Play. X3 1-10-GB 38 (8:23) A.Peterson up the middle to GB 38 for no gain (B.Raji). 2-10-GB 38 (7:45) C.Ponder pass incomplete short right to G.Jennings. 3-10-GB 38 (7:43) (Shotgun) C.Ponder pass short right to K.Rudolph to GB 21 for 17 yards (M.Jennings) [M.Neal]. P4 1-10-GB 21 (6:59) A.Peterson right tackle to GB 18 for 3 yards (M.Neal). 2-7-GB 18 (6:16) PENALTY on MIN-B.Fusco, False Start, 5 yards, enforced at GB 18 - No Play. 2-12-GB 23 (6:00) C.Ponder scrambles right end to GB 18 for 5 yards. 3-7-GB 18 (5:17) (Shotgun) C.Ponder pass incomplete short right to J.Simpson (T.Williams). 4-7-GB 18 (5:12) B.Walsh 36 yard field goal is GOOD, Center-C.Loeffler, Holder-J.Locke. GB 10 MIN 10, 11 plays, 62 yards, 1 penalty, 5:20 drive, 9:51 elapsed B.Walsh kicks 65 yards from MIN 35 to end zone, Touchback. Green Bay Packers at 5:09 1-10-GB 20 (5:09) E.Lacy up the middle to GB 18 for -2 yards (E.Henderson). 2-12-GB 18 (4:34) A.Rodgers pass short left to E.Lacy to GB 24 for 6 yards (E.Henderson). P12 3-6-GB 24 (3:49) (Shotgun) A.Rodgers pass short middle to J.Nelson for 76 yards, TOUCHDOWN. M.Crosby extra point is GOOD, Center-B.Goode, Holder-T.Masthay. PENALTY on MIN-C.Cook, Defensive Offside, 5 yards, enforced between downs. GB 17 MIN 10, 3 plays, 80 yards, 1:31 drive, 11:22 elapsed M.Crosby kicks 60 yards from GB 40 to end zone, Touchback. Minnesota Vikings at 3:38 P5 1-10-MIN 20 (3:38) C.Ponder pass short middle to K.Rudolph to MIN 34 for 14 yards (M.Burnett). 1-10-MIN 34 (3:07) A.Peterson up the middle to MIN 34 for no gain (R.Pickett). 2-10-MIN 34 (2:28) A.Peterson left tackle to MIN 36 for 2 yards (J.Lattimore). Two-Minute Warning 3-8-MIN 36 (2:00) (Shotgun) C.Ponder scrambles up the middle to MIN 40 for 4 yards (M.Daniels). Timeout #2 by GB at 01:49. 4-4-MIN 40 (1:49) J.Locke punts 53 yards to GB 7, Center-C.Loeffler. M.Hyde for 93 yards, TOUCHDOWN. Green Bay Packers at 1:30 M.Crosby extra point is GOOD, Center-B.Goode, Holder-T.Masthay.

GB 24 MIN 10, 0 plays, 93 yards, 0:00 drive, 13:30 elapsed

M.Crosby kicks 72 yards from GB 35 to MIN -7. C.Patterson to MIN 23 for 30 yards (D.House).

Minnesota Vikings at 1:30, (1st play from scrimmage 1:23)

| 1-10-MIN 23 | (1:23) (Shotgun) C.Ponder sacked at MIN 17 for -6 yards (M.Daniels). | |
|--------------------|---|----|
| 2-16-MIN 17 | (1:00) C.Ponder pass short middle to A.Peterson to MIN 30 for 13 yards (M.Hyde; A.Hawk). | |
| 3-3-MIN 30 | (:42) C.Ponder pass short middle to A.Peterson to MIN 34 for 4 yards (A.Hawk). | P6 |
| | Timeout #1 by MIN at 00:38. | |
| <u>1-10-MIN 34</u> | (:38) (Shotgun) C.Ponder pass short left to C.Patterson pushed ob at GB 49 for 17 yards (M.Jennings). | P7 |
| <u>1-10-GB 49</u> | (:33) (Shotgun) C.Ponder pass incomplete short left to C.Patterson. | |
| 2-10-GB 49 | (:29) (Shotgun) C.Ponder pass short right to G.Jennings to GB 40 for 9 yards (C.Hayward; T.Williams). | |
| | Timeout #2 by MIN at 00:21. | |
| 3-1-GB 40 | (:21) (Shotgun) C.Ponder pass incomplete deep left to G.Jennings. | |
| | PENALTY on GB-T. Williams, Defensive Pass Interference, 26 yards, enforced at GB 40 - No Play. | X8 |
| <u>1-10-GB 14</u> | (:14) (Shotgun) C.Ponder pass short left to A.Peterson pushed ob at GB 8 for 6 yards (S.Shields; M.Hyde). | |
| 2-4-GB 8 | (:10) (Shotgun) A.Peterson right tackle for 8 yards, TOUCHDOWN. | R9 |
| | B.Walsh extra point is GOOD, Center-C.Loeffler, Holder-J.Locke. | |

GB 24 MIN 17, 8 plays, 77 yards, 1 penalty, 1:26 drive, 14:56 elapsed

B.Walsh kicks 70 yards from MIN 35 to GB -5. J.Franklin to GB 11 for 16 yards (L.Dean).

| END OF QUARTER | | Time Poss | F | irst D | owns | | Efficiencies | | |
|-------------------|-------|--------------|---|--------|------|---|--------------|--------|--|
| | Score | | R | P | X | T | 3 Down | 4 Down | |
| Green Bay Packers | 24 | 6:06 | 1 | 2 | 1 | 4 | 1/3 | 1/1 | |
| Minnesota Vikings | 17 | 8:54 | 2 | 4 | 2 | 8 | 2/4 | 0/0 | |

Play By Play Third Quarter 10/27/2013

GB elects to Receive, and MIN elects to defend the goal.

B.Walsh kicks 65 yards from MIN 35 to end zone, Touchback.

| 1-10-GB 20 | (15:00) (Shotgun) E.Lacy right end to GB 29 for 9 yards (X.Rhodes). | |
|--------------------|---|-----|
| 2-1-GB 29 | (14:31) (Shotgun) A.Rodgers pass incomplete short left to M.White. | |
| 3-1-GB 29 | (14:30) (Shotgun) A.Rodgers pass short right to J.Nelson to GB 40 for 11 yards (A.Sendejo). | P13 |
| <u>1-10-GB 40</u> | (13:51) (Shotgun) E.Lacy left guard to MIN 49 for 11 yards (L.Guion; A.Sendejo). | R14 |
| <u>1-10-MIN 49</u> | (13:24) (Shotgun) E.Lacy left tackle to MIN 40 for 9 yards (C.Cook). | |
| 2-1-MIN 40 | (12:49) (Shotgun) A.Rodgers pass incomplete short left to J.Boykin (C.Cook). | |
| | PENALTY on GB-D.Bakhtiari, Face Mask (15 Yards), 15 yards, enforced at MIN 40 - No Play. | |
| 2-16-GB 45 | (12:38) (Shotgun) A.Rodgers pass short right to M.White to 50 for 5 yards (X.Rhodes). | |
| 3-11-50 | (11:53) (Shotgun) A.Rodgers pass short left to M.White to MIN 42 for 8 yards (C.Cook). | |
| 4-3-MIN 42 | (11:08) (Shotgun) A.Rodgers pass short right to J.Nelson to MIN 34 for 8 yards (X.Rhodes). | P15 |
| <u>1-10-MIN 34</u> | (10:38) E.Lacy left guard to MIN 27 for 7 yards (E.Henderson; E.Griffen). | |
| 2-3-MIN 27 | (9:53) (Shotgun) E.Lacy left guard to MIN 26 for 1 yard (E.Henderson). | |
| 3-2-MIN 26 | (9:10) (Shotgun) A.Rodgers scrambles left end ran ob at MIN 12 for 14 yards. | R16 |
| | Timeout #1 by GB at 08:36. | |
| <u>1-10-MIN 12</u> | (8:36) E.Lacy right end to MIN 4 for 8 yards (M.Mitchell; A.Sendejo). | |
| 2-2-MIN 4 | (7:52) A.Rodgers pass incomplete short right to J.Kuhn. | |
| 3-2-MIN 4 | (7:48) (Shotgun) A.Rodgers scrambles right guard to MIN 1 for 3 yards (X.Rhodes). | R17 |
| <u>1-1-MIN 1</u> | (6:53) E.Lacy right guard for 1 yard, TOUCHDOWN. | R18 |
| | M.Crosby extra point is GOOD, Center-B.Goode, Holder-T.Masthay. | |
| | | 1 |

GB 31 MIN 17, 15 plays, 80 yards, 8:10 drive, 8:10 elapsed

M.Crosby kicks 65 yards from GB 35 to end zone, Touchback.

Minnesota Vikings at 6:50

| 1-10-MIN 20 | (6:50) A.Peterson up the middle to MIN 22 for 2 yards (A.Hawk; J.Lattimore). |
|-------------|---|
| 2-8-MIN 22 | (6:17) A.Peterson right end to MIN 29 for 7 yards (A.Hawk; T.Williams). |
| | PENALTY on MIN-B.Fusco, Offensive Holding, 10 yards, enforced at MIN 22 - No Play. |
| 2-18-MIN 12 | (5:59) A.Peterson right tackle to MIN 21 for 9 yards (M.Burnett). |
| 3-9-MIN 21 | (5:26) (Shotgun) C.Ponder sacked at MIN 14 for -7 yards (M.Daniels). |
| 4-16-MIN 14 | (4:59) J.Locke punts 50 yards to GB 36, Center-C.Loeffler. M.Hyde to GB 36 for no gain (M.Mitchell; A.Sendejo). |
| | PENALTY on GB-J.Stoneburner, Illegal Block Above the Waist, 10 yards, enforced at GB 36. |

Green Bay Packers at 4:48

END OF OUR DEED

| U . | icen bay i ackers a | u 7-70 | |
|------------|---------------------|--|-----|
| | 1-10-GB 26 | (4:48) J.Starks left tackle to GB 25 for -1 yards (F.Evans). | |
| | 2-11-GB 25 | (4:12) (Shotgun) A.Rodgers pass incomplete short right to M.White. | |
| | | PENALTY on GB-D.Barclay, Offensive Holding, 10 yards, enforced at GB 25 - No Play. | |
| | 2-21-GB 15 | (4:06) (Shotgun) A.Rodgers scrambles left end to GB 20 for 5 yards (C.Greenway). | |
| | 3-16-GB 20 | (3:23) (Shotgun) A.Rodgers pass short middle to J.Boykin to GB 37 for 17 yards (C.Greenway) [E.Griffen]. | P19 |
| | <u>1-10-GB 37</u> | (2:28) (Shotgun) J.Starks right tackle to GB 39 for 2 yards (A.Sendejo). | |
| | 2-8-GB 39 | (1:44) J.Starks up the middle to 50 for 11 yards (J.Robinson; A.Sendejo). | R20 |
| | <u>1-10-50</u> | (1:02) J.Starks up the middle to MIN 39 for 11 yards (X.Rhodes). | R21 |
| | <u>1-10-MIN 39</u> | (:25) A.Rodgers pass short left to M.White to MIN 24 for 15 yards (M.Raymond). | P22 |
| | | | |

| END OF QUARTER | | 1 ime | r | irst D | owns | | Efficiencies | | |
|-------------------|-------|-------|---|--------|--------------|----|--------------|--------|--|
| | Score | Poss | R | P | \mathbf{X} | T | 3 Down | 4 Down | |
| Green Bay Packers | 31 | 12:58 | 6 | 4 | 0 | 10 | 4/5 | 1/1 | |
| Minnesota Vikings | 17 | 2:02 | 0 | 0 | 0 | 0 | 0/1 | 0/0 | |
| | | | | | | | | | |

Green Bay Packers vs Minnesota Vikings at Mall of America Field at HHH Metrodome **Fourth Quarter Play By Play** 10/27/2013 Green Bay Packers continued. (15:00) (Shotgun) A.Rodgers sacked at MIN 25 for -1 yards (L.Guion). 1-10-MIN 24 2-11-MIN 25 (14:23) J.Starks up the middle for 25 yards, TOUCHDOWN. R23 M.Crosby extra point is GOOD, Center-B.Goode, Holder-T.Masthay. GB 38 MIN 17, 9 plays, 74 yards, 5:32 drive, 0:44 elapsed M.Crosby kicks 69 yards from GB 35 to MIN -4. C.Patterson to MIN 18 for 22 yards (M.Hyde; D.House). Minnesota Vikings at 14:16, (1st play from scrimmage 14:08) 1-10-MIN 18 (14:08) C.Ponder sacked at MIN 18 for 0 yards (J.Lattimore). 2-10-MIN 18 (13:38) A.Peterson up the middle to MIN 21 for 3 yards (M.Burnett; J.Jolly). 3-7-MIN 21 (13:04) (Shotgun) C.Ponder pass incomplete short left to J.Simpson. 4-7-MIN 21 (12:58) J.Locke punts 34 yards to GB 45, Center-C.Loeffler, downed by MIN-M.Mitchell. Green Bay Packers at 12:46 1-10-GB 45 (12:46) E.Lacy right end to GB 47 for 2 yards (L.Guion). 2-8-GB 47 (12:03) A.Rodgers pass short middle to J.Nelson to MIN 46 for 7 yards (J.Robinson). 3-1-MIN 46 (11:23) (Shotgun) A.Rodgers pass deep right to J.Boykin to MIN 19 for 27 yards (J.Robinson). P24 1-10-MIN 19 (10:50) E.Lacy left end to MIN 16 for 3 yards (E.Henderson). 2-7-MIN 16 (10:04) E.Lacy left end to MIN 10 for 6 yards (A.Jefferson). 3-1-MIN 10 (9:18) E.Lacy right end to MIN 4 for 6 yards (M.Raymond). R25 1-4-MIN 4 (8:30) A.Rodgers pass short left to J.Nelson to MIN 1 for 3 yards (A.Jefferson). Timeout #2 by GB at 07:43. 2-1-MIN 1 (7:43) E.Lacy right guard to MIN 1 for no gain (E.Henderson; C.Greenway). 3-1-MIN 1 (7:01) A.Rodgers pass short left to E.Lacy to MIN 2 for -1 yards (A.Sendejo). 4-2-MIN 2 (6:12) M.Crosby 20 yard field goal is GOOD, Center-B.Goode, Holder-T.Masthay. GB 41 MIN 17, 10 plays, 53 yards, 6:36 drive, 8:50 elapsed M.Crosby kicks 74 yards from GB 35 to MIN -9. C.Patterson to MIN 42 for 51 yards (S.Barrington). Minnesota Vikings at 6:10, (1st play from scrimmage 5:59) 1-10-MIN 42 (5:59) C.Ponder pass deep middle to J.Simpson to GB 40 for 18 yards (S.Shields). P10 (5:39) (Shotgun) C.Ponder pass short left to T.Gerhart pushed ob at GB 27 for 13 yards (M.Burnett). P11 1-10-GB 40 1-10-GB 27 (5:20) C.Ponder pass incomplete deep middle to G.Jennings. 2-10-GB 27 (5:16) C.Ponder pass short right to K.Rudolph to GB 13 for 14 yards (S.Shields). P12 1-10-GB 13 (4:48) (Shotgun) T.Gerhart up the middle for 13 yards, TOUCHDOWN. R13 B. Walsh extra point is GOOD, Center-C. Loeffler, Holder-J. Locke. GB 41 MIN 24, 5 plays, 58 yards, 1:28 drive, 10:18 elapsed (Onside Kick formation) B.Walsh kicks onside 8 yards from MIN 35 to MIN 43, downed by MIN-J.Robinson. PENALTY on MIN-J.Robinson, Illegal Touch Kick, 0 yards, enforced at MIN 43. Green Bay Packers at 4:42, (1st play from scrimmage 4:41) 1-10-MIN 43 (4:41) E.Lacy right end to MIN 44 for -1 yards (E.Henderson; M.Mitchell). 2-11-MIN 44 (3:56) A.Rodgers pass short middle to J.Boykin to MIN 28 for 16 yards (J.Robinson). P26 1-10-MIN 28 (3:14) E.Lacy left end to MIN 32 for -4 yards (E.Henderson). 2-14-MIN 32 (3:08) E.Lacy up the middle to MIN 28 for 4 yards (M.Mitchell; R.Blanton). Timeout #1 by MIN at 03:03. 3-10-MIN 28 (3:03) E.Lacy left guard to MIN 27 for 1 yard (B.Robison). Timeout #2 by MIN at 02:58. 4-9-MIN 27 (2:57) M.Crosby 45 yard field goal is GOOD, Center-B.Goode, Holder-T.Masthay.

GB 44 MIN 24, 6 plays, 16 yards, 1:49 drive, 12:07 elapsed

M.Crosby kicks 57 yards from GB 35 to MIN 8. T.Gerhart to MIN 27 for 19 yards (C.Harper).

Minnesota Vikings at 2:53, (1st play from scrimmage 2:49)

| 1-10-MIN 27 | (2:49) (Shotgun) C.Ponder pass short left to T.Gerhart to MIN 29 for 2 yards (M.Hyde). |
|-------------|---|
| 2-8-MIN 29 | (2:26) (Shotgun) C.Ponder pass short right to J.Carlson to MIN 32 for 3 yards (M.Hyde). |
| 3-5-MIN 32 | (2:07) (Shotgun) C.Ponder pass incomplete short right to J.Carlson. |

Two-Minute Warning

4-5-MIN 32 (1:59) (Shotgun) C.Ponder pass incomplete deep middle to C.Patterson.

PENALTY on GB-T.Williams, Defensive Pass Interference, 44 yards, enforced at MIN 32 - No Play.

X14

R15

1-10-GB 24 (1:51) (Shotgun) C.Ponder scrambles up the middle to GB 19 for 5 yards (M.Hyde).

2-5-GB 19 (1:31) (Shotgun) C.Ponder scrambles up the middle for 19 yards, TOUCHDOWN.

B.Walsh extra point is GOOD, Center-C.Loeffler, Holder-J.Locke.

GB 44 MIN 31, 5 plays, 73 yards, 1 penalty, 1:29 drive, 13:36 elapsed

(Onside Kick formation) B.Walsh kicks onside 9 yards from MIN 35 to MIN 44. J.Nelson (didn't try to advance) to MIN 44 for no gain (R.Blanton).

Green Bay Packers at 1:24, (1st play from scrimmage 1:23)

1-10-MIN 44 (1:23) A.Rodgers kneels to MIN 45 for -1 yards.

2-11-MIN 45 (:42) A.Rodgers kneels to MIN 47 for -2 yards.

| END OF QUARTER | | Time | F | irst D | owns | | Efficiencies | | |
|-------------------|-------|-------|---|--------|--------------|---|---------------------|--------|--|
| | Score | Poss | R | P | \mathbf{X} | T | 3 Down | 4 Down | |
| Green Bay Packers | 44 | 10:33 | 2 | 2 | 0 | 4 | 2/4 | 0/0 | |
| Minnesota Vikings | 31 | 4:27 | 2 | 3 | 1 | 6 | 0/2 | 0/0 | |

Miscellaneous Statistics Report

Green Bay Packers vs Minnesota Vikings 10/27/2013 at Mall of America Field at HHH Metrodome

Ten Longest Plays for Green Bay Packers

| Yards | Qtr | Play Start | Play Description |
|-------|-----|-------------|--|
| 76 | 2 | 3-6-GB 24 | (3:49) (Shotgun) A.Rodgers pass short middle to J.Nelson for 76 yards, TOUCHDOWN. |
| 27 | 4 | 3-1-MIN 46 | (11:23) (Shotgun) A.Rodgers pass deep right to J.Boykin to MIN 19 for 27 yards (J.Robinson). |
| 25 | 4 | 2-11-MIN 25 | (14:23) J.Starks up the middle for 25 yards, TOUCHDOWN. |
| 18 | 1 | 1-10-GB 36 | (12:16) A.Rodgers pass short middle to J.Boykin to MIN 46 for 18 yards (E.Henderson; J.Sanford). |
| 17 | 2 | 1-10-MIN 28 | (12:24) E.Lacy up the middle to MIN 11 for 17 yards (X.Rhodes). |
| 17 | 3 | 3-16-GB 20 | (3:23) (Shotgun) A.Rodgers pass short middle to J.Boykin to GB 37 for 17 yards (C.Greenway) [E.Griffen]. |
| 16 | 4 | 2-11-MIN 44 | (3:56) A.Rodgers pass short middle to J.Boykin to MIN 28 for 16 yards (J.Robinson). |
| 15 | 3 | 1-10-MIN 39 | (:25) A.Rodgers pass short left to M.White to MIN 24 for 15 yards (M.Raymond). |
| 14 | 3 | 3-2-MIN 26 | (9:10) (Shotgun) A.Rodgers scrambles left end ran ob at MIN 12 for 14 yards. |
| 12 | 1 | 3-6-MIN 31 | (9:24) (Shotgun) A.Rodgers scrambles right end to MIN 19 for 12 yards (J.Robinson). |

Ten Longest Plays for Minnesota Vikings

| Yards | Qtr | Play Start | Play Description |
|-------|-----|-------------|---|
| 19 | 4 | 2-5-GB 19 | (1:31) (Shotgun) C.Ponder scrambles up the middle for 19 yards, TOUCHDOWN. |
| 18 | 4 | 1-10-MIN 42 | (5:59) C.Ponder pass deep middle to J.Simpson to GB 40 for 18 yards (S.Shields). |
| 17 | 2 | 2-4-MIN 26 | (9:54) A.Peterson right end to MIN 43 for 17 yards (T.Williams). |
| 17 | 2 | 3-10-GB 38 | (7:43) (Shotgun) C.Ponder pass short right to K.Rudolph to GB 21 for 17 yards (M.Jennings) [M.Neal]. |
| 17 | 2 | 1-10-MIN 34 | (:38) (Shotgun) C.Ponder pass short left to C.Patterson pushed ob at GB 49 for 17 yards (M.Jennings). |
| 14 | 2 | 1-10-MIN 20 | (3:38) C.Ponder pass short middle to K.Rudolph to MIN 34 for 14 yards (M.Burnett). |
| 14 | 4 | 2-10-GB 27 | (5:16) C.Ponder pass short right to K.Rudolph to GB 13 for 14 yards (S.Shields). |
| 13 | 2 | 2-16-MIN 17 | (1:00) C.Ponder pass short middle to A.Peterson to MIN 30 for 13 yards (M.Hyde; A.Hawk). |
| 13 | 4 | 1-10-GB 40 | (5:39) (Shotgun) C.Ponder pass short left to T.Gerhart pushed ob at GB 27 for 13 yards (M.Burnett). |
| 13 | 4 | 1-10-GB 13 | (4:48) (Shotgun) T.Gerhart up the middle for 13 yards, TOUCHDOWN. |

| Touchdown Sco | oring Information | Offense | Defense | Special Teams |
|---------------|-------------------|---------|---------|----------------------|
| VISITOR | Green Bay Packers | 4 | 0 | 1 |
| HOME | Minnesota Vikings | 3 | 0 | 1 |

Player Scoring Information

| Club | Player | TD | Rush TD | Rec K TD | O TD | Punt Ir TD | nt TD | Fum TD | Misc TD | FG | ХP | 2Pt Rush | 2Pt Rec | Sfty | Points |
|------|-------------|----|------------|-------------|------|---------------|-------|-----------|------------|----|----|-------------|------------|------|--------|
| GB | M.Crosby | 0 | 0 | 0 | 0 | 0 | 0 | 0 | 0 | 3 | 5 | 0 | 0 | 0 | 14 |
| GB | J.Nelson | 0 | 0 | 2 | 0 | 0 | 0 | 0 | 0 | 0 | 0 | 0 | 0 | 0 | 12 |
| GB | E.Lacy | 0 | 1 | 0 | 0 | 0 | 0 | 0 | 0 | 0 | 0 | 0 | 0 | 0 | 6 |
| GB | J.Starks | 0 | 1 | 0 | 0 | 0 | 0 | 0 | 0 | 0 | 0 | 0 | 0 | 0 | 6 |
| GB | M.Hyde | 0 | 0 | 0 | 0 | 1 | 0 | 0 | 0 | 0 | 0 | 0 | 0 | 0 | 6 |
| MIN | B.Walsh | 0 | 0 | 0 | 0 | 0 | 0 | 0 | 0 | 1 | 4 | 0 | 0 | 0 | 7 |
| MIN | A.Peterson | 0 | 1 | 0 | 0 | 0 | 0 | 0 | 0 | 0 | 0 | 0 | 0 | 0 | 6 |
| MIN | C.Ponder | 0 | 1 | 0 | 0 | 0 | 0 | 0 | 0 | 0 | 0 | 0 | 0 | 0 | 6 |
| MIN | T.Gerhart | 0 | 1 | 0 | 0 | 0 | 0 | 0 | 0 | 0 | 0 | 0 | 0 | 0 | 6 |
| MIN | C.Patterson | 0 | 0 | 0 | 1 | 0 | 0 | 0 | 0 | 0 | 0 | 0 | 0 | 0 | 6 |

| Possession Detail | First Ha | alf | Second I | Half | Game | | | |
|-----------------------------|----------|------|----------|------|---------|-------|--|--|
| | Visitor | Home | Visitor | Home | Visitor | Home | | |
| Largest Lead | 14 | 7 | 24 | 0 | 24 | 7 | | |
| Drives Leading | 1 | 1 | 5 | 0 | 6 | 1 | | |
| Time of Possession Leading | 0:04 | 0:13 | 23:31 | 0:00 | 23:35 | 0:13 | | |
| Largest Deficit | -7 | -14 | 0 | -24 | -7 | -24 | | |
| Drives Trailing | 1 | 3 | 0 | 4 | 1 | 7 | | |
| Time of Possession Trailing | 7:24 | 8:54 | 0:00 | 6:29 | 7:24 | 15:23 | | |
| Times Score Tied Up | | 2 | | 0 | | 2 | | |
| Lead Changes | | 3 | | 0 | | 3 | | |

Playtime Percentage

Percent of playtime per player on offense, defense and special teams

| | Gre | <i>Perc</i> en Bay Pacl | | me per pla | yer on | offense, defense and | • | ams nesota Vikir | าตร | | | | |
|------------------|---------|----------------------------|-----------------------|------------|-------------|----------------------|---------|---------------------|------|-------|-----------|---------------|--|
| Offense | | | Defense Special Teams | | | | Offense | | | ense | Special ' | Special Teams | |
| 1 Cittor | 6 | | Detelise | - | | D. I. and balk | т | | Deie | EIISE | - | | |
| J Sitton | G | 76 100% | | 8 | | P Loadholt | T | 47 100% | | | 5 | 16% | |
| T Lang | G | 76 100% | | 8 | | B Fusco | G | 47 100% | | | 5 | 16% | |
| D Barclay | T T | 76 100% | | 8 | | M Kalil | T | 47 100% | | | 5 | 16% | |
| D Bakhtiari | T | 76 100% | | 8 | 25% | C Ponder | QB | 47 100% | | | | | |
| E Dietrich-Smith | С | 76 100% | | | | J Sullivan | C | 47 100% | | | | | |
| A Rodgers | QB | 76 100% | | 2 | C 0/ | C Johnson | G | 47 100% | | | | | |
| J Nelson | WR | 68 89% | | 2 | 6% | K Rudolph | TE | 38 81% | | | 5 | 16% | |
| J Boykin | WR | 66 87% | | 2 | 6% | G Jennings | WR | 38 81% | | | | | |
| E Lacy | RB | 62 82% | | | | A Peterson | RB | 34 72% | | | | | |
| M White | WR | 58 76% | | 0 | 250/ | J Simpson | WR | 32 68% | | | | | |
| A Quarless | TE | 52 68% | | 8 | 25% | J Wright | WR | 26 55% | | | | | |
| J Kuhn | FB | 29 38% | | 12 | 38% | J Webb | WR | 16 34% | | | 9 | 28% | |
| B Bostick | TE | 26 34% | | 15 | 4/% | T Gerhart | RB | 15 32% | | | 9 | 28% | |
| J Starks | RB — | 11 14% | | | | C Patterson | WR | 15 32% | | | 9 | 28% | |
| M Newhouse | T | 5 7% | | 8 | 25% | J Carlson | TE | 11 23% | | | 14 | 44% | |
| J Stoneburner | TE | 2 3% | | 26 | 81% | J Felton | FB | 10 21% | | | 9 | 28% | |
| L Taylor | G | 1 1% | | 7 | 22% | E Henderson | LB | | 74 | 97% | 8 | 25% | |
| M Burnett | FS | | 47 100% | 5 | 16% | J Robinson | СВ | | 70 | 92% | 14 | 44% | |
| A Hawk | LB | | 47 100% | 2 | 6% | C Greenway | LB | | 70 | 92% | 7 | 22% | |
| T Williams | СВ | | 47 100% | 2 | 6% | A Sendejo | FS | | 69 | 91% | 18 | 56% | |
| S Shields | СВ | | 47 100% | _ | | J Allen | DE | | 61 | 80% | 7 | 22% | |
| M Neal | DE | | 42 89% | 5 | 16% | B Robison | DE | | 60 | 79% | 8 | 25% | |
| N Palmer | LB | | 38 81% | 6 | 19% | C Cook | СВ | | 60 | 79% | 5 | 16% | |
| M Jennings | SS | | 37 79% | 4 | 12% | X Rhodes | СВ | | 52 | 68% | | | |
| M Daniels | DE | | 31 66% | 11 | 34% | M Raymond | SS | | 50 | 66% | 22 | 69% | |
| J Lattimore | LB | | 28 60% | 7 | 22% | E Griffen | DE | | 48 | 63% | 7 | 22% | |
| B Raji | DT | | 23 49% | | | L Guion | NT | | 40 | 53% | 8 | 25% | |
| D Jones | DE | | 22 47% | 6 | 19% | K Williams | DT | | 40 | 53% | 7 | 22% | |
| C Hayward | СВ | | 22 47% | | | S Floyd | DT | | 35 | 46% | 5 | 16% | |
| M Hyde | СВ | | 19 40% | 17 | 53% | F Evans | NT | | 26 | 34% | | | |
| R Pickett | NT | | 16 34% | | | J Sanford | SS | | 25 | 33% | 1 | 3% | |
| A Mulumba | LB | | 14 30% | 15 | 47% | M Mitchell | LB | | 22 | 29% | 12 | 38% | |
| D House | СВ | | 11 23% | 22 | 69% | A Jefferson | СВ | | | 13% | 9 | 28% | |
| J Jolly | DE | | 11 23% | 7 | 22% | M Sherels | СВ | | 9 | 12% | 11 | 34% | |
| C Banjo | FS | | 10 21% | 21 | 66% | R Blanton | SS | | 7 | 9% | 20 | 62% | |
| J Boyd | NT | | 3 6% | | | L Dean | LB | | 4 | 5% | 20 | 62% | |
| C Wilson | DE | | 2 4% | | | M Mauti | LB | | 2 | 3% | 20 | 62% | |
| J McMillian | SS | | | 21 | 66% | | LB | | 2 | 3% | 20 15 | 47% | |
| J Bush | СВ | | | 19 | 59% | G Hodges | | | ۷ | 370 | | | |
| S Barrington | LB | | | 18 | 56% | J Berger | C | | | | 14 | 44% | |
| M Crosby | K | | | 16 | 50% | B Walsh | K | | | | 11 | 34% | |
| T Masthay | Р | | | 9 | | A Cole | LB | | | | 10 | 31% | |
| C Harper | WR | | | 9 | 28% | | LS | | | | 9 | 28% | |
| J Franklin | RB | | | 9 | | J Locke | P | | | | 9 | 28% | |
| B Goode | LS | | | 8 | 25% | J Webb | Т | | | | 5 | 16% | |