


PACKERS WEEKLY MEDIA INFORMATION PACKET

GREEN BAY PACKERS VS DETROIT LIONS THURSDAY, NOVEMBER 28, 2013 @ 11:30 AM CST - FORD FIELD



Packers Public Relations • Lambeau Field Atrium • 1265 Lombardi Avenue • Green Bay, WI 54304 • 920/569-7500 • 920/569-7201 fax Jason Wahlers, Aaron Popkey, Sarah Quick, Tom Fanning, Jonathan Butnick

VOL. XV; NO. 19

GREEN BAY, NOV. 25, 2013

WEEK 13

GREEN BAY (5-5-1) AT DETROIT (6-5) Thursday, Nov. 28 ● Ford Field ● 11:30 a.m. CST

PACKERS HEAD TO DETROIT FOR THANKSGIVING CONTEST

Green Bay will face the Detroit Lions this Thursday at Ford Field, the fourth Thanksgiving Day matchup between the teams in Detroit in the last seven seasons.

- Green Bay is currently third in the NFC North at 5-5-1 after a 26-26 tie against Minnesota at Lambeau Field on Sunday. The Packers trail the Lions and Bears, who are both 6-5.
- This will mark the 21st all-time meeting between the clubs on Thanksgiving, with the Lions holding an 11-8-1 edge in the series on the holiday. Green Bay and Detroit first met on Thanksgiving in 1951 and went on to meet on the holiday in 13 consecutive seasons (1951-63).
- No two teams have faced off on Thanksgiving more than the Packers and the Lions, with Detroit and Chicago ranking No. 2 with 15 meetings.
- The Packers emerged victorious in each of the last three meetings with the Lions on Thanksgiving, winning games in 2007, 2009 and 2011.
- Green Bay's current three-game winning streak in Thanksgiving contests is tied for the longest in franchise history (league games only), matching the Packers' three-game winning streak on Thanksgiving from 1930-32 (victories against the Frankford Yellow Jackets, Providence Steam Roller and Brooklyn Dodgers).
- ▶ No other NFL teams have played every year since 1932, when the Packers and the Lions, then known as the Portsmouth (Ohio) Spartans, began their yearly home-and-home series.
- ▶The rivalry actually kicked off in 1930 at City Stadium in Green Bay, a 47-13 Packers win. Two seasons later, the teams began a yearly series. Thursday marks meeting No. 169 in the all-time series (including playoffs).
- Green Bay has a 14-1 mark (.933) against the Lions under Head Coach Mike McCarthy, which is tied with New England (14-1 vs. Buffalo) for the best winning percentage by a team vs. a divisional foe since 2006. Dating back further, the Packers have won 15 of the last 16 against Detroit and 23 of the last 26 in the series.
- ► The Packers have won eight of 11 games (.727) at Ford Field against the Lions, the third-best winning percentage in the league among teams that have played four or more games at the stadium behind only Atlanta and Tampa Bay (both 3-1, .750).
- Green Bay has won the game leading into its Thanksgiving contest four of the last five times it has played on the holiday (2003, 2007, 2009,
- ▶The Packers enter Thursday's game having won 14 of their last 17 regular-season games with one tie against NFC North foes. Green Bay's .853 winning percentage in divisional contests over that span ranks No. 2 in the NFL behind only New England (.882, 15-2).
- ►Since 2006, Green Bay has a 34-11-1 (.750) regular-season record in NFC North contests (No. 2 in the NFL) and a 15-7 mark (.682) in divisional games on the road (No. 4 in the league).

WITH THE CALL

Date

FOX Sports, now in its 20th season as an NFL network television partner, will broadcast the game to a national audience.

- ▶ Play-by-play man **Joe Buck** and color analyst **Troy** Aikman will have the call from the broadcast booth with Pam Oliver and Erin Andrews reporting from the sidelines.
- ► Milwaukee's WTMJ (620 AM), airing Green Bay games since 1929. heads up the 50-station Packers Radio Network, with Wayne Larrivee (play-by-play) and two-time Packers Pro Bowler Larry McCarren (color) calling the action. The duo is in its 15th season of broadcasts together across the Packers Radio Network, which covers 42 markets in six states.
- ► WestwoodOne Sports will air the game across the country. Tom McCarthy (play-by-play) and Rod Woodson (analyst) will call the action with **Hub Arkush** reporting from the sidelines. **Scott Graham** hosts pregame and halftime shows.
- ► The broadcast is also available on SiriusXM Satellite Radio (WTMJ feed) as part of the network's NFL Sunday Drive.

REGULAR SEASON Onnonent Time (CT)

Date	Opponent	Tille (CT)	<u> </u>
Sun., Sept. 8	at San Francisco 49ers	L, 28-34	(69,732)
Sun., Sept. 15	WASHINGTON REDSKINS	W, 38-20	(78,020)
Sun., Sept. 22	at Cincinnati Bengals	L, 30-34	(64,633)
Sun., Sept. 29	Open Date		
Sun., Oct. 6	DETROIT LIONS (Gold Pkg.)	W, 22-9	(78,200)
Sun., Oct. 13	at Baltimore Ravens	W, 19-17	(71,319)
Sun., Oct. 20	CLEVELAND BROWNS	W, 31-13	(77,804)
Sun., Oct. 27	at Minnesota Vikings	W, 44-31	(64,134)
Mon., Nov. 4	CHICAGO BEARS	L, 20-27	(78,122)
Sun., Nov. 10	PHILADELPHIA EAGLES (Gold Pkg.	.) L, 13-27	(78,011)
Sun., Nov. 17	at New York Giants	L, 13-27	(79,114)
Sun., Nov. 24	MINNESOTA VIKINGS	T, 26-26	(77,871)
Thu., Nov. 28	at Detroit Lions	. 11:30 a.m.	FOX
Sun., Dec. 8	ATLANTA FALCONS	12 p.m.	FOX
Sun., Dec. 15	at Dallas Cowboys	. *3:25 p.m.	FOX
Sun., Dec. 22	PITTSBURGH STEELERS	. *3:25 p.m.	CBS
Sun., Dec. 29	at Chicago Bears	*12 p.m.	FOX

^{*—}Start time and broadcast may shift due to NFL flexible scheduling

NFL POSTSEASON DATES

Jan. 4-5	AFC and NFC Wild Card Playoffs
Jan. 11-12.	AFC and NFC Divisional Playoffs
Jan. 19	AFC and NFC Championship Games
Jan. 26	AFC-NFC Pro Bowl
Feb. 2	Super Bowl XLVIII, MetLife Stadium, New York/New Jersey





DIVISIONAL DRIVE

The game at Detroit this Thursday is the second of two NFC North games over a five-day span for Green Bay.

► The Packers have a 34-11-1 (.750) overall regular-season record against NFC North opponents under Head Coach Mike McCarthy, a divisional mark that ranks No. 2 in the NFL since 2006:

Team 1. New England 2. Green Bay 3t. Indianapolis 3t. San Diego	Div. W-L Record 37-9-0 34-11-1 31-14-0 31-14-0	Pct. .804 . 750 .689
3t. San Diego	31-14-0	
5. Pittsburgh	30-15-0	.667

- ▶In the Packers' 46 divisional games under McCarthy, they have registered a plus-26 turnover differential and have outscored their opponents 1,189 to 850. Green Bay has held NFC North foes to 20 points or less in 27 of those contests and to 10 points or less in 12 of the games.
- ► The Packers have won 15 of 22 NFC North games on the road under McCarthy, which is the No. 4 road divisional mark in the NFL since 2006:

<u>Team</u> <u>F</u>	Road Div. Record	Pct.
1. New England	17-6	.739
2t. Philadelphia, San Dieg	go 16-7	.696
4. Green Bay	15-7	.682

► The Packers have won 19 of 24 NFC North games with one tie at home under McCarthy, which ranks **No. 2 in the NFL** since 2006:

<u>Team</u>	Home Div. Record	Pct.
1. New England	20-3-0	.870
2. Green Bay	19-4-1	.813
3. Indianapolis	17-4-0	.810

- ► Green Bay had won 10 straight home games against divisional foes before losing to Chicago at Lambeau Field this season in Week 9.
- ► Green Bay's 37-34 loss at Minnesota last season in Week 17 snapped the Packers' 12-game winning streak in regular-season NFC North games, which was the longest divisional winning streak in team history since the league went to a divisional format in 1967:

<u>Seasons</u>	Divisional Winning Streak
1. 2010-2012	12
2t. 1996-97, 2001-02	8
4. 1997-98	7

- ▶The Packers have a 2-1-1 record in NFC North contests this season. Green Bay has finished with a winning record in divisional games in every season under McCarthy (2006-12). The only other team in the league to accomplish that feat each of the past seven seasons was the New England Patriots.
- ►The streak of seven straight seasons with a winning record in divisional games is also a franchise record, topping the previous mark of five straight from 2000-04.

INSIDE JOB

Thursday's game will be the second of three potential dome games for Green Bay this season, an environment the Packers have had success in during Head Coach **Mike McCarthy's** tenure.

► Since McCarthy took over in 2006, the Packers are 19-8 (.704) in dome games (including playoffs). That ranks **No. 2 in the NFL** among teams with 10 or more road/neutral indoor games over that span:

Team 1. N.Y. Jets	Record (Indoors) 8-2	<u>Pct.</u> .800
2. Green Bay	19-8	.704
3. N.Y. Giants	11-6	.647

- ► McCarthy won his first six indoor games as head coach before the Packers fell just short at Minnesota in a 28-27 loss on Nov. 9, 2008.
- ▶In 16 of the 27 dome contests, the Packers have posted at least 390 yards of total offense (12-4 record in those games). Green Bay has scored 30-plus points in 16 of the indoor games (14-2 record).
- ► A look at some of Green Bay's offensive averages indoors compared to outdoors since 2006 (including playoffs):

	<u>Outdoors</u>	Indoors
Points	25.9	31.0
Total Net Yards	367.8	384.8
Net Passing Yards	254.2	296.1

- ► The Packers' defense has done its part as well, posting 55 takeaways (2.1 per game) and 10 defensive touchdowns in the 27 indoor games since '06, including 10 contests with at least three takeaways. That has contributed to Green Bay's plus-25 turnover ratio indoors since 2006.
- ► Green Bay has an 8-3 all-time record (.727) at Ford Field, which ranks No. 3 in the NFL among teams with four or more games at the stadium:

<u>Team</u>	Ford Field Record	Pct.
1t. Atlanta, Tampa Bay	3-1	.750
3. Green Bay	8-3	.727
4. Minnesota	8-5	.615

STAT OF THE WEEK

- ►The Packers' 26-26 tie against the Minnesoa Vikings on Sunday was Green Bay's first one since a 17-17 tie against the Denver Broncos on Sept. 20, 1987, at Milwaukee County Stadium.
- ► For Green Bay, it marked its 37th tie in franchise history and just the fifth tie since the league instituted overtime in the regular season in 1974. The other overtime ties came in 1978, 1980, 1982 and 1987.
- ► With the Packers and Vikings both scoring on field goals in overtime, it marked only the second NFL game where both teams scored in overtime, with the first coming last season between Jacksonville and Houston on Nov, 18, 2012. In that game, the Texans kicked a field goal, the Jaguars kicked a field goal, and then Houston won the game, 43-37, on an Andre Johnson TD catch with just over two minutes remaining.
- Sunday's OT tie between Green Bay and Minnesota was the first NFL game where both teams scored in OT and the game ended in a tie since the league instituted the new OT rules for the regular season in 2012.

THE DOPE SHEET (F

PACKERS AT LIONS - WEEK 13

RACKING UP YARDS

Green Bay posted 580 yards of total offense in Week 2 against the Redskins, the second-best performance in team history behind only a 628-yard effort at Philadelphia on Nov. 11, 1962.

► The Packers have generated 4,668 yards of total offense this season, an average of 424.4 yards per game that ranks No. 2 in the NFL:

<u>Team</u>	Yards Per Game
1. Denver	451.5
2. Green Bay	424.4
3. New Orleans	415.0
4. Philadelphia	412.4
5. Washington	412.1

► The Packers' 4,668 yards of offense this season are the **most through**11 games in franchise history. A look at the top yardage totals in team annals through the first 11 contests:

<u>Season</u>	Yards (First 11 Games)
1. 2013	4,668
2. 2004	4,516
3. 2011	4,414

- ►The Packers registered 438 yards of offense in their win at Baltimore in Week 6, Green Bay's eighth straight game with 385-plus yards, a new franchise record. The previous long was a seven-game streak in 2011 (Weeks 1-7).
- ► Green Bay is averaging 284.5 passing yards per game this season, good for No. 5 in the league:

<u>Team</u>	Passing Yards Per Game
1. Denver	330.5
2. New Orleans	317.3
3. Detroit	308.4
4. San Diego	296.9
5. Green Bay	284.5

- ► Combined with a ground game that ranks No. 6 in the NFL this season, the Packers are one of only three teams in the NFL (Philadelphia and Washington) that rank in the top 10 in both passing and rushing offense this season.
- ►The Packers have finished in the top 10 in total offense in six of the last seven seasons, with the 2012 season (No. 13) the lone exception over that span:

<u>Season</u>	Yards Per Game/Ranking
2006	341.1 (9th)
2007	370.7 (2nd)
2008	351.1 (8th)
2009	379.1 (6th)
2010	358.1 (9th)
2011	405.1 (3rd)
2012	359.4 (13th)

GETTING IT DONE ON THE GROUND

The Packers posted 196 rushing yards vs. Minnesota in Week 12, their fifth 180-yard rushing game this season.

► Five of the Packers' top six rushing performances since 2009 have come in the last nine games:

Opponent	Rushing Yards
1. at Cleveland, 10/25/09	202
2. vs. Chicago, 11/4/13	199
3. vs. Minnesota, 11/24/13	196
4t. at Cincinnati, 9/22/13	182
4t. at Minnesota, 10/27/13	182
6. vs. Detroit, 10/6/13	180

► Green Bay's five 180-yard rushing games this season are the most by the Packers in a season since they posted eight in 2003. The Packers are **tied for No. 1 in the NFL** in 180-yard rushing games this season:

<u>Team</u>	180-Yard Rushing Games
1t. Green Bay	5
1t. Washington	5
3t. Oakland, Philadelphia, Sea	ttle 3

▶In 11 games this season, the Packers have rushed for 1,539 yards on 320 carries (4.81 avg.). Green Bay ranks **No. 6 in the NFL** in rushing yards per game this season:

<u>Team</u>	Rushing Yards (Per Game)
1. Washington	155.2
2. Philadelphia	150.6
3. Seattle	147.9
4. San Francisco	141.0
5. Oakland	140.6
6. Green Bay	139.9

- ► Green Bay has been ranked in the top five in the league in rushing at various points this season, the first time it had done so at any point in a season since it finished the 2003 campaign ranked No. 3 in the league.
- ► A look at the top totals by the Packers through 11 games since the 1970 AFL-NFL merger:

<u>Season</u>	Rushing Yards (First 11 Games)
1. 2003	1,908
2. 1971	1,766
3. 1978	1,567
4. 2013	1,539
5. 1972	1,502

► Green Bay's average of 4.81 yards per carry this season ranks No. 4 in the NFL this season:

<u>Team</u>	Rushing Avg.
1. Washington	5.06
2. Philadelphia	4.92
3. Oakland	4.90
4. Green Bay	4.81



WHAT TO WATCH FOR ON THURSDAY

- ► The Packers have posted at least 350 yards of offense in 13 of their last 14 regular-season games.
- ► Green Bay has had at least one 100-yard receiver in eight of 11 games this season and ranks No. 1 in the NFL with 10 100-yard receivers on the season. The Packers need one more 100-yard receiver to tie the single-season team record set in 1995 (11).
- ► The Packers have allowed three sacks in their last three games and 15 sacks in their last eight contests.
- ► Green Bay's defense has recorded 13 sacks over the last three games, which ranks No. 1 in the NFL over that span.
- ► RB **Eddie Lacy** has rushed for 755 yards over the last seven games, which ranks No. 1 in the NFL over that span.
- ► Lacy needs one rushing TD to set the single-season franchise mark for the most rushing TDs by a rookie. He has six on the season, which is tied with Samkon Gado (2005) for the team record.
- ► WR **Jordy Nelson** needs 53 receiving yards to reach the 1,000-yard mark for the season. He posted a career-high nine catches (later tied) for a career-best 162 yards and a career-high three TDs (later tied) vs. Detroit in the 2011 season finale.
- ► WR Jarrett Boykin has 470 receiving yards since Week 7, which ranks No. 9 in the NFL over that span.
- ► LB Clay Matthews has posted three sacks in the last two games. He has six career sacks against the Lions in six games.
- With 866 career points, K Mason Crosby needs nine more to set an NFL record for the most points scored by a player in his first seven seasons in the NFL (Colts K, Mike Vanderjagt, 874, 1998-2004).

PACK LIMITING SACKS

Green Bay has allowed just three sacks over its last three games, its best mark over a three-game span since it allowed two sacks in Weeks 2-4 of the 2010 season.

- ►In the Packers' loss at the N.Y. Giants in Week 11, the Packers did not allow a single sack, their first time doing so since Week 4 last season vs.

 New Orleans
- ►After allowing 10 sacks in their first three games this season, which was tied for the sixth most in the league through Week 3, the Packers have allowed just 15 sacks over their last eight games. Their average of 1.88 sacks per game over that span ranks No. 5 in the NFL:

<u>Team</u>	Sacks Per Game (Since Week 5)
1. Denver	1.43
2t. Chicago, Detroit, New	Orleans 1.57
5. Green Bay	1.88

► With 25 sacks allowed this season, the Packers rank No. 10 in the NFL in the category:

nes Sacked
14
15
17
20
22
23
24
25

KEEPING THE CHAINS MOVING

In Green Bay's 44-31 win at Minnesota in Week 8, the Packers converted 13 of 18 third-down opportunities, the best performance by a team in the NFL this season and the best by Green Bay since 1998.

► According to STATS LLC, the Packers' 72.2 conversion percentage was tied for their second-best mark on third down **since 1991**:

<u>Opponent</u>	Third-Down Conversion Rate
1. vs. Dallas, 11/23/97	76.5 (13-17)
2t. at Minnesota, 10/	/27/13 72.2 (13-18)
2t. at Chicago, 9/11/95	72.2 (13-18)
2t. vs. Detroit, 9/6/98	72.2 (13-18)

- ► Green Bay's offense ranked No. 9 in the league on third down last season, converting 90 of 213 opportunities (42.3 percent).
- ▶It was the sixth straight season (2007-12) that Green Bay's offense finished in the top 10 on third down, one of only three teams in the league to do so over that span (New Orleans, New England).
- ►The Packers got off to a slow start by their standards this season, converting on just 12 of 33 third-down opportunities (36.4 percent) in their first three games. That ranked No. 17 in the league through Week 3.
- ►In Weeks 7-8, Green Bay converted 20 of its 31 third-down chances (64.5 percent). The Packers rank No. 9 in the NFL this season:


<u>Team</u>	Third-Down Conversion Rate
1. Denver	48.3
2. Carolina	46.9
3. San Diego	46.4
4. Washington	46.2
5. New Orleans	45.3
6. Tennessee	44.4
7. Detroit	43.0
8. Atlanta	40.5
9. Green Bay	39.7
10. Seattle	39.6

►Two of the top four seasons in team history since the 1970 AFL-NFL merger have come under Head Coach Mike McCarthy:

Season	Third-Down Conversion Rate
1. 1995	49.1
2. 2011	48.1
3. 2004	47.3
4. 2009	47.0

►A look at where Green Bay's offense ranks in the NFL on third down since 2009:

<u>Team</u>	Third-Down Conversion Rate
1. New Orleans	48.1
2. New England	45.1
3. San Diego	44.3
4. Atlanta	44.0
5. Green Bay	43.9



POUNDING IT OUT

RB **Eddie Lacy** posted a career-high 150 rushing yards and a TD on 22 carries (6.8 avg.) in the Packers' loss to the Bears in Week 9 at Lambeau Field.

► Lacy's 150-yard effort was the second-best single-game rushing performance by a Green Bay rookie in franchise history, trailing only RB Samkon Gado's 171-yard game in 2005:

Rookie	Rushing Yards
1. Samkon Gado, vs. Det., 12/11/05	171
2. Eddie Lacy, vs. Chi., 11/4/13	150
3. John Brockington, at Min., 11/14/7	1 149

► Lacy has 806 rushing yards on the season, despite missing most of the Week 2 game vs. Washington and all of Week 3 at Cincinnati due to a concussion. He ranks No. 1 in the league among rookies and No. 8 among all players in rushing yards this season:

Rookie	Rushing Yards
1. Eddie Lacy, GB	806
2. Zac Stacy, STL	624
3. Giovani Bernard, CIN	464

<u>Player</u>	Rushing Yards
1. LeSean McCoy, PHI	1,009
2. Adrian Peterson, MIN	851
3. Marshawn Lynch, SEA	925
4t. Jamaal Charles, KC	918
4t. Alfred Morris, WAS	918
6. Matt Forté, CHI	851
7. Knowshon Moreno, DEN	824
8. Eddie Lacy, GB	806
9. Frank Gore, SF	748
10. Reggie Bush, DET	737

► Lacy ranks No. 2 in franchise history for the most rushing yards in a season by a Green Bay rookie and is tied for No. 2 in 100-yard games:

<u>Rookie</u>	Rushing Yards
1. John Brockington, 1971	1,105
2. Eddie Lacy, 2013	806
3. Samkon Gado, 2005	582

<u>Rookie</u>	100-Yard Games
1. John Brockington, 1971	4
2t. Eddie Lacy, 2013	3
2t. Samkon Gado, 2005	3

- ► Lacy's 150-yard effort against the Bears in Week 9 was his fifth straight game with at least 80 rushing yards. He is the **only Green Bay rookie in franchise history** to register 80-plus rushing yards in five consecutive games.
- ► Lacy was the first Packer to rush for 80-plus yards in five straight games since RB Ryan Grant did so in 2007 (Weeks 10-14).

- ► With Lacy's five straight games (Weeks 5-9) and RB Johnathan Franklin's 103-yard effort at Cincinnati in Week 3, the Packers had a rookie RB post at least 80 yards rushing in six consecutive games for the first time in franchise history. The previous record was three in 1971.
- ► Lacy has rushed for 755 yards over the last eight games, **No. 1 in the NFL** over that span:

<u>Player</u>	Rushing Yards (Since Week 5)
1. Eddie Lacy, GB	755
2. Jamaal Charles, KC	629
3. Alfred Morris, WAS	622
4. Zac Stacy, STL	620
5. Marshawn Lynch, SE	A 617

► Lacy posted his sixth rushing TD of the season vs. Minnesota on Sunday. That is tied for the most in a season by a Green Bay rookie:

Rookie	Rushing TDs
1t. Eddie Lacy, 2013	6
1t. Samkon Gado, 2005	6
3t. Charles Goldenberg, 1933	5
3t. Gerry Ellis, 1980	5
3t. Brent Fullwood, 1987	5

100-YARD CLUB

After not having a 100-yard rusher over a 44-game span in the regular season (Week 6, 2010-Week 1, 2013), the Packers have had a running back eclipse the 100-yard mark in five of their last 10 games.

► With the five 100-yard rushers this season, Green Bay is **tied for No.**

1 in the NFL:

100-Yard Rushers (2013)
5
5
ia 4
3

- ► Green Bay is the only team in the league to have five 100-yard rushing games come courtesy of a running back this season.
- ► For the Packers, it is their most 100-yard rushers in a season since they had six in 2007.
- ► With three different RBs already recording 100-yard games this season (Johnathan Franklin, Eddie Lacy, James Starks), the Packers have tied the single-season franchise mark for the most 100-yard rushers in a season.
- ▶The only other seasons that saw Green Bay feature three different 100-yard rushers were 1961 (Paul Hornung, Tom Moore, Jim Taylor), 1979 (Steve Atkins, Terdell Middleton, Nate Simpson), 1985 (Jessie Clark, Gerry Ellis, Eddie Lee Ivery) and 2006 (Ahman Green, Noah Herron, Vernand Morency).
- ►According to the Elias Sports Bureau, the Packers became the first NFL team since the 1989 Washington Redskins (Gerald Riggs, Jamie Morris, Earnest Byner) to have three different running backs top the 100-yard mark in the first five games of a season.



SACKING PACK

In the win at Minnesota in Week 8, Green Bay's defense recorded three sacks, the team's fifth straight game with at least three sacks.

- ► For the Packers, it marked the first time they had posted three-plus sacks in five consecutive games since the team did so in five straight contests to start the 2010 season.
- ► The Packers posted a season-high six sacks vs. Minnesota on Sunday, bringing their season total to 37, which is tied for No. 1 in the NFL:

Team 1t. Green Bay 1t. Baltimore 1t. Buffalo 1t. Kansas City	<u>Sacks (2013)</u> 37 37 37 37 37
1t. Kansas City	37
1t. New Orleans 6t. Three teams	37 34

- ► The Packers have posted 13 sacks in their last three games, which ranks No. 1 in the NFL over that span.
- ► Green Bay finished No. 4 in the league last season with 47 sacks, the second time they had finished in the top five in the NFL in the category in three seasons (also 2010).
- ► The Packers' sack total in 2012 was tied for the fifth best in franchise history since team sacks began to be recorded in 1963:

<u>s</u>

► Since 2010, Green Bay has registered 160 sacks, which ranks **No. 2 in the NFL** over that span:

<u>Team</u>	Sacks (Since 2010)
1. St. Louis	167
2. Green Bay	160
3. Cincinnati	157

► The Packers have had 13 different players register at least one full sack this season, which is tied for No. 2 in the NFL:

<u>Team</u>	Players With A Full Sack
1. Cleveland	15
2t. Green Bay	13
2t. Oakland	13

► Green Bay had 15 different players record a sack in 2012, No. 2 in the NFL behind only Cleveland (16). The Packers' 2012 total tied the single-season franchise record:

<u>Season</u>	Packers With A Sack
1t. 1987, 2012	15
3t. 2003, 2009, 2010	14

SACKS FROM THE BACKS

With his 10-yard sack of QB Joe Flacco in Week 6 at Baltimore, CB **Micah Hyde** became the fourth Green Bay defensive back to register a sack this season as he joined S **M.D. Jennings** and CBs **Davon House** and **Tramon Williams**.

- ► With four different defensive backs already recording at least one full sack this season, the Packers have tied the single-season franchise record (since 1982) set in 1986, 2003, 2009 and 2012.
- ► Green Bay ranks No. 2 in the NFL as far as defensive backs with at least one full sack this season:

<u>Team</u> <u>DE</u>	3s/Full Sack
1. Oakland	5
2. Green Bay	4
3t. Carolina, Cleveland, Kansas City, San Die	ego 3

► Green Bay's defensive backs have generated 23.5 sacks since 2009, which ranks No. 4 in the NFL over that span:

<u>Team</u>	Sacks by DBs
1. N.Y. Jets	26.5
2t. New Orleans, Oakland	24.0
4. Green Bay	23.5

RACKING UP TACKLES


With 10 tackles against the Bears in Week 9, LB **A.J. Hawk** moved into the top five in franchise history for career tackles (since 1975).

► Hawk leads the team with 109 tackles (81 solo) this season, giving him 981 tackles (703 solo) for his career:

<u>Player</u>	Career Tackles
1. John Anderson, 1978-89	1,020
2. Nick Barnett, 2003-10	1,014
3. Johnnie Gray, 1975-83	1,001
4. A.J. Hawk, 2006-2013	981
5. Mike Douglass, 1978-85	967

- ► Hawk has posted 100-plus tackles in four consecutive seasons (2010-13) and in seven of his eight years in the league.
- ► Hawk registered a career-high three sacks in the Week 6 win at Baltimore and finished the contest with five tackles for loss. He has a career-high five sacks on the season.
- ► Hawk is one of seven linebackers to record three sacks in a game this season, joining 49ers LB Ahmad Brooks, Chiefs LBs Justin Houston (twice) and Tamba Hali, Bengals LB Vincent Rey, Ravens LB Terrell Suggs and Colts LB Robert Mathis.
- ► Even more impressive, Hawk became just the second Green Bay inside linebacker to record three sacks in a game since sacks became an official statistic in 1982.
- ► A look at the only two inside linebackers to ever register a three-sack game for the Packers (position based on the official gamebook):

Inside Linebacker	<u>Sacks</u>	
A.J. Hawk, at Bal., 10/13/13	3.0	
Bryce Paup, vs. TB, 9/15/91	3.0	



YAC FOR THE PACK

In QB **Aaron Rodgers'** franchise-record-tying 480-yard passing day against the Redskins in Week 2 at Lambeau Field, 295 of those yards came after the catch.

- ► According to STATS LLC, it was the most yards after catch registered in a game by an NFL team since STATS began recording the statistic in 1993
- ► A look at the top five single-game performances when it comes to yards after the catch in the NFL since 1993:

<u>Team</u>	Yards After Catch
1. Green Bay, vs. Was. (9/15/13)	295
2. New Orleans, at Dal. (12/23/12)	281
3. Pittsburgh, vs. Den. (11/5/06)	273
4. Minnesota, vs. Ari. (11/7/10)	271
5t. Denver, vs. Bal. (9/15/13)	270
5t. Detroit, at Phi. (9/23/07)	270

► Three of the top five single-game performances by the Packers since 1992 (according to STATS) have come in the last five seasons:

Opponent	Yards After Catch
1. vs. Washington, 9/15/13	295
2. at Minnesota, 10/5/09	262
3. vs. Miami, 9/11/94	228
4t. vs. Tampa Bay, 9/25/94	226
4t. vs. Detroit, 1/1/12	226

► Green Bay ranks No. 5 in the league in yards after the catch this season (through Week 11) and No. 3 in the category since 2008:

<u>Team</u>	Yards After Catch (2013)
1. Denver	1,891
2. New Orleans	1,639
3. Atlanta	1,620
4. Detroit	1,604
5. Green Bay	1,540

<u>Team</u>	Yards After Catch (Since 2008)
1. New Orleans	13,089
2. New England	12,736
3. Green Bay	12,105
4. Dallas	12,031
5. San Diego	11,914

► A look at the Packers' YAC totals each season since 2008 and where that ranked in the NFL. It includes four straight top-six finishes:

<u>Season</u>	Yards (Game) /Ranking
2008	103.5 (14th)
2009	136.9 (6th)
2010	133.3 (5th)
2011	150.6 (3rd)
2012	136.1 (4th)

HITTING TRIPLE DIGITS

In the Packers' Week 2 victory vs. Washington, WRs **James Jones** (178 yards) and **Randall Cobb** (128 yards) both registered single-game career highs for receiving yards.

- ▶It was the second straight week that the offense featured a pair of 100-yard receivers, with Cobb (108) and WR **Jordy Nelson** (130) each eclipsing the 100-yard mark at San Francisco in Week 1.
- ▶It marked the **first time in franchise history** that the Packers had a pair of 100-yard receivers in back-to-back games.
- ► With 10 100-yard receivers this season, the Packers rank **No. 1 in the league** in the category:

<u>Team</u>	100-Yard Receivers (2013)
1. Green Bay	10
2. New Orleans	9
3t. Five teams	8

- ► Since 2008, the Packers have had a 100-yard receiver 53 times, with a season high of 10 in 2010. Green Bay had eight in 2008, nine in 2009, 10 in 2010, nine in 2011 and seven in 2012.
- ▶The Packers are tied for No. 2 in the NFL in 100-yard receivers since 2008:

<u>Team</u>	100-Yard Receivers (2008-13)
1. New England	63
2t. Green Bay	53
2t. New Orleans	53
4. Atlanta	49
5. Dallas	48

► A look at the top seasons in franchise history as far as the number of 100-yard receivers:

<u>Season</u>	100-Yard Receivers
1. 1995	11
2t. 2013 , 2010	10
4t. Six seasons	9

- ▶In Week 7 vs. Cleveland, WR Jarrett Boykin became the fourth Green Bay wide receiver to post a 100-yard receiving game this season, joining Cobb, Jones and Nelson. The four different WRs is the most by an NFL team this season.
- ►With four different WRs posting 100-yard games this season, the Packers have tied the single-season franchise record set in 2012.
- ►The Packers' WRs have accounted for 2,452 yards, an average of 222.9 yards per game that ranks **No. 2 in the NFL** this season:

<u>Team</u>	Receiving Yards/Game (WRs)
1. Denver	228.5
2. Green Bay	222.9
3. Detroit	197.9

▶Green Bay set a single-season franchise record in 2011 with 3,667 receiving yards from its wide receivers, an average of 229.2 yards per game. That also led the NFL that season.

THE DOPE ON THIS WEEK'S OPPONENT:

Packers vs. Lions:

All-time, regular season:

94-65-7

All-time, postseason:

2-0

All-time, at Detroit:

39-41-3

Streaks: The Packers have won 15 of the last 16 meetings.

Last meeting, regular season, at Detroit: Nov. 18, 2012, at Ford Field; Packers won, 24-20

COACHES CAPSULES

Mike McCarthy: 85-47-1, .643, (incl. 6-4 postseason); 8th NFL season Jim Schwartz: 28-48, .368, (incl. 0-1 postseason); 5th NFL season

Head to Head: McCarthy 8-1

vs. Opponent: McCarthy 14-1 vs. Lions; Schwartz 1-8 vs. Packers

MIKE McCARTHY...Is in his eighth year as the Packers' 14th head coach.

- ▶ Joined Vince Lombardi and Mike Holmgren as the only coaches to guide the Packers to a Super Bowl title with a win over Pittsburgh in Super Bowl XLV.
- ► Has led the Packers to playoff appearances in five of his seven seasons at the helm, and the team's five postseason berths over the past six seasons are the most by an NFC team.
- ► Led Green Bay to 47 regular-season victories from 2009-12, the second most in the NFL over that span and the second most in franchise history over a four-year period.
- ► His .643 winning percentage (including playoffs) ranks No. 4 among active NFL coaches (min. 50 games).
- ► Was named Packers head coach on Jan. 12, 2006, his first headcoaching job after 13 years as an NFL assistant.
- ▶ Became the first Packers coach since Lombardi to lead the team to a championship game in his second season (2007).

JIM SCHWARTZ...Is in his fifth year as the Lions' 25th head coach.

- ►In 2011, guided the Lions to their first playoff appearance since 1999.
- ▶ Before coming to Detroit, spent 10 years with the Tennessee Titans, including the last eight as defensive coordinator.
- ▶ Broke into the NFL as a college and pro scout for the Cleveland Browns from 1993-95 before becoming a defensive assistant coach for the Ravens after the franchise moved to Baltimore.
- ▶Coached as a graduate assistant and then position coach at four different colleges (Maryland, Minnesota, North Carolina Central, Colgate) after a playing career as a LB at Georgetown University.

THE PACKERS-LIONS SERIES

- ▶ No other NFL teams have played every year since 1932, when the Packers first met the Lions, then known as the Portsmouth (Ohio) Spartans. Including a pair of playoff clashes in the early 1990s, this week marks Game No. 169 in the all-time series.
- ► Green Bay has scored more points (3,531 in the regular season) against the Lions than any other franchise.
- ▶The Packers have won 23 straight games over Detroit in Wisconsin, including a '94 playoff game. The streak spans eight Lions head coaches: Wayne Fontes (1992-96), Bobby Ross (1997-99), Gary Moeller (2000), Marty Mornhinweg (2001-02), Steve Mariucci (2003-04), Dick



►The 22 straight regular-season wins in Wisconsin ranks No. 1 among NFL streaks at one team's home field.

NOTABLE CONNECTIONS

Packers G T.J. Lang attended Brother Rice High School in Birmingham, Mich., and played at Eastern Michigan...Packers LB Nick Perry is a Detroit native and prepped at both Mackenzie High School and Martin Luther King High School...LB Brad Jones is a native of East Lansing, Mich. ...DE Jerel Worthy played at Michigan State...Packers LB Andy Mulumba played at Eastern Michigan...Packers head coach Mike McCarthy was Kansas City's QBs coach when Detroit defensive coordinator Gunther Cunningham held the same position with the Chiefs for four seasons (1995-98)...Cunningham was on the staff of the Hamilton Tiger-Cats (CFL) in 1981 when Packers offensive coordinator Tom Clements played QB for Hamilton and he was also on the Raiders staff when Packers assistant head coach/inside LBs Winston Moss played for them...Packers wide receivers coach Edgar Bennett and Lions GM Martin Mayhew were teammates for one season at Florida State...Packers quarterbacks coach Ben McAdoo began his college coaching career as a special teams/offensive assistant at Michigan State in 2001...Packers special teams assistant Chad Morton's older brother, Johnnie, played WR for the Lions for eight seasons (1994-2001)...Lions WR Jeremy Ross played in eight games for Green Bay from 2012-13...Lions LB DeAndre Levy played collegiately at Wisconsin and attended Milwaukee Vincent High...Lions DE Austen Lane attended Iola-Scandinavia (Wis.) High School...Lions special teams coordinator John Bonamego held the same position with the Packers from 2003-05...Packers defensive line coach Mike Trgovac was a three-year starter (1978-80) at middle guard on the defensive line for the University of Michigan, where he played in three Rose Bowls...Trgovac also began his coaching career at Michigan as a graduate assistant from 1984-85... Packers special teams coordinator Shawn Slocum coached on the staff at Texas A&M when Lions LS Don Muhlbach played for the Aggies... Former college teammates include Packers LB Clay Matthews and Lions RB Reggie Bush (Southern California), Packers LB A.J. Hawk and Lions G Rob Sims (Ohio State), Packers DE Mike Daniels and CB Micah Hyde and Lions T Riley Reiff (Iowa), Packers LS Brett Goode and Lions CB Chris Houston (Arkansas), Packers CB Davon House and Lions CB Jonté Green (New Mexico State), Packers CB Sam Shields and Lions T Jason Fox (Miami), Packers DE Datone Jones and RB Johnathan Franklin and Lions TE Joseph Fauria (UCLA), and Packers DE Josh Boyd and Lions CB Darius Slay (Mississippi State).

LAST MEETING, IN DETROIT

Nov. 18, 2012, at Ford Field; Packers won, 24-20.

- ►With the Packers trailing 20-14 late in the game, QB Aaron Rodgers led the offense on a six-play, 82-yard drive that was capped off with a 22-yard TD pass from Rodgers to WR Randall Cobb with just under two minutes remaining.
- ► Rodgers connected on 19 of 27 passes for 236 yards and two TDs with one INT on the afternoon and Cobb led the offense with nine catches for 74 yards and the score. TE Jermichael Finley added three catches for 66 yards, including a 20-yard TD grab in the second guarter and a 40-yard catch on the Packers' game-winning drive.
- ▶RB James Starks led Green Bay with 74 rushing yards on 25 carries (3.0 avg.).
- ► Green Bay's defense posted two interceptions of QB Matthew Stafford, highlighted by S M.D. Jennings' 72-yard INT return for a TD in the third quarter. CB Casey Hayward also registered an interception.







FIRST THINGS FIRST

Green Bay has averaged 424.4 yards per game this season, good for No. 2 in the league. Some of that success can be attributed to the Packers' production on first down.

► The Packers have averaged 6.11 yards on first down this season, good for No. 4 in the league:

<u>Team</u>	Avg. On First Down
1. Philadelphia	6.59
2. San Diego	6.34
3. Seattle	6.23
4. Green Bay	6.11
5. New Orleans	6.10

- ► The Packers finished No. 9 in the NFL in the category in 2010 (5.75 avg.), No. 6 in 2011 (6.29 avg.) and No. 30 last season (4.79 avg.).
- ► Green Bay has posted 247 first downs this season, which ranks No. 5 in the NFL:

<u>Team</u>	Total First Downs (2013)
1. Denver	299
2. San Diego	262
3t. Detroit	252
3t. New Orleans	252
5. Green Bay	247

►Of the Packers' 247 first downs this season, 84 have come on the ground, which ranks **No. 4 in the NFL**:

<u>Team</u>	Rushing First Downs (2013)
1. Seattle	90
2. Carolina	89
3. Philadelphia	87
4. Green Bay	84
5. Washington	81

- ► The last time Green Bay finished in the top five in the league in rushing first downs was in 2003, when the Packers finished No. 2 in the NFL in the category with 127 on the season.
- ► The Packers posted at least 23 first downs in five straight regular-season games (Week 16, 2012-Week 3, 2013), the longest streak by the club in franchise history.
- ► Green Bay has finished in the top 10 in the league in total first downs each of the last two seasons, checking in at No. 5 in the NFL in 2011 with 353 and tied for No. 7 in 2012 with 341.
- ▶The Packers rank No. 5 in the league in total first downs since 2011:

<u>Team</u>	First Downs (Since 2011)
1. New England	1,089
2. New Orleans	1,020
3. Detroit	983
4. Denver	965
5. Green Bay	941

LONG-DISTANCE DEDICATION

When QB **Aaron Rodgers** connected with WR **Jordy Nelson** on a 76-yard TD pass in the Packers' 44-31 victory over Minnesota in Week 8, it marked Rodgers' 13th career TD pass of 70-plus yards.

► With the 13 TD passes of 70-plus yards since 2008, Rodgers **ranks**No. 1 among NFL quarterbacks in the category over that span:

Quarterback	70-Yard TDs (Since 2008)
1. Aaron Rodgers, GB	13
2. Eli Manning, NYG	10
3t. Drew Brees, NO; Tony Rom Matt Ryan, ATL	o, DAL; 7

- ► Rodgers ranks No. 2 in franchise history in 70-yard TD passes behind only QB Brett Favre (15).
- ▶ Rodgers posted a career-high four TD passes of 70-plus yards in 2011 and three in 2009. He recorded one in 2008, two in 2010 and one in 2012. Rodgers has two 70-yard TD passes already this season.
- ► Rodgers is the **only quarterback in the league** to have at least one 70-yard TD pass each of the last six seasons (2008-13).

BALL CONTROL

Through 11 games this season, the Packers have posted 18 drives of fiveplus minutes, which ranks **No. 5 in the NFL**:

<u>Team</u> 1. Carolina 2. New Orleans	5-Minute Drives 22 20
3t. Atlanta, San Diego	19
5. Green Bay	18

►The Packers have scored on 13 of those drives, which is tied for No. 4 in the league this season:

<u>Team</u>	5-Minute Scoring Drives
1t. Carolina, New Orleans	16
3. San Diego	14
4t. Green Bay, four other teams	s 13

- ► Green Bay was tied for No. 6 in the NFL last season with 19 five-minute scoring drives.
- ► The Packers have posted 22 drives of 10 or more plays, which is **tied** for No. 5 in the league this season:

<u>Team</u>	10-Play Drives
1. Atlanta	26
2t. Indianapolis	25
2t. San Diego	25
2t. Washington	25
5t. Green Bay	22
5t. Carolina	22
5t. Tennessee	22



HOME COOKING

The Packers have won 23 of their last 27 with one tie and 29 of their last 34 games with one tie at Lambeau Field in the regular season.

► Green Bay's .868 winning percentage (29-4-1) at home since Week 10 of 2009 ranks **No. 2 in the NFL** over that span:

<u>Team</u>	W-L Record	Pct.
1. New England	30-3-0	.909
2. Green Bay	29-4-1	.868
3. Baltimore	28-5-0	.848

► The Packers have averaged 30.7 points per game at home since 2009, No. 3 in the league over that span. Green Bay has posted 17 games of 30-plus points since '09 and nine 40-point games.

<u>Team</u>	Points Per Game/Home (Since 2009)
1. New England	32.3
2. New Orleans	31.5
3. Green Bay	30.8

▶ The defense has done its part as well at home since 2009, generating 82 turnovers at Lambeau Field. With Green Bay's offense posting only 37 giveaways over that span, the Packers have a plus-45 turnover ratio at home, which is **tied for No. 2 in the league** since '09.

<u>Team</u>	TO Differential/Home (Since 2009)	
1. New England	plus-48	
2t. Green Bay	plus-45	
2t. San Francisco	plus-45	

▶ With the 82 takeaways at home since 2009, the Packers are tied for No.4 in the league in that category:

<u>Team</u>	Takeaways/Home (Since 2009)
1. New England	86
2. Chicago	84
San Francisco	83
4t. Green Bay, Sea	attle 82

- ► Green Bay has generated at least two takeaways in 23 of 38 home games since 2009. The Packers have a 22-1 mark (.956) in those games. The Packers have posted four or more takeaways at Lambeau Field in nine of those contests.
- ▶The Packers' win over Tennessee last year in Week 16 gave the team its third straight season with at least seven wins at home. It marked the second-longest streak in franchise history behind only a span of five straight seasons (1994-98) with seven or more victories at home.
- ► A look at the most home victories over a three-season span in franchise history:

<u>Seasons</u>	Home Wins
1t. 1995-97, 1996-98	23
3t. 1994-96, 2010-12	22
5t. 2000-02, 2009-11	21

SEEING A RETURN

In the Packers' win at Minnesota in Week 8, rookie CB **Micah Hyde** returned a punt 93 yards for a TD in the second quarter, becoming the eighth player in franchise history to post a punt return of 90-plus yards for a score.

► Hyde's return against the Vikings is tied for the fourth-longest punt return in team annals:

<u>Player</u>	Longest Punt Return
1. Steve Odom, 11/10/74	95t
2t. Mark Lee, 11/8/81	94t
2t. Tramon Williams, 11/18/07	94t
4t. Micah Hyde, 10/27/13	93t
4t. Veryl Switzer, 11/7/54	93t

► Hyde has 19 punt returns on the season for 242 yards, a 12.7-yard average that ranks No. 7 in the NFL:

<u>Player</u>	Punt Return Avg.
1. Tandon Doss, BAL	15.61
2t. Dwayne Harris, DAL	14.00
2t. Marcus Sherels, MIN	14.00
4. Golden Tate, SEA	12.94
5. Ted Ginn Jr., CAR	12.88
6. Antonio Brown, PIT	12.75
7. Micah Hyde, GB	12.74

►The single-season franchise record for the most punt return yards by a Green Bay rookie is 306 by Switzer in 1954.

STARTING FAST

In the Packers' loss to the Bears in Week 9, the offense drove 68 yards on eight plays on its opening series on the way to a 30-yard field goal from K Mason Crosby.

- ► For the Packers, it marked the fifth straight game that they scored points on their opening possession of the game (three field goals, two TDs). That was the longest streak for Green Bay since it scored on the opening drive in five straight games in 2011 (Weeks 7, 9-12).
- ► The Packers have scored 26 points this season on their opening possessions, which is good for No. 6 in the NFL:

<u>Team</u>	Points On First Possession
1t. Denver	38
1t. Oakland	38
3. Tennessee	31
4. Dallas	30
5. Chicago	27
6. Green Bay	26

►With their 26 points through 11 games this season, the Packers have already eclipsed their scoring output on opening drives last season. Green Bay was tied for No. 25 in the NFL last season with 21 points on opening possessions.

THE DOPE SHEET (Y

PACKERS AT LIONS - WEEK 13

PUT IT ON THE BOARD

The Packers have scored 284 points in their opening 11 games, a 25.8-point average that ranks No. 8 in the NFL.

► A look at the top scoring averages in the league this season:

<u>Team</u>	Points/Game (2013)
1. Denver	39.0
2. Seattle	27.8
3. New Orleans	27.7
4. Chicago	27.5
5. Dallas	27.1
6. New England	26.2
7. Detroit	26.0
8. Green Bay	25.8

► Green Bay ranked No. 5 in scoring in 2012 (27.1), the sixth consecutive campaign (2007-12) that it finished in the top 10 in the league in scoring. The Packers were joined by New England as the only teams to accomplish that feat over the past six seasons:

<u>Team</u>	Points/Game (2012)
1. New England	34.8
2. Denver	30.1
3. New Orleans	28.8
4. Washington	27.3
5. Green Bay	27.1

► A look at Green Bay's scoring average and its league ranking each season since 2006:

ints Per Game/Ranking
18.8 (22nd)
27.2 (4th)
26.2 (5th)
28.8 (3rd)
24.3 (10th)
35.0 (1st)
27.1 (5th)

►The Packers' scoring average from 2011-12 was the best in franchise history over a two-year span since the team entered the NFL in 1921:

<u>Seasons</u>	Points/Game
1. 2011-12	31.0
2. 2010-11	29.6
3. 1961-62	28.8

► Green Bay has scored on 53 of 127 offensive drives this season, a 41.7 percent scoring efficiency that ranks **No. 5 in the league:**

<u>Team</u>	Scoring Efficiency (2013)
1. Denver	45.1
2. New Orleans	44.4
3. Seattle	44.0
4. San Diego	43.9
5. Green Bay	41.7

PROLIFIC PACKERS

Over the past three-plus seasons, Green Bay has been one of the most productive offenses in the NFL. $\,$

► A glance at where the Packers rank in several offensive categories since 2010:

<u>Team</u>	Points Per Game
1. New England	31.8
2. New Orleans	28.8
3. Green Bay	28.2

<u>Team</u>	30-Point Games
1. New England	37
2. New Orleans	28
3t. Green Bay , Denver	25

<u>Team</u>	40-Point Games
1t. Green Bay	11
1t. New England	11
3. New Orleans	8

<u>Team</u>	Total Touchdowns
1. New England	223
2. New Orleans	203
3. Green Bay	199

<u>Team</u>	Passing Touchdowns
1. New Orleans	150
2. Green Bay	139
3. New England	127

<u>Team</u>	Net Yards Per Game
1. New Orleans	416.5
2. New England	399.9
3. Detroit	387.0
4. Philadelphia	386.7
5. Green Bay	383.6

<u>Team</u>	Net Passing Yards/Game
1. New Orleans	309.7
2. Detroit	287.2
3. New England	276.1
4. Green Bay	275.0
5. Dallas	266.1

► A look at Green Bay's regular-season record **since 2006** by point total:

Points Scored	GB Record Since 2006
30-plus	46-4 (.920)
21-29	24-16-1 (.598)
11-20	6-15 (.286)
10 or less	3-8 (.273)



GOING OVER 50

In the Week 5 win vs. Detroit, WR **Randall Cobb** recorded a 67-yard run in the third quarter, the longest by a Packer since RB Brandon Jackson's 71-yard run at Washington on Oct. 10, 2010.

- ► For the Packers, it marked the second straight game that they had a run of 50-plus yards. In the Week 3 contest at Cincinnati, rookie RB **Johnathan Franklin** registered a 51-yard run in the third quarter, the longest by a Green Bay rookie since RB Samkon Gado's 64-yard TD run vs. Detroit on Dec. 11, 2005.
- ► With Cobb's 67-yard run in Week 5 against the Lions, it marked the first time since 2001 that the Packers posted a run of 50-plus yards in backto-back games in the same season.
- ►In 2001, RB Ahman Green registered a 61-yard run at Minnesota in Week 6 and then followed that up with a 63-yard TD run in the Packers' next game vs. Tampa Bay in Week 8.
- ▶RB **Eddie Lacy** recorded the team's third run of 50-plus yards this season with a 56-yard gain vs. Chicago in Week 9.
- ►The Packers are tied for No. 1 in the NFL with three runs of 50-plus vards this season:

<u>Team</u>	50-Yard Runs
1t. Green Bay	3
1t. Buffalo	3
1t. Chicago	3
1t. Minnesota	3

► Green Bay's three runs of 50-plus yards through 11 games are the most in a season since the team posted four 50-yarders in 2003. That season, RB Ahman Green posted TD runs of 98, 65 and 60 yards and RB Najeh Davenport added a 76-yard TD run.

MAKING GAINS

In the first 11 games this season, Green Bay's offense has been effective when it comes to generating big gains, with 48 plays of 20-plus yards (40 passes and eight runs).

▶ Green Bay ranks No. 2 in the league in total plays of 20-plus yards, tied for No. 5 in 20-yard passes and tied for No. 6 in running plays of 20-plus yards:

<u>Team</u>	Plays of 20-Plus Yards
1. Philadelphia	67
2. Green Bay	55
3. Detroit	52

<u>Team</u>	Pass Plays of 20-Plus Yards
1. Philadelphia	56
2t. Denver, Pittsburgh, Sa	n Diego 47
5t. Green Bay, Detroit	46

<u>Team</u>	Run Plays of 20-Plus Yards
1t. Oakland, San Francisc	15
3. Washington	14
4. Philadelphia	11
5. Seattle	10
6t. Green Bay, Chicago,	New England 8

►The big plays have helped the Packers average 6.26 yards per play so far this season, which ranks No. 2 in the NFL:

<u>Team</u>	Yards Per Play (2013)
 Philadelphia 	6.31
2. Green Bay	6.26
3. San Diego	6.21

►The Packers have finished in the top 10 in yards per play in four of seven seasons under Head Coach Mike McCarthy:

	<u>Season</u>	Yards Per Play/Ranking
-	2006	5.03 (19th)
-	2007	6.02 (2nd)
-	2008	5.55 (11th)
1	2009	5.82 (9th)
1	2010	5.73 (6th)
1	2011	6.56 (2nd)
	2012	5.58 (14th)

FEWER FLAGS ON THE FIELD

After committing 28 penalties over a three-game stretch (Weeks 5-7), the Packers have been flagged for 23 penalties over their last five contests, highlighted by a zero-penalty outing vs. Chicago in Week 9.

► Green Bay is tied for No. 11 in the NFL in penalties this season:

<u>Team</u>	<u>Penalties</u>
1. Indianapolis	44
2. Minnesota	46
3. Miami	47
4. New England	51
5. Pittsburgh	54
6. Carolina	59
7. New Orleans	62
8t. Atlanta, Chicago, Washington	63
11t. Green Bay, San Francisco	64

► The Packers set a 16-game franchise record in 2011 with 76 accepted penalties. The top two 16-game marks in team annals have come under Head Coach Mike McCarthy:

<u>Season</u>	<u>Penalties</u>
1. 2011	76
2. 2010	78
3t. 1983, 2001	80

► Green Bay ranks No. 5 in the NFL in penalties since 2010:

<u>Team</u>	<u>Penalties</u>
1. Atlanta	269
2. Miami	286
3. Indianapolis	293
4. New England	318
5. Green Bay	321

THE DOPE SHEET OF

PACKERS AT LIONS - WEEK 13

NOT IN A GIVING MOOD

Since 2009, Green Bay has turned the ball over 83 times, which ranks No. 2 in the NFL over that span:

<u>Team</u>	Total Giveaways Since 2009
1. New England	80
2. Green Bay	83
3. San Francisco	88
4t. Atlanta, Baltimore	101

- ►Green Bay has 15 giveaways this season, which is tied for No. 10 in the NFI
- ► The three best giveaway seasons in franchise history have come under Head Coach Mike McCarthy's direction:

<u>Season</u>	Total Giveaways
1. 2011	14
2t. 2009, 2012	16
4. 1972	19

► Green Bay has registered 26 zero-turnover games since 2009, which is **tied for No. 2 in the NFL** over that span:

<u>Team</u>	Zero-Turnover Games Since 2009
1. New England	29
2t. Green Bay	26
2t. San Francisco	26
4. Baltimore	22
5t. Atlanta, Houston	19

- ►The Packers are the only team in the NFL to have at least four zero-turnover games each of the past five seasons (2009-13).
- ► Green Bay is 56-17-1 (.764) in the regular season under McCarthy when it doesn't have a giveaway or turns it over just once. A look at the Packers' record by the number of giveaways they have in a game since 2006:

Giveaways In Game	GB Record Since 2006
None	30-5-1 (.847)
One	26-12 (.684)
Two	18-14 (.563)
Three-plus	5-12 (.294)

► A look at Green Bay's giveaway totals each season since 2006 and where that ranked in the NFL:

<u>Season</u>	Giveaways/Ranking
2006	33 (26th)
2007	24 (t-7th)
2008	21 (t-8th)
2009	16 (1st)
2010	22 (10th)
2011	14 (2nd)
2012	16 (t-2nd)

OUTSIDE THE ZONE

Through 11 games this season, the Packers once again find themselves among the league leaders in points outside the red zone.

► Green Bay ranks No. 5 in the NFL in total points outside the red zone this season:

<u>Team</u>	Pts. Outside Red Zone (2013)
1. New Orleans	119
2. Denver	117
3. Philadelphia	116
4. Cincinnati	93
5. Green Bay	87

- ▶In 2012, the Packers ranked No. 1 in the league for the second straight season in scoring (155) and total TDs outside the red zone (17).
- ►In 2011, the Packers led the NFL in both scoring outside the red zone (154 points) and TDs outside the red zone (20).
- ▶ By doing so in 2011 and 2012, the Packers became the **first NFL team** to register back-to-back 150-point seasons outside the red zone since the statistic began to be recorded by STATS LLC in 1995.
- ► Green Bay ranks **No. 1 in the NFL** with 396 points outside the red zone since 2011:

<u>Team</u>	Pts. Outside Red Zone (Since 2011)
1. Green Bay	396
2. New Orleans	382
3. Dallas	330
4. Denver	327
5. San Francisco	301

- ▶The Packers have finished in the top 10 in the league in scoring outside the red zone in five of the last six seasons, checking in at No. 2 in 2007 (150 points), tied for No. 10 in 2008 (103 points) and No. 3 in 2009 (134 points). Green Bay was tied for No. 14 in the league in 2010 with 100 points outside the red zone.
- ►The Packers were joined by the Dallas Cowboys as the **only two teams in the league** to score 100-plus points outside the red zone each of the last six seasons (2007-12).
- ► A look at the top scoring seasons outside the red zone recorded by the Packers **since 1995** (according to STATS LLC):

<u>Season</u> 1. 2012	Points Outside Red Zone 155
2. 2011	154
3. 2007	150
4. 2001	145
5. 1998	141

<u>Season</u>	TDs Outside Red Zone
1. 2011	20
2. 2012	17
3t. 1998, 2001, 2003, 2007, 200	09 16





AT THE HELM

Having led Green Bay to the playoffs in five of his seven seasons as head coach, **Mike McCarthy** is joined by Vince Lombardi and Mike Holmgren as the only coaches to guide the Packers to a Super Bowl win with a victory over Pittsburgh in Super Bowl XLV.

- ► McCarthy joined Pittsburgh's Bill Cowher (2005) as the only Super Bowlwinning coaches to lead their respective teams to three road wins as the No. 6 seed in the postseason en route to a world title.
- ►Including playoffs, McCarthy has an 85-47-1 record since taking over as head coach in 2006, a .643 winning percentage that ranks No. 4 among current NFL head coaches (minimum 50 games):

<u>Coach</u>	Winning Pct.
1. Sean Payton, NO	.661 (76-39)
 Bill Belichick, CLE/NE John Harbaugh, BAL 	.655 (213-112) .654 (68-36)
4. Mike McCarthy, GB	.643 (85-47-1)
5. Mike Tomlin, PIT	.635 (73-42)

► McCarthy's .600 winning percentage in the playoffs (6-4) ranks No. 3 in franchise history:

Coach	Playoff Winning Pct.
1. Vince Lombardi, 1959-67	.900 (9-1)
2. Mike Holmgren, 1992-98	.643 (9-5)
3. Mike McCarthy, 2006-13	.600 (6-4)

► With a win at Minnesota in Week 8, McCarthy moved ahead of Holmgren for the No. 3 spot in team history as far as overall victories:

Coach 1. Curly Lambeau, 1921-49 2. Vince Lombardi, 1959-67 3. Mike McCarthy, 2006-13 4. Mike Holmgren, 1992-98	Overall Wins 212 98 85 84
4. Mike Holmgren, 1992-98 5. Mike Sherman, 2000-05	84 59
J. WIRE SHEITHAII, 2000-03	JJ

► McCarthy won his 75th career game (including playoffs) at Detroit in Week 11 of 2012, tying Kansas City's Andy Reid for the fastest to 75 wins among active NFL head coaches. It is the third fastest in team history:

<u>Coach</u> <u>G</u>	Sames Needed For 75 Wins
1t. Mike McCarthy, GB	114
1t. Andy Reid, PHI/KC	114
3. Mike Shanahan, OAK/DEN/	WAS 119
4. Tom Coughlin, JAX/NYG	140

Coach	Games Needed For 75 Wins
1. Vince Lombardi	102
2. Mike Holmgren	111
3. Mike McCarthy	114
4. Curly Lambeau	117

- ► McCarthy has guided the Packers to four seasons with 11-plus wins (2007, 2009, 2011-12). That is tied with Lombardi (1961-63, 1966) and Holmgren (1995-98) for the **most by a coach in franchise history**.
- ► Since McCarthy took over in 2006, the Packers rank No. 3 in the NFL in regular-season winning percentage:

Team 1. New England 2. Indianapolis	Winning Pct. .780 (96-27) .659 (81-42)
3. Green Bay 4. New Orleans	.639 (81-42) .646 (79-43-1) .634 (78-45)
5. Baltimore	.626 (77-46)

WINNING WAYS

With a win in Week 15 at Chicago in 2012, Green Bay posted its fourth straight 10-win season, tying a franchise record that was done three other times in club annals (1929-32, 1995-98, 2001-04).

► A victory vs. Tennessee in Week 16 brought the Packers' win total to 47 from 2009-12, which ranks second in franchise history:

Seasons	Regular-Season Wins
1. 1995-98	48
2. 2009-12	47
3. 1994-97	46

- ► Green Bay and New England were the only two teams in the league to win at least 10 regular-season games each of the last four seasons (2009-12).
- ► A look at the top regular-season win totals in the league since 2009:

<u>Team</u>	Regular-Season Wins (Since 2009)
1. New England	57
2. New Orleans	53
3. Green Bay	52
4. Baltimore	48
5. Atlanta	47

- ► The Packers were the only NFC team and one of three teams in the league (Baltimore, New England) to make the playoffs each of the past four seasons (2009-12).
- ► Including playoffs, the Packers have won 57 games since 2009, No. 2 in the league over that span:

<u>Team</u>	Total Wins (Since 2009)
1. New England	60
2t. Green Bay	57
2t. New Orleans	57
4. Baltimore	55
5t. Atlanta	48
5t. Pittsburgh	48

► The Packers enter Thursday's contest with a 33-11-1 record over their last 45 regular-season games, a .744 winning percentage that ranks No.
 2 in the NFL over that span behind only New England (35-10, .778).

THE DOPE SHEET

PACKERS AT LIONS - WEEK 13

BUCKLING DOWN

Over the last seven games, Green Bay has allowed its opponents to convert just 31 of 95 opportunities (32.6 percent) on third down, good for **No. 4** in the league over that span:

<u>Team</u>	Third-Down Pct. (Since Week 6)
1. Baltimore	31.8
2. N.Y. Giants	31.9
3. Carolina	32.2
4. Green Bay	32.6
5. N.Y. Jets	32.9

- ► Through Week 5 this season, the Packers ranked No. 26 in the league in third-down defense at 41.8 percent.
- ► With its recent strong play in that area, Green Bay has moved up 16 spots in the NFL rankings to No. 10 in the league on third down:

<u>Team</u>	Third-Down Pct. (2013)
1. Kansas City	29.14
2. Baltimore	31.10
3. Detroit	31.29
4t. Carolina, Tennessee	34.04
6. New Orleans	34.33
7. N.Y. Jets	34.76
8. San Francisco	34.97
9. Cincinnati	35.71
10. Green Bay	36.00

► After allowing the San Francisco 49ers to convert at a 50.0-percent clip in Week 1 (9 of 18), Green Bay's defense has not allowed its opponent to convert at 50.0 percent or better in 10 consecutive games.

TIGHTENING UP AFTER TURNOVERS

In 11 games this season, Green Bay has allowed 40 points off of its 15 turnovers, which ranks **No. 8 in the league**:

<u>Team</u>	Giveaway Points
1. Carolina	16
2. Dallas	19
3. Kansas City	24
4. Indianapolis	30
5. Philadelphia	32
6. Seattle	34
7. San Francisco	35
8. Green Bay	40
9. San Diego	41
10t. New Orleans, Tampa Bay	47

▶ The Packers' average of 2.67 points allowed per giveaway ranks No. 9 in the league this season, a marked improvement from the last two seasons. Green Bay ranked No. 31 in the league in each of the last two seasons with a 4.63-point average in 2012 (74 points on 16 giveaways) and a 3.93-point average in 2011 (55 points on 14 giveaways).

KEEPING THEM OUT

Since defensive coordinator **Dom Capers** joined the staff in 2009, the Packers have been one of the best defenses in the league when it comes to points and touchdowns allowed.

► The Packers rank No. 4 in the league in scoring defense and tied for No. 6 in overall touchdowns allowed since 2009:

<u>Team</u>	Points Allowed/Game
1. San Francisco	17.66
2. Pittsburgh	18.04
3. Baltimore	18.08
4. Green Bay	19.96
5. New England	20.01

<u>Team</u>	Overall TDs Allowed
1. Baltimore	133
2. San Francisco	137
3. Pittsburgh	143
4. Miami	167
5. Cincinnati	168
6t. Green Bay , Seattle	169

► Green Bay's defense has been stingy when it comes to rushing TDs given up, ranking tied for No. 4 in the NFL in that category since '09:

<u>Team</u>	Rushing TDs Allowed
1. Baltimore	39
2. San Francisco	40
3. Pittsburgh	41
4. Green Bay	42
5. New England	44

- ► The Packers have allowed an average of 24.1 points per game this season, which is tied for No. 18 in the league.
- ► The Packers allowed 101 touchdowns from 2009-11, the **fewest** allowed by the team over a three-year span since Green Bay gave up 99 touchdowns from 2001-03.
- ► Green Bay ranked No. 11 in 2012 (21.0 ppg) and No. 19 in 2011 (22.4 ppg).
- ► That came on the heels of a 2010 Super Bowl campaign that saw Green Bay finish No. 2 in the NFL at 15.0 points per game, the team's best scoring-defense mark since its Super Bowl title team of 1996 (13.1 ppg.).
- ► It was the second consecutive top-10 finish in scoring defense for the Packers after they ranked No. 7 in the league in 2009 at 18.6 ppg.
- ► Green Bay is 56-9 (.862) under Head Coach **Mike McCarthy** when it allows 20 or fewer points and 74-21-1 (.776) when it allows less than 30 points. A look at the Packers' regular-season record **since 2006** by points allowed:

Points Allowed	GB Record Since 2006
10 or less	21-1 (.955)
11-20	35-8 (.814)
21-29	18-12-1 (.597)
30-plus	5-22 (.185)

DIFFERENTIAL MAKES A DIFFERENCE

Green Bay has finished in the top 10 in the league in turnover differential each of the past six seasons (2007-12), the only team in the NFL to accomplish that feat over that span. The Packers have a minus-5 turnover differential through 11 games this season.

► A look at where Green Bay ranks in the category since 2009:

<u>Team</u>	Turnover Margin (Since 2009)
1. New England	plus-84
2. Green Bay	plus-60
3. San Francisco	plus-51

- ► Green Bay has won the turnover battle or come out even in 35 of its last 45 games.
- ►The Packers were the **only team in the NFL in 2011** to either win the turnover battle or came out even in the category in every game.
- ► Green Bay ranked **No. 2 in the league** in 2011 with a plus-24 turnover differential, trailing only San Francisco (plus-28). That mark was tied for No. 2 in franchise history. Two of the top five ratios have come under Head Coach **Mike McCarthy**:

<u>Season</u>	<u>Turnover Margin</u>
1. 1943	plus-26
2t. 1941	plus-24
2t. 1965	plus-24
2t. 2009	plus-24
2t. 2011	plus-24

▶ During McCarthy's tenure, the Packers have a 57-6-1 (.898) regularseason record when they come out ahead in the game in turnover ratio, and a 9-27 (.250) mark when they lose the takeaway battle:

Turnover Margin	GB Record Since 2006
minus-3 or worse	0-2 (.000)
minus-2	2-10 (.167)
minus-1	7-15 (.318)
even	13-10 (.565)
plus-1	26-3-1 (.883)
plus-2	14-1 (.933)
plus-3 or better	17-2 (.895)

2013 HONOR ROLL

K Mason Crosby

NFC Special Teams Player of the Week – Week 5 (vs. Detroit) NFC Special Teams Player of the Month – October

RB Eddie Lacy

 $\label{eq:NFL} \textbf{NFL Rookie of the Month} - \textbf{October}$

Pepsi NEXT NFL Rookie of the Week – Week 9 (vs. Chicago)

QB Aaron Rodgers

NFC Offensive Player of the Week – Week 2 (vs. Washington) FedEx Air NFL Player of the Week – Week 2 (vs. Washington)

RB James Starks

FedEx Ground NFL Player of the Week – Week 2 (vs. Washington)

TAKE IT AWAY NOW

Since Head Coach **Mike McCarthy** took over in 2006, Green Bay has been one of the most productive teams in the league when it comes to taking the ball away from its opponents.

►This season, Green Bay has recorded 10 takeaways in 11 games. The Packers have generated 231 takeaways since '06, No. 3 in the league over that span:

<u>Team</u>	Total Takeaways Since 2006
1. Chicago	269
2. New England	252
3. Green Bay	232
4. Arizona	226
5t. Baltimore, N.Y. Giar	nts 223

► Since **Dom Capers** took over as defensive coordinator in 2009, the Packers have posted at least 32 takeaways in three of four seasons (2009-11):

<u>Team</u>	Total Takeaways Since 2009
1t. Chicago	160
1t. New England	160
3. N.Y. Giants	147
4. Green Bay	142
5. San Francisco	139

- ► Green Bay's takeaway total of 110 from 2009-11 was the best three-year mark by the club since it generated 116 turnovers from 2001-03.
- ► The Packers have a **55-13 record** (.809) when they record **at least two takeaways** in a game under McCarthy. A look at the Packers' record by the number of takeaways they have had in a game since 2006:

Takeaways In Game	GB Record Since 2006
None	3-15 (.167)
One	21-15-1 (.581)
Two	24-7 (.774)
Three-plus	31-6 (.838)

- ► Since 2008, the Packers have registered at least 100 takeaway points in four of five seasons. The lone exception was in 2012, when Green Bay registered 53 takeaway points. Green Bay has 23 takeaway points this season.
- ► A glance at the top takeaway point totals in the league since 2008:

<u>Team</u>	Takeaway Points (Since 2008)
1. New England	642
2. Green Bay	570
3. Baltimore	559
4. New Orleans	555
5. Chicago	552

► The Packers have finished in the top five in the league in takeaway points in four of the last five seasons, checking in at No. 1 in 2008 (124 points), tied for No. 1 in 2009 (141 points), No. 5 in 2010 (111 points) and No. 5 in 2011 (118 points).

THE DOPE SHEET (Y

PACKERS AT LIONS - WEEK 13

AMONG THE LEADERS

QB **Aaron Rodgers**, who is currently sidelined with a fractured collarbone, missed his first games due to injury in Weeks 10-12 since missing the Week 15 contest at New England in 2010.

► Rodgers once again finds himself among the league leaders in several categories this season:

Quarterback	Passer Rating
1. Nick Foles, PHI	128.0
2. Peyton Manning, DEN	114.5
3. Aaron Rodgers, GB	108.0
4. Drew Brees, NO	107.3
5. Philip Rivers, SD	106.6

<u>Quarterback</u>	Yards/Attempt
1. Nick Foles, PHI	9.59
2. Aaron Rodgers, GB	8.84
3. Russell Wilson, SEA	8.59
4. Philip Rivers, SD	8.52
5. Peyton Manning, DEN	8.36

<u>Quarterback</u>	Completion Pct.
1. Philip Rivers, SD	70.8
2. Peyton Manning, DEN	68.5
3. Drew Brees, NO	68.3
4. Matt Ryan, ATL	67.0
5. Aaron Rodgers, GB	66.9

<u>Quarterback</u>	TD/INT Ratio
1. Nick Foles, PHI	(16/0)
2. Peyton Manning, DEN	5.14 (36.7
3. Case Keenum, HOU	4.00 (8/2)
4. Aaron Rodgers, GB	3.75 (15/4)
5t. Sam Bradford, STL	3.50 (14/4)
5t. Drew Brees, NO	3.50 (28/8)

Quarterback	Yards/Completion
1. Nick Foles, PHI	15.09
2. Russell Wilson, SEA	13.42
3. Aaron Rodgers, GB	13.20
4. Case Keenum, HOU	13.19
5. Colin Kaepernick, SF	12.78

<u>Quarterback</u>	Interception Pct.
1. Nick Foles, PHI	0.00
2. Case Keenum, HOU	1.25
3. Alex Smith, KC	1.26
4. Mike Glennon, TB	1.49
5. Sam Bradford, STL	1.53
6. Peyton Manning, DEN	1.57
7. Aaron Rodgers, GB	1.59

► Rodgers led the league in passer rating (108.0) for the second consecutive season in 2012, becoming the first QB to do so since Peyton Manning led the NFL in the category in three straight seasons (2004-06).

► Rodgers' combined passer rating of 114.9 from 2011-12 was the best two-season passer rating in NFL history (min. 700 att.):

<u>Quarterback</u>	Passer Rating
1. Aaron Rodgers, GB, 2011-12	114.9
2. Peyton Manning, IND, 2004-05	113.0
3. Aaron Rodgers, 2010-11	112.1

► With 39 TD passes on the season in 2012, Rodgers now has two of the top three single-season totals in franchise annals:

<u>Quarterback</u>	Passing TDs
1. Aaron Rodgers, 2011	45
2t. Aaron Rodgers, 2012	39
2t. Brett Favre, 1996	39

- ▶ Rodgers threw 25 TD passes in the first nine games last season, the second straight year he had thrown 25-plus TDs in the opening nine contests. He was the **first quarterback in NFL history** to post 25-plus TD passes in his team's first nine games in two different seasons (28 TD passes in 2011).
- ► The Packers have averaged 28.15 points per game in Rodgers' 86 career regular-season starts, No. 1 among QBs since 1950 (min. 50 starts):

<u>Quarterback</u>	Points Per Game
1. Aaron Rodgers, GB	28.15
2. Tom Brady, NE	27.90
3. Norm Van Brocklin, LA/PHI	27.14

► A look at where Rodgers ranks in several categories **since 2011** (min. 1,000 attempts):

<u>Quarterback</u> 1. Aaron Rodgers, GB	Passer Rating 113.6
2. Peyton Manning, DEN	109.6
3. Drew Brees, NO	104.4

<u>Quarterback</u>	Touchdowns
1. Drew Brees, NO	117
2. Aaron Rodgers, GB	99
3. Tom Brady, NE	90

<u>Quarterback</u>	Yards/Attempt
1. Aaron Rodgers, GB	8.55
2. Peyton Manning, DEN	8.15
3. Drew Brees, NO	8.10

<u>Quarterback</u>	Completion Pct.
1. Peyton Manning, DEN	68.6
2. Aaron Rodgers, GB	67.6
3. Drew Brees, NO	67.4

<u>Quarterback</u>	TD/INT Ratio
1. Aaron Rodgers, GB	5.50 (99/18)
2. Peyton Manning, DEN	4.06 (73/18)
3. Tom Brady, NE	3.33 (90/27)



A RATINGS SUCCESS

Since taking over as the starter in 2008 (86 starts), **QB Aaron Rodgers** has posted more 100-plus passer rating games (min. 15 attempts) than any other quarterback in the league:

Quarterback	100-Rating Games (Since '08)
1. Aaron Rodgers, GB	51
2. Drew Brees, NO	50
3. Philip Rivers, SD	44

➤ Rodgers' 43 games with a 100-plus rating in his first 75 career starts **set** an **NFL record** among QBs whose careers started since 1970:

Quarterback	100-Rating Ga	mes (First 75 Starts)
1. Aaron Rodgers,	GB	43
2. Tony Romo, DAL		40
3. Philip Rivers, SD		36

- ► Rodgers posted a 100-plus passer rating in 12 consecutive games (Games 1-12) in 2011, a streak that **topped the NFL single-season mark** of nine set by Colts QB Peyton Manning in 2004.
- ► A look at where Rodgers' ranks in the NFL since 2011 (min. 15 att.):

Quarterback	100-rating games
1t. Aaron Rodgers, GB	26
1t. Drew Brees, NO	26
3. Tom Brady, NE	24

<u>Quarterback</u> 1. Aaron Rodgers, GB	130-rating games 11
2. Drew Brees, NO	8
3. Peyton Manning, DEN	7

PICKING UP YARDS

QB **Aaron Rodgers** once again finds himself among the league leaders in yards per attempt, with his 8.84-yard average checking in at **No. 2 in the league this season**.

► Rodgers ranks No. 3 in the category in NFL history (min. 1,500 attempts):

Quarterback	Yards/Attempt (Career)
1. Otto Graham, CLE	8.63
2. Sid Luckman, CHI	8.42
3. Aaron Rodgers, GB	8.19

- ▶ Rodgers has finished in the top 10 in the category each season since he became the starter in 2008, one of only two QBs (Texans QB Matt Schaub) in the league to do so over that span. Rodgers finished in the top five in every season but one (9th in 2008).
- ► Rodgers posted a career-best average of 9.25 yards per attempt in 2011, the fourth-best single-season mark by an NFL quarterback since the merger behind only Rams QB Kurt Warner (9.88 in 2000), Falcons QB Chris Chandler (9.65 in 1998) and Raiders QB Ken Stabler (9.41 in 1976).
- ► In 86 career starts, Rodgers has posted an average of 8.00 yards per attempt or better in 49 of those games (min. 15 attempts). The Packers have a 40-9 record (.816) in those contests.

TAKING HIS PLACE AMONG THE GAME'S BEST

Rodgers surpassed the 1,500-attempt plateau for his career in 2010, the benchmark to qualify for passer rating in the NFL record book.

▶ Rodgers has completed 1,920 of 2,916 passes (65.8 percent) in his career for 23,879 yards and 186 touchdowns with 50 interceptions for a 105.2 passer rating in the regular season, No. 1 in NFL history:

<u>Quarterback</u>	Career Passer Rating
1. Aaron Rodgers, GB	105.2
2. Steve Young, TB/SF	96.8
3. Peyton Manning, IND/DEN	96.7
4. Tom Brady, NE	95.9
5. Tony Romo, DAL	95.8

- ► With his league-leading 108.0 passer rating last season, Rodgers became only the **second quarterback in NFL history** to register four straight 100-plus passer rating seasons, joining 49ers QB Steve Young (1991-94).
- ►With 4,295 passing yards in 2012, Rodgers brought his total in five seasons as a starter to 21,332. That ranks **No. 1 in NFL history** for the most passing yards by a QB in his first five seasons as a starter, topping the previous mark held by Peyton Manning (20,618, 1998-2002).
- ►In 86 career regular-season starts, Rodgers has eclipsed the century mark in passer rating 51 times and recorded 31 games of 300-plus vards.
- ►Where Rodgers ranks among active NFL quarterbacks since he took over as the starter in 2008 (min. 1,000 attempts):

	,
Quarterback 1. Drew Brees, NO 2. Philip Rivers, SD 3. Aaron Rodgers, GB	Passing Yards 28,377 24,584 23,550
Quarterback 1. Drew Brees, NO 2. Aaron Rodgers, GB 3. Philip Rivers, SD	<u>Passing TDs</u> 218 185 167
Quarterback 1. Aaron Rodgers, GB 2. Drew Brees, NO 3. Peyton Manning, IND/DEN	Passer Rating 105.8 101.2 100.5
Quarterback 1. Aaron Rodgers, GB 2. Philip Rivers, SD 3. Drew Brees, NO	Yards/Attempt 8.24 8.16 7.94
Quarterback 1. Tom Brady, NE 2. Aaron Rodgers, GB 3. Alex Smith, SF/KC	INT Percentage 1.6 1.7 2.1
Quarterback 1. Drew Brees, NO 2. Aaron Rodgers, GB 3. Philip Rivers, SD	25-Yard Passes 226 207 195
Quarterback 1. Michael Vick, PHI 2. Cam Newton, CAR 3. Aaron Rodgers, GB	Rushing Yards 2,000 1,826 1,510

TAKING CARE OF THE BALL

Since taking over as the starter in 2008, QB **Aaron Rodgers** has been one of the best in the league when it comes to limiting interceptions.

► Rodgers has thrown just 49 interceptions as a starter. His career INT percentage of 1.71 (50 INTs on 2,916 attempts) ranks No. 1 in NFL history (min. 1,500 attempts):

<u>Quarterback</u>	Career INT Pct.
1. Aaron Rodgers, GB	1.71
2. Tom Brady, NE	2.04
3. Neil O'Donnell, PIT/NYJ/CIN/TEN	2.11

▶ Rodgers also ranks **No. 1 in league annals** in career TD/INT ratio:

<u>Quarterback</u>	TD/INT Ratio
1. Aaron Rodgers, GB	3.72 (186/50)
2. Tom Brady, NE	2.70 (351/130)
3. Steve Young, TB/SF	2.17 (232/107)

- ► At the time of Rodgers' 150th career TD pass (Week 7 last season), he had thrown just 42 career INTs. That easily bested Dolphins QB Dan Marino's **NFL record** of 69 INTs at the time of his 150th career TD pass.
- ► Rodgers holds two of the three lowest interception-percentage marks (min. 200 attempts) in a season in team history:

<u>Quarterback</u>	Season INT Pct.
1t. Aaron Rodgers, 2011	1.20 (6 INTs, 502 att.)
1t. Bart Starr, 1966	1.20 (3 INTs, 251 att.)
3. Aaron Rodgers, 2009	1.29 (7 INTs, 541 att.)

▶Rodgers leads the NFL with 47 zero-INT games (min. 15 att.) since 2008:

<u>Quarterback</u>	Zero-INT Games
1. Aaron Rodgers, GB	47
2. Tom Brady, NE	44
3. Joe Flacco, BAL	43

- ▶Rodgers saw his streak of 41 straight regular-season starts without a two-INT game come to an end in Week 3 at Cincinnati, the longest streak by an NFL QB since the 1970 AFL-NFL merger. The previous record was 27 straight games by QB Neil O'Donnell from 1997-99.
- ►In Week 1 at San Francisco, Rodgers' streak of 159 consecutive passing attempts in the regular season without an interception came to an end. It is tied for the fourth-longest streak in team history.

HITTING HIS MARK

QB **Aaron Rodgers** completed 371 of 552 passes last season, a 67.2 completion percentage that ranked **No. 3 in the league**.

► Rodgers set a single-season franchise record with his 68.3 completion percentage (343-502) in 2011. He holds the top two and three of the top four single-season marks in team annals:

Quarterback 1. Aaron Rodgers, 2011 2. Aaron Rodgers, 2012	Completion Pct. 68.3 67.2
3. Brett Favre, 2007 4. Aaron Rodgers, 2010	66.5 65.7
5. Brett Favre, 2003	65.3

► Rodgers ranks **No. 2 in NFL history** in career completion percentage (min. 1,500 attempts), connecting on 1,920 of 2,916 attempts:

<u>Quarterback</u>	Career Completion Pct.
1. Chad Pennington, NYJ/MIA	66.05
2. Aaron Rodgers, GB	65.84
3. Drew Brees, SD/NO	65.80

► Rodgers finished last season with 371 completions, one shy of the single-season franchise mark:

<u>Quarterback</u>	Completions
1. Brett Favre, 2005	372
2. Aaron Rodgers, 2012	371
3. Brett Favre, 1994	363

► In Week 3 at Cincinnati, Rodgers moved past Bart Starr (1,808) for No. 2 on the all-time franchise list behind only Brett Favre (5,377).

THIRD DOWN IS THE CHARM

In the Week 8 win at Minnesota, QB **Aaron Rodgers** posted a perfect 158.3 passer rating on third down for the third time in his career, connecting on all 10 of his passes for 172 yards and two TDs.

► A glance at where Rodgers ranks on third down in several categories since 2009 (min. 250 attempts):

Passer Rating 111.7 104.6 104.6
TD/INT Ratio 8.33 (50/6) 4.60 (46/10) 2.92 (38/13)
<u>Yards/Attempt</u> 9.20 8.44 8.36
25-Yard Passes 61 58 54

- ► Rodgers has completed 43 of 69 passes for 618 yards and three TDs with two INTs for a 93.8 passer rating on third down this season.
- ▶In 2012, Rodgers threw for 1,298 yards and nine TDs with one INT on 92-of-144 passing (63.9 percent) on third down. He ranked No. 1 in the league in third-down passer rating (110.8), No. 1 in yards per attempt (9.01) on third down and No. 2 in 25-yard passes (15) on third down.
- ▶In '09, Rodgers ranked No. 1 in the NFL with a 133.5 rating. No other quarterback in the league threw for as many yards (1,710) or touchdowns (14) on third down as Rodgers, and his passer rating was the best in the NFL since Kurt Warner's 137.3 rating in 1999 with St. Louis.
- ► In 86 career regular-season starts, Rodgers has posted a 100-plus passer rating on third down in 48 of those contests.





COOL UNDER FIRE

For just the third time as a starter and the first time since Dec. 27, 2009, vs. Seattle, QB **Aaron Rodgers** posted a perfect 158.3 passer rating against the blitz against the Vikings in Week 8.

- ► Rodgers completed all five of his passes for 109 yards and a TD against the blitz (when a defender not lined up on the line of scrimmage rushes the QB, or more than four players rush the QB) for the perfect rating.
- ► A look at where Rodgers ranked in three categories against the blitz in **2012** (min. 60 attempts):

Quarterback 1. Robert Griffin III, WAS 2. Alex Smith, SF 3. Tom Brady, NE 4. Aaron Rodgers, GB	Passer Rating 142.9 127.4 119.5 117.4
Quarterback 1. Tom Brady, NE 2. Aaron Rodgers, GB 3t. Andy Dalton, CIN; Peyton Mannin	Passing TDs 15 14 g, DEN 11
Quarterback1. Robert Griffin III, WAS2. Aaron Rodgers, GB3. Alex Smith, SF	12.9 11.0 10.3

- ►In 86 career starts, Rodgers has posted a 100-plus passer rating against the blitz 43 times (31-12 record in those games). That includes 23 games with a 125-plus rating.
- ►In eight games this season, Rodgers has a 101.6 rating against the blitz, connecting on 33 of 60 passes for 553 yards and four TDs with one INT.
- ►A glance at where some of Rodgers' numbers against the blitz rank among active quarterbacks **since 2009** (according to STATS LLC, min. 300 attempts, does not include Week 12 stats from 2013):

<u>Quarterback</u>	Passer Rating
1. Aaron Rodgers, GB	113.0
2. Tom Brady, NE	104.7
3. Drew Brees, NO	103.3
<u>Quarterback</u>	TD Percentage
1. Aaron Rodgers, GB	7.6
2. Peyton Manning, IND/DEN	6.8
3. Eli Manning, NYG	6.5
<u>Quarterback</u>	Yards/Attempt
1. Aaron Rodgers, GB	9.52
2. Philip Rivers, SD	8.81
3. Drew Brees, NO	8.45
<u>Quarterback</u>	25-Yard Passes
1. Aaron Rodgers, GB	69
2. Philip Rivers, SD	66
3. Eli Manning, NYG	65

▶In 2011, Rodgers ranked **No. 1 in the NFL** against the blitz with a 131.4 passer rating (85 of 125, 1,500 yards, 11 TDs, two INTs). He also led the league with an average of 12.0 yards per attempt vs. the blitz.

►The top seasons against the blitz in the NFL since 1993 (according to STATS LLC):

<u>Quarterback</u>	Passer Rating
1. Robert Griffin III, WAS, 2012	142.9
2. Peyton Manning, IND, 2004	136.8
3. Aaron Rodgers, GB, 2011	131.4
<u>Quarterback</u>	Yards/Attempt
1. Aaron Rodgers, GB, 2011	12.00
 Aaron Rodgers, GB, 2011 Robert Griffin III, WAS, 2012 	12.00 10.57

IN THE ZONE

- QB **Aaron Rodgers** has been one of the most efficient signal-callers in the league in the red zone since taking over as the starter, and he is having another strong season in 2013 in that area, connecting on 24 of 37 passes for 152 yards and 10 TDs with no INTs.
- ► A glance at where some of Rodgers' numbers inside the 20 rank this season (min. 20 attempts):

Quarterback	Red-Zone Rating
1. Peyton Manning, DEN	127.8
2. Nick Foles, PHI	121.9
3. Aaron Rodgers, GB	112.8

Quarterback	Completion Pct.
1. Peyton Manning, DEN	79.4
2. Nick Foles, PHI	70.0
3. Aaron Rodgers, GB	64.9

- ► Among QBs with 50-plus attempts, Rodgers ranked No. 2 in the NFL in red-zone rating last season (109.9), No. 2 in 2011 (107.0), No. 3 in 2010 (107.4), No. 4 in 2009 (107.7) and No. 2 in 2008 (106.8).
- ► A look at where Rodgers ranks among active quarterbacks (min. 200 attempts) in three red-zone categories **since 2008**:

<u>Quarterback</u> 1. Aaron Rodgers, GB	Red-Zone Rating 108.2
2. Peyton Manning, IND/DEN	108.0
3. Drew Brees, NO	101.7

<u>Quarterback</u>	Red-Zone TDs
1. Drew Brees, NO	141
2t. Aaron Rodgers, GB	118
2t. Peyton Manning, DEN	118

<u>Quarterback</u>	TD/INT Ratio (min. 30 TDs)
1. Aaron Rodgers, GB	59.00 (118/2)
2. Peyton Manning, IND/DEN	29.50 (118/4)
3t. Jason Campbell, WAS/OAK/	CHI/CLE 23.00 (46/2)
3t. Alex Smith, SF/KC	23.00 (46/2)

►In 86 career starts, Rodgers has posted a 100-plus rating in the red zone in 52 of those games.

BIG-PLAY WAYS

WR **Jordy Nelson** leads the team in all three receiving categories this season with 61 receptions for 947 yards (15.5 avg.) and seven TDs. He ranks No. 8 in the NFL in receiving yards:

<u>Player</u>	Receiving Yards
1. Calvin Johnson, DET	1,198
2. Antonio Brown, PIT	1,044
3. A.J. Green, CIN	1,020
4. Andre Johnson, HOU	1,002
5. Josh Gordon, CLE	988
6. DeSean Jackson, PHI	985
7. Demaryius Thomas, DEN	955
8. Jordy Nelson, GB	947
9. Jimmy Graham, NO	946
10. Brandon Marshall, CHI	945

▶ Nelson is tied for No. 10 in the NFL this season with his seven TD grabs:

<u>Player</u>	Receiving TDs
1t. Jimmy Graham, NO	11
1t. Calvin Johnson, DET	11
3t. Demaryius Thomas, DEN	10
3t. Julius Thomas, DEN	10
5t. Wes Welker, DEN	9
5t. Brandon Marshall, CHI	9
7t. Dez Bryant, DAL	8
7t. Vernon Davis, SF	8
7t. Larry Fitzgerald, ARI	8
10t. Jordy Nelson, GB; five others	7

▶ Nelson **leads the league** with 14 catches of 25-plus yards this season:

<u>Player</u>	25-Yard Catches
1. Jordy Nelson, GB	14
2t. DeSean Jackson, PHI	13
2t. Demaryius Thomas, DEN	13

▶ Nelson ranks No. 4 in the NFL in 25-yard catches since 2011:

<u>Player</u>	25-Yard Catches
1. Calvin Johnson, DET	46
2t. Vincent Jackson, SD/TB	38
2t. Demaryius Thomas, DEN	38
4. Jordy Nelson, GB	36
5. A.J. Green, CIN	35

▶A look at the top seasons by a Packer since 1994 (according to STATS):

<u>Player</u>	25-Yard Catches
1t. Greg Jennings, 2010	16
1t. Jordy Nelson, 2011	16
3t. Robert Brooks, 1995	14
3t. Javon Walker, 2004	14
3t. Jordy Nelson, 2013	14

▶ Nelson is tied for No. 4 in the NFL in TD catches since 2011:

<u>Player</u>	Receiving TDs
1. Calvin Johnson, DET	32
2t. Jimmy Graham, NO	31
2t. Rob Gronkowski, NE	31
4t. Jordy Nelson, GB	29
4t. Dez Bryant, DAL	29

▶ Nelson ranks No. 3 in the NFL in TD catches at home since 2011:

<u>Player</u>	Receiving TDs (Home)
1. Jimmy Graham, NO	20
2. Rob Gronkowski, NE	18
3. Jordy Nelson, GB	17

- ▶In his last 19 games played at Lambeau Field, Nelson has caught at least one TD pass in 11 of those contests. In 2011, he became the **first NFL player** to catch a TD pass in all eight of his team's home games since the league went to a 16-game schedule in 1978.
- ► Among players with 40-plus receptions this season, Nelson ranks No. 6 in the NFL with his average of 15.5 yards per catch:

<u>Player</u>	Receiving Avg.
1. Josh Gordon, CLE	18.30
2. Calvin Johnson, DET	18.15
3. Torrey Smith, BAL	17.90
4. DeSean Jackson, PHI	16.98
Michael Floyd, ARI	15.53
6. Jordy Nelson, GB	15.52

► Since 2011, Nelson has averaged 16.6 yards per catch, No. 4 in the league among players with 125-plus receptions:

<u>Player</u>	Receiving Avg.
1. Vincent Jackson, SD/TB	17.8
2. Torrey Smith, BAL	17.4
3. Calvin Johnson, DET	17.1
4. Jordy Nelson, GB	16.6
5. DeSean Jackson, PHI	16.4

- ▶In Week 6 of 2011 vs. St. Louis, Nelson moved into a tie for the No. 2 spot in team history for the most 80-yard TD catches with the third of his career. WR Greg Jennings holds the career franchise mark with four.
- ► With three TD grabs of 80-plus yards during his career, Nelson is tied for No. 2 among active NFL players:

<u>Player</u>	80-Yard TD Catches
1. Greg Jennings, GB/MIN	4
2t. Jordy Nelson, GB	3
2t. Mike Wallace, PIT/MIA	3
2t. Julio Jones, ATL	3



JONES JOINS SELECT COMPANY

WR **James Jones** led the league with 14 touchdown catches last season, becoming the first Packer to lead the NFL in TD catches in a season since WR Sterling Sharpe did so with a franchise-record 18 in 1994.

► A look at the top receiving-TD totals in the league last season:

<u>Player</u>	Receiving TDs
1. James Jones, GB	14
2. Eric Decker, DEN	13
3. Dez Bryant, DAL	12
4t. A.J. Green, CIN	11
4t. Rob Gronkowski, NE	11
4t. Brandon Marshall, CHI	11

▶Jones' 2012 season total is tied for No. 4 in franchise history:

<u>Player</u>	Receiving TDs
1. Sterling Sharpe, 1994	18
2. Don Hutson, 1942	17
3. Jordy Nelson, 2011	15
4t. Antonio Freeman, 1998	14
4t. James Jones, 2012	14

➤ Since the start of 2012, Jones has caught 16 TD passes, which is **tied for No. 6 in the league** over that span:

<u>Player</u>	Receiving TDs
1t. Dez Bryant, DAL; Jimmy Graham, NO;	20
Brandon Marshall, CHI; Demaryius Thomas,	DEN
5. A.J. Green, CIN	17
6t. James Jones, GB; Eric Decker, DE	N 16
Calvin Johnson, DET	

- ▶ In Green Bay's Week 6 win last season at Houston, Jones caught two TD passes for the third consecutive game. By doing so, he joined WR Don Hutson (Nov. 14-Dec. 5, 1943) as the **only two players in franchise history** to catch two TD passes in three straight games, according to the Elias Sports Bureau.
- ▶ Jones' seven TD catches through the first six games last season were the most by a Packer in the opening six games since WR Billy Howton caught eight TD passes in the first six games in 1956.
- ▶ In the Packers' win over the Redskins this season in Week 2, Jones posted career highs in catches (11) and receiving yards (178), including nine receptions for 152 yards in the first half alone.
- ▶ Jones became just the **fifth player in franchise history** to post 11-plus catches and 175-plus receiving yards in a game (Don Hutson did so twice):

<u>Player</u>	Catches/Yards
Don Hutson, vs. CleR, 10/18/42	13/209
Don Hutson, vs. Card-Pitt, 10/8/44	11/207
James Lofton, at Den., 10/15/84	11/206
Don Beebe, vs. SF, 10/14/96	11/220
Javon Walker, at Ind., 9/26/04	11/200
James Jones, vs. Was., 9/15/13	11/178

BIG-PLAY JAMES

In Green Bay's loss to Chicago in Week 9, RB **James Starks** scored on a 32-yard TD run, matching his career-long TD run (32 yards vs. Washington this season in Week 2).

- ▶ For Starks, it marked his second straight game that he posted a TD run of 25-plus yards (25-yard TD at Minnesota in Week 8). He became the first Packer to accomplish that feat since RB Ryan Grant did so in Weeks 16-17 of 2007.
- ▶It was Starks' third scoring run of 25-plus yards over a four-game span. According to the Elias Sports Bureau, Starks is the first player in franchise history to have three TD runs of 25-plus yards over a fourgame span in the same season.
- ► Starks leads the NFL this season with three TD runs of 20-plus yards:

<u>Player</u>	20-Yard TD Runs
1. James Starks, GB	3
2t. Matt Forté, CHI	2
2t. LeSean McCoy, PHI	2
2t. Knowshon Moreno, DEN	2
2t. Alfred Morris, WAS	2
2t. Adrian Peterson, MIN	2

► Starks has rushed for 325 yards and a career-high three TDs on 56 carries (5.8 avg.) this season.

JUMPING RIGHT IN

With veteran WR James Jones sidelined in Weeks 7-8 due to a knee injury sustained at Baltimore in Week 6, second-year wideout **Jarrett Boykin** stepped into a starting role and made the most of the increased playing time.

- ▶ Boykin got his first NFL start in Week 7 vs. Cleveland and posted thencareer highs for receptions (eight) and receiving yards (103), adding the first TD grab of his career when he hauled in a 20-yard pass from QB Aaron Rodgers in the fourth quarter.
- ▶ Boykin became the first undrafted player to register a 100-yard receiving game for the Packers since WR Ruvell Martin did so in 2006.
- ▶ Boykin ranks No. 9 in the NFL in receiving yards since Week 7:

<u>Player</u>	Rec. Yards/Since Week 7
1. Calvin Johnson, DET	861
2. Harry Douglas, ATL	614
3. Josh Gordon, CLE	559
4. A.J. Green, CIN	556
5. Antonio Brown, PIT	546
6. Andre Johnson, HOU	507
7. Vincent Jackson, TB	482
8. Brandon Marshall, CHI	480
9. Jarrett Boykin, GB	470
10t. Jordy Nelson, GB	463
10t. Pierre Garcon, WAS	463

▶ Boykin and WR Jordy Nelson are the only two players on the team to have two eight-catch games this season.

THE DOPE SHEET

PACKERS AT LIONS - WEEK 13

MASTERFUL PERFORMANCES

By clearing the 150-punt mark for his career in 2012, P **Tim Masthay** qualified in the franchise record books for career gross punting average. He ranks **No. 1 in team history**:

<u>Player</u>	Career Punting Avg.
1. Tim Masthay, 2010-13	44.2
2. Craig Hentrich, 1994-97	42.8
3. Dick Deschaine, 1955-57	42.6

- ► Masthay has posted a gross average of 44.1 yards (No. 24 in the league) and a 39.8-yard net average (No. 17 in the NFL) this season.
- ▶In 2012, Masthay posted a 43.5-yard gross average, a 38.9-yard net average and placed 30 of his 70 punts inside the 20 (tied for No. 7 in the NFL) in 2012.
- ►In 2012, Masthay matched the team record for the most punts inside the 20 in a season (since 1976):

<u>Player</u> 1t. Tim Masthay, 2012	Punts Inside 20 30
1t. Sean Landeta, 1998	30
3. Craig Hentrich, 1996	28
4t. Craig Hentrich, 1995, 1997	26
4t. Josh Bidwell, 2002	26

► Masthay also set a team record last season for net punting average (since 1976). He now holds the top three marks in franchise history:

Player 1. Tim Masthay, 2012 2. Tim Masthay, 2011 3. Tim Masthay, 2010 4. Jon Byan, 2007	Net Punting Avg. 38.93 38.56 37.65
4. Jon Ryan, 2007	37.60
5. Sean Landeta, 1998	37.09

►With four punts inside the 20 vs. Chicago in Week 9, Masthay moved into sole possession of the No. 2 spot in franchise history for the most career punts inside the 20 (since 1976):

<u>Player</u> 1. Craig Hentrich, 1994-97 2. Tim Masthay, 2010-13 3. Josh Bidwell, 2000-03	Punts Inside 20 104 94 85
3. Josh Bidwell, 2000-03	85
4. David Beverly, 1975-80	79

RACKING UP POINTS

K **Mason Crosby** has connected on 25 of 29 field goals (86.2 percent) this season, with his first miss coming in Week 6 at Baltimore on a 44-yard attempt.

- ► Crosby made his first 10 field goals to start the season, the second-best start of his career behind only his streak of 16 straight FGs to start the 2011 season.
- ▶ Dating back to 2012, Crosby had made 14 consecutive field goals in the regular season before the miss against the Ravens, which is tied for the fourth-longest streak in team history.

► A look at the longest FG streaks in team annals:

<u>Player</u>	Consec. FGs Made
1. Mason Crosby, 2010-11	23
2. Chris Jacke, 1993	17
3. Chris Jacke, 1989-90	15
4t. Mason Crosby, 2012-13	14
4t. Ryan Longwell, 2002; 2002-03	3 14

► Crosby connected on a 57-yard FG at the Giants in Week 11, the longest FG outdoors in franchise history and the longest in MetLife Stadium history. He has now kicked the four longest field goals in team annals:

<u>Player</u> <u>Lo</u>	ngest FG
1. Mason Crosby, at Min., 10/23/11	58
2. Mason Crosby, at NYG, 11/17/13	57
3t. Mason Crosby, at Phi., 9/12/10	56
3t. Mason Crosby, at Atl., 10/9/11	56

- ► Crosby tied a single-game franchise record with five made FGs vs. Detroit in Week 5, matching Jacke (two games with five FGs) and Longwell (one game).
- ► Crosby followed that up with four made FGs at Baltimore in Week 6, giving him nine FGs in a two-game span. That is the **most by a Green Bay kicker over a two-game span** in franchise history.
- ► Crosby has 104 points this season (25 FGs, 29 extra points), which is **tied for No. 2 in the NFL** this season among kickers.

<u>Kicker</u>	Points (2013)
1. Stephen Gostkowski, NE	108
2t. Mason Crosby, GB	104
2t. Steven Hauschka, SEA	104

- ► Crosby went over the 100-point mark for the season on Sunday vs. Minnesota, giving him seven 100-point seasons in his career (2007-13). He trails only Ryan Longwell (eight, 1997-2004) for the franchise record.
- ► With 14 points against the Vikings in Week 8, Crosby moved past WR Don Hutson for the No. 2 spot on the all-time franchise scoring list.

<u>Player</u>	Career Points
1. Ryan Longwell, 1997-2004	1,054
2. Mason Crosby, 2007-13	866
3. Don Hutson, 1935-45	823
4. Chris Jacke, 1989-96	820
5. Paul Hornung, 1957-62, 1964-66	760

- ► Crosby reached the 800-point mark for his career in his 100th regularseason game (Week 5 vs. Detroit this season), the **fastest to 800 points in franchise history** (Longwell, 107 games).
- ▶ Crosby ranks No. 2 in NFL history for the most points scored by a player in his first seven seasons in the NFL:

<u>Player</u>	Points (First 7 Seasons)
1. Mike Vanderjagt, IND, 1998	-2004 874
2. Mason Crosby, GB, 200	07-13 866
3. Stephen Gostkowski, NE, 20	006-12 865



CLAY FINDS HIS WAY TO THE QUARTERBACK

LB **Clay Matthews** ranked No. 5 in the league last season with 13.0 sacks, despite missing four games due to a hamstring injury:

<u>Player</u>	Sacks (2012)
1. J.J. Watt, HOU	20.5
2. Aldon Smith, SF	19.5
3. Von Miller, DEN	18.5
4. Cameron Wake, MIA	15.0
5. Clay Matthews, GB	13.0

- ► Matthews has finished in the top five in the league in sacks in two of the last three seasons (No. 4 in 2010 with 13.5 sacks).
- ► Matthews has registered 48.5 sacks since entering the NFL in 2009, which ranks **No. 6 in the league** over that span:

<u>Player</u>	Sacks (Since 2009)
1. Jared Allen, MIN	64.5
2. DeMarcus Ware, DAL	62.5
3. Tamba Hali, KC	53.0
4. Robert Mathis, IND	52.5
5. Cameron Wake, MIA	49.5
6. Clay Matthews, GB	48.5

► Matthews ranks No. 3 in team history in 10-sack seasons and tied for No. 4 in two-sack games:

<u>Player</u>	10-Sack Seasons
1t. Reggie White, 1993, 1995, 1997-98	4
1t. Kabeer Gbaja-Biamila, 2001-04	4
3. Clay Matthews, 2009-10, 2012	3

<u>Player</u>	Two-Sack Games
1. Reggie White, 1993-98	16
2. Kabeer Gbaja-Biamila, 2000-08	15
3. Tim Harris, 1986-90	14
4t. Aaron Kampman, 2002-09	10
4t. Clay Matthews, 2009-13	10

► Matthews ranks No. 5 in team history with 48.5 career sacks (games played in parentheses):

<u>Player</u>	Career Sacks
1. Kabeer Gbaja-Biamila, 2000-08	74.5 (124)
2. Reggie White, 1993-98	68.5 (95)
3. Tim Harris, 1986-90	55.0 (76)
4. Aaron Kampman, 2002-09	54.0 (112)
5. Clay Matthews, 2009-13	48.5 (65)

- ► Matthews was named to his fourth straight Pro Bowl in 2012, becoming the **first Packer** to earn Pro Bowl recognition in each of his first four seasons in the league.
- ► When Matthews intercepted Giants QB Eli Manning at New York in Week 13 of 2011 and returned the pick 38 yards for a score, it marked the third straight season that he had scored a defensive TD.

► Since entering the NFL in 2009, Matthews has registered 149.5 quarter-back knockdowns/hurries, which is good for No. 6 in the NFL over that span (according to STATS LLC, through Week 11 this season):

<u>Player</u>	QB Knockdowns/Hurries
1. Tamba Hali, KC	180.0
2. DeMarcus Ware, DAL	177.0
3. Jared Allen, MIN	168.5
4. Trent Cole, PHI	159.5
5. Cameron Wake, MIA	156.0
6. Clay Matthews, GB	149.5

- ► Matthews is the **only player in franchise history** to score a defensive TD in each of his first three seasons in the league (2009-11).
- ► He received first-team All-Pro honors from *The Associated Press* in 2010, the first Packer LB to earn that recognition since Tim Harris in 1989. Matthews finished second to only Pittsburgh S Troy Polamalu in the *AP* Defensive Player of the Year voting in 2010.
- ▶ In 2009, Matthews set a Packers rookie record with 10 sacks on his way to earning Pro Bowl honors, the first Green Bay rookie to be named to the all-star game since Hall of Fame WR James Lofton in 1978.
- ► A look at where Matthews' sack total in his first 20 pro games ranks in NFL history (since 1982):

<u>Player</u>	<u>Sacks</u>
1. Aldon Smith, SF	18.5
2. Clay Matthews, GB	17.0
3t. L. O'Neal, SD; J. Abraham, NYJ; V. Miller DEN	16.5

SPREADING AROUND THE SACKS

With DE/LB **Mike Neal** and LB **Brad Jones** both recording their third sack of the season on Sunday vs. Minnesota, it brought the Packers' number of players with at least three sacks to seven, which ranks **No. 1** in the **NFL** this season:

<u>Team</u>	Players With 3 Sacks
1. Green Bay	7
2. Denver	6
3t. Cincinnati	5
3t. New Orleans	5
3t. St. Louis	5
3t. San Diego	5
3t. Tennessee	5

▶The seven players this season is the best single-season total by the Packers since they had eight different players post three-plus sacks in 1985. Green Bay is one player shy of tying the franchise record (since 1982):

<u>Season</u>	Players With 3 Sacks
1t. 1984	8
1t. 1985	8
3. 2013	7
4t. 1996, 1997, 1998, 2001, 2010	6

BREAKING DOWN THE ROSTER

The Packers' current 53-man roster is composed of 24 offensive players, 26 defensive players and three specialists.

- ► Of the 53 players on Green Bay's roster, 32 of them (60.4 percent) were drafted by the Packers.
- ► With 11 non-drafted free agents on the roster having entered the league with Green Bay, 43 of the 53 players (81.1 percent) began their pro careers with the Packers.
- ► More than half of the players (27 of 53, 50.9 percent) on Green Bay's roster entered the league as a sixth-round or seventh-round pick or as an undrafted player. More than a third of the players (19, 35.8 percent) on the roster were not drafted.
- ▶ Only 14 of the 53 players on the roster (26.4 percent) were selected in the first three rounds of the draft.
- ► Of the 53 players on the roster, 44 of them (83.0 percent) are 28 years old or younger. The Packers' current roster features 13 rookies.

GREEN BA	AY'S ROSTEI	R			
BY AGE	as of Nov. 28)				
21-24	24 players	29-32	8 players		
25-28	20 players	33-plus	1 player		
BY EXPE	BY EXPERIENCE				
R-1	14 players	6-9	11 players		
2-3	13 players	10-plus	1 player		
4-5	14 players				
BY DRAFT ROUND					
1st	8 players	6th/7th	8 players		
2nd/3rd	6 players	Undrafted	19 players		
4th/5th	12 players				

▶ Of the 53 players on the Packers' Week 1 roster, 50 of them had never seen regular-season action with another NFL team. According to the Elias Sports Bureau, that ranked No. 1 in the league this season:

<u>Team</u> 1. Green Bay	Week 1 Roster 50
2. Atlanta	44
3. Dallas	41
4t. Houston, New England, St. Louis	40

- ►The Packers had three rookie free agents make the Week 1 roster (S Chris Banjo, LB Andy Mulumba, G Lane Taylor), one that featured 11 rookies overall. Green Bay has had at least three non-drafted free agents make the opening-day roster each of the last four seasons.
- ► With the three rookie free agents on the opening-day roster this season, it brought the Packers' four-year total (2010-13) to 13 undrafted free agents on the Week 1 roster. According to Elias, that is tied for the third most in the NFL over that span:

<u>Team</u>	Rookie FAs/Week 1 Roster (2010-13)
1. St. Louis	17
2. Cleveland	16
3t. Green Bay	13
3t. Jacksonville	13
3t. New England	13

STIFLING SIGNAL-CALLERS

Under defensive coordinator **Dom Capers**, Green Bay's defense has been one of the best in the league in opponent passer rating.

▶Since 2009, opposing quarterbacks have completed 1,522 of 2,640 passes (57.7 percent) for 18,556 yards and 117 touchdowns with 107 interceptions against the Packers. The 77.3 passer rating registered by opposing signal-callers over that span ranks No. 3 in the NFL:

<u>Team</u>	Opp. Passer Rating (Since 2009)
1. N.Y. Jets	74.6
2. Baltimore	76.2
3. Green Bay	77.3

► Green Bay has held its opponents to a passer rating of less than 80 in 39 of 75 games since 2009. The Packers have a **37-2 mark (.949)** in those games:

<u>Team</u>	<80-Rating Games (Since 2009)
1. N.Y. Jets	44 (30-14)
2. Baltimore	41 (34-7)
3. Arizona	40 (26-14)
4. Green Bay	39 (37-2)

► A look at the Packers' record by opponent passer rating since 2009:

Passer Rating	GB Record Since 2009
Less than 70	27-1 (.964)
71-79	10-1 (.909)
80-89	8-4 (.667)
90-99	1-3 (.250)
100-plus	6-12-1 (.342)

YOUTH IS SERVED

Based on Week 1 rosters, the Packers checked in as the ninth-youngest team in the NFL this season.

- ► Green Bay's opening-day roster had an average age of 25.64, which was the fourth youngest in the NFC behind Seattle (24.98), San Francisco (25.43) and Dallas (25.58). AFC squads with younger rosters were Cleveland (25.25), Jacksonville (25.28), Buffalo (25.45), Kansas City (25.57) and the N.Y. Jets (25.58).
- ➤ Since General Manager **Ted Thompson** took over in 2005, the Packers' Week 1 roster has been among the 10 youngest in the league each season. That included a string of four straight seasons (2006-09) where Green Bay either had or were tied for the youngest roster in the NFL.
- ► A look at the average ages of the Packers' Week 1 rosters since 2005:

Season	Average Age/League Ranking
2005	26.19 (9th-tied)
2006	25.57 (1st)
2007	25.72 (1st)
2008	25.57 (1st-tied)
2009	25.70 (1st)
2010	25.92 (5th)
2011	25.74 (3rd-tied)
2012	25.70 (6th)
2013	25.64 (9th)



ON THE ROAD AGAIN

Green Bay went 7-1 away from Lambeau Field in 2011, with the seven road wins setting a single-season franchise record.

- ►The Packers have been able to stay above the .500 mark on the road during Head Coach Mike McCarthy's tenure, a notable achievement in the National Football League.
- ► Since 2006, McCarthy's first season as the head coach in Green Bay, only 10 of 32 NFL teams have regular-season road records above .500.

<u>Team</u>	W-L Record	Pct.
1. New England	43-18-0	.705
2. New Orleans	36-25-0	.590
3. Philadelphia	36-25-1	.589
4. Indianapolis	36-26-0	.581
5. N.Y. Giants	35-26-0	.574
6. Green Bay	34-27-0	.557
7. Dallas	33-29-0	.532
8. San Diego	33-30-0	.524
9. Pittsburgh	32-30-0	.516
10. Chicago	31-30-0	.508

317 AND COUNTING

Another packed house at Lambeau Field against the Vikings in Week 12 brought the stadium's consecutive-sellouts streak to 317 games (299 regular season, 18 playoffs).

- ►The league's longest-tenured stadium, Lambeau Field is hosting its 57th season of football in 2013. A total of 635,610 fans made their way through the turnstiles for the nine home contests in 2012.
- ► Across American professional sports, only Boston's Fenway Park (1912) and Chicago's Wrigley Field (1914) have longer tenures.

THE LAMBEAU ADVANTAGE

The crown jewel of the National Football League, Lambeau Field has long been known as one of the tougher venues to play in, particularly during the harsh Wisconsin winter.

- ▶ Re-establishing home-field advantage after a 4-4 mark in 2008 was one of the goals of 2009, and with the Packers finishing 6-2 at home, they accomplished that goal. Green Bay followed that up with a 7-1 mark at Lambeau Field in 2010, a perfect 8-0 record in 2011, the first undefeated home mark since 2002, and a 7-1 mark last season.
- ► Head Coach **Mike McCarthy** stated consistently upon his arrival in Green Bay that one of the team's goals would be to reclaim the mystique of playing at Lambeau Field. Mission accomplished. The team is 44-11-1 (.795) at home over its past 56 regular-season games.
- ► Since Ron Wolf and Mike Holmgren began the revitalization of the franchise in 1992, Green Bay owns the best home record in the NFL. A look at the top regular-season home W-L records since the '92 season:

<u>Team</u>	W-L Record	Pct.
1. Green Bay	132-41-1	.761
2. Pittsburgh	124-48-1	.720
3. New England	123-51-0	.707
4. Denver	122-52-0	.701
5. Baltimore (since '96)	98-42-1	.699

HOT AT HOME

The Packers' win over Dallas at Lambeau in Week 10 of 2009 was the first step to a 7-1 finish and a playoff berth for Green Bay.

Since that win, the Packers have been one of the best teams in the league at home:

<u>Team</u>	W-L Record	Pct.
1. New England	30-3-0	.909
2. Green Bay	29-4-1	.868
3. Baltimore	27-5-0	.844

IN THE FREE-AGENCY ERA

Talk of unrestricted free agency in the early '90s led many to forecast tough times for the small-town Green Bay Packers.

- ► However, Green Bay has remained among the most successful teams since the advent of free agency in 1993. The Packers have won 10 or more games 13 times since '93 and captured nine division crowns.
- ► A look at the most successful teams in the free-agency era:

<u>Team</u>	W-L Since '93	Pct.	Playoff Berths
1. New England	218-113-0	.659	14
2. Green Bay	210-120-1	.636	15
3. Pittsburgh	206-124-1	.624	13
4. Denver	196-135-0	.592	10
5. Indianapolis	194-137-0	.586	14

IN THE LEAGUE RANKINGS, 2013







GREEN BAY (Team)		DETROIT (Team)	
<u>Category</u> <u>NFC</u>	<u>NFL</u>	<u>Category</u> <u>NFC</u>	<u>NFL</u>
Turnover Margin (-5) 12	24	Turnover Margin (-7) 13	26T
Points Scored (25.8)6	8	Points Scored (26.0)5	7
Points Allowed (24.1) 9	18T	Points Allowed (25.2) 10	22
Total Offense (424.4) 1	2	Total Offense (412.1) 5	6
Rushing (139.9)5	6	Rushing (103.7)11	22
Passing (284.5) 3	5	Passing (308.4) 2	3
Total Defense (359.6) 9	20	Total Defense (364.8) 10	22
vs. Rush (115.5)11	19	vs. Rush (88.0)	4
vs. Pass (244.2)8	20	vs. Pass (276.8)13	28
Third-Down Offense (39.7%) 6	9	Third-Down Offense (43.0%) 4	7
Third-Down Defense (36.0%) 5	10	Third-Down Defense (31.3%)1	3
Red-Zone Offense (45.2%)16	29	Red-Zone Offense (63.4%)3	5
Red-Zone Defense (55.3%)9	19	Red-Zone Defense (40.0%)3	4
GREEN BAY (Individual)		DETROIT (Individual)	
<u>Category</u> <u>NFC</u>	<u>NFL</u>	<u>Category</u> <u>NFC</u>	<u>NFL</u>
Passing: Rodgers (108.0)2	3	Passing: Stafford (89.0) 9	14
Rushing: Lacy (806) 6	8	Rushing: Bush (737)8	10
Receptions: Nelson (61)5T	11T	Receptions: Johnson (66) 3	6
Rec. Yds.: Nelson (947) 3	8	Rec. Yds.: Johnson (1,198) 1	1
Interceptions: 4 players (1) 48T	84T	Interceptions: Levy (5)1T	1T
Sacks: Matthews (6.0) 12T	28T	Sacks: Ansah (5.0) 20T	40T

does not include the MNF game

THE DOPE SHEET (

2013 SCHEDULE NOTES

2013 OPP(ONENTS		
S.	Record	NFL Rai	nk (2013) <u>Defense</u>
	Atlanta Falcons(2-9)	13	27
	at Baltimore Ravens(5-6)	30	10
	Chicago Bears(6-5)	8	25
	at Cincinnati Bengals(7-4)	10	6
	Cleveland Browns(4-7)	25	4
	at Dallas Cowboys(6-5)	21	32
	Detroit Lions(6-5)	6	22
	Minnesota Vikings(2-8-1)	20	30
	at New York Giants(4-7)	24	12
	Philadelphia Eagles(6-5)	4	31
	Pittsburgh Steelers(5-6)	15	13
	at San Francisco 49ers(6-4)	29	9
	Washington Redskins(3-7)	5	29

A LOOK AT THE SCHEDULE

The Green Bay Packers' 93rd NFL regular-season schedule is headlined by two prime-time games and a Thanksgiving contest at Detroit.

- ► Green Bay's schedule includes seven games against 2012 playoff teams, with three of those contests (Atlanta, Minnesota, Washington) at Lambeau Field and four on the road (Baltimore, Cincinnati, Minnesota, San Francisco). The Packers will travel to play both of the teams that played in Super Bowl XLVII (Baltimore and San Francisco).
- ►The Packers have two prime-time contests at home (vs. Chicago on Monday Night Football in Week 9 and vs. Atlanta on Sunday night in Week 14) and two on the road (Sunday night contests at Minnesota in Week 8 and at the N.Y. Giants in Week 11). Green Bay plays at Detroit on Thanksgiving in a nationally televised contest.
- ► The Packers' bye was in Week 4, the earliest their open date has come on the schedule since they had a Week 4 bye in 1999.
- ► For the first time since entering the National Football League in 1921, Green Bay does not have back-to-back road games on its schedule.
- ►The Packers have 14 games on Sunday, including seven straight to start the season, one Monday night game and the Thursday game on Thanksgiving.
- ► For just the second time in eight seasons under Head Coach **Mike**McCarthy (also 2010), the Packers opened the season on the road, this year against San Francisco on Sunday, Sept. 8. Green Bay opened its season against the 49ers for the second straight year and at San Francisco for the first time in franchise history.
- ► In Week 2, the Packers opened their home slate against the Redskins for the first time since 1933, when they hosted the Boston Redskins in the season opener.
- ► Green Bay headed into its Week 4 bye with a road contest at Cincinnati in Week 3, and then hosted Detroit in Week 5, the third time in the past five seasons that the Lions have visited Lambeau Field in October.
- ► The Packers traveled to Baltimore in Week 6 to take on the Ravens, the second straight season that Green Bay had visited the defending Super Bowl champions (N.Y. Giants in 2012).
- ► Green Bay's Week 8 trip to Minnesota for a Sunday night contest kicked off a stretch of two prime-time games in three weeks for the Packers.
- ▶ In Week 9, the Packers hosted the Bears in a Monday night game, the 21st consecutive season that Green Bay has appeared on *Monday Night Football* (1993-2013). It marks the eighth straight season (2006-13) that the division rivals have squared off in a prime-time contest.
- ▶ Green Bay stayed home on a short week to host the Eagles in Week 10 before traveling to New York for the third straight season to play the Giants.
- ► The Packers visit Detroit on Thanksgiving (Week 13) for the fourth time in seven seasons (2007, 2009, 2011) and then return home for a Week 14 contest against Atlanta in Week 14.
- ▶ The Packers' lone NFC North contest in the final month of the season comes in Week 17 at Chicago, the second time under McCarthy (also 2006) that Green Bay has closed out the regular season at Soldier Field. The Packers visit Dallas in Week 15 and host Pittsburgh in the home finale in Week 16.



18 RANDALL COBB

- ➤ Set a single-season franchise record with a league-high 2,342 combined net yards in 2012, topping the previous team mark of 2,250 yards by RB Ahman Green in 2003.
- ► Has three kick return scores (two punts, one kickoff) in his career, which ties him for No. 2 in franchise history behind only RB Travis Williams' six return TDs (one punt, five kickoffs).
- ► Is tied for No. 5 in the NFL with the three total kick return TDs since 2011.

2 MASON CROSBY

- ► His 762 points from 2007-12 rank No. 1 in NFL history for the most points scored by a player in his first six seasons, topping the mark of Indianapolis K Mike Vanderjagt (755, 1998-2003).
- ► In 2011, set a franchise record with a 58-yard field goal in Week 7 at Minnesota, eclipsing the mark of 56 yards he held (Week 1 at Philadelphia, 2010; Week 5 at Atlanta, 2011).
- ► Ranks No. 2 in team annals with 866 career points, having surpassed Don Hutson (823) this season at Minnesota in Week 8.
- ► Reached the 800-point mark for his career in his 100th game, the fastest in franchise history ahead of Longwell (107 games).
- ► Ranks No. 2 in team history for the most 100-point seasons with seven, trailing only K Ryan Longwell (eight).
- ► Made 23 straight field goals from Week 13 of 2010 through Week 10 of 2011, the longest regular-season streak in franchise history as he eclipsed Chris Jacke's mark of 17 (1993).
- ► For his career, has hit 117 of 128 field goals (91.4 percent) from 39 yards and closer.
- ► Has made 43 of 61 field goals (70.5 percent) from 40-49 yards.
- ► Has hit 17 of 38 field goals (44.7 percent) from 50-plus yards.

50 A.J. HAWK

- ► Is tied for No. 2 in franchise history for the most seasons leading the team in tackles with four (2006, 2008, 2010, 2012). He trails only LB Nick Barnett, who led the team in tackles five times (2003-05, 2007, 2009).
- ► Has either led the team or finished second in tackles in six of his seven seasons in Green Bay. Has posted 100-plus tackles in six of seven seasons.
- ► Currently has 981 career tackles, which ranks No. 4 in team history (since defensive stats began to be recorded by coaches in 1975). Needs 21 tackles to move past No. 3 Johnnie Gray (1,001 tackles, 1975-83).

89 JAMES JONES

► Led the NFL with 14 TD catches in 2012, the first Packer to lead the league in the category since WR Sterling Sharpe did so with a franchise-record 18 in 1994.

- ► Caught at least two TD passes in three straight games in 2012 (Weeks 4-6), joining Don Hutson (1943) as the only players in franchise history to accomplish that feat.
- Caught at least five TD passes each of the past four seasons (2009-12), the first Packer to do so since WR Antonio Freeman accomplished the feat in six consecutive seasons (1996-2001).
- ► Was the only offensive player on the Packers to play in every regularseason game from 2009-12.
- ► Ranks No. 11 in franchise history with 36 career TD catches. Needs four more TD grabs to move past Paul Coffman (39) for the No. 10 spot.

8 TIM MASTHAY

- ► Ranks No. 1 in franchise history (min. 150 punts) with a 44.2-yard gross punting average.
- ► Set a single-season franchise record with his 45.6-yard gross average in 2011, surpassing Craig Hentrich's 45.0-yard mark in 1997.
- ► Tied Sean Landeta's single-season franchise record (1998) by placing 30 punts inside the 20-yard line in 2012.
- ► Holds the top three single-season marks for net punting average in franchise history (since 1976) with a 38.93 average in 2012, a 38.56 average in 2011 and a 37.65 average in 2010.
- ►Ranks No. 2 in franchise annals (since 1976) with 94 punts placed inside the 20-yard line in his career. Trails only Craig Hentrich (104) in franchise history.

52 CLAY MATTHEWS

- ►Only player in franchise history to be named to the Pro Bowl each of his first four seasons in the league (2009-12).
- ▶Only player in team history to score a defensive TD in each of his first three seasons in the league (2009-11).
- ►His 17 sacks in his first 20 games were the most by an NFL player to start his career at the time, eclipsing the mark of 16.5 set by Leslie O'Neal (1986, 1988) and John Abraham (2000-01).
- ► Is the first NFL player since sacks became an official stat in 1982 to post a double-digit sack total and a defensive TD in each of his first two seasons in the league.
- ► First player in franchise annals to post 10-plus sacks in each of his first two years in the NFL.
- ▶ Ranks No. 5 in team history with 48.5 career sacks.
- ►His 29.5 sacks from 2009-11 were tied for No. 1 in team history with Tony Bennett for the most sacks by a Packer in his first three seasons in the league.
- ► Ranks No. 6 in the NFL with 48.5 sacks since 2009.
- ► Set a franchise rookie record with 10 sacks in 2009.



Two years after he co-founded the Packers with Curly Lambeau, George Calhoun began writing a piece called The Dope Sheet, which served as the official press release and game program from 1921-24.

STREAKS & MILESTONES - REGULAR SEASON

87 JORDY NELSON

- ► Is tied for No. 4 in the NFL with 29 TD catches since 2011 and ranks No. 3 in the league with 17 TD grabs at home over that span.
- ► His 22 TD grabs from 2011-12 were the most by a Packer over a twoyear span since WR Antonio Freeman posted 26 TDs from 1997-98.
- ► Caught 15 TD passes in 2011, joining WRs Sterling Sharpe (18 in 1994) and Don Hutson (17 in 1942) as the only players in franchise annals to catch 15-plus TD passes in a season.
- ► With three TD grabs of 80-plus yards during his career, Nelson is tied for No. 2 among active NFL players behind only Vikings WR Greg Jennings (four).
- ► Is tied with TE Paul Coffman for No. 12 in franchise history with 4,223 career receiving yards. Needs 3 yards to move past No. 11 Robert Brooks (4,225).
- ► Is tied with Carroll Dale for No. 12 in franchise history with 35 career TD catches. Trails No. 11 James Jones (36) by one TD.
- ► Among players with 250-plus catches, ranks No. 9 in franchise history with a 15.2-yard receiving average.

12 AARON RODGERS

- ▶ Ranks No. 1 in NFL history with a 105.2 career passer rating.
- ►Set an NFL single-season record in 2011 with a 122.5 passer rating and set team marks for TD passes (45), passing yards (4,643), completion percentage (68.3), yards per attempt (9.25), TD/INT ratio (7.50) and 300-yard games (eight).
- ► Posted 21,332 passing yards from 2008-12, the most in NFL history by a guarterback in his first five seasons as a starter.
- ►Threw a TD pass in 35 straight regular-season games at Lambeau Field from 2008-12, a team record (previous mark was 25 by Brett Favre, 1992-96). It was the second-longest home streak in NFL history behind Dan Marino's 39-game streak from 1983-88.
- ► Tied a single-game franchise record with six TD passes at Houston in Week 6 of 2012, matching Matt Flynn's mark (Jan. 1, 2012, vs. Detroit).
- ►In 86 regular-season starts, has 31 career 300-yard games, 35 three-TD games and 47 zero-INT games (min. 15 attempts).
- ► Has posted a 100-plus passer rating 51 times. Set an NFL record for quarterbacks whose careers started since 1970 with 43 games with a 100-plus passer rating in his first 75 starts.
- ▶ Posted a 100-plus passer rating in four straight seasons (2009-12), one of only two QBs in league history to accomplish that feat (Steve Young, 1991-94).
- ►Is the only QB in team history with three 400-yard passing games, including a 480-yard effort vs. Washington in Week 2 this season that tied a franchise record.
- ► When he hit the 150-TD mark for his career, he had thrown just 42 INTs to that point, the fewest in NFL history as he surpassed Dan Marino's mark of 69 INTs at the time of his 150th TD pass.
- ►In 2009, became first QB in NFL history to throw 30 or more TDs, seven or fewer INTs, and rush for five TDs in the same season.
- ► Has registered a passer rating over 110.0 in four or more consecutive

- games three times in his career (Weeks 3-7, 2009; Week 9, Weeks 11-13, 2010; Weeks 1-7, 9-12, 2011), one of only two quarterbacks in franchise history (Bart Starr, 1966) to accomplish the feat in a single season.
- ► Is the only NFL QB since the 1970 merger to post four straight 110-plus rating games in three straight seasons (2009-11).
- ▶ Posted four or more rushing TDs in three straight seasons (2008-10), becoming only the second Packers QB to accomplish that feat (Tobin Rote, 1954-56), and eclipsed 300 rushing yards in back-to-back seasons (2009-10), the first since Rote in 1954-56.
- ► Ranks No. 2 in team history with 186 TD passes, having surpassed Bart Starr (152) in Week 8 of 2012.
- ►With 18 career rushing TDs, ranks No. 2 in team history among QBs behind only Tobin Rote (29).

PACKERS IN WEEKLY 2013 TEAM RANKINGS **NFL Offense NFL Defense** After **Total** Week Opp. **Total Pass** Rush **Pass** at SF 26T 20T WAS at Cin (bye) DFT at Bal CLE at Min CHI PHI 12T at NYG MIN* at Det ATL at Dal PIT at Chi does not include Monday Night Football game Packers in 2012 Packers in 2011 Packers in 2010 Packers in 2009 Packers in 2008 Packers in 2007 Packers in 2006 Packers in 2005 Packers in 2004 Packers in 2003 Packers in 2002 Packers in 2001 Packers in 2000 Packers in 1999 Packers in 1998 Packers in 1997 Packers in 1996 Packers in 1995 Packers in 1994 Packers in 1993 Packers in 1992

THE DOPE SHEET

PACKERS STARTERS - OFFENSE

WR Jordy Nelson, 6th Year, Kansas State, D2a-08

- ► Leads the team in receptions (61), receiving yards (947) and receiving TDs (seven). Ranks No. 8 in the NFL this season in receiving yards.
- ► Is tied for No. 4 in the NFL with 29 TD catches since 2011 and ranks No. 3 in the league with 17 TD grabs at home over that span.
- ► With 15 TD catches in 2011, became only the third player in franchise history to catch 15 or more TDs in a season, joining WRs Sterling Sharpe (18 in 1994) and Don Hutson (17 in 1942).
- ▶ Became the first player since the 1970 AFL-NFL merger to post three 80-yard TD grabs over an eight-game span in the regular season (Week 16, 2010-Week 6, 2011).

LT David Bakhtiari, Rookie, Colorado, D4a-13

- ► Has started all 11 games at left tackle this season, the only rookie in the NFL to do so in 2013.
- ▶ Became just the fourth Green Bay rookie to start at LT in the season opener since the 1970 AFL-NFL merger and the first since 1985.
- ► Earned second-team All-Pacific-12 honors from the conference's coaches each of his last two seasons (sophomore and junior) at Colorado.
- ► Was named to the watch lists for both the Outland Trophy and the Lombardi Award in 2012.

LG Josh Sitton, 6th Year, Central Florida, D4b-08

- ► Has started 73 games since 2009, the most by an offensive player in a Green Bay uniform over that span.
- ► Was named to his first career Pro Bowl in 2012, becoming the first Green Bay guard to be selected since Marco Rivera in 2004.
- ► Was named 2010 Offensive Lineman of the Year by the NFL Alumni Association.
- ► According to STATS LLC, allowed only 7.5 sacks in his first four seasons as a starter (2009-12).
- ► Was the only Packer on either side of the ball to not miss a snap from 2009-10.

C Evan Dietrich-Smith, 4th Year, Idaho State, FA-10

- ► Has started a career-high 11 games at C this season. Appeared in all 16 contests last season with six starts (four at LG, two at C).
- ► Has started games at three different positions during his career (13 at C, five at LG, two at RG).
- ► Rejoined the Packers in Week 17 of 2010 after being released at the end of training camp that season; spent the first four weeks of the season with Seattle.
- ► Was the only non-drafted rookie to make the Packers' opening-day roster in 2009.
- ► Set an Idaho State record with 44 starts on the offensive line, playing all five positions in his college career, including the last two years at LT.

RG T.J. Lang, 5th Year, Eastern Michigan, D4-09

- ► Has started games at four different positions on the line as a pro (27 at LG, 11 at RG, five at RT, two at LT). Played C in Week 10 this season.
- ► Started 15 of 16 games last season (12 at LG, three at RT) and has started 42 contests since 2011.
- ► Started games at both tackle spots in his first season (2009) and became the first Packers rookie to start consecutive games at left tackle since Chad Clifton in 2000.
- ► Began his college career as a defensive lineman, but converted to the offensive line as a sophomore and started 36 straight games (10 at RT, 26 at LT) over his final three years.

RT Don Barclay, 2nd Year, West Virginia, FA-12

- ► Appeared in all 16 games in 2012, the only Green Bay rookie on the offensive side of the ball to do so last season.
- ► Including playoffs, started 15 consecutive games at RT before missing the games in Weeks 11-12 due to a knee injury.
- ► Was one of four rookie free agents to make the Packers' opening-day roster in 2012.
- ► Started three years at LT for West Virginia and tied a school record by playing in 52 career games, including 39 consecutive contests.

TE Andrew Quarless, Fourth Year, Penn State, D5a-10

- ► Has appeared in all 11 contests with a career-high six starts this season after missing the entire 2012 campaign due to a significant knee injury sustained in Week 13 of the 2011 season at the N.Y. Giants.
- ▶ Played in 23 games with five starts in his first two seasons (2010-11).
- ► Finished his rookie season of 2010 with 21 catches for 238 yards (11.3 avg.) and a TD.
- ► Finished his career at Penn State with school records for most receptions by a TE in a career (87) and a single season (41 in 2001). Finished second in school history for the most receiving yards by a TE with 1,146.

WR James Jones, 7th Year, San Jose State, D3a-07

- ▶ Led the NFL with 14 TD catches in 2012, becoming the first Packer to lead the league in TD catches since WR Sterling Sharpe did so with a franchise-record 18 in 1994.
- ► Has caught 16 TD passes since 2012, which is tied for No. 6 in the NFL.
- ► Has caught at least five TD passes each of the past four seasons (2009-12), becoming the first Packer to do so since WR Antonio Freeman accomplished the feat in six straight seasons (1996-2001).
- ▶ Played in all 16 games each season from 2009-12, one of only six NFL wide receivers to do so over that span.

QB Aaron Rodgers, 9th Year, California, D1-05

- ► His career passer rating of 105.2 ranks No. 1 in NFL history.
- ► Ranks No. 3 in the NFL this season in passer rating (108.0), No. 2 in yards per attempt (8.84), No. 4 in TD/INT ratio (3.75) and No. 5 in completion percentage (66.9)
- ▶ Posted 21,332 passing yards from 2008-12, which ranks No. 1 in league history for the most passing yards by a QB in his first five seasons as a starter (previous record was Peyton Manning, 20,618, 1998-2002).
- ► In 86 regular-season starts (57-29 record), has posted 31 games with 300-plus passing yards, 47 without an interception and 51 with a 100-plus passer rating (min. 15 attempts).
- ▶ In 2011, set an NFL record with a 122.5 passer rating and set franchise marks for TD passes (45), passing yards (4,643), completion percentage (68.3), yards per attempt (9.25) and 300-yard games (eight) on his way to earning NFL Most Valuable Player honors from *The Associated Press*.

RB Eddie Lacy, Rookie, Alabama, D2-13

- ► Ranks No. 1 in the league among rookies and No. 8 among all players with 806 rushing yards this season, despite missing one full game and nearly all of another due to a concussion.
- ► Ranks No. 2 in franchise history for the most rushing yards by a rookie in a single season behind only John Brockington (1,105 in 1971) and is tied for No. 2 for most 100-yard rushing games by a rookie with three (Brockington, four).
- ▶ Became just the third Green Bay rookie since the merger to start the season opener at RB, joining Brandon Jackson (2007) and John Brockington (1971).
- ► Earned first-team All-Southeastern Conference following his first full season as the starter in 2012, rushing for 1,322 yards and 17 TDs on 204 carries (6.5 avg.). The 17 rushing TDs were a single-season school record and his yardage total was the sixth highest in school annals.

FB John Kuhn, 8th Year, Shippensburg, W-07 (Pit)

- ► Has played in 102 of 107 games (109 of 114 including playoffs) during his six-plus seasons in Green Bay, appearing in all 16 regular-season contests in four of those seasons.
- ➤ Selected to the Pro Bowl in 2011, becoming the first Green Bay fullback to be honored since William Henderson in 2004.
- ▶ Only player on the team to have a rushing and receiving touchdown each season from 2008-11, and was the first Packer to achieve that feat since RB Ahman Green (2001-04).
- ► Led the team with four rushing TDs in 2011 and led the running backs with six total TDs.

THE DOPE SHEET

PACKERS STARTERS - DEFENSE

LDE B.J. Raji, 5th Year, Boston College, D1a-09

- ► Earned his first bid to the Pro Bowl in 2011, becoming the first Green Bay defensive tackle since Bob Brown in 1972 to be voted to the all-star team
- ► Has played in 64 games since 2010 (including playoffs), tied for the fourth most in the NFL by a defensive lineman over that span.
- ▶ Led all NFL nose tackles with 6½ sacks in 2010, the third most recorded by a nose tackle since 1990 (according to STATS LLC).
- Named to the Pro Football Weekly/PFWA All-Rookie team in 2009, the first Green Bay defensive lineman to be selected since DE Vonnie Holliday in 1998.

NT Ryan Pickett, 13th Year, Ohio State, UFA-06 (StL)

- ► Has played in 189 of a possible 203 regular-season games during his career, missing just nine contests due to injury.
- ► Was the only Green Bay defensive lineman to start all 16 games last season and led the line with 75 tackles (27 solo).
- ► Key component of Packers' No. 1-ranked rushing defense in 2009 (franchise-record 83.3 yards allowed per game), the first time in team history that Green Bay led the league in that category.
- ➤ Signed with Green Bay as an unrestricted free agent in 2006 after spending five seasons with St. Louis (2001-05). Led all NFL defensive linemen with 115 tackles in 2005.

RDE Johnny Jolly, 5th Year, Texas A&M, D6a-06

- ► Has played in 58 career games for the Packers with 45 starts and has recorded 216 tackles (112 solo), three sacks, an interception, 22 passes defensed, four fumble recoveries and one forced fumble.
- ► Returned to the team this season following a three-year hiatus due to an NFL-issued suspension for violation of the league's substance-abuse policy.
- ▶ Posted a career-high 11 passes defensed in 2009, the most by a Green Bay defensive lineman since the team began recording the statistic in 1980.
- ► Had a blocked FG, an interception and a fumble recovery in 2009, becoming the first Packer since CB Doug Evans (1993) to record all three in the same season.

LOLB Nick Perry, 2nd Year, Southern California, D1-12

- ► Held the starting role at LOLB for the first six games of his rookie campaign in 2012 before succumbing to a wrist injury that ended his season.
- ▶ Registered 29 tackles (18 solo) and two sacks in 2012.
- ► Earned first-team All-Pacific-12 recognition as a junior at Southern California in 2011, registering a team-high and career-best 9.5 sacks. His sack total led the Pac-12 and was tied for No. 14 nationally.
- ► Was one of six finalists for the Hendricks Award in 2011, which is given to the nation's top defensive end.

BLB A.J. Hawk, 8th Year, Ohio State, D1-06

- Leads the team with 109 tackles (81 solo) this season and ranks No. 3 on the club with a career-high five sacks.
- ► Has either led the team or finished second in tackles in six of his seven seasons in Green Bay. Led the team with 142 tackles (105 solo) in 2012.
- ► Has appeared in 121 of a possible 123 regular-season games in his career, starting 118 of them.
- ► Has posted 981 tackles (703 solo), 16½ sacks, eight interceptions, 36 passes defensed, three forced fumbles and five fumble recoveries during his career.

MLB Brad Jones, 5th Year, Colorado, D7-09

- ► Ranks No. 2 on the team with 72 tackles (53 solo) this season and has added three sacks, a forced fumble and a fumble recovery.
- ► Came on in relief of D.J. Smith, who sustained a season-ending knee injury in 2012 in Week 6 at Houston, and made his first career start on the inside (13 starts at OLB) at St. Louis in Week 7. Registered 99 tackles (69 solo), two sacks and a forced fumble in his 10 starts last season.

- ▶ Became a core member on special teams in 2011, appearing in a career-high 15 games and recording a career-best 11 coverage tackles.
- Worked at OLB for his first three seasons, including his rookie campaign of 2009 that saw him start seven games and register a career-high four sacks.

ROLB Clay Matthews, 5th Year, Southern California, D1b-09

- ► Ranks No. 6 in the NFL since entering the league in 2009 with 48.5 sacks. His sack total ranks No. 5 in team history.
- ▶ Became the first Packer in team history to earn Pro Bowl recognition in each of his first four seasons in the NFL (2009-12).
- ► Is the only player in franchise history to score a defensive TD (interception or fumble return) in each of his first three seasons in the NFL (2009-11).
- ▶ Named first-team All-Pro by *The Associated Press* in 2010, the first Green Bay LB to earn that honor since Tim Harris in 1989. Finished second to Pittsburgh safety Troy Polamalu in the *AP's* Defensive Player of the Year voting.

LCB Tramon Williams, 7th Year, Louisiana Tech, FA-06

- ► Is tied for No. 2 in the league in interceptions (16) and ranks No. 4 in the NFL in INT return yards (306) since 2010 (including playoffs).
- ► Ranked No. 2 on the team with 24 passes defensed last season, which matched his career high set in 2011.
- ▶ Despite suffering a shoulder injury in the 2011 season opener, went on to start 15 games that season and post career highs for tackles (65) and passes defensed (24). Also added four interceptions.
- ► With three interceptions during the 2010 playoffs, tied Joe Laws (1944) and Craig Newsome (1996) for the franchise single-postseason record.

RCB Sam Shields, 4th Year, Miami, FA-10

- ► Has started all nine games he has appeared in this season and leads the team with 15 passes defensed.
- ► Was limited to 10 games with eight starts last season due to injury, but registered 38 tackles (28 solo), three interceptions, 15 passes defensed (No. 3 on the team) and a sack.
- ► Made an impact in 2010 after making the team as a non-drafted rookie, earning the nickel CB job despite playing the position only one season in college.
- ► In Green Bay's NFC Championship win over Chicago in the 2010 season, became the first rookie in NFL history to record two INTs and a sack in a postseason contest.

SS Morgan Burnett, 4th Year, Georgia Tech, D3-10

- ▶ Ranked No. 2 on the team with a career-high 137 tackles (95 solo) in 2012 and was the only player on the club with a sack (two), an interception (two), a fumble recovery and a forced fumble.
- ▶ Participated in all 1,088 plays for Green Bay's defense in 2012, one of only four non-offensive linemen in the NFL to appear in 100 percent of his team's snaps.
- ►Enjoyed his first full season as a pro in 2011, joining DT B.J. Raji as the only two Green Bay defensive players to start all 16 regular-season games.
- ► Started the first four games of the 2010 season at SS before sustaining a season-ending knee injury vs. Detroit in Week 4.

FS M.D. Jennings, 3rd Year, Arkansas State, FA-11

- ► Saw the first scrimmage action of his career in 2012, appearing in all 16 contests with 10 starts. Moved into the starting lineup permanently in Week 8 after veteran Charles Woodson sustained a broken collarbone.
- ► Started the final nine games at FS and finished the season with 46 tackles (41 solo), six passes defensed and an INT that he returned for a TD.
- ► Also contributed regularly on special teams in 2012, finishing with a career-high 10 tackles (tied for No. 3 on the team).
- ► Joined LBs Jamari Lattimore and Vic So'oto as the three non-drafted rookies to make Green Bay's opening-day roster in 2011.



	Packers	Opponent
TOTAL FIRST DOWNS	247	217
Rushing	84	73
Passing	141	127
Penalty	22	17
3rd Down: Made/Att	58/146	54/150
3rd Down Pct	39.7	36.0
4th Down: Made/Att	6/10	8/14
4th Down Pct	60.0	57.1
POSSESSION AVG	30:35	29:25
TOTAL NET YARDS	4668	3956
Avg. Per Game	424.4	359.6
Total Plays	746	700
Avg. Per Play	6.3	5.7
NET YARDS RUSHING	1539	1270
Avg. Per Game	139.9	115.5
Total Rushes	320	295
NET YARDS PASSING	3129	2686
Avg. Per Game	284.5	244.2
Sacked/Yards Lost	25/163	37/191
Gross Yards	3292	2877
Att./Completions	401/260	368/229
Completion Pct	64.8	62.2
HAD INTERCEPTED	10	4
PUNTS/AVERAGE	44/44.1	54/43.8
Net Punting Avg	44/39.8	54/36.3
PENALTIES/YARDS	64/602	72/641
FUMBLES/BALL LOST	13/5	11/6
TOUCHDOWNS	30	31
Rushing	11	9
Passing	17	19
Returns	2	3
SCUDE BA DEDIUDS 01 00 00	-04	OT DTC

SCORE BY PERIODS PACKERS OPPONENTS			21 61 52	Q2 72 49	Q3 79 68	Q4 69 93	OT 3 3	PTS 284 265
SCORING Mason Crosby Jordy Nelson Eddie Lacy Jermichael Finley James Starks Jarrett Boykin Randall Cobb James Jones Brandon Bostick Johnathan Franklin Micah Hyde M.D. Jennings Scott Tolzien PACKERS OPPONENTS 2-Pt Conversions: Packers	0 7 6 3 2 2 2 1 1 1 1 3 3 3 3 2 2 2 3 3 3 3 3	0 0 6 0 3 0 0 0 1 0 1 1 1 1	-Pa 0 7 0 3 0 2 2 2 1 0 0 0 0 17 19 pond	0 0 0 0 0 0 0 0 0 0 0 0 0 0 0 0 0 0 0	K-PAT 29/29 29/29 28/29	FG 25/29 25/29 17/21	\$ 0 0 0 0 0 0 0 0 0 0 0 0 0 0 0 0 0 0 0	PTS 104 42 36 18 18 12 12 12 6 6 6 6 284 265

SACKS: Clay Matthews 6, Mike Daniels 5.5, A.J. Hawk 5, Brad Jones 3, Datone Jones 3, Mike Neal 3, Nick Perry 3, Tramon Williams 2.5, Jamari Lattimore 2, Davon House 1, Micah Hyde 1, M.D. Jennings 1, Johnny Jolly 1, PACKERS 37, OPPONENTS 25

OPPONENTS.....

RUSHING	No	Yds	Avg	Long	TD
Eddie Lacy	197	806	4.1	56	6
James Starks	56	325	5.8	34	3
Aaron Rodgers	29	115	4.0	18	0
Johnathan Franklin	19	107	5.6	51	1
Randall Cobb	4	78	19.5	67	0
Scott Tolzien	5	55	11.0	19	1
Matt Flynn	4	24	6.0	13	0
John Kuhn	5	23	4.6	12	0
M.D. Jennings	1	6	6.0	6	0
PACKERS	320	1539	4.8	67	11
OPPONENTS	295	1270	4.3	32	9

AR-SEASON STATIS	rics					
RECEIVING Jordy Nelson James Jones Jarrett Boykin Randall Cobb Jermichael Finley Eddie Lacy Andrew Quarless John Kuhn Myles White James Starks Brandon Bostick Johnathan Franklin Ryan Taylor Jeremy Ross PACKERS		No 61 34 34 29 25 22 16 11 8 7 5 4 3 1 260	Yds 947 545 513 378 300 158 123 74 61 48 92 30 15 8 3292	Avg 15.5 16.0 15.1 13.0 12.0 7.7 6.7 7.6 6.9 18.4 7.5 5.0 8.0 12.7	Long 76t 83t 52 38 52 31 19 20 15 15 26 10 8 8 8 83t	TD 7 2 2 2 3 0 0 0 1 0 0 17
OPPONENTS		229	2877	12.6	63	19
INTERCEPTIONS Davon House Tramon Williams. Mike Neal Sam Shields PACKERS OPPONENTS.		No 1 1 1 1 4 10	Yds 11 10 5 1 27 143	Avg 11.0 10.0 5.0 1.0 6.8 14.3	Long 11 10 5 1 11 76	TD 0 0 0 0 0 0 1
: : PUNTING No	Vala	A	Net	тв і	- 00 1 0	Blk
: PUNTING No : Tim Masthay				4	n 20 LG 16 61	0 IK
PACKERS				4	16 61	0
OPPONENTS 54	2365	43.8	36.3	6	18 61	1
PUNT RETURNS Micah Hyde Randall Cobb Jeremy Ross. John Kuhn PACKERS OPPONENTS.	Ret 19 3 2 1 25 11	FC 7 5 2 0 14 15	Yds 242 23 20 0 285 110	Avg 12.7 7.7 10.0 0.0 11.4 10.0	93t 16 11 0 93t 38	TD 1 0 0 0 1 0
KICKOFF RETURNS		No	Vdo	A.,,,,,	Long	TD
Micah Hyde Jeremy Ross Johnathan Franklin Chris Banjo Randall Cobb Michael Hill John Kuhn PACKERS OPPONENTS		11 6 4 1 1 1 25 38	Yds 229 75 82 12 10 19 19 446 1086	Avg 20.8 12.5 20.5 12.0 10.0 19.0 19.0 17.8 28.6	31 21 26 12 10 19 19 31	TD 0 0 0 0 0 0 0 0 1
FIELD GOALS	1 10	00.	nn ^	0.00	40.40	FC :
: Mason Crosby	1-19 1/1	20- 2		0-39 6/6	40-49 5/7	50+ 3/5
: PACKERS	1/1	10/		6/6	5/7 5/7	3/5
OPPONENTS	0/0		77	4/5	5/6	1/3

Crosby: () (28G) (41G, 19G, 26G) (26G, 52G, 31G, 42G, 45G) (45G, 44N, 31G, 50G, 31G) (26G, 52N) (30G, 20G, 45G) (30G, 23G) (53N, 42N, 26G, 35G) (24G, 57G) (27G, 20G) Opponents: (48N, 27G, 33G) (50N) (52N) (53G) (23G) (46G, 44G) (36G) (24G, 27G) (39N, 25G, 41G) (40G, 28G) (36G, 47G, 29G, 35G)

0/0

7/7

4/5

5/6

1/3

PASSING	Att	Cmp	Yds	Cmp%	Yds/Att	TD	TD%	Int	Int%	Long	Sack/Lost	Rating
Aaron Rodgers	251	168	2218	66.9	8.84	15	6.0	4	1.6	83t	18/112	108.0
Scott Tolzien	90	55	717	61.1	7.97	1	1.1	5	5.6	52	3/26	66.8
Matt Flynn	36	21	218	58.3	6.06	1	2.8	0	0.0	34	0/0	85.2
Seneca Wallace	24	16	139	66.7	5.79	0	0.0	1	4.2	17	4/25	64.4
PACKERS	401	260	3292	64.8	8.21	17	4.2	10	2.5	83t	25/163	94.1
OPPONENTS	368	229	2877	62.2	7.82	19	5.2	4	1.1	63	37/191	99.2

2013 REGULAR-SEASON DEFENSIVE STATISTICS

Official totals - based on press box statistics, through Nov. 24 vs. Minnesota

	Total			Sacks/	Int/	Fum	For	Pass
<u>Player</u>	Tackles	Solo	<u>Asst</u>	<u>Yards</u>	Yards	Rec	<u>Fum</u>	<u>Def</u>
A.J. Hawk	. 109	81	28	5.0/20.0	0/0	1	1	2
Brad Jones	. 72	53	19	3.0/20.0	0/0	1	1	1
Morgan Burnett	. 70	50	20	0.0/0.0	0/0	0	0	5
Tramon Williams	. 59	42	17	2.5/16.5	1/10	1	1	9
M.D. Jennings		49	9	1.0/4.0	0/0	1	0	2
Sam Shields		38	4	0.0/0.0	1/1	0	0	15
Mike Neal	. 41	23	18	3.0/11.0	1/5	0	0	1
Clay Matthews		20	13	6.0/39.0	0/0	0	2	3
Micah Hyde	. 32	27	5	1.0/10.0	0/0	0	1	1
Ryan Pickett		9	20	0.0/0.0	0/0	0	0	2
Jamari Lattimore		23	5	2.0/2.0	0/0	0	0	0
Nick Perry	. 26	16	10	3.0/19.0	0/0	0	2	1
Johnny Jolly	. 26	12	14	1.0/2.0	0/0	0	0	0
B.J. Raji		13	12	0.0/0.0	0/0	0	0	0
Mike Daniels	. 25	14	11	5.5/32.5	0/0	0	0	0
Davon House	. 23	21	2	1.0/6.0	1/11	0	0	11
Nate Palmer	. 18	12	6	0.0/0.0	0/0	0	0	0
Jerron McMillian		14	3	0.0/0.0	0/0	0	0	1
Datone Jones	. 16	10	6	3.0/9.0	0/0	1	0	0
Andy Mulumba		5	10	0.0/0.0	0/0	1	0	0
Chris Banjo	. 13	11	2	0.0/0.0	0/0	0	0	1
Casey Hayward		7	5	0.0/0.0	0/0	0	0	1
C.J. Wilson	. 10	5	5	0.0/0.0	0/0	0	0	0
Jarrett Bush	. 3	2	1	0.0/0.0	0/0	0	0	1
Robert Francois	. 2	0	2	0.0/0.0	0/0	0	0	0
Totals	804	557	247	37.0/191.0	4/27	6	8	57

SPECIAL TEAMS

<u>Player</u>	TT	FR	FF
Davon House	8	0	0
Chris Banjo		0	0
Brandon Bostick		0	0
Micah Hyde		0	0
Jamari Lattimore	4	0	0
Sam Barrington	3	0	0
Andy Mulumba	4	0	0
Jarrett Bush	3	0	0
Robert Francois	2	0	1
Johnathan Franklin	2	0	0
Chris Harper		0	0
John Kuhn	2	0	0
Tim Masthay	2	0	0
Jerron McMillian	2	0	0
Jarrett Boykin		0	0
Brett Goode	1	0	0
M.D. Jennings	1	0	0
Mike Neal	1	0	0
James Nixon		0	0
Nate Palmer	1	0	0
Jake Stoneburner	1	0	0
Ryan Taylor		0	0
Totals	60	0	1

DEFENSIVE SCORING

		Int	Fum	
<u>Player</u>	TD	Ret	Ret	<u>Safeties</u>
M.D. Jennings	1	0	1	0
Totals	1	0	1	0

<u>Defensive touchdowns (1):</u> Jennings — 24-yard fumble return at Cincinnati (9/22)

MISCELLANEOUS TACKLES

<u>Player</u>	Tackles
Randall Cobb	. 2
Brandon Bostick	. 2
Eddie Lacy	. 2
Jarrett Boykin	. 1
Jermichael Finley	
T.J. Lang	. 1
Andrew Quarless	. 1
Totals	9

THE DOPE SHEET

1000			-		CAMPAGE	NFL	A CONTRACTOR OF THE PERSON OF	
No	ALPHABETICAL ROSTER	. Pos	Ht	Wt	Birthdate	Exp	College	High School Hometown
69	Bakhtiari, David	T	6-4	300	9/30/91	R	Colorado	San Mateo, Calif.
32	Banjo, Chris	S	5-10	207	2/26/90	R	SMU	Sugar Land, Texas
67	Barclay, Don		6-4	305	4/18/89	2	West Virginia	Harmony, Pa.
86	Bostick, Brandon.	TE	6-3	250	5/3/89	1	Newberry	Florence, S.C.
93	Boyd, Josh		6-3	310	8/3/89	R	Mississippi State	Philadelphia, Miss.
11	Boykin, Jarrett		6-2	218	11/4/89	2	Virginia Tech	Matthews, N.C.
42	Burnett, Morgan	S	6-1	209	1/13/89	4	Georgia Tech	College Park, Ga.
24	Bush, Jarrett		6-0	200	5/21/84	8	Utah State	Vacaville, Calif.
2	Crosby, Mason		6-1	207	9/3/84	7	Colorado	Georgetown, Texas
76	Daniels, Mike	DE	6-0	300	5/5/89	2	Iowa	Blackwood, N.J.
62	Dietrich-Smith, Evan		6-2	308	7/19/86	4	Idaho State	Salinas, Calif.
10	Flynn, Matt		6-2	225	6/20/85	6	Louisiana State	Tyler, Texas
23	Franklin, Johnathan		5-10	205	10/23/89	R	UCLA	Los Angeles, Calif.
61	Goode, Brett		6-1	255	11/2/84	6	Arkansas	Fort Smith, Ark.
13	Harper, Chris.		6-1	228	9/10/89	R	Kansas State	Wichita, Kan.
50	Hawk, A.J		6-1	247	1/6/84	8	Ohio State	Centerville, Ohio
31	House, Davon		6-0	195	7/10/89	3	New Mexico State	Palmdale, Calif.
33	Hyde, Micah		6-0	197	12/31/90	R	lowa	Fostoria, Ohio
43	Jennings, M.D.		6-0	187	7/25/88	3	Arkansas State	Calhoun City, Miss.
97			6-3	325	2/21/83	5	Texas A&M	
97 59	Jolly, Johnny		6-3	242	4/1/86	5	Colorado	Houston, Texas
								East Lansing, Mich.
95	Jones, Datone		6-4	285	7/24/90	R	UCLA	Compton, Calif.
89	Jones, James		6-1	208	3/31/84	7	San Jose State	San Jose, Calif.
30	Kuhn, John		6-0	250	9/9/82	8	Shippensburg	York, Pa.
27	Lacy, Eddie		5-11	230	6/2/90	R	Alabama	Geismar, La.
70	Lang, T.J.		6-4	318	9/20/87	5	Eastern Michigan	Birmingham, Mich.
57	Lattimore, Jamari		6-2	230	10/6/88	3	Middle Tennessee State	Hialeah, Fla.
8	Masthay, Tim		6-1	200	3/16/87	4	Kentucky	Murray, Ky.
52	Matthews, Clay		6-3	255	5/14/86	5	Southern California	Agoura Hills, Calif.
22	McMillian, Jerron		5-11	203	4/2/89	2	Maine	Hillside, N.J.
55	Mulumba, Andy		6-3	260	1/30/90	R	Eastern Michigan	Montreal, Quebec
96	Neal, Mike		6-3	285	6/26/87	4	Purdue	Merrillville, Ind.
87	Nelson, Jordy	WR	6-3	217	5/31/85	6	Kansas State	Riley, Kan.
74	Newhouse, Marshall	T	6-4	319	9/29/88	4	Texas Christian	Dallas, Texas
51	Palmer, Nate	LB	6-2	248	9/23/89	R	Illinois State	Chicago, III.
53	Perry, Nick		6-3	265	4/12/90	2	Southern California	Detroit, Mich.
79	Pickett, Ryan		6-2	340	10/8/79	13	Ohio State	Zephyrhills, Fla.
81	Quarless, Andrew		6-4	252	10/6/88	4	Penn State	Uniondale, N.Y.
90	Raji, B.J.		6-2	337	7/11/86	5	Boston College	Washington Township, N.J.
28	Richardson, Sean		6-2	216	1/21/90	2	Vanderbilt	Aug. 27
12	Rodgers, Aaron.		6-2	225	12/2/83	9	California	Chico, Calif.
78	Sherrod, Derek		6-5	321	4/23/89	3	Mississippi State	Columbus, Miss.
37	Shields, Sam		5-11	184	12/8/87	3 4	Miami	· · · · · · · · · · · · · · · · · · ·
						6	Central Florida	Sarasota, Fla.
71	Sitton, Josh.		6-3	318	6/16/86			Pensacola, Fla.
44	Starks, James		6-2	218	2/25/86	4	Buffalo	Niagara Falls, N.Y.
85	Stoneburner, Jake		6-3	249	8/25/89	R	Ohio State	Dublin, Ohio
65	Taylor, Lane		6-3	324	11/22/89	R	Oklahoma State	Arlington, Texas
82	Taylor, Ryan		6-3	254	11/16/87	3	North Carolina	Winston-Salem, N.C.
16	Tolzien, Scott		6-2	213	9/4/87	3	Wisconsin	Palatine, III.
19	White, Myles	WR	6-0	182	3/30/90	R	Louisiana Tech	Livonia, Mich.
38	Williams, Tramon	CB	5-11	191	3/16/83	7	Louisiana Tech	Napoleonville, La.
98	Wilson, C.J	DE	6-3	306	3/30/87	4	East Carolina	
00	Wilcong Control of the Control of th				0,00,01		Last Gardina	Pinetown, N.C.
99	Worthy, Jerel	DE	6-2	308	4/26/90	2	Michigan State	Pinetown, N.C. Aug. 27
99		DE				2		
	Worthy, Jerel	DE				2		
	Worthy, Jerel					2 R		
Practice S	Worthy, Jerel		6-2	308	4/26/90		Michigan State	Aug. 27
Practice S	Worthy, Jerel Squad Adams, Aaron	T LB	6-2 6-5	308	4/26/90 5/16/89	R	Michigan State Eastern Kentucky	Aug. 27 Greenacres, Fla.
77 54 72	Worthy, Jerel Gquad Adams, Aaron Aiyewa, Victor Gerhart, Garth	T LB C	6-2 6-5 6-1 6-1	308 303 237 310	5/16/89 2/4/89 10/21/88	R 1 1	Michigan State Eastern Kentucky Washington Arizona State	Aug. 27 Greenacres, Fla. Missouri City, Texas Norco, Calif.
Practice S 77 54 72 1	Worthy, Jerel Squad Adams, Aaron Aiyewa, Victor Gerhart, Garth Gillett, Alex	T LB C	6-2 6-5 6-1 6-1 6-1	303 237 310 214	5/16/89 2/4/89 10/21/88 5/17/91	R 1 1 R	Michigan State Eastern Kentucky Washington Arizona State Eastern Michigan	Aug. 27 Greenacres, Fla. Missouri City, Texas Norco, Calif. Clyde, Ohio
77 54 72 1 20	Worthy, Jerel Squad Adams, Aaron Aiyewa, Victor Gerhart, Garth Gillett, Alex Rolle, Jumal	T LB C WR CB	6-2 6-5 6-1 6-1 6-1 6-0	308 303 237 310 214 188	5/16/89 2/4/89 10/21/88 5/17/91 5/28/90	R 1 1 R R	Michigan State Eastern Kentucky Washington Arizona State Eastern Michigan Catawba	Aug. 27 Greenacres, Fla. Missouri City, Texas Norco, Calif. Clyde, Ohio Wilson, N.C.
Practice S	Worthy, Jerel Squad Adams, Aaron Aiyewa, Victor Gerhart, Garth Gillett, Alex Rolle, Jumal Smith, Orwin	T LB C WR CB	6-2 6-5 6-1 6-1 6-1 6-0 6-0	303 237 310 214 188 209	5/16/89 2/4/89 10/21/88 5/17/91 5/28/90 2/27/91	R 1 1 R R	Michigan State Eastern Kentucky Washington Arizona State Eastern Michigan Catawba Georgia Tech	Aug. 27 Greenacres, Fla. Missouri City, Texas Norco, Calif. Clyde, Ohio Wilson, N.C. Phenix City, Ala.
Practice S 77 54 72 1 20 34 68	Worthy, Jerel Squad Adams, Aaron Aiyewa, Victor Gerhart, Garth Gillett, Alex Rolle, Jumal Smith, Orwin Tiller, Andrew	T LB C WR CB RB	6-2 6-5 6-1 6-1 6-1 6-0 6-0 6-4	303 237 310 214 188 209 324	4/26/90 5/16/89 2/4/89 10/21/88 5/17/91 5/28/90 2/27/91 3/13/89	R 1 1 R R R R 2	Michigan State Eastern Kentucky Washington Arizona State Eastern Michigan Catawba Georgia Tech Syracuse	Aug. 27 Greenacres, Fla. Missouri City, Texas Norco, Calif. Clyde, Ohio Wilson, N.C. Phenix City, Ala. Central Islip, N.Y.
Practice S 77 54 72 1 20 34	Worthy, Jerel Squad Adams, Aaron Aiyewa, Victor Gerhart, Garth Gillett, Alex Rolle, Jumal Smith, Orwin	T LB C WR CB	6-2 6-5 6-1 6-1 6-1 6-0 6-0	303 237 310 214 188 209	5/16/89 2/4/89 10/21/88 5/17/91 5/28/90 2/27/91	R 1 1 R R	Michigan State Eastern Kentucky Washington Arizona State Eastern Michigan Catawba Georgia Tech	Aug. 27 Greenacres, Fla. Missouri City, Texas Norco, Calif. Clyde, Ohio Wilson, N.C. Phenix City, Ala.
Practice S	Worthy, Jerel Squad Adams, Aaron Aiyewa, Victor Gerhart, Garth Gillett, Alex Rolle, Jumal Smith, Orwin Tiller, Andrew Walker, Tyrone	T LB C WR CB RB	6-2 6-5 6-1 6-1 6-1 6-0 6-0 6-4	303 237 310 214 188 209 324	4/26/90 5/16/89 2/4/89 10/21/88 5/17/91 5/28/90 2/27/91 3/13/89	R 1 1 R R R R 2	Michigan State Eastern Kentucky Washington Arizona State Eastern Michigan Catawba Georgia Tech Syracuse	Aug. 27 Greenacres, Fla. Missouri City, Texas Norco, Calif. Clyde, Ohio Wilson, N.C. Phenix City, Ala. Central Islip, N.Y.
Practice S	Worthy, Jerel Squad Adams, Aaron. Aiyewa, Victor. Gerhart, Garth. Gillett, Alex. Rolle, Jumal Smith, Orwin. Tiller, Andrew. Walker, Tyrone	T LB C WR CB RB G	6-2 6-5 6-1 6-1 6-0 6-0 6-4 5-10	303 237 310 214 188 209 324 191	5/16/89 2/4/89 10/21/88 5/17/91 5/28/90 2/27/91 3/13/89 8/25/90	R 1 1 R R R R R R R R R	Eastern Kentucky Washington Arizona State Eastern Michigan Catawba Georgia Tech Syracuse Illinois State	Aug. 27 Greenacres, Fla. Missouri City, Texas Norco, Calif. Clyde, Ohio Wilson, N.C. Phenix City, Ala. Central Islip, N.Y. Indianapolis, Ind.
Practice S	Worthy, Jerel Squad Adams, Aaron Aiyewa, Victor Gerhart, Garth Gillett, Alex Rolle, Jumal Smith, Orwin Tiller, Andrew Walker, Tyrone	T LB C WR CB RB	6-2 6-5 6-1 6-1 6-1 6-0 6-0 6-4	303 237 310 214 188 209 324	4/26/90 5/16/89 2/4/89 10/21/88 5/17/91 5/28/90 2/27/91 3/13/89	R 1 1 R R R R 2	Michigan State Eastern Kentucky Washington Arizona State Eastern Michigan Catawba Georgia Tech Syracuse	Aug. 27 Greenacres, Fla. Missouri City, Texas Norco, Calif. Clyde, Ohio Wilson, N.C. Phenix City, Ala. Central Islip, N.Y.
Practice S	Worthy, Jerel Squad Adams, Aaron Aiyewa, Victor Gerhart, Garth Gillett, Alex Rolle, Jumal Smith, Orwin Tiller, Andrew Walker, Tyrone Physically Unable to Perform Tretter, JC	T LB C WR CB RB G	6-2 6-5 6-1 6-1 6-0 6-0 6-4 5-10	303 237 310 214 188 209 324 191	5/16/89 2/4/89 10/21/88 5/17/91 5/28/90 2/27/91 3/13/89 8/25/90	R 1 1 R R R R R R R R R	Eastern Kentucky Washington Arizona State Eastern Michigan Catawba Georgia Tech Syracuse Illinois State	Aug. 27 Greenacres, Fla. Missouri City, Texas Norco, Calif. Clyde, Ohio Wilson, N.C. Phenix City, Ala. Central Islip, N.Y. Indianapolis, Ind.
Practice S	Worthy, Jerel Squad Adams, Aaron Aiyewa, Victor Gerhart, Garth Gillett, Alex Rolle, Jumal Smith, Orwin Tiller, Andrew Walker, Tyrone Physically Unable to Perform Tretter, JC	T LB C WR CB RB G WR	6-2 6-5 6-1 6-1 6-0 6-0 6-4 5-10	303 237 310 214 188 209 324 191	5/16/89 2/4/89 10/21/88 5/17/91 5/28/90 2/27/91 3/13/89 8/25/90	R 1 1 1 R R R R R R R R R	Eastern Kentucky Washington Arizona State Eastern Michigan Catawba Georgia Tech Syracuse Illinois State	Aug. 27 Greenacres, Fla. Missouri City, Texas Norco, Calif. Clyde, Ohio Wilson, N.C. Phenix City, Ala. Central Islip, N.Y. Indianapolis, Ind.
Practice S	Worthy, Jerel Squad Adams, Aaron Aiyewa, Victor Gerhart, Garth Gillett, Alex Rolle, Jumal Smith, Orwin Tiller, Andrew Walker, Tyrone Physically Unable to Perform Tretter, JC eserve Barrington, Sam	T LB CWR CB RB G WR	6-2 6-5 6-1 6-1 6-0 6-0 6-4 5-10	303 237 310 214 188 209 324 191	5/16/89 2/4/89 10/21/88 5/17/91 5/28/90 2/27/91 3/13/89 8/25/90	R 1 1 R R R R R R R R R	Eastern Kentucky Washington Arizona State Eastern Michigan Catawba Georgia Tech Syracuse Illinois State	Aug. 27 Greenacres, Fla. Missouri City, Texas Norco, Calif. Clyde, Ohio Wilson, N.C. Phenix City, Ala. Central Islip, N.Y. Indianapolis, Ind.
77 54 72 1 20 34 68 83 Reserve/P 73 Injured Re	Worthy, Jerel Squad Adams, Aaron Aiyewa, Victor Gerhart, Garth Gillett, Alex Rolle, Jumal Smith, Orwin Tiller, Andrew Walker, Tyrone Physically Unable to Perform Tretter, JC	T LB CWR CB RB G WR	6-2 6-5 6-1 6-1 6-0 6-0 6-4 5-10	308 303 237 310 214 188 209 324 191 307	4/26/90 5/16/89 2/4/89 10/21/88 5/17/91 5/28/90 2/27/91 3/13/89 8/25/90 2/12/91	R 1 1 1 R R R R R R R R R	Michigan State Eastern Kentucky Washington Arizona State Eastern Michigan Catawba Georgia Tech Syracuse Illinois State Cornell	Aug. 27 Greenacres, Fla. Missouri City, Texas Norco, Calif. Clyde, Ohio Wilson, N.C. Phenix City, Ala. Central Islip, N.Y. Indianapolis, Ind. Aug. 27
Practice S	Worthy, Jerel Squad Adams, Aaron Aiyewa, Victor Gerhart, Garth Gillett, Alex Rolle, Jumal Smith, Orwin Tiller, Andrew Walker, Tyrone Physically Unable to Perform Tretter, JC eserve Barrington, Sam	T LB CWR CB RB G WR	6-2 6-5 6-1 6-1 6-1 6-0 6-4 5-10 6-4	308 303 237 310 214 188 209 324 191 307	4/26/90 5/16/89 2/4/89 10/21/88 5/17/91 5/28/90 2/27/91 3/13/89 8/25/90 2/12/91	R 1 1 1 R R R R 2 R R R R	Michigan State Eastern Kentucky Washington Arizona State Eastern Michigan Catawba Georgia Tech Syracuse Illinois State Cornell South Florida	Aug. 27 Greenacres, Fla. Missouri City, Texas Norco, Calif. Clyde, Ohio Wilson, N.C. Phenix City, Ala. Central Islip, N.Y. Indianapolis, Ind. Aug. 27
77 54 72 1 20 34 68 83 Reserve/P 73 Injured Re 58 75	Worthy, Jerel Squad Adams, Aaron Aiyewa, Victor Gerhart, Garth Gillett, Alex Rolle, Jumal Smith, Orwin Tiller, Andrew Walker, Tyrone Physically Unable to Perform Tretter, JC Seerve Barrington, Sam Bulaga, Bryan	TLBCWRCBRBGWR	6-2 6-5 6-1 6-1 6-1 6-0 6-4 5-10 6-4 6-1 6-5	308 303 237 310 214 188 209 324 191 307	4/26/90 5/16/89 2/4/89 10/21/88 5/17/91 5/28/90 2/27/91 3/13/89 8/25/90 2/12/91 10/5/90 3/21/89	R 1 1 1 R R R R 2 2 R R R 4	Michigan State Eastern Kentucky Washington Arizona State Eastern Michigan Catawba Georgia Tech Syracuse Illinois State Cornell South Florida Lowa	Aug. 27 Greenacres, Fla. Missouri City, Texas Norco, Calif. Clyde, Ohio Wilson, N.C. Phenix City, Ala. Central Islip, N.Y. Indianapolis, Ind. Aug. 27 Nov. 5 Aug. 27
Practice S 77 54 72 1 20 34 68 83 Reserve/P 73 Injured Re 58 75 18	Worthy, Jerel Squad Adams, Aaron Aiyewa, Victor Gerhart, Garth Gillett, Alex Rolle, Jumal Smith, Orwin Tiller, Andrew Walker, Tyrone Physically Unable to Perform Tretter, JC Barrington, Sam Bulaga, Bryan Cobb, Randall* Dorsey, Kevin	TLBCWRCBRBGWRTLBTWR	6-2 6-5 6-1 6-1 6-0 6-0 6-4 5-10 6-4 6-1 6-5 5-10 6-1	308 303 237 310 214 188 209 324 191 307 235 314 192 207	4/26/90 5/16/89 2/4/89 10/21/88 5/17/91 5/28/90 2/27/91 3/13/89 8/25/90 2/12/91 10/5/90 3/21/89 8/22/90 2/23/90	R 1 1 R R R 2 R R R 4 3 R R	Michigan State Eastern Kentucky Washington Arizona State Eastern Michigan Catawba Georgia Tech Syracuse Illinois State Cornell South Florida Iowa Kentucky Maryland	Aug. 27 Greenacres, Fla. Missouri City, Texas Norco, Calif. Clyde, Ohio Wilson, N.C. Phenix City, Ala. Central Islip, N.Y. Indianapolis, Ind. Aug. 27 Nov. 5 Aug. 27 Oct. 15 Aug. 27
Practice S 77 54 72 1 20 34 68 83 Reserve/P 73 Injured Re 58 75 18 6 13	Worthy, Jerel Squad Adams, Aaron Aiyewa, Victor Gerhart, Garth Gillett, Alex Rolle, Jumal Smith, Orwin Tiller, Andrew Walker, Tyrone Physically Unable to Perform Tretter, JC eserve Barrington, Sam Bulaga, Bryan Cobb, Bandall* Dorsey, Kevin Cunningham, Sederrik	TLBCWRCBRBGWRTLBTLBT	6-2 6-5 6-1 6-1 6-0 6-0 6-4 5-10 6-4 6-1 6-5 5-10 6-1 5-11	308 303 237 310 214 188 209 324 191 307 235 314 192 207 192	4/26/90 5/16/89 2/4/89 10/21/88 5/17/91 5/28/90 2/27/91 3/13/89 8/25/90 2/12/91 10/5/90 3/21/89 8/22/90 2/23/90 7/14/89	R 1 1 1 R R R R 2 R R R 4 4 3 3 R R R R	Eastern Kentucky Washington Arizona State Eastern Michigan Catawba Georgia Tech Syracuse Illinois State Cornell South Florida Iowa Kentucky Maryland Furman	Aug. 27 Greenacres, Fla. Missouri City, Texas Norco, Calif. Clyde, Ohio Wilson, N.C. Phenix City, Ala. Central Islip, N.Y. Indianapolis, Ind. Aug. 27 Nov. 5 Aug. 27 Oct. 15 Aug. 27 Aug. 6
Practice S 77 54 72 1 20 34 68 83 Reserve/P 73 Injured Re 58 75 18 6 13 88	Worthy, Jerel Squad Adams, Aaron Aiyewa, Victor Gerhart, Garth Gillett, Alex Rolle, Jumal Smith, Orwin Tiller, Andrew Walker, Tyrone Physically Unable to Perform Tretter, JC Seerve Barrington, Sam Bulaga, Bryan Cobb, Randall* Dorsey, Kevin Cunningham, Sederrik Finley, Jermichael	TLBCWRCBRBGWRT	6-2 6-5 6-1 6-1 6-0 6-0 6-4 5-10 6-4 6-1 6-5 5-10 6-1 5-11 6-5	308 303 237 310 214 188 209 324 191 307 235 314 192 207 192 247	4/26/90 5/16/89 2/4/89 10/21/88 5/17/91 5/28/90 2/27/91 3/13/89 8/25/90 2/12/91 10/5/90 3/21/89 8/22/90 2/23/90 7/14/89 3/26/87	R 1 1 1 R R R R 2 R R R 4 4 3 3 R R R 6 6	Michigan State Eastern Kentucky Washington Arizona State Eastern Michigan Catawba Georgia Tech Syracuse Illinois State Cornell South Florida lowa Kentucky Maryland Furman Texas	Aug. 27 Greenacres, Fla. Missouri City, Texas Norco, Calif. Clyde, Ohio Wilson, N.C. Phenix City, Ala. Central Islip, N.Y. Indianapolis, Ind. Aug. 27 Nov. 5 Aug. 27 Oct. 15 Aug. 26 Noy. 5
Practice S	Worthy, Jerel Squad Adams, Aaron Aiyewa, Victor. Gerhart, Garth Gillett, Alex Rolle, Jumal Smith, Orwin Tiller, Andrew Walker, Tyrone Physically Unable to Perform Tretter, JC. Seserve Barrington, Sam Bulaga, Bryan Cobb, Randall* Dorsey, Kevin Cunningham, Sederrik Finley, Jermichael Francois, Robert	TLBVRCBRBGWRTLBTLBTWR	6-2 6-5 6-1 6-1 6-1 6-0 6-0 6-4 5-10 6-4 6-1 6-5 5-11 6-5 6-2	308 303 237 310 214 188 209 324 191 307 235 314 192 207 192 247 255	4/26/90 5/16/89 2/4/89 10/21/88 5/17/91 5/28/90 2/27/91 3/13/89 8/25/90 2/12/91 10/5/90 3/21/89 8/22/90 2/23/90 7/14/89 3/26/87 5/14/85	R 1 1 1 R R R R R 2 R R R 4 3 3 R R R 6 4 4	Michigan State Eastern Kentucky Washington Arizona State Eastern Michigan Catawba Georgia Tech Syracuse Illinois State Cornell South Florida Iowa Kentucky Maryland Furman Texas Boston College	Aug. 27 Greenacres, Fla. Missouri City, Texas Norco, Calif. Clyde, Ohio Wilson, N.C. Phenix City, Ala. Central Islip, N.Y. Indianapolis, Ind. Aug. 27 Nov. 5 Aug. 27 Oct. 15 Aug. 27 Aug. 6 Nov. 5 Oct. 7
Practice S 77 54 72 1 20 34 68 83 Reserve/P 73 Injured Re 58 75 18 6 13 88 49 26	Worthy, Jerel Squad Adams, Aaron Aiyewa, Victor Gerhart, Garth Gillett, Alex Rolle, Jumal Smith, Orwin Tiller, Andrew Walker, Tyrone Physically Unable to Perform Tretter, JC Barrington, Sam Bulaga, Bryan Cobb, Randall* Dorsey, Kevin Cunningham, Sederrik Finley, Jermichael Francois, Robert Harris, DuJuan	TLBCWRCBRBGWRT	6-2 6-5 6-1 6-1 6-1 6-0 6-0 6-4 5-10 6-4 6-1 6-5 5-11 6-5 6-2 5-8	308 303 237 310 214 188 209 324 191 307 235 314 192 207 192 247 255 203	4/26/90 5/16/89 2/4/89 10/21/88 5/17/91 5/28/90 2/27/91 3/13/89 8/25/90 2/12/91 10/5/90 3/21/89 8/22/90 2/23/90 7/14/89 3/26/87 5/14/85 9/3/88	R 1 1 1 R R R R 2 R R R 4 3 R R R 6 6 4 1 1	Michigan State Eastern Kentucky Washington Arizona State Eastern Michigan Catawba Georgia Tech Syracuse Illinois State Cornell South Florida Iowa Kentucky Maryland Furman Texas Boston College Troy	Aug. 27 Greenacres. Fla. Missouri City. Texas Norco, Calif. Clyde, Ohio Wilson, N.C. Phenix City, Ala. Central Islip, N.Y. Indianapolis, Ind. Aug. 27 Nov. 5 Aug. 27 Oct. 15 Aug. 6 Nov. 5 Oct. 7 Aug. 6 Nov. 5
Practice S 77 54 72 1 20 34 68 83 Reserve/P 73 Injured Re 58 75 18 6 13 88 49 26 29	Worthy, Jerel Squad Adams, Aaron. Aiyewa, Victor. Gerhart, Garth. Gillett, Alex Rolle, Jumal Smith, Orwin. Tiller, Andrew. Walker, Tyrone Physically Unable to Perform Tretter, JC. Seserve Barrington, Sam Bulaga, Bryan. Cobb, Randall* Dorsey, Kevin. Cunningham, Sederrik Finley, Jermichael. Francois, Robert. Harris, DuJuan Hayward, Casey	TLBCWRCBRBGWRTLBTWRWRWRTWRWR	6-2 6-5 6-1 6-1 6-0 6-0 6-4 5-10 6-4 6-1 6-5 5-10 6-1 5-11 6-5 5-2 5-8 5-11	308 303 237 310 214 188 209 324 191 307 235 314 192 207 192 247 255 203 192	4/26/90 5/16/89 2/4/89 10/21/88 5/17/91 5/28/90 2/27/91 3/13/89 8/25/90 2/12/91 10/5/90 3/21/89 8/22/90 2/23/90 7/14/89 3/26/87 5/14/85 9/3/88 9/9/89	R 1 1 1 R R R R 2 R R R 4 3 3 R R R 6 6 4 1 2	Michigan State Eastern Kentucky Washington Arizona State Eastern Michigan Catawba Georgia Tech Syracuse Illinois State Cornell South Florida Iowa Kentucky Maryland Furman Texas Boston College Troy Vanderbilt	Aug. 27 Greenacres, Fla. Missouri City, Texas Norco, Calif. Clyde, Ohio Wilson, N.C. Phenix City, Ala. Central Islip, N.Y. Indianapolis, Ind. Aug. 27 Nov. 5 Aug. 27 Qct. 15 Aug. 27 Aug. 6 Nov. 5 Oct. 7 Aug. 27 Aug. 27
Practice S 77 54 72 1 20 34 68 83 Reserve/P 73 Injured Re 58 75 18 6 13 88 49 26 29 25	Worthy, Jerel Squad Adams, Aaron Aiyewa, Victor Gerhart, Garth Gillett, Alex Rolle, Jumal Smith, Orwin Tiller, Andrew Walker, Tyrone Physically Unable to Perform Tretter, JC Peserve Barrington, Sam Bulaga, Bryan Cobb, Randall* Dorsey, Kevin Cunningham, Sederrik Finley, Jermichael Francois, Robert Harris, DuJuan Hayward, Casey Nixon, James	TLBCCWRCBRBGWRTLBTWRWRTWRWRWRTELBLBTWR	6-2 6-5 6-1 6-1 6-0 6-0 6-4 5-10 6-4 6-1 6-5 5-10 6-1 5-11 6-5 6-2 5-8 5-11 6-0	308 303 237 310 214 188 209 324 191 307 235 314 192 207 192 247 255 203 192 186	4/26/90 5/16/89 2/4/89 10/21/88 5/17/91 5/28/90 2/27/91 3/13/89 8/25/90 2/12/91 10/5/90 3/21/89 8/22/90 2/23/90 7/14/89 3/26/87 5/14/85 9/3/88 9/9/89 2/2/88	R 1 1 1 R R R R 2 R R R 4 3 R R R 6 4 4 1 1 2 1 1	Eastern Kentucky Washington Arizona State Eastern Michigan Catawba Georgia Tech Syracuse Illinois State Cornell South Florida Iowa Kentucky Maryland Furman Texas Boston College Troy Vanderbilt California (Pa.)	Aug. 27 Greenacres, Fla. Missouri City, Texas Norco, Calif. Clyde, Ohio Wilson, N.C. Phenix City, Ala. Central Islip, N.Y. Indianapolis, Ind. Aug. 27 Nov. 5 Aug. 27 Qct. 15 Aug. 27 Aug. 6 Nov. 5 Oct. 7 Aug. 23 Nov. 23
Practice S 77 54 72 1 20 34 68 83 Reserve/P 73 Injured Re 58 75 18 6 13 88 49 26 29	Worthy, Jerel Squad Adams, Aaron. Aiyewa, Victor. Gerhart, Garth. Gillett, Alex Rolle, Jumal Smith, Orwin. Tiller, Andrew. Walker, Tyrone Physically Unable to Perform Tretter, JC. Seserve Barrington, Sam Bulaga, Bryan. Cobb, Randall* Dorsey, Kevin. Cunningham, Sederrik Finley, Jermichael. Francois, Robert. Harris, DuJuan Hayward, Casey	TLBCCWRCBRBGWRTLBTWRWRTWRWRWRTELBLBTWR	6-2 6-5 6-1 6-1 6-0 6-0 6-4 5-10 6-4 6-1 6-5 5-10 6-1 5-11 6-5 5-2 5-8 5-11	308 303 237 310 214 188 209 324 191 307 235 314 192 207 192 247 255 203 192	4/26/90 5/16/89 2/4/89 10/21/88 5/17/91 5/28/90 2/27/91 3/13/89 8/25/90 2/12/91 10/5/90 3/21/89 8/22/90 2/23/90 7/14/89 3/26/87 5/14/85 9/3/88 9/9/89	R 1 1 1 R R R R 2 R R R 4 3 3 R R R 6 6 4 1 2	Michigan State Eastern Kentucky Washington Arizona State Eastern Michigan Catawba Georgia Tech Syracuse Illinois State Cornell South Florida Iowa Kentucky Maryland Furman Texas Boston College Troy Vanderbilt	Aug. 27 Greenacres, Fla. Missouri City, Texas Norco, Calif. Clyde, Ohio Wilson, N.C. Phenix City, Ala. Central Islip, N.Y. Indianapolis, Ind. Aug. 27 Nov. 5 Aug. 27 Qct. 15 Aug. 27 Aug. 6 Nov. 5 Oct. 7 Aug. 27 Aug. 27

^{*} designated for return

THE DOPE SHEET YVAVA NEI How Reg. season NUMERICAL ROSTER Wt Exp College Acquired GP/GS/DNP/IA Mason Crosby... 6-1 207 29 11/0/0/0 Colorado D6c-07 200 11/0/0/0 8 Tim Masthay . . . 26 FA-10 6-1 Kentucky 10 Matt Flynn... 6-2 225 28 6 Louisiana State FA-13 1/0/1/0 11 6-2 218 24 2 Virginia Tech FA-12 11/4/0/0 QB 6-2 225 29 9 D1-05 8/8/0/3 12 California WR W-13 (SF) 228 24 R Kansas State 13 Chris Harner 6-1 2/0/0/4 16 Scott Tolzien . . 6-2 213 26 3 Wisconsin FA-13 3/2/0/0 19 182 23 R Louisiana Tech FA-13 5/0/1/0 22 Jerron McMillian..... S 5-11 203 24 2 D4b-12 11/2/0/0 Maine Johnathan Franklin . . . 23 RB 5-10 205 24 R UCLA D4c-13 11/0/0/0 24 6-0 200 29 8 Utah State W-06 (Car) 7/0/1/3 27 Eddie Lacy RB 5-11 230 23 R Alabama D2-13 10/10/0/1 28 216 23 FA-12 1/0/0/0 Sean Richardson..... 6-2 Vanderbilt W-07 (Pit) 30 6-0 250 31 8 Shippensburg 10/4/0/1 31 Davon House 6-1 195 24 3 New Mexico State D4-11 11/4/0/0 32 5-10 207 23 R SMU FA-13 11/1/0/0 22 R 33 Micah Hyde......CB 6-0 197 Iowa D5a-13 11/1/0/0 9/9/0/2 37 5-11 184 25 4 Miami FA-10 38 Tramon Williams..... 5-11 191 30 Louisiana Tech FA-06 11/11/0/0 42 Morgan Burnett..... 209 24 4 Georgia Tech 8/8/0/3 43 6-0 195 25 Arkansas State FA-11 11/11/0/0 3 44 6-2 218 27 Buffalo D6-10 8/1/0/3 50 6-1 242 29 Ohio State D1-06 11/11/0/0 51 6-2 248 24 R Illinois State D6-13 7/2/0/4 .. LB 52 255 27 Southern California D1b-09 6-3 7/7/0/4 265 6/4/0/5 53 Nick Perry . . LB 6-3 23 Southern California D1-12 55 . LB 6-3 260 23 R Eastern Michigan FA-13 9/2/0/2 57 Jamari Lattimore..... 6-2 237 25 3 Middle Tennessee State FA-11 11/3/0/0 59 LB 6-3 242 D7-09 8/8/0/3 27 Colorado 61 Brett Goode. . LS 6-1 255 29 6 Arkansas FA-08 11/0/0/0 62 Evan Dietrich-SmithC/G 6-2 308 27 Idaho State FA-10 11/11/0/0 65 . G 6-3 324 24 R Oklahoma State FA-13 8/0/0/3 .T/G 6-4 305 24 West Virginia 67 Don Barclay 2 FA-12 9/9/0/2 David Bakhtiari 69 6-4 300 22 R Colorado D4a-13 11/11/0/0 D4-09 11/11/0/0 70 T.J. Lang..... 6-4 318 26 Eastern Michigan 71 . G 6-3 318 27 6 Central Florida D4b-08 11/11/0/0 Josh Sitton . . . 74 Marshall Newhouse 6-4 319 25 4 Texas Christian D5b-10 11/2/0/0 76 6-0 300 24 2 Iowa D4a-12 11/1/0/0 24 Mississippi State D1-11 78 Derek Sherrod. 6-6 321 3 2/0/0/1 79 Rvan PickettDT 6-2 338 34 13 Ohio State UFA-06 (StL) 11/11/0/0 81 Andrew Quarless.... .TE 6-4 252 25 4 Penn State D5a-10 11/6/0/0 Ryan Taylor..... 82 .TE 6-3 254 26 North Carolina D7a-11 9/1/0/2 6-3 249 6/0/0/0 85 .TE 24 R Ohio State FA-13 86 6-3 250 24 FA-12 .TE Newberry 9/0/0/2 87 WR 217 6 11/11/0/0 Jordy Nelson. . 6-3 28 Kansas State D2a-08 89 James Jones..... .WR 6-1 208 29 7 San Jose State D3a-07 9/9/0/2 90 DT 6-2 337 27 Boston College D1a-09 11/11/0/0 93 Josh Bovd..... DE 6-3 310 24 R Mississippi State D5b-13 4/0/0/7 95 . DE 6-4 285 23 R UCLA D1-13 11/0/0/0 96 Mike Neal . . . DF/LB 6-3 285 26 Purdue D2-10 11/7/0/0 4 97 325 30 Texas A&M D6a-06 10/6/0/1 98 6-3 305 26 East Carolina D7-10 7/0/0/4 Jerel Worthy DE 304 0/0/0/0 99 6-2 23 Michigan State D2a-12 **Practice Squad** 214 22 R FA-13 0/0/0/0 Alex Gillett. . 6-1 Eastern Michigan 20 188 Jumal Rolle......CB 6-0 23 R Catawba FA-13 0/0/0/0 34 6-0 209 22 R Georgia Tech FA-13 0/0/0/0 54 6-1 237 24 Washington FA-13 0/0/0/0 68 6-4 324 24 2 FA-13 0/0/0/0 Syracuse 72 Garth Gerhart . . . 6-1 310 25 Arizona State FA-13 0/0/0/0 6-5 303 24 R Eastern Kentucky FA-13 0/0/0/0 77 83 Tyrone Walker..... 5-10 23 R Illinois State FA-13 0/0/0/0 Reserve/Physically Unable to PerformT 6-4 307 22 R Cornell D4b-13 73 Injured Reserve .WR 207 23 R D7b-13 6 Kevin Dorsey. 6-1 Maryland 0/0/0/0 5-11 205 33 10 FA-13 2/1/7/0 9 Seneca Wallace.....QB Iowa State 13 5-11 192 24 R Furman FA-13 0/0/0/0 18 5-10 192 23 D2-11 5/4/0/0 3 Kentucky 25 6-0 186 25 1 California (Pa.) FA-12 3/0/0/3 25 26 5-8 203 Troy FA-12 0/0/0/0 29 Casey Hayward CB 5-11 192 24 Vanderbilt D2b-12 3/1/0/7 6-2 49 Robert François LB 250 28 4 Boston College FA-09 4/0/0/0

Sam Barrington.....

Bryan Bulaga......T

Greg Van Roten

58

64

75

88

23

23

24

26

R

2

4

6

South Florida

Pennsylvania

Iowa

Texas

D7c-13

FA-12

D1-10

D3-08

7/0/0/1

3/0/0/2

0/0/0/0

6/5/0/2

6-1

6-3

6-5

235

303

314

247

^{*} designated for return

ROSTER BY POSITION

QUARTERBACK (3)

Matt Flynn Aaron Rodgers Scott Tolzien

FULLBACK (1)

John Kuhn

RUNNING BACK (3)

Johnathan Franklin Eddie Lacy James Starks

WIDE RECEIVER (5)

Jarrett Boykin Chris Harper James Jones Jordy Nelson Myles White

TIGHT END (4)

Brandon Bostick Andrew Quarless Jake Stoneburner Ryan Taylor

OFFENSIVE LINE (8)

David Bakhtiari
Don Barclay
Evan Dietrich-Smith
T.J. Lang
Marshall Newhouse
Derek Sherrod
Josh Sitton
Lane Taylor

DEFENSIVE LINE (8)

Josh Boyd
Mike Daniels
Johnny Jolly
Datone Jones
Ryan Pickett
B.J. Raji
C.J. Wilson
Jerel Worthy

LINEBACKER (8)

A.J. Hawk
Brad Jones
Jamari Lattimore
Clay Matthews
Andy Mulumba
Mike Neal (also DE)
Nate Palmer
Nick Perry

CORNERBACK (5)

Jarrett Bush Davon House <u>Micah Hyde</u> Sam Shields Tramon Williams

SAFETY (5)


Chris Banjo Morgan Burnett M.D. Jennings Jerron McMillian Sean Richardson

SPECIALIST (3)

Mason Crosby Brett Goode Tim Masthay

Rookies and first-year players are underlined

PRONUNCIATION GUIDE	
David Bakhtiari bock-tee-R-ee	Ryan PickettPICK-ett
Don BarclayBAR-clay	Andrew QuarlessQUAR-liss
Brett Goode	B.J. Raji
Datone JonesDAY-tone	Derek Sherrodsher-ROD
John KuhnKOON	Josh Sitton SITT-en
Tim Masthay MASS-tay	Scott Tolzien toll-ZEEN
Jerron McMillianjuh-RON mick-MILL-in	Tramon Williams trah-MAHN
Andy Mulumba moo-LOOM-bah	Jerel Worthy



OFFENSE

WR:	87	Jordy Nelson	<u>19</u>	Myles White	<u>13</u>	Chris Harper
LT:	<u>69</u>	David Bakhtiari	74	Marshall Newhouse	78	Derek Sherrod
LG:	71	Josh Sitton	<u>65</u>	Lane Taylor		
C:	62	Evan Dietrich-Smith	70	T.J. Lang		
RG:	70	T.J. Lang	<u>65</u>	Lane Taylor		
RT:	67	Don Barclay	74	Marshall Newhouse	78	Derek Sherrod
TE:	81	Andrew Quarless	82	Ryan Taylor	<u>86</u>	Brandon Bostick
					<u>85</u>	Jake Stoneburner
WR:	89	James Jones	11	Jarrett Boykin		
QB:	12	Aaron Rodgers	16	Scott Tolzien	10	Matt Flynn
RB:	<u>27</u>	Eddie Lacy	44	James Starks	<u>23</u>	Johnathan Franklin
FB:	30	John Kuhn				
				<u>DEFENSE</u>		
LDE:	90	B.J. Raji	98	C.J. Wilson	<u>95</u>	Datone Jones
NT:	79	Ryan Pickett	<u>93</u>	<u>Josh Boyd</u>		
RDE:	97	Johnny Jolly	76	Mike Daniels	96	Mike Neal
					99	Jerel Worthy
LOLB:	53	Nick Perry	96	Mike Neal		
BLB:	50	A.J. Hawk	57	Jamari Lattimore		
MLB:	59	Brad Jones	57	Jamari Lattimore		
ROLB:	52	Clay Matthews	<u>55</u>	Andy Mulumba	<u>51</u>	Nate Palmer
LCB:	38	Tramon Williams	31	Davon House	<u>33</u>	Micah Hyde
RCB:	37	Sam Shields	24	Jarrett Bush		
SS:	42	Morgan Burnett	22	Jerron McMillian		
FS:	43	M.D. Jennings	<u>32</u>	Chris Banjo	28	Sean Richardson
			SI	PECIAL TEAMS		
K:	2	Mason Crosby	8	Tim Masthay		
P:	8	Tim Masthay	2	Mason Crosby		
H:	8	Tim Masthay	_			
PR:	<u>33</u>	Micah Hyde	<u>23</u>	Johnathan Franklin		
KR:	<u>33</u>	Micah Hyde	<u>23</u>	Johnathan Franklin		
LS:	61	Brett Goode	82	Ryan Taylor		

Rookies and first-year players are underlined

COACH LOCATIONS

- ► Coaches' Box: Dom Capers (defensive coordinator), Joel Hilgenberg (assistant offensive line), Ben McAdoo (quarterbacks), Scott McCurley (defensive quality control), John Rushing (offensive assistant/special teams) and Joe Whitt (secondary cornerbacks).
- ▶ Sideline: Edgar Bennett (wide receivers), James Campen (offensive line), Tom Clements (offensive coordinator), Mike Eayrs (research and development), Jerry Fontenot (tight ends), Kevin Greene (outside linebackers), Mark Lovat (strength and conditioning coordinator), Chad Morton (special teams assistant), Winston Moss (inside linebackers/asst. head coach), Darren Perry (secondary safeties), Shawn Slocum (special teams coordinator), Mike Trgovac (defensive line) and Alex Van Pelt (running backs).



HOW THE PACKERS WERE BUILT

Year	Record	Draft (31)	Waivers (3)	Free Agents (19)
2005	4-12	QB Aaron Rodgers D1		
2006	8-8	LB A.J. Hawk D1	CB Jarrett Bush (Car)	DT Ryan Pickett (UFA)
		DT Johnny Jolly D6a		CB Tramon Williams
2007	13-3	WR James Jones D3a	FB John Kuhn (Pit)	
		K Mason Crosby D6c		
2008	6-10	WR Jordy Nelson D2a		LS Brett Goode
		G Josh Sitton D4b		
2009	11-5	DT B.J. Raji D1a		
		LB Clay Matthews D1b		
		G T.J. Lang D4		
		LB Brad Jones D7		
2010	10-6	DE/LB Mike Neal D2		C/G Evan Dietrich-Smith
		S Morgan Burnett D3		P Tim Masthay
		TE Andrew Quarless D5a		CB Sam Shields
		T Marshall Newhouse D5b		
		RB James Starks D6		
		DE C.J. Wilson D7		
2011	15-1	T Derek Sherrod D1		S M.D. Jennings
		CB Davon House D4		LB Jamari Lattimore
		TE Ryan Taylor D7a		
2012	11-5	LB Nick Perry D1		T/G Don Barclay
		DE Jerel Worthy D2a		TE Brandon Bostick
		DE Mike Daniels D4a		WR Jarrett Boykin
		S Jerron McMillian D4b		S Sean Richardson
2013	5-5-1	DE Datone Jones D1	WR Chris Harper (SF)	S Chris Banjo
		RB Eddie Lacy D2		QB Matt Flynn (D7a-08)
		T David Bakhtiari D4a		LB Andy Mulumba
		RB Johnathan Franklin D4c		TE Jake Stoneburner
		CB Micah Hyde D5a		G Lane Taylor
		DE Josh Boyd D5b		QB Scott Tolzien
		LB Nate Palmer D6		WR Myles White

TEAM STATISTICS/STARTERS

OFFE	NS	Ε					Fi	rst D	own	s	Third	Fourth	To	tal Off	ense	Net	Rushi	na	Net Passing			QB	Punts	Punts	Pen	Fumbles	2-pt	
Date/Opp		_ 1	2	3	4	ОТ	Tot	t Ru	Pa	Pe	Downs	Downs	PI	Yds	Avg	Att	Yds	ΤĎ	Att-Com-Int	Yds	TD	Sacked	No/Avg	NetAvg	No/Yds	No-Lost	Conv	Poss
9/8 at	SF	7	7	7	7	0	23	3 5	16	2	4-10	0-0	58	385	6.6	19	63	1	37-21-1	322	3	2	6/46.2	44.8	5/44	1-1	0-0	13
9/15	Wa	ıs 10	14	14	0	0	28	3 10	18	0	4-10	1-1	70	580	8.3	24	139	1	42-34-0	441	4	4	3/40.3	37.3	4/40	1-1	0-0	11
9/22 at	Cin	0 1	16	14	0	0	27	11	12	4	4-13	0-2	77	399	5.2	30	182	1	43-26-2	217	1	4	3/43.3	43.3	4/55	2-2	0-0	12
10/6	Det	t 3	3	10	6	0	16	i 3	11	2	7-16	0-0	64	449	7.0	33	180	0	30-20-0	269	1	1	3/47.0	33.7	10/72	2-0	0-0	10
10/13 at	Bal	3	3	10	3	0	15	5 6	9	0	6-17	0-0	65	438	6.7	30	140	0	32-17-1	298	1	3	6/54.8	41.8	8/55	3-1	0-0	14
10/20	Cle	14	3	0	14	0	26	<i>i</i> 7	14	5	7-13	0-0	66	357	5.4	29	104	1	36-25-0	253	3	1	3/30.0	30.0	10/97	1-0	0-0	10
10/27 at	Mir	n 7	17	7	13	0	26	i 11	13	2	13-18	2-2	73	464	6.4	42	182	2	29-24-0	282	2	2	0/0.0	0.0	6/120	0-0	0-0	8
11/4	Chi	i 10	0	10	0	0	17	9	6	2	1-9	0-0	55	312	5.7	29	199	2	21-12-1	113	0	5	6/41.7	37.8	0/0	2-0	0-0	12
11/10	Phi	i 0	3	7	3	0	23	8	13	2	7-16	1-2	75	396	5.3	30	99	0	44-29-2	297	1	1	2/48.0	48.0	5/31	1-0	0-0	10
11/17 at	NY	G 0	6	0	7	0	16	3	13	0	2-8	0-1	54	394	7.3	20	55	1	34-24-3	339	0	0	4/45.0	37.0	5/38	0-0	0-0	12
11/24	Mir	n 7	0	0	16	3	30	11	16	3	3-16	2-2	89	494	5.6	34	196	2	53-28-0	298	1	2	8/40.8	40.8	7/50	0-0	0-1	15
11/28 at	Det	t																										
12/8	Atl																											
12/15 at	Dal																											
12/22	Pit																											
12/29 at	Chi	i																										
SEASON	l	61	72	79	69	3	247	84	141	22	58-146	6-10	746	4668	6.3	320	1539	11	401-260-10	3129	17	25	44/44.1	39.8	64/602	13-5	0-1	127

DEF	EI	NSE	Ξ					F	irst I	Oowi	าร	Third	Fourth	Tota	al Offe	nse	Net	Rushi	ng	Net Passing			QB	Punts	Punts	Pen	Fumbles	2-pt	
Date/O	pp		_ 1	2	3	4	ОТ	To	t Ru	Pa	Pe	Downs	Downs	PI	Yds	Avg	Att	Yds	TD	Att-Com-Int	Yds	TD	Sacked	No/Avg	NetAvg	No/Yds	No-Lost	Conv	Poss
9/8	at	SF	7	7	7	13	0	23	3 6	17	0	9-18	1-1	75	494	6.6	34	90	1	39-27-0	404	3	2	5/47.2	38.2	11/85	0-0	0-0	13
9/15		Was	0	0	7	13	0	18	3	15	0	3-11	1-2	58	422	7.3	17	108	0	40-26-1	314	3	1	5/36.8	34.6	7/78	0-0	0-1	11
9/22	at	Cin	14	0	7	13	0	19	9 5	12	2	4-11	0-0	56	297	5.3	24	82	2	28-20-1	215	2	4	3/43.7	43.7	5/43	5-3	0-0	12
10/6		Det	0	3	0	6	0	19	9 5	12	2	7-15	0-1	64	286	4.5	19	64	0	40-25-0	222	- 1	5	6/51.8	42.8	7/50	1-0	0-1	10
10/13	at	Bal	0	0	3	14	0	15	5 2	11	2	2-14	1-2	61	360	5.9	22	47	0	34-20-0	313	2	5	9/41.7	31.9	6/40	2-1	0-0	14
10/20		Cle	0	3	3	7	0	17	7 5	ç	3	7-18	2-5	68	216	3.2	23	83	0	42-17-1	133	1	3	3/44.3	31.7	12/106	0-0	0-0	10
10/27	at	Min	7	10	0	14	0	15	5 5	7	3	2-8	0-0	43	243	5.7	19	111	3	21-14-0	132	0	3	4/46.5	23.3	7/46	0-0	0-0	8
11/4		Chi	7	10	7	3	0	25	5 10	15	0	6-14	1-1	75	442	5.9	33	171	1	41-22-0	271	2	1	6/35.0	33.0	4/45	0-0	0-0	11
11/10		Phi	7	3	17	0	0	19	11	7	' 1	4-11	0-0	58	415	7.2	37	204	0	18-12-0	211	3	3	2/38.5	37.5	5/65	1-1	0-0	10
11/17	at	NYG	7	3	10	7	0	19	9 8	9	2	4-14	2-2	63	334	5.3	24	78	1	35-25-1	256	1	4	5/53.0	42.2	3/30	0-0	0-0	10
11/24		Min	3	10	7	3	3	28	3 13	13	2	6-16	0-0	79	447	5.7	43	232	1	30-21-0	215	1	6	6/42.8	41.5	5/53	2-1	0-0	14
11/28	at	Det																											
12/8		Atl																											
12/15	at	Dal																											
12/22		Pit																											
12/29	at	Chi																											
SEAS	ON		52	49	68	93	3	217	7 73	127	7 17	54-150	8-14	700	3956	5.7	295	1270	9	368-229-4	2686	19	37	54/43.8	36.3	72/641	11-6	0-2	123

OFFE	NSI	VE STA	ARTERS WR	WR	<u>TE</u>	LT	<u>LG</u>	<u>c</u>	RG	RT	2nd TE	3WR	QB	RB	FB	3rd TE	WR
9/8	at	SF	J.Nelson	R.Cobb	J.Finley	D.Bakhtiari	J.Sitton	E.Dietrich-Smith	T.Lang	D.Barclay	,	J.Jones	A.Rodgers	E.Lacy			
9/15		Was	J.Nelson	J.Jones	A.Quarless	D.Bakhtiari	J.Sitton	E.Dietrich-Smith	T.Lang	D.Barclay	1		A.Rodgers	E.Lacy	J.Kuhn		
9/22	at	Cin	J.Nelson	R.Cobb	J.Finley	D.Bakhtiari	J.Sitton	E.Dietrich-Smith	T.Lang	D.Barclay	1	J.Jones	A.Rodgers	J.Starks			
10/6		Det	J.Nelson	R.Cobb	J.Finley	D.Bakhtiari	J.Sitton	E.Dietrich-Smith	T.Lang	D.Barclay	1	J.Jones	A.Rodgers	E.Lacy			
10/13	at	Bal	J.Nelson	R.Cobb	J.Finley	D.Bakhtiari	J.Sitton	E.Dietrich-Smith	T.Lang	D.Barclay	1	J.Jones	A.Rodgers	E.Lacy			
10/20		Cle	J.Nelson	J.Boykin	J.Finley	D.Bakhtiari	J.Sitton	E.Dietrich-Smith	T.Lang	D.Barclay	A.Quarless	3	A.Rodgers	E.Lacy			
10/27	at	Min	J.Nelson	J.Boykin		D.Bakhtiari	J.Sitton	E.Dietrich-Smith	0	D.Barclay			A.Rodgers	,	J.Kuhn		
11/4		Chi	J.Nelson	J.Jones	A.Quarless	D.Bakhtiari	J.Sitton	E.Dietrich-Smith	0	D.Barclay		,	A.Rodgers	E.Lacy			
11/10		Phi	J.Nelson	J.Jones		D.Bakhtiari	J.Sitton	E.Dietrich-Smith	0	D.Barclay	1	J.Boykin	S.Wallace	E.Lacy	J.Kuhn		
11/17	at	NYG	J.Nelson	J.Jones		D.Bakhtiari	J.Sitton	E.Dietrich-Smith	. 3	M.Newhouse			S.Tolzien	E.Lacy	J.Kuhn		
11/24		Min	J.Nelson	J.Jones	A.Quarless	D.Bakhtiari	J.Sitton	E.Dietrich-Smith	T.Lang	M.Newhouse	R.Taylor		S.Tolzien	E.Lacy			
11/28	at	Det															
12/8		Atl															
12/15	at	Dal															
12/22		Pit															
12/29	at	Chi															
DEFE	NSI	VE STA	RTERS	NIT	DDE	LOLB	DI D	MLD	D	OL B	2d CB	LCB	DO			FC	O d. G

9/8 at SF B.Raji R.Pickett J.Jolly N.Perry A.Hawk B.Jones C.Matthews T.Williams S.Shields J.McMillian M.Jennings J	DEFE	NSI	VE STA	RTERS												
9/15 Was B.Raji R.Pickett J.Jolly N.Perry A.Hawk B.Jones C.Matthews T.Williams S.Shields C.Banjo M.Jennings O.Matthews D.House T.Williams S.Shields M.Burnett M.Jennings O.Matthews D.House M.Burnett M.Jennings D.House D.House D.House D.House M.Burnett M.Jennings D.House D.House D.House M.Burnett M.Jennings D.House D.House D.House D.House M.Burnett M.Jennings D.House D.House D.House M.Burnett M.Jennings D.House D.House D.House M.Burnett M.Jennings D.Ho				LDE	NT	RDE	LOLB	BLB	MLB	ROLB	3rd CB	LCB	RCB	SS	FS	3rd S
9/22 at Cin B.Raji R.Pickett M.Nerry A.Hawk B.Jones C.Matthews M.Hyde T.Williams S.Shields M.Burnett M.Jennings D.House M.Jennings D.House M.Jennings D.House D.House M.Jennings D.House D.House M.Jennings D.House D.House D.House M.Jennings D.House M.Jennings D.House D.House M.Jennings D	9/8	at	SF	B.Raji	R.Pickett	J.Jolly	N.Perry	A.Hawk	B.Jones	C.Matthews		T.Williams	S.Shields	J.McMillian	M.Jennings	
10/6 Det B.Raji R.Pickett J.Jolly M.Neal A.Hawk B.Jones C.Matthews D.House T.Williams S.Shields M.Burnett M.Jennings 10/13 at Bal B.Raji R.Pickett J.Jolly M.Neal A.Hawk J.Lattimore N.Perry T.Williams S.Shields M.Burnett M.Jennings 10/27 at Min B.Raji R.Pickett J.Jolly M.Neal A.Hawk J.Lattimore N.Palmer T.Williams S.Shields M.Burnett M.Jennings 11/14 Chi B.Raji R.Pickett M.Neal A.Hawk B.Jones A.Mulumba D.House T.Williams S.Shields M.Burnett M.Jennings 11/10 Phi B.Raji R.Pickett M.Neal A.Hawk B.Jones C.Matthews C.Hayward T.Williams S.Shields M.Burnett M.Jennings 11/17 at NYG B.Raji R.Pickett J.Jolly M.Neal A.Hawk B.Jones C.Matthews T.Williams S.Shields M.Burnett M.Jennings 11/18 A.Hawk B.Jones C.Matthews T.Williams D.House M.Burnett M.Jenning	9/15		Was	B.Raji	R.Pickett	J.Jolly	N.Perry	A.Hawk	B.Jones	C.Matthews		T.WIlliams	S.Shields	J.McMillian	M.Jennings	
10/13 at Bal B.Raji R.Pickett J.Jolly M.Neal A.Hawk J.Lattimore N.Perry T.Williams S.Shields M.Burnett M.Jennings 10/20 Cle B.Raji R.Pickett J.Jolly A.Mulumba A.Hawk J.Lattimore N.Palmer T.Williams S.Shields M.Burnett M.Jennings 11/4 Chi B.Raji R.Pickett M.Neal A.Hawk B.Jones C.Matthews C.Hayward T.Williams S.Shields M.Burnett M.Jennings 11/10 Phi B.Raji R.Pickett M.Neal A.Hawk B.Jones C.Matthews C.Hayward T.Williams S.Shields M.Burnett M.Jennings C.Matthews C.Hayward T.Williams S.Shields M.Burnett M.Jennings T.Williams S.Shields M.Burnett M.Jennings C.Matthews C.Hayward T.Williams S.Shields M.Burnett M.Jennings T.Williams S.Shields M.Burnett M.Jennings T.Williams D.House M.Burnett M.Jennings T.Ziba Atl Data Data Data Data Data Data Data Da	9/22	at	Cin	B.Raji	R.Pickett		N.Perry	A.Hawk	B.Jones	C.Matthews	M.Hyde	T.Williams	S.Shields	C.Banjo	M.Jennings	
10/20 Cle B.Raji R.Pickett J.Jolly A.Mulumba A.Hawk J.Lattimore N.Palmer T.Williams S.Shields M.Burnett M.Jennings 10/27 at Min B.Raji R.Pickett J.Jolly M.Neal A.Hawk J.Lattimore N.Palmer T.Williams S.Shields M.Burnett M.Jennings 11/4 Chi B.Raji R.Pickett M.Neal A.Hawk B.Jones A.Mulumba D.House T.Williams S.Shields M.Burnett M.Jennings 11/10 Phi B.Raji R.Pickett M.Neal A.Hawk B.Jones C.Matthews C.Hayward T.Williams S.Shields M.Burnett M.Jennings 11/17 at NYG B.Raji R.Pickett J.Jolly M.Neal A.Hawk B.Jones C.Matthews T.Williams D.House M.Burnett M.Jennings 11/24 Min B.Raji R.Pickett M.Daniels M.Neal A.Hawk B.Jones C.Matthews T.Williams D.House M.Burnett M.Jennings 11/28 at Det 12/8 Att 12/15 at Dal 12/22 Pit	10/6		Det	B.Raji	R.Pickett		M.Neal	A.Hawk	B.Jones	C.Matthews	D.House	T.Williams	S.Shields	M.Burnett	M.Jennings	
10/27 at Min B.Raji R.Pickett J.Jollý M.Neal A.Hawk J.Lattimore N.Palmer T.Williams S.Shields M.Burnett M.Jennings 11/4 Chi B.Raji R.Pickett M.Neal A.Hawk B.Jones A.Mulumba D.House T.Williams S.Shields M.Burnett M.Jennings 11/10 Phi B.Raji R.Pickett M.Neal A.Hawk B.Jones C.Matthews C.Hayward T.Williams S.Shields M.Burnett M.Jennings 11/17 at NYG B.Raji R.Pickett J.Jolly M.Neal A.Hawk B.Jones C.Matthews T.Williams D.House M.Burnett M.Jennings 11/24 Min B.Raji R.Pickett M.Daniels M.Neal A.Hawk B.Jones C.Matthews T.Williams D.House M.Burnett M.Jennings 11/28 at Det 12/8 Atl 12/15 at Dal 12/22 Pit	10/13	at	Bal	B.Raji	R.Pickett	J.Jolly	M.Neal	A.Hawk	J.Lattimore	N.Perry		T.Williams	S.Shields	M.Burnett	M.Jennings	
11/4 Chi B.Raji R.Pickett M.Neal A.Hawk B.Jones A.Mulumba D.House T.Williams S.Shields M.Burnett M.Jennings 11/10 Phi B.Raji R.Pickett M.Neal A.Hawk B.Jones C.Matthews C.Hayward T.Williams S.Shields M.Burnett M.Jennings 11/17 at NYG B.Raji R.Pickett J.Jolly M.Neal A.Hawk B.Jones C.Matthews T.Williams D.House M.Burnett M.Jennings 11/24 Min B.Raji R.Pickett M.Daniels M.Neal A.Hawk B.Jones C.Matthews T.Williams D.House M.Burnett M.Jennings 11/28 at Det 12/8 Atl 12/15 at Dal 12/22 Pit	10/20		Cle	B.Raji	R.Pickett	J.Jolly	A.Mulumba	A.Hawk	J.Lattimore	N.Palmer		T.Williams	S.Shields	M.Burnett	M.Jennings	
11/10 Phi B.Raji R.Pickett M.Neal A.Hawk B.Jones C.Matthews C.Hayward T.Williams S.Shields M.Burnett M.Jennings 11/17 at NYG B.Raji R.Pickett J.Jolly M.Neal A.Hawk B.Jones C.Matthews T.Williams D.House M.Burnett M.Jennings 11/24 Min B.Raji R.Pickett M.Daniels M.Neal A.Hawk B.Jones C.Matthews T.Williams D.House M.Burnett M.Jennings 11/28 at Det 12/8 Atl 12/15 at Dal 12/22 Pit		at	Min		R.Pickett	J.Jolly			J.Lattimore						M.Jennings	
11/17 at NYG B.Raji R.Pickett J.Jolly M.Neal A.Hawk B.Jones C.Matthews T.Williams D.House M.Burnett M.Jennings 11/24 Min B.Raji R.Pickett M.Daniels M.Neal A.Hawk B.Jones C.Matthews T.Williams D.House M.Burnett M.Jennings 11/28 at Det 12/8 Atl 12/15 at Dal 12/22 Pit									B.Jones							
11/24 Min B.Raji R.Pickett M.Daniels M.Neal A.Hawk B.Jones C.Matthews T.Williams D.House M.Burnett M.Jennings 11/28 at Det 12/8 Atl 12/15 at Dal 12/22 Pit					R.Pickett			A.Hawk	B.Jones		C.Hayward		S.Shields			
11/28 at Det 12/8 Atl 12/15 at Dal 12/22 Pit		at	NYG	B.Raji				A.Hawk	B.Jones							
12/8 Atl 12/15 at Dal 12/22 Pit				B.Raji	R.Pickett	M.Daniels	M.Neal	A.Hawk	B.Jones	C.Matthews		T.Williams	D.House	M.Burnett	M.Jennings	
12/15 at Dal 12/22 Pit		at														
12/22 Pit																
		at														
12/29 at Chi																
	12/29	at	Chi													

RUSHIN	NG.	E.L	асу			:	J.F	rankl	in		:	J.S	tarks				A.F	Rodge	ers			J.K	uhn			:	R.C	obb			
		No	Yds	Avg	Lg	TD:	No	Yds	Avg	Lg	TD:	No	<u>Yds</u>	Avg	Lg			Yds	Avg	Lg	TD:	No	<u>Yds</u>	Avg	Lg	<u>TD</u> :	No	Yds .	Avg	Lg TD	
9/8 at	SF	14	41	2.9	7	1 :	0	0	0.0	Ō	0 :	0	0	0.0	Ō	0	2	13	6.5	7	0	1	3	3.0	3	0 :	2	6	3.0	3 0	į
9/15	Was	1	10	10.0	10	0:	0	0	0.0	0	0:	20	132	6.6	32t	1:	3	-3	-1.0	-1	0 :	0	0	0.0	0	0:	0	0	0.0	0 0	,
9/22 at	Cin		(Ir	nactive)	:	13	103	7.9	51	1 :	14	55	3.9	13	0	3	24	8.0	18	0 :		11)	nactive)		:	0	0	0.0	0 0	j
10/6	Det	23	99	4.3	13	0 :	3	1	0.3	3	0 :		(Inactive	e)		5	8	1.6	6	0	0	0	0.0	0	0 :	2	72	36.0	67 0	,
10/13 at	Bal	23	120	5.2	37	0 :	1	-3	-3.0	-3	0:		(Inactive	e)		5	21	4.2	12	0 :	1	2	2.0	2	0:	0	0	0.0	0 0	,
10/20	Cle	22	82	3.7	13	1 :	2	6	3.0	4	0 :		(Inactive	e)	- 3	4	12	3.0	5	0	1	4	4.0	4	0 :	(Inju	ired Re	serve	- DFR)	
10/27 at	Min	29	94	3.2	17	1:	0	0	0.0	0	0:	7	57	8.1	25t	1	6	31	5.2	14	0 :	0	0	0.0	0	0:	(Inju	ired Re	serve	- DFR)	
11/4	Chi	22	150	6.8	56	1 :	0	0	0.0	0	0 :	6	40	6.7	32t	1	1	9	9.0	9	0 :	0	0	0.0	0	0 :	(Inju	ired Re	serve	- DFR)	
11/10	Phi	24	73	3.0	11	0:	0	0	0.0	0	0:	4	5	1.3	3	0 :		(Inactiv	e)	:	1	2	2.0	2	0:	(Inju	ired Re	serve	- DFR)	
11/17 at	NYG	14	27	1.9	5	1 :	0	0	0.0	0	0:	2	-1	-0.5	0	0		(Inactiv	e)	:	1	12	12.0	12	0:	(Inju	ired Re	serve	- DFR)	
11/24	Min	25	110	4.4	17	1 :	0	0	0.0	0	0 :	3	37	12.3	34	0		(Inactiv	e)	:	0	0	0.0	0	0 :	(Inju	ired Re	serve	- DFR)	
11/28 at	Det					:					:										:					:					
12/8	Atl					:					:										:					:					
12/15 at	Dal					:					:										:					:					
12/22	Pit					:					:															:					
12/29 at	Chi					:					:										- :					:					
SEASON		197	806	4.1	56	6 :	19	107	5.6	51	1:	56	325	5.8	34	3	29	115	4.0	18	0	5	23	4.6	12	0 :	4	78	19.5	67 0	Ĺ
CAREER		197	806	4.1	56	6	19	107	5.6	51	1 :	289	1259	4.4	40	5	332	1557	4.7	35	18	160	491	3.1	18	11	16	215	13.4	67 0	ĺ

ADDITIONAL RUSHING: S.Tolzien 1-19 vs. Phi (Nov. 10), 2-11 at NYG (Nov. 17), 2-25-1 vs. Min (Nov. 24); M.Jennings 1-6 at NYG (Nov. 17), M.Flynn 4-24 vs. Min (Nov. 24)

PASSING	A.Ro	odgers								ī	S.Wa	allace							
	Att	Com	Pct	Yds	Sk/Yd	TD	<u>Lg</u>	<u>Int</u>	Rtng	1	Att	Com	Pct	Yds	Sk/Yd	TD	Lg	<u>Int</u>	Rtng
9/8 at SF	37	21	56.8	333	2/11	3	38	1	102.6	1				(Did Not Play)	_		_
9/15 Was	42	34	81.0	480	4/39	4	57	0	146.0	1				(Did Not Play)			
9/22 at Cin	43	26	60.5	244	4/27	1	30	2	64.5	1				ì	Did Not Play)			
)10/6 Det	30	20	66.7	274	1/5	1	83t	0	106.8	1				Ò	Did Not Play)			
10/13 at Bal	32	17	53.1	315	3/17	1	64t	1	84.8	1				į	Did Not Play)			
10/20 Cle	36	25	69.4	260	1/7	3	39	0	117.8	1				į	Did Not Play)			
10/27 at Min	29	24	82.8	285	2/3	2	76t	0	130.6	1				į.	Did Not Play)			
11/4 Chi	2	1	50.0	27	1/3	0	27	0	95.8	1	19	11	57.9	114	4/25	0	17	1	53.4
11/10 Phi				(lı	nactive)					1	5	5	100.0	25	0/0	0	13	0	87.5
11/17 at NYG				(lı	nactive)					1				11)	njured Reserv	/e)			
11/24 Min				(lı	nactive)					1				ıl)	njured Reserv	/e)			
11/28 at Det				•	,					1				•	•	,			
12/8 Atl										1									
12/15 at Dal										1									
12/22 Pit										1									
12/29 at Chi										1									
SEASON	251	168	66.9	2218	18/112	15	83t	4	108.0	1	24	16	66.7	139	4/25	0	17	1	64.4
CAREER	2916	1920	65.8	23879 2	29/1424	186	93t	50	105.2	Т	788	468	59.4	4947	59/339	31	90t	19	80.8

PASSING		Izien			01.07.1					M.FI				01.07.1				
	<u>Att</u>	Com	Pct	<u>Yds</u>	Sk/Yd	TD	Lg	<u>Int</u>	Rtng	<u>Att</u>	Com	Pct	<u>Yds</u>	Sk/Yd	TD	<u>Lg</u>	<u>Int</u>	Rtng
9/8 at SF					ractice Squa					1				(Not With Te				
9/15 Was					ractice Squa					1				(Not With Te				
9/22 at Cin				(Pı	ractice Squa	ad)				1				(Not With Te	am)			
)10/6 Det				(Pı	ractice Squa	ad)				1				(Not With Te	am)			
10/13 at Bal				(Pr	ractice Squa	ad)				1				(Not With Te	am)			
10/20 Cle					ractice Squa					1				(Not With Te				
10/27 at Min					ractice Squa					1				(Not With Te				
11/4 Chi					ractice Squa					1				(Not With Te				
11/10 Phi	39	24	61.5	280	1/8	1	36	2	70.5	1				(Not With Te				
11/17 at NYG	34	24	70.6	339	0/0	Ó	52	3	65.7	1				(Did Not Pl				
11/17 at MTG	17	7	41.2	98	2/18	0	34	0	60.4	36	21	58.3	218	0/0	ay <i>)</i>	34	0	85.2
	17	1	41.2	90	2/10	U	34	U	00.4	30	21	30.3	210	0/0	1	34	U	03.2
										1								
12/8 Atl										1								
12/15 at Dal										1								
12/22 Pit										1								
12/29 at Chi																		
SEASON	90	55	61.1	717	3/26	1	52	5	66.8	36	21	58.3	218	0/0	1	34	0	85.2
CAREER	90	55	61.1	717	3/26	1	52	5	66.8	211	130	61.6	1547	20/95	11	80t	6	89.5

RECEIVING R.Cobb	J.Finley J.Jones	J.Nelson J.Boykin A.Quarles	ss
9/8 at SF 7 108 15.4 38 1 9/15 Was 9 128 14.2 35t 1 10/6 Det 4 35 8.8 22 0 10/13 at Bal 4 53 13.3 18 0 10/20 Cle (Injured Reserve - DFR) 11/4 Chi (Injured Reserve - DFR) 11/17 at NYG (Injured Reserve - DFR) 11/17 at NYG (Injured Reserve - DFR) 11/18 at Det 12/18 at Det 12/18 at Dal 12/12 Pit	: 5 56 11.2 13 1 : 0 0 0.0 0 : 6 65 10.8 27 1 : 11 178 16.2 57 : 0 0 0.0 0 0 : 4 34 8.5 13 : 6 32 5.3 10 0 : 4 127 31.8 83t	7 0 3 66 22.0 37 2 0 0 0.0 0 0 1 7 3 1 8 93 11.6 30 0 0 0 0 0.0 0 0 3 21 8t 1 5 82 16.4 31 0 0 0 0 0.0 0 0 0 0 0 0 4 113 28.3 64t 1 1 4 43 43.0 43 0 0 0 0 5 42 8.4 17 1 8 103 12.9 39 1 0 0 1 7 123 17.6 76t 2 5 89 17.8 27 0 2 13 7 0 4 67 16.8 27 0 1 155.0 15 0 5 34 3 0 6 56 9.3 30 0 8 112 14.0 36 0 1 8 5 0 8 117 14.6 29 0 6 91 15.2 52 0 2 18	Avg Lg TD 0.0 0 0 7.0 7 0 7.0 10 0 0.0 0 0 0.0 0 0 0.0 0 0 6.5 8 0 6.8 12 0 6.8 12 0 6.8 12 0 6.9 19 0 1.0 13 0
12/29 at Chi SEASON 29 378 13.0 38 2	25 300 12.0 52 3 34 545 16.0 83t	t 2 61 947 15.5 76t 7 34 513 15.1 52 2 16 123	7.7 19 0
	223 2785 12.5 62t 20 285 4033 14.2 83t		9.9 23 1
RECEIVING J.Ross	R.Taylor B.Bostick	E.Lacy J.Franklin J.Starks	
9/8 at SF 0 0 0.0 0 0.0 0 9/9/15 Was 0 0 0.0 0 0 0.0 0 0.0 0 0.0 0 0.0 0 0.0 0 0.0 0 0.0 0 0.0 0 0.0 0 0.0 0 0.0 0 0.0 0 0.0 0.0 0 0.0 0 0.0 0 0.0 0 0.0 0 0.0 0 0.0 0 0.0 0 0.0 0 0.0 0 0.0 0.0 0 0.0 0 0.0 0 0.0 0 0.0 0 0.0 0 0.0 0 0.0	0 0 0.0 0 0 (Inactive) 0 0 0.0 0 0 0 0 0 0 0.0 0	0 0 0 0 0 0 0 0 0 0 0 0 0 0 0 0 0 0 0	8.0 8 0 9.0 15 0
SEASON 1 8 8.0 8 0			6.9 15 0
RECEIVING	M.White	g TD 0 0 0 0 0 0 0 0 0 0 0 0 0 0 0 0 0 0 0	7.4 17 0
OAREER 70 400 0.9 32 8			

First Half Second Half S
9/92 at Chi PASSING ARTHUR HAPPEN ARTHUR HAPPEN ARTHUR HAPPEN ARTHUR HAPPEN BASSING ARTHUR HAPPEN BASSING BASSI
Section Continue
10/20 2 1 1 3 3 2 4 1 1 1 3 3 2 4 1 7 0 6 63 39 11 1 2 2 4 5 7 0 5 48 96 251 1 1 1 1 1 1 1 1 1
10027 at Min 13 31 24 17 0 16 63 3.9 11 1 2 9 4.5 7 0 5 48 96 25t 1 1 12 12 0 5 19 3.8 14 11/4 Chi 11 58 53 18 0 11 9 24 56 1 3 32 107 32t 1 3 32 107 32t 3 4 0 1 9 9.0 9 0 0 0 0 11/10 Phi 14 52 3.7 11 0 10 21 2.1 5 0 4 5 1.3 3 0 0 0 0 0 0 0 0
11/4
11/17 at NYG 7 14 2.0 4 0 7 13 1.9 5 1 2 -1 -0.5 0 0 0 0 0 0 0 0 0 0 0 0 0 0 0 0 0 0
11/28 at Del 12/15 at Dal 12/16 at Dal 12/17 at Chi SEASON 96 399 4.2 37 1 101 407 4.0 56 5 33 155 4.7 32t 1 23 170 7.4 34 2 7 37 5.3 12 0 22 78 3.5 18 PASSING AROGERS First Half Att Com Pet Yds Sk/Yd TD Lg Int Rtng 9/8 at SF 23 14 60.9 203 1/8 2 31 1 100.5 14 7 7 50.0 14 60.9 203 1/8 2 31 1 100.5 14 7 7 50.0 14 60.9 203 1/8 2 31 1 100.5 14 7 7 50.0 14 7 50.0 14 7 50.0 14 7 50.0 14 7 50.0 14 7 50.0 14 7 50.0 14 7 10 14 7 7 50.0 14 7 1 1 64.7 88 1/5 0 25 0 77.6 13 9 69.2 186 0/0 1 83t 0 137.5 10/13 at Bal 21 10 47.6 116 3/17 0 34 0 64.8 11 7 7 63.6 199 0/0 1 64t 1 99.6 10/20 Cle 18 12 66.7 111 0/0 1 26 0 101.9 18 13 7 6.3 6 199 0/0 1 64t 1 99.6 10/20 Cle 18 12 66.7 111 0/0 1 2 60 101.9 18 13 72.2 149 1/7 2 39 0 133.8 10/27 at Min 16 13 81.3 169 1/2 2 76t 0 150.3 13 11 84.6 116 1/1 0 27 0 99.6 11/1/10 Phi 11/17 at NYG (Inactive) (Inac
12/15 at Dal 12/12 Pit 12/12 P
PASSING A.Rodgers First Half Att Com Pct Yds Sk/Yd TD Lg Int Rtng Mas Si Si Si Si Si Si Si S
PASSING A.Rodgers First Half Att Com
Second Half
Math Com Pet Vide Sk/Vd TD Lg Int Rtng
9/15 Was 31 26 83.9 335 3/27 3 57 0 144.0 11 8 72.7 145 1/12 1 37 0 145.1 9/22 at Cin 14 7 50.0 64 3/21 0 22 0 62.8 29 19 65.5 180 1/6 1 30 2 65.3 10/6 Det 17 11 64.7 88 1/5 0 25 0 77.6 13 9 69.2 186 0/0 1 83t 0 137.5 10/13 at Bal 21 10 47.6 116 3/17 0 34 0 64.8 11 7 63.6 199 0/0 1 64t 1 99.6 10/20 Cle 18 12 66.7 111 0/0 1 26 0 101.9 18 13 72.2 149 1/7 2 39 0 133.8 10/27 at Min 16 13 81.3 169 1/2 2 76t 0 150.3 13 11 84.6 116 1/1 0 27 0 103.8 11/4 Chi 2 1 50.0 27 1/3 0 27 0 95.8 0 0 0 0 0/0 0 0 0 11/10 Phi (Inactive) 11/17 at NYG (Inactive) 11/24 Min (Inactive) 11/28 at Det 12/8 Atl 12/15 at Dal 12/22 Pit 12/29 at Chi SEASON 142 94 66.2 1113 13/83 8 76t 1 105.8 109 74 67.9 1105 5/29 7 83t 3 110.8
10/6 Det 17 11 64.7 88 1/5 0 25 0 77.6 13 9 69.2 186 0/0 1 83t 0 137.5 10/13 at Bal 21 10 47.6 116 3/17 0 34 0 64.8 11 7 63.6 199 0/0 1 64t 1 99.6 10/20 Cle 18 12 66.7 111 0/0 1 26 0 101.9 18 13 72.2 149 1/7 2 39 0 133.8 10/27 at Min 16 13 81.3 169 1/2 2 76t 0 150.3 13 11 84.6 116 1/1 0 27 0 103.8 11/4 Chi 2 1 50.0 27 1/3 0 27 0 95.8 0 0 0 0/0 0 0 0 0 11/10 Phi (Inactive) 11/17 at NYG (Inactive) 11/24 Min (Inactive) 11/28 at Det 12/8 Atl 12/15 at Dal 12/22 Pit 12/29 at Chi SEASON 142 94 66.2 1113 13/83 8 76t 1 105.8 109 74 67.9 1105 5/29 7 83t 3 110.8
10/13 at Bal 21 10 47.6 116 3/17 0 34 0 64.8 11 7 63.6 199 0/0 1 64t 1 99.6 10/20 Cle 18 12 66.7 111 0/0 1 26 0 101.9 18 13 72.2 149 1/7 2 39 0 133.8 10/27 at Min 16 13 81.3 169 1/2 2 76t 0 150.3 13 11 84.6 116 1/1 0 27 0 103.8 11/4 Chi 2 1 50.0 27 1/3 0 27 0 95.8 0 0 0 0/0 0 0 0 0 11/10 Phi (Inactive) (Inactive) 11/17 at NYG (Inactive) (Inactive) (Inactive) 11/28 at Det 12/8 Atl 12/15 at Dal 12/22 Pit 12/29 at Chi SEASON 142 94 66.2 1113 13/83 8 76t 1 105.8 109 74 67.9 1105 5/29 7 83t 3 110.8
10/27 at Min 16 13 81.3 169 1/2 2 76t 0 150.3 13 11 84.6 116 1/1 0 27 0 103.8 11/4 Chi 2 1 50.0 27 1/3 0 27 0 95.8 0 0 0 0 0/0 0 0 0 0 11/17 at NYG (Inactive) 11/17 at NYG (Inactive) 11/28 at Det 12/28 At 1 12/15 at Dal 12/22 Pit 12/29 at Chi SEASON 142 94 66.2 1113 13/83 8 76t 1 105.8 109 74 67.9 1105 5/29 7 83t 3 110.8
11/10 Phi (Inactive) 11/17 at NYG (Inactive) 11/18 at Det 11/28 at Det 12/8 AtI 12/15 at Dal 12/22 Pit 12/29 at Chi SEASON 142 94 66.2 1113 13/83 8 76t 1 105.8 109 74 67.9 1105 5/29 7 83t 3 110.8
11/24 Min (Inactive) (Inactive) 11/28 at Det 12/8 Atl 12/15 at Dal 12/15 at Dal 12/22 Pit 12/29 at Chi SEASON 142 94 66.2 1113 13/83 8 76t 1 105.8 109 74 67.9 1105 5/29 7 83t 3 110.8
12/8 Atl 12/15 at Dal 12/22 Pit 12/29 at Chi SEASON 142 94 66.2 1113 13/83 8 76t 1 105.8 109 74 67.9 1105 5/29 7 83t 3 110.8
12/22 Pit 12/29 at Chi SEASON 142 94 66.2 1113 13/83 8 76t 1 105.8 109 74 67.9 1105 5/29 7 83t 3 110.8
SEASON 142 94 66.2 1113 13/83 8 76t 1 105.8 109 74 67.9 1105 5/29 7 83t 3 110.8
PASSING M.Flynn
First Half Second Half Att Corp. Bet Vde Sk/Vd TD Let let Bree
Att Com Pct Yds Sk/Yd TD Lg Int Rtng 9/8 at SF (Not With Team) Att Com Pct Yds Sk/Yd TD Lg Int Rtng (Not With Team) (Not With Team)
9/15 Was (Not With Team) (Not With Team) 9/22 at Cin (Not With Team) (Not With Team)
10/6 Det (Not With Team) (Not With Team) 10/13 at Bal (Not With Team) (Not With Team)
10/20 Cle (Not With Team) (Not With Team) (Not With Team) (Not With Team)
11/4 Chi (Not With Team) (Not With Team) 11/10 Phi (Not With Team) (Not With Team)
11/17 at NYG (Did Not Play) (Did Not Play) (Did Not Play) (Did Not Play) 11/24 Min 0 0 0 0/0 0 0 0 36 21 58.3 218 0/0 1 34 0 85.2
11/28 at Det
12/8 Atl 12/15 at Dal
12/22 Pit 12/29 at Chi SEASON 0 0 0 0/0 0 0 0 36 21 58.3 218 0/0 1 34 0 85.2
PASSING S.Tolzien
First Half Second Half
Att Com Pct Yds Sk/Yd TD Lg Int Rtng 9/8 at SF (Practice Squad) Att Com Pct Yds Sk/Yd TD Lg Int Rtng (Practice Squad)
9/15 Was (Practice Squad) (Practice Squad)
9/22 at Cin (Practice Squad) (Practice Squad) 10/6 Det (Practice Squad) (Practice Squad) (Practice Squad)
10/13at Bal(Practice Squad)(Practice Squad)10/20Cle(Practice Squad)(Practice Squad)
10/27 at Min (Practice Squad) (Practice Squad) 11/4 Chi (Practice Squad) (Practice Squad)
11/10 Phi 23 15 65.2 184 0/0 0 36 1 71.6 16 9 56.3 96 1/8 1 22t 1 68.8 11/17 at NYG 11 7 63.6 131 0/0 0 45 0 104.7 23 17 73.9 208 0/0 0 52 3 61.8
11/24 Min 15 7 46.7 98 2/18 0 34 0 68.2 2 0 0.0 0 0/0 0 0 39.6 11/28 at Det
17/26 at Del 12/8 Atl 12/15 at Dal
12/22 Pit
12/29 at Chi SEASON 49 29 59.2 413 2/18 0 45 1 78.0 41 26 63.4 304 1/8 1 52 4 54.4

REC	Εľ	VINC	3 J.N	Velsc	on								J.J	one	3							:	R.C	Cobb)							
9/8 9/15 9/22 10/6 10/13 10/20 11/27 11/4 11/10 11/17 11/24 11/28 12/8 12/15 12/22 12/29		Was Cin Det Bal Cle Min Chi Phi NYG Min Det Atl Dal Pit		st Ha Yds / 85 14 26 44 40 24 94 35 48 44 36	Avg 17.0 14.0 13.0 14.7 20.0 8.0 31.3 17.5 9.6 14.7	Lg 31 14 22 25 34 13 76t 27 30 25 34	TD 0 1 0 0 0 0 0 2 0 0 0 0	-	Yds 45 52 67 38 73 18 29 32 8 73	d Hal Avg 22.5 26.0 11.2 19.0 36.5 9.0 7.3 16.0 8.0 14.6 11.0	1f Lg 37 37 30 31 64t 17 11 17 8 29 15	TD 1 1 0 0 1 1 0 0 0 0 0 0 0		22 5 10 0 35		Lg 0 57 13 4 10 0 13 45 8	TD 0 0 0 0 0 (Inact (Inact 0 0	No 2 2 2 0 ive)	Yds 0 26 12 122 0 17 9 10	Avg 0.0 13.0 6.0 61.0 0.0 17.0 9.0 10.0 14.2	If Lg 0 14 7t 83t 0 17 9 10 28	TD 0 0 1 1 0 0 0 0 0 0 0 0 0 0 0 0 0 0 0		st Ha Yds 4 36 1 96 1 3 30 1 53 1	Avg 12.0 13.7 3.0 10.0 13.3 (I (I (I	Lg 18 35t 3 22 18 njured njured njured njured	Rese Rese Rese Rese	No 1 4 2 4 1 0 0 rve - Drve -	72 32 51 5 0 0FR) 0FR) 0FR)	d Ha ll 18.0 11.0 12.8 5.0 0.0		TD 0 0 0 0 0
SEAS	ON			490 1		76t	3	30	457	15.2	64t	4	20	278	13.9	57	0	14	267	19.1	83t	2	18	218 1	2.1	35t	2	11	160	14.5	38	0
REC	Eľ	VINC			-			_					:	Quar				_						tark				_				
9/8 9/15 9/22 10/6 10/13 10/20 10/27 11/4 11/10 11/17 11/24 11/28 12/8 12/15 12/22 12/29		Cle Min Chi Phi NYG Min Det Atl Dal Pit		st Ha Yds 4 43 - 30 - 0 - 11 - 0 - 47 -	Avg 10.8 7.5 0.0 5.5 0.0			No 1 2 0 4 3 2 active active d Res	Yds 13 35 0 21 75 25)) eerve)	d Hal Avg 13.0 17.5 0.0 5.3 25.0 12.5	lf	TD 0 0 0 0 0 0		98t H Yds 0 7 10 0 0 13 12 8 0 0		Lg 0 7 10 0 0 0 8 7 8 0 0	TD 0 0 0 0 0 0 0 0 0		Yds 0 0 11 0 0 0 0 22 0 18	Avg 0.0 0.0 5.5 0.0 0.0 0.0 0.0 7.3 0.0 9.0 11.0	If Lg 0 7 0 0 0 12 0 19 13	TD 0 0 0 0 0 0 0 0 0 0 0 0 0 0 0 0 0 0 0		36 0 0 0 0 9		Lg 8 15 0 0 0 9 0	(ln		9 0 0 0 0 0 0 0 0 0 0 0 0 0 0 0 0 0 0 0	d Hai <u>Avg</u> 0.0 0.0 0.0 0.0 0.0 0.0 -5.0		TD 0 0 0 0
SEAS		OIII	13	131 1	0.1	26	3	12	169	14.1	52	0	7	50	7.1	10	0	9	73	8.1	19	0	6	53	8.8	15	0	1	-5	-5.0	-5	0
		\/IBI/	٠.,																													
9/8			Fire No	st Ha Yds <i>I</i>	alf Avg	<u>Lg</u> 0	<u>TD</u>			_	Lg	<u>TD</u>	Fir	acy st H Yds	Avg	<u>Lg</u> 31	<u>TD</u>	No	<u>Yds</u>	d Ha Avg 0.0	Lg	<u>TD</u>	Fir	Boyki st Ha Yds <i>I</i>	alf Avg	Lg 0	<u>TD</u>	No '	<u>Yds</u>		Lg	TD 0
9/8 9/15 9/22 10/6 10/13 10/20 10/27 11/4 11/17 11/24 11/28 12/8 12/15 12/22 12/29	at at at at at at at	SF Was Cin Det Bal Cle Min Chi Phi	First No. 2	st Ha Yds 2 0 0 0 7 0 0 0 0 0	hlf Avg 0.0 0.0 0.0 0.0 0.0 0.0 0.0 0.0 0.0 0.	0 0 0 0 7 0 0 0 0 0	0 0 0 0 0 0 0 0	No 0 0 0 0 0 0 0 0 0 0 0 0 0 0 0 0 0 0 0	Yds 0 0 23 0 0 0 0 0 0 0 0 0	Avg 0.0 0.0 7.7 0.0 0.0 0.0 0.0 0.0 0.0 0.0	Lg 0 0 10 0 0 0 0 0 0	0 0 0 0 0 0 0 0 0	Fir No 1 0 1 1 3 0 1 0 0 0	**************************************	Avg 31.0 0.0 -2.0 5.0 5.0 6.3 0.0 -2.0 0.0	31 0 -2 5 5 9 0 -2 0 0	0 0 (In 0 0 0 0 0	No 0 0 0 0 0 0 0 0 0 0 0 0 0 0 0 0 0 0 0	Yds 0 0 0 0 0 21 -1 0 13 21 48	0.0 0.0 0.0 5.3 -1.0 0.0 13.0 10.5 8.0	0 0 0 7 -1 0 13 16 16	0 0 0 0 0 0	Fir: No 0 0 0 0 0 4 2 1 5 2 0	st Ha Yds 7 0 0 0 0 0 26 29 15 76 16 0	Alf Avg 0.0 0.0 0.0 0.0 0.0 6.5 14.5 15.0 15.2 8.0 0.0	0 0 0 0 0 15 18 15 36 9	0 0 0 0 0 0 0 0	No 3 0 0 0 0 1 4 3 0 3 4 5	Yds 0 0 0 0 43 77 60 0 36 75 60	Avg 0.0 0.0 0.0 43.0 19.3 20.0 0.0 12.0 18.8 12.0	Lg 0 0 0 0 43 39 27 0 21 52 34	0 0 0 0 0 1 0 0 0 0
9/8 9/15 9/22 10/6 10/13 10/20 10/27 11/4 11/10 11/17 11/24 11/28 12/15 12/29 SEASO	at at at at at at at on	SF Was Cin Det Bal Cle Min Chi Phi NYG Min Det Atl Dal Pit Chi	First No. 2	st Ha Yds 4 0 0 0 7 0 0 0 0 0 0 0 0 0 0 0 0 0 0 0	Alf Avg 0.0 0.0 0.0 0.0 0.0 7.0 0.0 0.0 0.0 0.0	0 0 0 0 7 0 0 0 0	0 0 0 0 0 0 0	No 0 0 3 0 0 0 0 0 0	Yds 0 0 23 0 0 0 0 0 0 0 0 0	Avg 0.0 0.0 7.7 0.0 0.0 0.0 0.0 0.0 0.0	Lg 0 0 10 0 0 0 0 0 0	0 0 0 0 0 0 0 0 0	Fir No 1 0 1 1 1 3 0 1 0 0	**************************************	Avg 31.0 0.0 -2.0 5.0 5.0 6.3 0.0 -2.0 0.0	31 0 -2 5 5 9 0 -2 0	0 0 (In 0 0 0 0 0	No 0 0 0 0 0 0 0 0 0 0 0 0 0 0 0 0 0 0 0	Yds 0 0 0 0 0 21 -1 0 13 21 48	0.0 0.0 0.0 0.0 5.3 -1.0 0.0 13.0 10.5	0 0 0 7 -1 0 13 16 16	0 0 0 0 0 0	Fir: No 0 0 0 0 0 4 2 1 5 2 0	9 15 76 16	Alf Avg 0.0 0.0 0.0 0.0 0.0 6.5 14.5 15.0 15.2 8.0 0.0	0 0 0 0 0 15 18 15 36 9	0 0 0 0 0 0 0	No 3 0 0 0 0 1 4 3 0 3 4 5	Yds 0 0 0 0 43 77 60 0 36 75 60	Avg 0.0 0.0 0.0 0.0 43.0 19.3 20.0 0.0 12.0 18.8	0 0 0 0 43 39 27 0 21 52	0 0 0 0 0 1 0 0 0
9/8 9/15 9/22 10/6 10/13 10/20 10/27 11/4 11/17 11/24 11/28 12/8 12/15 12/22 12/29	at at at at at at on	SF Was Cin Det Bal Cle Min Chi Phi NYG Min Det Atl Dal Pit Chi	First No. 2	st Ha Yds 4 0 0 0 0 0 0 0 0 0 0 0 0 0 0 0 0 0 0 0	Alf Avg 0.0 0.0 0.0 0.0 0.0 0.0 0.0 0.0 0.0 0.	0 0 0 0 7 0 0 0 0 0 0 0	0 0 0 0 0 0 0 0 0 0 0 0 0 0 0 0	No 0 0 0 3 0 0 0 0 0 0 0 0 0 0 0 0 0 0 0	Yds 0 0 0 23 0 0 0 0 0 0 0 0 0 0 0 0 0 0 0	Avg 0.0 0.0 7.7 0.0 0.0 0.0 0.0 0.0 0.0 0.0	Lg 0 0 0 10 0 0 0 0 0 0 0 0 0 0 0 0 0 0 0	0 0 0 0 0 0 0 0 0 0 0 0 0 0	Fir No 1 0 1 1 1 1 3 0 0 0 0 0 0 8 8 B.I.	st H Yds 31 0 -2 5 5 19 0 -2 0 0 0	Avg 31.0 0.0 -2.0 5.0 5.0 6.3 0.2 0.0 0.0	31 0 -2 5 5 5 9 0 -2 0 0	0 0 (In 0 0 0 0 0	No 0 0 0 active 0 0 1 1 2 6 6	Yds 0 0 0 0 0 0 0 21 -1 0 13 21 48	Avg 0.0 0.0 0.0 0.0 5.3 -1.0 0.0 13.0 10.5 8.0	Lg 0 0 0 0 0 7 -1 0 13 16 16	0 0 0 0 0 0 0	Fir: No 0 0 0 0 0 4 2 1 5 2 0	st Ha Yds 7 0 0 0 0 0 26 29 15 76 16 0	hlf Avg 0.0 0.0 0.0 0.0 0.0 6.5 14.5 15.0 15.2 8.0 0.0	0 0 0 0 0 15 18 15 36 9	0 0 0 0 0 0 0 0	No 3 0 0 0 0 1 4 3 0 3 4 5	Yds 0 0 0 0 43 77 60 0 36 75 60	Avg 0.0 0.0 0.0 43.0 19.3 20.0 0.0 12.0 18.8 12.0	Lg 0 0 0 0 43 39 27 0 21 52 34	0 0 0 0 0 1 0 0 0 0

		ı	И.В	urne	tt			: J	.Bu	ısh			:	M.I	Dar	iels		;	R	.F	rand	cois		:	A.H	awk			:	C.H	layι	vard		
0.10		0.5	UT	A ,,	<u>Sk</u>	<u>Int</u>	PD	<u>U</u>	Ţ	A	<u>Sk</u> 0-0	Int	PD:	<u>UT</u>	A	Sk	<u>Int</u> 0-0	PD	U		A	<u>Sk</u> 0-0	Int	PD :	<u>UŢ</u>	Ą	<u>Sk</u> 0-0	Int	PD:	UT	<u>A</u>	Sk	<u>Int</u>	PD
9/8	at			(1	nactive	;)		:	1	0		0-0	0 :	0	1	0-0		0		0	0		0-0	0	5	4		0-0	0 :		,	Inactiv	,	
9/15		Was		(1	nactive	e)		:		(Ina	active)		:	2	1	0-0	0-0	0 :	:	0	0	0-0	0-0	0 :	: 3	3	0-0	0-0	0:		(Inactiv	e)	
9/22	at	Cin		(1	nactive)		:		(Ina	active)		:	2	0	1-3	0-0	0	:	0	0	0-0	0-0	0 :	10	3	0-0	0-0	0:		(Inactiv	e)	
10/6		Det	4	2	0-0	0-0	2	:	0	0	0-0	0-0	0 :	1	2	0-0	0-0	0		0	2	0-0	0-0	0	9	3	0-0	0-0	0 :		(Inactiv	e)	
10/13	at	Bal	9	2	0-0	0-0	0	:		(Ina	active)		:	1	1	0-0	0-0	0		(Injur	ed Res	serve)	- 3	9	3	3-18	0-0	1 :		(Inactiv	e)	
10/20		Cle	4	0	0-0	0-0	1	:	((Did N	lot Pla	ıv)	:	1	0	1-10	0-0	0		Ì	Injur	ed Res	serve)		9	5	0-0	0-0	1:		Ò	Inactiv	e)	
10/27	at	Min	7	2	0-0	0-0	1	:	0	0	0-0	Ó-0	0 :	2	1	2-13	0-0	0		Ì	Injur	ed Res	serve)	- 3	6	0	0-0	0-0	0 :	0	1	0-0	0-0	0
11/4		Chi	7	4	0-0	0-0	1	:	0	1	0-0	0-0	0:	0	1	0-0	0-0	0	:	(Injur	ed Res	serve)	:	8	2	0-0	0-0	0:	7	2	0-0	0-0	1
11/10		Phi	3	1	0-0	0-0	0	:	0	0	0-0	0-0	0 :	1	3	0.5-4.5	0-0	0		(Injur	ed Res	serve)		8	2	0-0	0-0	0:	0	2	0-0	0-0	0
11/17	at	NYG	8	5	0-0	0-0	0	:	0	0	0-0	0-0	1 :	2	0	0-0	0-0	0		(Injur	ed Res	serve)		5	1	1-1	0-0	0 :		(Inactiv	e)	
11/24		Min	8	4	0-0	0-0	0	:	1	0	0-0	0-0	0 :	2	1	1-2	0-0	0		(Injur	ed Res	serve)		9	2	1-1	0-0	0 :		(Inju	ired R	serve)	
11/28	at	Det						:					:							,	•		,	- 3					:		` '		,	
12/8		Atl						:					:											:					:					
12/15	at	Dal						:					:																:					
12/22		Pit						:					:						:					:					:					
12/29	at	Chi						:					:																:					
SEAS	NC		50	20	0-0	0-0	5	:	2	1	0-0	0-0	1:	14	11	5.5-32.5	0-0	0		0	2	0-0	0	0	81	28	5-20	0	2 :	7	5	0-0	0-0	1
CARE	ER	:	242	87	3-28	6-1	33	: 7	1 2	23 1	.5-13	3-42	27 :	25	19	7.5-43.5	0-0	1	1	5	10	0-0	2-1	3	703	278 1	8.5-126.5	8-114	36 :	50	17	0-0	6-81	26

).Ho	use				: м	.Je	nning	JS		;	В.,	Jon	es			:	J.La	attin	nore		:	A.N	lulı	umba		:	C.N	latt	hews		
			<u>JT</u>	Α	Sk	Int	PD	: 0	Γ /	4 5	<u>Sk</u>	Int I	PD :	UT	Α	Sk	Int	PD	:	UT	Α	Sk	Int	PD:	UT	Α	Sk	Int	PD:	UT	Α	Sk	Int	PD
9/8	at	SF	0	0	0-0	0-0	0	: 🗆	3 -	Ō Ō	-0	0-0	0	10	4	0-0		0	:	0	0	0-0	0-0	0 :	0	<u>A</u>	0-0	0-0	0 :	8	<u>A</u> 2	1-6	0-0	
9/15		Was	1	0	1-6	0-0	1	: :	5	1 0	-0	0-0	0	5	1	0-0	0-0	0	:	0	0	0-0	0-0	0 :	0	1	0-0	0-0	0 :	1	3	0-0	0-0	0
9/22	at	Cin	2	0	0-0	0-0	0	: 4	1	1 1	-4	0-0	0	11	2	0-0	0-0	0	:	0	0	0-0	0-0	0 :	0	1	0-0	0-0	0 :	2	0	1-5	0-0	0
10/6		Det	6	0	0-0	0-0	1	: ;	3	0 0	-0	0-0	2	2	3	1-6	0-0	1	:	1	0	0-0	0-0	0 :	2	1	0-0	0-0	0 :	3	3	1-12	0-0	1
10/13	at	Bal	1	0	0-0	0-0	3	: 4	1	2 0	-0	0-0	0		(Inacti	/e)		:	5	2	0-0	0-0	0 :	1	3	0-0	0-0	0 :		(Inactive	:)	
10/20		Cle	3	1	0-0	1-11	3	: :	2	1 0	-0	0-0	0		Ì	Inacti	/e)		:	11	3	1-2	0-0	0:	0	1	0-0	0-0	0:		Ì	Inactive	()	
10/27	at	Min	0	0	0-0	0-0	0	: :	2	1 0	-0	0-0	0		Ì	Inacti	/e)		:	3	0	1-0	0-0	0 :	1	0	0-0	0-0	0 :		Ì	Inactive	e)	
11/4		Chi	2	0	0-0	0-0	0	: :	5	0 0	-0	0-0	0	2	2`	0-0	0-0	0	:	3	0	0-0	0-0	0 :	0	1	0-0	0-0	0 :		(Inactive	e)	
11/10		Phi	1	0	0-0	0-0	0	: ;	5	0 0	-0	0-0	0	6	1	0-0	0-0	0	:	0	0	0-0	0-0	0 :		(Inactive)		:	1	2	0-0	0-0	0
11/17	at	NYG	2	0	0-0	0-0	1	: !	5	2 0	-0	0-0	0	11	2	1-9	0-0	0	:	0	0	0-0	0-0	0 :		ì	Inactive)		:	2	2	1-7	0-0	2
11/24		Min	3	1	0-0	0-0	2	: (3	1 0	-0	0-0	0	6	4	1-5	0-0	0	:	0	0	0-0	0-0	0 :	1	2	0-0	0-0	0 :	3	1	2-9	0-0	0
11/28	at	Det						:											:					:					:					
12/8		Atl						:					:						:					:					:					
12/15	at	Dal						:											:					:					:					
12/22		Pit						;											:					;					:					
12/29	at	Chi						:											:					:					:					
SEAS	NC		21	2	1-6	1-11	11	: 49)	9 1-	4	0-0	2	53	19	3-20	0-0	1	:	23	5	2-2	0-0	0 :	5	10	0-0	0-0	0 :	20	13	6-39	0-0	3
CARE	ER		38	3	2-9	1-11	24	: 90) 1	4 1-	4	1-72t	8	177	77	10-66	0-0	7	:	23	5	2-2	0-0	0 :	5	10	0-0	0-0	0 :	211	92	48.5-308	4-109	26

			J.Mc	Milli	an			D.	Jone	es			J.J	olly				:	M.N	leal				N.F	err	у			M.F	lyde	9		
9/8	at	SF	<u>UT</u> 6	<u>A</u>	<u>Sk</u> 0-0	<u>Int</u> 0-0	PD 0	<u>U1</u>	<u>A</u>	<u>Sk</u> 0-0	<u>Int</u> 0-0	PD 0	<u>UT</u>	<u>A</u>	Sk 1-2	<u>Int</u> 0-0	PD 0		<u>UT</u> 2	<u>A</u> 5	Sk 0-0	<u>Int</u> 0-0	PD 0	<u>UT</u>	<u>A</u>	Sk 0-0	<u>Int</u> 0-0	PD 0	<u>UT</u>	<u>A</u>	<u>Sk</u> 0-0	<u>Int</u> 0-0	PD 0
9/15		Was	5	0	0-0	0-0	0	: 1	0	0-0	0-0	0	: 2	1	0-0	0-0	0	:	2	1	0-0	1-5	1	: 2	2	0-0	0-0	1:	0	0	0-0	0-0	0
9/22	at	Cin	0	1	0-0	0-0	1	: () 1	0-0	0-0	0	: 0	2	0-0	0-0	0	:	0	2	0-0	0-0	0	: 2	3	0-0	0-0	0 :	3	1	0-0	0-0	0
10/6		Det	2	0	0-0	0-0	0	: 1	0	0-0	0-0	0	2	0	0-0	0-0	0	:	5	3	1-4	0-0	0	: 3	2	2-18	0-0	0 :	0	0	0-0	0-0	0
10/13	at	Bal	1	0	0-0	0-0	0	: () 1	0-0	0-0	0	: 3	2	0-0	0-0	0	:	0	0	0-0	0-0	0	: 5	1	1-1	0-0	0 :	5	1	1-10	0-0	0
10/20		Cle	0	0	0-0	0-0	0	: (0	0-0	0-0	0	: 2	1	0-0	0-0	0	:	0	0	0-0	0-0	0	:		(Inactiv	e)	:	2	0	0-0	0-0	0
10/27	at	Min	0	0	0-0	0-0	0	: 1	0	0-0	0-0	0	: 1	2	0-0	0-0	0	:	2	0	0-0	0-0	0	:		(Inactiv	e)	:	4	2	0-0	0-0	0
11/4		Chi	0	1	0-0	0-0	0	: 2	0	1-1	0-0	0	: 0	2	0-0	0-0	0	:	3	3	0-0	0-0	0	:		(Inactiv	e)		1	0	0-0	0-0	1
11/10		Phi	0	0	0-0	0-0	0	: 3	1	2-8	0-0	0	: 1	1	0-0	0-0	0	:	3	0	0-0	0-0	0	: 1	1	0-0	0-0	0:	0	0	0-0	0-0	0
11/17	at	NYG	0	0	0-0	0-0	0	: () 1	0-0	0-0	0	: 0	2	0-0	0-0	0	:	2	2	1-6	0-0	0	:		(Inactiv	e)	:	5	1	0-0	0-0	0
11/24		Min	0	0	0-0	0-0	0	: 2	0	0-0	0-0	0	:	(Inacti	ve)		:	4	2	1-1	0-0	0	:		(Inactiv	e)	:	4	0	0-0	0-0	0
11/28	at	Det						:					:					:						:				:					
12/8		Atl						:					:					:						:				:					
12/15	at	Dal						:					:					:						:				:					
12/22		Pit						:					:					:						:				:					
12/29	at	Chi						;					:					:						:				;					
SEAS	NC		14	3	0-0	0-0	1	: 10	6	3-9	0-0	0	: 12	14	1-2	0-0	0	:	23	18	3-11	1-5	1	: 16	10	3-19	0-0	1 :	27	5	1-10	0-0	1
CARE	ER		35	12	0-0	1-0	14	: 10	6	3-9	0-0	0	112	106	3-13	1-2	22	:	38	31 8.	5-55.5	1-5	1	34	21	5-46	0-0	1	27	5	1-10	0-0	1

		R.P	icke	tt			B.I	Raji			:	C.E	3an	jo			: 5	s.s	hiel	ds			T.V	/illi	ams		:	C.W	/ils	on		
		SF 2	Α	Sk	Int	PD	<u>UT</u>	Α	Sk	Int	PD:	UT	<u>A</u>	Sk	Int	PD	: (UT	Α	Sk	Int	PD	UT	<u>A</u>	Sk	Int	PD :	UT	A	Sk	Int	PD
9/8	at	SF 2	<u>A</u> 3	<u>Sk</u> 0-0	<u>Int</u> 0-0	0	: 3	1	<u>Sk</u> 0-0	<u>Int</u> 0-0	0 :	0	0	0-0	<u>Int</u> 0-0	0	: -	10	1	<u>Sk</u> 0-0	<u>Int</u> 0-0	3	2	1	<u>Sk</u> 0-0	<u>Int</u> 0-0	<u>1</u>	0	2	0-0	<u>Int</u> 0-0	0
9/15		Was 0	0	0-0	0-0	- 1	: 2	0	0-0	0-0	0 :	2	0	0-0	0-0	0	:	8	1	0-0	0-0	4	6	2	0-0	0-0	2:		(Inactiv	e)	
9/22	at	Cin 1	2	0-0	0-0	1	: 0	3	0-0	0-0	0 :	2	1	0-0	0-0	0	:	3	1	0-0	1-1	1	3	0	1-8	0-0	0 :	0	1	0-0	0-0	0
10/6		Det 1	2	0-0	0-0	0	: 0	2	0-0	0-0	0 :	0	0	0-0	0-0	0	:	3	0	0-0	0-0	2	2	6	0-0	0-0	2:		(Inactiv	a)	
10/13	at	Bal 0	2	0-0	0-0	0	: 1	2	0-0	0-0	0 :	1	1	0-0	0-0	0	:	1	0	0-0	0-0	0	1	3	0-0	0-0	0 :	2	1	0-0	0-0	0
10/20		Cle 0	2	0-0	0-0	0	: 2	2	0-0	0-0	0:	2	0	0-0	0-0	1	:	0	0	0-0	0-0	2	3	1	1-4	0-0	0:	0	0	0-0	0-0	0
10/27	at	Min 1	3	0-0	0-0	0	: 1	1	0-0	0-0	0 :	0	0	0-0	0-0	0	:	3	0	0-0	0-0	1	3	0	0-0	0-0	1:	0	0	0-0	0-0	0
11/4		Chi 3	1	0-0	0-0	0	: 3	0	0-0	0-0	0 :	0	0	0-0	0-0	0	:	3	1	0-0	0-0	2	4	2	0-0	0-0	2:		- (Inactiv	e)	
11/10		Phi 0	0	0-0	0-0	0	: 0	0	0-0	0-0	0 :	1	0	0-0	0-0	0	:	7	0	0-0	0-0	0	6	1	0.5-4.5	0-0	0:			Inactiv	,	
11/17	at	NYG 0	3	0-0	0-0	0	: 0	1	0-0	0-0	0 :	2	0	0-0	0-0	0	:		(1	nactive	;)		8	0	0-0	1-10	1 :	0	1	0-0	0-0	0
11/24		Min 1	2	0-0	0-0	0	: 1	Ó	0-0	0-0	0	1	0	0-0	0-0	Ō	:		,	nactive	,		4	1	0-0	0-0	0 :	3	0	0-0	0-0	0
11/28	at	Det					:										:		(-		,						•					
12/8		Atl					:				:						:										:					
12/15	at	Dal					:				:						:										:					
12/22		Pit					:				:						:										:					
12/29	at	Chi					:				:						:										:					
SEAS		9	20	0-0	0	2	: 13	12	0-0	0	0 :	11	2	0-0	0-0	1	:	38	4	0-0	1-1	15	42	17	2.5-16.5	1-10	9 :	5	5	0-0	0-0	0
CARE		428		9.5-45.5		36	118		10.5-65.5	0-0	7:	11	2	0-0		i	-1		24		0-91		282		4.5-29.5			56	47	3.5-10	0-0	1

			N.Pa	ılme	r			:	S.B	arri	ingto	n		J.B	oyo	l			S.R	icha	ards	on		J.W	/ortl	hy			
			UT	<u>A</u> .	Sk		<u>PD</u>	:	UT	Α	Sk		PD	<u>UT</u>	Α	Sk		PD:	<u>UT</u>	<u>A</u>	Sk		PD	UT	<u>A</u>		<u>Sk In</u>		<u>)</u>
9/8	at				nactive	,		:		(1	nactiv	,		:	,	nactive					PUP -			:			· knee)		
9/15		Was		(1)	nactive			:	0	0	0-0	0-0	0	:		nactive					PUP -			:			· knee)		
9/22	at	Cin	0	0	0-0	0-0	0	:	0	0	0-0	0-0	0	:		nactive		:			PUP -			:			· knee)		
10/6		Det		(1)	nactive	e)		:	0	0	0-0	0-0	0		(1	nactive)				PUP -			:			· knee)		
10/13	at	Bal	0	0	0-0	0-0	0	:	0	0	0-0	0-0	0	:	(1	nactive)	:			PUP -			:			· knee)		
10/20		Cle	3	3	0-0	0-0	0	:	0	0	0-0	0-0	0	: 0	0	0-0	0-0	0 :		(F	PUP -	neck)		:	(P	· PU	· knee)		
10/27	at	Min	0	1	0-0	0-0	0	:	0	0	0-0	0-0	0	. 0	0	0-0	0-0	0		(F	UP -	neck)		:	(P	· PU	knee)		
11/4		Chi	6	1	0-0	0-0	0	:	0	0	0-0	0-0	0	:	(1	nactive)			(F	UP -	neck)		:	(P	· PU	knee)		
11/10		Phi	3	0	0-0	0-0	0	:	(Injur	ed Re	serve)		:	(1	nactive)	:		(F	UP -	neck)		:	(P	· PU	knee)		
11/17	at	NYG	0	1	0-0	0-0	0	:	(Injur	ed Re	serve)		: 0	0	0-0	0-0	0:		(F	PUP -	neck)		:	(P	· PU	knee)		
11/24		Min		(1	nactive	9)		:	(Injur	ed Res	serve)		. 0	0	0-0	0-0	0	0	0	0-0	0-0	0	. 0	0	0	-0 0-0	0 (0
11/28	at	Det						:						:				:						:					
12/8		Atl						:						:										:					
12/15	at	Dal						:						:				:						:					
12/22		Pit						:						:										:					
12/29	at	Chi						:						:				:						:					
SEAS	ON		12	6	0-0	0-0	0	:	0	0	0-0	0-0	0	0	0	0-0	0-0	0	0	0	0-0	0-0	0	0	0	0-	-0 0-0	0 (0
CARE	ER		12	6	0-0	0-0	0	:	0	0	0-0	0-0	0	. 0	0	0-0	0-0	0 :	1	0	0-0	0-0	0	: 11	12	2.5-18	3.5 O- 0	0 (0

DEFENSIVE FUMBLE STATISTICS

FORCED FUMBLES (8)
B.Jones — (1) at Cincinnati, Sept. 22 (J.Gresham)
C.Matthews — (2) at Cincinnati, Sept. 22 (B.Green-Ellis, A.Dalton)

C.Matthews — (2) at Chromath, Sept. 22 (B.Green-Eins N.Perry — (1) vs. Detroit, Oct. 6 (M.Stafford) N.Perry — (1) at Baltimore, Oct. 13 (J.Flacco) M.Hyde — (1) at Baltimore, Oct. 13 (J.Flacco) T.Williams — (1) vs. Philadelphia, Nov. 10 (N.Foles) A.Hawk — (1) vs. Minnesota, Nov. 24 (A.Peterson)

FUMBLE RECOVERIES (6)
A.Hawk — (1) at Cincinnati, Sept. 22 (J.Gresham)

M.Jennings — (1) at Cincinnati, Sept. 22 (B.Green-Ellis) B.Jones — (1) at Cincinnati, Sept. 22 (A.Dalton)

D.Jones — (1) at Baltimore, Oct. 13 (J.Flacco)

T.Williams — (1) vs. Philadelphia, Nov. 10 (N.Foles)
A.Mulumba — (1) vs. Minnesota, Nov. 24 (A.Peterson)

QUARTERBACK SACKS (37-191)

```
9/8
               San Francisco:
                                            J.Jolly 1-2, C.Matthews 1-6
                                  (2-8)
9/15
                 Washington:
                                  (1-6)
                                            D.House 1-6
9/22
                   Cincinnati:
                                 (4-20)
                                            M.Daniels 1-3, M.Jennings 1-4, C.Matthews 1-5, T.Williams 1-8
                                            N.Perry 2-18, B.Jones 1-6, C.Matthews 1-12, M.Neal 1-4
10/6
                      Detroit:
                                 (5-40)
                                 (5-29)
                                            A.Hawk 3-18, M.Hyde 1-10, N.Perry 1-1
10/13
                    Baltimore:
        at
                                            M.Daniels 1-10, J.Lattimore 1-2, T.Williams 1-4
10/20
                    Cleveland:
                                 (3-16)
10/27
                   Minnesota:
                                 (3-13)
                                            M.Daniels 2-13, J.Lattimore 1-0
11/4
                     Chicago:
                                  (1-1)
                                            D.Jones 1-1
                 Philadelphia:
                                 (3-17)
11/10
                                            D.Jones 2-8, M.Daniels 0.5-4.5, T.Williams 0.5-4.5
                                 (4-23)
11/17
                                            A.Hawk 1-1, B.Jones 1-9, C.Matthews 1-7, M.Neal 1-6
        at
                  N.Y. Giants:
11/24
                   Minnesota:
                                 (6-18)
                                            C.Matthews 2-9, M.Daniels 1-2, A.Hawk 1-1, B.Jones 1-5, M.Neal 1-1
11/28
                      Detroit:
       at
                      Atlanta:
12/8
12/15
                       Dallas:
       at
                   Pittsburgh:
12/22
12/29
                     Chicago:
```

SEASON TOTALS: (37-191) C.Matthews 6-39, M.Daniels 5.5-32.5, A.Hawk 5-20, B.Jones 3-20, D.Jones 3-9, M.Neal 3-11, N.Perry 3-19, T.Williams 2.5-16.5, J.Lattimore 2-2, D.House 1-6, M.Hyde 1-10, M.Jennings 1-4, J.Jolly 1-2

QUARTERBACK HITS (78) 9/8 at San Francisco: (5) C.Matthews 4, M.Neal 1

```
(5)
(8)
(8)
9/15
                     Washington:
                                                    M.Daniels 2, C.Matthews 2, J.Jolly 1, B.Jones 1, M.Neal 1, T.Williams 1
9/22
                                                    C.Matthews 2, M.Daniels 1, A.Hawk 1, M.Jennings 1, B.Jones 1, D.Jones 1, T.Williams 1
         at
                       Cincinnati:
                                           (7)
(6)
                                                    N.Perry 3, B.Jones 1, C.Matthews 1, J.McMillian 1, M.Neal 1
A.Hawk 1, M.Hyde 1, D.Jones 1, J.Lattimore 1, M.Neal 1, N.Perry 1
A.Hawk 3, M.Daniels 2, M.Hyde 2, D.Jones 1, M.Neal 1, N.Palmer 1, B.Raji 1
10/6
                           Detroit:
10/13
                       Baltimore:
        at
10/20
                       Cleveland:
                                          (11)
                                           (9)
(9)
                                                    M.Daniels 2, J.Jolly 1, D.Jones 1, J.Lattimore 1, A.Mulumba 1, M.Neal 1, N.Palmer 1, T.Williams 1
10/27
         at
                      Minnesota:
11/4
                         Chicago:
                                                    M.Neal 2, M.Daniels 1, J.Jolly, 1 B.Jones 1, D.Jones 1, N.Palmer 1, B.Raji 1, S.Shields 1
11/10
                    Philadelphia:
                                           (4)
                                                    M.Daniels 2, D.Jones 2
                                           (4)
(7)
11/17
                     N.Y. Giants:
                                                    M.Daniels 1, D.Jones 1, C.Matthews 1, M.Neal 1
11/24
                                                    C.Matthews 3, M.Daniels 1, A.Hawk 1, B.Jones 1, M.Neal 1
                      Minnesota:
11/28
        at
                           Detroit:
12/8
                           Atlanta:
12/15
                           Dallas:
12/22
                      Pittsburgh:
12/29
                         Chicago:
```

SEASON TOTALS: (78) C.Matthews 13, M.Daniels 12, M.Neal 10, D.Jones 8, A.Hawk 6, B.Jones 5, N.Perry 4, M.Hyde 3, J.Jolly 3, N.Palmer 3, T.Williams 3, J.Lattimore 2, B.Raji 2, M.Jennings 1, J.McMillian 1, A.Mulumba 1, S.Shields 1

PASSES DEFENSED (57)

9/8	at	San Francisco:	(4)	S.Shields 3, T.Williams 1
9/15		Washington:	(10)	S.Shields 4, T.Williams 2, D.House 1, M.Neal 1, N.Perry 1, R.Pickett 1
9/22	at	Cincinnati:	(3)	J.McMillian 1, R.Pickett 1, S.Shields 1
10/6		Detroit:	(11)	M.Burnett 2, M.Jennings 2, S.Shields 2, T.Williams 2, D.House 1, B.Jones 1, C.Matthews 1
10/13	at	Baltimore:	(4)	D.House 3, A.Hawk 1
10/20		Cleveland:	(8)	D.House 3, S.Shields 2, C.Banjo 1, M.Burnett 1, A.Hawk 1
10/27	at	Minnesota:	(3)	M.Burnett 1, S.Shields 1, T.Williams 1
11/4		Chicago:	(7)	S.Shields 2, T.Williams 2, M.Burnett 1, C.Hayward 1, M.Hyde 1
11/10		Philadelphia:	(0)	None
11/17	at	N.Y. Giants:	(5)	C.Matthews 2, J.Bush 1, D.House 1, T.Williams 1
11/24		Minnesota:	(2)	D.House 2
11/28	at	Detroit:	` '	
12/8		Atlanta:		
12/15	at	Dallas:		
12/22		Pittsburgh:		
12/29	at	Chicago:		

SEASON TOTALS: (57) S.Shields 15, D.House 11, T.Williams 9, M.Burnett 5, C.Matthews 3, A.Hawk 2, M.Jennings 2, R.Pickett 2, C.Banjo 1, J.Bush 1, C.Hayward 1, M.Hyde 1, B.Jones 1, J.McMillian 1, M.Neal 1, N.Perry 1

INDIVIDUAL STATISTICS, SPECIAL TEAMS

PUNTING	T.M	astha	ıy					
	No	Yds	Avg	TB	In20	Lg	Bk	Net
9/8 at SF	6	277	46.2	0	1	51	0	44.8
9/15 Was	3	121	40.3	0	1	51	0	37.3
9/22 at Cin	3	130	43.3	0	3	55	0	43.3
10/6 Det	3	141	47.0	2	1	60	0	33.7
10/13 at Bal	6	329	54.8	2	0	61	0	41.8
10/20 Cle	3	90	30.0	0	1	35	0	30.0
10/27 at Min	0	0	0.0	0	0	0	0	0.0
11/4 Chi	6	250	41.7	0	4	52	0	37.8
11/10 Phi	2	96	48.0	0	1	51	0	48.0
11/17 at NYG	4	180	45.0	0	1	52	0	37.0
11/24 Min	8	326	40.8	0	3	48	0	40.8
11/28 at Det								
12/8 Atl								
12/15 at Dal								
12/22 Pit								
12/29 at Chi								
SEASON	44	1940	44.1	4	16	61	0	39.6
CAREER	240 1	0603	44.2	18	94	71	1	38.5

KICKING	M.Cros	sby		ickof	
	FG	PAT Pts	No. Ret	ТВ	TB <u>Pct</u>
9/8 at SF	0/0	4/4 4	-		-
9/15 Was	1/1	5/5 8	-	-	-
9/22 at Cin	3/3	3/3 12	-	-	-
10/6 Det	5/5	1/1 16	-	-	-
10/13 at Bal	4/5	1/1 13	-	-	-
10/20 Cle	1/2	4/4 7	2	0	0.0
10/27 at Min	3/3	5/5 14	4	3	42.9
11/4 Chi	2/2	2/2 8	4	0	0.0
11/10 Phi	2/4	1/1 7	2	2	50.0
11/17 at NYG	2/2	1/1 7	2	1	33.3
11/24 Min	2/2	2/2 8	5	0	0.0
11/28 at Det					
12/8 Atl					
12/15 at Dal					
12/22 Pit					
12/29 at Chi					
SEASON	25/29	29/29 104	19	6	23.1
CAREER	177/227 33	5/337 866	426	137	24.3

T.Masthay

				K No.	ickof	fs TB
	FG	PAT	Pts	Ret	TB	Pct
9/8 at SF	0/0	0/0	0	2	3	60.0
9/15 Was	0/0	0/0	0	3	4	57.1
9/22 at Cin	0/0	0/0	0	4	2	33.3
10/6 Det	0/0	0/0	0	2	5	71.4
10/13 at Bal	0/0	0/0	0	4	1	20.0
10/20 Cle	0/0	0/0	0	3	2	40.0
10/27 at Min	0/0	0/0	0	2	0	0.0
11/4 Chi	0/0	0/0	0	-	-	-
11/10 Phi	0/0	0/0	0	-	-	-
11/17 at NYG	0/0	0/0	0	-	-	-
11/24 Min	0/0	0/0	0	-	-	-
11/28 at Det						
12/8 Atl						
12/15 at Dal						
12/22 Pit						
12/29 at Chi						
SEASON	0/0	0/0	0	20	17	45.9
CAREER	0/0	0/0	0	22	17	43.6

ONSIDE KICK RECOVERIES

OWN KICKS (1/1)

Success - J.Lattimore vs. Chi (Nov. 4)

OPPONENT KICKS (0/4)

Failed - J.Nelson vs. Det (Oct. 6)

Failed - J.Haden (Illegal Touch) vs. Cle (Oct. 20)

Failed - J.Robinson (Illegal Touch) at Min (Oct. 27)

Failed – J.Nelson at Min (Oct. 27)

BLOCKED KICKS

PACKERS (2)

BLOCKED PUNTS (1) vs. Chicago, Nov. 4 (J.Lattimore)

KICKOFF	J.Fr	anklir	ı			R.C	obb			
RETURNS	No	Yds	Avg	<u>Lg</u>	<u>TD</u>	: <u>No</u>	<u>Yds</u>	Avg	Lg	TD
9/8 at SF	0	0	0.0	0	0	: 0	0	0.0	0	0
9/15 Was	0	0	0.0	0	0	: 1	10	10.0	10	0
9/22 at Cin	0	0	0.0	0	0	: 0	0	0.0	0	0
10/6 Det	0	0	0.0	0	0	: 0	0	0.0	0	0
10/13 at Bal	0	0	0.0	0	0	: 0	0	0.0	0	0
10/20 Cle	1	26	26.0	26	0	:	(Injured	Reserv	e - DFR)	
10/27 at Min	2	34	17.0	18	0	:	(Injured	Reserv	e - DFR)	
11/4 Chi	0	0	0.0	0	0	:	(Injured	Reserv	e - DFR)	
11/10 Phi	0	0	0.0	0	0	:	(Injured	Reserv	e - DFR)	
11/17 at NYG	0	0	0.0	0	0	:	(Injured	Reserv	e - DFR)	
11/24 Min	1	22	22.0	22	0	:	(Injured	Reserv	e - DFR)	
11/28 at Det						:				
12/8 Atl						:				
12/15 at Dal						:				
12/22 Pit						:				
12/29 at Chi						:				
SEASON	4	82	20.5	26	0	; 1	10	10.0	10	0
CAREER	4	82	20.5	26	0	: 73	1915	26.2	108t	1

KICK	OFF	M.H	yde			
RETU	RNS	No	Yds	Avg	Lg	TD
9/8 at		0	0	0.0	0	
9/15	Was	0	0	0.0	0	0
9/22 at	Cin	0	0	0.0	0	0
10/6	Det	0	0	0.0	0	0
10/13 at	Bal	0	0	0.0	0	0
10/20	Cle	0	0	0.0	0	0
10/27 at	Min	0	0	0.0	0	0
11/4	Chi	2	50	25.0	31	0
11/10	Phi	4	69	17.3	27	0
11/17 at	NYG	3	69	23.0	27	0
11/24	Min	2	41	20.5	21	0
11/28 at	Det					
12/8	Atl					
12/15 at	Dal					
12/22	Pit					
12/29 at	Chi					
SEASO	N	11	229	20.8	31	0
CAREE	R	11	229	20.8	31	0

ADDITIONAL KICKOFF RETURNS: J.Ross 3-40 at SF (Sept. 8), 1-14 vs. Was (Sept. 15), 2-21 at Cin (Sept. 22); M.Hill 1-19 at Bal (Oct. 13); J.Kuhn 1-19 vs. Cle (Oct. 20); C.Banjo 1-12 vs. Chi (Nov. 4) M.Hyde 2-50 vs. Chi (Nov. 4)

PUNT R.Cobb : M.Hyde													
<u>RETURNS</u>	No	<u>Yds</u>	Avg	FC	Lg	TD	: <u>No</u>	<u>Yds</u>	Avg	FC	Lg	TD	
9/8 at SF	1	16	16.0	1	16	0	. 0	0	0.0	0	Ō	0	
9/15 Was	0	0	0.0	2	0	0	: 0	0	0.0	0	0	0	
9/22 at Cin	0	0	0.0	1	0	0	: 0	0	0.0	0	0	0	
10/6 Det	2	7	3.5	0	7	0	2	7	3.5	0	5	0	
10/13 at Bal	0	0	0.0	1	0	0	5	68	13.6	0	23	0	
10/20 Cle	(In	jured R	eserve	- DFR)			: 1	18	18.0	1	18	0	
10/27 at Min	(In	jured R	eserve	- DFR)			2	93	46.5	0	93t	1	
11/4 Chi	(In	jured R	eserve	- DFR)			: 2	12	6.0	2	12	0	
11/10 Phi	(In	jured R	eserve	- DFR)			. 1	2	2.0	0	2	0	
11/17 at NYG	(In	jured R	eserve	- DFR)			3	34	11.3	1	14	0	
11/24 Min	(In	jured R	eserve	- DFR)			: 3	8	2.7	3	8	0	
11/28 at Det							:						
12/8 Atl							:						
12/15 at Dal							:						
12/22 Pit							:						
12/29 at Chi							:						
SEASON	3	23	7.7	5	16	0	: 19	242	12.7	7	93t	1	
CAREER	60	610	10.2	44	80t	2	: 19	242	12.7	7	93t	1	

ADDITIONAL PUNT RETURNS: J.Ross 1-9 at SF (Sept. 8), 1-11 vs. Was (Sept. 15); J.Kuhn 1-0 at Bal (Oct. 13)

SPECIAL TEAMS FUMBLE STATISTICS

FORCED FUMBLES (1)
R.Francois — at Cin, Sept. 22 (B.Tate)

FUMBLE RECOVERIES (0)

BLOCKED FIELD GOALS

BLOCKED PATs

(1) at Cincinnati, Sept. 22 (D.Jones)

DRIVE STATISTICS

PACKERS SCORING DRIVES (game-by-game)

PACKERS SCURING DRIVES (game-by-game)									
Date	Opponent	<u>Plays</u>	Yards	Time	Result	Qtr	Scoring Play	Quarterback	
9/8	at San Francisco	6	80	1:47	TD	1	A.Rodgers 5 pass to R.Cobb	A.Rodgers	
9/8	at San Francisco	8	62	1:16	TD	2	A.Rodgers 12 pass to J.Finley	A.Rodgers	
9/8	at San Francisco	7	69	2:48	TD	3	A.Rodgers 8 pass to J.Nelson	A.Rodgers	
9/8	at San Francisco	8	76	2:30	TD	4	E.Lacy 2 run	A.Rodgers	
9/15	Washington	14	70	6:58	FG	1	M.Crosby 28 field goal	A.Rodgers	
9/15	Washington	4	42	0:41	TD	1	A.Rodgers 35 pass to R.Cobb	A.Rodgers	
9/15	Washington	8	75	3:13	TD	2	A.Rodgers 14 pass to J.Nelson	A.Rodgers	
9/15	Washington	6	90	2:57	TD	2	A.Rodgers 3 pass to J.Finley	A.Rodgers	
9/15	Washington	4	60	1:53	TD	3	A.Rodgers 15 pass to J.Nelson	A.Rodgers	
9/15	Washington	4	80	1:34	TD	3	J.Starks 32 run	A.Rodgers	
9/22	at Cincinnati	4	3	0:46	FG	2	M.Crosby 41 field goal	A.Rodgers	
9/22	at Cincinnati	7	20	3:11	FG	2	M.Crosby 19 field goal	A.Rodgers	
9/22	at Cincinnati	12	70	5:35	FG	2	M.Crosby 26 field goal	A.Rodgers	
9/22	at Cincinnati	9	80	3:20	TD	3	J.Franklin 2 run	A.Rodgers	
9/22	at Cincinnati	5	92	1:48	TD	3	A.Rodgers 7 pass to J.Jones	A.Rodgers	
10/6	Detroit	15	72	7:50	FG	1	M.Crosby 26 field goal	A.Rodgers	
10/6	Detroit	12	36	3:55	FG	2	M.Crosby 52 field goal	A.Rodgers	
10/6	Detroit	5	76	2:20	FG	3	M.Crosby 31 field goal	A.Rodgers	
10/6	Detroit	2	78	0:54	TD	3	A.Rodgers 83 pass to J.Jones	A.Rodgers	
10/6	Detroit	9	56	4:35	FG	4	M.Crosby 42 field goal	A.Rodgers	
10/6	Detroit	7	43	3:11	FG	4	M.Crosby 45 field goal	A.Rodgers	
10/13	at Baltimore	6	53	1:49	FG	1	M.Crosby 45 field goal	A.Rodgers	
10/13	at Baltimore	1	0	0:02	FG	2	M.Crosby 31 field goal	None	
10/13	at Baltimore	6	38	3:04	FG	3	M.Crosby 50 field goal	A.Rodgers	
10/13	at Baltimore	4	80	2:22	TD	3	A.Rodgers 64 pass to J.Nelson	A.Rodgers	
10/13	at Baltimore	12	72	7:35	FG	4	M.Crosby 31 field goal	A.Rodgers	
10/20	Cleveland	4	40	1:38	TD	1	A.Rodgers 10 pass to J.Finley	A.Rodgers	
10/20	Cleveland	11	56	5:49	TD	i	E.Lacy 1 run	A.Rodgers	
10/20	Cleveland	14	61	5:08	FG	2	M.Crosby 26 field goal	A.Rodgers	
10/20	Cleveland	5	69	2:39	TD	4	A.Rodgers 1 pass to J.Nelson	A.Rodgers	
10/20	Cleveland	4	54	2:23	TD	4	A.Rodgers 20 pass to J.Boykin	A.Rodgers	
10/27	at Minnesota	14	90	7:24	TD	1	A.Rodgers 11 pass to J.Nelson	A.Rodgers	
10/27	at Minnesota	17	70	8:24	FG	2	M.Crosby 30 field goal	A.Rodgers	
10/27	at Minnesota	3	80	1:31	TD	2	A.Rodgers 76 pass to J.Nelson	A.Rodgers	
10/27	at Minnesota	15	80	8:10	TD	3	E.Lacv 1 run	A.Rodgers	
10/27	at Minnesota	9	74	5:32	TD	4	J.Starks 25 run	A.Rodgers	
10/27	at Minnesota	10	53	6:36	FG	4	M.Crosby 20 field goal	A.Rodgers	
10/27	at Minnesota	6	16	1:49	FG	4	M.Crosby 45 field goal	A.Rodgers	
11/4	Chicago	8	68	2:36	FG	1	M.Crosby 30 field goal	A.Rodgers	
11/4	Chicago	1	32	0:07	TD	i	J.Starks 32 run	S.Wallace	
11/4	Chicago	2	57	0:53	TD	3	E.Lacy 1 run	S.Wallace	
11/4	Chicago	10	46	4:19	FG	3	M.Crosby 23 field goal	S.Wallace	
11/10	Philadelphia	9	72	1:14	FG	2	M.Crosby 26 field goal	S.Tolzien	
11/10	Philadelphia	7	86	4:06	TD	3	S.Tolzien 22 pass to B.Bostick	S.Tolzien	
11/10	Philadelphia	8	54	2:51	FG	4	M.Crosby 35 field goal	S.Tolzien	
11/17	at N.Y. Giants	7	76	3:42	FG	2	M.Crosby 24 field goal	S.Tolzien	
11/17	at N.Y. Giants	4	24	0:43	FG	2	M.Crosby 57 field goal	S.Tolzien	
11/17	at N.Y. Giants	5	83	2:42	TD	4	E.Lacy 4 run	S. Tolzien	
11/17	Minnesota	11	87	5:59	TD	1	S.Tolzien 6 run	S. Tolzien	
11/24	Minnesota	9	80	2:40	TD	4	E.Lacy 3 run	M.Flynn	
11/24	Minnesota	12	76	5:10	TD	4	M.Flynn 6 pass to J.Boykin	M.Flynn	
11/24	Minnesota	10	60	1:41	FG	4			
			77		FG FG	4 0T	M.Crosby 27 field goal	M.Flynn	
11/24	Minnesota	10	11	4:35	FG	UI	M.Crosby 20 field goal	M.Flynn	

Scoring-Drive Length, Regular Season

	Fac	Keis	Opponent				
<u>Length</u>	<u>TD</u>	FG	TD	FG			
(minus)	0	0	0	0			
0—9	0	2	1	0			
10—19	0	1	1	0			
20-29	0	3	1	3			
30-39	1	2	0	0			
40-49	2	2	3	1			
50-59	3	4	3	3			
60-69	5	3	4	6			
70-79	5	8	3	1			
80-89	9	0	10	2			
90-99	3	0	2	1			
SEASON	28	25	28	17			

Possessions at a glance

		Avg.	*3-Plays	Snaps/
Reg. Season	No.	Snaps	& Out	TD
Packers	127	5.9	26	26.6
Opponent	123	5.7	30	25.0
* loop if turnous	r no fir	ot downo or oo	oro	

Game-Opening Drives

			_						
			Pac	kers		(Opp	onen	t
Game	e		Pts	FD	<u>Yds</u>	<u> </u>	Pts	FD	Yds
9/8	at	SF	0	0	2		0	0	8
9/15		Was	3	4	70		0	1	20
9/22	at	Cin	0	2	34		7	5	80
10/6		Det	3	5	72		0	3	35
10/13	at	Bal	3	2	53		0	0	-10
10/20		Cle	7	2	40		0	0	1
10/27	at	Min	7	6	90		0	1	21
11/4		Chi	3	3	68		7	4	71
11/10		Phi	0	3	44		0	2	18
11/17	at	NYG	0	0	2		0	2	21
11/24		Min	0	0	-6		0	1	3
11/28	at	Det							
12/8		Atl							
12/15	at	Dal							
12/22		Pit							
12/29	at	Chi							
SEAS	ON		26	27	469		14	19	268

Second-Half Opening Drives

			Pac	kers		Орр	Opponent					
Gam	e		<u>Pts</u>	FD	Yds	Pts	FD	Yds				
9/8	at	SF	0	0	5	7	5	85				
9/15		Was	0	0	-12	0	0	8				
9/22	at	Cin	7	6	80	0	2	38				
10/6		Det	0	1	20	0	2	19				
10/13	at	Bal	0	0	6	0	0	-7				
10/20		Cle	0	3	40	0	0	9				
10/27	at	Min	7	6	80	0	0	-6				
11/4		Chi	7	2	57	0	0	3				
11/10		Phi	0	1	15	7	2	84				
11/17	at	NYG	0	1	31	3	1	40				
11/24		Min	0	0	0	0	0	0				
11/28	at	Det										
12/8		Atl										
12/15	at	Dal										
12/22		Pit										
12/29	at	Chi										
SEAS	ON		21	20	322	17	12	273				

DRIVE STATISTICS

V۸	DD	2_0	I \	NED	A A A	۸I۱	VCI	C
I <i>H</i>	IRD.	J=U	М	INCL	, HIV	ML	ı əı,	

	1st Down		1st Down 2nd Down 3rd Down.		own		4th Down			Season		By Quarter				By Half						
	Att	Yds	Avg	Att	<u>Yds</u>	Avg	<u>Att</u>	<u>Yds</u>	Avg	Att	<u>Yds</u>	Avg	<u>Att</u>	<u>Yds</u>	Avg	<u>1st</u>	2nd	3rd	<u>4th</u>	<u>1st</u>	2nd	OT
Packers	338	2066	6.1	252	1630	6.5	146	882	6.0	10	90	9.0	746	4668	6.3	936	1184	1299	1134	2120	2433	115
Opponents	304	1646	5.4	232	1365	5.9	150	851	5.7	14	94	6.7	700	3956	5.7	766	982	1085	1039	1748	2124	84

DRIVE ENGINEERING

	Drives	Drives e	ended by								Points
QB	Started	TD	FG	MFG	<u>PUNT</u>	BLK	DOWN	TO	SAF	CLK	<u>Yielded</u>
A.Rodgers	78	21	17	2	24	0	1	7	0	6	198
S.Tolzien	28	3	4	1	11	0	2	5	0	2	33
S.Wallace	12	2	1	1	6	0	0	1	0	1	17
M.Flynn	8	2	2	0	3	0	0	0	0	1	19
No QB	1	0	1	0	0	0	0	0	0	0	3
Packers	127	28	25	4	44	0	3	13	0	10	270
Opponents	123	28	17	4	54	1	4	10	0	5	244

RED-ZONE EFFICIENCY

	Regular Packers	Season Opponent
Times Penetrated Opponent 20	42	38
Total Scores	36	33
Touchdowns	19	21
Field Goals-Attempts	17-18	12-13
Touchdown Percentage	.452	.552
Scoring Percentage	.857	.868
Turnovers	2	1
Downs	1	2
Missed Field Goals	1	1
Time Ran Out	0	0
Ended Not Trying To Score	2	1
Scores From Outside/At 20	17	13
Touchdowns	9	7
Field Goals	8	5

AVERAGE FIELD POSITION

	Regular Packers	Season Opponent
Drives Started		123
Average Field Position	GB27	OPP28
Drives Started in Plus Territory	12	13
Scores	7	9
Touchdowns	3	6
Field Goals	4	3
Missed Field Goals	0	2
Punts	2	0
Blocked Punt	0	1
Turnovers	1	0
Turnover on Downs	1	1
Time Ran Out	0	0
Did Not Attempt to Score	1	0
Drives Started Inside Own 20	30	31

GOAL-TO-GO SITUATIONS, REGULAR SEASON

	Summary					GTG Plays								
	Total	<u>TD</u>	Pct	FG	MFG	<u>TO</u>	CLK	DOWN	Plays	<u>TD</u>	Pct			
Packers	25	14	.560	9	0	0	2	0	66	14	.212			
Opponents	18	12	667	4	0	0	0	2	49	12	245			

2013 SUPERLATIVES

LONGEST RETURNS

Packers

Type	Yards	Opp, Date	Player
Punt	93t	at Min, Oct. 27	M.Hyde
Kickoff	31	vs. Chi, Nov. 4	M.Hyde
Kickoff	27	at NYG, Nov. 17	M.Hýde
Kickoff	27	vs. Phi, Nov. 10	M.Hyde
Kickoff	26	vs. Cle, Oct. 20	J.Fránklin

No. of returns 20-plus yards in length: 15 No. of returns 40-plus yards in length: 1

Opponent

Yards	Opp, Date	Player
109t	at Min, Oct. 27	C.Pattersor
86	vs. Cle, Oct. 20	T.Benjamin
76	vs. Phi, Nov. 10	B.Boykin
58t	at Cin, Sept. 22	T.Newman
57	vs. Min, Nov. 24	C.Pattersor
	109t 86 76 58t	109t at Min, Oct. 27 86 vs. Cle, Oct. 20 76 vs. Phi, Nov. 10 58t at Cin, Sept. 22

No. of returns 20-plus yards in length: 30 No. of returns 40-plus yards in length: 7

LONGEST PLAYS FROM SCRIMMAGE

Packe	rs		Oppo	nent	
Yards	Opp.	<u>Play</u>	Yards	Opp.	Play
83t	vs. Det	A.Rodgers to J.Jones	63	at Bal	J.Flacco to T.Doss
76t	at. Min	A.Rodgers to J.Nelson	59	at Bal	J.Flacco to M.Brown
67	vs. Det	R.Cobb run	55t	vs. Phi	N.Foles to D.Jackson
64t	at Bal	A.Rodgers to J.Nelson	45t	vs. Phi	N.Foles to R.Cooper
57	vs. Was	A.Rodgers to J.Jones	45	at Bal	J.Flacco to D.Clark
Long r	un:		Long r	un:	
67	vs. Det	R.Cobb	32	vs. Was	A.Morris

vs. Was A.Morris vs. Phi

vs. Min

L.McCoy

T.Gerhart vs. Min A.Peterson

67	vs. Det	R.Cobb	33
56	vs. Chi	E.Lacy	3:
51	at Cin	J.Franklin	30
37	at Bal	E.Lacy	20
34	vs. Min	J.Starks	2:

No. plays 20-plus yards: 55 No. plays 20-plus yards: 50 No. plays 40-plus yards: 11 No. plays 40-plus yards: 7

MISCELLANEOUS

WEEKLY INACTIVES

12/22 12/29

at Chicago:

9/8	at	San Francisco:	S.Barrington, B.Bostick, J.Boyd, M.Burnett, C.Hayward, N.Palmer, L.Taylor
9/15		Washington:	J.Boyd, M.Burnett, J.Bush, C.Hayward, N.Palmer, L.Taylor, C.Wilson
9/22	at	Cincinnati:	J.Boyd, M.Burnett, J.Bush, C.Hayward, J.Kuhn, E.Lacy, L.Taylor
10/6		Detroit:	B.Bostick, J.Boyd, C.Hayward, N.Palmer, J.Starks, G.Van Roten, C.Wilson
10/13	at	Baltimore:	J.Boyd, J.Bush, C.Hayward, B.Jones, C.Matthews, J.Starks, G.Van Roten
10/20		Cleveland:	C.Hayward, B.Jones, J.Jones, C.Matthews, N.Perry, J.Starks, R.Taylor
10/27	at	Minnesota:	J.Finley, B.Jones, J.Jones, C.Matthews, J.Nixon, N.Perry, R.Taylor
11/4		Chicago:	J.Boyd, J.Finley, C.Harper, C.Matthews, J.Nixon, N.Perry, C.Wilson
11/10		Philadelphia:	J.Boyd, C.Harper, A.Mulumba, J.Nixon, A.Rodgers, D.Sherrod, C.Wilson
11/17	at	N.Y. Giants:	D.Barclay, C.Harper, C.Hayward, A.Mulumba, N.Perry, A.Rodgers, S.Shields
11/24		Minnesota:	D.Barclay, C.Harper, J.Jolly, N.Palmer, N.Perry, A.Rodgers, S.Shields
11/28	at	Detroit:	
12/8		Atlanta:	
12/15	at	Dallas:	

SEASON TOTALS: J.Boyd (7), C.Hayward (7), N.Perry (5), C.Harper (4), C.Matthews (4), N.Palmer (4), C.Wilson (4), M.Burnett (3), J.Bush (3), B.Jones (3), J.Nixon (3), A.Rodgers (3), J.Starks (3), L.Taylor (3), D.Barclay (2), B.Bostick (2), J.Finley (2), J.Jones (2), A.Mulumba (2), S.Shields (2), R.Taylor (2), G.Van Roten (2), S.Barrington (1), J.Jolly (1), J.Kuhn (1), E.Lacy (1), D.Sherrod (1)

TIME SPENT IN THE LEAD

Packers Packers OpponentIn Lead Trailing											
		_		Trailing							
9/8	at	SF	2:39	28:03							
9/15		Was	53:02	0:00							
9/22	at	Cin	. 26:13	28:07							
10/6		Det	52:10	0:00							
11/13	at	Bal	. 58:11	0:00							
10/20		Cle	. 57:22	0:00							
10/27	at	Min	. 38:58	7:24							
11/4		Chi	. 17:52	35:13							
11/10		Phi	. 0:00	50:57							
11/17	at	NYG	. 0:00	50:34							
11/24		Min	25:45	33:53							
11/28	at	Det									
12/8		Atl									
12/15	at	Dal									
12/22		Pit									
12/29	at	Chi									
SEAS	108	l	. 5:32:12	3:54:11							
SEASON AVG 30:12 21:17											

NON-OFFENSIVE SCORES

Packers (2): M.Jennings 24-yard fumble return at Cin, Sept. 22; M.Hyde 93-yard punt return at Min, Oct. 27

Opponent (3): T.Newman 58-yard fumble return at Cin, Sept. 22; C.Patterson 109-yard kickoff return at Min, Oct. 27; J.Pierre-Paul 24-yard interception return at NYG, Nov. 17

TWO-POINT CONVERSIONS

Packers (0-1):

Opponent (0-2):

PENALTIES AND REPLAY CHALLENGES

PENALTY STATISTICS

ı		Packers	Opponer
ı	Times Penalized after Offensive Gain	12	12
ı	Gains Wiped Out, Offensive Penalties	116	90
ı	Touchdowns Cost	1	0
ı	Field Goals Cost	0	0
ı	First Downs Lost	3	3
ı	Intentional Grounding Penalties	0	0
ı	Defensive Pass Interference, Times Flagged	3	6
ı	Yards Given Up	78	102
ı	Defensive 3rd/4th Down Flags (kept drive aliv	e) 7	12
ı	Kick/Punt Return Penalties	7	6
ı	Return Yards Wiped Out	39	4

Touchdowns nullified — GREEN BAY (1): A.Rodgers 10-yard pass to J.Nelson vs. Was (Sept. 15)

OPPONENTS (0):

2013 REPLAY CHALLENGES

PACKERS (1/3)

Date, Opp.	Initial Ruling	Ruling
10/20 vs. Cle	C.Ogbonnaya 1 run, first down	Upheld, first down
11/10 vs. Phi	N.Foles sacked, down by contact Reversed, N	I.Foles fumbles, recovered by GB
11/10 vs. Phi	S.Tolzien incomplete pass to J.Nelson	Upheld

OPPONENTS (3/3)

Date.	Opp.	Initial Ruling	Ruling
9/15	vs. Was	R.Griffin 5 pass to P.Garcon, short of goal line	Reversed, TD
9/15	vs. Was	R.Griffin incomplete pass to S.Moss	Reversed, TD
9/22	at Cin	A.Rodgers 12 pass to R.Cobb, first down Reversed, short	of line to gain

REPLAY ASSISTANT (2/3) Last two minutes of the half, overtime, turnovers and scoring plays

Date	e, Opp.	Initial Ruling Rulin	ıg
9/15	vs. Was	A.Robinson fumble recovered by B.Jones Reversed, A.Robinson down by conta	ct
10/6	vs. Det	A.Rodgers 27 pass to J.Jones TD Reversed, J.Jones out of bound	ds
11/24	vs. Min	M.Flynn incomplete pass	le

2013 PENALTIES ACCEPTED (64)

OFFENSE (31)
Holding (15) — J.Sitton (2) at SF (Sept. 8), at Bal (Oct. 13); D.Bakhtiari vs. Was (Sept. 15), at Cin (Sept. 22), vs. Det (Oct. 6), at Bal (Oct. 13), vs. Cle (Oct. 20), vs. Min (Nov. 24); E.Dietrich-Smith vs. Was (Sept. 15); J.Boykin vs. Det (Oct. 6), J.Finley at Bal (Oct. 13); D.Barclay vs. Cle (Oct. 20), at Min (Oct. 27); A.Quarless vs. Cle (Oct. 20)

False Start (10) — D.Barclay vs. Was (Sept. 15), vs. Det (Oct. 6); R.Cobb vs. Det (Oct. 6); T.Lang at Bal (Oct. 13), (2) vs. Min (Nov. 24); J.Finley vs. Cle (Oct. 20); M.Newhouse vs. Phi (Nov. 10); J.Boykin vs. Min (Nov. 24); E.Dietrich-Smith vs. Min (Nov. 24)

12 Men on the Field (1) — Team at NYG (Nov. 17)

Delay Of Game (1) — A.Rodgers vs. Det (Oct. 6)

Face Mask (1) — D.Bakhtiari at Min (Oct.

Illegal Formation (1) — Team (Nov. 10)

Illegal Use of Hands (1) — J.Sitton at SF (Sept. 8)

Personal Foul (1) — T.Lang at Bal (Oct.

DEFENSE (19)

Unnecessary Roughness (6) -N.Perry at Cin (Sept. 22); T.Williams at Cin (Sept. 22), vs. Cle (Oct. 20); J.McMillian vs. Det (Oct. 6); D.Jones at Min (Oct. 27); M.Burnett vs. Min (Nov. 24)

Holding (3) — S.Shields at Bal (Oct. 13); T.Williams at Bal (Oct. 13); M.Burnett vs. Min (Nov. 24)

Offside (3) — M.Neal at Bal (Oct. 13); A.Mulumba vs. Cle (Oct. 20); N.Perry vs. Phi (Nov. 10)

Pass Interference (3) — T.Williams (2) at Min (Oct. 27), at NYG (Nov. 17)

12 Men on the Field (1) — Team at NYG (Nov. 17)

Face Mask (1) — A.Hawk vs. Cle (Oct. 20)

Illegal Contact (1) - S.Shields vs. Det (Oct. 6)

Roughing the Passer (1) — C.Matthews vs. Phi (Nov. 10)

SPECIAL TEAMS (14)

Holding (4) — Team at SF (Sept. 8); D.House vs. Det (Oct. 6); A.Mulumba vs. Det (Oct. 6); J.Lattimore at NYG (Nov. 17)

Illegal Block (4) — M.Daniels at SF (Sept. 8); J.Stoneburner at Min (Oct. 27); J.Bush vs. Phi (Nov. 10); D.House at NYG (Nov. 17)

Unnecessary Roughness (2) -R.Francois vs. Was (Sept. 15); R.Taylor at Cin (Sept. 22)

Illegal Formation (1) — M.Jennings vs. Det (Oct. 6)

Ineligible Man Downfield (1) -A.Quarless vs. Cle (Oct. 20)

Roughing the Kicker (1) -J.Stoneburner vs. Cle (Oct. 20)

Unsportsmanlike Conduct (1) — J.Jolly vs. Cle (Oct. 20)

WEEKLY INDIVIDUAL STATISTICAL LEADERS

PACKERS WEEKLY LEADERS

					Rush							Receivi	ing				
		Scoring		Passing	. :	Carries		Yards	:	Reception	ns:	Yards	;	Tackles (Solo)	Sacks	
at S	San Francisco:	4 tied with	6	A.Rodgers	333	E.Lacy	14	: E.Lacy	41	2 tied with	7	J.Nelson	130 :	B.Jones `	14 (10)	: 2 tied with	1
	Washington:	J.Nelson	12	: A.Rodgers	480	J.Starks	20	J.Starks	132	J.Jones	11	J.Jones	178 :	S.Shields	9 (8)	: D.House	1
at	Cincinnati:	M.Crosby	12	A.Rodgers	244	J.Starks	14	J.Franklin	103	J.Nelson	8	J.Nelson	93 :	2 tied with	13	: 4 tied with	1
	Detroit:	M.Crosby	16	A.Rodgers	274	E.Lacy	23	E.Lacy	99	J.Finley	6	J.Jones	127	A.Hawk	12 (9)	N.Perry	2
at	Baltimore:	M.Crosby	13	A.Rodgers	315	E.Lacy	23	E.Lacy	120	2 tied with	4	J.Nelson	113	A.Hawk	12 (9)	: A.Hawk	3
	Cleveland:	M.Crosby	7	A.Rodgers	260	E.Lacy	22	E.Lacy	82	J.Boykin	8	J.Boykin	103 :	2 tied with	14	3 tied with	1
at	Minnesota:	M.Crosby	14	A.Rodgers	285	E.Lacy	29	E.Lacy	94	J.Nelson	7	J.Nelson	123	M.Burnett	9 (7)	: M.Daniels	2
	Chicago:	M.Crosby	8	S.Wallace	114	E.Lacy	22	: E.Lacy	150	A.Quarless	5	J.Nelson	67 :	M.Burnett	11 (7)	: D.Jones	1
	Philadelphia:	M.Crosby	7	S.Tolzien	280	E.Lacy	24	: E.Lacy	73	J.Boykin	8	J.Boykin	112 :	A.Hawk	10 (8)	: D.Jones	2
at	N.Y. Giants:	M.Crosby	7	S.Tolzien	339	E.Lacy	14	: E.Lacy	27	J.Nelson	8	J.Nelson	117 :	B.Jones	13 (11)	: 4 tied with	1
	Minnesota:	M.Crosby	8	M.Flynn	218	E.Lacy	25	E.Lacy	110	J.Jones	7	J.Jones	80 :	M.Burnett	12 (8)	: C.Matthews	2
at	Detroit:			:				:					:			:	
	Atlanta:			:				:			- 3		:			:	
at	Dallas:			:				:			:		:			:	
	Pittsburgh:			:				:			:		:			:	
at	Chicago:			:	:			:	:	•		•	:			:	
	at at at at at	Washington: at Cincinnati: Detroit: at Baltimore: Cleveland: at Minnesota: Chicago: Philadelphia: at N.Y. Giants: Minnesota: at Detroit: Atlanta: at Dallas: Pittsburgh:	at San Francisco: Washington: J.Nelson M.Crosby Detroit: M.Crosby M.Crosby M.Crosby At Minnesota: M.Crosby At Detroit: Atlanta: at Dallas: Pittsburgh:	at San Francisco: Washington: J.Nelson 12 at Cincinnati: Detroit: M.Crosby 16 at Baltimore: Cleveland: M.Crosby 13 Cleveland: M.Crosby 14 Chicago: Philadelphia: M.Crosby 7 at N.Y. Giants: M.Crosby 8 M.Crosby 8 Philadelphia: M.Crosby 7 at N.Y. Giants: M.Crosby 8 M.Crosby 8 M.Crosby 8 M.Crosby 8 M.Crosby 7 At M.Crosby 7 At N.Y. Giants: M.Crosby 7 At Detroit: Atlanta: at Dallas: Pittsburgh:	at San Francisco: 4 tied with 6 A.Rodgers Washington: J.Nelson 12 A.Rodgers	at San Francisco: 4 tied with 6 A.Rodgers 333 333 Washington: J.Nelson 12 A.Rodgers 480 at Cincinnati: M.Crosby 12 A.Rodgers 244 Detroit: M.Crosby 16 A.Rodgers 274 at Baltimore: M.Crosby 13 A.Rodgers 315 Cleveland: M.Crosby 7 A.Rodgers 260 at Minnesota: M.Crosby 14 A.Rodgers 285 Chicago: M.Crosby 8 S.Wallace 114 Philadelphia: M.Crosby 7 S.Tolzien 280 at N.Y. Giants: M.Crosby 7 S.Tolzien 339 Minnesota: M.Crosby 8 M.Flynn 218 at Detroit: Atlanta: at Dallas: Pittsburgh:	at San Francisco: 4 tied with 6 A.Rodgers 333 E.Lacy Washington: J.Nelson 12 A.Rodgers 480 J.Starks at Cincinnati: M.Crosby 12 A.Rodgers 244 J.Starks Detroit: M.Crosby 16 A.Rodgers 274 E.Lacy at Baltimore: M.Crosby 13 A.Rodgers 315 E.Lacy Cleveland: M.Crosby 7 A.Rodgers 260 E.Lacy at Minnesota: M.Crosby 14 A.Rodgers 285 E.Lacy Chicago: M.Crosby 8 S.Wallace 114 E.Lacy Philadelphia: M.Crosby 7 S.Tolzien 280 E.Lacy at N.Y. Giants: M.Crosby 7 S.Tolzien 339 E.Lacy Minnesota: M.Crosby 8 M.Flynn 218 E.Lacy at Detroit: Atlanta: Atlanta: Atlanta: at Dallas: Pittsburgh: Pittsburgh: Pittsburgh:	at San Francisco: 4 tied with 6 A.Rodgers 333 E.Lacy 14 Washington: J.Nelson 12 A.Rodgers 480 J.Starks 20 at Cincinnati: M.Crosby 12 A.Rodgers 244 J.Starks 14 Detroit: M.Crosby 14 A.Rodgers 274 E.Lacy 23 at Baltimore: M.Crosby 13 A.Rodgers 260 E.Lacy 23 Cleveland: M.Crosby 7 A.Rodgers 260 E.Lacy 22 at Minnesota: M.Crosby 14 A.Rodgers 260 E.Lacy 29 Chicago: M.Crosby 8 S.Wallace 114 E.Lacy 22 Philadelphia: M.Crosby 7 S.Tolzien 339 E.Lacy 24 at N.Y. Giants: M.Crosby 7 S.Tolzien 339 E.Lacy 25 at Detroit: M.Crosby 8 M.Flynn 218 E.Lacy 25 at Detroit: Atlanta: A.Rodgers 260 E.Lacy 25 at Detroit: A.Rodgers 260 E.Lacy 25 A.Rodgers 260 E.Lacy 25 E.Lacy 25 A.Rodgers 274 E.Lacy 25 A.Rodgers 285 E.Lacy 25 B.Lacy 26 E.La	at San Francisco: 4 tied with 6 A.Rodgers 333 E.Lacy 14 E.Lacy Washington: J.Nelson 12 A.Rodgers 480 J.Starks 20 J.Starks at Cincinnati: M.Crosby 12 A.Rodgers 244 J.Starks 14 J.Franklin Detroit: M.Crosby 16 A.Rodgers 274 E.Lacy 23 E.Lacy at Baltimore: M.Crosby 13 A.Rodgers 315 E.Lacy 23 E.Lacy Cleveland: M.Crosby 7 A.Rodgers 260 E.Lacy 22 E.Lacy at Minnesota: M.Crosby 8 S.Wallace 114 E.Lacy 29 E.Lacy Philadelphia: M.Crosby 7 S.Tolzien 280 E.Lacy 29 E.Lacy Al N.Y. Giants: M.Crosby 7 S.Tolzien 339 E.Lacy 24 E.Lacy at Detroit: Atlanta: at Dallas: Pittsburgh: M.Grosby 8 M.Flynn 218 E.Lacy 25 E.Lacy	at San Francisco: 4 tied with 6 A.Rodgers 333 E.Lacy 14 E.Lacy 41 Washington: J.Nelson 12 A.Rodgers 480 J.Starks 20 J.Starks 132 at Cincinnati: M.Crosby 12 A.Rodgers 244 J.Starks 14 J.Franklin 103 Detroit: M.Crosby 16 A.Rodgers 274 E.Lacy 23 E.Lacy 99 at Baltimore: M.Crosby 7 A.Rodgers 260 E.Lacy 23 E.Lacy 120 Cleveland: M.Crosby 7 A.Rodgers 260 E.Lacy 22 E.Lacy 82 at Minnesota: M.Crosby 14 A.Rodgers 285 E.Lacy 29 E.Lacy 94 Chicago: M.Crosby 7 S.Tolzien 280 E.Lacy 22 E.Lacy 94 Philadelphia: M.Crosby 7 S.Tolzien 339 E.Lacy 24 E.Lacy 27 at N.Y. Giants: M.Crosby 7	at San Francisco: 4 tied with 6 A.Rodgers 333 E.Lacy 14 E.Lacy 41 2 tied with 10	at San Francisco: 4 tied with 6 A.Rodgers 333 E.Lacy 14 E.Lacy 41 2 tied with 7 Washington: J.Nelson 12 A.Rodgers 480 J.Starks 20 J.Starks 132 J.Jones 11 at Cincinnati: M.Crosby 12 A.Rodgers 274 E.Lacy 23 E.Lacy 99 J.Finley 6 A.Rodgers 274 E.Lacy 23 E.Lacy 100 2 tied with 4 E.Lacy 25 E.Lacy 100 2 tied with 4 E.Lacy 27 E.Lacy 100 2 tied with 4 E	at San Francisco: 4 tied with 6 A.Rodgers 333 E.Lacy 14 E.Lacy 41 2 tied with 7 J.Nelson Washington: J.Nelson 12 A.Rodgers 480 J.Starks 20 J.Starks 132 J.Jones 11 J.Jones 1 J.Nelson Detroit: M.Crosby 12 A.Rodgers 244 J.Starks 14 J.Franklin 103 J.Nelson 8 J.Nelson 15 A.Rodgers 274 E.Lacy 23 E.Lacy 120 2 tied with 4 J.Nelson Cleveland: M.Crosby 13 A.Rodgers 260 E.Lacy 23 E.Lacy 120 2 tied with 4 J.Nelson Cleveland: M.Crosby 14 A.Rodgers 260 E.Lacy 22 E.Lacy 32 J.Boykin 8 J.Boykin 16 A.Rodgers 274 E.Lacy 23 E.Lacy 120 2 tied with 4 J.Nelson Cleveland: M.Crosby 14 A.Rodgers 260 E.Lacy 22 E.Lacy 32 J.Boykin 8 J.Boykin 17 A.Rodgers 260 E.Lacy 22 E.Lacy 32 J.Boykin 8 J.Rodgers 260 E.Lacy 25 E.Lacy 35 J.Nelson 27 J.Nelson 260 E.Lacy 27 E.Lacy 37 J.Nelson 27 J.Nelson 27 Philadelphia: M.Crosby 7 S.Tolzien 280 E.Lacy 26 E.Lacy 27 J.Nelson 37 J.Nelson 37 J.Nelson 38 J.Nelson 38 J.Nelson 38 J.Nelson 38 J.Nelson 39 E.Lacy 39 E.Lacy 39 J.Nelson 39 E.Lacy 30 J.Nelson 39 E.Lacy 30 J.Nelson 39 J.Nelson 39 J.Nelson 39 E.Lacy 30 J.Nelson 39 J.Nelson 39 E.Lacy 30 J.Nelson 39	at San Francisco: 4 tied with 6 A.Rodgers 333 E.Lacy 14 E.Lacy 41 2 tied with 7 J.Nelson 130 Washington: J.Nelson 12 A.Rodgers 480 J.Starks 20 J.Starks 132 J.Jones 11 J.Jones 178 at Cincinnati: M.Crosby 12 A.Rodgers 244 J.Starks 14 J.Franklin 103 J.Nelson 8 J.Nelson 93 Detroit: M.Crosby 16 A.Rodgers 274 E.Lacy 23 E.Lacy 99 J.Finley 6 J.Jones 127 at Baltimore: M.Crosby 13 A.Rodgers 315 E.Lacy 23 E.Lacy 120 2 tied with 4 J.Nelson 113 Cleveland: M.Crosby 7 A.Rodgers 260 E.Lacy 22 E.Lacy 82 J.Boykin 8 J.Boykin 103 at Minnesota: M.Crosby 14 A.Rodgers 285 E.Lacy 29 E.Lacy 94 J.Nelson 7 J.Nelson 103 at M.Crosby 8 S.Wallace 114 E.Lacy 22 E.Lacy 94 J.Nelson 7 J.Nelson 123 Chicago: M.Crosby 8 S.Wallace 114 E.Lacy 22 E.Lacy 150 A.Quarless 5 J.Nelson 67 Philadelphia: M.Crosby 7 S.Tolzien 280 E.Lacy 24 E.Lacy 73 J.Boykin 8 J.Boykin 112 at N.Y. Giants: M.Crosby 8 M.Flynn 218 E.Lacy 25 E.Lacy 27 J.Nelson 8 J.Nelson 117 Minnesota: M.Crosby 8 M.Flynn 218 E.Lacy 25 E.Lacy 110 J.Jones 7 J.Jones 80 Atlanta: Atlanta: Atlanta: Dallas: Pittsburgh: M.Crosby 8 M.Flynn 218 E.Lacy 25 E.Lacy 110 J.Jones 7 J.Jones 80 F.Lacy 110 D.Jones 111 J.Jones 111 J.Jones 111 J.Jones 111 J.Jones 111 J.Jones 112 J.Jones 113 J.Jon	at San Francisco: 4 tied with 6 A.Rodgers 333 E.Lacy 14 E.Lacy 41 2 tied with 7 J.Nelson 130 B.Jones at Cincinnatic M.Crosby 12 A.Rodgers 244 J.Starks 14 J.Franklin 103 J.Nelson 8 J.Nelson 93 2 tied with Detroit: M.Crosby 15 A.Rodgers 274 E.Lacy 23 E.Lacy 19 J.Finley 6 J.Jones 177 A.Hawk at Minnesota: M.Crosby 14 A.Rodgers 285 E.Lacy 29 E.Lacy 29 E.Lacy 29 J.Rolson 7 J.Nelson 130 J.Nelson 130 J.Nelson 93 2 tied with J.Nelson 130 J	A conting	At San Francisco: 4 tied with 6 A.Rodgers 333 E.Lacy 14 E.Lacy 41 2 tied with 7 J.Nelson 130 B.Jones 14 (10) 2 tied with 13 A.Rodgers 480 J.Starks 20 J.Starks 132 J.Jones 11 J.Jones 178 S.Shields 9 (8) D.House 178 Detroit: M.Crosby 12 A.Rodgers 274 E.Lacy 23 E.Lacy 130 J.Relson 130 J.Nelson

OPPONENTS WEEKLY LEADERS

OI I ONLINI O WELKET LEADERS																	
					Rush				Receiving								
			Scoring	:	Passing	:	Carries		Yards	:	Reception	ns:	<u>Yards</u>	:	Tackles (S	Solo)	Sacks
9/8	at S	San Francisco:	V.Davis	12 :	C.Kaepernick	412 :	F.Gore	21	F.Gore	44 :	A.Boldin	13:	A.Boldin	208:	N.Bowman `	8 (7)	: A.Smith 1.5
9/15		Washington:	3 tied with	6:	R.Griffin	320:	A.Morris	13	: A.Morris	107:	P.Garcon	8:	P.Garcon	143:	R.Doughty	9 (5)	: R.Kerrigan 2
9/22	at	Cincinnati:	5 tied with	6:	A.Dalton	235:	2 tied with	10	G.Bernard	50:	4 tied with	4:	M.Sanu	68 :	V.Burfict	11 (10)	: M.Johnson 1.5
10/6		Detroit:	K.Durham	6:	M.Stafford	262:	R.Bush	13	R.Bush	44 :	4 tied with	4 :	B.Pettigrew	59 :	D.Levy	14 (11)	2 tied with 0.5
10/13	at	Baltimore:	2 tied with	6:	J.Flacco	342:	R.Rice	14	R.Rice	34 :	2 tied with	4 :	T.Doss	99 :	3 tied with	10	E.Dumervil 2
10/20		Cleveland:	B.Cundiff	7 :	B.Weeden	149 :	W.McGahee	11	: W.McGahe	e 39 :	J.Cameron	7 :	J.Cameron	55 :	T.Ward	11 (9)	2 tied with 0.5
10/27	at	Minnesota:	B.Walsh	7 :	C.Ponder	145	A.Peterson	13	: A.Peterson	60 :	K.Rudolph	4 :	K.Rudolph	51 :	E.Henderson	14 (7)	2 tied with 1
11/4		Chicago:	R.Gould	9:	J.McCown	272:	M.Forté	24	: M.Forté	125 :	B.Marshall	7 :	B.Marshall	107 :	M.Wright	8 (6)	S.McClellin 3
11/10		Philadelphia:	R.Cooper	12 :	N.Foles	228 :	L.McCoy	25	: L.McCoy	155 :	D.Jackson	4:	R.Cooper	102 :	D.Ryans	13 (11)	· V.Curry 1
11/17	at	N.Y. Giants:	J.Brown	9:	E.Manning	279:	A.Brown	18	: A.Brown	66 :	V.Cruz	8:	V.Cruz	110	3 tied with	8	None
11/24		Minnesota:	B.Walsh	14	C.Ponder	233 :	A.Peterson	32	: A.Peterson	146 :	C.Patterson	8:	2 tied with	54:	A.Cole	13 (11)	2 tied with 1
11/28	at	Detroit:		:					:			:		:			:
12/8		Atlanta:		:		:			:	:		:		:			:
12/15	at	Dallas:		:		:			:	:		:		:			:
12/22		Pittsburgh:		:		:			:	:		:		:			:
12/29	at	Chicago:		:		:			:	:		:		:			:

TURNOVER STATISTICS AND NOTES

TAI	<u>TAKEAWAY ANALYSIS</u>												
	Р	acker	s	l P	acker	'S	I						
		Take			Give								
		Aways	3	Aways					NFC	NFL			
	<u>Int</u>	<u>Fum</u>	<u>Tot</u>	Int	<u>Fum</u>	<u>Tot</u>	Diff	Cum	Rank	Rank			
SF	0	0	0	1	1	2	-2	-2	14t	25t			
WAS	1	0	1	0	1	1	0	-2	14t	25t			
Cin	1	3	4	2	2	4	0	-2	12t	22t			
BYE	-	-	-	-	-	-	-	-	13t	21t			
DET	0	0	0	0	0	0	0	-2	14t	23t			
Bal	0	1	1	1	1	2	-1	-3	15	25t			
CLE	1	0	1	0	0	0	1	-2	12t	20t			
Min	0	0	0	0	0	0	0	-2	12t	20t			
CHI	0	0	0	1	0	0	-1	-3	13t	21t			
PHI	0	1	1	2	0	2	-1	-4	13t	23t			
NYG	1	0	1	3	0	3	-2	-6	13	24t			
MIN	0	1	1	0	0	0	1	-5	12	24			
Det	0	0	0	0	0	0	0	0	0	0			
ATL	0	0	0	0	0	0	0	0	0	0			
Dal	0	0	0	0	0	0	0	0	0	0			
PIT	0	0	0	0	0	0	0	0	0	0			
<u>Chi</u>	0	0	0	0	0	0	0	0	0	0			
Total	4	6	10	10	5	15	-5	-5	12	24			

	Takeaway Breakdown	
		Opponent
ı	Total	15
ı	Interceptions 4	10
ı	Fumble Rec 6	2
ı	Fumble resulting in t'back0	1
ı	Muffed Punt Rec 0	2
ı	Points off Turnovers 23	41
ı	Touchdowns 2	5
ı	Field Goals 3	2
	Didn't attempt score 0	1

TOUCHDOWN RETURNS
Packers (1): M.Jennings 24-yard fumble return at Cin, Sept. 22

Opponent (2): T.Newman 58-yard fumble return at Cin, Sept. 22; J.Pierre-Paul 24-yard interception return at NYG (Nov. 17)

<u> 2013 RECORD V</u>	
	Record
+4 turnover margin	
⊦3 turnover margin	
⊦2 turnover margin	
+1 turnover margin	. 1-0-1
even turnover margin	
1 turnover margin	
·2 turnover margin	0-2
3 turnover margin	
4 turnover margin	
recording 0 takeaways	2-2
recording 1 takeaway	. 3-2-1
recording 2 takeaways	0-0
recording 3 takeaways	
recording 4 takeaways	
recording 5 takeaways	0-0
recording 0 giveaways	. 3-0-1
recording 1 giveaway	
ecording 2 giveaways	
recording 3 giveaways	
recording 4 giveaways	
recording 5 giveaways	
recording 0 interceptions	
recording 1 interception	
recording 2 interceptions	
recording 3 interceptions	
recording 4 interceptions	
surrendering 0 interceptions.	
surrendering 1 interception .	
surrendering 2 interceptions.	
surrendering 3 interceptions.	
recovering 0 fumbles	
ecovering 1 fumble	
ecovering 2 fumbles	
ecovering 3 fumbles	
osing 0 fumbles	
osing 1 fumble	
osing 2 fumbles	
osing 3 fumbles	0-0

2012 DECODD WILLEN

TAKEAWAY SUMMARY (10)

HOME GAMES UPPERCASED IN BOLD

1/11/		111/11 00	<u> </u>
9/8	at	San Francisco:	None
9/15		Washington:	M.Neal (interception)
9/22	at	Cincinnati:	A.Hawk (fumble recovery), M.Jennings (fumble recovery), B.Jones (fumble recovery), S.Shields (interception)
10/6		Detroit:	None
10/13	at	Baltimore:	D.Jones (fumble recovery)
10/20		Cleveland:	D.House (interception)
10/27	at	Minnesota:	None
11/4		Chicago:	None
11/10		Philadelphia:	T.Williams (fumble recovery)
11/17	at	N.Y. Giants:	T.Williams (interception)
11/24		Minnesota:	A.Mulumba (fumble recovery)
11/28	at	Detroit:	
12/8		Atlanta:	
12/15	at	Dallas:	
12/22		Pittsburgh:	
12/29	at	Chicago:	

SEASON TOTALS: T.Williams 2 (fumble recovery, interception), A.Hawk 1 (fumble recovery), D.House 1 (interception), M.Jennings 1 (fumble recovery) ery), B.Jones 1 (fumble recovery), D.Jones 1 (fumble recovery), A.Mulumba 1 (fumble recovery), M.Neal 1 (interception), S.Shields 1 (interception)

Note: Only fumbles lost are credited. Fumbles in which the team maintained possession are not included.

GIVEAWAY SHMMARY (15)

GIV	LM	WAI JU	IVIIVIAN I (13)
9/8	at	San Francisco	: E.Lacy (fumble), A.Rodgers (interception)
9/15		Washington:	J.Jones (fumble)
9/22	at	Cincinnati:	A.Rodgers 2 (two interceptions), J.Franklin (fumble), J.Ross (muffed kickoff)
10/6		Detroit:	None
10/13	at	Baltimore:	J.Kuhn (muffed punt), A.Rodgers (interception)
10/20		Cleveland:	None
10/27	at	Minnesota:	None
11/4		Chicago:	S.Wallace (interception)
11/10		Philadelphia:	S.Tolzien 2 (two interceptions)
11/17	at	N.Y. Giants:	S.Tolzien 3 (three interceptions)
11/24		Minnesota:	None
11/28	at	Detroit:	
12/8		Atlanta:	
12/15	at	Dallas:	
12/22		Pittsburgh:	
12/29	at	Chicago:	

SEASON TOTALS: S.Tolzien 5 (five interceptions), A.Rodgers 4 (four interceptions), J.Franklin 1 (fumble), J.Jones 1 (fumble), J.Kuhn 1 (muffed punt), E.Lacy 1 (fumble), J.Ross 1 (muffed kickoff), S.Wallace 1 (interception)

Note: Only fumbles lost are credited. Fumbles in which the team maintained possession are not included.

TAKEAWAY POINTS

Packers (23)											
Result	Points										
FG	3										
TD	7										
FG	3										
FG	3										
TD	7										
	FG TD FG FG										

Opponent (40)

Oppu	ment (+0)		
Date	Opp.	Turnover	Result	Points
9/8	at SF	Fumble	TD	7
9/22	at Cin	Muffed Kickoff	TD	7
9/22	at Cin	Interception	TD	6
9/22	at Cin	Fumble	TD	7
11/10	vs. Phi	Interception	FG	3
11/17	at NYG	Interception	FG	3
11/17	at NYG	Interception	TD	7

REGULAR-SEASON PLAYER PARTICIPATION

NFL WEEK	1	2 WAS	3	5 DET	6	7	8	9	10	11 at NVC	12	13	14	15	16 DIT	17	— Season Totals —
Player	at SF PS	WAS PS	at CIN PS	DET PS	at BAL PS	CLE PS	<u>at MIN</u> PS	CHI PS	PS PS	at NYG PS	MIN PS	at DET	ATL	at DAL	PIT	at CHI	GP GS DNP INA
Adams, Aaron Aiyewa, Victor	-	-	-	-	-	PS	PS	PS	PS	PS	PS						
Bakhtiari, David	LT	LT	LT	LT	LT	LT	LT	LT	LT	LT	LT						11 11 0 0
Banjo, Chris	SUB	SUB	SS	SUB	SUB	SUB	SUB	SUB	SUB	SUB	SUB						11 1 0 0
Barclay, Don	RT	RT	RT	RT	RT	RT	RT	RT	RT	INA	INA						9 9 0 2
Barrington, Sam	INA	SUB	SUB	SUB	SUB	SUB	SUB	SUB	IR	IR	IR						7 0 0 1
Bostick, Brandon	INA INA	SUB INA	SUB INA	INA INA	SUB	SUB SUB	SUB SUB	SUB INA	SUB	SUB SUB	SUB SUB						$\begin{array}{cccccccccccccccccccccccccccccccccccc$
Boyd, Josh Boykin, Jarrett	SUB	SUB	SUB	SUB	SUB	WR	WR	3WR	3WR	SUB	SUB						11 4 0 0
Bulaga, Bryan	IR	IR	IR	IR	IR	IR	IR	IR	IR	IR	IR						
Burnett, Morgan	INA	INA	INA	SS	SS	SS	SS	SS	SS	SS	SS						8 8 0 3
Bush, Jarrett	SUB	INA	INA	SUB	INA	DNP	SUB	SUB	SUB	SUB	SUB						7 0 1 3
Cobb, Randall	WR	SUB	WR	WR	WR	IR-DFR	IR-DFR	IR-DFR	IR-DFR	IR-DFR	IR-DFR						5 4 0 0
Collins, Bryan	PS	PS	PS	PS	PS	PS	PS	PS	PS	PS	-						
Crosby, Mason Cunningham, Seder	SUB	SUB IR	SUB IR	SUB IR	SUB IR	SUB IR	SUB IR	SUB IR	SUB	SUB IR	SUB IR						11 0 0 0
Daniels, Mike	SUB	SUB	SUB	SUB	SUB	SUB	SUB	SUB	SUB	SUB	RDE						11 1 0 0
Dietrich-Smith, Evar		C	C	C	C	C	C	C	C	C	C						11 11 0 0
Dorsey, Kevin	IR	IR	IR	IR	IR	IR	IR	IR	IR	IR	IR						
Dunn, Reggie	-	-	-	PS	-	PS	-	-	-	-	-						
Finley, Jermichael	TE	SUB	TE	TE	TE	TE	INA	INA	IR	IR	IR						6 5 0 2
Flynn, Matt	-	-	-	-	-	-	-	-	-	DNP	SUB						1 0 1 0
Francois, Robert	SUB	SUB	SUB	SUB	IR	IR	IR	IR	IR	IR	IR						4 0 0 0
Franklin, Johnathan Gerhart, Garth	SUB	SUB	SUB	SUB -	SUB PS	SUB PS	SUB PS	SUB PS	SUB	SUB PS	SUB PS						11 0 0 0
Gillett, Alex	-	_	-	_	-	-	-	-	PS	PS	PS						
Goode, Brett	SUB	SUB	SUB	SUB	SUB	SUB	SUB	SUB	SUB	SUB	SUB						11 0 0 0
Harris, DuJuan	IR	IR	IR	IR	IR	IR	IR	IR	IR	IR	IR						
Harper, Chris	-	-	-	-	-	SUB	SUB	INA	INA	INA	INA						2 0 0 4
Hawk, A.J.	BLB	BLB	BLB	BLB	BLB	BLB	BLB	BLB	BLB	BLB	BLB						11 11 0 0
Hayward, Casey	INA	INA	INA	INA	INA	INA	SUB	SUB	3CB	INA	IR						3 1 0 7
Hill, Michael House, Davon	PS SUB	PS SUB	PS SUB	SUB 3CB	SUB SUB	SUB	PS SUB	PS 3CB	PS SUB	RCB	RCB						2 0 0 0 11 4 0 0
Hyde, Micah	SUB	SUB	3CB	SUB	SUB	SUB	SUB	SUB	SUB	SUB	SUB						11 1 0 0
Jennings, M.D.	FS	FS	FS	FS	FS	FS	FS	FS	FS	FS	FS						11 11 0 0
Johnson, Charles	PS	PS	PS	PS	-	-	-	-	-	-	-						
Jolly, Johnny	RDE	RDE	SUB	SUB	RDE	RDE	RDE	SUB	SUB	RDE	INA						10 6 0 1
Jones, Brad	MLB	MLB	MLB	MLB	INA	INA	INA	MLB	MLB	MLB	MLB						8 8 0 3
Jones, Datone	SUB	SUB	SUB	SUB	SUB	SUB	SUB	SUB	SUB	SUB	SUB						11 0 0 0
Jones, James Kuhn, John	3WR SUB	WR FB	3WR INA	3WR SUB	3WR SUB	INA SUB	INA FB	WR SUB	WR FB	WR FB	WR SUB						9 9 0 2 10 4 0 1
Lacy, Eddie	RB	RB	INA	RB	RB	RB	RB	RB	RB	RB	RB						10 10 0 1
Lang, T.J.	RG	RG	RG	RG	RG	RG	RG	RG	RG	RG	RG						11 11 0 0
Lattimore, Jamari	SUB	SUB	SUB	SUB	MLB	MLB	MLB	SUB	SUB	SUB	SUB						11 3 0 0
Masthay, Tim	SUB	SUB	SUB	SUB	SUB	SUB	SUB	SUB	SUB	SUB	SUB						11 0 0 0
Matthews, Clay	ROLB	ROLB	ROLB	ROLB	INA	INA	INA	INA	ROLB	ROLB	ROLB						7 7 0 4
McMillian, Jerron	SS SUB	SS SUB	SUB SUB	SUB SUB	SUB SUB	SUB LOLB	SUB SUB	SUB ROLB	SUB	SUB INA	SUB SUB						11 2 0 0 9 2 0 2
Mulumba, Andy Neal, Mike	SUB	SUB	SUB	LOLB	LOLB	SUB	LOLB	LOLB	LOLB	LOLB	LOLB						11 7 0 0
Nelson, Jordy	WR	WR	WR	WR	WR	WR	WR	WR	WR	WR	WR						11 11 0 0
Newhouse, Marshal		SUB	SUB	SUB	SUB	SUB	SUB	SUB	SUB	RT	RT						11 2 0 0
Nixon, James	PS	PS	PS	PS	SUB	SUB	INA	INA	INA	SUB	IR						3 0 0 3
Palmer, Nate	INA	INA	SUB	INA	SUB	ROLB	ROLB	SUB	SUB	SUB	INA						7 2 0 4
Perry, Nick	LOLB	LOLB	LOLB	SUB	ROLB	INA	INA	INA	SUB	INA	INA						6 4 0 5
Pickett, Ryan Quarless, Andrew	NT SUB	NT TE	NT SUB	NT SUB	NT SUB	NT 2TE	NT TE	NT TE	NT SUB	NT TE	NT TE						11 11 0 0 11 6 0 0
Raji, B.J.	LDE	LDE	LDE	LDE	LDE	LDE	LDE	LDE	LDE	LDE	LDE						11 11 0 0
Richardson, Sean	PUP	PUP	PUP	PUP	PUP	PUP	PUP	PUP	PUP	PUP	SUB						1 0 0 0
Rodgers, Aaron	QB	QB	QB	QB	QB	QB	QB	QB	INA	INA	INA						8 8 0 3
Ross, Jeremy	SUB	SUB	SUB	-	-	-	-	-	-	-	-						3 0 0 0
Sherrod, Derek	PUP	PUP	PUP	PUP	PUP	PUP	PUP	PUP	INA	SUB	SUB						2 0 0 1
Shields, Sam	RCB	RCB	RCB	RCB	RCB	RCB	RCB	RCB	RCB	INA	INA						9 9 0 2
Sitton, Josh	LG -	LG -	LG -	LG -	LG -	LG -	LG -	LG -	LG -	LG PS	LG PS						11 11 0 0
Smith, Orwin Starks, James	SUB	SUB	RB	INA	INA	INA	SUB	SUB	SUB	SUB	SUB						8 1 0 3
Stoneburner, Jake	PS	PS	PS	PS	PS	SUB	SUB	SUB	SUB	SUB	SUB						6 0 0 0
Taylor, Lane	INA	INA	INA	SUB	SUB	SUB	SUB	SUB	SUB	SUB	SUB						8 0 0 3
Taylor, Ryan	SUB	SUB	SUB	SUB	SUB	INA	INA	SUB	SUB	SUB	2TE						9 1 0 2
Tiller, Andrew	-	-	-	-	-	-	-	-	-	-	PS						
Tolzien, Scott	PS	PS	PS	PS	PS	PS	PS	PS	SUB	QB	QB						3 2 0 0
Tretter, JC	PUP	PUP	PUP	PUP	PUP	PUP	PUP	PUP	PUP	PUP	PUP						2 0 0 0
Van Roten, Greg Walker, Tyrone	SUB	SUB -	SUB	INA -	INA -	IR PS	IR PS	IR PS	IR PS	IR PS	IR PS						3 0 0 2
Wallace, Seneca	DNP	DNP	DNP	DNP	DNP	DNP	DNP	SUB	QB	IR	IR						2 1 7 0
White, Myles	PS	PS	PS	PS	PS	SUB	SUB	SUB	SUB	DNP	SUB						5 0 1 0
Williams, Tramon	LCB	LCB	LCB	LCB	LCB	LCB	LCB	LCB	LCB	LCB	LCB						11 11 0 0
Wilson, C.J.	SUB	INA	SUB	INA	SUB	SUB	SUB	INA	INA	SUB	SUB						8 0 0 3
Worthy, Jerel	PUP	PUP	PUP	PUP	PUP	PUP	PUP	PUP	PUP	PUP	SUB						1 0 0 0

STARTERS IN BOLD AT POSITION; DNP — Did not play; INA — Inactive; IR — Injured reserve; IR-DFR — Injured Reserve/Designated for return; PUP — Reserve/Physically unable to perform; PS — Practice squad; SUB — Substitute; 2TE — Started as second tight end; 3WR — Started as third wide receiver; 3CB — Started as third cornerback

SEASON-HIGHS/W-L BREAKDOWN

INDIVIDUAL

Longest Scoring Run — 32, twice, most recently J.Starks, Nov. 4 vs. Chicago Longest Non-Scoring Run — 67, R.Cobb, Oct. 6 vs. Detroit

Longest Scoring Pass — 83, A.Rodgers to J.Jones, Oct. 6 vs. Detroit Longest Non-Scoring Pass — 57, A. Rodgers to J.Jones, Sept. 15 vs. Washington

Longest Kickoff Return — 31, M.Hyde, Nov. 4 vs. Chicago Longest Punt Return — 93t, M.Hyde, Oct. 27 at Minnesota Longest Interception Return — 11, D.House, Oct. 20 vs. Cleveland Longest Fumble Return — 24t, M.Jennings, Sept. 22 at Cincinnati

Longest Punt — 61, T.Masthay, Oct. 13 at Baltimore

Longest Field Goals — 57, M.Crosby, Nov. 17 at N.Y. Giants
Most Field Goals Attempted — 5, twice, most recently M.Crosby Oct. 13 at Baltimore
Most Field Goals Made — 5, M.Crosby, Oct. 6 vs. Detroit

Most Touchdowns — 2, twice, most recently J.Nelson, Oct. 27 at Minnesota

Most Rushing Attempts — 29, E.Lacy, Oct. 27 at Minnesota Most Rushing Yards — 150, E.Lacy, Nov. 4 vs. Chicago

Most Passing Attempts — 43, A.Rodgers, Sept. 22 at Cincinnati Most Completions — 34, A.Rodgers, Sept. 15 vs. Washington Most Passing Yards — 480, A.Rodgers, Sept. 15 vs. Washington Most Touchdown Passes — 4, A.Rodgers, Sept. 15 vs. Washington

Most Receptions — 11, J.Jones, Sept. 15 vs. Washington Most Receiving Yards — 178, J.Jones, Sept. 15 vs. Washington

Most Total Yards from Scrimmage — 178, J.Jones, Sept. 15 vs. Washington

Most Defensive Interceptions — 1, four times, most recently T.Williams, Nov. 17 at N.Y. Giants Most Tackles — 14, three times, most recently A.Hawk and J.Lattimore, Oct. 20 vs. Cleveland Most Solo Tackles — 11, twice, most recently B.Jones, Nov. 17 at N.Y. Giants Most Sacks — 3, A.Hawk, Oct. 13 at Baltimore Most Passes Defensed — 4, S.Shields, Sept. 15 vs. Washington

<u>TEAM</u>

Offensive Most...

First Downs — 30, Nov. 24 vs. Minnesota
Rushing Attempts — 42, Oct. 27 at Minnesota
Rushing Yards — 199, Nov. 4 vs. Chicago
Pass Attempts — 53, Nov. 24 vs. Minnesota
Completions — 34, Sept. 15 vs. Washington
TDs Thrown — 4, Sept. 15 vs. Washington
Ints. Thrown — 3, Nov. 17 at N.Y. Giants
Net Passing Yards — 441, Sept. 15 vs. Washington
Offensive Plays — 89, Nov. 24 vs. Minnesota
Total Offense — 580, Sept. 15 vs. Washington
Time of Possession — 40:54, Oct. 27 at Minnesota
Turnovers — 4, Sept. 22 at Cincinnati
Fumbles — 2, four times, most recently Nov. 4 vs. Chicago
Fumbles Lost — 2, Sept. 22 at Cincinnati

Longest Scoring Drives

Plays — 17, Oct. 27 at Minnesota Yards — 92, Sept. 22 at Cincinnati Time — 8:24, Oct. 27 at Minnesota Shortest Scoring Drives

Plays — 1, twice, most recently Nov. 4 vs. Chicago

Yards — 0, Oct. 13 at Baltimore Time — 0:02, Oct. 13 at Baltimore

Defensive Fewest...

First Downs Allowed — 15, twice, most recently Oct. 27 at Minnesota Rushing Att. Allowed — 17, Sept. 15 vs. Washington Rushing Yards Allowed — 47, Oct. 13 at Baltimore Pass Att. Allowed — 18, Nov. 10 vs. Philadelphia Pass Comp. Allowed — 12, Nov. 10 vs. Philadelphia Net Passing Yards Allowed — 132, Oct. 27 at Minnesota Total Plays Allowed — 43, Oct. 27 at Minnesota Total Yards Allowed — 216, Oct. 20 vs. Cleveland

Defensive Most..

Takeaways — 4, Sept. 22 at Cincinnati
Interceptions — 1, four times, most recently Nov. 17 at N.Y. Giants
Fumbles Forced — 3, Sept. 22 at Cincinnati
Fumbles Recovered — 3, Sept. 22 at Cincinnati
Passes Defensed — 11, Oct. 6 vs. Detroit
Sacks — 6, Nov. 24 vs. Minnesota

	2013 regular s			regular se			regular sea			resent	
<u>Ho</u>			<u>Home</u>	Road	Overall	: Home	Road	Overall	Home	Road	<u>Overall</u>
Overall			7-1	4-4	11-5	8-0	7-1	15-1	132-41-1		219-127-1
On Grass3-		3-3-1	7-1	2-0	9-1	8-0	3-1	11-1	132-41-1	48-33	180-74-1
On Artificial Surfaces			: 0-0	2-4	2-4	: 0-0	4-0	4-0	: 0-0	39-53	39-53
In Open-Air Stadiums			7-1	1-2	8-3	: 8-0	3-1	10-1	:132-41-1	53-54	186-95-1
In Indoor Stadiums			0-0	3-2	3-2	: 0-0	3-0	3-0	: 0-0	33-31	33-31
vs. Division Opponents1-	1-1 1-0	2-1-1	: 3-0	2-1	5-1	3-0	3-0	6-0	60-14-1	40-34	100-48-1
vs. NFC			5-1	3-3	8-4	6-0	6-0	12-0	:102-28-1	66-63	167-91-1
vs. AFC		2-1	2-0	1-1	3-1	2-0	1-1	3-1	: 30-13	21-23	51-36
When scoring first3-		4-1-1	5-0	1-1	6-1	6-0	2-0	8-0	91-16-1	53-33	144-49-1
When Opponent scored first	0-1 1-3	1-4	2-1	3-3	5-4	2-0	5-1	7-1	40-25	34-53	74-78
In overtime	0-0	0-0-1	0-0	0-0	0-0	: 0-0	0-0	0-0	5-3-1	1-5	6-8-1
When leading after first quarter	1-1 1-0	4-1-1	4-0	2-1	6-1	8-0	2-0	10-0	77-12-1	47-21	124-33-1
When leading at halftime	3-0 2-1	5-1	5-0	3-1	8-1	8-0	4-0	12-0	103-8	69-26	172-34
When leading after third quarter	3-0 2-1	5-1	5-0	3-1	8-1	8-0	7-0	15-0	109-5	80-22	189-27
When trailing after first quarter	0-2	0-3	1-1	1-2	2-3	0-0	3-1	3-1	25-22	15-41	40-63
When trailing at halftime0-	2-1 0-1	0-3-1	2-1	1-3	3-4	0-0	3-1	3-1	20-28-1	15-53	35-81-1
When trailing after third quarter 0-	2-1 0-1	0-3-1	: 1-1	1-3	2-4	: 0-0	0-1	0-1	: 14-33-1	4-63	18-96-1
When tied at halftime	0-1	0-1	0-0	0-0	0-0	: 0-0	0-0	0-0	9-5	3-7	12-12
On Thursday	0-0	0-0	1-0	0-0	1-0	1-0	1-0	2-0	3-0	4-5	7-5
On Friday	0-0	0-0	: 0-0	0-0	0-0	: 0-0	0-0	0-0	: 0-0	1-0	1-0
On Saturday	0-0	0-0	: 0-0	0-0	0-0	: 0-0	0-0	0-0	: 1-0	2-0	3-0
On Sunday/Early Games	1-1 1-1	3-2-1	4-0	3-1	7-1	3-0	1-1	4-1	87-24-1	40-43	127-67-1
On Sunday/Late Afternoon Games	1-0 0-2	1-2	1-1	0-1	1-2	2-0	4-0	6-0	21-10	18-20	39-29
On Sunday/Night Games	0-0 1-0	1-0	1-0	1-1	2-1	1-0	1-0	2-0	11-2	10-3	21-5
On Monday		0-1	0-0	0-1	0-1	1-0	0-0	0-0	10-6	11-15	21-21
When Packers had 100-yard rusher 1-	1-1 1-1	2-2-1	: 0-0	0-0	0-0	: 0-0	0-0	0-0	: 34-9-1	26-9	60-18-1
When Packers had 100-yard receiver	3-1 2-2	5-3	2-0	3-1	5-1	5-0	4-0	9-0	61-15	37-31	98-46
When Packers had 300-yard passer	1-0 1-2	2-2	2-1	2-1	4-2	: 4-0	5-0	9-0	30-12	28-18	58-30
When Opponent had 100-yard rusher 1-		1-2-1	1-1	0-1	1-2	3-0	1-0	4-0	:123-19-1	16-24	39-43-1
When Opponent had 100-yard receiver	1-2 0-2	1-4	3-0	1-1	4-1	: 4-0	4-0	8-0	· 40-15	24-31	64-46
When Opponent had 300-yard passer		2-1	3-0	0-1	3-1	: 4-0	4-0	8-0	20-7	14-16	34-23
, ,		•	:			:	-		:		

TRANSACTIONS BY DATE

3/16	Re-signed LB Robert François
3/21	Re-signed LB Brad Jones
3/26 4/2	Signed K Giorgio Tavecchio Signed CB Loyce Means
4/2	Signed TE Matthew Mulligan
4/12	Re-signed C/G Evan Dietrich-Smith
4/15	Signed WR Sederrick Cunningham
4/17	Signed LB Clay Matthews to con-
7/17	tract extension
4/24	Waived RB Brandon Saine and LB
.,	D.J. Smith
4/26	Signed QB Aaron Rodgers to con-
	tract extension
4/29	Waived G Joe Gibbs
5/10	Signed T David Bakhtiari, LB Sam
	Barrington, DE Josh Boyd, QB
	Matt Brown, WR Kevin Dorsey,
	CB Micah Hyde, RB Johnathan
	Franklin, WR Charles Johnson, C
	Patrick Lewis, LB Andy Mulumba,
	LB Nate Palmer, RB Angelo
	Pease, DT Gilbert Peña, FB Ryan
	Roberson, TE Jake Stoneburner, G
	Lane Taylor, T JC Tretter and WR
5/13	Myles White Signed FB Jonathan Amosa LB
ə/ I 3	SIGNED OF JOURNAL AMOSE IN

Jarvis Reed (Wilson), LB Donte Savage, CB Brandon Smith and WR Tyrone Walker; Waived LB Micah Johnson and FB Ryan

Roberson
Signed WR Alex Gillett
Signed S David Fulton
Signed RB Eddie Lacy
Re-signed CB Sam Shields 5/22 5/28 5/30 6/3 Signed WR Terrell Sinkfield 6/17 Released LB Desmond Bishop 7/19 Waived WR Terrell Sinkfield 7/23 Waived OB Matt Brown

7/25 Signed DE Datone Jones and S Ryan McMahon Signed S Chris Banio and WR 7/29

Omarius Hines; Waived S Ryan McMahon

8/6 Signed WR Justin Wilson and QB 8/7

8/26

Vince Young
Place WR Sederrik Cunningham
(wrist) on injured reserve
Signed K Zach Ramirez; Waived

Alex Gillett, QB Graham Harrell, WR Omarius Hines, RB Angelo Pease, DT Gilbert Peña, K Giorgio Tavecchio and WR Justin Wilson

Waived K Zach Ramirez; Placed S 8/27 Sean Richardson (neck), T Derek Sherrod (leg), T JC Tretter (ankle) and DE Jerel Worthy (knee) on reserve/physically unable to per-form; Placed T Bryan Bulaga (knee), WR Kevin Dorsey (toe), RB DuJuan Harris (knee) and LB Jarvis Reed (ankle) on injured reserve

Waived FB Jonathan Amosa, G Andrew Datko, S David Fulton, C Garth Gerhart, RB Alex Green, T Kevin Hughes, WR Charles Johnson, G Patrick Lewis, LB Terrell Manning, CB Loyce Means, DT Jordan Miller, LB Dezman Moses, CB James Nixon, S Chaz Powell, LB Donte Savage, CB Brandon Smith, TE Jake Stoneburner, WR Tyrone Walker, WR Myles White and TE D.J. Wiliams; Released TE Matthew Mulligan and QB Vince Young

Signed QB Seneca Wallace; Signed T Aaron Adams, G Bryan Collins, RB Michael Hill, WR Charles Johnson, CB James Nixon, TE Jake Stoneburner, QB Scott Tolzien and WR Myles White to practice squad; Waived QB B.J. Coleman Waived WR Jeremy Ross Signed RB Michael Hill to active roster; Signed WR Reggie Dunn to practice squad Signed CB James Nixon to active

Figured Squames Nixon to active roster; Placed LB Robert Francois (Achilles) on injured reserve Signed C Garth Gerhart to practice squad; Released WR Reggie Dunn from practice squad

WR Charles Johnson signed by Cleveland Browns from practice squad

Signed WR Reggie Dunn to practice 10/14 squad

Signed TE Jake Stoneburner and WR Myles White to active roster; Signed LB Victor Aiyewa to practice squad; Placed WR Randall Cobb on injured reserve (knee) - designated for return; Placed G/C Greg Van Roten on injured reserve (foot) Signed WR Tyrone Walker to practice

10/16

squad Claimed WR Chris Harper off waivers from San Francisco 49ers; Waived RB Michael Hill

Signed RB Michael Hill to practice squad; Released WR Reggie Dunn from practice squad

Activated T Derek Sherrod from reserve/physically unable to perform; Placed LB Sam Barrington (hamstring) and TE Jermichael

Finley (neck) on injured reserve Signed QB Scott Tolzien to active roster; Signed WR Alex Gillett to 11/6

practice squad Signed QB Matt Flynn; Placed QB 11/12 Seneca Wallace (groin) on injured

reserve Signed RB Orwin Smith to practice 11/13 squad; RB Michael Hill signed by Tampa Bay Buccaneers from practice squad

Signed G Andrew Tiller to practice squad; Released G Bryan Collins from practice squad 11/20

Activated S Sean Richardson and DE Jerel Worthy from reserve/physi-cally unable to perform; Placed CB Casey Hayward (hamstring) and CB James Nixon (knee) on injured

TRANSACTIONS BY PLAYER

Mulumba, Andy - LB

```
Adams, Aaron - T
9/2/13 Signed to practice squad
Aiyewa, Victor - LB
10/15/13 Signed to practice squad
Amosa, Jonathan - FB
5/13/13 Signed
8/3/11/3 Waived
Bakhtiari, David - T
5/10/13 Signed
Banjo, Chris - S
7/29/13 Signed
Barrington, Sam - LB
5/10/13 Signed
Barrington, Sam - LB
5/10/13 Signed
11/5/13 Placed on injured reserve (hamstring)
Bishop, Desmond - LB
6/17/13 Released
Boyd, Josh - DE
5/10/13 Signed
Frown, Matt - OB
5/10/13 Signed
5/10/13 Signed
5/10/13 Signed
                                                      5/10/13
7/23/13
                                                                                                                                                                              Signed
Waived
          Bulaga, Bryan - T
8/27/13 Placed on injured reserve (knee)
          Riaceu on injureu reserve (knee) - 10/15/13 Placeu on injureu rese
Coleman, B.J. - QB
9/2/13 Waived
Collins, Bryan - G
9/2/13 Signed to practice squi
11/20/13 Released from - C
   yan - G
9/2/13 Signed to practice squad
11/20/13 Released from practice squad
Cunningham, Sederrik - WR
4/15/13 Signed
8/7/13 Placed -
11/20/13 Released from practice squad
Cunningham, Sederik - WR
4/15/13 Signed
Pilaced on injured reserve (wrist)
Patko, Andrew - G
8/31/13 Waived
Dietrich-Smith, Evan - C
4/12/13 Re-signed
Dorsey, Kevin - WR
5/10/13 Signed
8/27/13 Placed on injured reserve (toe)
Dunn, Reggie - WR
9/30/13 Signed to practice squad
10/10/13 Released from practice squad
10/14/13 Signed to practice squad
10/14/13 Signed to practice squad
10/12/13 Finley, Jermichael - TE
11/5/13 Placed on injured reserve (neck)
Flynn, Matt - QB
11/12/13 Signed
Francois, Robert - LB
3/16/13 Re-signed
10/7/13 Resigned
10/7/13 Placed on injured reserve (Achilles)
Franklin, Johnathan - RB
5/10/13 Signed
Fulton, David - S
5/28/13 Signed
Fulton, David - S
5/28/13 Signed
Gerhart, Garth - C
8/31/13 Waived
```

Gerhart, Garth - C

Waived 10/10/13 Signed to practice squad

```
Gibbs, Joe - G
4/29/13 Wain
Gillett, Alex - WR
                5/22/13
8/26/13
                                                       Signed
Waived
  8/20/13 Walved
11/6/13 Signed to practice squad
Green, Alex - RB
8/31/13 Walved
Harper, Chris - WR
10/18/13 Claimed off waivers from San Francisco
49ers
Harrell Grobane OB
49ers
Harrell, Grham - 0B
8/26/13 Waived
Harris, DuJuan - RB
8/27/13 Placed on injured reserve (knee)
Hayward, Casey - CB
11/23/13 Placed on injured reserve (hamstring)
Hill, Michael - RB
9/2/13 Signed to practice squad
  Hill, Michael - RB
9/2/13
9/30/13
Signed to practice squad
9/30/13
Signed to active roster
10/22/13
Signed to practice squad
11/13/13
Signed by Tampa Bay
Buccaneers
Hines, Omarius - WR
7/29/13
Signed
8/26/13
Waived
Hudhes, Kevin - T
   Hughes, Kevin - T
8/31/13 Waived
Hyde, Micah - CB
   5/10/13 Signed

Johnson, Charles - WR

5/10/13 Signed

8/31/13 Waived
  8/31/13 Waived
9/2/13 Signed to practice squad
10/12/13 Signed by Cleveland Browns
Johnson, Micah - LB
5/13/13 Waived
Jones, Brad - LB
3/21/13 Resigned
Jones, Datone - DE
7/25/13 Signed
Lacy, Eddie - RB
5/30/13 Signed
Lewis, Patrick - C
5/10/13 Signed
  Lewis, Patrick - C
5/10/13 Signed
8/31/13 Waived
Manning, Terrell - LB
8/31/13 Waived
McMahon, Ryan - S
7/25/13 Signed
7/29/13 Waived
   Means, Loyce - CB
4/2/13 Signed
8/31/13 Waived
```

	5/10/13	Signed
	Nixon, James	
	8/31/13	Mairiad
	9/2/13	Signed to practice squad
	10/7/13	Cigned to active rooter
	11/02/13	Signed to active roster Placed on injured reserve (knee)
	Dolmor Note	Placed on injured reserve (knee)
	Palmer, Nate	
0.0	5/10/13	Signed
30	Pease, Angel	
	5/10/13	Signed
	8/26/13	Waived
	Peña, Gilbert	
	5/10/13	Signed
	8/26/13	Waived
	Powell, Chaz	
	8/31/13	Waived
	Ramirez, Zac	
	8/26/13	Signed
	8/27/13	Waived
	Reed (Wilson	
	5/13/13	Signed
	8/27/13	Placed on injured reserve (knee)
	Richardson, S	
	8/27/13	Placed on reserve/physically
		unable to perform (neck)
	11/23/13	Activated from reserve/physically unable
		to perform
	Roberson, Ry	
	5/10/13	Signed
	5/13/13	Waived
	Ross, Jeremy	- WR
	9/23/13	Waived
	Saine, Brando	on - RB
	4/24/13	Waived
	Savage, Dont	e - LB
	5/13/13	Signed
	8/31/13	Waived
	Sherrod, Dere	ek - T
	8/27/13	Placed on reserve/physically
		unable to perform (leg)
	11/5/13	Activated from reserve/physically unable
		to perform
	Shields, Sam	
	6/3/13	Re-signed
	Sinkfield, Ter	
	6/11/13	Signed
	7/19/13	Waived
	Smith. Brand	
	5/13/13	Signed
	8/31/13	Waived
	Smith. D.J	
	4/24/13	Waived
	Smith, Orwin	
		Signed to practice squad
	Stoneburner.	

Stoneburner, Jake - TE Signed Waived

9/2/13 10/15/13

Signed to practice squad Signed to active roster

3/26/13 8/26/13 Signed Waived Taylor, Lane - G 5/10/13 Signed
Tiller, Andrew - G
11/20/13 Signed to practice squad
Tolzien, Scott - QB Waived
Signed to practice squad
Wallace, Seneca - OB
9/2/13 Signed
White, Myles - WR
5/10/13 Signed
8/31/13 Waived
9/2/13 9/2/13 Signed to practice squad 10/15/13 Signed to active roster Williams, D.J. - TE 8/31/13 Waived Wilson, Justin - WR 8/6/13 Signed 8/26/13 Waived Worthy, Jerel - DE
8/27/13 Placed on reserve/physically
unable to perform (knee)
11/23/13 Activated from reserve/physically unable Young, Vince - QB 8/6/13 Signed 8/31/13 Released

Tavecchio, Giorgio - K

THE LAST TIME

Regular-Season Games Only

RUSHING

200 Yards Rushing, Individual

BY PACKERS — Ahman Green, Dec. 28, 2003, vs. Denver (218 yards) BY OPPONENT — Adrian Peterson, Dec. 2, 2012, vs. Minnesota (210 yards)

100 Yards Rushing, Individual
BY PACKERS — Eddie Lacy, Nov. 24, 2013, vs. Minnesota (110 yards)
BY OPPONENT — Adrian Peterson, Nov. 24, 2013, vs. Minnesota (146 yards)

100 Yards Rushing, Individual, One Half
BY PACKERS — Johnathan Franklin, Sept. 22, 2013, at Cincinnati (103 yards in second half)

BY OPPONENT LeSean McCoy, Nov. 10, 2013, vs. Philadelphia (114 yards in second half)

100 Yards Rushing and Receiving, Individual
BY PACKERS — Never
BY OPPONENT — Darrin Nelson, Nov. 13, 1983, at Minnesota (119 yards rushing, 137 receiving)

Two 100-Yard Rushers
BY PACKERS — Ryan Grant (106 yards) and DeShawn Wynn (106), Dec. 28, 2008, vs. Detroit

BY OPPONENT - Tony Dorsett (149 yards) and Robert Newhouse (101), Nov. 12, 1978, vs. Dallas at Milw.

Two 100-Yard Rushers and Two 100-Yard Receivers
BY PACKERS — Ryan Grant (106 yards) and DeShawn Wynn (106), Dec. 28, 2008, vs. Detroit, Donald Driver (111 yards) and Greg Jennings (101 yards), Dec. 28, 2008, vs. Detroit* BY OPPONENT — Never

*First time in NFL history

Four Touchdowns Rushing, Individual
BY PACKERS — Dorsey Levens, Jan. 2, 2000, vs. Arizona (8, 1, 5, 1 yards)
BY OPPONENT — DeAngelo Williams, Nov. 30, 2008, vs. Carolina (1, 1, 1, 1 yards)

Three Touchdowns Rushing, Individual
BY PACKERS — Ahman Green, Oct. 20, 2002, vs. Washington (24, 2, 8 yards)
BY OPPONENT — DeAngelo Williams, Nov. 30, 2008, vs. Carolina (1, 1, 1, 1 vards)

Two Touchdowns Rushing, Individual
BY PACKERS — Ryan Grant, Dec. 23, 2012, vs. Tennessee (7, 9 yards)
BY OPPONENT — Arian Foster, Oct. 14, 2012, at Houston (1, 1 yards)

PASSING

400 Yards Passing, Individual
BY PACKERS — Aaron Rodgers, Sept. 15, 2013, vs. Washington (480 yards)
BY OPPONENT — Colin Kaepernick, Sept. 8, 2013, at San Francisco (412 yards)

300 Yards Passing, Individual
BY PACKERS — Scott Tolzien, Nov. 17, 2013, at N.Y. Giants (339 yards)
BY OPPONENT — Joe Flacco, Oct. 13, 2013, at Baltimore (342 yards)

Six Touchdown Passes, Individual BY PACKERS — Aaron Rodgers, Oct. 14, 2012, at Houston (41, 6, 21, 1, 48, 18

BY OPPONENT — Tommy Kramer, Sept. 28, 1986, at Minnesota (23, 13, 36, 2, 17, 7 yards)

Five Touchdown Passes, Individual

BY PACKERS — Aaron Rodgers, Oct. 14, 2012, at Houston (41, 6, 21, 1, 48, 18 yards)

BY OPPONENT — Matthew Stafford, Jan. 1, 2012, vs. Detroit (8, 13, 2, 5, 12 yards)

Four Touchdown Passes, Individual
BY PACKERS — Aaron Rodgers, Sept. 15, 2013, vs. Washington (35, 14, 3, 15 vards)

BY OPPONENT — Matthew Stafford, Jan. 1, 2012, vs. Detroit (8, 13, 2, 5, 12 yards)

Three Touchdown Passes, Individual
BY PACKERS — Aaron Rodgers, Oct. 20, 2013, vs. Cleveland (10, 1, 20)
BY OPPONENT — Nick Foles, Nov. 10, 2013, vs. Philadelphia (55, 45, 32 yards)

Six Interceptions Thrown, Individual
BY PACKERS — Tom O'Malley, Sept. 17, 1950, vs. Detroit
BY OPPONENT — Don Horn, Sept. 26, 1971, vs. Denver at Milw.

Five Interceptions Thrown, Individual
BY PACKERS — Brett Favre, Oct. 30, 2005, at Cincinnati
BY OPPONENT — Rich Gannon, Oct. 28, 1990, vs. Minnesota at Milw.

Four Interceptions Thrown, Individual

BY PACKERS — Brett Favre, Dec. 25, 2005, vs. Chicago BY OPPONENT — Jay Cutler, Sept. 13, 2012, vs. Chicago

RECEIVING

10 or More Receptions, Individual
BY PACKERS — James Jones, Sept. 15, 2013, vs. Washington (11 receptions) BY OPPONENT — Anquan Boldin, Sept. 8, 2013, at San Francisco (13 receptions)

200 Yards Receiving, IndividualBY PACKERS — Javon Walker, Sept. 26, 2004, at Indianapolis (200 yards)
BY OPPONENT — Anquan Boldin, Sept. 8, 2013, at San Francisco (208 yards)

100 Yards Receiving, Individual
BY PACKERS — Jordy Nelson, Nov. 17, 2013, at N.Y. Giants (117 yards)
BY OPPONENT — Victor Cruz, Nov. 17, 2013, at N.Y. Giants (110 yards)

100 Yards Receiving, One Half, Individual

BY PACKERS — James Jones, Oct. 6, 2013, vs. Detroit (122 yards in second

BY OPPONENT — Anquan Boldin, Sept. 8, 2013, at San Francisco (135 yards in second half)

Two 100-Yard Receivers

BY PACKERS — James Jones (178 yards) and Randall Cobb (128 yards), Sept. 15, 2013, vs. Washington
BY OPPONENT — Calvin Johnson (244 yards) and Brandon Pettigrew (116),

Jan. 1, 2012, vs. Detroit

Four Touchdown Receptions, Individual
BY PACKERS — Sterling Sharpe, Nov. 24, 1994, at Dallas (1, 36, 30, 5 yards)
BY OPPONENT — Never

Three Touchdown Receptions, Individual
BY PACKERS — James Jones, Dec. 16, 2012, at Chicago (29, 8, 6 yards)
BY OPPONENT — Vincent Jackson, Nov. 6, 2011, at San Diego (23, 5, 29 yards)

Two Touchdown Receptions, Individual
BY PACKERS — Jordy Nelson, Oct. 27, 2013, at Minnesota (11, 76 yards)
BY OPPONENT — Riley Cooper, Nov. 10, 2013, vs. Philadelphia (45, 32 yards)

INTERCEPTIONS

Four Interceptions, Individual
BY PACKERS — Willie Buchanon, Sept. 24, 1978, at San Diego
BY OPPONENT — Never

<u>Three Interceptions, Individual</u>
BY PACKERS — Tom Flynn, Oct. 28, 1984, vs. Detroit
BY OPPONENT — Vencie Glenn, Dec. 27, 1992, at Minnesota

Two Interceptions, Individual

BY PACKERS — Morgan Burnett, Dec. 2, 2012, vs. Minnesota BY OPPONENT — Jason David, Nov. 24, 2008, at New Orleans

Interception Returned for Touchdown
BY PACKERS — M.D. Jennings, Nov. 18, 2012, at Detroit (72 yards)
BY OPPONENT — Jason Pierre-Paul, Nov. 17, 2013, at N.Y. Giants (24 yards)

TOUCHDOWNS

Five Touchdowns, Individual
BY PACKERS — Paul Hornung, Dec. 12, 1965, at Baltimore (2-, 9-, 3-yard runs; 50-, 65-yard receptions) BY OPPONENT — Never

Four Touchdowns, Individual BY PACKERS — Dorsey Levens, Jan. 2, 2000, vs. Arizona (8-, 1-, 5-, 1-yard runs)

BY OPPONENT — DeAngelo Williams, Nov. 30, 2008, vs. Carolina (1-, 1-, 1-, 1-vard runs)

Three Touchdowns, Individual
BY PACKERS — James Jones, Dec. 16, 2012, at Chicago (29-, 8-, 6-yard recep-

BY OPPONENT — Vincent Jackson, Nov. 6, 2011, at San Diego (23-, 5-, 29-yard receptions)

THE LAST TIME

FIELD GOALS/PATs

Five Field Goals Made, Individual

BY PACKERS — Mason Crosby, Oct. 6, 2013, vs. Detroit (26, 52, 31, 42, 45 yards)

BY OPPONENT — Jason Hanson, Nov. 27, 2003, at Detroit (42, 28, 49, 46, 32 yards)

Four Field Goals Made, Individual
BY PACKERS — Mason Crosby, Oct. 13, 2013, at Baltimore (45, 31, 50, 31 yards)
BY OPPONENT — Blair Walsh, Nov. 24, 2013, vs. Minnesota (36, 47, 29, 35 yards)

60-Yard Field Goal

BY PACKERS — Never

BY OPPONENT — David Akers, Sept. 9, 2012, vs. San Francisco (63 yards)

50-Yard Field Goal
BY PACKERS — Mason Crosby, Nov. 17, 2013, at N.Y. Giants (57 yards)
BY OPPONENT — David Akers, Oct. 6, 2013, vs. Detroit (53 yards)

BY PACKERS — Johnny Jolly, Sept. 27, 2009, at St. Louis (48-yard Josh Brown attempt)

BY OPPONENT — Jay Ratliff, Nov. 7, 2010, vs. Dallas (54-yard Mason Crosby attempt)

Two-Point Conversion

BY PACKERS — Jordy Nelson, Sept. 9, 2012, vs. San Francisco (pass from Aaron Rodgers)

BY OPPONENT — Donald Brown, Oct. 7, 2012, at Indianapolis (rush)

Point After Touchdown Missed

PACKERS — Mason Crosby, Dec. 11, 2011, vs. Oakland (blocked, fifth attempt)

BY OPPONENT — Mike Nugent, Sept. 22, 2013, at Cincinnati (blocked, fourth attempt)

Blocked Point After Touchdown BY PACKERS — Datone Jones, Sept. 2 - Datone Jones, Sept. 22, 2013, at Cincinnati (Mike Nugent, fourth

BY OPPONENT — Desmond Bryant, Dec. 11, 2011, vs. Oakland (Mason Crosby, fifth attempt)

PUNTING

70-Yard Punt
BY PACKERS — Tim Masthay, Dec. 18, 2011, at Kansas City (71 yards)
BY OPPONENT — Jon Ryan, Sept. 24, 2012, at Seattle (73 yards)

<u>60-Yard Punt</u>
BY PACKERS — Tim Masthay, Oct. 13, 2013, at Baltimore (61 yards)
BY OPPONENT — Steve Weatherford, Nov. 17, 2013, at N.Y. Giants (61 yards)

Blocked PuntBY PACKERS — Jamari Lattimore, Nov. 4, 2013, vs. Chicago (Adam Podlesh, nunter)

BY OPPONENT — Bryan Braman, Oct. 14, 2012, at Houston (Tim Masthay, punter)

<u>10 Punts, Individual</u>
BY PACKERS — Jon Ryan, Nov. 19, 2006, vs. New England (10 punts; 459 yards)
BY OPPONENT — Chris Kluwe, Dec. 21, 2006, vs. Minnesota (10 punts; 434

No Punts

BY PACKERS — Oct. 27, 2013, at Minnesota BY OPPONENT — Nov. 22, 1981, at Tampa Bay

OTHER SPECIAL TEAMS

Kickoff Returned for Touchdown BY PACKERS — Randall Cobb, Sept. 8, 2011, vs. New Orleans (108 yards) BY OPPONENT — Cordarrelle Patterson, Oct. 27, 2013, at Minnesota (109 yards)

Punt Returned for Touchdown

BY PACKERS — Micah Hyde, Oct. 27, 2013, at Minnesota (93 yards) BY OPPONENT — Darren Sproles, Sept. 8, 2011, vs. New Orleans (72 yards)

Blocked (Opponent) Field Goal Returned for Touchdown
BY PACKERS — Willie Buchanon, Dec. 17, 1972, at New Orleans (57 yards)
BY OPPONENT — Shawn Springs, Nov. 1, 1999, vs. Seattle (61 yards)

BY PACKERS — Dezman Moses, Oct. 28, 2012, vs. Jacksonville (0 yards; Bryan

Anger, punter)
BY OPPONENT — DeVier Posey, Oct. 14, 2012, at Houston (0 yards; Tim Masthay, punter)

Recovered Own Onside Kick Attempt
BY PACKERS — Jamari Lattimore, Nov. 4, 2013, vs. Chicago (Mason Crosby, kicker)

BY OPPONENT — Darrell Stuckey, Nov. 6, 2011, at San Diego (Nick Novak,

OTHER DEFENSE

Shutout Posted
BY PACKERS — Oct. 31, 2010, at N.Y. Jets (9-0) BY OPPONENT — Nov. 19, 2006, vs. New England (35-0)

Fumble Returned for Touchdown

BY PACKERS — M.D. Jennings, Sept. 22, 2013, at Cincinnati (24 yards) BY OPPONENT — Terence Newman, Sept. 22, 2013, at Cincinnati (58 yards)

<u>Safety Scored</u> BY PACKERS — Team, Jan. 3, 2010, at Arizona (Reggie Wells penalized for holding in the end zone)

BY OPPONENT — Rolando McClain, Dec. 11, 2011, vs. Oakland (Matt Flynn tackled)

Five Sacks, Individual
BY PACKERS — Vonnie Holliday, Dec. 22, 2002, vs. Buffalo
BY OPPONENT — Antwan Odom, Sept. 20, 2009, vs. Cincinnati

Four Sacks, Individual
BY PACKERS — Kabeer Gbaja-Biamila, Jan. 2, 2005, at Chicago
BY OPPONENT — Chris Clemons, Sept. 24, 2012, at Seattle

Three Sacks, Individual

BY PACKERS — A.J. Hawk, Oct. 13, 2013, at Baltimore BY OPPONENT — Shea McClellin, Nov. 4, 2013, vs. Chicago

MISCELLANEOUS

No Penalties

BY PACKERS — Nov. 4, 2013, vs. Chicago BY OPPONENT — Dec. 14, 1997, at Carolina

Game Without Touchdown

BY PACKERS — Dec. 12, 2010, at Detroit BY OPPONENT — Oct. 16, 2011, vs. St. Louis

<u>50 Points, Game</u>
BY PACKERS — 55, Dec. 23, 2012, vs. Tennessee
BY OPPONENT — 51, Nov. 24, 2008, at New Orleans

40 Points, Game
BY PACKERS — 44, Oct. 27, 2013, at Minnesota
BY OPPONENT — 41, Jan. 1, 2012, vs. Detroit

<u>500 Yards Total Offense</u> BY PACKERS — 580, Sept. 15, 2013, vs. Washington BY OPPONENT — 575, Jan. 1, 2012, vs. Detroit

<u>Tie Game</u> Green Bay 26, Minnesota 26, Nov. 24, 2013

2-00

ದ ∞ ಜ ಕ

-400000

A.Boldin V.Davis K.Williams B.Miller F.Gore V.McDonald

20% 130 130 85 85 85 8

٥^٢

PASS RECEIVING

RT 129.4 129.4 Z

a & &

9 0 0

2/8

39

C.Kaepernick

9 8 8

₽ m m

CMP YDS SK/YD T 21 333 2/11 (21 333 2/11 (21 333 2/11 (31 33) 2/11 (31

ΨŢ 37

PASSING

A.Rodgers

Total

Total

PASSING

PASS RECEIVING

₽ N RT 1 102.6 1 102.6

ATT CMP YDS SK/YD

90

34

Total

C.Kaepernick

2-000-

5 ~ ~ 8 8 ~ ~

44 63 63

RUSHING

AVG

YDS

RUSHING E.Lacy A.Rodgers R.Cobb J.Kuhn

Green Bay Packers

F.Gore K.Hunter

£°°

500

9

INTERCEPTIONS

38

333 YDS

21 9

Total

INTERCEPTIONS

E.Reid Total

0 6

0 g

0

Total

them in the playoffs.

SAN FRANCISCO - The Green Bay Packers found a way to keep Colin Kaepernick in the pocket and stop all those read-options runs that hurt

They just had no answer for his arm.

Or his newest receiver.

Kaepernick threw for a career-high 412 yards and three touchdowns to outduel Aaron Rodgers, and the San Francisco 49ers held off the Packers 34-28 on Sunday in the season opener for both teams.

Rodgers threw for 333 yards and three touchdowns with one interception. Jordy Nelson caught seven passes for 130 yards, and Randall Cobb had seven for 108 yards.

The Packers lost to the 49ers for the third time in a year -- and eight months after that 45-31 defeat in a playoff game at Candlestick Park.

Anquan Boldin caught 13 passes for 208 yards and a touchdown in his 49ers debut after coming over in a trade from the Super Bowl champion Baltimore Ravens in the offseason.

Frank Gore scored a go-ahead, 1-yard touchdown with 5:47 remaining as the 49ers made it three straight against Rodgers and Co., including a Tight end Vernon Davis had six catches for 98 yards and two touchdowns. And San Francisco finished with 494 yards of total offense.

win at Green Bay to open last season.

Kaepernick led his team 80 yards on five plays to take the lead. The 49ers answered after Packers rookie Eddie Lacy put Green Bay ahead on a 2-yard run with 8:26 left.

The Packers tied the game at 21 in the third quarter when Rodgers connected with Jordy Nelson for an 8-yard touchdown pass.
Davis made a pretty, reaching 37-yard catch on San Francisco's ensuing drive, Matthews sacked Kaepernick for a 6-yard loss and the Niners settled

for a 27-yard field goal by Phil Dawson, who hooked a 48-yard attempt wide left earlier

Rodgers rallied the Packers for a 76-yard drive that Lacy capped with a 2-yard TD run before Kaepernick and the 49ers came back one last time.

OFFICIALS — Referee: Bill Leavy (127); Umpire: Ruben Fowler (71); Head Linesman: John McGrath (5); Line Judge: Mark Periman (9); Side Judge: Keith Parham (87); Field Judge: Jimmy Buchanan (86); Back Judge: Keith Ferguson (61); Replay Official: Larry Nemmers

STARTING LINEUPS

San Francisco 49ers	Offense		74 J.Staley RDT 94 J.Smith	0LB	ILB	A.Boone ILB	0LB	V.Davis LCB	RCB	< NB	S	SS
		WR	17	PI	O	RG	RT	II.	WR	OB	8	RB
ackers	Defense	E 90 B.Raji										
Green Bay Pack			69 D.Bakhtiari NT		_							
		WR	۱	F@	ပ	RG	H	旦	WR	WR	89	2

GREEN BAY SUBSTITUTIONS — K 2 M.Crosby, P 8 T.Masthay, WR 10 J.Ross, WR 11 J.Boykin, 23 J.Franklin, CB 24 J.Bush, FB 30 J.Kuhn, CB 31 D.House, S 32 C.Banjo, CB 33 M.Hyde, RB 44 J.Starks, LB 49 R.Francois, LB 55 A.Mulumba, LB 57 J.Lattimore, LS 61 B.Goode, G/C 64 G.Van Roten, T74 M.Newhorlose, DE 76 M.Danieles, TE 81 A.Quarless, TE 82 R.Taylor, DE 95 D.Jones, DE 98 M.Neal, DE 98 C.Wilson. DID NOT PLAY — 0.8 9 S.Wallace II.ACTIVES — CB 29 C.Hayward, S 42 M.Burnett, LB 51 N.Palmer, LB 58 S.Barrington, G 65 L.Taylor, TE 86 B.Bostick, DE 93 J.Boyd.

	Total 28 34	Home 7 7 7 7 14 14 221 224 224 331 331
) (33)	L 000	Visitor 7 7 7 7 7 7 7 7 7 7 7 7 7 7 7 7 7 7 7
48WL (27) (33)	4 1√ £1	
	6	
wson	0	ne Info) Dawson kick) (13-83 6:59) Dawson kick) (3-14) PLawson kick) (3-14, 2:18) PLawson kick) (3-80, 2:14) Dawson kick) (9-80, 5:14) Inssiy kick) (7-69, 2-48) Inssiy kick) (7-69, 2-48) Inssiy kick) (7-89, 2-48) Inssiy kick) (7-89, 2-48)
() & missed) P. Dawson	-1	ive Info) The Dawson kick (1:7) The Dawson kick) (1:6-80. The Dawson kick) (8-62. Chrosby kick) (7-69. Chrosby kick) (7-69. 2:30. 2:30.
FIELD GOALS (made () & missed) P. Dawso	Green Bay Packers San Francisco 49ers	Qtr Time Play Description (Extra Point) (Drive Info) 1 2:52 V. Davis 2 Vyd. apss from C. Reperlinck (P. Dawson 1:05 A. Both 1:05 A. Bot
	VISITOR: HOME:	Team 49ers Packers 49ers 49ers Packers Packers Packers Packers Packers Packers Packers Packers Packers Packers

					GR	EEN	BA	V D	N BAY DEFEN	NSI	/E STATISTICS	S (offic	ial)								
	5	Ø	틴	Ħ	숭	QBH	쁘	띮	Ħ	Ö		5	Α	딥	Ы	Sck		出	띮	ᆵ	ы
B.Jones	10	4	0	4	2	0	0	0	0-0	0	B.Raji	က	-	0	4	0-0		0	0	0-0	0
S.Shields	10	-	0	H	2	0	0	0	0-0	က	M.Hyde	က	0	0	က	9		0	0	0-0	0
C.Matthews	∞	2	က	10	9	4	0	0	0-0	0	T.Williams	2	-	0	က	0-0		0	0	0-0	-
A.Hawk	2	4	-	6	2	0	0	0	0-0	0	D.Jones	0	2	0	2	9		0	0	0-0	0
M.Jennings	∞	0	-	œ	2	0	0	0	0-0	0	C.Wilson	0	2	0	2	9		0	0	0-0	0
J.McMillian	9	-	0	7	2	0	0	0	0-0	0	J.Jolly	-	-	0	2	1-2		0	0	0-0	0
M.Neal	2	2	0	7	2	-	0	0	0-0	0	J.Bush	-	0	0	-	9		0	0	0-0	0
R.Pickett	2 3 0 5	က	0	2	9	0 0 0	0	0	0-0	0	M.Daniels	0 1 0	-	0	-	0-0	0	0	0	0-0	0
N.Perry	က	-	0	4	9	0	0	0	0-0	0	Totals	64	59	D,	33	2-8 2-8		0	0	음	4

Visitor	Home	: Visitor	Home
Packers	49ers	Packers	49ers
TOTAL FIRST DOWNS23	23	FGs - PATs had blocked0-0	0-0
By Rushing 5	9	Net Punting Average44.8	38.2
By Passing	17	TOTAL RETURN YARDS (not inc. kickoffs) 25	80
By Penalty	0	No. and Yards Punt Returns2-25	2-8
THIRD-DOWN EFFICIENCY	9-18-20%	No. and Yards Kickoff Returns3-40	2-60
FOURTH-DOWN EFFICIENCY 0-0-0% 1-1-100%	1-1-100%	: No. and Yards Interception Returns0-0	1-0
TOTAL NET YARDS385	494	PENALTIES Number and Yards5-44	11-85
Total Offensive Plays58	75	FUMBLES Number and Lost1-1	0-0
Average gain per offensive play6.6	9.9	TOUCHDOWNS 4	4
NET YARDS RUSHING 63	06	. Rushing1	-
Total Rushing Plays19	34	. Passing	က
Average gain per rushing play3.3	2.6	EXTRA POINTS Made-Attempts4-4	4-4
Tackles for a loss-number and yards1-3	6-21	Kicking Made-Attempts4-4	4-4
NET YARDS PASSING322	404	FIELD GOALS Made-Attempts0-0	2-3
Times thrown - yards lost att. to pass 2-11	2-8	RED-ZONE EFFICIENCY 4-4-100%	3-2-60%
Gross yards passing333	412	GOAL-TO-GO EFFICIENCY3-3-100%	2-3-67%
PASS ATT-COMP-INT37-21-1	39-27-0	SAFETIES	0
Average gain per pass play	6.6	FINAL SCORE	34
KICKOFFS Number-In EZ-Touchbacks5-4-3	7-6-4	: TIME OF POSSESSION21:25	38:35
PUNTS Number and Average6-46.2	5-47.2	• • • •	
Had Blocked0	0		

Rodgers was 34 for 42 for a career-high 480 yards and four touchdowns, wide receiver James Jones had a career-best 178 yards and James GREEN BAY, Wis. -- Aaron Rodgers led the Green Bay Packers' offense to a record-setting day. Starks ran for 132 yards and a score in a 38-20 win over the Washington Redskins. According to the Packers, it was the first time in NFL history that any team had a 450-yard passer and 125-yard rusher in the same game and Rodgers' 480 yards passing tied a franchise record set by former teammate Matt Flynn on Jan. 1, 2012, against the Lions. Sunday was also the first time that the Packers had a 400-yard passer and 100-yard rusher in the same game.

The Packers started sluggish, allowing three sacks of Rodgers in the first 9 minutes, then responded with touchdowns on three straight drives. Rodgers began the torrid stretch by hitting Randall Cobb for a 35-yard score late in the first quarter and then connected with Jordy Nelson on a 14-yard strike early in the second period to give the Packers a 17-0 lead.

The Packers defense forced a quick punt on Washington's next possesion and Rodgers once again marched the Packers' offense down the field, capping the 90-yard drive with a 3-yard strike to Jermichael Finley.

tion deep in Green Bay territory, and the Packers headed to the locker room with a 24-0 lead. By the time the team hit the tunnel, Rodgers had already Washington's offense struggled to get on track throughout the remainder of the half, as Redskins quarterback Robert Griffin III threw an intercepracked up 335 yards passing and three touchdowns, both career highs for a single half. Rodgers and the offense continued their assault in the second half, as Nelson hauled in his second score of the day, a 15-yard reception from Rodgers, and Starks dashed 32 yards for his first touchdown of the season. Griffin, in the second game of his much-anticipated return from right knee surgery, looked OK but didn't resemble the quarterback who confounded

OFFICIALS — Referee: Tony Corrente (99); Umpire: Fred Bryan (11); Head Linesman: George Hayward (54); Line Judge: Darryil Lewis (130); Side Judge: Ronald Torbert (62); Field Judge: Gary Cavaletto (60); Back Judge: Gregory Wilson (119); Replay Official: Howard Slavin

STARTING LINEUPS

	_		(ett	_	>	×	es	thews	iams	sple	Aillian	nings
	efense	B.Raji	R.Pic	J.Joll	N.Per	A.Hav	B.Jon	C.Mat	IIW.T	S.Shie	J.Mcl	43 M.Jennings
ers	۵	90	79	97	53	20	29	52	38	37	22	43
Bay Packers		FDE	¥	RDE	LOLB	BLB	MLB	ROLB	LCB	RCB	SS	S
Green B		J.Nelson	D.Bakhtiari	J.Sitton	E.Dietrich-Smith	T.Lang	D.Barclay	A.Quarless	J.Jones	A.Rodgers	E.Lacy	J.Kuhn
		87	69	7	62	20	29	8	88	12	27	30
		WR	L	Pe	ပ	RG	RT	旦	WR	QB	RB	8
											ther	
	nse	K.Golston	B.Cofield	S.Bowen	R.Kerrigan	L.Fletcher	P.Riley	B.Orakpo	D.Hall	26 J.Wilson	B.Meriwea	B.Rambo
us	Defe	64	96	72	9	59	26	86	23	26	31	24
Redski										RCB		
Washington	Offense	88 P.Garcon	71 T.Williams	78 K.Lichtensteiger	63 W.Montgomery	66 C.Chester	74 T.Polumbus	83 F.Davis	85 L.Hankerson	10 R.Griffin	36 D.Young	46 A.Morris
		WR	ב	F@	ပ	BG	FI	旦	WR	OB B	ピ	88

GREEN BAY SUBSTITUTIONS — K 2 M.Crosby, P 8 T.Masthay, WR 10 J.Ross, WR 11 J.Boykin, WR 18 R.Cobb, RB 23 J.Franklin, CB 31 D.House, S 32 C.Banjo, CB 33 M.Hyde, RB 44 J.Starks, LB 49 R.Francois, LB 55 A.Mulumba, LB 57 J.Lattimore, LB 58 S.Barrington, LS 61 B.Goode, GlC 64 G.Van Roten, T 74 M.Newhouse, DE 76 M.Danieles, TE 82 R.Taylor, TE 86 B.Bostick, TE 88 J.Finley, DE 95 D.Jones, DE 96 M.Neal, DID NOT PLAY — OB 9 S.Wallace, IMACTIVES — CB 24 J.Bush, CB 29 C.Hayward, S 42 M.Burnett, LB 51 M.Palmer, G 65 L.Taylor, DE 93 J.Boyd, DE 98 G.Wilson.

		FIELD GOALS (made () & missed)) & misse	e e				
J.Potter		50WR	M.Crosby	, fq		(28)		
VISITOR: HOME:	Washington Redski Green Bay Packers	Vashington Redskins reen Bay Packers	- 100€	u 0‡	છ	4 1€0	000	Total 20 38
Team Packers Packers Packers Packers Packers Redskins Packers Packers Redskins	Otr Time 1 8:02 1 2:27 2 7:07 2 7:07 3 8:16 3 4:15 3 4:15 4 7:36 4 7:36	Play Description (Extra Point) (Drive Into) M.Crosby 28 yd. Fleid Goal (14-70, G.S5) M.Chosby 28 yd. Fleid Goal (14-70, G.S5) J.Nelson 14 vd. pass from A Rodgers (M.Crosby kick) (8-75, J.Nelson 14 vd. pass from A Rodgers (M.Crosby kick) (8-75, J.Nelson 15 yd. pass from A Rodgers (M.Crosby kick) (6-90, Starton 6 vd. pass from A Rodgers (M.Crosby kick) (4-60, Starton 6 vd. pass from A Rodgers (M.Crosby kick) (8-81, 4-10, Starts 32 yd. nm (M.Crosby kick) (1-84) J.Reds 3 yd. pass from R Griffin (J.Potter kick) (8-83, 4-10, J.Reds 3 yd. pass from R Griffin (J.Potter kick) (1-8-6) S.Noss 9 vd. pass from R Griffin (J.Potter kick) (1-26, 1-38)	2) (kick) (4-4-2, 0.41) (kick) (6-9, 2.57) (kick) (4-60, 1.55) (3-83, 4.01) (12-80, 6.39) (4-4, 1.38)	3:41) 3:13) 57) 1:53)	Visite Visite S (M.Crosby kick) (4-42, 0.41) S (M.Crosby kick) (6-53, 31.3) S (M.Crosby kick) (6-53, 31.3) S (M.Crosby kick) (6-90, 2.57) S (M.Crosby kick) (6-80, 1.53) J (A.Bott kick) (6-83, 4.01) J (A.Bott kick) (6-83, 4.01) J (A.Bott kick) (6-45, 3.89) S (M. Crosby kick) (6-43, 3.89)	Visito	Visitor 0 0 0 0 0 0 0 0 0 0 0 0 0 0 0 0 0 0 0	Home 3 10 17 17 33 33 38 38 38

0-00-00-

9

	Was	Washington Redskins	on Rec	dsking	cs.					G	reen Ba	Green Bay Packers	ers			
RUSHING	-	AT	YDS	Ā	AVG	P		욘	RUSHING		ЦΥ	YDS	AVG	P		P
A Morris		73	107		8.2	33		C	.l Starks		20	132	99	321		-
R. Griffin		4	-		3 0	1 4		0 0	Flacy		3 -	1	10.0	5 5		- c
			•		9)	A.Rodaers		- ო	ကု	-1.0	7		0
Total		17	108		6.4	32		0	Total		24	139	5.8	32t		-
PASSING ATT R.Griffin 40 Total 40		CMP YDS 26 320 26 320	S SKYP 0 1/6 0 1/6		5 ε ε 2 4 4	2 4 4	■ 104 ■ 1	RT 104.2 104.2	PASSING A A.Rodgers Total	ATT C 1 42 42 42	CMP YDS 34 480 34 480	S SK/YD 30 4/39 30 4/39	5 4 4	LG 57 57	IN RT 0 146.0 0 146.0	RT 16.0 16.0
PASS RECEIVING P. Garcon S. Moss S. Moss J. Reed J. Morgan L. Paulsen A. Morris F. Davis F. Davis P. Davis P. Davis P. Davis P. Davis P. Davis	45	0 ∞∞∞∞∞∞∞∞	ADY 143.000000000000000000000000000000000000	4	2	2 46555277586		<u>A</u> 0-000000	PASS RECEIVING J.Jones N.Cobb J.Starks J.Starks J.Nelson A.Quarless	<u> </u>	δ -ωω4ω-	YDS 178 128 65 36 66 7	A 16.2 10.8 10.8 10.0 7.0	LG 57 35t 27 27 15 37		0 0++080
Total		- 52	320		2.3	۸ 4		ာ က	Total		34	480	14.1	22		4
INTERCEPTIONS		9	YDS		AVG	Ľ		2	INTERCEPTIONS	s	9	YDS	AVG	LG		욘
Total		0	0		0.0	0		0	M.Neal Total			2 2	5.0	വവ		00
TING ca	NO S	_	AVG 36.8	NET 34.6	E 0	3 IN20		2 8 8	rinG thay	ð. S	YDS /		NET T 37.3	<u>≅</u> p ○	N20 1	LG
Total		184	36.8	34.6	·	_	က	48	Total	က		40.3	37.3	0	-	21
PUNT RETURNS C.Thompson	9 ≈	YDS		AVG 4.5	ပ္ င	LG 6	ក ក្រ ទ	e°	PUNT RETURNS	۹ -	YDS	AVG 11.0	υ c	<u>-</u>		<u>د</u> د
(ont of bounds)	-	0		0.0	0		0	0	R.Cobb	0 1	00	0.0			. 0 0	00
Returns	2	6	7	4.5	0	v	(0	0	(uowneu) (out of bounds) Returns		001	0.0	500	-	00=	000
JRNS	9	YDS	AVG	ច	ပ္ပ	១		욘	KICK RETURNS	2	YDS	4	ш	_	re E	욘
C.Thompson	က	29	÷	19.7	0	28	~	0	J.Ross	-	14	14.0			4	0
(t'back)	4	0	٠	0.0	0	0	_	0	R.Cobb	-	10	10.0	0		0	0
Returns	က	29	15	19.7	0	28	Ф.	0	(ťback) Returns	2 2	0 24	0.0 12.0		_	0 4	0 0
FUMBLES Fun D.Hall Total	Own n Lost	Own Fum Lost Rec Yds 0 0 0 0 0 0 0 0	/ds 7 0	5 0 0	Opp Rec	Yds 0	<u> </u>	Bds 0	FUMBLES Fi J.Jones Total	m ⊢ − d	Own FumLost Rec Yds 1 1 0 0	Yds TD	Opp FF Rec 0 0	c	<u> </u>	Out 1 d

Visitor	Home	Visitor	Home
Redskins	Packers	Redskins	Packers
TOTAL FIRST DOWNS18	28	FGs - PATs had blocked0-0	0-0
By Rushing 3	10	Net Punting Average34.6	37.3
By Passing	18	TOTAL RETURN YARDS (not inc. kickoffs)9	16
By Penalty	0	No. and Yards Punt Returns2-9	1-1
THIRD-DOWN EFFICIENCY 3-11-27% 4-10-40%	1-10-40%	No. and Yards Kickoff Returns3-59	2-24
FOURTH-DOWN EFFICIENCY1-2-50% 1	1-1-100%	: No. and Yards Interception Returns0-0	1-5
TOTAL NET YARDS 422	280	PENALTIES Number and Yards7-78	4-40
Total Offensive Plays58	20	FUMBLES Number and Lost0-0	-
Average gain per offensive play7.3	8.3	TOUCHDOWNS3	2
NET YARDS RUSHING 108	139	Rushing0	-
Total Rushing Plays17	24	. Passing3	4
Average gain per rushing play6.4	5.8	EXTRA POINTS Made-Attempts2-3	2-2
Tackles for a loss-number and yards2-5	1-3	Kicking Made-Attempts2-2	2-2
NET YARDS PASSING 314	441	: Passing Made-Attempts0-1	0-0
Times thrown - yards lost att. to pass	4-39	: FIELD GOALS Made-Attempts0-1	Ţ
Gross yards passing 320	480	RED-ZONE EFFICIENCY 3-3-100%	3-6-50%
PASS ATT-COMP-INT40-26-1	42-34-0	GOAL-TO-GO EFFICIENCY 2-2-100%	2-4-50%
Average gain per pass play7.7	9.6	SAFETIES	0
KICKOFFS Number-In EZ-Touchbacks 4-2-2	7-6-4	: FINAL SCORE	38
PUNTS Number and Average5-36.8	3-40.3	TIME OF POSSESSION27:31	32:29
Had Blocked0	0		

CINCINNATI — Green Bay went out and let one get away on Sunday. Terence Newman returned a fumble 58 yards for a touchdown with 3 minutes, 47 seconds left, rallying the Cincinnati Bengals to a 34-30 victory.

Each team gave if away four times. Each team returned a fumble for a touchdown — M.D. Jennings ran one back for Green Bay. The Bengals blew

a 14-point lead, and the Packers let a 16-point lead get away in the second half. Green Bay scored 30 consecutive points and lost.
The second-half comeback completed an exhibitation week at Paul Brown Stadium for the Remals, who heat AFC North rival Diffsburnth 20-10 on

The second-half comeback completed an exhilarating week at Paul Brown Stadium for the Bengals, who beat AFC North rival Pittsburgh 20-10 on Monday night with an impressive defensive game.

The defense made the difference again against Aaron Rodgers and Green Bay's high-powered but injury-depleted offense. Rodgers was 26 of 43 for 244 yards with a touchdown, but was sacked four times and threw two interceptions.

Green Bay lost tight end Jermichael Finley to a concussion and ran out of running backs. Eddie Lacy was inactive with a concussion, James Starks hurt a knee in the first half, and rookie Johnathan Franklin ran for 103 yards and a touchdown before limping off at the start of the final series. The Bengals were missing cornerback Dre Kirkpatrick, sidelined with a hamstring injury, but got plenty of pressure on Rodgers and made the

deciding furmover.

Trying to put the game away, Green Bay went for it on fourth-and-1 at the Cincinnati 30-yard line. Franklin was stripped of the ball, Reggie Nelson

picked it up and started to run, but fumbled and Newman scooped it up and went the rest of the way.
Procincial social two foundations within a 10-second scool in the first coords, claded by a fumble on a bishoff but wound un besided to also

Cincinnati scored two touchdowns within a 12-second span in the first quarter, aided by a fumble on a kickoff, but wound up having to play catch-up as its offense bogged down.

Andy Dalton was 20 of 28 for 235 yards with two touchdowns, an interception and a fumble.

OFFICIALS — Referee: Clete Blakeman (34); Umpire: Garth DeFelice (53); Head Linesman: Tony Veteri (36); Line Judge: Ron Marinucci (107); Side Judge: Greg Meyer (78); Field Judge: David Meslow (118); Back Judge: Terrence Miles (111); Replay Official: Dick Creed

					(O)	STARTING LINEUPS					
	0	Green Bay	/ Packers					Cincinnati	nati Bengals	SIS.	
	Offense			efei	nse			Offense		۵	Defense
WR	87 J.Nels	son	F	29	R.Pickett	WR	12	M.Sanu	E	96	C.Dunlap
느	69 D.Bak	chtiari	LDE	8	B.Raji	디	77	A.Whitworth	Þ	94	D.Peko
ГG	71 J.Sitt	on	LOLB	53	N.Perry	PT	65	C.Boling	Ы	97	G.Atkins
ပ	62 E.Diet	trich-Smith		20	A.Hawk	O	64	K.Cook	RDE	93	M.Johnson
RG	70 T.Lan	Ö		26	B.Jones	RG	99	K.Zeitler	80	24	A.Jones
R	67 D.Bar	clay		25	C.Matthews	RT	7	An.Smith	EB	28	R.Maualuga
出	88 J.Finl.	ey		38	T.Williams	<u> </u>	84	J.Gresham	P P	22	V.Burfict
WR	18 R.Cot	qc		37	S.Shields	WR	9	A.Green	CB	23	T.Newman
WR	89 J.Jon	es		33	M.Hyde	QB	14	A.Dalton	RCB	29	L.Hall
0B	12 A.Roc	dgers	SS	32		HB.	42	B.Green-Ellis	SS	43	G.Iloka
88	44 J.Star	4 J.Starks	S	43		世	82	T.Eifert	S	20	20 R.Nelson

GREEN BAY SUBSTITUTIONS— K 2 M.Crosby, P 8 T.Masthay, WR 10 J.Ross, WR 11 J.Boykin, S 22 J.McMillian, RB 23 J.Franklin, CB 31 D.House, LB 49 R.Francois, LB 51 N.Palmer, LB 55 A.Mulumba, LB 57 J.Lattimore, LB 58 S.Barrington, LS 61 B.Goode, G/C 64 G.Van Roten, T 74 M.Nawhouse, DE 76 M.Daniels, TE 81 A.Quarless, TE 82 R.Taylor, TE 86 B.Bostlick, DE 95 D.Jones, DE 96 M.Naal, DT 97 J.Jolly, DE 98 C.Wilson, DID NOT PLAY — 08 9 S.Wallace, INACTIVES — CB 24 J.Bush, RB 27 E.Lacy, CB 29 C.Hayward, FB J.Kuhn, S 42 M.Burnett, G 65 L.Taylor, DE 93 J.Boyd.

R.Cobb 0 0 0	A.Hawk 0 0 0	M.Jennings 0 0 0	Total 2 2 0			TOTAL FIRST DOWNS	By Passing	By Penalty	THIRD-DOWN EFFICIENCY	FOURTH-DOWN EFFICIENCY.	TOTAL NET YARDS	I otal Unensive Plays	Average gain per offensive play.	Total Rushing Plays	Average dain per rushing play	Tackles for a loss-number and va	NET YARDS PASSING	Times thrown - vards lost att. to r	Gross vards passing	PASS ATT-COMP-INT	Average gain per pass play	KICKOFFS Number-In EZ-Touc	PUNTS Number and Average	Had Blocked
		Total	34	Home 7	4.	4 4	4:	4 5	4	51	27	5				0	0	0	0	0	-	0	0	က
		ĭ		운										ᆵ	9	0-0	0-0	0-0	0-0	0-0	0-0	0-0	0-0	Ξ
		D O	0	Visitor 0	00	n 0	5	92,			98			띮	0	0	0	0	0	0	0	0	0	က
	_			:	-						-			띮	0	0	2	0	0	0	0	0	0	က
	52WL	4 0	3.0	:	:			1		:	:	1		QBH	-	0	2	0	0	_	0	0	0	ω
					-			-			-			Sck	-	5	4	2	2	9	9	9	2	4-20
		യ∣⊴	7	:	:	:		:		:	:	:		빍	2	- 2	2	- 2	- 2	_	_	_	_	2
		-			-			-			-	-	a F	A TEL	0	0	0	2	2	-	-	-	-	2
				:	-	: :		:			:	1	ĘĊ	<u>-</u>	2	2	2	0	0	0	0	0	0	55
ଗ	aut	U 16	0		-						(9		S S											4
FIELD GOALS (made () & missed)	M.Nugent	- C	14	Play Description (Extra Point) (Drive Info) G. Bernard 3 vd. run (M. Nugent kick) (10-80, 5:40)	(1-2, 0:12)	A.Crosby 41 yd. Field Goal (4-3, 0:46)	M.Crosby 19 yd. Field Goal (7-20, 3:11).	00000	roshv kick) (5-92. 1	A.Green 20 yd. pass from A.Dalton (M.Nugent kick) (4-65, 1:40)	k blocked) (7-95, 2:4	INEWILIALI DO YU. IUIIIDIE IECOVELY (IVI.INUGEIIL KICK)	GREEN BAY DEFENSIVE STATISTICS (official		M.Daniels	D.House	C.Matthews	J.Jolly	M.Neal	D.Jones	J.McMillian	A.Mulumba	C.Wilson	Totals
LS				9	ŠĆ.	:46) M Cro	3:11)	5:35		S	Kick	Z.	SNE	Int PD	0		0				0		-	0
GOA				Point nt kic	gent	1-3, 111,0	7-20,	12-70	y Kick	Dalton	Daltor	overy	ij		0-0	0-0	0-0	0-0	0-0	Ţ	0-0	0-0	0-0	0-0
믭				Nuge	N.N.	M.Crosby 41 yd. Field Goal (4-3, 0:46) M.Jennings 24 yd. filmble refliro (M.C	oal	joal	ARG	m A.	om A.	200	\ ∖	띮	-	-	-	0	0	0	0	0	0	0
囸				J (E	5	-ield (ield	ield (s fron	iss fro	ass fr		N B	QBH FF	_	0	0	0	0	0	0	0	0	0
				vd. r	B.Green-Ellis 2 yd. run (N	7 yd. 24 yd	yd.	. yd.	yu	yd.	yd.	oo yu.	RE	8	_	_	_	0	0	0	_	0	0	0
	(56)			Desc		Sby 4.	sby 18	sby 26	7 IIIV	in 20	es 11	P	<u>ত</u>	Sck	9	9	7	9	2	2	φ	5	5	0
	(41) (19) (26)	ckers	ngals	Berr	3.Gree	A.C.	M.Cro	M.Cro	l lone	A.Gree	M.Jon	.New		빍	13	13	2	2	4	4	က	က	က	က
	4	3av P.	Cincinnati Bengals											出	7		_	3	-	-	-	-	0	0
		reen	ncinn	Time	9:08	14:5	6:32	00.5	5:30	3:50	10:55	4.0		~ i	=	0	4	2	დ	თ	e e	. 2	-	0
		Ē	50	ŧ,	· (0.0	121	0.0	ი თ	က	4 <	4		Þ	_	-								
	M.Crosby	VISITOR	HOME	Team Bengals	Bengals	Packers	Packers	Packers	Packers	Bengals	Bengals	pengals			B.Jones	A.Hawk	M.Jennings	N.Perny	M.Hyde	S.Shields	T.Williams	C.Banjo	R.Pickett	B.Raji

	Green B	Green Bay Packers	rs		Γ		٥	Cincinnati Bengals	ti Beng	sls			
RUSHING .I Franklin	₽	YDS	AVG 7.9	ت ا	₽-	RUSHING G Bernard		¥ ₽	YDS	AVG	ے ت	F	ο -
J.Starks	5 4	22	3.9	- 5	- 0	B.Green-Ellis		2 0	29 29	2.9	유		
A.Rodgers Total	30 3	24 182	8.0	18	0 -	A.Dalton Total		24 4	82 3	3.4	4 7		0 2
PASSING ATT A.Rodgers 43 Total 43	CMP YDS 26 244 26 244	'DS SK/YD 244 4/27 244 4/27	Η.		RT 64.5 64.5	PASSING A.Dalton Total	ATT Cl	CMP YDS 20 235 20 235	S SK/YI 5 4/20 6 4/20	2 2 3 3 4 5 5 5 5 5 5 5 5 5 5 5 5 5 5 5 5 5	32 1 N	RT 105.5 105.5	F 10.10
CEIVIN	δ ∞αυ4	YDS 93 34	AVG 11.6 10.8 8.5	2 888 1388	6 00-	PASS RECEIVING M.Sanu G.Bernard A.Green	ត្ន	৹ববব	⋝	Q 0 0 0 0	_	₽00-	000-
J.Franklin A.Quarless R.Taylor I. Ross	mm∼-	23 1123	7.7 7.0 8.5	⊖ ⊖∞∝	0000	J.Gresham M.Jones T.Eifert		4∞−	27 38 7	6.8 12.7 7.0	721		0-0
Total	26	244	9.4	30	·-	Total		20	235	11.8	32		2
INTERCEPTIONS S.Shields	8 -	YDS	AVG 1.0	ō –	P °	INTERCEPTIONS T.Newman	S	8	XDS	AVG 9.0	5 000	-	600
Total	-	_	1.0	-	0	Total		- 2		4.5	၁၈		00
PUNTING NO T.Masthay 3 Total 3	YDS 130 130	AVG 7 43.3 43.3	NET TB 43.3 0 43.3 0	33 33	5 5 55	PUNTING K.Huber Total	გ ^{ოო}	YDS A 131 4 131 4	AVG N 43.7	NET TB 43.7 0 43.7 0	IN20 1	55 55 55	(5 LO LO
PUNT RETURNS N J.Ross R.Cobb (out of bounds) Returns	VDX 00 0 0 0 0 0 0 0 0 0 0 0 0 0 0 0 0 0 0	S AVG 0 0.0 0 0.0 0 0.0 0 0.0	D 0 8	5 0000	P 0 0 0 0	PUNT RETURNS B.Tate (downed) (out of bounds) Returns	8 0 0	7 000	AVG 0.0 0.0 0.0	5-00-	2 0000	E	00000
KICK RETURNS N J.Ross (out of bounds) (t'back)	NO YDS 2 21 1 0 3 0	S AVG 1 10.5 0 0.0 0.0	Ö 000	LG	٥٥٥	KICK RETURNS B.Tate (t'back)	0 4 2	YDS 111 0	AVG 27.8 0.0	J 0 0	32 0	₽°°	000
Returns	2 21			21	0	Returns	4	Ξ	27.8	0	32		0
FUMBLES FumLo	Own Lost Rec	Yds TD	Opp FF Rec	Yds T	Out		FumLost	Own st Rec)	ds TD	Opp FF Rec	Yds	Out DBds	± «
J.Franklin 1			00	00	00	R.Nelson		0 0	00	00	90	00	00
C.Matthews 0	- 0 0		7 5 6	00 ~		B.Green-Ellis					000	000	000
.SI	000			000	000	B.Tate	<		000		000	000	000
			- 0 0	003	000	C.Peerman	000		900		000	000	000
Total 2			2 - 0	27		M.Johnson T.Mays Total	200	300	58 0	- 0 -	009	000	000
TOTAL FIRST DOWNS	SNS :		Visitor Packers	l a	Home angals	FGs - PATs had blocked.	block	9		Visitor Packers	m	Home engals 0-1	
By Rushing By Passing			12.4			Net Punting Average	N YARI	DS (not	inc. kic	43.3 koffs) 1	თ - - 0	43.7	
THIRD-DOWN EFFICIENCY FOURTH-DOWN EFFICIENCY	ICIENCY	<u> </u>	0-2-0%	4	11-36% 0-0-0%	No. and Yards Kickoff Returns No. and Yards Interception Returns	Kickoff Kickoff Intercep	Wills Returns . tion Retu	rns	2-21	4	4-111 2-9	
TOTAL NET YARDS Total Offensive Plays	ω &		77		297 56	PENALTIES Number and Yards FUMBLES Number and Lost	mber a ber an	ind Yard d Lost	<u>s</u>	4-55		5-43 5-3	
Average gain per offensive play.	fensive pla		5.2		5.3 82	TOUCHDOWNS Rushing					e −	2 2	
Total Rushing Plays Average gain per rushing play	sshing play		30		3.4	Passing						7 -	
Tackles for a loss-numb NET YARDS PASSING	umber and ING	yards	2-5		215	EXTRA POINTS Made-Attempts Kicking Made-Attempts	Made: vttempts	-Attemp	ts	e. e	ന ന	4-5 4-5	
Times thrown - yards lost att. to pass Gross yards passing	ds lost att. g	to pass	244	4-20 235	-20	FIELD GOALS Made-Attempts RED-ZONE EFFICIENCY	/ade-/	vttempts SY		2-4-50%	က်	00%	
PASS ATT-COMP-INT Average gain per pass play	NT		₹ :		0-1 6.7	GOAL-TO-GO EFFICIENCY SAFETIES	FICE	NC.		2-4-50%	ċ	.2-100% 0	
KICKOFFS Number-in EZ-Touchbacks PUNTS Number and Average	r-In EZ-To d Averag	ouchback le	(s6-5-2 3-43.3	(.)	6-4-3 3-43.7	FINAL SCORE	SSIOI	7		30		34	
Had Blocked	' : : :		0 0		0								_

GREEN BAY, Wis. (AP) -- James Jones' 83-yard touchdown reception late in the third quarter was just the big-play spark the Packers needed to liven up an offense that otherwise settled for field goals in a 22-9 win Sunday over the undermanned Detroit Lions.

Mason Crosby kicked a franchise-tying five field goals, while the defense contained Reggie Bush and took advantage of an offense playing without star receiver Calvin Johnson, who had missed a couple days of practice during the week with a knee injury.

With Johnson out, Jones stole the show with a highlight-reel catch.

Jones had a step on his man down the left sideline, and Aaron Rodgers delivered a perfectly timed throw. With another defensive back closing in around the 15, Jones turned right about 45 degrees to get into the end zone for a 16-3 lead with 3:12 left in the third quarter. Jones, who finished with four catches for 127 yards, barely missed another long score after his foot grazed the sideline in the end zone late in the fourth quarter.

Rodgers was 20 for 30 for 274 yards, and Eddie Lacy ran for 99 yards on 23 carries in his return from a Week 2 concussion, as the Packers (2-2) and 4 their winning charle in Micropolish and their languages of the 20 to 30 to 30

extended their winning streak in Wisconsin over the Lions (3-2) to 23.

Randall Cobb set up Crosby's 31-yard field goal in the third quarter with a 67-yard dash into Lions territory after lining up in the backfield. Crosby

also was good from 26 and 52 yards in the first half and added makes from 42 and 45 in the fourth quarter.

The defense set the pace for Green Bay before the offense caught up, as the Packers recorded five sacks, all from their linebackers, including one

Bush was held to 44 yards on 13 carries and four catches for 25 yards. The Packers' improved run defense mostly contained the dangerous Bush on first-down runs, leaving the Lions with long second- and third-down situations.

from Clay Matthews before he left with a thumb injury.

Matthew Stafford finished 25 for 40 for 262 yards and the Lions' only touchdown came late when Stafford found Kris Durham for a 13-yard score.

OFFICIALS — Referee: Jerome Boger (23); Umpire: Tony Michalek (115); Head Linesman: Ed Camp (134); Line Judge: Tom Stephan (68); Side Judge: Allen Baynes (56); Field Judge: Dyrol Prioleau (109); Back Judge: Tony Steratore (112); Replay Official: Carl Madsen

STARTING LINEUPS Great Lions Gre

Green Bay Packers	Offense Defense	WR 87 J.Nelson LDE 90 B.Raji	LT 69 D.Bakhtiari NT 79 R.Pickett	LG 71 J.Sitton LOLB 96 M.Neal	C 62 E.Dietrich-Smith BLB 50 A.Hawk	RG 70 T.Lang MLB 59 B.Jones	RT 67 D.Barclay ROLB 52 C.Matthews	TE 88 J.Finley LCB 38 T.Williams	WR 18 R.Cobb RCB 37 S.Shields	WR 89 J.Jones SS 42 M.Burnett	QB 12 A.Rodgers FS 43 M.Jennings	RB 27 E.Lacv CB 31 D.House
	Defense	DE 94 E.Ansah	DT 98 N.Fairley	DT 90 N.Suh	DE 79 W.Young	MLB 55 S.Tulloch	OLB 54 D.Levy	RCB 31 R.Mathis	LCB 23 C.Houston	SS 27 G.Quin	FS 26 L.Delmas	CB 28 D.Bentlev
	Offens							87 B.Pettigrew				
		WR		ГG	ပ	RG	H	出	WR	OB	RB	8

GREEN BAY SUBSTITUTIONS — K 2 M.Crosby, P 8 T.Masthay, WR 11 J.Boykin, S 22 J.McMillian, RB 23 J.Franklin, CB 24 J.Bush, FB 30 J.Kuhn, S 32 C.Banjo, CB 33 M.Hyde, RB 34 M.Hill, LB 49 R.Francois, LB 53 N.Perry, LB 55 A.Mulumba, LB 57 J.Lattimore, LB 58 S.Barrington, LS 61 B.Goode, 6 65 L.Taylor, T 774 M.Newhouse, DE 76 M.Daniels, TE 81 A.Quarless, TE 82 R.Taylor, DE 95 D.Jones, DT 97 J.Jolly, <u>DID NOT</u> J.B. 42 J. A.D. — CB 29 S.Wallace, IMACTIVES — CB 29 C.Hayward, RB 44 J.Starks, LB 51 N.Palmer, G/C 64 G.Van Roten, TE 86 B.Bostick, DE 93 J.Boyd, DE 98 C.Wilson.

D.Akers		FIELD GOALS (made () & missed) (53) M.Crosby	M.Crosby	≘ &	(2)	(26) (52) (31) (42) (45)	2) (45)	
VISITOR: HOME:	Detroit Lions Green Bay Packers	ins Packers	- 0 m	വ നന	ω 100 €	4 00	000	Total 9 22
Team Packers Packers Lions Packers Packers Packers Packers	Otr Time 1:24 2 11:19 2 0:15 3 5:04 3 3 3:12 4 10:16 4 3:50	Play Description (Extra Point) (Drive Info) Visito M. Grosby 26 vd. Field Goal (12-27, 750) M. Grospy 26 vd. Field Goal (12-38, 3.52) M. Akers 53 vd. Field Goal (12-67, 2.32) M. Akers 33 vd. Field Goal (15-76, 2.32) J. Jones 83 vd. Pred Goal (16-76, 2.32) M. Akers 53 vd. Field Goal (15-76, 2.32) M. Grosby 45 vd. Field Goal (18-66, 4.55) M. Grosby 45 vd. Field Goal (17-43, 3.11)	VISITE 0) 10 11 12 13 14 16 17 18 18 18 18 18 18 18 18 18 18 18 18 18	k) (2-78, 0:54)) Visito	Visitor	Home 33 6 6 16 19
Lions	4 2:06	K.Durham 13 yd. pass from M.Stafford (pass failed) (8-80, 1:44)	tailed) (8-80, 1	:44)			ъ : :	7.7

GREEN BAY DEFENSIVE STATISTICS (official)

													Ì							
	5	۷	턴	Ę	상	QBH	出	뜐	Ħ	ŏ		5	۷	틴	Н	Sck	BHF	出		Q .
A.Hawk	6	က	0	12	2	0	0	0	0-0	0		2	-	0	က	0-0	0	0		
M.Neal	2	က	က	∞	4-	-	0	0	0-0	0		-	2	-	က	0-0	0	0		
T.Williams	2	9	0	00	9	0	0	0	0-0	2		-	2	0	က	0-0	0	0		
D.House	9	0	0	9	9	0	0	0	0-0	-		2	0	0	2	0-0	0	0		
M.Burnett	4	2	0	9	9	0	0	0	0-0	2		2	0	0	2	0-0	-	0		
C.Matthews	က	က	-	9	-12	-	0	0	0-0	-		0	2	0	2	0-0	0	0		
N.Perny	က	2	2	2	9	က	-	0	0-0	0		0	2	0	2	0-0	0	0		
B.Jones	2	က	-	2	9-1	-	0	0		-		-	0	0	_	0-0	0	0		
M.Jennings	3 0 1 3	0	-	က	9	0	0 0	0	0-0	2	J.Lattimore	1 0 0	0	0	_	0-0	0 0	0	0-0	
S.Shields	က	0	0	က	9	0	0	0		2		20	3	6	-	-40	7	0		_

		Detroit Lions	it Li	suc						ğ	en Ba	Green Bay Packers	kers				
RUSHING		ATT	YDS		AVG	ГG	ď	2	RUSHING	۹	¥∐	YDS	AVG	G	ГG	F	٥
R.Biish		5	7	14	3.4	~	0	_	Flacy		23	66	4.3	cr.	۲.		0
J.Bell		22		21	4.2		6	0	R.Cobb			72	36		67		
M.Stafford		-		Ţ	-1.0	,	Ţ	0	A.Rodgers		2	00	1.6	9	9		0
									J.Franklin		က	_	0	0.3	က		0
Total		19	•	64	3.4	2	20	0	Total		33	180	5.	5.5	29		0
PASSING A	ATT C	CMP YDS		SK/YD	2	G	Z	F	PASSING ATT		CMP YDS	SKY	OT OY		Z	H	_
		25 262 25 262		5/40		25	00	89.8	:		20 274			834	00	=	
040000000000000000000000000000000000000	(•	5		0,7			f	2412/11/01/01		•	2	9			F	
B Dattions	5	2	ב ב	-	5 °	ءَ دُ	5 12	٥ د	PASS RECEIVING		۽ ج	מ מ	¥ '	5 9	5 5	=	۰ د
T.Scheffler		4		312	200	1 -		00	J.Filley		סו	200	0.0	ú.	2 2		-
.I Bell		4		2 2	7.5	-	200	0	J.Ivelson		c ·	82	9	4.	2		_
R.Bush		4		32	6.3	-	. 0	0	J.Jones		4	127		∞.	831		
K.Durham		က	.,	200	10.0	5	#	-	R.Cobb		4	32	ω	∞.	22		0
R.Broyles		0.0	27	72	13.5	52	۷,	00	E.Lacy		-	-5	-5	0.	-5		0
K.Ugletree P Edwards		20		0 4	0.0		– «	00									
Total		22	8	262	10.5	5	25	- c	Total		20	274	13.7	7.	83t		_
	,	2	;		9		,	í			9			. (i	
Total	n	2 C	ב ב ב		5 C	5 C	'r C	2 0	Total		2 C	ກ ວິ	5 C	5 0	ے و د	=	ے د
		•		,	3		,	,			,	•		2	•		,
5			AVG	_	F		N20	5	Ž	-		Ŋ	NET	TB	IN20	LG	G
S.Martin	9 (31	51.8	42.8		~ ~	2 0	200	thay	m o	1 1 1	47.0	33.7	2 0	- 1	<u>ق</u> و	09
lotal	٥		5.1.8			S.I.	7	28	lotal			0.7	33.7	7	_	ō	0.9
PUNT RETURNS	2	YDS		AVG	5	_	2	٩	RETURNS	9	YDS	AVG	G	ပ္	ro D	₽	٥
M.Spurlock	0	0		0.0	-		0	0	M.Hyde	2	7	က်	5.	0	2	_	0
(ťback)	2	0		0.0	0		0	0	R.Cobb	2	7	က	3.5	0	7	_	0
									(t'back)	2	0	0	0.0	0	0	_	0
Returns	0	0		0.0	-		0	0	Returns	4	14	က	5.	0	7	_	0
KICK RETURNS	2	YDS		AVG	S	_	re	욘	KICK RETURNS	9	YDS	AVG	_o	5	ГG	₽	٥
M.Spurlock	2	40		20.0	0	.,	33	0	(ťback)	2	0	0	0.0	0	0	_	0
(t'back)	2	0		0.0	0		0	0									
Returns	2	40		20.0	0	.,	53	0	Returns	0	0	0	0.0	0	0	_	0
	Own	٤			ddO			Out		Own	_			ddO		Out	=
FUMBLES Fu	ım	Fum Lost Rec Yds	Yds	은	FF Rec	Yds		TD Bds	FUMBLES Fun	FumLost	Rec Yds		17日		Yds 1	TDBds	s
M.Stafford	_	0 0	0	0	0 0	_	0	0	A.Rodgers	-	-	9	0 0		0	0	0
R.Reiff	0	0	0	0	0 0		0 0	0	J.Franklin	0	0	0	0 0	0	0	0	0
E.Ansah	0	0 0	0	0	1		0 0	0	E.Lacv	0	-	0	0 0	0	0	0	0
												0	0	0	0	0	0
Total	-	0	0	0	1		0 0	0		2 0	2	φ	0	0	0	0	0
			l			l	l										Γ

Home		33.7		•			10-72	2-0	-	0	-	-	-	0-0	2-2	0-2-0%	0-1-0%	0	22	32:19	
Visitor	FGs - PATs had blocked	Net Punting Average42.8	TOTAL RETURN YARDS (not inc. kickoffs) 0	No. and Yards Punt Returns0-0	No. and Yards Kickoff Returns2-40	: No. and Yards Interception Returns0-0	PENALTIES Number and Yards7-50	FUMBLES Number and Lost1-0	TOUCHDOWNS	: Rushing0	Passing1	EXTRA POINTS Made-Attempts0-1	: Kicking Made-Attempts0-0	: Passing Made-Attempts0-1	FIELD GOALS Made-Attempts1-1	RED-ZONE EFFICIENCY 1-1-100%	GOAL-TO-GO EFFICIENCY0-0-0%	SAFETIES	FINAL SCORE	TIME OF POSSESSION27:41	
Home	16	က	Ξ	2	7-16-44%	%0-0-0	449	64	7.0	180	33	5.5	2-6	269	1-5	274	30-20-0	8.7	2-7-5	3-47.0	0
Visitor	TOTAL FIRST DOWNS19	By Rushing 5	By Passing12	By Penalty	THIRD-DOWN EFFICIENCY 7-15-47% 7-16-44%	FOURTH-DOWN EFFICIENCY0-1-0%	TOTAL NET YARDS286	Total Offensive Plays 64	Average gain per offensive play	NET YARDS RUSHING 64	Total Rushing Plays19	Average gain per rushing play3.4	Tackles for a loss-number and yards2-7	NET YARDS PASSING222	Times thrown - yards lost att. to pass 5-40	Gross yards passing262	PASS ATT-COMP-INT40-25-0	Average gain per pass play 4.9	KICKOFFS Number-In EZ-Touchbacks3-2-2	PUNTS Number and Average6-51.8	Had Blocked0

Green Bay Packers

Baltimore Ravens

BALTIMORE — Aaron Rodgers threw a 64-yard touchdown pass to Jordy Nelson, Eddie Lacy ran for 120 yards and Mason Crosby Kicked four field goals as the Green Bay Packers beat the Baltimore Ravens 19-17 on Sunday.

GREEN BAY 19, BALT IMORE 17

ers — James Jones hurt his left knee on a first-quarter play, and Randall Cobb left for good after being struck on his right knee on a tackle by Matt Rodgers went 17 for 32 for 315 yards with one touchdown and one interception. He played most of the game without two of his top three receiv-Elam in the second quarter

Rodgers' 64-yarder to Nelson gave Green Bay a 16-3 lead late in the third quarter. After the Ravens closed to 19-17 on an 18-yard touchdown catch

by Dallas Clark with 2:04 remaining, Rodgers clinched the victory with a 52-yard completion to Jermichael Finley on a third-and-3.
Despite playing without injured linebackers Clay Matthews and Brad Jones, the Packers limited Baltimore to 47 yards rushing and registered five

sacks, including three by A.J. Hawk. Green Bay went up 9-0 in the third quarter when Crosby kicked a 50-yard field goal to cap a drive that featured a 43-yard pass play from Rodgers

Baltimore answered with its first score, a 23-yard field goal by Justin Tucker following a 59-yard completion from Joe Flacco to rookie Marlon to Jarrett Boykin.

Brown.

Harassed and hurried for much of the afternoon, Rodgers finally came up with a signature moment. Off of a play-fake, Rodgers rolled right and

Down 16-3, the Ravens began playing with a sense of urgency. Flacco directed a 10-play, 80-yard drive that ended with an 11-yard touchdown lofted a perfect spiral to Nelson, who had gotten behind Lardarius Webb.

pass to Jacoby Jones with 11:52 remaining.

Looking to enhance Green Bay's 16-10 lead, Rodgers and the Packers held onto the ball for just over 71/2 minutes before Crosby kicked a 31-yard Jones, who missed the previous four weeks with a knee injury, finished with two catches for 42 yards and had a 35-yard kickoff return. field goal with 4:17 remaining.

Flacco went 20 for 34 for 342 yards and got no help from the running game — Ray Rice finished with 34 yards on 14 carries and was stuffed three straight times inside the 5 during the second quarter.

OFFICIALS — Referee: Gene Steratore (114); Umpire: Bill Schuster (129); Head Linesman: Wayne Mackie (106); Line Judge: Jeff Seeman (45); Side Judge: Mike Weatherford (116); Field Judge: Bob Waggoner (25); Back Judge: Carl Paganelli (124); Replay Official: Paul Weidner

STARTING LINEUPS

Baltimore Ravens	82 T.Smith NT 9	LT 60 E.Monroe DE 99 C.Canty	72 K.Osemele RUSH 5	66 G.Gradkowski WILL 5	73 M.Yanda MIKE 5	74 M.Oher SAM 5	71 R.Wagner LCB 2	86 B.Bajema SS	14 M.Brown FS 2	5 J.Flacco RCB 2	27 R.Rice CB
Green Bay Packers	87 J.Nelson LDE	Z	71 J.Sitton RDE	62 E.Dietrich-Smith LOLB	70 T.Lang BLB	67 D.Barclay MLB	88 J.Finley ROLB	18 R.Cobb LCB	89 J.Jones RCB	12 A.Rodgers SS	27 E.Lacy

GREEN BAY SUBSTITUTIONS — K 2 M.Crosby, P 8 T.Masthay, WR 11 J.Boykin, S 22 J.McMillian, RB 23 J.Franklin, CB 25 J.Nixon, FB 30 J.Kuhn, CB 31 D.House, S 32 C.Banjio, CB 33 M.Hyde, RB 84 M.Hill, LB 51 N.Palmer, LB 55 A.Mulumba, LB 58 S.Barnington, LS 61 B.Goode, G 65 L.Taylor, T 44 M.Newhouse, DE 76 M.Daniels, TE 81 A.Quarless, TE 82 R.Taylor, TE 86 B.Bostick, DE 95 D.Jones, DE 98 C.Wilson.

DID NOT PLAY — CB 9 S.Wallace. INACTIVES — CB 24 J.Bush, CB 29 C.Hayward, RB 44 J.Starks, LB 52 C.Matthews, LB 59 B.Jones, G/C 64 G.Van Roten, DE 93 J.Boyd.

		FIELD GOALS (made () & missed)	& missed)					
	(45) 44	(45) 44WR (31) (50) (31)	J.Tucker			(23)		
0.00	Green Bay Packers Baltimore Ravens	Packers Ravens	- ∞0	N ∞0	ω ∣ნ బ	4 l∞ ‡	b 000	Total 19 17
-00000444	13:11 0:00 6:06 4:34 2:12 11:52 4:17 2:04	Play Description (Extra Point) (Drive Info) Visitor M.Crosby 45 of Hed Goal (6-53, 148) 3 M.Crosby 45 of Hed Goal (1-0, 0.02) 3 M.Crosby 50 of Hed Goal (1-0, 0.02) 9 J.Lucker 23 vd. Field Goal (1-0, 0.02) 9 J.Nelson 64 vd. pass from A Rodgers (M.Crosby kick) (1-80, 2.22) 9 J.Locker 17 vd. Field Goal (1-0, 0.02) 16 M.Crosby 31 vd. Field Goal (1-22, 7.23) 16 M.Crosby 31 vd. Field Goal (1-22, 7.32) 16 M.Crosby 31 vd. Field Goal (1-22, 7.32) 16 D.Clark 18 vd. Field Goal (1-22, 7.32) 19	(ick) (4 (10-8(6-90,	:22)	Nisitor Visitor Visitor Visitor S S S S S S S S S		Visitor 1000000000000000000000000000000000000	Home 0 0 3 3 10 17

					GB	EEN	B	\ \	EFE	NSI	/E STATISTICS) (offi	cial	_							
	5	Ø	틴	Ħ	쏭	QBH	Ш	띮		В		P	۷	틴	Ы	Sck	QBH	胎	띮	I P	٥
A.Hawk	6	က	2	12	8	-	0	0		-	B.Raji	-	2	-	က	0-0	0	0	0	0-0	0
M.Burnett	6	2	0	Ξ	9	0	0	0	0-0	0	C.Banjo	-	-	0	2	0-0	0	0	0	0-0	0
J.Lattimore	2	2	2	7	오	-	0	0	0-0	0	M.Daniels	-	-	-	7	0-0	0	0	0	9	0
M.Hyde	5 1 2 6 1-	_	2	9	10	-	-	0	0-0	0	R.Pickett	0	2	0 2 0	7	0-0	0 0	0	0	9	0
N.Perny	2	-	-	9	Τ	-	-	0	0-0	0	D.House	-	0	0	-	0-0	0	0	0	9-0	က
M.Jennings	4	2	0	9	오	0	0	0	0-0	0	J.McMillian	-	0	0	-	0-0	0	0	0	0-0	0
J.Jolly	က	2	0	2	9	0	0	0	0-0	0	S.Shields	-	0	0	_	0-0	0	0	0	0-0	0
A.Mulumba	-	က	0	4	오	0	0	0	0-0	0	D.Jones	0	-	0	-	0-0	-	0	_	9	0
T.Williams	-	က	0	4	오	0	0	0	0-0	0	M.Neal	0	0	0	0	0-0	-	0	0	9-0	0
C.Wilson	2	-	0	က	9	0	0	0	0-0	0	Totals	20	27	6	1	5-29	9	7	-	음	4

		35	21 22 24 140	5.2 2.0 -3.0 4.7	n ← ' m	73227	00000	R.Rice B.Pierce J.Flacco M.Brown Total		4 6 1 2 2 2		34 9 6 -2 47	2.4 6.0 -2.0 2.1	15651		00000
ATT 32 32 32	- CMP	315 315	SKYD 3/17 3/17	우	LG 64 64	<u> -</u>	RT 84.8 84.8	PASSING J.Flacco Total	ATT 34 34	CMP 20 20	YDS 342 342	SK/YD 5/29 5/29	6 2 2	ප ස	Z 0 0	RT 112.6 112.6
PASS RECEIVING J.Melson Coobb J.Finley J.Kuhn J.Boykin J.Jones J.Frankin F.Tackin F.Tackin F.Tackin F.Tackin		8 4460	708 113 533 75 7 7 7 315	AVG 28.3 28.3 25.0 25.0 10.0 10.0 18.5 18.5 18.5 18.5 18.5 18.5 18.5 18.5	7 9-0 4- 9	644 644 178 170 170 170 644	P -0000000-	PASS RECEIVING Tooss Tooss Clark M.Brown R.Rice M.Joness	5 NI	Σ 0 44ωωσσμ02		708 899 811 71 72 82 83 83 83	AVG 24.8 20.3 23.7 21.0 11.0 12.0 17.1	7 88485584508		0 0-00-0000
INTERCEPTIONS Total	Z	Q °	YDS 0	AVG	٥	5 0	6 0	INTERCEPTIONS J.Smith Total	SNS	8		XDS 0	AVG 0.0	LG		٥
O o o	YDS 6 329 6 329		AVG N 54.8 2	NET 1 41.8 41.8	18 2 2	1 N20 0	LG	PUNTING S.Koch Total	9 ග ග	YDS 375 375	AVG 41.7 41.7		31.9 31.9	B IN20		6 9
PUNT RETURNS I M.Hyde J.Kuhn R.Cobb (downed) (t'back) Returns	8 - 0 0 0 0 0 0 0 0 0 0 0 0 0 0 0 0	XDX 688 000 000 000 000 000 000 000 000 000	AVG 13.6 0.0 0.0 0.0 0.0 11.3	<u>n</u> 00-00-		200008 800008	٩٠٠٠٠٠	PUNT RETURNS T.Doss J.Jones (downed) (t'back) Returns	ž		4DS 38 0 0 38 38	AVG 38.0 0.0 0.0 0.0 0.0 19.0	<u>n</u> -000 -	LG 38 38 0		P 0000 0
KICK RETURNS I M.Hiil (*back)	δ – ω	YDS 19 0	AVG 19.0 0.0	500		ධ	6 00	KICK RETURNS J.Jones (ťback)	ž		YDS 102	AVG 25.5 0.0	5 0 0	_	5 35 0	£ ° °
	-	19	19.0	0		19	0	Returns		4	102	25.5	0	ਲ	2	0
FUMBLES Fuminated Programmers Parkeline 1 D. Barciay 0 D. Barciay 0 D. Boykin 0 M. Hyde 0 M. M. Perry 0 D. Jones	Lost	Own Bec Y	QT 8by	F 00000	>	Yds 1	Out 10 Bds 0 0 0 0 0 0 0 0 0 0 0 0 0 0 0 0 0 0 0	FUMBLES J.Flacco V.Leach E.Dumervil J.Ihedigbo	Fum L 2 0 0 0	O 4 + 0	Own Rec Yd 1 0	F	9 %	₽		Bds 0 0 0
TOTAL FIRST DOWNS By Rushing By Passing By Passing By Passing By Passing By Passing By Passing By Penalty THIRD-DOWN EFFICIENCY TOTAL NET YARDS PASSING TIMES thrown - yards lost att. to pass. Gross yards passing PASS ATT-COMP-INT Average gain per pass play. Average gain per pass play PASS ATT-COMP-INT Average gain per pass play PASS AUT-COMP-INT Average gain per pass play PASS Number-in EZ-Touchbacks PUNTS Number and Average Had Blocked	WNS	COLORDON COL	o o o	~ ^ & :::: <u>;;</u> ~ :::::::::::::::::::::::::::::::::::		 5	mme answers and and answers and answers and answers and answers and answers an	Total	ad bloowers and bloowers and bloowers and bloowers and bloowers as kickon as the property of t	cked cked cked as a second cked as a second cked as a second cked and L	(not ir. (not ir. s.	0 0 8 8 8 8 8 8 8 8 8 8 8 8 8 8 8 8 8 8	1 2 2 4 .0 t	2 +	Home Ravens 31.9 31.9 31.9 31.9 32.8 4-102 1-0 6-40 2-1 2-2 2-2 2-2 2-2 2-2 1-3-33% 1-3-33%	1

GREEN BAY 31, CLEVEL AND 13

GREEN BAY, Wis. -- Aaron Rodgers shuffled around the field to make plays. He jokingly needled a young receiver about his first Lambeau leap. And perhaps even most importantly, he was one of the calming influences this week on a Packers team beset with injuries.

Rodgers threw for 260 yards and three touchdown passes, Eddie Lacy ran for another score, and the defense came up clutch in a grinding, 31-13 win Sunday over the Cleveland Browns.

Rodgers finished 25 for 36 in methodically carving up Cleveland (3-4) despite already being without two of his top targets in injured receivers

Then tight end Jermichael Finley left on a stretcher with about 10 minutes to go with a neck injury after a hit by Browns safety Tashaun Gipson on a 10-yard gain. The team later said Finley had movement and feeling in his extremities. James Jones and Randall Cobb.

The Packers pressed on during a rainy night. Coach Mike McCarthy praised Rodgers and the team's other veterans with helping young players called upon to fill the holes at receiver and linebacker. They came through, starting with receiver Jarrett Boykin. Making his first start with Jones and Cobb out, Boykin finished with eight catches for 103 yards and his first career touchdown.

Green Bay (4-2) won its third straight and took over first place in the NFC North. Lacy finished with 82 yards, while Finley had a 10-yard touchdown catch in the first quarter before leaving with the injury.

The defense took care of the rest against a struggling Brandon Weeden, recording three sacks of the Browns quarterback in spite of being without starting outside linebackers Clay Matthews and Nick Perry.
Still the Browns had hope late. Cleveland thought it caught a huge break after recovering an onside kick, only for the play to be erased by

offside penalty.

The Packers got the ball back, and Rodgers found Boykin for the touchdown. The second-year pro out of Virginia Tech had two Browns closing in

before leaping at about the 1 to stretch the ball out over the goal line and bring the lead back to 18

OFFICIALS — Referee: Jeff Triplette (42); Umpire: Butch Hannah (40); Head Linesman: Phil McKinnely (110); Line Judge: Jeff Bergman (32); Side Judge: David Wyant (16); Fleld Judge: Barry Anderson (20); Back Judge: Steve Freeman (133); Replay Official: Al Hynes

STARTING LINEUPS

Green Bay Packers		87 J.Nelson LDE	81 A.Quarless NT	69 D.Bakhtiari RDE	71 J.Sitton LOLB	62 E.Dietrich-Smith BLB	70 T.Lang MLB	67 D.Barclay ROLB	88 J.Finley LCB	WR 11 J.Boykin RCB 37 S.Shields	12 A.Rodgers SS	07 E 1 par.
	efense	32 D.Bryant	38 P.Taylor	71 A.Rubin	37 J.Sheard	53 C.Robertson	52 D.Jackson	99 P.Kruger	23 B.Skrine	23 J.Haden	39 T.Gipson	13 T Ward
Seveland Browns	ă	RE (IN E	"						FCB 2	FS	00
Cleveland	Offense	12 J.Gordon	82 G.Barnidge	73 J.Thomas	77 J.Greco	55 A.Mack	66 S.Lauvao	72 M.Schwartz	84 J.Cameron	18 G.Little	3 B.Weeden	26 W McCahaa
		WR	世	۱	Pe	ပ	RG	FI	旦	WR	0B	BB

GREEN BAY SUBSTITUTIONS — K 2 M.Crosby, P 8 T.Masthay, WR 10 C.Harper, WR 19 M.White, S 22 J.McMillian, RB 23 J.Franklin, GB 25 J.J.McMillian, PB 23 J.Franklin, GB 25 J.J.McMillian, BB 23 J.Franklin, GB 37 M.Hyde, LB 58 S.Barrington, LS 61 B.Goode, 66 St. Talyor, T 74 M.Nawhouse, DE 25 J.J.McMillian, BB 32 M.J. Talyor, T 74 M.Mawhouse, DE 25 M.J. Talyor, T 74 M. Mawhouse, DE 25 M.J. Talyor, T 74 M. Mawhouse, DE 37 M.J. Talyor, T 74 M.J. Tal WR 89 J.Jones

B.Cundiff			(46) (44)	(44)				D D	OAL	s (made	FIELD GOALS (made () & missed) M.Crosby	a ∂				(26)	(26) 52SH	_		
VISITOR: HOME:	Cleveland Browns Green Bay Packers	and I Bay	Brown Packe	IS							1 0 41	വ ന ന		m ∞ 0		4 7 4		000	Lioo	13 13 31
Team Packers Packers Browns Packers Packers Packers Packers Packers	Otr Time 1 12:22 1 3:44 2 5:11 2 5:03 3 6:03 4 8:30 4 6:09	9 2 +	Play Do J.Finley E.Lacy 1 B.Cundif M.Crosb B.Cundif J.Nelsor J.Camer J.Boykin	Mero Wein 1 Cost	Play Description (Extra Linley Uot, pass from AF E. Lacy, 1 yd. run (M. Crosby P. B. Cundiff 46 yd. Fleld Goal (1 M. Crosby 26 yd. Fleld Goal (1 B. Cundiff 44 yd. Fleld Goal (1 L. Nelson 1 yd. pass from AF L. Gameron 2 yd. pass from AF L. Bowkin 20 yd. pass from AF	M. (M.) (M.) (M.) Fiel Fiel Sass 1	(Ext from Crost d Gos d Gos d Gos d Gos from from from	A.Ro A.Ro al (12:31) (7-54) A.Ro A.Ro A.Ro	dgers (1117) (1118) (1119) (11419) (11	Play Description (Extra Point) (Drive Info) Liffield 10 Vid. pass from ARodgers (M. Crosby ke Le. Lacy 1 vid. run (M. Crosby kick) (11-56, 5-49) E. Lacy 1 vid. run (M. Crosby kick) (11-56, 5-49) M. Crosby kick) (12-60, 6:25) M. Crosby 2 vid. Field Goal (12-61, 5:08) E. B. Cundiff 44 vid. Field Goal (17-20, 1-45) J. Melson 1 vid. pass from A Rodgers (M. Crosby ki J. Grammer 2 vid. pass from B wedeen (B. Cundiff J. Bowkin 20 vid. pass from A Rodgers (M. Crosby ki J. Bowkin 20 vid. pass from A Rodgers (M. Crosby ki J. Bowkin 20 vid. pass from A Rodgers (M. Crosby ki J. Bowkin 20 vid. pass from A Rodgers (M. Crosby ki J. Bowkin 20 vid. pass from A Rodgers (M. Crosby ki J. Bowkin 20 vid. pass from A Rodgers (M. Crosby ki J. Bowkin 20 vid. pass from A Rodgers (M. Crosby ki J. Bowkin 20 vid. pass from A Rodgers (M. Crosby ki J. Bowkin 20 vid. pass from A Rodgers (M. Crosby ki J. Bowkin 20 vid. pass from A Rodgers (M. Crosby ki J. Bowkin 20 vid. pass from A Rodgers (M. Crosby ki J. Bowkin 20 vid. pass from A Rodgers (M. Crosby ki J. Bowkin 20 vid. pass from A Rodgers (M. Crosby ki J. Bowkin 20 vid. pass from A Rodgers (M. Crosby ki J. Bowkin 20 vid. pass from A Rodgers (M. Crosby ki J. Bowkin 20 vid. pass from A Rodgers (M. Crosby ki J. Bowkin 20 vid. pass from B vid.	Play Description (Extra Point) (Drive Info) Lifeliey 10 v. pass from A Rodgers (M.Crossy kick) (4-40, 1:38) Lundrif 40 v. pass from A Rodgers (M.Crossy kick) (11-66, 5-49) R. Cundrif 46 vd. Field Goal (12-60, 6:25) M.Crossy 29 vd. Field Goal (14-61, 5:08) S. Cundrif 44 vd. Field Goal (12-60, 1:45) I. Nelson 1 vd. pass from A Rodgers (M. Crosby kick) (5-69, 2:39) L. J. Camenor 2 vd. pass from B Weeder (B. Cundrif kick) (7-20, 2:21) L. Boykin 20 vd. pass from A Rodgers (M. Crosby kick) (4-54, 2:22) L. Boykin 20 vd. pass from A Rodgers (M. Crosby kick) (4-54, 2:22)	1:38) 1:38) 1:39) 2:21)						Visitor 0 0 0 0 0 0 0 0 0 0 0 0 0 0 0 0 0 0 0		Home 7 7 14 17 17 17 24 24 31
					GRE	N N	BA) E	FEN	SIVE	GREEN BAY DEFENSIVE STATISTICS	S (official	ja]							
	5	Α.	FFT	رن اک	ş	BH			Int P	٥		Ь	۷	Ę	s	Sck	BH			t PD
J.Lattimore	=	' က	-	 	1-5	0 0		0	 -		.Banjo	2	0	i			 -		0	10
A.Hawk	6	2	0	4		က	0		0-0		M.Hyde	2	0	0			2			0 0
N.Palmer	က	က	0	9	오	_	0		0-0		Rickett.	0	2	0	2		0			0 0
M.Burnett	4	0	0	4		0	0		0-0	_	M.Daniels	-	0	0	-		2			0 0
D.House	က	_	0	4		0	0		Ξ		A.Mulumba	0	-	0	-	0-0	0			0 0
T.Williams	က	-	0	4		0	0		0-0		D.Jones	0	0	0	0		.			0 0
B.Raji	2	2	0	4	오	_	0		0-0		M.Neal	0	0	0	0		.			0 0
M.Jennings	2	_	0	3	9	0	0	0	0-0		S.Shields	0	0	0	0		0 0			0-0
J.Jolly	2	-	2	3	오	0	0	0	0-0		Totals	4	20	က	64 3-	3-16	Ξ	0	+	11 8

	음·	land	Brow	ns	•	(í		Ü	Green Bay Packers	ay Pac	kers	(1	
RUSHING	⋖	₽₽	YDS	AVG	_	ر ت	2	RUSHING		μ	YDS	V	G	ت ا	2	
W.McGahee		=	33	3.5		_∞	0	E.Lacy		22	82		3.7	3	-	
B.Weeden		2	20	10.0		=	0	A.Rodgers		4	12		3.0	2	0	
C.Ogbonnaya		4	15	3.8		6	0	J.Franklin		2	9		3.0	4	0	
F.Whittaker		٠ 2	Ξ,	2.2		_	0	J.Kuhn		-	4	4	4.0	4	0	
M.Gray Total		- 6	7 6	0.7.0	·	7 :	> 0	Total		oc	2		9	Ç.	+	
		2	3	5		=	>	loiai		67	5		9	2	-	
PASSING ATT B.Weeden 42 Total 42	-	CMP YDS 17 149 17 149	SK/YD 3/16 3/16	덕	a e e	z	RT 48.6 48.6	PASSING A.Rodgers Total	ATT C 36 36	CMP YE 25 2 25 2	YDS SK/YD 260 1/7 260 1/7	YD TD 7	93 88 88 88	<u>z</u>	RT 117.8 117.8	
PASS RECEIVING J.Cameron G.Little J.Gordon F.Whittaker D.Bess		0 ~ 4000	YDS 255 49 11	AKG 7.9 7.9 10.5 6.5 5.5	_	Q 2040+	P -0000	PASS RECEIVING J.Boykin J.Finley J.Nelson E.Lacy M.White	5 N	S & & & & + +	703 103 72 42 42 26 9	•	12.9 14.4 8.4 5.2 9.0	LG 39 26 17 7 9	L 000	
		17	149	89.	-	19	-	Total		22	260		10.4	39	o (n	
INTERCEPTIONS	_	ON ON	YDS	AVG	_	တ္	<u>D</u>	INTERCEPTIONS D House	S	9 -	YDS	4	11 0 11 0	5 E	₽ °	
		0	0	0.0		0	0	Total		-	=	= =	11.0	=	0	
PUNTING NO S.Lanning 3 Total 3	>	•	AVG 44.3 44.3	31.7 31.7	₽	N20 	LG 56 56 56	PUNTING T.Masthay Total	9 ~ ~	YDS	AVG 30.0	30.0 30.0	B 0	IN20	35 35 35	
PUNT RETURNS I D.Bess T.Benjamin	<u>8</u> -0	XDS 0	AVG 0.0	50-	_	5 00	٤°°	PUNT RETURNS M.Hyde (t'back)	o O L L	YDS		AVG 18.0 0.0	5-0	5 0 0 0 0 0 0 0 0 0 0 0 0 0 0 0 0 0 0 0	£ °°	
(out of bounds) Returns		00	0.0	0 -		0 0	00	Returns	-	18		18.0	-	18	0	
KICK RETURNS I F.Whittaker T.Benjamin (t'back) Returns	δ ω + α 4	YDS 103 86 0 0 189	AVG 34.3 86.0 0.0 47.3	Ü		5 88 0 88 0 88 0 88	£ 0000	KICK RETURNS J.Franklin J.Kuhn (t'back) Returns	N 2	YDS 26 19 0	•	AVG 26.0 19.0 0.0 22.5	ñ	26 19 0 26 26	₽°°°°	
FUMBLES Fum Q.Groves 0 Total 0	Own Lost	Own Fum Lost Rec Yds 0 0 0 0	at 0 0 0 0 0	Opp FF Rec	7 7 8 0	-	Out TD Bds 0 0 0 0	FUMBLES F M.Hyde Total	UmLc	Own FumLost Rec Yds 1 0 1 0 1 0 1 0	Yds 1	5 00	Opp FF Rec 0 0	Yds T	Out TDBds 0 0	

	Home		Home
Browns F	Packers	Browns	Packers
TOTAL FIRST DOWNS17	56	FGs - PATs had blocked0-0	0-0
By Rushing 5	7	: Net Punting Average31.7	30.0
By Passing9	14	TOTAL RETURN YARDS (not inc. kickoffs) 0	59
By Penalty 3	2	No. and Yards Punt Returns1-0	1-18
THIRD-DOWN EFFICIENCY 7-18-39% 7-13-54%	7-13-54%	No. and Yards Kickoff Returns4-189	2-45
FOURTH-DOWN EFFICIENCY 2-5-40%	%0-0-0	: No. and Yards Interception Returns0-0	-
TOTAL NET YARDS 216	357	PENALTIES Number and Yards12-106	10-97
Total Offensive Plays68	99	FUMBLES Number and Lost0-0	1-0
Average gain per offensive play3.2	5.4	TOUCHDOWNS	4
NET YARDS RUSHING83	104	. Rushing0	-
Total Rushing Plays23	29	. Passing1	က
Average gain per rushing play3.6	3.6	EXTRA POINTS Made-Attempts1-1	4-4
Tackles for a loss-number and yards2-6	2-3	Kicking Made-Attempts1-1	4-4
NET YARDS PASSING133	253	FIELD GOALS Made-Attempts2-2	1-2
Times thrown - yards lost att. to pass 3-16	1-7	RED-ZONE EFFICIENCY	3-4-75%
Gross yards passing149	260	GOAL-TO-GO EFFICIENCY1-2-50%	2-3-67%
PASS ATT-COMP-INT42-17-1	36-25-0	SAFETIES	0
Average gain per pass play3.0	8.9	FINAL SCORE	31
KICKOFFS Number-In EZ-Touchbacks 4-2-1	6-4-2	: TIME OF POSSESSION26:40	33:20
PUNTS Number and Average3-44.3	3-30.0		
Had Blocked0	0		

GREEN BAY 44, MINNESOTA 31

MINNEAPOLIS — Aaron Rodgers has the Green Bay Packers rolling, even without three of his best receivers. There's a powerful running game on his side now, as if Rodgers needed any more help.
Ignoring the injuries around him. Rodgers picked apart what's left of Minnesota's depleted defense by throwing two first-half touchdown passes to Jordy Nelson and guiding the Packers to a 44-31 victory Sunday night.
Missing Randall Cobb, James Jones and Jermichael Finley, Rodgers finished 24 for 29 for 285 yards to help the Packers (5-2) stay in first place

in the NFC North

Christian Ponder's encore went poorly for the Vikings (1-6), who sent out a different starting quarterback for the third straight week. Adrian Peterson gained a quiet 60 yards on 13 carries, Greg Jennings had just one catch against his old team and the Vikings offense counted only three plays in the third quarter as the Packers pulled away in their final game at the Metrodome, now known as Mall of America Field.

Ponder didn't furn the ball love, but he was again out of softs under power in the pocket all night. He finished 14 for 21 for 145 yards against

a defense missing three starting inebackers to injury and added a late to produce annique to make the payoffs. But they needed 199 yards rushing from Peterson and the best game of Ponders but they needed 199 yards rushing from Peterson and the best game. The Wikings, they have been been been been performed and they have been seen in purple. In his last leight games against the Vikings, Rodgers has 22 touchdowns and only three interceptions while competing roughly three quarters of his passes. The Packers have won seven of those Michain Hyde had a punt return for a touchdown for the Packers, who never punted and held the ball for more than two-thirds of the game to counteract Condamentale Patterson's opening 109-yard kidoff return for a touchdown and about a touchdown and about a touchdown and always start and a soone. The Packers shave won 15 of their last 16 games against NEC North teams. The Packers she been pounding the ball, as the leading NEL rockie rusher. Rodgers hasn't had to come up with as many clutch throws with his top targets missing. Lacy and Starks took turns trampling an exhausted Vikings detense, with each guy contributing a touchdown on the ground and the Packers reaching a season-high 182 yards surging. The packers reaching a season-high 182 yards surging when your packers hasn't had the ball and didn't score was the kneel-down at the end of

the game.

OFFICIALS — Referee: Scott Green (19); Umpire: Bruce Stritesky (102); Head Linesman: Tom Stabile (24); Line Judge: Michael Spanier (90); Side Judge: Larry Rose (128); Field Judge: Boris Cheek (41); Back Judge: Scott Helverson (93); Replay Official: Mark Burns

	finnesota Vikings
JPS	
STARTING LINEUPS	
	Green Bay Packers
	Green E

		Green Bay	Packers				Minne	sota Vikir	ıgs
	δ	fense	٥)efer	nse		Offense		Defense
WR	87	J.Nelson		8	B.Raji	WR	81 J.Simpson		96 B.Robison
۱	69	D.Bakhtiari		79	R.Pickett	5	75 M.Kalil		98 L.Guion
FG	7	J.Sitton	RDE	26	J.Jolly	Pe	74 C.Johnson	5	93 K.Williams
ပ	62	E.Dietrich-Smith		96	M.Neal	ပ	65 J.Sullivan		69 J.Allen
RG	20	T.Lang		20	A.Hawk	RG	63 B.Fusco		52 C.Greenway
FI	67	D.Barclay		22	J.Lattimore	R	71 P.Loadholt		50 E.Henderson
世	8	A.Quarless		21	N.Palmer	旦	82 K.Rudolph		55 M.Mitchell
WR	Ξ	J.Boykin		38	T.Williams	WR	15 G.Jennings		21 J.Robinson
89	12	A.Rodgers		37	S.Shields	0B	7 C.Ponder		20 C.Cook
88	27	E.Lacy		42	M.Burnett	里	28 A.Peterson		33 J.Sanford
8	30	J.Kuhn		43	43 M.Jennings	8	42 J.Felton		34 A.Sendejo

24 G CAREEN BAY SUBSTITUTIONS— K 43 M.Jennings
GREEN BAY SUBSTITUTIONS— K 2 M.Crosby, P 8 T.Masthay, WR 10 C.Harper, WR 19 M.White, S 22 J.McMillian, RB 23 J.Franklin, GB 29 C.Hayward, GB 31 D.House, S 32 C.Banio, CB 33 M.Hyde, RB 44 J.Starks, LB 55 A.Mulumba, LB 58 S.Barrington, LS 61 B.Goode, 65 L.Hayward, GB 31 D.House, S 32 C.Banio, CB 33 M.Hyde, RB 44 J.Starks, LB 55 A.Mulumba, LB 58 S.Barrington, LS 61 B.Goode, 65 L.Hayward, GB 31 D.House, LB 59 S.Barrington, LS 61 B.Goode, J. DiD NOT PLAY — OB 9 S.Wallace, INACTIVES — CB 25 J.Nixon, LB 52 C.Matthews, LB 53 N.Perry, LB 59 B.Jones, TE 82 R.Taylor, TE 88 J.Finley, WR 89 J.Jones.

		Total 44 31	Home 7 7 7 7 7 7 110 110 110 110 110 110 110	
		H 00	O 0 0 0 0 0 0 0 0 0 0 0 0 0 0 0 0 0 0 0	
		O	볶 : :	
	(36)		HBD 0 - 0 - 0 - 0 - 0 - 0 - 0 - 0 -	
		4 1€ 4	Sc. 6000000000000000000000000000000000000	
			F18884	
		% ∼0		
			(cial)	
		⊘ ⊡	UDT 1 1 1 1 1 1 1 1 1	
(heecim 0 () cheem)	FIELD GOALS (made () & missed) B.Walsh	-	Play Description (Extra Point) (Drive Info) Chatterson 1992, Kickoff Terum (B.Walstrick) (0-0, 0:13) Chatterson 1992, Kickoff Terum (B.Walstrick) (14-90, 7:24) Microshy 304, Kickoff Terum (B.Walstrick) (14-90, 7:24) Microshy 304, Kickoff Terum (B.Walstrick) (14-25, 5:24) Microshy 304, Field Goal (14-22, 5:24) A.Peterson 8 yu. m. (B.Walstrick) (8-77, 1:26) Charmf 139, Unn (B.Walstrick) (8-77, 1:26) Charmf 139, Unn (B.Walstrick) (5-73, 1:29) Charmf 139, Unn (B.Walstrick) (5-73, 1:29) Charmf 139, Unn (B.Walstrick) (5-73, 1:29) Chonder 19 yd. run (B.Walstrick) (5-73, 1:29) O 0 0 0 0 0 0 0 0 0 0 0 0 0 0 0 0 0 0	
9	2		Display (B. Wurth (B. Warth (B. Wart	
Š	Š		Play Description (Extra Point) (Driva CPatterson 1109 ¼t (kkodr) fratum (B/Mals) (Patterson 11 ut, pass from A Hodgers (M.C. M.Crosby 20) qt. Field Gard (11-70, 824). Makash 38 yd. Field Gard (11-70, 824). Mydrash 39 yd. Field Gard (11-70, 824). Mydrash 39 yd. Field Gard (11-70, 824). Mydrash 39 yd. Field Gard (10-83, 824). McCrosby 20 yd. Field Gard (10-83, 828). LStark 25 yd. rum (M.Crosby kick) (5-50, 824). McCrosby 20 yd. Field Gard (10-83, 828). TGenhaft 13 yd. run (Bwash kick) (5-73, 828). GREEN BAY DEFENSIV CPONDER 19 yd. run (Bwash kick) (5-73, 826). GREEN BAY DEFENSIV LT 380 QBH FF FR INT PD 1 3 0-0 0 0 0 0 0 0 0 0 0 0 0 0 0 0 0 0 0	
1	בר ב		xxtra likefi rekefi rek	
_	L		Deficion (E) 09 yd. kto 09 yd. Fled (d. Fled Cd.	
			109 y 109	
	(45)	(0	Play Description (Extra CPatra CPat	
	(30) (20) (45)	Green Bay Packers Minnesota Vikings	Palay N. Crown Cr	
	(30	3ay P	F	
ġ		reen E innes	144474 10:29 3:38	
		ō≥	000000844444	
J. IIIIGy, WIN 09 J.JUIIGS	M.Crosby	VISITOR: HOME:	Teem Vikings Packers Packers Packers Packers Packers Vikings Packers P	,

	ľ	areen	Green Bay Packers	acker	s			_		[dinnes	Minnesota Vikings	ngs			
RUSHING		¥Τ	ΛD		AVG	5		ᆮ	RUSHING		ATT	YDS	AVG	_	re Pe	2
E.Lacy		59	٠,	94	3.2	17		-	A.Peterson		13	9	4.6		17	-
J.Starks		7	~,	22	8.1	25t	_	-	C.Ponder		2	38	7.6		191	-
A.Rodgers		9		31	5.2	14	_	0	T.Gerhart		-	13	13.0	_	13t	-
Total		42	~~	182	4.3	25		2	Total		19	11	5.8		191	က
PASSING AT A.Rodgers Total	ATT C 29 29	CMP Y 24 24	YDS SI 285 285	SK/YD 2/3 2/3	2 7 2 2 7 2	LG 76t 76t	IN RT 0 130.6 0 130.6	RT 0.0.6	PASSING A C.Ponder Total	ATT C 21 21	CMP YE	YDS SK/YD 145 3/13 145 3/13	3 0 TD	_ 5	<u>z</u>	BT 86.4 86.4
PASS RECEIVING J.Nelson J.Boykin M.White E.Lacy A.Quarless J.Kuhn	(5	0 ∠ 2 2 4 2 1 −	YDS 123 35 35 13 7	~	AVA 17.6 17.8 7.0 7.0 7.0 7.0	76t 76t 157 15 9 8		P ~00000	PASS RECEIVING K.Rudolph A.Peterson C.Patterson T.Gerhart J.Simpson G.Jennings J.Carlson	<u>o</u>	δ 4 ω00	708 23 26 26 15 18 18 3	AVA 12:8 7:7 7:5 18:0 9:0 3:0		2 75575800	P 0000000
Total		24	28	285	11.9	76t		2	Total		4	145	10.4		8	0
INTERCEPTIONS		8	YDS		AVG	LG		P	INTERCEPTIONS	S	9	YDS	AVG		ار ا	Ð
Total		0		0	0.0	0	_	0	Total		0	0	0.0	_	0	0
PUNTING	Q.	YDS	AVG		NET TE	E E	N20	LG	PUNTING	ŏ.	YDS /	AVG	NET	B <	IN20	5
Total	0	0	0.0		0.0	0	0	0	Total	1 4	186	46.5	23.3	00		23
PUNT RETURNS M.Hyde (downed)	8 2 2		YDS	AVG 46.5 0.0	500	1 6	93t 0	6 -0	PUNT RETURNS	9	YDS	AVG	_	ည	P _G	5
Returns	2		93	46.5	0	6	93t	-	Returns	0	0	0.0	0	0	0	0
KICK RETURNS J.Franklin (downed) (t'back) Returns	80-00		34 x 0 0 0 0 34 34 34 34 34 34 34 34 34 34 34 34 34	AVG 17.0 0.0 0.0 17.0	50000	٦	2 ≈ 0 0 ≈	٥٥٥٥	KICK RETURNS C.Patterson T.Gerhart (t'back) Returns	8 1 2 2 9 9 9	YDS 228 19 0 247	AVG 3 45.6 19.0 0.0 41.2	Q 00 0 0 0	0 0000	109t 1901 0 109t	6-00-
FUMBLES Fu	M.	Own ost Rec	Own Fum Lost Rec Yds	2	Opp FF Rec	p c Yds	₽	Out	FUMBLES FL	um Lo	Own Fum Lost Rec Yds	Yds TD	世		Yds TC	Out TDBds
Total	0	0	0 0	0	0	0	0 0	0	Total	0	0 0	0	0 0	0	0	0 0

Visitor	Home	Visitor	Home
Packers	Vikings	: Packers	Vikings
TOTAL FIRST DOWNS26	15	FGs - PATs had blocked0-0	0-0
By Rushing	2	: Net Punting Average	23.3
By Passing13	7	TOTAL RETURN YARDS (not inc. kickoffs) 93	0
By Penalty 2	က	: No. and Yards Punt Returns2-93	0-0
THIRD-DOWN EFFICIENCY13-18-72%	2-8-25%	No. and Yards Kickoff Returns2-34	6-247
FOURTH-DOWN EFFICIENCY 2-2-100%	%0-0-0	No. and Yards Interception Returns0-0	0-0
TOTAL NET YARDS464	243	: PENALTIES Number and Yards6-120	7-46
Total Offensive Plays73	43	FUMBLES Number and Lost0-0	0-0
Average gain per offensive play6.4	2.7	: TOUCHDOWNS	4
NET YARDS RUSHING 182	==	. Rushing	က
Total Rushing Plays42	19	Passing2	0
Average gain per rushing play4.3	2.8	: Punt Returns1	0
Tackles for a loss-number and yards6-14	0-0	Kickoff Returns	-
NET YARDS PASSING282	132	EXTRA POINTS Made-Attempts5-5	4-4
Times thrown - yards lost att. to pass 2-3	3-13	Kicking Made-Attempts5-5	4-4
Gross yards passing 285	145	FIELD GOALS Made-Attempts3-3	-
PASS ATT-COMP-INT29-24-0	21-14-0	: RED-ZONE EFFICIENCY 2-4-50%	3-4-75%
Average gain per pass play9.1	5.5	GOAL-TO-GO EFFICIENCY 1-2-50%	%0-0-0
KICKOFFS Number-In EZ-Touchbacks 9-8-3	6-4-2	SAFETIES	0
PUNTS Number and Average0-0.0	4-46.5	FINAL SCORE 44	3
Had Blocked0	0	TIME OF POSSESSION40:54	19:06

GREEN BAY, Wis. -- Josh McCown, playing in place of the injured Jay Cutler, threw for two touchdowns Monday night as the Bears won 27-20 and ended a six-game skid to their NFC North rivals. The loss snapped Green Bay's four-game winning streak, but the far larger concern is the health of Aaron Rodgers, who hurt his left (non-throwing) shoulder when he was sacked on the first series by Shea McClellin.

Rodgers took a few warm-up throws with backup Seneca Wallace but, after being examined by medical staff, ran into the Green Bay locker room augusts, soon and in influence through the third number, when he are how man the field in sweets.

He wasn't seen again until midway through the third quarter, when he came back onto the field in sweats.

Alshon Jeffery had five catches for 60 yards, including a 6-yard grab for the go-ahead touchdown at the end of the third quarter. Brandon Marshall, largely shut down in two games against Green Bay last year, had seven catches for 107 yards and a score. Matt Forfe ran for 125 yards and a TD, and also had 54 yards receiving for the Bears, who pulled into a three-way tie for first in the NFC North with Green Bay and Detroit. All are 5-3.

The loss spoiled another big night by Green Bay rookie Eddie Lacy, who ran for 150 yards and a touchdown.

With the 2011 NFL MVP almost as durable as predecessor Brett Favre -- Rodgers hasn't missed a game due to injury since Dec. 19, 2010 -- the

backup quarterback has been little more than an afferthought in Green Bay.

But as the Bears know all too well, insurance policies are worth every penny when you need them.

After a series of forgettable backups under Lovie Smith — Caleb Hanie or Jonathan Quinn, anyone? — the Bears signed McCown when Cutler was hurt two years ago. He played well enough then to stick around, and his familiarity with his receivers and coach Marc Trestman's system was evident. McCown may not have been dazzling, going 22 for 41 for 272 yards. But he mixed his passes effectively to Marshall, Jeffery and Forté, and Forté ran roughshod on the Green Bay defense.

Wallace hadn't played a game since the 2011 season finale, and the rust was evident. He was intercepted on his very first series by Julius Peppers and was sacked twice, once by Peppers and once by McClellin. The Packers had a second-and-goal from the Bears 5 late in the third quarter and were forced to settle for Mason Crosby's 23-yard field goal after Wallace overthrew James Jones and Andrew Quarless, Green Bay would get no further than the Bears' 39 the rest of the game.

nan the Bears' 39 the rest of the game.

OFFICIALS
— Referee: Walt Anderson (66); Umpire: Jeff Rice (44); Head Linesman: Steve Stelljes (22); Line Judge: Byron Boston (18); Side Judge: Michael Banks (72); Field Judge: Buddy Horton (82); Rack Judge: Blily Smith (2); Replay Official: Mike Wimmer

STARTING LINEUPS

Green Bay Packers			¥	LOLB	BLB	MLB	ROLB	CCB	RCB	SS	S	CB
	Offens	J.Nelson	J.Boyki	D.Bakht	J.Sitton	E.Dietri	T.Lang	D.Barcl	A.Quarl	J.Jones	A.Rodg	E.Lacv
		87	Ξ	69	7	62	2	9	∞	88	7	27
		WR	WR	L	P	ပ	RG	RT	世	WR	QB	BB
	fense	9 S.McClellin	8 C.Wootton	2 S.Paea	0 J.Peppers	7 J.Bostic	0 Ja.Anderson	6 T.Jennings	3 C.Tillman	1 M.Wright	7 C.Conte	1 LFrev
		99 S.McClellin										
		ш	DI	IN	뿚	MLB	SLB	CB	RCB	SS	S	CB
Chicago Bears			DI	IN	뿚	MLB	SLB	CB	RCB	SS	S	CB

		Total 27 20	5 000000000000000000000000000000000000	2884		8	0	0	0	0	_	0	0	0	0	7	
		입	Home Scoto				9	0-0	0-0	0-0	0-0	0-0	0-0	0-0	0-0	2	
		b 000	Visitor 0 7 7 14 14 17	. 24		뜐	0	0	0	0	0	0	0	0	0	0	
	9		Visit :			出	0	0	0	0	0	0	0	0	0	0	
	(30) (23)	4 ∞0				QBH	-	0	-	-	0	0	-	0	0	6	
•	(3	4117				Sck	9	9	7	9	9	9	9	9	9	Ξ	
						Ħ	က	2	2	2	-	-	-	-	-	83	
		8 ⊌ 70			_	틴	-	0	0	0	0	0	0	0	0	က	
•					cial	۷	0	0	0	2	0	-	-	-	-	24	
		u 100	: : (9		(official)	5	က	2	2	0	-	0	0	0	0	29	
	FIELD GOALS (made () & missed) M.Crosby	100	Play Description (Extra Point) (Drive Info) M.Crosby 30 yd, Fleid Goda (B-68, 23.86) B.Marshall 23 vd. pass from J.McCown (B.could kick) (8-71, 2.36) J.Starks 32 yd. run (M.Crosby kick) (1-32, 0:07) M.Forfe 1 vd. run (R.Guold kick) (6-6, 3:36) R.Gunld 24 vd. Fleid Goal (12-93, 4:16)	un (M.Crosby kick) (2-57, 0:53) yd: Heid Goal (10-46, 419) pass from J.McCown (R.Gould kick) (7-47, 2:38). I. Field Goal (18-80, 8:58)	GREEN BAY DEFENSIVE STATISTICS (B.Raji	D.House	D.Jones	J.Jolly	M.Hyde	J.Bush	M.Daniels	J.McMillian	A.Mulumba	Totals	
	S.		. 36) . 36) . 36) . 36) . 36)	4:19) (8:19)	S	ő	-	0	-	0	2	0	0	0	2	0	0
	30AI		oint) -68, 2 -68, 2 -1 McCo -93, (6- -93, 4	E. Lacy 1 yd., 7mn (M. Crosby kick) (2-57, 0 M. Crosby 23 yd. Field Goal (10-46, 4:19) A. Jeffery 6 yd. pass from J. McCown (R. C R. Gould 27 yd. Field Goal (18-80, 8:58)	H	Ħ	0-0	0-0	0-0	0-0	0-0	0-0	0-0	0-0	0-0	0-0	0-0
			oal (8 oal (8 rom , rosb) uld kii	sby ki	γ	딾	0	0	0	0	0	0	0	0	0	0	0
i			ass fass fass fass fass fass fass fass	for Go	8	H	0	0	0	0	0	0	0	0	0	0	0
			Play Description (Extra Point M.Crosby 30 yd. Field Goal (8-68, B. Marshall 23 yd. Pield Goal (M.Crosby kick J.Starks 32 yd. run (M.Crosby kick M.Croft 1 yd. run (M.Gould kick) (M.Gould yd. yd. run (M.Gould kick) (M. Gould yd. yd. Field Goal (12-83)	E.Lacy 1 yd. run (M.Crosby kick M.Crosby 23 yd. Field Goal (10-4 A.Jeffery 6 yd. pass from J.McC R.Gould 27 yd. Field Goal (18-80	Ē	Sck QBH FF	0	0	0	-	0	2	0	0	-	-	0
	_		all 23 you 1 yd.	E.Lacy 1 yd. ri M.Crosby 23 y A.Jeffery 6 yd. R.Gould 27 yd	R	Sck	9	0-0	0-0	0-0	0-0	0-0	0-0	0-0	9	0-0	0-0
	(24) (27)	ers	M.Crosb Marshall. Starks M.Forté	acy 1 Crost effer		Ħ	Ξ	10	6	7	9	9	2	4	4	4	က
	(24)	Chicago Bears Green Bay Packers	B.N.S.	RAME		틴	-	0	0	-	0	0	0	0	0	0	0
		go B n Bay	2 88890	0-0-0		Δ	4	2	2	-	2	က	0	-	-	2	0
		Chica	12:24 9:48 3:38 9:26 0:00	0.28.33		5	7	œ	7	9	4	က	2	က	က	2	က
			Q	1www4		_											
	R.Gould	VISITOR: HOME:	Team Packers Bears Packers Bears Bears	Packers Packers Bears Bears			M.Burnett	A.Hawk	C.Hayward	N.Palmer	T.Williams	M.Neal	M.Jennings	R.Pickett	S.Shields	B.Jones	J.Lattimore

0000-000

ç	۰ م		_ <	>	2	⊢ 4 °	0 00	6 000000	6	0	LG	52	<u>e</u> <	00	0	٥ م	000	0 0	# # 0 -
٠	-					53.4	93.0 57.8	-	_		ى ∟	4,0	-			-			Out TDBds
	ៗ :	26	321	n	99	Z − ○	-	27 27 17 18 27 27	ار و	0	IN20 4	4	٦ 5	0	12	LG E	12 2	3 0	Yds 1
	_					LG	27				B 0	0	() (0 0	2	() (000		
S	AVG.	0.0	9.0	9. O.	6.9	P o o	00	AVG 6.8 16.8 17.0 15.0 11.8	AVG	0.0	NET 37.8	37.8	S.	• •		ဥ္			Opp FF Rec
ě		0		n	66	SK/YD 4/25	5/28		S	0	Zω	'n	AVG	0.0	0.9	AVG SF O	12.0	20.7	P 0 0
ay Pg	2 :	150	4		5			YDS 34 67 67 17 15	YDS		AVG 41.7	41.7				•			∀ds 0
표 등 :	ΑΠ	22	۰ م	-	53	>	12 1	8 245	9	0	YDS 250	250	YDS	20	12	YDS	3 22 0	62 0	Own Fum Lost Rec Yds
ອ້	•					CMP					•	6 2	9 °	7 -	2	9 °	v — c	νm	Lost
						ATT 19	21	NING	SNC		9 ⁹	•							Fur
	5			•		o .	_	PASS RECEIVING A. Quarless J. Melson J. Johnes M. White Total	NTERCEPTIONS		(5 ~		PUNT RETURNS			TURNS			ε
1	RUSHING	Ş .	J.Starks	anna	_	PASSING S.Wallace	siagni 	PASS RE A.Quarless J.Nelson J.Jones J.Boykin M.White	ERCI	_	PUNTING F.Masthay	=	PUNT RI	downed)	Returns	KICK RE	C.Banjo	(t back) Returns	FUMBLES J.Jones J.Starks
	2 :	E.Lacy	7.01	č č	Total	S.W.	Total	PAS A.Qua J.Neli J.Boy M.Wf Total	Ĭ	Total	₽≒	Total	<u>D</u> =	(do.1	Retu	X Z	C.B	Retu	FUMBI J.Jones J.Starks
Ę	2	- 0	0 0	0	-			00000	•	_									
						≒ □	7.	F	50		2 & c	45	E c	000	0	P o	>	0	ds o
						A BT	7.06 (F	۲	,	_	2 45	•			F			Out TD Bds
-	<u>5</u> !	7	D C	7 T	20	Z 0	0	23t 23t 16 16 17 17 17 17 17 17 17 17 17 17 17 17 17	LG 14	4	1N20 LG	2 45	LG TD			LG TD		29 0	Out Vds TD Bds 0 0 0 0 0 0
						LG IN RT 33 0 90.7		LG 234 16 16 27 27 33 33 33 33 33 33 33 33 33 33 33 33 33	L G			0 2 45	[2	300	23	5 6	67		Yds TD 0 0
				1.0		TD LG IN 2 33 0	0	F	-		TB IN20	0 0	FC LG	300	2 23	FC LG	68	0 29	200
	AVG	5.2		1.0	5.2	TD LG IN 2 33 0	33 0	AVG LG TI 15.3 23t 12.0 16 10.8 33 9.0 27 15.0 15 12.4 33	AVG LG		33.0 0 2	33.0 0 2	[2	300	2 23	5 6	68	29	Opp TD FF Rec Yds TD 0 1 0 0 0 0 1 0 0 0
	AVG.	5.2	3.6	1.0		SKYVD TD LG IN 1/1 2 33 0	1/1 2 33 0	AVG LG 71 15.3 23t 12.0 16 10.8 33 90 27 15.0 15	L G		TB IN20	0 0	AVG FC LG	0.00	23.0 2 23	AVG FC LG	67 0 6.77	22.5 0 29	Opp TD FF Rec Yds TD 0 1 0 0 0 0 1 0 0 0
ago Bears	YDS AVG	5.2	3.6	1.0	5.2	SKYVD TD LG IN 1/1 2 33 0	2 33 0	AVG LG TI 15.3 23t 12.0 16 10.8 33 9.0 27 15.0 15 12.4 33	AVG LG		AVG NET TB IN20 42.0 33.0 0 2	35.0 33.0 0 2	FC LG	0.00	23.0 2 23	FC LG	67 0 6.77	0 29	Opp TD FF Rec Yds TD 0 1 0 0 0 0 1 0 0 0
ago Bears	YDS AVG	125 5.2	3.6	1.0	171 5.2	CMP YDS SK/YD TD LG IN 22 272 1/1 2 33 0	22 272 1/1 2 33 0	NO YDS AVG LG TI 7 107 15.3 231 5 60 10.8 33 4 8 9.0 27 1 15 12.4 33 22 272 12.4 33	YDS AVG LG		YDS AVG NET TB IN20 210 42.0 33.0 0 2	35.0 33.0 0 2	AVG FC LG	0.00	23.0 2 23	AVG FC LG	67 0 6.77	22.5 0 29	Opp TD FF Rec Yds TD 0 1 0 0 0 0 1 0 0 0
ago Bears	YDS AVG	125 5.2	3.6	1.0	171 5.2	SKYVD TD LG IN 1/1 2 33 0	272 1/1 2 33 0	NO YDS AVG LG TI 7 107 15.3 231 5 60 10.8 33 4 8 9.0 27 1 15 12.4 33 22 272 12.4 33	NO YDS AVG LG		AVG NET TB IN20 42.0 33.0 0 2	210 35.0 33.0 0 2	NO YDS AVG FC LG	20.02 0 0 0 0 0 0 0 0 0 0 0 0 0 0 0 0 0	1 23 23.0 2 23	NO YDS AVG FC LG	67 0 6.77	90 22.5 0 29	Own Opp Lost Rec Yds TD FF Rec Yds TD 0 0 0 1 0 0 0 0 0 0 1 0 0 0
Chicago Bears	ATT YDS AVG	125 5.2	1 20 300	1 1.0	33 171 5.2	ATT CMP YDS SK/YD TD LG IN 41 22 272 1/1 2 33 0	22 272 1/1 2 33 0	ECEIVING NO YDS AVG LG TI 7 107 153 231 6 01 120 16 5 54 108 33 1 1 15 150 27 22 272 12.4 33	PTIONS NO YDS AVG LG	1 14 14.0	NO YDS AVG NET TB IN20 5 210 42.0 33.0 0 2	6 210 35.0 33.0 0 2	NO YDS AVG FC LG	1 0 0.0 0 0 0 0 0 0 0 0 0 0 0 0 0 0 0 0	1 23 23.0 2 23	NO YDS AVG FC LG	67 0 6.77	90 22.5 0 29	Own Opp S FumLost Rec Yds TD FF Rec Yds TD 0 0 0 0 0 0 0 0 0 0 0 0 0 0 0 0 0 0 0
Chicago Bears	AG AIT YDS AVG	24 125 5.2	3.6	1 1.0	33 171 5.2	CMP YDS SK/YD TD LG IN 22 272 1/1 2 33 0	22 272 1/1 2 33 0	YDS AVG LG TI 107 15.3 231 60 16.3 16 54 10.8 33 36 90 27 15 15.0 15.0 272 12.4 33	YDS AVG LG	1 14 14.0	YDS AVG NET TB IN20 210 42.0 33.0 0 2	6 210 35.0 33.0 0 2	YDS AVG FC LG	1 0 0.0 0 0 0 0 0 0 0 0 0 0 0 0 0 0 0 0	1 23 23.0 2 23	YDS AVG FC LG	67 O C.Y.Y. OG t	90 22.5 0 29	Opp TD FF Rec Yds TD 0 1 0 0 0 0 1 0 0 0

		_	
Visitor	Home	Visitor	Home
Bears	Packers	Bears	Packers
TOTAL FIRST DOWNS25	17	FGs - PATs had blocked	0-0
By Rushing	6	Net Punting Average33.0	37.8
By Passing	9	TOTAL RETURN YARDS (not inc. kickoffs) 37	12
By Penalty	2	No. and Yards Punt Returns1-23	2-12
THIRD-DOWN EFFICIENCY 6-14-43%	1-9-11%	No. and Yards Kickoff Returns4-90	3-62
FOURTH-DOWN EFFICIENCY 1-1-100%	%0-0-0	No. and Yards Interception Returns1-14	0-0
TOTAL NET YARDS 442	312	PENALTIES Number and Yards4-45	0-0
Total Offensive Plays75	22	FUMBLES Number and Lost0-0	2-0
Average gain per offensive play5.9	5.7	TOUCHDOWNS	2
NET YARDS RUSHING 171	199	Rushing1	2
Total Rushing Plays	53	Passing	0
Average gain per rushing play5.2	6.9	EXTRA POINTS Made-Attempts3-3	2-2
Tackles for a loss-number and yards2-3	3-5	Kicking Made-Attempts3-3	2-5
NET YARDS PASSING271	113	FIELD GOALS Made-Attempts2-2	2-5
Times thrown - yards lost att. to pass 1-1	5-28	RED-ZONE EFFICIENCY 2-4-50%	1-3-33%
Gross yards passing272	141	GOAL-TO-GO EFFICIENCY	1-2-50%
PASS ATT-COMP-INT41-22-0	21-12-1	SAFETIES	0
Average gain per pass play 6.5	4.3	FINAL SCORE	20
KICKOFFS Number-In EZ-Touchbacks5-4-2	5-4-0	TIME OF POSSESSION33:09	26:51
PUNTS Number and Average6-35.0	6-41.7		
Had Blocked1	0		

GREEN BAY, Wis. -- A week after tying the NFL record by passing for seven touchdowns, Nick Foles connected for three long scores and Philadelphia pulled away for a 27-13 victory Sunday over the injury-ravaged Green Bay Packers.

Philadelphia's 17-point third quarter handed Green Bay its first back-to-back home losses since 2008, Aaron Rodgers' first season as the starter. It was the worst home loss for the Packers since falling 38-10 to the New York Jets on Dec. 3, 2006.

The Eagles improved to 5-5, with all of their victories coming away from Philly. They won a test of attrition at Lambeau Field on Sunday

The undermanned Packers (5-4) played most of the day with third-string quarterback Scott Tolzien. Rodgers is out with a left collarbone injury, and backup Seneca Wallace left after the first series with a groin injury. Tolzien played well considering he just was signed off the practice squad this week. He finished 24 of 39 for 280 yards with a touchdown

and two interceptions.

Foles finished 12 for 18 for 228 yards and the three scores - a 55-yarder to DeSean Jackson and touchdowns of 45 and 32 yards to Riley Cooper. Foles still hasn't thrown an interception this season.

LeSean McCoy finished with 155 yards on 25 carries, the second straight week that Green Bay's run defense had allowed a 100-yard rusher. McCoy softened the Packers with runs of 9 and 25 yards on the Eagles' first series of the second half before Foles found Cooper

the goal line on his 45-yarder after being untouched on the ground, then working his way free toward the left sideline after Morgan Burnett slipped for the 32-yard score to make it 27-10 with 10 seconds left in the third quarter. The strong-armed Foles exposed Green Bay's secondary in the second half. Cooper was wide open on both of his scores, rolling over for the 45-yard score and a 17-3 lead.

Whether it's Lambeau or Oakland Coliseum, the Eagles succeed on the road (5-1). The only blemish was a 52-20 loss in Denver. They're still squarely in the race in the mediocre NFC East. Tolzien, who played college ball at Wisconsin, seemed at ease. He zipped a 22-yard pass to Brandon Bostick with 3:22 left in the third quarter to cut the Eagles' lead to 20-10. The Eagles answered on their next drive with the second of Cooper's two scoring catches.

Tolzien's biggest mistake came early in the second quarter, when he marched the Packers from their own 18-yard line into the red zone, only to be intercepted by Brandon Boykin in the end zone on an underthrown ball to Jordy Nelson. At the time, the Eagles only were

OFFICIALS — Referee: Mike Carey (94); Umpire: Chad Brown (31); Head Linesman: Mark Baltz (26); Line Judge: Tim Podraza (47); Side Judge: Doug Rosenbaum (67); Field Judge: Mike Weir (50); Back Judge: Billy Smith (2); Replay Official: Dale Hamer

				STARTING LINEUPS			
iladelphia Eagles	Eagle	Se				Green Bay	Bay
		Defense	nse			Offense	
er	LDE	72	C.Thornton	WR	87	J.Nelson	_
s	F	96	B.Logan	h	69	D.Bakhtiari	_
.s	RDE	91	91 F.Cox	PT	7	71 J.Sitton	_

		Philadelphia Facles	Faciles					Green Bay Packers	v Packer	ď		
	Ö	fense		efer	Se			Offense		Def	ense	
WR	4	14 R.Cooper	LDE	72	72 C.Thornton		87	87 J.Nelson		06	90 B.Raji	
느	7	J.Peters	N	96	B.Logan	۱	69	D.Bakhtiari	F	6/	R.Pickett	
Pe	69	E.Mathis	RDE	91	F.Cox		7	J.Sitton		96	M.Neal	
ပ	62	J.Kelce	LOLB	86	C.Barwin		62	E.Dietrich-Smith		50	A.Hawk	
RG	79	T.Herremans	ILB	29	D.Ryans		20	T.Lang		59	B.Jones	
RT	65	L.Johnson	EB	92	M.Kendricks		29	D.Barclay		52	C.Matthews	
旦	87	B.Celek	ROLB	28	T.Cole		=	J.Boykin		38	T.Williams	
WR	8	J.Avant	LCB	21	R.Carmichael		68	J.Jones		37	S.Shields	
WR	유	D.Jackson	RCB	56	C.Williams		6	S.Wallace		42	M.Burnett	
OB B	6	N.Foles	SS	59	N.Allen		27	E.Lacy		43	M.Jennings	
BB	25	McCov	S	28	F Wolff		30	.l Kirhn		50	C. Havward	

GREEN BAY SUBSTITUTIONS— K 2 M.Crosby, P 8 T.Masthay, QB 16 S.Tolzien, WR 19 M.White, S 22 J.McMillian, RB 23 J.Franklin, CB 24 J.Bats, B 31 H.Deluces, S 24 C.Banjo, GB 33 M.Hyde, R8 44 J.Starks, LB 51 R.Pamer, LB 53 M.Franklin, CB 18 G.Codel, G 65 L.Taylor, T 41 M.Newhouse, DF 76 M.Daniels, TE 81 A. Quarless, TE 82 R.Taylor, TE 85 J.Stoneburner, TE 86 B.Bostick, DE 95 D.Jones, OT 97 J.Jolly. MACTIVES—WR 10 C.Harper, QB 12 A.Rodgers, CB 25 J.Nixon, LB 55 A.Mullumba, T78 D.Sherrod, DE 93 J.Boyd, DE 98 C.Wilson.

				•			H	בַּ	30AL	S	FIELD GOALS (made () & missed)										
A.Henery		.,	39WL (25) (41)	(25)	(41)						M.Crosby	_			53	53RU 42WR (26) (35)	WR (2	6) (3	2)		
VISITOR: HOME:	Phila Gree	idelp n Ba	Philadelphia Eagles Green Bay Packers	igles kers							1-0	വ ന ന		ω¦⊏ ∽		400	4 10 €	O	H 00	Tota 27	3.4
Team	i i	me		av [Descri	ptior	(Ex	tra F	oint)	Öri	Play Description (Extra Point) (Drive Info)							Visitor		Home	a)
Eagles		5:57		ack	son 55	yd. p	ass fr	rom N	I.Foles	A P	D.Jackson 55 yd. pass from N.Foles (A.Henery kick) (2-57, 0:25)	5)	-	-	:	:	:	: '	~		
Eagles	2.5	20		Cros	A.Henery 25 yd. Fleid Goal (9-50, 1:38) M Croshy 26 yd. Field Goal (9-72, 1:14)	2 E	30 GG	9 lec	-79, -	. (4 4 . (4									20	⊃ m	- m
Eagles		12		300D	er 45 v	d. pa	iss fro	m.	Foles	(A.Hc	R.Cooper 45 vd. pass from N.Foles (A.Henery kick) (3-84, 0:51)				:		:	:	17	(,)	<u></u>
Eagles		28		Henė	iry 41 ý	d. Fi	og pi	al (5-	21, 1:	.39)			-	-	:	:	:	:	50	.,	m
Packers		52		30sti	ck 22 y	/d. pa	uss fro	om S.	Tolzie	Ē.	Crosby kick) (7-86, 4:	(90	:	-	:	:	:	:	20	Ξ:	_
Eagles		0		Coop	er 32)	/d. pa	ass fro	J. N.	Foles	Y Y	enery kick) (7-80, 3:12		1	-	:	-	:	:	27	2	_
Packers		13	Ξ	Cros	sby 35	yd. Fi	eld G	oal (8	Field Goal (8-54, 2:51)	.51)			:	-	:	:	:	1	/7		n
					GR	EE	NB/	\ \Y ⊑	EE	SNS	GREEN BAY DEFENSIVE STATISTICS		(official)	~							
	5	۷	틴	H		QBH FF	비	띮	Int PD	입		5	۷	臣	Ħ		QBH FF			nt PD	0
A.Hawk	∞	2	2	10	0-0	0	0	0	0-0	0	N.Palmer	က	0	0	က	0-0	0		0	0-0	0
S.Shields	7	0	0	7	0-0	0	0	0	0-0	0	C.Matthews	-	2	0	က	9	0	0	0	으	0
B.Jones	9	-	0	7	0-0	0	0	0	0-0	0	J.Jolly	-	-	-	2	9	0	0	0	으	0
T.Williams	9	-	-	7	0.5-4.5	0	-	-	0-0	0	N.Perry	-	-	0	2	9	0	0	0		0
M.Jennings	2	0	0	2	0-0	0	0	0	0-0	0	C.Hayward	0	2	0	2	9	0	0	0		0
M.Burnett	က	-	0	4	0-0	0	0	0	0-0	0	C.Banjo	_	0	0	-	9	0	0	0	_	0
D.Jones	က	-	2	4	2-8	2	0	0	0-0	0	D.House	-	0	0	-	0-0	0	0	0	_	0
M.Daniels	-	က	-	4	0.5-4.5	2	0	0	0-0	0	Totals	20	15	7	65 3	-17	4	-	_	오	0
M.Neal	က	0	0	က	0-0	0	0	0	0-0	0											

Philadelph	ia Eagles	'			ē ē			
	⋖	ر דם	FLISCH	∀	γDS γ	AVG	ត្ន	₽ °
L:McCoy 23	38 4.8		C.Lauy S.Tolzien	7	2 5	0.0	- 6	o c
			J.Starks	- 4	വ		<u>n</u> m	0
			J.Kuhn	-	2	2.0	2	0
ļ	5.5			က	66	3.3		0
NG ATT CMP Y	S	N 4	₅	CMP	SK/YD	_	Z °	H 2
N.FUIES 10 12 220	0/1/0	0.149.3	S Wallace	5 5 25	5 70	13 0	V C	70.5
Total 18 12 228	3/17 3 55t	0 149.3		29	1/8			5.5
ON.	_	LG TD	PASS RECEIVING	ž		١٧G	rg	욘
D.Jackson 4	20.0		J.Boykin		112	14.0	36	00
	25 12.5		J.Jones			1.0	350	0
	100	100	B.Bostick	က		14.0	22t	- 0
L.McCov	0.7 9	00	J.Kuhn	78	-2	2.0	20	00
			J.Starks	•		0.6	o 0	0
			M.Wnite	-,		0.0	ກຸດ	0
			R.Tavlor				04	0
12	228 19.0	55t 3	Total	29			36	_
EPTIONS NO	YDS AVG	LG TD	INTERCEPTIONS				ر ا	P
B.Boykin								
D.Ryalis	0.01	200	- H	c	c	0	c	c
7	4.5.0			9	>	>.	> !	۰ (
NO YDS		INZO LG	_	ร		<u>n</u> <	NZO T	<u>ت</u> ت
D.30nes 2 77 36	38.5 37.5 0	1 - 4	Total	96 6	48.0 48.0			- 12
T DETIIDNE NO VD	\$	F	DINT DETIIONS	֝֞֞֝֝֟֝֝֟֝֟֝ ֚	2//			£
2 ~			M Hvde		2 0	> د	, ,	⊃ כ
· -	0.0		(downed)			0 0	1 C	o
Returns 0 0	0.0		Returns A	1 2		0	2 0	0
KICK RETURNS NO YDS		F	KICK RETURNS	SOY ON	٩	Ü	<u>.</u>	£
-	10.0		M.Hyde) O	27	0
n 1			(t'back)	2 0		0	0	0
5	0.0	0						
Returns 2 10		10 0	Returns	4 69	17.3	0	27	0
Own	ddO			Own				Out
FUMBLES Fum Lost Rec Yds	TD FF Rec	Yds TDBds	ES	Bec -	Yds TD	FF Rec Y	F	sps <
- 0	0 -	0 0	T Williams					o c
· -	0 0 0	0 0	Total	0 0	0		0	0
	1					100		Γ
	VISITOR					VISITOR		e 9
TOTAL EIBET DOWNE	Lagies	1 dencis	Ecologia bod oFAG - oOd .	Pological		Lagras	ב	0 0
Dy Bushing			Not During And	DIOCREG		20.0.		
by Daging		•	TOTAL BETLIBN VAPOR	rage	Join out	C. /C	40.0	, c
by Fassilig.		2 0	. IOIAL REIURN TARDS (not inc. kickons)00	I TARDS (no	TING. KICK	OIIS) 00		v (
by Fellally			No. and Yards Punt Returns	unt Returns		0-0-		N G
FOLIDITA DOWN EFFICIENCY	%0000	1.0 50%	No and Vardo Interconting Determ	ACKOII DEIDIIIS		01-2	60-4	n c
TOTAL NET YABBE			DENALTIES Number and Varian	merception ne		00-2		
Total Offensive Plays	ο α α α α α α α α α α α α α α α α α α α		EIMBLEC Number and Lost	ar and loct	2	3 -		
Average dain per offensive play	2 7		TOLICHDOWNS	Jei alla EOSI			_	- c
NET YABDS BLISHING	406		Bushing			:		
Total Bushing Plays	107					۰ ۳ ۱		· -
Average gain nor ruching play		•	STATE A SECURITY OF THE SECOND STATES OF THE SECOND	Made Atten			7	
Tackles for a loss-number and vards			Kicking Made-Attempte	Made-Attern		ο-ο······		
NET VABDS DASSING			EIELD GOALS Made-Attempts	Tade-Attemp		5		
of the tool observe a month of the			DED-ZONE EEFICIENCY	I ade-Attemp	3	700.4.0	2	T 2
Gross words passing			. DOAL TO CO EFFICIENCY	CELCIENCY		0.4-0.		۰ >
DASS ATT-COMP-INT	18-12-0	27/	CAFETIES	TICIENCY		%-1-0 ··		۰ د
Average dain ner nass play	10.0		FINAL SCORE			97	-	o «
KICKOFFS Nimber-In FZ-Touchbacks	:	4	TIME OF POSSESSION	NOISS		95.36	34.24) A
PUNTS Number and Average								_
Had Blocked								
		,						-

N.Y. GIANTS 27, GREEN BAY 13

Hardsoft was going to pick a pass and score. Plerre-Paul did against the Green Bay Packers on Sunday.

That is exactly what Jason Pierre-Paul did against the Green Bay Packers about to start a series at their own 30, Pierre-Paul said in the Jukh With the Gainst clinging to 20-13 dead early in the fourth quarter and the Packers about to start a series at their own 30, Pierre-Paul said in the Jukh huddle he was going to pick a pass and score. Pierre-Paul had not seen the Packers' formation and he had not been listening to coach Mike McCarthy talk to Scott Tolzien on the sideline. He just knew, and he was right.

Perer-Paul scored on a speciatedar, leaping 24-yard fourth-quarter interception return and the resurgent Giants won 27-13 over the slumping and injury-riddled Packers (5-5).

Eli Manning threw a 26-yard touchdown pass to Rueben Randle, and Brandon Jacobs added a 1-yard run as the Giants handed the Packers their third straight loss. their longests kid since a five-game losing streak rollows a 0-6 start and it improbably has moved them within 1½ games of first-place. Philadelphia (6-5) in the weak NFC East. They are a game behind second-place and idle Dallas (5-5), which will play in New York next Sunday.

The Packers, win og of a 4-yard TD run by Eddie Lacy and two field goals by Mason Grosby, including a 57-yarder, fell a game behind Chlicago and betroit in the NFC North.

The Giants never trailed, but they had not put the Packers away until the interception by Pierre-Paul.

When York had the better of the play in the first half, holding the ball for almost 20 minutes. The Giants jumped to a 10-0 lead on Manning's Ludon and Baudle's sixth in the last six games, and a 5-yard punt return.

A 30-yard push handle better of the play in the last six games, and a 5-yard punt return.

A 30-yard packers 36 set up the Raudle's skith in the last six games, and a 5-yard punt return.

A 30-yard packers 36 set up the Raudle's skith in the last six games, and a 5-yard punt return. EAST RUTHERFORD, N.J. -- The New York Giants are not only back in the playoff hunt with a four-game winning streak, they are calling the plays

field goal.

Tolzien threw passes of 25 yards to Jordy Nelson and 45 to James Jones on consecutive plays to set up a 24-yard field goal by Crosby on the

Taking over at the Green Bay 37 with no timeouts, Tolzien hit on two passes, setting up Crosby for a 57-yard field goal on the final play. It was a yard shy of his Packers record and it was the longest kick ever made against the Giants.

Manning finished 25 of 35 for 279 yards and an interception, while Tolzien finished his first NFL start 24 of 34 for 339 yards and three interceptions.

OFFICIALS — Referee: Terry McAulay (77); Umpire: Scott Dawson (70); Head Linesman: Greg Bradley (98); Line Judge: Mark Steinkerchner (84); Side Judge: James Coleman (95); Field Judge: Terry Brown (43); Back Judge: Lee Dyer (27); Replay Official: Earnie Franz

STARTING LINEUPS

New York Giants	Offense Defense	88 H.Nicks LDE	65 W.Beatty LDT	77 K.Boothe RDT	63 J.Cordle RDE	66 D.Diehl SLB 55 K.Rivers	72 J.Pugh MLB	83 B.Myers WLB	80 V.Cruz LCB	10 E.Manning RCB	86 B.Pascoe SS	35 A.Brown FS
						RG						
Packers	Defense	LDE 90 B.Raji	NT 79 R.Pickett	RDE 97 J.Jolly	LOLB 96 M.Neal	BLB 50 A.Hawk	MLB 59 B.Jones	ROLB 52 C.Matthews	LCB 38 T.Williams	RCB 31 D.House	SS 42 M.Burnett	FS 43 M.Jennings
Green Bay	Offense	87 J.Nelson	69 D.Bakhtiari	71 J.Sitton	62 E.Dietrich-Smith	70 T.Lang	74 M.Newhouse	81 A.Quarless	89 J.Jones	16 S.Tolzien	27 E.Lacy	30 J.Kuhn
		WR	느	ГG	ပ	RG	RT	世	WR	0B	RB	2

GREEN BAY SUBSTITUTIONS — K 2 M.Crosby, P 8 T.Masthay, WR 11 J.Boykin, S 22 J.McMillian, RB 23 J.Franklin, CB 24 J.Bush, CB 25 J.McMillian, RB 23 J.Franklin, CB 24 J.Bush, CB 25 J.McMillian, S 22 C.Banjo, CB 33 M.Hyde, RB 44 J.Starks, LB 51 N.Palmer, LB 57 J.Lattimore, LS 61 B.Goode, G 65 L.Taylor, DE 76 M.Daniels, T 78 D.Sharvor, T RE 34 J.Stoneburner, TE 86 B.Bostick, DE 93 J.Boyd, DE 95 D.Jones, DE 98 C.Wilson.

DID NOT PLAY — OB 10 M.Flynn, WR 19 M.White. INACTIVES — QB 12 A.Rodgers, WR 13 C.Harper, CB 29 C.Hayward, CB 37 S.Shields, LB 53 N.Petry, LB 55 A.Mulumba, T/G 67 D.Barday.

	Total 13 27	Home 17 10 10 10 20 27 27
_	b 000	Visitor 0 0 0 0 0 0 0 0 0 0 0 0 0 0 0 0 0 0 0
(40) (28)	4 /	
	w ○ 0	inve Info) J.Brown kick) (5-42, 2:57) 38, 6:07) 2.42) (J.Brown kick)
ଗି =	N © സ	2:57)
& missed J.Brown	1 0 ×	Š; ; ; ; ; §
FIELD GOALS (made () & missed) (24) (57)	Green Bay Packers New York Giants	Play Description (Extra Point) (Drive Randle 26, Vt. pass from: Mamming (J.Br. J. Brown. 40 yd. Field Goal (11-56, 456) M. Grosby 24 yd. Field Goal (7-76, 3:42) M. Grosby 27 wf. Field Goal (4-24, 0:43) J. Brown. 28 yd. Field Goal (5-40, 2:10) B. Jacobs 1 yd. run (J.Brown kick) (16-58, 6:12, 12) Lacy 4 yd. run (M.Crosby kick) (6-83, 2:44, 13) J. Flerre-Paul 24 yd. run (M.Crosby kick) (6-83, 2:44, 13)
	Green B New Yor	Otr Time 1 5:34 2 14:03 2 10:21 2 0:00 3 10:06 3 0:25 4 12:43 4 10:49
M.Crosby	VISITOR: HOME:	Team Glants Glants Glants Packers Packers Glants Glants Packers Glants

					g	GREEN	BA	V D	H	S	N BAY DEFENSIVE STATISTICS	(offic	ia)							
	5	V	且	F	Sck	QBH	H	Æ	Ħ	Ö		5	۷	듼	-	_	BHI			nt Pi
B.Jones	11 2 2	7	2	3	1-9	0 0 0	0	0	0-0	0	M.Daniels	2 0 0	0	0	2	9	-	0	0	0-0
M.Burnett	00	2	0	13	0-0	0	0	0	0-0	0	D.House	2	0	0	2		0			9
T.Williams	00	0	2	00	9	0	0	0	1-10	_	J.Jolly	0	2	0	2		0			9
M.Jennings	2	7	-	7	9	0	0	0	0-0	0	D.Jones	0	-	0	_		-			으
A.Hawk	2	-	0	9	Ţ	0	0	0	0-0	0	N.Palmer	0	-	0	_		0			으
M.Hyde	2	-	0	9	0-0	0	0	0	0-0	0	B.Raji	0	-	0	_		0			9
C.Matthews	2	7	2	4	1-7	-	0	0	0-0	2	C.Wilson	0	-	0	-		0			9
M.Neal	2	2	-	4	1-6	-	0	0	0-0	0	J.Bush	0	0	0	0		0			9
R.Pickett	0	က	0	က	9	0	0	0		0	Totals	25	24	00	9		4			유
C.Banjo	2	0	0	2	9	0	0	0		0										

Ö 0 - 0 0 0 0 0 - r

		Green	Bay	ă	,s						New Yo	New York Giants	ıts				
RUSHING		¥.	>	YDS	AVG	<u>ი</u> ,	(5.1	₽,	RUSHING		ATT	YDS	AVG	4= 1	ភ្ន	₽,	
E.Lacy		<u> </u>		12	- ¢	Ť	ດເ	- c	A.Brown P. Isosho		<u> </u>	၀ ၀	t		72 4	> →	
J.Kullii		- c		2 ;	0.21		2 ^	> 0	B.Jacobs		n +	n c	- c	~ ~	ດດ	- <	
M.Jennings		ν Γ		- 9	6.0	_	. 9	00	E.IMAIIIIII		-	9	o.		0	>	
J.Starks Total		20		-1	0.5 2.8		0 2	o -	Total		24	78	3.3	~	12	-	
PASSING				SK/YD		LG	Z	FT	PASSING		_	0)	_		Z	H	
S.Tolzien Total	34 34	24 24	339	0/0	0 0	52 52	ი ი	65.7 65.7	E.Manning Total	35	25 27	279 4/23 279 4/23		35 35		92.4 92.4	
PASS RECEIVING J.Melson J.Boykin J.Kuhn J.Jones E.Lacy A.Quarless B.Bostick	SNING:	8 8 8 8 8 8 8 8 8 8 8 8 8 8 8 8 8 8 8		YDS 1177 1177 118 118 188 26	AVG 14.6 15.2 3.7 27.5 10.5 9.0 26.0	29 25 6 6 16 19 26 26 26 26	01000000000000000000000000000000000000	P 0000000	PASS RECEIVING V.Cruz H.Nicks R.Randle B.Myers A.Brown J.Jenrigan	JING	Σ Ο ∞4ωωωση	YDS 110 110 37 37 27 21	AVG 13.88 10.77 10.50 1.0	4 MIOMA OLOG	285 335 335 335 335 335 335 335 335 335 3	P 00-0000	
Total		24		339	14.1	52	2	0	Total		25	279	11.2	01	35	-	
INTERCEPTIONS T.Williams	SNOL	8_			AVG 10.0	5	a 6	£ °	INTERCEPTIONS J.Pierre-Paul J.Beason A.Rolle	SNC	8	YDS 24 9	AVG 24.0 9.0 1.0	/5 0 0 0	LG 24t 9	6 -00	_
Total		_		9	10.0	=	9	0	Total		က	34	11.3	m	24t	-	
PUNTING T.Masthay Total	N 4 4	YDS 180	AVG 45.0 45.0		NET T 37.0 37.0	8 0 0	N20 1 1	LG 52 52	PUNTING S.Weatherford Total	0 0 0	YDS / 265 265	AVG 53.0 53.0	NET 42.2 42.2	<u>m</u>	N20 1 1 1	LG 61	
PUNT RETURNS M.Hyde (t'back) Returns	ž	•	YDS 34 0 34 34	AVG 11.3 0.0	5-0-		2 4 0 4	٥٥٥	PUNT RETURNS R.Randle (out of bounds) Returns	NS NO	YDS 32 0	AVG 32.0 0.0 32.0	_	۵ م م م	32 0 82 0 82 0 8	P 000	
KICK RETURNS M.Hyde (t'back) Returns	ž		4DS	AVG 23.0 0.0 23.0	<u>n</u> 000		LG 27 0 27 27	6 000	KICK RETURNS M.Cox (t'back) Returns	NS NO	YDS 35 0 0 35 35	AVG 17.5 0.0 17.5	_	ပူဝဝဝ	5 0 23 0 23	P 0 0 0	
FUMBLES Total	FumLost	ost Re	Own Rec Yds	6 0	Opp FF Rec	b Ads	IS TD 0	Out TD Bds	FUMBLES Total	FumLost	Dwn Bec	Yds TI		Opp FF Rec)	Yds T	Out TD Bds	
					Visitor	itor	Home	e ts					Pac	Visitor	운 평	Home Giants	
TOTAL FIRST DOWNS	ST DOW	NS.				. 16		19	FGs - PATs had blocked	ad bloc	ked	:		0-0		0-0	
By Rushing		:				ი :		···	Net Punting Average	Average				က	7	42.2	
By Passing.		:			5	<u>د</u> د			No and Varde Punt Returns	IKN YAF	(US (no	t Inc. Ki	CKOTTS	 2-2-4	•	9 6-	
THIRD-DOWN EFFICIENCY	WN EFFIC	CENC					4-14-29%	۰۰۰۰	No. and Yards Kickoff Returns	ds Kickoff	Returns			3-69	- 8	2-35	
FOURTH-DOWN EFFICIENCY	OWN EF	FICIE	NCY.		0-1-0%		2-2-100%		No. and Yards Interception Returns	ds Interce	ption Ret	turns	:	1-10	(*)	3-34	
TOTAL NET YARDS	T YARDS	:				394	რ`	334 :	PENALTIES Number and Yards	Jumber	and Yar	rds		5-38	(T)	3-30	
lotal Offer	Total Offensive Plays					. 54	- u		FUMBLES Number and Lost	ımber aı	nd Lost			0 0		9 °	
NET YARDS RUSHING	S RUSHII	9				55	, , -		Rushing					-		, -	
Total Rush	Total Rushing Plays.		-	:	:	20	.,	24	Passing				:	0 :		-	
Average ga	Average gain per rushing play.	hing pl	lay	1		8 6	ന		Interceptions .	8				0 7		- 6	
NET VARDS PASSING	Tackles for a loss-number and yards	mper s	and yar	us		339	<u>.</u>	3-6	Kicking Made-Attempts	l S Made e-∆ttemn	9-Attem ત	pts		I I			
Times thro	limes thrown - yards lost att. to pass.	s lost a	tt. to p	ass		0-0.	4-23		FIELD GOALS Made-Attempts	S Made-	Attempt	: s		2-2		2-2	
Gross yard	Gross yards passing			:		339	2, 2,	279	RED-ZONE EFFICIENCY	FFICIEN	 		1-2	1-2-50%	1-3-33%	3%	
Average gain ner nage	ASS ATT-COMP-INT	ا المارة المارة المارة الم			34-24-3	6-4-0 د-4	35-25-1 6.6	5-1	GOAL-TO-GO EFFICIENCY	EFFICI	ENCY			%0-0-0	7-1-100%	%	
KICKOFFS Number-in EZ-Touchbacks 3-3-1	Number-	in Eg	-Touc	hbacks		3-1	6-6-3	့ ကု	FINAL SCORE	ш				<u>9</u>		27	
PUNTS Number and Average	mber and	Aver	age :		4-4	4-45.0	5-53.0	0.0	TIME OF POSSESSION	SESSIC	: : Z			24:46	38	35:14	

Visitor	Home	: Visitor	Hom
Packers	Giants	Packers	Giants
TOTAL FIRST DOWNS16	19	FGs - PATs had blocked0-0	0
By Rushing3	00	: Net Punting Average37.0	45.3
By Passing13	6	TOTAL RETURN YARDS (not inc. kickoffs) . 44	99
By Penalty 0	2	: No. and Yards Punt Returns	1-3
THIRD-DOWN EFFICIENCY2-8-25%	2-8-25% 4-14-29%	No. and Yards Kickoff Returns3-69	2-3
FOURTH-DOWN EFFICIENCY0-1-0%	0-1-0% 2-2-100%	No. and Yards Interception Returns1-10	3-3
TOTAL NET YARDS394	334	: PENALTIES Number and Yards5-38	3-3
Total Offensive Plays54	63	FUMBLES Number and Lost0-0	S
Average gain per offensive play7.3	5.3	: TOUCHDOWNS	
NET YARDS RUSHING 55	78	Rushing1	
Total Rushing Plays20	24	. Passing	
Average gain per rushing play2.8	3.3	: Interceptions	
Tackles for a loss-number and yards3-3	3-6	EXTRA POINTS Made-Attempts1-1	က်
NET YARDS PASSING339	256	: Kicking Made-Attempts	<u></u>
Times thrown - yards lost att. to pass	4-23	FIELD GOALS Made-Attempts2-2	2-:
Gross yards passing 339	279	RED-ZONE EFFICIENCY1-2-50%	1-3-33%
PASS ATT-COMP-INT34-24-3	35-25-1	: GOAL-TO-GO EFFICIENCY0-0-0% 1-1-100%	1-1-100%
Average gain per pass play10.0	9.9	SAFETIES	
KICKOFFS Number-In EZ-Touchbacks 3-3-1	6-6-3	: FINAL SCORE	2
PUNTS Number and Average4-45.0	5-53.0	TIME OF POSSESSION24:46	35:1
Had Blocked 0	0		

Backup quarterback Matt Flynn threw for 218 yards and helped spark a rally from a 16-point deficit early in the fourth quarter to the Minnesota GREEN BAY, Wis. - The Packers' losing streak without Aaron Rodgers is over, though the frustration continues in Titletown. Vikings. But the teams could only muster field goals in overtime and had to settle for a 26-26 draw Sunday.

For a while, the match was full of heart-racing drama. Mason Crosby hit from 20 yards at 10:28 of the extra period and Blair Walsh connected from 35 with 3:54 left. Greg Jennings, playing his first game at Lambeau Field as a member of the Vikings (2-8-1), dropped a third-down pass with 2:11 left. The Packers (5-5-1) also stumbled on their next possession. One last chance for the Vikings went nowhere with 1 second left, and the teams walked off with the first tie in the NFL since the Rams and 49ers ended 24-24 on Nov. 11, 2012.

The Packers are in unfamiliar territory with so much instability at quarterback. It's been that way since Rodgers - perhaps the most irreplaceable player in the NFL - hurt his left collarbone on the first series of a 27-20 loss to the Bears on Nov. 4 that started the winless string.

운 Flynn, Rodgers' former backup who was re-signed last week, replaced Scott Tolzien and finished 21 of 36 for 218 yards and a touchdown. nearly led Green Bay back from a 23-7 deficit early in the fourth quarter to a win. Flynn caught a break in overtime after a third-down sack was called off by a holding penalty on Vikings safety Robert Blanton. He followed with three long completions, including a 34-yarder to the leaping Jarrett Boykin to the 7.

Adrian Peterson had 146 yards and a score on 32 carries. He and Toby Gerhart (91 yards on eight carries) dented the Packers' worn defense in Two runs by Eddie Lacy (110 yards on 25 carries) got the Packers to the 2, but Flynn misfired on third down to set up Crosby's kick

Some positives for the Packers: a maligned defense stopped two late fourth-quarter drives; Lacy's running; Flynn's play in relief. And the tie being less damaging than a loss would have been in the division race, as things looked bleak for them early in the fourth quarter after Walsh's 29-yard field That was it for the scoring. The fans bundled up in parkas and knit caps to brave temperatures in the upper teens had to settle for a draw. overtime, but could not get in the end zone. The Vikings settled for Walsh's kick.

OFFICIALS — Referee: Bill Vinovich (52); Umpire: Paul King (121); Head Linesman: Jim Mello (48); Line Judge: Julian Mapp (10); Side Judge: Jim Quirk (63); Replay Official: Bill Spyskma Jimmy DeBell (58); Field Judge: Steve Zimmer (33); Back Judge: Jim Quirk (63); Replay Official: Bill Spyskma

gave Minnesota 23-7 lead.

90 B.Raji 76 R.Pickett 76 M.Naniels 96 M.Naniels 96 M.Naniels 50 A.Hawk 59 B.Jones 52 C.Matthews 38 T.Williams 31 D.House 42 M.Burnett 43 M.Janningt Green Bay Packers LDE NT RDE LOLB BLB MLB ROLB LCB SS SS E.Dietrich-Smith T.Lang M.Newhouse A.Quarless J.Nelson R.Taylor D.Bakhtiari J.Sitton J.Jones 87 882 882 71 70 74 89 89 89 STARTING LINEUPS K.Williams J.Allen C.Greenway A.Cole M.Mitchell X.Rhodes J.Sanford A.Sendejo B.Robison L.Guion C.Cook Minnesota Vikings Defense 96 98 93 93 55 57 55 20 33 33 C.Johnson J.Sullivan B.Fusco P.Loadholt J.Carlson G.Jennings C.Ponder R.Ellison M.Kalil Offense 40 R.Ellisc 75 M.Kaili 74 C.Johr 63 J.Suli 63 B.Fusi 71 P.Loa 89 J.Car' 15 G.Jer 7 C.Po 42 J.Fel 28 A.Pe

J.Franklin, CB 24 J.Bush, S 28 S.Richardson, FB 30 J.Kuhn, S 32 C.Banjo, CB 33 M.Hyde, RB 44 J.Starks, LB 55 A.Mulumba, LB 57 J.Lattimore, LS 61 B.Goode, G 65 L.Taylor, T 78 D.Sherrod, TE 85 J.Stoneburner, TE 86 B.Bostick, DE 93 J.Boyd, DE 95 D.Jones, DE 98 C.Wilson, DE 99 J.Worthy, INACTIVES — QB 12 A.Rodgers, WR 13 C.Harper, CB 37 S.Shields, LB 51 N.Palmer, LB 53 N.Perry, 7/G 67 D.Barclay, DT 97 J.Jolly. — K 2 M.Crosby, P 8 T.Masthay, QB 10 M.Flynn, WR 11 J.Boykin, WR 19 M.White, S 22 J.McMillian, RB 23 GREEN BAY SUBSTITUTIONS

INACTIVES	— UB 12 A.R	noi	ers, v	, N	5 C.Ta	ırper,	, 2	7.0.7	Sillelas	, LB 3	INACTIVES — db 12 A.Rougels, WK 13 C.Rarper, Cb 37 S.Smelds, Lb 31 N.Pammer, Lb 33 N.Pem	. 53 N.Perry,	2	٥/ D.	balcie	D.Barciay, DI 97 J.Jolly	٦/ کا	JOINS.		
							띮	D.G	OALS	S (ma	FIELD GOALS (made () & missed)	(pa								
B.Walsh	ٺ	36)	(36) (47) (29) (35)	(53)	(32)						M.Crosby	osby				(27)	(27) (20)			
	:											N		ကျ		4		0		<u> Total</u>
VISITOR: HOME:	Minnesota Vikings Green Bay Packers	ota 3ay_	Viking Packei	2 2							~133	<u></u> 0		~ 0		163		ოო		28 28 29
Team	Otr Time		Play	Des	Plav Description (Extra Point	ion	(Ext	ra Pc	int) (Drive	(Info)							Visitor		Home
Packers		N	S.To	Zien	S.Tolzien 6 vd. run (M.Crosb	run (M.Crc	yds	kick) (11-87,	5:59)		-		-	:	' :	:		7
Vikings	1 1:37		B.Wa	ush 3	16 yd.	Field	Goal	(6-2	4, 3:22				-	-	-	:	:	:	က	7
Vikings	2 4:24		B.Wa	ush 4	17 yd.	Field	Goal	5	59, 4:2	3) 23)	B.Walsh 47 yd. Field Goal (10-69, 4:23)		-	:	-	:	:	- "	90	
Vikings			A P	lerso.	12 70	. Tul	(B.V	alsil.	KICK)	/-03, /P Wol	2.24)	3.08)	i	1	-		:	:	o ⊆	- 1-
Vikings	4 14:22	_	B	Ish 2	9 70	Field	Goal	12-21	85. 6:C	(D. va	1311 NICK) (0-03,	0.50						: :	. co	
Packers			E.Lac	3	d. rur	l (pas	ss fail	(pa)	9-80	2:40)			:	:	:	:	-	:	က္သ	13
Packers			J.Bo	kin é	3 yd. p	ass 1	from .	M.Ély	nn (N	.Crosb	J.Boykin 6 yd. pass from M.Flynn (M.Crosby kick) (12-76, 5:10)	, 5:10)	-	-	-	:	:	:	en :	50
Packers			N.C.	osby	M.Crosby 27 yd. Field Goal (1)	Fiel	d G0		-60	:41)			÷	:	-	:	:	:	က္က	53
Packers	OT 10:25 OT 3:49		M.Crosb R Walsh	osby	y 20 yd. Field Goal (35 yd Field Goal (1	Field Field	9 600	E -	F77,4 83,6%	 (6)								: :	283	88
chilling			Š.	1	5 I	2 :		1	5	: !			: .	: .				:	2	ì
				G	R	E Z	Α̈́		ž H	Ķ	GREEN BAY DEFENSIVE STATISTICS (press box)	S (press	8	X						
	5	-	티	ا ا	Sck QBH FF	H		띮	티			5	Δ	F	S		QBH FF		띮	T PD
M.Burnett	8	-	0	2 0	9	0	0	0	0-0	0	C.Wilson	က	0	-	3	0-0	0	0		0-0
A.Hawk	9 2	<u></u>	2	_	Ξ	-	_	0	0-0	0	M.Daniels	2	-	-	ლ	-5	_	0	0	0
B.Jones	6 4	-	2	0	-2-	_	0	0	0-0	0	A.Mulumba	-	2	0	3	으	0	0	0	0 0
M.Jennings	9	_	0	7 0	오	0	0	0	0-0	0	R.Pickett	-	2	0	3	9	0	0	0	0 0
M.Neal	4 2	<u></u>	က	1	Ξ	_	0	0	0-0	0	D.Jones	2	0	0	5	0-0	0	0	0	0 0
T.Williams	4	_	0	5	으	0	0	0	0-0	0	C.Banjo	-	0	0	-	0-0	0	0	0	0 0
M.Hyde	4 0	_	-	4	오	0	0	0	0-0	0	J.Bush	-	0	0	-	9	0	0	0	0
D.House	ъ Г	_	0	4	으	0	0	0	0-0	2	B.Raji	-	0	-	-	0-0	0	0	0	0 0
C.Matthews	ъ Г	_	2	4	2-9	က	0	0	0-0	0	Totals	29	5	3	-9 08	6-18	7	· -	_	2

TOTAL FIRST DOWNS VIKINGS Packers FORDAL FIRST DOWNS 28 30 FGS - PATS had blocked 0-0 0-0 By Rushing 13 14 Net Puniting Average 0-0 0-0 By Passing 13 16 17AL RETURIN VARDS (not inc. kickoffs). 0 8 0-0 THIRD-DOWN EFICIENCY 6-16-38% 3-16-19% No. and Yards Kickoff Returns 2-1 3-8 TOAL NET VARDS 447 494 PENALTIES Number and Yards 5-53 7-50 TOTAL NET VARDS 1-0-0% 2-2-100% No. and Yards Kickoff Returns 2-1 0-0 TOTAL NET VARDS 1-0-0% 2-2-100% No. and Yards Wickoff Returns 0-0 0-0 TOTAL NET VARDS 1-1 494 PENALTIES Number and Yards 2-1 0-0 NET YARDS PASSING 2-1 5 5 FRIEID GOWNS 2-1 1-1 NET YARDS PASSING 2-18 5 5 FRIEID GOALS Made-Attempts 2-2 Nersige gain per rushing play. 2-1 5	Visitor Ho	Home	Visitor	Home
Tegs - PaTs had blocked 0-0		kers :		Packers
13 11 Net Punting Average 415 13 16 16 170TAL RETURN VARDS (not inc. kickoffs) 0 13 16 16 18 2-0 14 15 18 19 10 10 10 15 16 18 19 19 10 10 16 16 18 19 19 10 10 17 18 18 19 19 19 18 19 19 19 19 19 19 19		• • •	0-0	0-0
13 16 TOTAL RETURN VARDS (not inc. kickoffs) 0	By Rushing	11 Net Punting Average	41.5	40.8
No. and Yards Punt Returns 2-0	By Passing	16 TOTAL RETURN YARDS (not inc. kicko	s)0	00
No. and Yards Kickoff Returns 5-143	By Penalty	3 No. and Yards Punt Returns	2-0	3-8
ENCY 0-0-0% 2-2-100% No. and Yards Interception Returns 0-0 447 494 PENALTIES Number and Yards 5-53 7 e play 5.7 89 FUMBLES Number and Lost 2-1 e play 5.7 9 80 FUMBLES Number and Varias 2-1 e play 5.7 9 80 FUMBLES Number and Lost 2-1 play 2.2 Rushing 2-1 2-1 2-1 play 5.4 5.8 Ricking Made-Attempts 2-2 rand yards 6-18 1-1 Kicking Made-Attempts 2-2 rand yards 6-18 Passing Made-Attempts 0-0 g Passing Made-Attempts 2-2 2-40% 3-5-6 g Passing Reb-ZONE EFFICIENCY 2-5-40% 3-5-6 y 6-0 6-0 6-0 1-1-100% 3-4-7 y 6.2 6-0 6-0 1-1-1-100% 3-4-7 y 6.2 6-0 1-1-1-100% 3-4-7			5-143	3-63
PENALTIES Number and Vards 5-53		• •	0-0	0-0
FUMBLES Number and Lost 2-1			5-53	7-50
Passing	Total Offensive Plays79		2-1	0-0
Passing	Average gain per offensive play5.7		2	က
Passing Pass			-	2
play. 5.4 5.8 EXTRA POINTS Made-Attempts 2-2 rand yards 6-18 1-1 Kicking Made-Attempts 2-2 rant yards 6-18 2-18 FIELD GOALS Made-Attempts 0-0 ratt. to pass. 2-33 316 RED-ZONE EFFICIENCY 2-5-40% 3-5-6 y 6-0 5-3-28-0 GOAL-TO-GO EFFICIENCY 1-1-100% 3-4-7 y 6-0 5-3-28-0 FINAL SCORE 1-1-100% 3-4-7 range 6-2-0 FINAL SCORE 2-6-40% 3-6-6 erage 6-2-0 FINAL SCORE 2-6-60 2-6-60 0 0 0 0 3-40-33 34-7	Total Rushing Plays	34 : Passing	-	-
Tand yards 1-1 Kicking Made-Attempts 2-2	Average gain per rushing play5.4		2-2	2-3
tatt. to pass. 215 298 Passing Made-Attempts 0-0 tatt. to pass. 6-18 2-18 FIELD GOALS Made-Attempts 4-4 2-33 316 RED-ZONE EFFICIENCY 2-5-40% 3-5-6 y 6.0 5-4 SAFETIES 1-1-100% 3-4-7 y SAFETIES 1-1-100% 3-4-7 0 1-1-100% 3-4-7 raccombacks 8-8-5 6-2-0 FINAL SCORE 2-6-7 2-6-7 2-6-7 rarage 6-42 FINAL SCORE 3-8-7 3-8-7 3-8-7 3-8-7 erage 6-20 FINAL SCORE 3-8-7 3-8-7 3-8-7 3-8-7 erage 6-20 FINAL SCORE 3-8-7 3-8-7 3-8-7 3-8-7 erage 6-20 FINAL SCORE 3-8-7 3-8-7 3-8-7 3-8-7 3-8-7 3-8-7 3-8-7 3-8-7 3-8-7 3-8-7 3-8-7 3-8-7 3-8-7 3-8-7 3-8-7 3-8-7 3-8-7 3-8-7			2-2	2-2
tatt to pass. 6-18 2-18 FIELD GOALS Made-Attempts 4-4 12 23 316 RED-ZONE EFFICIENCY 2-5-40% 3-5-6 12 30-21-0 53-28-0 GOAL-TO-GO EFFICIENCY 1-1-100% 3-4-7 13 30-21-0 5-4 SAFETIES 1-1-100% 3-4-7 14 5-5 5-4 SAFETIES 1-1-100% 3-4-7 15 5-6 5-0 FINAL SCORE 2-6 2-6 16 5-6 5-2 FINAL SCORE 2-6 2-6 10 0 0 0 0 0 0			0-0	0-1
National Properties 19 Neb-Zone EFFICIENCY 2-5-40% 3-5-6	6-18		4-4	2-2
W GOAL-TO-GO EFFICIENCY 1-1-100% 3-4-77 V SAFTIES SAFTIES 1-1-100% 3-4-77 i.z-Touchbacks 8-8-5 6-2-0 FINAL SCORE 26 erage 6-428 8-40.8 TIME OF POSSESSION 34 0 0 0 0		RED-ZONE EFFICIENCY	-2-40%	3-2-60%
6.0 5.4 SAFETIES	30-21-0	GOAL-TO-GO EFFICIENCY	1-100%	3-4-75%
8-8-5 6-2-0 FINAL SCORE		•••	0	0
	8-8-5		26	56
Had Blocked0 0 0	6-42.8		40:33	34:27
	Had Blocked0	0		



69 David Bakhtiari, T, Rookie, Colorado

2013 Season: Drafted by the Packers with the first of three fourth-round selections (No. 129 overall) in 2013, he took over at left tackle with the starting offense following a season-ending knee injury to veteran Bryan Bulaga in the team's Family Night scrimmage (Aug. 3)...Has started each of the first 11 games at LT.

- ▶at San Francisco 49ers (9/8): Became the first rookie to start at LT in a season opener for the Packers since Ken Ruettgers in 1985 and was matched regularly against Pro Bowlers LB Aldon Smith and DE Justin Smith for most of the game...Helped protect for an offense that produced four TD drives and 385 yards of offense behind a blocking unit that allowed just two sacks on the afternoon
- ▶vs. Washington Redskins (9/15): Started at LT for an offensive line that helped produce the second-highest total-yardage output (580) in franchise history...Helped neutralize the pass-rush tandem of LBs Ryan Kerrigan and Brian Orakpo, allowing time for QB Aaron Rodgers to complete 34 of 42 attempts for 480 yards and four TDs with no INTs...Also helped to clear running lanes for RB James Starks to gain 132 yards on 20 carries (6.6 avg.), adding a TD of his own...The performance made Rodgers and Starks the first pair of teammates in NFL history to each to surpass the 450-yard passing and 125-yard rushing benchmarks in the same game...Pushed Orakpo past the play on Starks' 32-yard TD run in the third quarter, the longest scoring run by a Packer since Ryan Grant's 47-yarder vs. Oakland on Dec. 11, 2011.
- ▶at Cincinnati Bengals (9/22): Part of a blocking unit that helped produce six scoring drives (three TDs, three FGs) and contributed to another successful day running the ball as the Packers gained 182 yards on 30 carries (6.1 avg.), the highest single-game total for the club since Oct. 25, 2009... Helped rookie RB Johnathan Franklin gain 103 yards on 13 carries (7.9 avg.), the first time the Packers produced back-to-back 100-yard rushers in consecutive games since Weeks 16-17 of the 2007 season...Made a good block to the outside on LB James Harrison on Franklin's 51-yard burst off the left side in the third quarter, the longest run by a Green Bay rookie since Samkon Gado's 64-yard TD vs. Detroit on Dec. 11, 2005.
- ▶vs. Detroit Lions (10/6): Started at LT and helped protect for an offense that produced 449 yards and six scoring drives (five FGs, one TD) during the game...Had a key block on WR Randall Cobb's 67-yard run off of his side in the third quarter, pinning DE Ezekiel Ansah to the inside and creating the lane used by Cobb to break into the second level...Marked the longest run by a Packer since RB Brandon Jackson's 71-yard run at Washington, Oct. 10, 2010...Also had a good pass set against DE Devin Taylor on Rodgers' 83-yard TD pass to WR James Jones later in the third quarter, the Packers' longest completion since Oct. 16, 2011.
- ▶at Baltimore Ravens (10/13): Had a strong outing despite being matched regularly against one of the more impactful defensive players in the NFL, LB Terrell Suggs...Held Suggs out of the sack column and allowed Rodgers time to complete 17 of 32 attempts for 315 yards and a TD...Also part of a run-blocking unit that maintained its momentum, clearing holes for 140 rushing yards on 30 attempts (4.7 avg.)...Made a good second-level block on LB Daryl Smith on the second play of the game, sealing the left side for a cutback run by RB Eddie Lacy that went for a game-long 37 yards, the beginning of an effort that saw Lacy gain 120 yards on 23 carries (5.2 avg.).
- ▶vs. Cleveland Browns (10/20): Started at LT and allowed time for Rodgers to complete 25-of-36 attempts for 260 yards and three TDs with no INTs as the offense put together five scoring drives (four TD, one FG) during the game.
- ▶at Minnesota Vikings (10/27): Had his finest performance to this point in the season, facing noted pass rusher Jared Allen almost exclusively throughout the game and keeping the veteran defender without a tackle on 73 offensive plays...Overcame the challenging conditions presented by the Metrodome as part of an offense that produced 464 yards and seven scoring drives (four TDs, three FGs)...Contributed to a balanced offensive attack that saw Rodgers complete 24 of 29 passes for 285 yards and two TDs, in addition to a ground game that racked up 182 rushing yards on 42

attempts (4.3 avg.).

- ▶vs. Chicago Bears (11/4): Helped block for a rush offense that netted 199 yards and two TDs on 29 attempts (6.9 avg.), including a season-high 150 yards by Lacy.
- ▶vs. Philadelphia Eagles (11/10): Blocked for an offense that produced 396 yards on 75 plays (5.3 avg.) despite another bout with injuries at key positions...The unit lost its starting QB on the first series for the second consecutive week as Seneca Wallace (starting in place of an injured Rodgers) suffered a groin injury on the opening drive and did not return...Wallace was replaced by Scott Tolzien, who went on to complete 25 of 39 attempts for 280 yards and a TD in his NFL debut.
- ▶at New York Giants (11/17): Faced the challenge of matching up against Pro Bowl DE Jason Pierre-Paul for most of the game and was part of a protection unit that did not allow a sack as Tolzien completed 24 of 34 attempts for 339 yards, the most ever by a QB in his first start in franchise history.
- ▶vs. Minnesota Vikings (11/24): Again faced the veteran Allen for much of the game, keeping him out of the sack column and helping to protect for a second-half comeback on offense that included three scoring drives (two TD, one FG) to force overtime...Blocked for QB Matt Flynn, who entered the game in the third quarter and went on to complete 21 of 36 attempts for 218 yards and a TD with no INTs and no sacks.

32 Chris Banjo, S, Rookie, Southern Methodist

2013 Season: One of three non-drafted rookie free agents to make the opening-day roster out of training camp in 2013, joining G Lane Taylor and LB Andy Mulumba...Has appeared in each of the first 11 games, making one start on defense and also contributing on special teams...Has 13 tackles (11 solo) and a pass defensed on defense and ranks No. 2 on the club with seven tackles on special teams.

- ►at San Francisco 49ers (9/8): Made his NFL debut, appearing on special teams and also seeing three plays on defense.
- ▶vs. Washington Redskins (9/15): Saw extended action on defense in a rotation with M.D. Jennings and Jerron McMillian, appearing on 27 plays and making two solo tackles...Also played on special teams, but did not record any statistics.
- ▶at Cincinnati Bengals (9/22): With regular starter Morgan Burnett still sidelined by a hamstring injury, was elevated into the starting lineup, opening the game at SS with M.D. Jennings shifting to Burnett's FS post...Saw action on 54 defensive plays and finished with three tackles (two solo).
- ▶vs. Detroit Lions (10/6): Was relegated to special teams duty upon Burnett's return to action...Played on the various coverage teams, but did not record any statistics.
- ►at Baltimore Ravens (10/13): Was a force on special teams during the game, racking up a team-high three tackles on the coverage units, two as a member of the kickoff team and one on a punt return...Tripped up explosive return-man WR Jacoby Jones on a second-quarter punt for no gain and later stopped him again on a kickoff return, tackling him at the Baltimore 10-yard line in the fourth quarter...Also played 11 snaps on defense and tallied two tackles (one solo).
- ►vs. Cleveland Browns (10/20): Appeared on 24 defensive plays, coming on in relief of Jennings and finishing with two solo tackles and a pass defensed. ►at Minnesota Vikings (10/27): Saw time on both special teams and also 10 defensive plays, but did not record any statistics.
- ▶vs. Chicago Bears (11/4): Recorded a team-high two tackles on special teams...Also recovered a blocked punt in the first quarter at the Chicago 32-yard line, a kick that was deflected by LB Jamari Lattimore...On the first play of the ensuing possession, RB James Starks scored on a 32-yard TD run to give the Packers a 10-7 lead.
- ▶vs. Philadelphia Eagles (11/10): Played on special teams and saw action on 11 defensive plays, finishing with one solo tacke.
- ▶at New York Giants (11/17): Played on defense and special teams...Continued to be a force on the kickoff coverage unit, accounting for the tackles on both kickoffs that were returned during the game, including a stop of RB Michael Cox at the Giants' 11-yard line in the second quarter.
- ▶vs. Minnesota Vikings (11/24): Appeared on both defense and special

teams...Posted a solo tackle on defense.

67 Don Barclay, T/G, 2nd Year, West Virginia

2013 Season: Entered the season as the starter at RT and opened each of the first nine games at the position...Suffered a knee injury in the team's Week 10 contest vs. Philadelphia and was sidelined in Weeks 11-12 at the N.Y. Giants and vs. Minnesota, the first games missed due to injury in his career

- ▶at San Francisco 49ers (9/8): Started at RT and contributed to a protection unit that yielded just two sacks (none charged to him) and amassed 385 yards of offense and four TD drives in a hostile road environment... Matched mostly against LB Ahmad Brooks, who he limited to just one tackle and kept out of the sack column.
- ▶vs. Washington Redskins (9/15): Started at RT for a unit that protected for one of the most prolific offensive performances in franchise history... The offense amassed 580 total yards on 70 plays (8.3 avg.), the second-highest single-game yardage total in team annals...Helped provide time for Rodgers to complete 34 of 42 passes for a career-high and franchise-record-tying 480 yards and four TDs with no INTs as he became just the second QB in NFL history to have 480-plus yards, four-plus TDs and no INTs in a game...Also helped clear lanes for RB James Starks to rush for 132 yards on 20 carries (6.6 avg.), making him and Rodgers the first pair of teammates in NFL history to surpass the 450-yard passing and 125-yard rushing plateaus in the same game.
- ▶at Cincinnati Bengals (9/22): Started at RT for what was a challenging day up front against a deep and talented Bengals defensive line...Helped block for what was once again a productive running game as the offense netted 182 yards on 30 rushing attempts (6.1 avg.) and produced a 100-yard rusher for the second consecutive week (RB Johnathan Franklin, 103 yards).
- ▶vs. Detroit Lions (10/6): Started at RT on what was an overall productive day for the offense...Part of a protection unit that allowed just one sack during the game and cleared the way for a ground game that rang up 180 yards on 33 attempts (5.5 avg.) and narrowly missed its third consecutive game with a different 100-yard rusher as RB Eddie Lacy finished with 99 yards on 23 attempts (4.3 avg.).
- ▶at Baltimore Ravens (10/13): Matched against noted pass rusher LB Elvis Dumervil for much of the game...Was part of an OL that helped the offense produce another impressive performance that featured 438 total yards, including 140 on 30 rushing attempts (4.7 avg.)...Helped block for rookie RB Eddie Lacy, who became the offense's fourth consecutive 99-plus-yard rusher, carrying 23 times for 120 yards (5.2 avg.).
- ▶vs. Cleveland Browns (10/20): Helped protect for a pass offense that despite injuries at the skill positions, saw Rodgers throw for 260 yards on 25-of-36 passing for three TDs and no INTs while only being sacked once...Helped clear the way for five scoring drives (four TDs, one FG) as the offense produced 357 total yards during the game.
- ▶at Minnesota Vikings (10/27): Part of a dominating offensive performance that saw the Packers roll up 464 total yards on 73 plays (6.4 avg.) and produce seven scoring drives (four TDs, three FGs), with no turnovers and no punts during the game...Consistent protection up front allowed Rodgers time to complete 24 of 29 attempts for 285 yards and two TDs, while only being sacked twice for minus-3 yards...Also helped create holes for a running game that produced 182 yards and two TDs on 42 rushing attempts (4.3 avg.).
- ▶vs. Chicago Bears (11/4): Started at RT, but moved inside to RG in the second half after starter T.J. Lang left the game with a concussion...Relieved Lang at guard and Marshall Newhouse replaced him at RT.
- ▶vs. Philadelphia Eagles (11/10): Started the game at RT...Shifted inside to RG after C Evan Dietrich-Smith departed with a knee injury before halftime, that forced Lang to move from RG to C...Played there until early in the fourth quarter when he suffered a knee injury of his own blocking on a successful 35-yard FG attempt by K Mason Crosby.
- ▶at New York Giants (11/17): Missed the practice week following the knee injury suffered in the Philadelphia game and was inactive on gameday, the first game missed due to injury in his young career.
- ▶vs. Minnesota Vikings (11/24): Inactive.

58 Sam Barrington, LB, Rookie, South Florida

2013 Season: Rookie inside LB who played in seven games, appearing exclusively on special teams...Suffered a significant hamstring injury in the team's Week 9 contest vs. Chicago and was placed on injured reserve, Nov. 5.

- ▶at San Francisco 49ers (9/8): Inactive.
- ▶vs. Washington Redskins (9/15): Made his NFL debut, appearing on special teams and collecting a tackle on the kickoff coverage unit.
- ►at Cincinnati Bengals (9/22) vs. Cleveland Browns (10/20): Played on special teams, but did not record any statistics.
- ►at Minnesota Vikings (10/27): Played on special teams, tallying a pair of tackles on the kickoff coverage unit.
- ▶vs. Chicago Bears (11/4): Played on special teams, but suffered a hamstring injury and did not return.

86 Brandon Bostick, TE, 1st Year, Newberry College

2013 Season: Athletic TE with intriguing upside who made the opening-day roster after spending the 2012 season as a member of the Packers' practice squad...Has seen his role expand following the season-ending injury to starter Jermichael Finley (neck)...For the season, has appeared in seven games and made five catches for 92 yards (18.4 avg.) and a TD, and has been credited with six tackles on special teams.

- ▶at San Francisco 49ers (9/8): Inactive.
- ▶vs. Washington Redskins (9/15): Made his NFL debut in the game on special teams and also briefly on offense, but did not record any statistics.
- ▶at Cincinnati Bengals (9/22): Played on special teams.
- ▶vs. Detroit Lions (10/6): Inactive.
- ►at Baltimore Ravens (10/13): Played on special teams and was credited with a tackle as a member of the kickoff coverage unit.
- ▶vs. Cleveland Browns (10/20): Played on both offense and special teams, but did not record any statistics.
- ▶at Minnesota Vikings (10/27): Appeared on both special teams and in spot duty on offense, recording a tackle as a member of the kickoff coverage team.
- ▶vs. Chicago Bears (11/4): Played on both offense and special teams...Was credited with a tackle as a member of the kickoff coverage team.
- ▶vs. Philadelphia Eagles (11/10): Saw extended action on offense, appearing on 29 plays and contributed the first receiving statistics of his career... Finished with three catches for 42 yards (14.0 avg.), including his first career TD, a 22-yard pass from QB Scott Tolzien in the third quarter...On the play, ran an out-and-up double move along the left sideline to beat S Patrick Chung, turning to catch the ball at the 5-yard line and falling forward into the end zone.
- ▶at New York Giants (11/17): Played on offense and special teams and finished with one catch, a 26-yarder in the second quarter... Was also credited with a tackle on special teams.
- ▶vs. Minnesota Vikings (11/24): Played on offense and special teams...Had a 24-yard catch just before halftime and also contributed a team-high two tackles on special teams.

93 Josh Boyd, DE, Rookie, Mississippi State

2013 Season: Rookie DL who was drafted by the Packers with the second of two fifth-round selections (No. 167 overall), was inactive for each of the first five games before making his NFL regular-season debut in Week 7 vs. Cleveland (Oct. 20)...For the season, has appeared in four games, but has yet to record any statistics.

- ▶at San Francisco 49ers (9/8): Inactive.
- ▶vs. Washington Redskins (9/15): Inactive.
- ▶at Cincinnati Bengals (9/22): Inactive.
- ▶vs. Detroit Lions (10/6): Inactive.
- ▶at Baltimore Ravens (10/13): Inactive.
- ▶vs. Cleveland Browns (10/20): Was activated on gameday due to a number of injuries affecting the roster and made his NFL debut, seeing seven plays on defense and three on special teams.
- ►at Minnesota Vikings (10/27): Appeared on three defensive plays, but did not record any statistics.
- ▶vs. Chicago Bears (11/4): Inactive.

- ▶vs. Philadelphia Eagles (11/10): Inactive.
- ►at New York Giants (11/17): Was active for the game, seeing action on four defensive snaps and three special teams plays.
- ▶vs. Minnesota Vikings (11/24): Played in the game on defense and special teams, but did not record any statistics.

11 Jarrett Boykin, WR, 2nd Year, Virginia Tech

2013 Season: Second-year WR who has stepped up in the face of injuries to the position group and made significant contributions on offense... Also serves as a coverage player on the various special teams units...Has played in all 11 games with three starts and made 34 catches for 513 yards (15.1 avg.) and two TDs...Has also posted a tackle on special teams.

- ►at San Francisco 49ers (9/8): Played on special teams, but did not record any statistics.
- ▶vs. Washington Redskins (9/15): Tallied his first coverage tackle of the season, being credited with a solo stop as a member of the kickoff team.
- ►at Cincinnati Bengals (9/22): Played on special teams and also briefly on offense, but did not record any statistics.
- ▶vs. Detroit Lions (10/6): Played on special teams and also in spot duty on offense, but did not record any statistics.
- ▶at Baltimore Ravens (10/13): Was pressed into the most extended action on offense of his career after starters Randall Cobb and James Jones departed with knee injuries before halftime...Saw time on 58 plays and finished with one catch, a career-long 43-yard play in the third quarter...On the play, caught the ball at the line of scrimmage and shook free of CB Jimmy Smith, darting up the field and breaking tackle attempts by both LB Josh Bynes and S James Ihedigbo before being dragged down at the Baltimore 25-yard line...The drive culminated with a 50-yard FG by K Mason Crosby that extended the Green Bay lead to 9-0.
- ▶vs. Cleveland Browns (10/20): Was pressed into making his first NFL start with both Cobb and Jones sidelined and proved up to the task, delivering an impressive performance that included a game and career-high eight catches for 103 yards (12.9 avg.) and his first career TD...Marked the seventh 100-yard game by a Packer in 2013, the fourth WR to do so, tying a team record set in 2012...Drew a 21-yard pass interference penalty against CB Buster Skrine in the fourth quarter and finished the drive two plays later witha 20-yard TD catch...Scored the TD when he turned Skrine around on a post corner, catching the pass from QB Aaron Rodgers at the 5-yard line and then powering over an attempted tackle by Skrine, extending the ball over the goal line into the end zone.
- ▶at Minnesota Vikings (10/27): Started for the second consecutive week and followed up his breakout performance with another productive outing, this time catching five passes for 89 yards (17.8 avg.)...Had a pair of first down catches of 11 and 18 yards and also drew a defensive pass interference against CB Xavier Rhodes on the Packers' game-opening TD drive...Also had a key conversion in the third quarter when he found himself open in the middle of the field and worked back toward a scrambling Rodgers, diving to corral a low throw and then picking himself up to extend forward and move the chains on what was a third-and-16...Drive culminated with a 25-yard TD by RB James Starks that made the score 38-17 Green Bay... Also had his game-long 27-yard catch in the fourth quarter on a vertical route along the sideline against CB Josh Robinson.
- ▶vs. Chicago Bears (11/4): Started the game as the No. 3 WR with Jones returning to the lineup...Finished with one catch for 15 yards.
- ▶vs. Philadelphia Eagles (11/10): Once again started as the No. 3 WR and delivered the most productive outing of his career, posting a personal-best 112 yards on a career-high-tying eight receptions (14.0 avg.)...Marked his second 100-yard outing in the last four games and was the ninth by a Packer in 2013, the third-highest total in franchise history...Made his game-long 36-yard catch in the second quarter on a defensive offsides free play...Got behind CB Cary Williams along the sideline and turned in the air, contorting his body to make the catch and get his feet down in bounds.
- ▶at New York Giants (11/17): Placed second on the team with six catches for 91 yards (15.2 avg.)...Ran a stutter-and-go double-move to get behind CB Trumaine McBride along the right sideline on the opening play of the fourth quarter, hauling in a game and career-long 52-yard catch that set up the Packers' lone TD of the game, a 4-yard run by RB Eddie Lacy three

plays later.

▶vs. Minnesota Vikings (11/24): Made five catches for 60 yards (12.0 avg.), including a 6-yard TD pass from QB Matt Flynn that pulled the Packers to within three points with 3:30 remaining in the game...Also beat CB Chris Cook down the left sideline on his game-long 34-yard catch in overtime, contorting his body in the air to get both feet down in bounds...The play set the offense up with a first-and-goal from the Vikings' 7-yard line and K Mason Crosby would kick a 20-yard FG three plays later to give the Packers a 26-23 lead.

42 Morgan Burnett, S, 4th Year, Georgia Tech

2013 Season: One of the veteran leaders of a young secondary, he made his season debut in Week 5 after sitting out the team's first three contests with a hamstring injury...Has appeared in eight games (all starts at SS) and posted 70 tackles (50 solo) and five passes defensed.

- ►at San Francisco 49ers (9/8): Aggravated a hamstring injury during the practice week and was rendered inactive for the season opener, snapping a streak of 35 consecutive starts (including playoffs).
- ▶vs. Washington Redskins (9/15): Inactive.
- ▶at Cincinnati Bengals (9/22): Inactive.
- ▶vs. Detroit Lions (10/6): Returned to the practice field following the team's bye week and was a full participant in the preparation...Started the game at SS and appeared on all 67 defensive plays, posting six tackles (four solo) and two passes defensed...One of his passes defensed came late in the third quarter when he deflected a would-be TD pass from QB Matthew Stafford to WR Patrick Edwards in the end zone.
- ►at Baltimore Ravens (10/13): Started and appeared on all 66 defensive plays, finishing with 11 tackles (nine solo)...Was an active part of a critical goal-line stand in the second quarter, assisting on tackles on three of the four plays that thwarted the Ravens, despite their starting with a first-and-goal from the Packers' 4-yard line.
- ▶vs. Cleveland Browns (10/20): Started and appeared on all 70 defensive plays, finishing with four tackles (all solo) and a pass defensed...Broke up a third down pass to WR Greg Little late in the first quarter to force a punt.
- ▶at Minnesota Vikings (10/27): Appeared on all 47 defensive plays and finished with nine tackles (seven solo) and a pass defensed.
- ▶vs. Chicago Bears (11/4): Posted a team-high 11 tackles (seven solo) and a pass defensed.
- ▶vs. Philadelphia Eagles (11/10): Played on all 61 defensive plays and posted four tackles (three solo).
- ►at New York Giants (11/17): Appeared on all 63 defensive plays and tied for the team lead with a season-high 13 tackles (eight solo).
- ▶vs. Minnesota Vikings (11/24): Started at SS and posted a team-high 12 tackles (eight solo).

24 Jarrett Bush, CB, 8th Year, Utah State

- **2013 Season:** Special teams ace and reserve CB who battled a hamstring injury in the season's early going...Has appeared in seven games, playing mostly on special teams, but also in spot duty on defense...Has recorded three tackles (two solo) and a pass defensed on defense in addition to three coverage tackles on special teams.
- ►at San Francisco 49ers (9/8): Appeared both in his usual role on special teams and on defense, where he participated on 20 plays in the absence of regulars Morgan Burnett and Casey Hayward, who were sidelined with hamstring injuries...Finished with one solo tackle on defense.
- ►vs. Washington Redskins (9/15): Suffered a hamstring injury during the week of practice and was rendered inactive on gameday...Marked the first game he'd missed since Week 16 of 2007, snapping a streak of 92 consecutive games played (including playoffs).
- ►at Cincinnati Bengals (9/22): Missed the practice week as he continued to rehabilitate the hamstring injury and was again inactive for the game.
- ▶vs. Detroit Lions (10/6): Returned to action after missing the Week 3 contest, and appeared on special teams.
- ►at Baltimore Ravens (10/13): Aggravated the hamstring injury in the previous week's game and was inactive on gameday.
- ▶vs. Cleveland Browns (10/20): Was limited during the practice week and although he was active and in uniform for the game, did not play.

- ▶at Minnesota Vikings (10/27): Returned to the field once again, appearing on special teams...Teamed with S M.D. Jennings to make a key block on S Andrew Sendejo early in the play that helped spring CB Micah Hyde's 93-yard punt return TD late in the second quarter.
- ▶vs. Chicago Bears (11/4): Played on special teams and also appeared on one defensive snap, recording an assisted tackle.
- ►vs. Philadelphia Eagles (11/10): Recorded two tackles as a member of the kickoff coverage unit.
- ▶at New York Giants (11/17): Was pressed into action with both Hayward and starting CB Sam Shields sidelined with hamstring injuries...Appeared on 16 defensive plays and recorded his first pass defensed of the season when he broke up a ball intended for TE Brandon Myers in the second quarter.
- ▶vs. Minnesota Vikings (11/24): Once again saw extended action with Shields inactive on gameday...Finished with one solo tackle on defense and another on special teams...Also downed a punt at the Minnesota 2-yard line in the second quarter.

18 Randall Cobb, WR, 3rd Year, Kentucky

- **2013 Season:** Emerging standout WR who has ascended to the forefront of the team's offense, and had appeared in five games with four starts before suffering a knee injury at Baltimore in Week 6 that will sideline him for an extended stretch during the regular season...Was placed on injured reserve with a designation to return, Oct. 15...At the time of his injury, owned a team-high 29 catches for 378 yards (13.0 avg.) and two TDs...A dynamic weapon who also lines up in the backfield, he also carried the ball four times for 78 yards (19.5 avg.)...Also appears occasionally on special teams, where he has returned three punts for 23 yards (7.7 avg.) and one kickoff for 10 yards.
- ▶at San Francisco 49ers (9/8): Despite missing almost the entire preseason with an injury, started the regular season strong by tying for the team high with seven receptions for 108 yards (15.4 avg.) and a TD...Marked what was then the second-highest yardage total and fourth 100-yard receiving outing of his career...Scored the team's first points of the season late in the first quarter when he caught a quick out against CB Carlos Rogers inside the 5-yard line and dove to extend himself across the goal line to tie the game at 7-7...Also carried twice out of the backfield for 6 yards (3.0 avg.) and contributed on special teams where his lone punt return went for 16 yards.
- ▶vs. Washington Redskins (9/15): Had another oustanding outing, posting a new career high with 128 receiving yards on a career-high-tying nine catches and a TD...Scored his second TD in as many weeks on a 35-yard play late in the first quarter that started with the Packers facing fourth-and-3 from the Washington 35-yard line...Beat LB Perry Riley Jr. over the middle and then raced upfield past the remaining defenders to extend the Packers' lead to 10-0 (following PAT)...Helped contribute to the team's franchise-record 295 yards after the catch, the most ever in the NFL since STATS LLC began recording the statistic in 1993...Also marked the fourth time he has eclipsed the century mark in his last five regular-season games.
- ▶at Cincinnati Bengals (9/22): Posted five catches for 54 yards (10.8 avg.)... Also had a hand in the game's deciding play in the fourth quarter... Following a fumble by RB Johnathan Franklin on a fourth-and-1 from the Cincinnati 30-yard line, tackled S Reggie Nelson from behind, dislodging the ball, but the fumble was recovered by CB Terence Newman, who returned it 58 yards for a TD to put Cincinnati ahead, 34-30 (following PAT).
- ▶vs. Detroit Lions (10/6): Delivered one of the game's highlight plays with a career-long 67-yard burst off of left tackle in the third quarter...The gain marked the longest carry by a Packer since RB Brandon Jackson's 71-yarder at Washington, Oct. 10, 2010, and was the longest run by a Green Bay WR since James Lofton's 83-yard TD at the N.Y. Giants on Sept. 20, 1982...His carry, combined with WR James Jones' 83-yard TD, made the Packers the first team to have both a 65-yard run and an 80-yard reception in the same game since the L.A. Raiders did so on Nov. 5, 1989... On the play, took a handoff from Rodgers off of the left edge, following a pulling C Evan Dietrich-Smith...Jumped through a tackle attempt by S Louis Delmas and darted up the sideline before being dragged down at

- the Detroit 22-yard line, setting up a 26-yard FG by K Mason Crosby that increased the Packers' lead to 9-3...Also had four catches for 35 yards (8.8 avg.) and returned a pair of punts for 7 yards (3.5 avg.).
- ▶at Baltimore Ravens (10/13): Made four catches for 53 yards (13.3 avg.) in the first two quarters before suffering a knee injury before halftime that forced him from the game...Caught a 15-yard pass from Rodgers to move the ball to the Ravens' 11-yard line with less than a minute remaining in the second quarter, but sustained a low hit on his knee from S Matt Elam and did not return to the game.
- ▶vs. Cleveland Browns (10/20): Was placed on injured reserve designated for return, Oct. 15 and was not part of the active roster on gameday.

2 Mason Crosby, K, 7th Year, Colorado

- 2013 Season: Veteran specialist who has enjoyed a bounce-back season after a challenging 2012...Has converted 25 of his 29 FG attempts through 11 games in addition to making all 29 PATs...Earned NFC Player of the Week honors for his performance in a Week 5 win over Detroit that saw him deliver a franchise-record-tying five FGs...Was later named the NFC's Special Teams Player of the Month after leading the NFL with 50 points and 13 FGs in October, the second time in his career he has earned the monthly distinction (November 2007)...In Week 12 vs. Minnesota, surpassed the 100-point plateau for the seventh consecutive season (2007-13), placing him second all-time in franchise history behind Ryan Longwell, who had eight 100-point seasons from 1997-2004.
- ►at San Francisco 49ers (9/8): Converted all four of his PAT tries, but did not attempt a FG during the game.
- ▶vs. Washington Redskins (9/15): Opened the game's scoring by converting his first FG attempt of the season, a 28-yard try that capped the offense's opening drive of the contest...Also converted all five of his PAT attempts.
- ▶at Cincinnati Bengals (9/22): Tallied the 22nd game of his career with threeor-more FG conversions, making kicks from 19, 26 and 41 yards during the game...Also succeeded on each of his three PATs.
- ▶vs. Detroit Lions (10/6): Earned NFC Special Teams Player of the Week honors for the fifth time in his career after tying a franchise record with his career-high five successful FG attempts during the game...Performance included makes of 26, 52, 31, 42 and 45 yards, helping to power a 22-9 victory over the Lions...The five FGs tied the record initially set by Chris Jacke on Nov. 11, 1990, that was later matched by Jacke again (Oct. 14, 1996) and Longwell on Sept. 24, 2000.
- ►at Baltimore Ravens (10/13): Was the team's primary source of scoring for the second consecutive week, converting four out of five FG attempts in a closely-contested 19-17 victory...Tallied successful attempts of 45, 31, 50 and 31 yards, marking the first time in his career he has had made four or more FGs in back-to-back games and setting a new franchise record with nine FGs over a two-game span.
- ▶vs. Cleveland Browns (10/20): Converted one of his two FG tries, hitting from 26 yards just before halftime...Also was successful each of his four PATs
- ▶at Minnesota Vikings (10/27): Was successful on all three of his FG attempts, including makes from 30, 20 and 45 yards, the 25th game of his career that he's had three or more FGs...During the game, surpassed WR Don Hutson (823) for No. 2 on the franchise's all-time scoring list...Also assumed kickoff responsibilities early in the game, after P Tim Masthay's opening kickoff was returned for a TD...Utilized a directional kickoff strategy for the remainder of the game, hitting three touchbacks.
- ▶vs. Chicago Bears (11/4): Converted FGs of 30 and 23 yards and was also successful on each PAT try...Also successfully executed a surprise onside kick early in the third quarter that was recovered by LB Jamari Lattimore and resulted in his 23-yard FG that gave Green Bay a 20-17 lead.
- ▶vs. Philadelphia Eagles (11/10): Made FGs of 26 and 35 yards...Saw his first attempt of the game, a 53-yarder, hit the right upright and also narrowly missed a 42-yard attempt in the second half.
- ▶at New York Giants (11/17): Converted each of his two FG tries and his lone PAT attempt...Was successful on a 57-yard FG on the last play of the first half, marking the longest FG in the history of MetLife Stadium and a new franchise record for the longest outdoor FG in team history (his franchise-record 58-yarder was indoors at Minnesota, 10/23/11)...Also hit one

touchback on his three kickoffs.

▶vs. Minnesota Vikings (11/24): Was successful on each of his FG attempts, a 27-yarder that tied the score at 23-23 with :46 remaining in the fourth quarter and a 20-yarder that gave the Packers a 26-23 early in the overtime period...In addition to hitting each of his PAT tries during the game, he surpassed the 100-point mark for the seventh consecutive season (2007-13)...HIs seven 100-point seasons are now second in franchise history behind Longwell's eight (1997-2004).

Streaks & Milestones

- Has 17 FGs of 50 yards or more in his career, and 25 games with three or more FGs.
- Reached 800 points after 100 career games, the fastest player to hit the 800-mark in club history ahead of Longwell (107 contests).
- In his career, is 177 of 227 (77.9) on FGs, and 335 of 337 on PATs (99.4).

76 Mike Daniels, DE, 2nd Year, Iowa

2013 Season: Developing young defender who has added size and made marked improvement in his second season, serving as one of the team's top reserve defensive linemen...Plays most regularly in the sub-defenses as an interior pass rusher, having appeared in all 11 games with one start and has made 25 tackles (14 solo) and ranks second on the team with 5.5 sacks.

- ►at San Francisco 49ers (9/8): Played on both special teams and defense... Appeared on 21 defensive plays, notching an assisted tackle.
- ▶vs. Washington Redskins (9/15): Had an impactful performance, appearing on 30 plays and posting three tackles (two solo) and two QB hits...Also shared a tackle for loss with LB Clay Matthews on a run by RB Alfred Morris where the defenders dropped him for a 1-yard loss.
- ▶at Cincinnati Bengals (9/22): Part of the defensive-line rotation once again, he performed well in 22 snaps of action, finishing with two tackles (both solo) and his first sack of the season...Sack came on a third down in the third quarter when he hustled to fight off LG Clint Boling to drop QB Andy Dalton for a 3-yard loss...Loss on the play forced a 52-yard FG attempt for Cincinnati on fourth down that was unscucessful.
- ▶vs. Detroit Lions (10/6): Played extensively with the team employing its nickel and dime defensive alignments for much of the game...Saw action on 30 plays and finished with three tackles (one solo, one for loss).
- ▶at Baltimore Ravens (10/13): Appeared on 37 plays, finishing with two tackles (one solo, one for loss)...Was part of a memorable goal-line stand by the defense that denied the Ravens points despite their starting with a first-and-goal from the Green Bay 4-yard line...Was part of the fourth-down stop on the series when he stood up LT Eugene Monroe and teamed with LB Jamari Lattimore and CB Micah Hyde to stop RB Bernard Pierce at the 1-yard line...Had a tackle for loss later in the game when he shed G Marshal Yanda and dropped RB Ray Rice for a 1-yard loss...Also drew a holding penalty against C Gino Gradkowski in the fourth quarter.
- ▶vs. Cleveland Browns (10/20): Appeared on 29 defensive plays and was credited with one tackle, a second-quarter sack of QB Brandon Weeden... On the play, fought his way past G Shawn Lauvao and dropped Weeden for a 10-yard loss...Was credited with two QB hits and two pressures during the game.
- ▶at Minnesota Vikings (10/27): Led the defensive line by appearing on 29 plays and delivered another impactful, productive performance, finishing with three tackles (two solo), a career-high two sacks, two QB hits and two pressures during the game...First sack came just before halftime when he walked C John Sullivan back into the pocket and shed him in time to take down QB Christian Ponder for a 6-yard loss...Later in the third quarter, rushed to the inside against G Charlie Johnson on a third down and disengaged to sack Ponder for a 7-yard loss, forcing a punt.
- ▶vs. Chicago Bears (11/4): Played on defense and special teams...Was credited with an assisted tackle, a QB hit and a pressure.
- ▶vs. Philadelphia Eagles (11/10): Had yet another productive outing up front, tallying four tackles (one solo), a half-sack, two QB hits and a pressure during the game...Recorded the half-sack in the fourth quarter when he darted to the inside and looped around C Jason Kelce to team with CB Tramon Williams to take down QB Nick Foles for a 9-yard loss...Foles fumbled the ball on the play and it was recovered by Williams at the Eagles'

13-yard line.

- ▶at New York Giants (11/17): Saw action on 34 defensive plays and finished with two solo tackles, three pressures and a QB hit.
- ▶vs. Minnesota Vikings (11/24): Started his first career game, opening at RDE in the base defense with regular starter Johnny Jolly sidelined with a groin injury...Posted three tackles (two solo) and a sack...Sack came in overtime when he dropped QB Christian Ponder for a 2-yard loss.

62 Evan Dietrich-Smith, C/G, 4th Year, Idaho State

2013 Season: Entered the season a starter for the first time in his career and has opened each of the first 11 games at center...Suffered a knee injury in the first half of the team's Week 10 contest vs. Philadelphia and did not return to the game...Took over as the starting center for the final two regular-season games and both postseason contests in 2012.

- ►at San Francisco 49ers (9/8): Opened the season as a starter for the first time in his career, contributing on all 62 offensive plays at C...Centered an offense that produced 385 total yards and four TD drives and did not have an errant snap during the game.
- ▶vs. Washington Redskins (9/15): Part of an offensive line that protected for one of the most prolific offensive outputs in franchise history...The unit amassed 580 yards on 70 plays (8.3 avg.) and allowed QB Aaron Rodgers time to complete 34 of 42 attempts for a career-high and franchise-record-tying 480 yards and four TDs with no INTs...Also cleared holes for RB James Starks for rush for 132 yards and a TD on 20 carries (6.6 avg.), making him and Rodgers the first pair of teammates in franchise history to surpass the 400-yards passing and 100-yards rushing milestones in the same game...The tandem also became the first players in NFL history to eclipse the 450-yard passing and 125-yard rushing marks on a day that saw the Packers post the second-highest single-game yardage output in franchise annals...Had a number of good blocks during the game, highlighted by his combination block with G T.J. Lang on Redskins NT Barry Cofield, helping to seal the backside on Starks' 32-yard TD run in the third quarter.
- ▶at Cincinnati Bengals (9/22): Helped key a running game that churned out 182 yards on 30 attempts (6.1 avg.), the highest regular-season total by the Packers since Oct. 25, 2009...Blocked for both Starks and rookie RB Johnathan Franklin, who made a rousing debut on offense by carrying 13 times for 103 yards (7.9 avg.) and a TD in the second half...Franklin's total marked the highest rushing-yardage total by a rookie in a game where he received his first rushing attempt in franchise history...Franklin's outing, combined with Starks the week prior, gave the Packers their first back-to-back 100-yard rushing games since Weeks 16-17 of the 2007 season... Flattened DT Devon Still on Franklin's game-long 51-yard carry in the third quarter, the longest run by a Packers rookie since RB Samkon Gado's 64-yard TD vs. Detroit on Dec. 11, 2005.
- ▶vs. Detroit Lions (10/6): A key cog in an offensive gameplan that focused on containing the powerful Detroit interior combo of DTs Ndamukong Suh and Nick Fairley...Helped both guards throughout the game as part of a protection unit that cleared the way for 449 yards on 64 plays (7.0 avg.) and six scoring drives (five FGs, one TD)...Had a key block on WR Randall Cobb's 67-yard run off of LT in the third quarter, the longest run by a Packer since Oct. 10, 2010...On the play, kicked to the outside and blocked LB DeAndre Levy, helping to create the lane used by Cobb to break into the secondary.
- ▶at Baltimore Ravens (10/13): Centered a blocking unit that produced another balanced, productive offensive effort that was highlighted by 140 rushing yards on 30 attempts (4.7), including the team's fourth consecutive game with a 99-plus-yard rusher, this time RB Eddie Lacy, who pounded out 120 yards on 23 carries (5.2 avg.)...Made a good block on LB Josh Bynes on Lacy's game-long 37-yard run off of the left side on the offense's second play of the game.
- ▶vs. Cleveland Browns (10/20): Helped block for an offense that produced five scoring drives (four TDs, one FG) and allowed Rodgers to complete 25 of 36 attempts for 260 yards and three TDs with no INTs, as the line also allowed just one sack during the game.
- ▶at Minnesota Vikings (10/27): Centered what was a dominating offensive effort that featured 464 yards and 73 plays (6.4 avg.), resulting in seven

scoring drives (four TDs, three FGs) in a road win over the division rivals... Part of a run-blocking unit that pounded out 182 yards and two TDs on 42 attempts (4.3 avg.) as both Lacy (94 yards) and Starks (57) found consistent running lanes up front...Came off the ball and flattened LB Erin Henderson on Starks' 25-yard TD run in the third quarter that extended the Green Bay lead to 38-17 (following PAT)...Also helped communicate in a challenging environment for a pass-protection unit that allowed Rodgers time to complete 24 of 29 attempts for 285 yards and two TDs with no INTs.

▶vs. Chicago Bears (11/4): Helped set the tone for a rush offense that gained 199 yards on 29 attempts (6.9 avg.), including a season-high 150 yards on 22 carries (6.8 avg.) for Lacy.

▶vs. Philadelphia Eagles (11/10): Started the game at C but suffered a knee injury in the second quarter and did not return.

▶at New York Giants (11/17): Was limited in practice during the week, but started the game at C and appeared on all 54 plays...Cleared LB Jacquian Williams out of the hole on Lacy's 4-yard TD run in the fourth quarter.

▶vs. Minnesota Vikings (11/24): Again battled through the practice week, but was active on gameday...Helped block for a powerful running game that churned out 196 yards and two TDs on 34 attempts (5.8 avg.)...Line consistently cleared holes for Lacy, who finished with 25 carries for 110 yards (4.4 avg.) and a TD.

88 Jermichael Finley, TE, 6th Year, Texas

2013 Season: Veteran playmaker at TE who carried the momentum of a strong training camp into the regular season and made 25 catches for 300 yards (12.0 avg.) and three TDs in six games (five starts)...Suffered a concussion on the opening drive at Cincinnati in Week 3 that held him out for the remainder of the game...Also sustained a significant neck injury vs. Cleveland in Week 7 that ultimately landed him on injured reserve, Nov. 5. ▶at San Francisco 49ers (9/8): Finished with five catches for 56 yards (11.2 avg.) and a TD...Scored the TD on a 12-yard play late in the second quarter, catching a quick out from QB Aaron Rodgers...Shed a tackle attempt by CB Perrish Cox near the sideline and then leapt over S Donte Whitner at the goal line, tying the game at 14-14 just before halftime...Marked his fourth straight regular season game with five-plus catches, the the longest such streak by a TE in team history.

▶vs. Washington Redskins (9/15): Built off of his solid peformance in the season opener by contributing six catches for 65 yards (10.8 avg.) and a TD against the Redskins...During the game, surpassed Ron Kramer (2,594) for No. 2 in franchise history for receiving yards by a TE...Made an excellent reactionary play on his TD in the second quarter...Was stalled on an initial fade route in the end zone, but spun away from CB DeAngelo Hall to work back to a scrambling Rodgers, leaping high in the air to pull down a 3-yard TD that extended the Packers' lead to 24-0 (following PAT)...Had a memorable effort play in the third quarter when he caught a quick pass from Rodgers at the line of scrimmage before turning upfield, breaking a tackle by S Reed Doughty, shedding another attempt by CB Josh Wilson and then spinning off of S Baccari Rambo along the sideline and remaining in bounds, before finally being tackled after what went down as a 27-yard gain.

►at Cincinnati Bengals (9/22): Started the game, but was removed after the Packers' first offensive series after suffering a concussion on a hit by S George Iloka on an intended pass and did not return.

▶vs. Detroit Lions (10/6): Returned to practice following the team's bye week and started at TE...Finished with a team-high six catches for 32 yards (5.3 avg.).

▶at Baltimore Ravens (10/13): Had a mostly quiet day, but came through when the offense needed him in the clutch, delivering a 52-yard catchand-run to convert a key third down in the waning moments of the fourth quarter, with the Packers clinging to a 19-17 lead...On the play, a third-and-3 from the Green Bay 27, beat S Matt Elam over the middle out of the right slot, catching a dart from Rodgers at the 37 and taking it all the way to the Baltimore 21-yard line, where the offense would run out the remaining 1:42...Finished the day with three catches for 75 yards (25.0 avg.).

▶vs. Cleveland Browns (10/20): With knee injuries shelving starting WRs Randall Cobb and James Jones, played an even bigger role in the team's

passing attack, finishing with five catches for 72 yards (14.4 avg.) and a TD...Started with a bang on the offense's second play from scrimmage, catching a deep drag route and breaking a tackle, before being brought down for a gain of 26...Two plays later, made one of the more impressive plays of his career when he caught a quick out from Rodgers on the left side, spun inside away from LB Craig Robertson, before running over S Tashaun Gipson and powering through a pair of other would-be tacklers on his way to the end zone for a 10-yard TD...Play marked the 20th TD of his career, the fourth most by a Packers TE...Saw his performance end on a troubling note when he made a 10-yard catch over the middle, but was hit in the head/neck area by Gipson and was carted off the field.

▶at Minnesota Vikings (10/27): Missed the week of preparation as he recovered from the neck injury and was given an indefinite timetable for a return, rendering him inactive on gameday...Marked the first game he'd missed since Oct. 17, 2010, snapping a streak of 41 consecutive games played (including playoffs).

▶vs. Chicago Bears (11/4): Inactive.

10 Matt Flynn, QB, 6th Year, Louisiana State

2013 Season: Veteran reserve QB who returns to the Packers after being drafted by the club in 2008 and spending the ensuing four seasons (2008-11) as the primary back-up to QB Aaron Rodgers...Spent the 2012 season with the Seattle Seahawks and was a member of both the Oakland Raiders and Buffalo Bills earlier in 2013...Was re-signed by Green Bay, Nov. 12, following an injury to QB Seneca Wallace (groin) in the team's Week 10 contest vs. Philadelphia (Nov. 10)...Came on in relief of QB Scott Tolzien (coach's decision) in the second half of the team's Week 12 contest vs. Minnesota, completing 21 of 36 attempts for 218 yards and a TD.

▶at New York Giants (11/17): Dressed for the game, but did not play.

▶vs. Minnesota Vikings (11/24): Was summoned by the coaching staff in the second half to replace Tolzien after the offense sputtered following an early TD in the first quarter...Went on to lead three fourth-quarter scoring drives (two TDs, one FG), a surge that erased a 16-point deficit and forced overtime in what was ultimately a 26-26 tie...Completed 21 of 36 passes for 218 yards and a TD with no INTs...First drive was a nine-play, 80-yard march that culminated with a 3-yard TD run by RB Eddie Lacy...Took the offense back down the field on the following possession for what was a 12-play, 76-yard drive that spanned 5:10 and saw him hit WR Jarrett Boykin for a 6-yard TD to pull the Packers to within three points (23-20) with just over three minutes left in the game...The offense took over again with 2:27 remaining and he quickly led a 10-play, 60-yard drive that set up a game-tying 27-yard FG by K Mason Crosby with :50 remaining...Drove the offense to the Vikings' 2-yard line on the opening possession of overtime, but was forced to settle for a 20-yard FG from Crosby, a 26-23 lead that was matched moments later in a game that ended in the franchise's first tie since September 20, 1987 (vs. Denver).

49 Robert Francois, LB, 4th Year, Boston College

2013 Season: Versatile backup linebacker and special teams performer who appeared in each of the first four games before suffering an Achilles injury in Week 5 that prematurely ended his season...Totaled two tackles on special teams and two assisted tackles on defense before being placed on injured reserve, Oct. 7.

►at San Francisco 49ers (9/8): Appeared in the game on special teams, but did not record any statistics.

▶vs. Washington Redskins (9/15): Played on special teams and was credited with making a tackle on the kickoff coverage unit.

▶at Cincinnati Bengals (9/22): Played on special teams and was credited with both a tackle and a forced fumble when he stripped WR Brandon Tate on the Packers' opening kickoff of the second half...The loose ball was recovered by Cincinnati RB Cedric Peerman.

▶vs. Detroit Lions (10/6): Saw his first action from scrimmage since Dec. 11, 2011, when he came on in relief of an injured Brad Jones late in the first half... Appeared on 12 defensive plays, registering two solo tackles, but suffered an injury to his Achilles tendon in the third quarter and did not return.

23 Johnathan Franklin, RB, Rookie, UCLA

2013 Season: Rookie ballcarrier who has added depth in the backfield and also participated on special teams in the season's early going...Has appeared in each of the first 11 games and totaled 19 carries for 107 yards (5.6 avg.) and a TD on the ground, in addition to four receptions for 30 yards (7.5 avg.)...Has also returned four kickoffs for 82 yards (20.5 avg.) and recorded two tackles on special teams.

▶at San Francisco 49ers (9/8): Dressed for the game and made his NFL debut as part of the kickoff return unit late in the fourth quarter.

▶vs. Washington Redskins (9/15): Played on special teams.

▶at Cincinnati Bengals (9/22): As one of only two active RBs, came on in relief of an injured James Starks (knee) after halftime and delivered an impressive performance, carrying 13 times for 103 yards (7.9 avg.) and a TD over the final two quarters...His 103 yards were the most in franchise history by a rookie RB in his first game with a rushing attempt and he became the first Green Bay rookie to rush for 100 yards on 13 or fewer carries since Steve Atkins ran for 110 yards on 12 carries (9.2 avg.) vs. New Orleans on Sept. 9, 1979...He also became the first Packers rookie to rush for over 100 yards in a regular-season game since RB Brandon Jackson had 113 vs. Detroit on Dec. 30, 2007, and the first Green Bay player to run for 100 yards in a half since RB Ryan Grant did so at Cleveland, Oct. 25, 2009...The outing was highlighted by a 51-yard burst off left tackle in the third quarter, a play that marked the longest run by a Green Bay rookie since Samkon Gado's 64-yard TD vs. Detroit, Dec. 11, 2005...Also chipped in three receptions for 23 yards (7.7 avg.).

▶vs. Detroit Lions (10/6): Served as the No. 2 RB behind fellow rookie Eddie Lacy with Starks sidelined due to the knee injury...Appeared on just seven offensive plays, carrying three times for 1 yard (0.3 avg.).

►at Baltimore Ravens (10/13): Played on special teams and also for one series on offense...Made one reception for 7 yards and had one carry that was stopped behind the the line for a 3-yard loss.

▶vs. Cleveland Browns (10/20): Saw limited action on offense, appearing on six plays and carrying twice for 6 yards (3.0 avg.)...One of his carries converted a third-and-1, continuing a drive that culminated with a 26-yard Mason Crosby FG before halftime.

▶at Minnesota Vikings (10/27): Was relegated exclusively to special teams duty with Starks returning to action from injury...Had two kickoff returns for 34 yards (17.0 avg.).

▶vs. Chicago Bears (11/4): Played on special teams where he was credited with a tackle on the coverage units.

►vs. Philadelphia Eagles (11/10): Played on special teams, but did not record any statistics.

▶at New York Giants (11/17): Played on special teams.

▶vs. Minnesota Vikings (11/24): Returned the opening kickoff 22 yards but suffered a concussion on the play and did not return to the game.

61 Brett Goode, LS, 6th Year, Arkansas

2013 Season: Reliable long snapper who has appeared in all 91 regular-season games and eight playoff contests since joining the club, including each of the first 11 contests of 2013.

►at San Francisco 49ers (9/8): Snapped for all four PATs and each of P Tim Masthay's six punts.

▶vs. Washington Redskins (9/15): Delivered snaps for all five PAT tries in addition to K Mason Crosby's first FG attempt of the season, a 28-yard make in the first quarter...Also snapped for each of Masthay's three punts.

►at Cincinnati Bengals (9/22): Snapped for all three of Crosby's successful FG attempts during the game, including makes of 19, 26 and 41 yards... Also centered each of the kicker's three PATs and Masthay's three punts.

▶vs. Detroit Lions (10/6): Centered all five of Crosby's franchise-record-tying FG conversions, marking just the fourth time in club history the number had been reached...Crosby was successful on attempts of 26, 52, 31, 42 and 45 yards, joining Chris Jacke (twice) and Ryan Longwell as the only two kickers in franchise history to achieve the feat.

▶at Baltimore Ravens (10/13): Snapped for another productive scoring day for the special teams as Crosby accounted for 13 of the Packers' 19 points (four FGs, one PAT) during the game...Centered the operation on FG conversions of 45, 31, 50, and 31 yards as Crosby set a franchise record with

nine FGs over a two-game span.

▶vs. Cleveland Browns (10/20): Centered each of Crosby's FG attempts, including a make from 26 yards and all four PATs...Also snapped for Masthay's three punts.

▶at Minnesota Vikings (10/27): Snapped for all three of Crosby's successful FG attempts, including makes from 30, 20 and 45 yards during the game... Did not see action as a member of the punting unit as the game marked the first time since Dec. 17, 1989, that the Packers did not attempt a punt during a game.

▶vs. Chicago Bears (11/4): Snapped for both of Crosby's successful FG attempts (30 and 23 yards)...Also centered each of Masthay's six punts, four of which were downed inside the 20-yard line and only one of which was returned.

▶vs. Philadelphia Eagles (11/10): Delivered snaps for each of Crosby's four FG attempts, including makes of 26 and 35 yards...Also centered both of Masthay's two punts.

▶at New York Giants (11/17): Had snaps for both of Crosby's successful FG attempts, including a 57-yarder on the last play of the first half that set a new franchise record for outdoor FGs and marked the longest in the history of MetLife Stadium...Also centered all four of Masthay's punts and delivered a direct snap to S M.D. Jennings on a fake-punt play in the third quarter that saw Jennings come up a yard shy of the first down.

▶vs. Minnesota Vikings (11/24): Snapped for both of Crosby's successful FG attempts, makes of 27 and 20 yards...Saw Crosby surpass the 100-point mark for the seventh consecutive season (2007-13), the second-highest total in franchise history, as six of those seasons have been with him as the long snapper...Also centered each of Masthay's career-high-tying eight punts, and recorded his first coverage tackle of the season when he brought down CB Marcus Sherels for no gain on a punt return in the third quarter.

10 Chris Harper, WR, Rookie, Kansas State

2013 Season: Rookie WR who was claimed off of waivers from the San Francisco 49ers, Oct. 18...Initially drafted by the Seattle Seahawks in the fourth round (No. 123 overall) of April's draft, but was released by the team at the conclusion of training camp and claimed by San Francisco... Has appeared in two games since joining the Packers, mostly on special teams, where he has posted two tackles on the coverage units.

▶vs. Cleveland Browns (10/20): Made his NFL debut on special teams, but did not record any statistics.

▶at Minnesota Vikings (10/27): Played on special teams and tied for the team high with two tackles on the coverage units, both coming as a member of the kickoff team.

▶vs. Chicago Bears (11/4): Inactive.

▶vs. Philadelphia Eagles (11/10): Inactive

▶at New York Giants (11/17): Inactive.

▶vs. Minnesota Vikings (11/24): Inactive.

50 A.J. Hawk, LB, 8th Year, Ohio State

2013 Season: Productive, assignment-sure defender who has played in 118 of a possible 121 regular-season games with 115 starts in his first eight-plus seasons...Has started each of the first 11 games in 2013 and leads the team with 109 tackles (81 solo), a career-high five sacks, a forced fumble, a fumble recovery and two passes defensed.

▶at San Francisco 49ers (9/8): Posted nine tackles (five solo, one for loss), helping to set the tone for a run defense that limited San Francisco to 90 yards on 34 rushing attempts (2.6 avg.) during the game.

▶vs. Washington Redskins (9/15): Finished with six tackles (three solo).

▶at Cincinnati Bengals (9/22): Tied for the team high with 13 tackles (10 solo, one for loss) and also added a fumble recovery in his first-ever regular-season game near his hometown...Tackle for loss came on a first-quarter bootleg pass to TE Jermaine Gresham, who he wrestled down for a 1-yard loss...Contributed to what were four consecutive turnover drives forced by the Packers' defense, recovering a fumble ripped from Gresham by LB Brad Jones in the second quarter...Marked the fifth fumble recovery of his career and first since the 2010 season.

▶vs. Detroit Lions (10/6): Played extensively after injuries struck the ILB

position, forcing opposite starter Brad Jones (hamstring) and top reserve Robert Francois (Achilles) from the game...Appeared on 60 plays and finished with a team-high 12 tackles (nine solo).

- ▶at Baltimore Ravens (10/13): Had one of the most impactful performances of his career, stepping forward with fellow starting LBs Jones (hamstring) and Clay Matthews (thumb) sidelined due to injuries...Posted 12 tackles (nine solo, five for loss), a career-high three sacks and a pass defensed... Saw his first sack come on the game's opening drive when he surged through the line of scrimmage to drop QB Joe Flacco for a 10-yard loss on a third down, forcing a punt...Had another sack in the second half when he again knifed between LG and LT, past a pass-protecting RB Ray Rice and nailed Flacco for a loss of 7 yards.
- ▶vs. Cleveland Browns (10/20): Started and appeared on 67 defensive plays, finishing with a team-high-tying 14 tackles (nine solo), three QB hits and one pass defensed.
- ▶at Minnesota Vikings (10/27): Saw action on all 47 defensive plays and finished with six tackles (all solo)...Shot through the line on the Vikings' first series in the first quarter and stopped RB Adrian Peterson for no gain. ▶vs. Chicago Bears (11/4): Finished with 10 tackles (eight solo).
- ▶vs. Philadelphia Eagles (11/10): Appeared on all 61 defensive plays, posting 10 tackles (eight solo, two for loss) and a pressure...Had a tackle for loss on the Eagles' opening drive when he charged through the line and dropped RB LeSean McCoy for a 3-yard loss.
- ▶at New York Giants (11/17): Started and played all 63 defensive snaps, finishing with six tackles (five solo) and a sack...Was credited with his careerhigh fourth sack of the season when he pursued QB Eli Manning on a scramble toward the left sideline and touched him down for a 1-yard loss. ▶vs. Minnesota Vikings (11/24): Finished second on the team with 11 tackles (nine solo, two for loss), a sack, a QB hit and his first forced fumble of the season...Tackled Peterson following a 3-yard reception in the second quarter and stripped the RB on his way to the ground, seeing the fumble recovered by LB Andy Mulumba...Marked his first forced fumble since Oct. 14, 2007, vs. Washington.

29 Casey Hayward, CB, 2nd Year, Vanderbilt

- **2013 Season:** Talented second-year playmaker who aggravated a hamstring injury during the preseason and was been sidelined throughout the early portion of the regular season...Eventually made his season debut at Minnesota in Week 8, but re-aggravated the injury in Week 10 vs. Philadelphia...Was placed on season-ending injured reserve, Nov. 23...For the season, appeared in three games and made 12 tackles (seven solo).
- ►at San Francisco 49ers (9/8): Sidelined with a hamstring injury that was aggravated during the preseason, he landed on the inactive list for the first time in his career.
- ▶vs. Washington Redskins (9/15) vs. Cleveland Browns (10/20): Inactive.
- ▶at Minnesota Vikings (10/27): Made his awaited 2013 season debut, seeing action on 22 defensive plays and finishing with an assisted tackle.
- ▶vs. Chicago Bears (11/4): Saw extended action in his second game back from injury, posting a career-high nine tackles (seven solo).
- ▶vs. Philadelphia Eagles (11/10): Started the game as the team's No. 3 CB and saw action on 23 plays, recording two assisted tackles... Aggravated the hamstring injury in the second half that had affected him throughout the early part of the season and did not return.
- ►at New York Giants (11/17): Was sidelined during the practice week and was inactive on gameday.

31 Davon House, CB, 3rd Year, New Mexico State

- **2013 Season:** Young defender who has also stood out on special teams in 2013...Has appeared in all 11 games with four starts and posted 23 tackles (21 solo), a sack, an INT and 11 passes defensed on defense... Also leads the club in tackles on special teams, where he has contributed a career-high eight stops on the coverage units.
- ▶at San Francisco 49ers (9/8): Appeared in the game on special teams, recording a team and career-high three tackles on the coverage units, including two as a member of the punt team and one on the kickoff unit... One of his punt tackles came in the fourth quarter when he came from the opposite side of the field to take down WR Kyle Williams, limiting him to

- a 1-yard return.
- ▶vs. Washington Redskins (9/15): Earned a special teams game ball for his performance that featured a team-leading two tackles on the coverage units, one each on the kickoff and punt teams...Also saw extended action on defense, appearing on 26 plays and posting the second sack of his career and a pass defensed...Came in unblocked on a CB blitz off the left edge in the second quarter, patiently waiting for QB Robert Griffin III to carry out a ball fake before taking him down for a 6-yard loss.
- ►at Cincinnati Bengals (9/22): Saw action on 35 defensive plays as an extra CB in the various subpackages, finishing with two solo tackles.
- ▶vs. Detroit Lions (10/6): Started as the team's No. 3 CB and went on to see action on 62 defensive plays, finishing with a career-high six tackles (all solo) and a pass defensed.
- ▶at Baltimore Ravens (10/13): Appeared on 14 defensive plays in the first half and posted one solo tackle and a trio of impressive passes defensed... The first pass break-up came along the sideline when he leapt to deflect an underthrown ball intended for WR Marlon Brown that he nearly intercepted...Later found himself matched against Brown on a similar deep ball down the sideline that he also batted away.
- ▶vs. Cleveland Browns (10/20): Had another productive outing, receiving one of the defensive game balls after appearing on 56 plays and finishing with four tackles (three solo and three passes defensed, including his first career INT...Picked off QB Brandon Weeden on a fourth-down play in the first quarter on what was an underthrown ball to WR Davone Bess near the sideline...Also had a pair of key pass break-ups in the fourth quarter...The first came on a fourth-and-15 play from the Green Bay 31-yard line when he swatted a deep ball away from WR Josh Gordon, forcing a turnover on downs...Later had another deflection of a third-down throw to Gordon that forced the Browns to attempt another fourth-down conversion.
- ▶at Minnesota Vikings (10/27): Played on defense and special teams...Saw 10 snaps from scrimmage and did not record any statistics...Notched on tackle as a member of the kickoff coverage team.
- ▶vs. Chicago Bears (11/4): Appeared on 24 plays and posted two solo tackles on defense...Also downed a punt by P Tim Masthay at the Chicago 1-yard line late in the second quarter.
- ▶vs. Philadelphia Eagles (11/10): Appeared on 28 defensive plays and posted one solo tackle.
- ▶at New York Giants (11/17): Was thrust into a starting role after regular starter Sam Shields sustained a hamstring injury late in the practice week and was inactive on gameday...Appeared on 58 defensive plays and finished with two solo tackles and a pass defensed...Broke up a third-down pass in the second quarter in the end zone intended for WR Victor Cruz, forcing a fourth-down try for the Giants offense.
- ▶vs. Minnesota Vikings (11/24): Once again started on the outside at RCB with Shields sidelined with the hamstring injury...Finished with four tackles (three solo) and a team-high two passes defensed...Dropped what would have been his second INT of the season in the second quarter when he stepped in front of a QB Christian Ponder pass intended for TE John Carlson.

33 Micah Hyde, CB, Rookie, Iowa

- **2013 Season:** Promising newcomer who turned in an impressive training camp and preseason and has translated that success into regular season play...Has appeared in each of the team's 11 games with one start, and has tallied 32 tackles (27 solo) a sack, a forced fumble and a pass defensed and five coverage tackles on special teams...Also serves as the club's primary returner, and has returned 19 punts for 242 yards and a TD (12.7 avg. that ranks No. 7 in the NFL) and 11 kickoffs for 229 yards (20.8 avg.).
- ►at San Francisco 49ers (9/8): Made his professional debut on both defense and special teams...Served as the team's nickel CB with Casey Hayward sidelined due to injury (hamstring)...Appeared on 25 defensive snaps and recorded three solo tackles.
- ▶vs. Washington Redskins (9/15): Saw time on 24 plays, but did not record any statistics.
- ►at Cincinnati Bengals (9/22): Made his first professional start, opening the game as the third CB in the defense's nickel alignment...Finished with four tackles (three solo).

- ▶vs. Detroit Lions (10/6): Saw brief action on defense and also played on special teams, where he attempted the first punt returns of his career, gaining 7 yards on a pair of returns (3.5 avg.).
- ▶at Baltimore Ravens (10/13): Enjoyed extended playing time, coming on in relief of CB Davon House in the second quarter as the team's nickel CB and appearing on 37 plays...Finished with six tackles (five solo) and both his first career sack and forced fumble...Sack came on the opening drive of the second half when he blitzed off of the left edge and drilled QB Joe Flacco for a 10-yard loss, jarring the ball loose, though it was recovered by the Ravens...Play came on third down and forced a punt...Had another tackle for loss when he tracked down WR Marlon Brown on an end-around later in the third quarter, dropping him for a 2-yard loss...Also enjoyed a productive day on special teams, returning five punts for 68 yards (13.6 avg.) with a long of 23.
- ▶vs. Cleveland Browns (10/20): Saw action on 21 defensive plays and finished with two solo tackles...Received the special teams game ball for his performance in the third phase, one that included a team-high three tackles on the coverage units (all on the kickoff team) and a punt return of 18 yards. ▶at Minnesota Vikings (10/27): Had one of the game's biggest plays, returning a second-quarter punt by P Jeff Locke 93 yards for the first TD of his career...Fielded the punt at the Green Bay 7-yard line and quickly shot forward between both converging Minnesota gunners...Ran up the right side of the field before cutting back to the left at the 30 to evade Locke and going the rest of the way down the left sideline untouched for the score, extending the Packers' lead to 24-10 before halftime...The return tied for the fourth-longest in team history...Also saw 19 plays on defense and finished with six tackles (four solo).
- ▶vs. Chicago Bears (11/4): Tallied a solo tackle on defense...Also returned two punts for 12 yards (6.0) and assumed the team's kickoff return duty, returning two kicks for 50 yards (25.0 avg.).
- ▶vs. Philadelphia Eagles (11/10): Played on defense and special teams...Did not record any statistics on defense as he saw time on just four plays... Returned one punt for 2 yards and four kickoffs for 69 yards (17.3 avg.).
- ▶at New York Giants (11/17): Saw action as a reserve CB with starter Sam Shields sidelined due to a hamstring injury...Saw action on 33 defensive plays and finished with six tackles (five solo).
- ▶vs. Minnesota Vikings (11/24): Played on both defense and special teams... Again played from scrimmage with Shields remaining sidelined and Casey Hayward being placed on injured reserve the day before the game...Posted four tackles (all solo, one for loss)...Tackle for loss came on a third-down play in the fourth quarter when he dropped WR Cordarelle Patterson for a 3-yard loss on a quick-hitting catch off the line of scrimmage, forcing a punt.

43 M.D. Jennings, S, 3rd Year, Arkansas State

- **2013 Season:** Has started each of the first 11 games at FS...For the season, has posted 58 tackles (49 solo), a sack, a fumble recovery that he returned for a TD and two passes defensed...Also has one tackle on special teams.
- ▶at San Francisco 49ers (9/8): Played the entire game in the absence of the injured Morgan Burnett (hamstring), finishing with eight tackles (all solo, one for loss)...TFL came late in the second quarter when he came up in run support to stop RB Frank Gore for a 2-yard loss.
- ▶vs. Washington Redskins (9/15): Started at FS and contributed six tackles (five solo).
- ▶at Cincinnati Bengals (9/22): Had an impactful performance, starting at FS and appearing on 51 plays, finishing with five tackles (four solo, one for loss), and notching both his first career sack and first fumble recovery... Returned the fumble 24 yards for his second career TD, becoming the first Green Bay safety to score on a fumble return since Darren Sharper vs. Jacksonville, Dec. 19, 2004...On the play, alertly picked up a ball that had been jarred loose from RB BenJarvus Green-Ellis' grasp by LB Clay Matthews in the backfield, got up off of the ground and went the rest of the way untouched for the Packers' first TD of the game, pulling them to within 14-10 early in the second quarter...On Cincinnati's next possession, blitzed off the left side of the defense and chased QB Andy Dalton down across the field, dropping him for a 4-yard loss.

- ▶vs. Detroit Lions (10/6): Started at FS with Burnett returning to the starting lineup at the SS position...Appeared on all 67 defensive plays and posted three tackles (all solo) and two passes defensed.
- ►at Baltimore Ravens (10/13): Started at FS and finished with six tackles (four solo).
- ▶vs. Cleveland Browns (10/20): Started at FS and appeared on 46 plays before giving way to Chris Banjo in the second half... Finished with three tackles (two solo).
- ▶at Minnesota Vikings (10/27): Opened the game and saw time on 37 defensive plays, finishing with three tackles (two solo)...Also played on special teams where he made one of the key blocks on CB Micah Hyde's 93-yard punt return in the second quarter...On the play, teamed with CB Jarrett Bush at the beginning of the return to block S Andrew Sendejo, creating the lane used by Hyde to break clear of the coverage unit and get into the open field.
- ▶vs. Chicago Bears (11/4): Finished with five tackles (all solo).
- ▶vs. Philadelphia Eagles (11/10): Started at FS and appeared on 50 defensive snaps, finishing with five tackles (all solo).
- ▶at New York Giants (11/17): Started at FS and posted seven tackles (five solo, one for loss)...Also took a direct snap from LS Brett Goode on a fourth-and-7 play from the Giants' 43-yard line in the third quarter, running for 6 yards off the right edge, but being taken down a yard shy of the first down marker.
- ▶vs. Minnesota Vikings (11/24): Started at FS and finished with seven tackles (six solo)...Also played on special teams, where he recorded his first coverage stop of the season.

97 Johnny Jolly, DE, 5th Year, Texas A&M

- **2013 Season:** Veteran defensive lineman who has returned to the club following a three-year hiatus due to an NFL-issued suspension for violation of the league's substance-abuse policy...Had his suspension lifted by the commissioner on March 4, 2013, and was legally cleared to rejoin the team for the conclusion of the offseason program in late May...Has appeared in 10 games with six starts and has posted 26 tackles (12 solo) and a sack.
- ▶at San Francisco 49ers (9/8): Appeared in his first NFL game since 1/10/2010, starting at LDE and participating on 35 defensive plays... Finished with two tackles (one solo) and was credited with a 2-yard sack for pressuring QB Colin Kaepernick out of bounds behind the line of scrimmage in the second quarter.
- ▶vs. Washington Redskins (9/15): Once again started at LDE and finished with three tackles (two solo, one for loss) and a QB hit during the game.
- ▶at Cincinnati Bengals (9/22): Appeared on 19 defensive plays and posted two assisted tackles.
- ▶vs. Detroit Lions (10/6): Tallied two tackles (both solo).
- ▶at Baltimore Ravens (10/13): Started at RDE and posted a season-high five tackles (three solo) as part of a run defense that yielded just 47 yards on 22 carries (2.1 avg.)...Was an active part of a second-quarter goal-line stand that saw the Ravens fail to convert despite having first-and-goal from the Green Bay 4-yard line...Finished one of the plays by tackling RB Ray Rice out of bounds at the 1-yard line.
- ▶vs. Cleveland Browns (10/20): Started and saw action on 20 plays, posting three tackles (two solo, two for loss), contributing to a run defense that limited the Browns to 83 rushing yards on 23 attempts (3.6 avg.), the fourth consecutive game the Packers held the opponent under the 85-yard mark.
- ▶at Minnesota Vikings (10/27): Started at RDE and appeared on 11 plays, tallying three tackles (one solo), a QB hit and a pressure.
- ▶vs. Chicago Bears (11/4): Appeared on 27 defensive plays and recorded two assisted tackles.
- ▶vs. Philadelphia Eagles (11/10): Appeared on 19 defensive plays and posted two tackles (one solo, one for loss).
- ▶at New York Giants (11/17): Started at RDE and saw time on 16 plays before aggravating a groin injury that limited him in practice during the week... Recorded two assisted tackles, but did not return to the game after half-time.
- ▶vs. Minnesota Vikings (11/24): Was sidelined during the practice due to the groin injury and was inactive on gameday.

59 Brad Jones, LB, 5th Year, Colorado

2013 Season: Starter at ILB who opened each of the first four games at the 'Mack' position before suffering a hamstring injury in the first half of the team's Week 5 game vs. Detroit...Missed the Week 6-8 contests due to the injury...Has posted 72 tackles (53 solo), three sacks, a forced fumble, a fumble recovery and a pass defensed.

- ►at San Francisco 49ers (9/8): Started at LB and rarely came off the field, finishing with a team-leading 14 tackles (10 solo).
- ▶vs. Washington Redskins (9/15): Posted six tackles (five solo) and QB hit.
- ▶at Cincinnati Bengals (9/22): Had an active game tying for the team lead with 13 tackles (11 solo, one for loss) and both a forced fumble and fumble recovery...Forced his second career fumble in the second quarter when he came off of his initial man to bring down TE Jermaine Gresham following a 9-yard gain, ripping the ball from his grasp on his way to the ground, where it was recovered by LB A.J. Hawk...Two possessions later, came off of his rush on a third-down play to recover a ball that had been jarred loose from QB Andy Dalton on a sack by LB Clay Matthews, the first fumble recovery of his career.
- ▶vs. Detroit Lions (10/6): Started at ILB and recorded five tackles (two solo) and his first sack of the season before departing just before halftime with a hamstring injury...On the sack, came through on a blitz and battled past a block by TE Brandon Pettigrew in the backfield, dropping QB Matthew Stafford for a 6-yard loss.
- ►at Baltimore Ravens (10/13): Was ruled out during the practice week and was inactive on gameday.
- ▶vs. Cleveland Browns (10/20): Inactive.
- ▶at Minnesota Vikings(10/27): Inactive.
- ▶vs. Chicago Bears (11/4): Returned to the lineup and was eased into action in a rotation with LB Jamari Lattimore...Started the game and finished with four tackles (two solo).
- ▶vs. Philadelphia Eagles (11/10): Started and appeared on 43 defensive plays, tallying seven tackles (six solo).
- ▶at New York Giants (11/17): Tied for the team lead with 13 tackles (11 solo, three for loss) and posted his second sack of the season...Played the line of scrimmage aggressively throughout the game, including in the third quarter when he shot past LG Kevin Boothe and dropped RB Andre Brown for a 2-yard loss...Recorded the sack in the fourth quarter when he timed the snap and came through untouched between C and LG and took down QB Eli Manning for a 9-yard loss.
- ▶vs. Minnesota Vikings (11/24): Posted 10 tackles (six solo, two for loss) and a sack for the second consecutive week...Was credited with a sack when he ran QB Christian Ponder down for a 3-yard loss late in the third quarter.

95 Datone Jones, DE, Rookie, UCLA

2013 Season: Drafted by the Packers with the No. 26 overall selection in the first round...Has contributed as part of the DL rotation, appearing mostly as inside rusher on passing downs...For the season, has played in all 11 games and recorded 16 tackles (10 solo), three sacks and a fumble recovery, and has also blocked a PAT on special teams.

- ►at San Francisco 49ers (9/8): Made his NFL debut, appearing on 18 defensive plays and finishing with two assisted tackles.
- ▶vs. Washington Redskins (9/15): Appeared on 20 plays and posted one solo tackle.
- ▶at Cincinnati Bengals (9/22): Saw action on 10 defensive plays and notched an assisted tackle...Contributed on special teams by blocking an extra point following a Bengals TD in the fourth quarter, swatting K Mike Nugent's attempt cleanly to hold the Packers lead at 30-27...Marked the first blocked PAT by the Packers since DE Cullen Jenkins had one at Carolina, Oct. 3, 2005.
- ▶vs. Detroit Lions (10/6): Appeared on 23 defensive plays and finished with one solo tackle.
- ▶at Baltimore Ravens (10/13): Saw action on 17 plays and recorded an assisted tackle, a QB hit and a fumble recovery...Was involved in the first turnover play of his young career when late in the first half he disengaged from a rush and picked up a fumble that had been forced on a strip-sack by LB Nick Perry...Returned the ball 20 yards to the Baltimore 13-yard line, where he was tackled with :02 remaining in the half, setting up a 31-yard

FG by K Mason Crosby.

- ▶vs. Cleveland Browns (10/20): Had a productive outing, appearing on 23 defensive plays and tallying three pressures and a QB hit.
- ▶at Minnesota Vikings (10/27): Appeared on 21 plays and finished with one solo tackle, two pressures and a QB hit.
- ▶vs. Chicago Bears (11/4): Tallied two tackles (both solo) and notched his first career sack when he took down QB Josh McCown for 1-yard loss in the second quarter.
- ▶vs. Philadelphia Eagles (11/10): Had his most productive game to this point in the season, finishing with four tackles (three solo, two for loss), a career-high two sacks and two QB hits...Both of his sacks came on third downs and forced Philadelphia punts...The first came on the Eagles' first posession when he dropped in a zone coverage on a third-and-13 and mirrored QB Nick Foles, who he steppep up to drop for a 2-yard loss as he tried to escape the pocket...Later picked up his second sack in impressive fashion as he bulled Pro Bowl LT Jason Peters backward and disengaged from the block to sack Foles for a 6-yard loss...The two sacks tied the single-game franchise rookie record and became the first rookie to achieve the feat since LB Brad Jones did so at Pittsburgh on Dec. 20, 2009.
- ▶at New York Giants (11/17): Appeared on 17 plays and posted an assisted tackle, two pressures and a QB hit.
- ▶vs. Minnesota Vikings (11/24): Finished with two solo tackles.

89 James Jones, WR, 7th Year, San Jose State

- 2013 Season: Veteran WR who has picked up where he left off in 2012 as an established, consistent threat in the Green Bay offense... Started the first five games and posted 20 catches for 349 yards (17.5 avg.) and two TDs...Suffered a knee injury at Baltimore in Week 6 that landed him on the inactive list for the Week 7-8 contests vs. Cleveland (Oct. 20)...For the season, has appeared in nine games (all starts), and made 34 catches for 545 yards (16.0 avg.) and two TDs. ▶at San Francisco 49ers (9/8): Started at WR, but did not record any statistics
- ▶vs. Washington Redskins (9/15): Rebounded from a quiet first week, delivering an excellent performance that featured career highs in both catches (11) and receiving yards (178) and an impressive 16.2-yard average...Did the majority of his damage in the first half, collecting nine of his catches and 152 of the yards before halftime, helping to stake the Packers to a 24-0 lead at the intermission...Became the first Packer to have double-digit receptions since WR Donald Driver (10) at Detroit on Nov. 22, 2007, and his 11 were the most since Driver posted the same number at Minnesota, Dec. 24, 2004...The yardage total was the most by a Green Bay player since Driver had 191 at Minnesota, Sept. 12, 2006, and became the first Packer to have an 11-catch, 175-yard receiving game since Javon Walker had 11-200 at Indianapolis, Sept. 26, 2004...Ran past CB David Amerson on a go-route in the second quarter, taking advantage of a blown coverage that resulted in a 57-yard gain, his longest reception since a 65-yard TD at Detroit, Nov. 24, 2011...The primary contributor the team's yards after the catch total of 295, the highest single-game mark in franchise history and the most in the NFL since the statistic began being kept in 1993.
- ▶at Cincinnati Bengals (9/22): Finished with four catches for 34 yards (8.5 avg.) and his first TD of the season, scoring from 7 yards out in the third quarter to extend the Green Bay lead to 30-14 (following PAT)...Also drew a defensive holding call on CB Adam Jones in the end zone that ultimately led to a FG...On the next drive, drew an unnecessary roughness penalty against LB Vontaze Burfict on what was ultimately also a FG drive.
- ▶vs. Detroit Lions (10/6): Had another impactful performance that saw him contribute a game-high 127 receiving yards and a TD on four catches, a 31.8-yard average...The outing was highlighted by his career-long 83-yard catch-and-run TD in the third quarter that extending the Green Bay lead to 16-3 (following PAT)...On the play, ran a go-route on the outside against CB Chris Houston, and when S Louis Delmas played the middle of the field against WR Randall Cobb, Jones streaked past Houston, catching the ball at the Green Bay 46-yard line and outrunning the CB the rest of the way for the score...The catch bested his previous career long, a 79-yarder at Denver on Oct. 29, 2007, and the performance marked the ninth 100-yard receiving game of his career...Combined with Cobb's 67-yard run earlier in

the quarter, the two became the first pair of teammates to have an 80-yard reception and 65-yard run in the same game since the Los Angeles Raiders accomplished the feat on Nov. 5, 1989...Directly contributed to Cobb's long run with a strong seal block on the outside against Houston that helped create the lane at the start of the run...Later beat Houston again on another contested ball, leaping to haul in a 39-yard pass despite a defensive pass interference flag.

- ▶at Baltimore Ravens (10/13): Started the game and made one catch for 10 yards...Suffered a knee injury while blocking on a running play in the first quarter when another player was blocked into him...Exited the game and did not return.
- ▶vs. Cleveland Browns (10/20): Was sidelined due to the knee injury during the practice week and ruled inactive on gameday, the first game in nearly five years that he'd missed due to injury (at New Orleans, 11/24/08), snapping a streak of 82 consecutive games played (including playoffs).
- ▶at Minnesota Vikings (10/27): Inactive.
- ▶vs. Chicago Bears (11/4): Returned to action after missing the previous two games...Started at WR and finished with one catch for 17 yards.
- ►vs. Philadelphia Eagles (11/10): Finished with four catches for 44 yards (11.0 avg.).
- ►at New York Giants (11/17): Started at WR and finished with two catches for 55 yards (27.5 avg.)...Saw his game-long 45-yard grab come in the second quarter when he beat CB Prince Amukamara to the inside on a deep vertical route and dove to make the catch and land at the Giants' 12-yard line.

 ►vs. Minnesota Vikings (11/24): Posted team highs with both his seven receptions and 80 yards (11.4 avg.)...Game-long 28-yard catch came at a critical point in the fourth quarter, a fourth-and-6 from the Vikings' 40-yard line
- tions and 80 yards (11.4 avg.)...Game-long 28-yard catch came at a critical point in the fourth quarter, a fourth-and-6 from the Vikings' 40-yard line with the Packers trailing 23-20...On what was a defensive offsides free play, worked his way back to the ball, one that was thrown up for grabs by QB Matt Flynn...Fought away from CB Marcus Sherels to make the catch and get the first down, extending a drive that culminated with a game-tying 27-yard FG by K Mason Crosby with :46 remaining in the game.

30 John Kuhn, FB, 8th Year, Shippensburg

- **2013 Season:** Steady pro who has played in 102 games with the Packers (2007-13), the most by an offensive player on the roster over that span... Missed the Week 3 contest at Cincinnati with a hamstring injury but has appeared in 10 games with four starts and posted 11 catches for 74 yards (6.7 avg.) and five carries for 23 yards (4.6 avg.).
- ▶at San Francisco 49ers (9/8): Played on both offense and special teams... Had one carry for 3 yards on offense and was credited with a special teams tackle as a member of the punt coverage unit.
- ▶vs. Washington Redskins (9/15): Started at FB and saw time on both special teams and on offense, but did not record any statistics...Suffered a hamstring injury during the game and did not return.
- ►at Cincinnati Bengals (9/22): Missed the practice week while rehabilitating the hamstring injury he suffered the week before and was inactive for the game...Marked just the third game he'd missed due to injury in his career. ►vs. Detroit Lions (10/6): Played on special teams, but did not record any statistics.
- ▶at Baltimore Ravens (10/13): Played on offense and special teams as he continued to be eased back into the lineup...Finished with two receptions for 9 yards (4.5 avg.) and one carry for 2 yards.
- ▶vs. Cleveland Browns (10/20): Appeared on offense and special teams, making one catch for 8 yards and carrying the ball once for 4 yards.
- ▶at Minnesota Vikings (10/27): Started at FB and appeared on 29 offensive plays, finishing with one catch for 7 yards...The reception marked a key conversion of a fourth-and-1 from the Minnesota 35-yard line early in the second quarter, continuing what was ultimately a 17-play, 70-yard FG drive that culminated with a 30-yard FG by K Mason Crosby.
- ▶vs. Chicago Bears (11/4): Appeared on offense and special teams, but did not record any statistics.
- ▶vs. Philadelphia Eagles (11/10): Carried once for 2 yards, converting a fourth-and-1 at the Philadelphia 26-yard line during a second-quarter drive...Also made a pair of catches for 10 yards (5.0 avg.).
- ►at New York Giants (11/17): Started at FB and finished with three catches for 11 yards (3.7 avg.) and also carried once for 12 yards, his longest rushing

attempt since Dec. 11, 2011.

▶vs. Minnesota Vikings (11/24): Posted a pair of receptions for 29 yards (14.5 avg.)...Hauled in his season-long 20-yard catch on a checkdown from QB Scott Tolzien, converting a third-and-9 from the Green Bay 24-yard line and kick-starting what was the Packers' first TD drive of the game.

27 Eddie Lacy, RB, Rookie, Alabama

- **2013 Season:** Rookie ballcarrier who has emerged as the lead back in the Packers' offense, having carried 197 times for 806 yards (4.1 avg.) and five TDs...His yardage total leads all NFL rookies, despite his missing all but the first series in Week 2 vs. Washington and missing the entire Week 3 contest at Cincinnati due to a concussion...Was named the NFL's Offensive Rookie of the Month for an October that saw him lead all players with 395 yards on 97 carries (4.1 avg.), as he joined RB Samkon Gado (November 2005) as the only two Packers to have ever earned the monthly honor...Has also made 22 catches for 158 yards (7.2 avg.) in the passing game.
- ▶at San Francisco 49ers (9/8): Had an up-and-down performance in his NFL debut, carrying 14 times for 41 yards (2.9 avg.) and a TD...Added a 31-yard reception on the offense's first TD drive in the first quarter, taking the ball all the way to San Francisco's 5-yard line on a screen pass from QB Aaron Rodgers...Rebounded from a costly second-quarter fumble to drive the running game in the second half, highlighted by a fourth-quarter drive in which he carried five times for 20 yards (4.0 avg.) and capped it with his first NFL TD, a 2-yard score that gave the Packers their first lead, 28-24... Became the third rookie to start the season opener at RB for Green Bay since the AFL-NFL merger in 1970, joining John Brockington (1971) and Brandon Jackson (2007).
- ▶vs. Washington Redskins (9/15): Started at RB, but suffered a concussion on the tail end of his first carry a 10-yard gain when S Brandon Meriweather's helmet made contact with his...Was removed from the game and did not return.
- ►at Cincinnati Bengals (9/22): Was sidelined during the practice week as he progressed through the NFL's concussion-testing protocol and was inactive for the game.
- ▶vs. Detroit Lions (10/6): Returned to action during the week of preparation and started the game at RB...Carried 23 times for 99 yards (4.3 avg.), finding consistent running lanes against a stout defensive front.
- ▶at Baltimore Ravens (10/13): Topped the century mark for the first time in his career with a memorable outing on the road against the defending champions...Carried 23 times for 120 yards (5.2 avg.) and set the tone almost immediately in what was a hard-fought, physical road win for Green Bay...Saw his first carry of the game go for 10 yards and made a sharp cutback on his second for what resulted in a season-long 37 yard burst off the left side...Repeatedly finished runs against a talented Ravens defense and his yardage total was the most surrendered by Baltimore at home since RB Peyton Hillis had 144 on 9/26/10 as a member of the Cleveland Browns... Coupled with his 99-yard effort in Week 5, became the first Green Bay rookie since RB John Brockington in 1971 to have 99-plus rushing yards in consecutive games...Delivered the knockout blow on the final drive of the fourth quarter with the Packers clinging to a 19-17 lead, going for 4 yards off the left side on a critical third-and-2, alertly sliding down in bounds and allowing the Packers to run out the remaining 1:32 on the clock.
- ▶vs. Cleveland Browns (10/20): Started at RB and grounded out 82 yards on 22 carries (3.7 avg.), scoring his second TD of the season...Also added a season-high five catches for 26 yards (5.2 avg.)...Scored the TD on a 1-yard run in the first quarter the capped an 11-play scoring drive and extended the early Green Bay lead to 14-0 (following PAT).
- ▶at Minnesota Vikings (10/27): Had another gritty performance, carrying a season-high 29 times for 94 yards (3.2 avg.) and teaming with fellow RB James Starks (7-57) to add a powerful ground game to the offense's efficient passing attack...Consistently fell forward on runs and scored his third TD of the season on a 1-yard carry in the third quarter that extended the Green Bay lead to 31-17 (following PAT)...Also chipped in four catches for 18 yards (4.5 avg.) in the passing game.
- ▶vs. Chicago Bears (11/4): Carried the offense on a night that saw Rodgers (collarbone) lost for the game at the end of the opening series...Finished

with 22 carries for a season-high 150 yards (6.9 avg.) and a TD...The yardage total was the second most in franchise history by a rookie (Samkon Gado - 171, Dec. 11, 2005) and the most by any Packer since RB Ryan Grant's 156-yard outing vs. Oakland, Dec. 9, 2007...On the offense's opening play of the second half, ripped off a career-long 56-yard run off the right side and was tackled at the 1-yard line...Rumbled into the end zone on the following play for a 1-yard TD that tied the score at 17-17.

- ▶vs. Philadelphia Eagles (11/10): Posted 73 rushing yards on 24 attempts (3.0 avg.), as he attempted to find running room despite injuries once again befalling the offense, most importantly the offensive line...The unit lost starting C Evan Dietrich-Smith, forcing G T.J. Lang to play the position for the first time in his career...Also saw QB Seneca Wallace, starting in place of the injured Rodgers (collarbone) exit the game following the first series with a groin injury...Also added two receptions for 11 yards (5.5 avg.).
- ▶at New York Giants (11/17): Had his most challenging rushing game as a pro, facing crowded fronts and an attacking Giants defense that limited him to 27 yards on 14 carries (1.9 avg.) during the game...Was able to score his fifth TD of the season on a 4-yard plunge in the fourth quarter that pulled the Packers to within 20-13 with 12:43 remaining, an effort play that saw him drag DT Cullen Jenkins with him on his way into the end zone...Also had two catches for 21 yards (10.5 avg.).
- ▶vs. Minnesota Vikings (11/24): Had what was his most statistically balanced game of the season, not only carrying 25 times for 110 yards (4.4 avg.) and a TD, but also posting new career highs with six catches for 48 yards (8.0 avg.)...Scored the TD on a 3-yard run in the fourth quarter, his sixth of the season, tying Gado for the most by a rookie in franchise history... Saw all six of his catches come during the three fourth-quarter scoring drives that erased a 16-point deficit, as he contributed 86 of his 158 total yards on those three possessions to help bring the Packers back to tie the game...Success on the ground led to what was his third 100-yard rushing game of the season.

70 T.J. Lang, G, 5th Year, Eastern Michigan

2013 Season: Veteran blocker who has made a successful transition to RG as part of what has been a balanced, productive offense in 2013...Has started each of the first 11 games and his 42 starts over the last two-plus seasons are the most by a Green Bay OL.

- ▶at San Francisco 49ers (9/8): Opened the season making his first career start at his new RG position, and helped the offense to four TD drives and 385 total yards, while surrending just two sacks to the 49ers' attacking front.
- ▶vs. Washington Redskins (9/15): Started at RG for a protection unit that bounced back from a rocky to start to contribute to what was a recordsetting day for the offense...Allowed QB Aaron Rodgers time to complete 34 of 42 attempts for a franchise-record-tying 480 yards and four TDs with no INTs...Also helped establish a strong running game that saw RB James Starks carry 20 times for 132 yards (6.6 avg.) and a TD, making him and Rodgers the first pair of teammates in NFL history to eclipse the 450-yard passing and 125-yard rushing marks in the same game.
- ▶at Cincinnati Bengals (9/22): Started at RG and split duty facing the talented DT tandem of Geno Atkins and Domata Peko for much of the game...Helped the offense produce another impressive rushing performance that yielded 182 yards on 30 attempts (6.1 avg.), the most in a game by the Packers since Oct. 25, 2009, at Cleveland (a game he started at LT)...Blocked for the second 100-yard rusher in as many weeks, as rookie RB Johnathan Franklin carried 13 times for 103 yards (7.9 avg.) and a TD, the first time the Packers have had back-to-back 100-yard rushers in consecutive games since Weeks 16-17 of the 2007 season...Made a good second-level block on LB Rey Maualuga on Franklin's 51-yard run in the third quarter, the longest by a Packers rookie since Dec. 11, 2005.
- ▶vs. Detroit Lions (10/6): Received one of the offense's game balls for his performance against the talented Lions' interior DL...Helped create consistent running lanes for a ground game that piled up 180 yards on 33 attempts (5.5 avg.) and consistently found holes up front...Made a pair of blocks on the backside of WR Randall Cobb's 67-yard run off of left tackle in the third quarter, the longest run by a Packer since Oct. 10, 2010... At the start of the play, started on DT Nick Fairley, before moving to the

second level to get just enough of LB Stephen Tulloch to free Cobb into the secondary.

- ▶at Baltimore Ravens (10/13): A key part of an offensive line that battled a tough Baltimore front seven en route to a 19-17 road win for Green Bay... Helped block for a run game that produced a 100-yard rusher for the third time in four games as rookie RB Eddie Lacy ground out 120 rushing yards on 23 attempts (5.2 avg.), and the team rushing numbers were 30 attempts for 140 yards (4.7 avg.) during the game...Took turns matching up against perennial Pro Bowl DT Haloti Ngata, and acquitted himself well, including on the game's second play, when he walled him off on what was a 37-yard game-long cutback run by Lacy.
- ▶vs. Cleveland Browns (10/20): Part of a protection unit that helped provide Rodgers time to complete 25 of 36 passes for 260 yards and three TDs with no INTs, while only being sacked once during the game...The offense produced five scoring drives (four TD, one FG) en route to a 31-13 victory. ▶at Minnesota Vikings (10/27): Contributed to an offensive line that cleared the way for 464 yards and seven scoring drives (four TDs, three FGs) in what was an impressive offensive outing...Protected for Rodgers as he completed 24 of 29 attempts for 285 yards and two TDs with no INTs, while being sacked just twice, both on broken plays near the line of scrimmage...Also helped create balance with the running game as the Packers ripped off 182 rushing yards and two TDs on 42 attempts (4.3 avg.)...Made a key block to wall off DT Kevin Williams and create the running lane used by Starks on his 25-yard TD in the third quarter that increased the Green Bay lead to 38-17.
- ▶vs. Chicago Bears (11/4): Started at RG, but exited the game in the second half after suffering a concussion and did not return.
- ▶vs. Philadelphia Eagles (11/10): Started at RG, but shifted to C in the second quarter after starter Evan Dietrich-Smith suffered a knee injury and did not return...Marked the first time in his career that he played the position in a game, and has now appeared at all five spots up front during his four-plus seasons...Made the challenging transition almost seamlessly during the game, as he did not have an errant snap and helped block for an offense that produced 396 yards on 75 plays (5.3 avg.).
- ▶at New York Giants (11/17): Returned to RG with Dietrich-Smith available for the game...Started at his familiar post and helped aid a protection unit that allowed QB Scott Tolzien to complete 24 of 34 attempts for 339 yards without being sacked in what was his first career start...Made a good block to seal the backside of Lacy's 4-yard TD run in the fourth quarter, staying in front of DT Johnathan Hankins as the RB plunged into the end zone.
- ▶vs. Minnesota Vikings (11/24): Helped block for an offense that hit its stride in the second half and produced 494 yards on 89 plays (5.6 avg.) during the game...Opened holes for a running game that produced 196 yards and two TDs on 34 attempts, the unit's second-highest yardage total through the season's first 11 games...The number included Lacy's 110 yards on 25 attempts (4.4 avg.), his third 100-yard game of the season...Also protected for QB Matt Flynn, who entered in the second half and completed 21 of 36 attempts for 218 yards and a TD, with no sacks or INTs.

57 Jamari Lattimore, LB, 3rd Year, Middle Tennessee State

- **2013 Season:** A core special teams player who has seen the most extended action of his career on defense due to injuries at the ILB position...Has appeared in all 11 games with three starts and made 28 tackles (23 solo) and two sacks on defense, and also added four stops, a blocked kick and an onside kick recovery on special teams.
- ►at San Francisco 49ers (9/8): Played on special teams, but did not record any statistics.
- ►vs. Washington Redskins (9/15): Played on special teams, but did not record any statistics.
- ▶at Cincinnati Bengals (9/22): Tallied a team-high two tackles on special teams, making a pair of stops on the kickoff coverage unit.
- ▶vs. Detroit Lions (10/6): Saw the first scrimmage action of his career, coming on in relief during the second half after both Brad Jones (hamstring) and Robert Francois (Achilles) departed with injuries...Appeared on 17 plays at ILB and finished with one solo tackle.
- ▶at Baltimore Ravens (10/13): Made his first career start at the 'Mack' LB position with Jones sidelined and Francois lost for the season...Turned in

an impressive debut outing that included seven tackles (five solo, two for loss) and a QB hit...Made one of his TFLs on the game's second play when he shot through the line and dropped RB Ray Rice for a 2-yard loss...Made another play behind the line on the first play of the second half when he powered through FB Vonta Leach and tackled RB Bernard Pierce for a loss of 3 yards in the backfield...Was also part of an inspired goal line effort in the second quarter that saw the Ravens fail to score despite a first-and-goal from the Green Bay 4-yard line...Capped the series by teaming with CB Micah Hyde and DT Mike Daniels on the crucial fourth-down play to stop Pierce short of the goal line.

▶vs. Cleveland Browns (10/20): Received a defensive game ball for his effort in what was his second career start...Saw action on 51 defensive plays and finished with a team-high-tying 14 tackles (11 solo, one for loss) and his first career sack...Sack came in the third quarter when he blitzed and fought off a block by G Shawn Lauvao to take down QB Brandon Weeden for a 2-yard loss.

▶at Minnesota Vikings (10/27): Started his third consecutive game and finished with three tackles (all solo) and recorded a sack for the second week in a row...Sack came in the fourth quarter when he blitzed between RG and RT and burst past G Brandon Fusco, pursuing QB Christian Ponder as he stepped forward in the pocket and dropping him at the line of scrimmage. ▶vs. Chicago Bears (11/4): Had a memorable performance on special teams during the game, blocking a punt and recovering the second onside kick of his career, a pair of possession-changing plays that ultimately resulted in 10 points for the Packers...Blocked the punt in the first quarter when he came through the protection and dove to bat P Adam Podlesh's kick that bounced all the way to the Chicago 32-yard line where it was recovered by S Chris Banjo...RB James Starks scored on a 32-yard TD on the first play of the ensuing series to give Green Bay a 10-7 lead...Later made the onside kickoff recovery on a surprise onside attempt that followed the Packers' TD on the opening drive of the second half...The ensuing series culminated with 23-yard FG by K Mason Crosby...On defense, rotated at ILB with a Jones returning from injury, and posted three tackles (all solo).

- ▶vs. Philadelphia Eagles (11/10): Played on special teams and also saw nine snaps on defense, but did not record any statistics.
- ►at New York Giants (11/17): Played in the game exclusively on special teams, but did not record any statistics.
- ▶vs. Minnesota Vikings (11/24): Played on special teams and also briefly on defense, but did not record any statistics.

8 Tim Masthay, P, 4th Year, Kentucky

2013 Season: Established specialist who continues to improve upon his own franchise records and has also undertaken the task of kicking off at times in 2013...Has punted 44 times for 1,940 yards (44.1 avg., 39.8 net), landing 16 inside the 20-yard line...Also has 15 touchbacks on kickoff opportunities through 11 games.

▶at San Francisco 49ers (9/8): Started the season strong with a six-punt outing that featured a gross average of 46.2 yards and a net of 44.8...Allowed just two returns for 8 yards (4.0 avg.)..Also undertook kickoff responsibilities for the first time in his career, netting three touchbacks in five attempts and making a solo tackle of CB Perrish Cox on a first-guarter return.

▶vs. Washington Redskins (9/15): Punted three times for 121 yards (40.3 avg., 37.3 net), landing one inside the 20-yard line...Also had seven kickoffs, booming four into the end zone for touchbacks.

▶at Cincinnati Bengals (9/22): Finished with three punts for 130 yards (43.3 avg. 43.3 net), landing all three inside the 20-yard line and not allowing a return...Also boomed two touchbacks on kickoffs and held for all three of K Mason Crosby's successful FG attempts and all three PATs during the game.

▶vs. Detroit Lions (10/6): Had three punts for 141 yards (47.0 avg., 33.7 net), landing one inside the 20-yard line...Drilled a career-high five kickoffs into the end zone for touchbacks...Also held for each of K Mason Crosby's franchise-record-tying five FGs, featuring makes from 26, 52, 31, 42 and 45 yards.

▶at Baltimore Ravens (10/13): Punted six times for 329 yards (54.8 avg., 41.8 net)...Also held for all five of Crosby's FG attempts, including four successful conversions (45, 31, 50, 31 yards), setting a new franchise record for

FGs over a two-game span (nine).

▶vs. Cleveland Browns (10/20): Had three punts for 90 yards (30.0 avg, 30.0 net), including one landed inside the 20-yard line...Marked his 85th career punt inside the 20, tying with Josh Bidwell for the second-most in franchise history (since 1976), trailing only Craig Hentrich (104).

▶at Minnesota Vikings (10/27): Saw his opening kickoff returned for a TD and was relieved of that duty by Crosby for the purpose of directional kicking for the remainder of the game...Did not attempt a punt on the evening, the result of an efficient offense and special teams that produced 44 points on seven scoring drives (four TDs, three FGs) and a punt return TD...Marked the first time since Dec. 17, 1989 (at Chicago), that Green Bay did not attempt a punt during a regular-season game.

▶vs. Chicago Bears (11/4): Punted six times for 250 yards (41.7 avg., 37.8 net), landing four inside the 20-yard line and allowing WR Devin Hester just one return during the game...During the game, surpassed Josh Bidwell for the second most punts inside the 20 in team history.

▶vs. Philadelphia Eagles (11/10): Had two punts for 96 yards (48.0 avg., 48.0 net), landing one inside the 20...Also held for each of Crosby's four FG attempts, including makes of 26 and 35 yards.

▶at New York Giants (11/17): Punted four times for 180 yards (45.0 avg., 37.0 net), landing one inside the 20...Drew a running-into-the-kicker penalty on WR Louis Murphy in the third quarter that moved the Packers into a fourth-and-7...The punt team attempted a direct-snap fake to S M.D. Jennings on the following play that came up a yard short of the first down...Also held for both of Crosby's successful FG attempts, including his 57-yarder as time expired in the first half, the longest outdoor FG in franchise history and the longest in the history of MetLife Stadium.

▶vs. Minnesota Vikings (11/24): Totaled a career-high-tying eight punts for 326 yards (40.8 avg., 40.8 net), landing three inside the 20-yard line...Had a punts downed at the Minnesota 2 and 4-yard lines during the game... Also held for Crosby's game-tying and go-ahead FGs late in the fourth quarter and in overtime, helping him surpass the 100-point mark for the seventh consecutive season (2007-13), the second most of the sort in team history.

52 Clay Matthews, LB, 5th Year, Southern California

2013 Season: Standout defender who has delivered his typically impactful performances when available during what was an injury-plagued first half of the season...Started each of the first four games at ROLB, but was forced from the Week 3 contest at Cincinnati before halftime with a hamstring injury and later a broken thumb in the team's Week 5 game vs. Detroit...Missed the Week 6-9 games in an effort to allow the thumb to heal properly and returned for the team's Week 10 matchup vs. Philadelphia, wearing a protective club cast on his hand...For the season, has posted 33 tackles (20 solo), a team-high six sacks, two forced fumbles and three passes defensed.

▶at San Francisco 49ers (9/8): Delivered an impactful performance, seeing time on 71 defensive plays and posting a career-high 10 tackles (eight solo), including three for loss and a sack...First TFL came on San Francisco's second drive when he shot inside of FB Bruce Miller and buried RB Kendall Hunter for a 7-yard loss...First sack of the season came late in the second quarter when he rushed to the inside of the protection and beat LG Mike lupati to take down QB Colin Kaepernick for a 6-yard loss...Dropped Kaepernick again in the third quarter when he once again exploded off the ball unblocked and stopped him for a 7-yard loss in the backfield on a designed QB run.

▶vs. Washington Redskins (9/15): Appeared on 55 plays and finished with four tackles (one solo, one for loss) and two QB hits...Tackle for loss came when he chased RB Alfred Morris from the backside on a running play and teamed with DE Mike Daniels to drop him for a 1-yard loss.

▶at Cincinnati Bengals (9/22): Rebounded from an unusually quiet outing the previous week to make a significant impact in a performance that was shortened due to injury...Finished with two tackles (both solo, both for loss), a sack and a career-high two forced fumbles (that were recovered by the Packers) despite exiting the game just before halftime with a hamstring injury...First forced fumble came on a third-and-1 play with the Packers trailing 14-3 in the second quarter...The Bengals attempted a running play

to the opposite side off of RT, but Matthews read the play and exploded down the line unblocked, flying in to nail RB BenJarvus Green-Ellis and jar the ball loose, where it was recovered by S M.D. Jennings and returned 24-yards for a TD...Triggered his first sack-fumble of the season on the Bengals' next drive when he surged upfield against LT Andrew Whitworth before coming back toward the pocket to drill QB Andy Dalton and knock the ball out, where it was recovered by LB Brad Jones...His pair of turnovers resulted in 10 points amidst a 30-point unanswered stretch by Green Bay in the second and third quarters.

- ▶vs. Detroit Lions (10/6): Started and appeared on 42 defensive plays before departing in the third quarter with a thumb injury...Finished with six tackles (three solo), his third sack of the season and a pass defensed...Suffered the injury on the sack play when he came free off the edge and dropped QB Matthew Stafford for a 12-yard loss.
- ►at Baltimore Ravens (10/13): Underwent surgery to repair his thumb following the Lions game and was inactive on gameday.
- ▶vs. Cleveland Browns (10/20) vs. Chicago Bears (11/4): Inactive.
- ▶vs. Philadelphia Eagles (11/10): Returned to action during the practice week, wearing a protective club cast on his right hand as the thumb continued to heal...Started the game at ROLB and appeared on 36 defensive plays, but was noticeably affected by the immobility of his hand...Finished with three tackles (one solo).
- ▶at New York Giants (11/17): Started the game and played 58 snaps with increased effectiveness due to a significantly reduced cast on his right hand...Finished with four tackles (two solo), a sack, two passes defensed and both a QB hit and a pressure...Set the tone for his play on the game's first play when he set the edge against TE Bear Pascoe and buried RB Andre Brown for a 3-yard loss in the backfield...Both of his passes defensed came on balls batted at the line of scrimmage, including one that forced WR Hakeem Nicks to catch the deflection behind the line and led to a TFL for CB Tramon Williams...Sack came on a third down in the fourth quarter when he lined up over RG and fought his way toward the middle of the pocket to drop QB Eli Manning for a 7-yard loss, forcing a punt.
- ▶vs. Minnesota Vikings (11/24): Posted his first multi-sack outing of the season, playing once again with a less restrictive cast over his recovering right thumb...Finished with four tackles (three solo, two for loss), two sacks and three QB hits...Had his first sack on the Vikings' first possession of the game, dropping QB Christian Ponder for an 8-yard loss, to force a third-and-long that ultimately resulted in a punt...Second sack came later in the first quarter on a third-down play when he stopped Ponder for a 1-yard loss that forced the Vikings to attempt a FG.

22 Jerron McMillian, S, 2nd Year, Maine

- **2013 Season:** Second-year man who continues to compete for playing time in the secondary and is also a factor on special teams...Has appeared in all 11 games with two starts and tallied 17 tackles (14 solo) and a pass defensed...Also has contributed two tackles on special teams.
- ▶at San Francisco 49ers (9/8): With regular starter Morgan Burnett sidelined by a hamstring injury, started at SS with M.D. Jennings shifting to FS and appeared on all 75 defensive plays, tallying seven tackles (six solo) during the game.
- ▶vs. Washington Redskins (9/15): Started at SS in the continued absence of Burnett and finished with five tackles (all solo).
- ▶at Cincinnati Bengals (9/22): Appeared on 12 defensive plays and finished with one assisted tackle and one pass defensed...Broke up a third-down pass intended for TE Jermaine Gresham in the second quarter to force a punt.
- ▶vs. Detroit Lions (10/6): Relegated to reserve duty with Burnett returning to action...Appeared on 20 defensive plays and posted two solo tackles...Also added a tackle as a member of the kickoff coverage team, dropping WR Micheal Spurlock at the Detroit 16-yard line in the first quarter.
- ►at Baltimore Ravens (10/13): Appeared on 22 defensive plays and had one solo tackle.
- ▶vs. Cleveland Browns (10/20): Played exclusively on special teams and was credited with a tackle on the punt coverage unit.
- ▶at Minnesota Vikings (10/27): Appeared on special teams, where he had a hand in one of the game's impactful plays...Made a key block on CB

Marcus Sherels to help create a lane at the beginning of a second-quarter punt return that CB Micah Hyde brought back for a 93-yard TD.

- ▶vs. Chicago Bears (11/4): Played on special teams and also three defensive snaps, recording an assisted tackle.
- ▶vs. Philadelphia Eagles (11/10): Played on special teams, but did not record any statistics.
- ▶at New York Giants (11/17): Played on special teams.
- ▶vs. Minnesota Vikings (11/24): Played on special teams and also briefly on defense, but did not record any statistics.

55 Andy Mulumba, LB, Rookie, Eastern Michigan

2013 Season: One of three non-drafted free agents to make the opening-day roster in 2013, joining S Chris Banjo and G Lane Taylor...A collegiate DE who has undertaken the conversion to OLB in the Packers' 3-4 defensive front, he has played in nine games with two starts and posted 15 tackles (five solo) and a fumble recovery on defense and four stops on special teams...Sustained an ankle injury in the team's Week 9 contest vs. Chicago and was inactive for the ensuing two games.

- ►at San Francisco 49ers (9/8): Made his professional debut on special teams, but did not record any statistics.
- ▶vs. Washington Redskins (9/15): Played on special teams, recording his first career coverage tackle on the punt team...Also saw his first action from scrimmage, appearing on eight defensive plays in the second half and recording an assisted tackle.
- ▶at Cincinnati Bengals (9/22): Participated on special teams, recording a solo tackle as a member of the kickoff coverage unit.
- ▶vs. Detroit Lions (10/6): Appeared on both defense and special teams... Entered the OLB rotation in the second half after LB Clay Matthews suffered a thumb injury and did not return...Appeared on 17 defensive plays and finished with a season-high three tackles (two solo)...Also tallied another special teams tackle as a member of the kickoff coverage unit.
- ►at Baltimore Ravens (10/13): Saw extended action with Matthews sidelined with the thumb injury, appearing on 37 defensive plays and recording four tackles (three solo) and a pressure.
- ▶vs. Cleveland Browns (10/20): With injuries to Matthews and fellow OLB Nick Perry (foot), started his first career game, opening the contest at LOLB...Appeared on 60 plays and posted an assisted tackle.
- ►at Minnesota Vikings (10/27): Saw action on 14 defensive plays and posted one solo tackle and a QB hit.
- ▶vs. Chicago Bears (11/4): Started at ROLB...Appeared on 21 defensive plays, recording an assisted tackle...Suffered an ankle injury in the first half and did not return.
- ightharpoonup vs. Philadelphia Eagles (11/10): Was limited during the practice week due to the ankle injury and was inactive on gameday.
- ►at New York Giants (11/17): Was again limited throughout the practice week and was inactive on gameday.
- ▶vs. Minnesota Vikings (11/24): Practiced more rigorously during the week and returned to the active lineup on gameday...Played on defense and special teams...Finished with three tackles (one solo) and was involved in the first turnover play of his career when he recovered a fumble by RB Adrian Peterson in the second quarter that had been ripped loose by LB A.J. Hawk.

96 Mike Neal, DE/LB, 4th Year, Purdue

2013 Season: Multi-talented power player who began the 2013 season in a DE/OLB hybrid role that has him lining up in various places across the defensive front...Has seen the majority of his playing time as an OLB, having played in all 11 games with seven starts (at LOLB) and registered a career-high 41 tackles (23 solo), three sacks, an INT and a pass defensed. ▶at San Francisco 49ers (9/8): Saw split action in his debut role as a hybrid OLB/DE, ultimately appearing on 45 defensive plays and finishing with a career-high seven tackles (two solo).

▶vs. Washington Redskins (9/15): Saw 33 snaps split almost evenly between the two positions and finished with three tackles (two solo) and also posted the first INT of his career...INT of QB Robert Griffin III came late in the second quarter when he carried TE Logan Paulsen down the seam before passing him to the safety...Turned back to see a ball carrom off of

the hands of WR Joshua Morgan and into the air where he collected it and returned it 5 yards.

- ▶at Cincinnati Bengals (9/22): Saw action on 35 plays between the two postions and finished with two tackles (one solo).
- ▶vs. Detroit Lions (10/6): Had his finest performance as a pro, earning a defensive game ball after making his first career start at OLB and posting a career-high eight tackles (five solo, three for loss) and his first sack of the season...Beat RT Jason Fox on the Lions' two-minute drive before halftime, dropping QB Matthew Stafford for a 4-yard loss.
- ▶at Baltimore Ravens (10/13): Started at LOLB and played extensively with fellow OLB Clay Matthews sidelined with a thumb injury...Appeared on 51 defensive plays and was credited with a QB hit.
- ▶vs. Cleveland Browns (10/20): Saw action on 34 defensive plays and was credited with a QB hit and a pressure.
- ▶at Minnesota Vikings (10/27): With both Matthews and fellow OLB Nick Perry (foot) remaining sidelined, he started at LOLB and appeared on 42 plays, finishing with two tackles (both solo) and both a QB hit and a pres-
- ▶vs. Chicago Bears (11/4): Started at LOLB and finished with six tackles (three solo) and two QB hits.
- ▶vs. Philadelphia Eagles (11/10): Started at LOLB and appeared on 38 plays, finishing with three solo tackles.
- ▶at New York Giants (11/17): Started at LOLB and sat action on 50 plays, tallying four tackles (two solo, one for loss) and his second sack of the season...Sack came in the fourth quarter when he made a rare appearance in a two-point stance as one of two down linemen in one of the sub-defenses... Ripped his away around the left edge past LT Will Beatty and dropped QB Eli Manning for a 6-yard loss to force a punt.
- ▶vs. Minnesota Vikings (11/24): Turned in one of his most productive outings of the season, finishing with six tackles (four solo, three for loss), a sack and a QB hit during the game...Took down QB Christian Ponder for a 5-yard loss on a broken play on the Vikings' first possession...Later recorded the sack on a third down in the fourth quarter when he dropped Ponder for minus-1 to force a punt, giving the Packers a final possession to successfully tie the game and send it to overtime.

87 Jordy Nelson, WR, 6th Year, Kansas State

- 2013 Season: Sixth-year veteran wideout who has bounced back from an injury-plagued 2012 season to re-establish himself as the differencemaking downfield force he was during his breakout 2011 campaign...Has started each of the first 11 games and leads the team with 61 catches, 947 receiving yards (15.5 avg.), and seven TDs.
- ▶at San Francisco 49ers (9/8): Despite missing all but one series of the preseason due to injury, he opened the regular season in stride, tying for a team high with seven catches for 130 yards (18.6 avg.) and a TD... Marked his 10th career 100-yard receiving game and the yardage output was his second highest ever in the regular season...Scored on an 8-yard slant from QB Aaron Rodgers late in the third guarter to tie the game at 21-21...Highlight catch came in the fourth guarter when he extended out over the sideline and kept both feet in bounds to secure a 37-vard pass from Rodgers at the San Francisco 13-yard line...The offense would score a TD four plays later to give Green Bay its first lead, 28-24.
- ▶vs. Washington Redskins (9/15): Had an efficient and impactful performance, contributing three catches for 66 yards (22.0 avg.) and two TDs in the 38-20 victory...Caught his first TD in the second quarter when he beat CB DeAngelo Hall on a skinny post to the end zone on a third-and-goal play from the 14-yard line...Second TD came in the third guarter when he twisted his body in the air to leap and secure a high back-shoulder throw by Rodgers in the end zone from 15 yards out, extended the Packers' lead to 31-0 (following PAT)...Also had his game-long 37-yard catch in the third quarter when he beat CB David Amerson down the sideline and hauled in the pass despite a defensive pass interference penalty on the play, setting up RB James Starks' 32-yard TD run on the ensuing play.
- ▶at Cincinnati Bengals (9/22): Had another productive day, finishing with team highs in both receptions (eight) and receiving yards (93)...Made another acrobatic sideline catch, this time on a 30-yard pass from Rodgers in the third quarter after getting behind CB Terence Newman and twisting

- his body to get both feet down in bounds...Set up a 7-yard TD pass from Rodgers to WR James Jones two plays later that extended the Green Bay lead to 30-14.
- ▶vs. Detroit Lions (10/6): Posted five catches for 82 yards (16.4 avg.)...Four of his catches moved the chains for first downs and his long grab of 31 yards came in the fourth quarter and was yet another acrobatic play along the sideline that saw him get both feet down in bounds in front of CB Rashean Mathis.
- ▶at Baltimore Ravens (10/13): Was the last man standing after fellow starting WRs Randall Cobb and James Jones departed with knee injuries before halftime, making his participation and contribution even more significant... Finished the game with four catches for a game-high 113 yards (28.3 avg.), highlighted by a 64-yard TD pass from Rodgers that helped put the game out of reach late in the third guarter... Made his first catch before halftime, beating CB Lardarius Webb to the inside on a 34-yard catch-and-run late in the second guarter...On the TD, gained an inside release and sped past Webb who had played up on a play-action run fake to the opposite side of the field...Raced into the secondary past both safeties and caught a perfectly placed throw from Rodgers at the Ravens' 10-yard line, going into the end zone to extend the lead to 16-3 (following PAT).
- ▶vs. Cleveland Browns (10/20): With both Cobb and Jones sidelined, started and appeared on 66 offensive plays, making five catches for 42 yards (8.4 avg.) and a TD...Found himself matched against emerging CB Joe Haden for most of the game...Caught a 1-yard TD pass on a slant in front of Haden in the fourth quarter that extended the Green Bay lead to 24-6 (following
- ▶at Minnesota Vikings (10/27): Delivered an outstanding performance on the road against the division rivals in primetime, making a game-high seven catches for 123 yards (17.6 avg.) and two TDs...First TD capped the offense's opening drive of the game, a 14-play, 90-yard march that answered the Vikings' return of the opening kickoff for a TD...On the play, ran a corner route from the right slot against CB Josh Robinson, catching a contested pass in the back of the end zone and getting both feet down as he went to the ground...Scored again in the second guarter on a thirdand-6 from the Packers' 24-yard line... Again lined up in the right slot and released free down the seam where he caught a quick throw from Rodgers at the 33, breaking a tackle by LB Chad Greenway and cutting across the secondary with the ball, getting away from S Andrew Sendejo and continuing down the sideline for a 76-yard TD.
- ▶vs. Chicago Bears (11/4): Posted four catches for a team-high 67 yards (16.8 avg.).
- ▶vs. Philadelphia Eagles (11/10): Started the game and finished with six catches for 56 yards (9.3 avg.)...Faced the challenge of QB Aaron Rodgers being sidelined (collarbone), and saw No. 2 Seneca Wallace start the game, but exit following the opening drive with a groin injury...Caught passes from reserve QB Scott Tolzien, who was making his NFL debut...Had what looked like a 7-yard TD ruled incomplete in the end zone in the fourth quarter as an official review determined he did not complete the catch as he went to the ground.
- ▶at New York Giants (11/17): Posted a team-high eight catches and a gamehigh 117 yards (14.6 avg.), his fourth 100-yard outing of the season... Game-long 29-yard catch came in the third guarter when he beat CB Terrell Thomas out of the right slot down the sideline and extended himself to haul in the pass over his shoulder...Contributions helped Tolzien post the most passing yards (339) by a QB in his first career start in franchise history. ▶vs. Minnesota Vikings (11/24): Finished with four catches for 58 yards (14.5
- avg.).

74 Marshall Newhouse, T, 4th Year, Texas Christian

- 2013 Season: Experienced OL who serves as the top backup at both tackle positions on the offensive line...Has appeared in all 11 games, with two starts (at RT)...Played predominantly as a member of the placement protection units on special teams early in the season before first appearing at RT during the second half of the team's Week 9 contest vs. Chicago and then starting the Week 11-12 games at the N.Y. Giants and vs. Minnesota.
- ▶at San Francisco 49ers (9/8): Played in the game on special teams.
- ▶vs. Washington Redskins (9/15): Played on special teams.

- ▶at Cincinnati Bengals (9/22): Played on special teams.
- ▶vs. Detroit Lions (10/6): Played on special teams, including the FG protection unit that helped block for K Mason Crosby's franchise-record-tying five FGs during the game.
- ►at Baltimore Ravens (10/13): Part of the protection unit on the placement team once again, helping to protect for each of Crosby's five FG attempts, including four conversions that helped him set the franchise record for the most successful FGs over a two-game stretch (nine).
- ▶vs. Cleveland Browns (10/20): Played on special teams, but also appeared on one snap as an extra blocker on offense.
- ▶at Minnesota Vikings (10/27): Appeared on special teams and also saw five plays as an extra blocker on offense.
- ▶vs. Chicago Bears (11/4): Entered the game at RT in the second half after starting RG T.J. Lang exited the game with a concussion...Marked his most extended playing time on offense to this point in the season.
- ▶vs. Philadelphia Eagles (11/10): Was once again thrust into action after C Evan Dietrich-Smith departed with a knee injury in the second quarter... The injury moved Lang to C, RT Don Barclay inside to RG and Newhouse into the game at RT...Appeared on 42 offensive snaps.
- ▶at New York Giants (11/17): With Barclay sidelined by a knee injury suffered in the fourth quarter the previous week and ultimately inactive, he took all of the practice reps with the first-team offense and started the game at RT, appearing on all 54 offensive plays.
- ▶vs. Minnesota Vikings (11/24): Helped block for an offense that produced 494 yards on 89 offensive plays (5.6 avg.)...The run-blocking unit was especially productive as the offense rolled up 196 yards on 34 rushing attempts (5.8 avg.), the second highest output on the ground for the Packers through the season's first 11 games...Saw RB Eddie Lacy carry 25 times for 110 yards (4.4 avg.) and a TD...Also helped protect QB Matt Flynn, who came on in the second half and completed 21 of 36 attempts for 218 yards and a TD without being sacked.

25 James Nixon, CB, 1st Year, California (Pa.)

- **2013 Season:** Young speedster who was signed to the active roster from the Green Bay practice squad, Oct. 7...Made his NFL debut on special teams in the club's Week 6 contest at Baltimore...Suffered a knee injury in the team's Week 11 game at the N.Y. Giants that forced him to have surgery and be placed on season-ending injured reserve, Nov. 23.
- ►at Baltimore Ravens (10/13): Made his NFL debut on special teams, but did not record any statistics.
- ▶vs. Cleveland Browns (10/20): Played on special teams and made his first career coverage tackle as a member of the punting unit.
- ▶at Minnesota Vikings (10/27): Inactive.
- ▶vs. Chicago Bears (11/4): Inacitve.
- ▶vs. Philadelphia Eagles (11/10): Inactive.
- ►at New York Giants (11/17): Returned to the gameday lineup with both Casey Hayward and Sam Shields inactive due to hamstring injuries...Played on special teams, but suffered a knee injury in the second quarter and did not return.

51 Nate Palmer, LB, Rookie, Illinois State

- 2013 Season: Newcomer who continues to make the transition from collegiate DE to professional OLB in the Packers' 3-4 defensive front...Has appeared in seven games with two starts and posted 18 tackles (12 solo).

 at San Francisco 49ers (9/8): Inactive.
- ▶vs. Washington Redskins (9/15): Inactive.
- ►at Cincinnati Bengals (9/22): Made his NFL debut on special teams, but did not record any statistics.
- ▶vs. Detroit Lions (10/6): Inactive.
- ▶at Baltimore Ravens (10/13): Returned to the lineup with starting OLB Clay Matthews (thumb) sidelined, appearing on special teams and also seeing the first scrimmage action of his career...Appeared on eight defensive plays, but did not record any statistics.
- ▶vs. Cleveland Browns (10/20): Was pressed into starting duty with both Matthews and Nick Perry (foot) inactive for the game...Made his first career start at ROLB and faced the difficult challenge of squaring off with perennial Pro Bowl LT Joe Thomas for most of the game...Finished with

- six tackles (three solo), two pressures and a QB hit.
- ▶at Minnesota Vikings (10/27): Started for the second consecutive week at ROLB, seeing time on 38 plays and finishing with one assisted tackle and a QB hit.
- ▶vs. Chicago Bears (11/4): Saw extended action in the second half after fellow OLB Andy Mulumba suffered an ankle injury and was removed from the game...Finished with seven tackles (six solo, one for loss) and a QB hit.
- ▶vs. Philadelphia Eagles (11/10): Was again part of the rotation at OLB, seeing time on 24 defensive plays and recording three solo tackles).
- ▶at New York Giants (11/17): Played on both defense and special teams...Saw 19 snaps on defense and posted an assisted tackle.
- ▶vs. Minnesota Vikings (11/24): With Mulumba returning to the gameday lineup, he was relegated to the inactive list for the fourth time.

53 Nick Perry, LB, 2nd Year, Southern California

- **2013 Season:** Top draft choice in 2012 who suffered a foot injury in the team's Week 6 contest at Baltimore that stunted what appeared to be marked progress in his second season...Flashed an improved pass rush array in the season's early going...For the season, has appeared in six games with four starts and posted 26 tackles (16 solo), a career-high three sacks, two forced fumbles and a pass defensed.
- ►at San Francisco 49ers (9/8): Returned to action and started his second consecutive season opener at LOLB, participating on 51 plays and posting four tackles (three solo).
- ▶vs. Washington Redskins (9/15): Posted four tackles (two solo) and the first pass defensed of his career...Capped a second-quarter rush by deflecting on a pass at the line of scrimmage that fell incomplete on third down and forced a Redskins punt.
- ▶at Cincinnati Bengals (9/22): Started at LOLB and participated on 47 plays, finishing with five tackles (two solo).
- ▶vs. Detroit Lions (10/6): Appeared on 39 defensive plays and delivered his most impactful performance as a pro, earning one of the defensive game balls after tallying five tackles (three solo, two for loss), a career-high two sacks and a forced fumble during the game...On his first sack, ripped his way underneath LT Riley Reiff, fighting his way through to drop QB Matthew Stafford for a 7-yard loss...Second sack included the forced fumble when he again fought past Reiff and stripped Stafford, though the ball was recovered by the Lions for a 9-yard loss.
- ▶at Baltimore Ravens (10/13): Started at ROLB with veteran OLB Clay Matthews sidelined due to a thumb injury...Appeared on 33 plays and finished with six tackles (five solo), a sack and a forced fumble...Sack came just before halftime when he ripped his way past LT Eugene Monroe and stripped QB Joe Flacco of the ball from behind...The ball was recovered by DE Datone Jones, who managed a 20-yard return to set up a 31-yard FG by K Mason Crosby on the final play of the first half.
- ▶vs. Cleveland Browns (10/20): Missed the practice week after what was announced as a foot injury suffered in the game at Baltimore...Was inactive on gameday.
- ►at Minnesota Vikings (10/27): Returned to practice late in the week, but was ultimately inactive for the game.
- ▶vs. Chicago Bears (11/4): Inactive.
- ▶vs. Philadelphia Eagles (11/10): Returned to the gameday lineup in a rotation at OLB...Appeared on 18 plays and posted two tackles (one solo).
- ►at New York Giants (11/17): Aggravated the foot injury during the Philadelphia game and did not participate during the week of practice, once again landing on the inactive list for the game.
- ▶vs. Minnesota Vikings (11/24): Inactive.

79 Ryan Pickett, DE, 13th Year, Ohio State

- **2013 Season:** Veteran DL in his 13th NFL season and eighth in Green Bay as a primary run-stuffer and unsung leader on the defensive line...Has started each of the first 11 games and posted 29 tackles (nine solo) and two passes defensed.
- ▶at San Francisco 49ers (9/8): Started at NT and helped set the tone for what was a strong showing up front for the run defense...Contributed five tackles (two solo) and consistently tied up blockers as the Packers' front limited San Francisco to 90 yards rushing on 34 attempts (2.6 avg.) dur-

ing the game.

- ▶vs. Washington Redskins (9/15): Started and appeared on 16 plays...Tallied his first pass defensed of the season when he deflected a ball at the line of scrimmage in the first quarter.
- ▶at Cincinnati Bengals (9/22): Appeared on 25 plays and posted three tackles (one solo) and his second pass defensed in as many weeks...Batted a QB Andy Dalton pass down at the line of scrimmage, giving him more pass break-ups in three games of 2013 than he had in all of 2012.
- ▶vs. Detroit Lions (10/6): Started and saw time on 21 plays, finishing with three tackles (one solo).
- ►at Baltimore Ravens (10/13): Started and saw action on 21 plays, recording two assisted tackles and helping to lead a run defense that yielded just 47 yards on 22 attempts (2.1 avg.) during the game.
- ▶vs. Cleveland Browns (10/20): Started and appeared on 26 plays, finishing with two assisted tackles as part of a run defense that limited the Browns to 83 yards on 23 rushing attempts (3.6 avg.).
- ▶at Minnesota Vikings (10/27): Started at NT and appeared on 16 plays, posting four tackles (one solo), including a no-gain stop of RB Adrian Peterson on a second-quarter carry...Part of a run defense that helped limit Peterson to 60 yards on 13 attempts (4.6 avg.).
- ▶vs. Chicago Bears (11/4): Started at NT and finished with four tackles (three solo).
- ▶vs. Philadelphia Eagles (11/10): Started and appeared on 21 plays, but did not record any statistics.
- ▶at New York Giants (11/17): Started at NT and saw time on 36 plays, posting three assisted tackles in the run game and helping to hold the Giants to 78 rushing yards on 24 attempts (3.3 avg.).
- ▶vs. Minnesota Vikings (11/24): Posted three tackles (one solo).

81 Andrew Quarless, TE, 4th Year, Penn State

- **2013 Season:** Versatile TE who has returned to action after missing the entire 2012 season as he continued his rehabilitation from a significant knee injury...Has played in all 11 games with six starts, contributing as a blocker both in-line and out of the backfield, and also in the receiving game, where he has 16 catches for 123 yards (7.7 avg.).
- ►at San Francisco 49ers (9/8): Played in the game on both offense and special teams, but did not record any statistics.
- ▶vs. Washington Redskins (9/15): Started the game as the lone TE and appeared on 33 plays, contributing in both the running and passing games...Made a 7-yard reception in the second quarter, his first reception since Dec. 4, 2011, at the N.Y. Giants...Also made a key block on James Starks' 32-yard TD run in the third quarter...On the play, lined up in the backfield and lead through the hole, clearing LB Perry Riley Jr. and freeing Starks to the second level on a TD that would extend the Green Bay lead to 38-7.
- ▶at Cincinnati Bengals (9/22): Saw extended action after starter Jermichael Finley departed following the opening offensive series with a concussion, appearing on 43 plays and making three catches for 21 yards (7.0 avg.).
- ▶vs. Detroit Lions (10/6): Played on both offense and special teams, but did not record any statistics.
- ▶at Baltimore Ravens (10/13): Made marked contributions as a blocker during the hard-fought victory...Stayed in as part of the protection unit and blocked DT Arthur Jones on QB Aaron Rodgers' 64-yard TD pass to WR Jordy Nelson late in the third quarter...As a lead blocker in the run game, also walled off DT Haloti Ngata on a 17-yard run by RB Eddie Lacy earlier in the game.
- ▶vs. Cleveland Browns (10/20): Started as part of a two-TE set and appeared on 35 offensive plays, but did not record any statistics.
- ▶at Minnesota Vikings (10/27): Was pressed into starting duty with TE Jermichael Finley sidelined with a neck injury suffered late in the game against Cleveland the week before...Had one of his more productive outings of the season in both the run and pass game, seeing time on 52 plays...Made two catches for 13 yards (6.5 avg.).
- ►vs. Chicago Bears (11/4): Started at TE and finished with a team-leading five catches for 34 yards (6.8 avg.).
- ▶vs. Philadelphia Eagles (11/10): Finished with one catch for 8 yards.
- ▶at New York Giants (11/17): Started at TE and finished with two catches for 18

yards (9.0 avg.)...Long catch of 19 yards was an impressive one-handed grab near the sideline in the third quarter that he advanced for a first down. ▶vs. Minnesota Vikings (11/24): Recorded a pair of receptions for 22 yards (11.0 avg.).

90 B.J. Raji, DT, 5th Year, Boston College

2013 Season: Veteran DT who has started each of the first 11 games and posted 25 tackles (13 solo).

- ▶at San Francisco 49ers (9/8): Contributed to a run defense that delivered a strong debut performance against the 49ers...Posted four tackles (three solo) in helping to limit San Francisco to 90 yards on 34 carries (2.6 avg.).
- ▶vs. Washington Redskins (9/15): Posted two tackles (both solo).
- ►at Cincinnati Bengals (9/22): Started and appeared on a defensive-line-leading 31 plays, collecting three assisted tackles.
- ▶vs. Detroit Lions (10/6): Started and participated on a defensive-line-leading 34 plays, finishing with two assisted tackles and helping to key a run defense that limited the Lions to just 64 yards on 19 attempts (3.4 avg.).
- ▶at Baltimore Ravens (10/13): Started an appeared on 39 plays, finishing with three tackles (one solo, one for loss) and a pressure...Recorded the TFL in the first quarter when he knifed between C and LG and dropped RB Bernard Pierce for a 3-yard loss.
- ▶vs. Cleveland Browns (10/20): Started and saw action on 34 plays, posting four tackles (two solo), a QB hit and a pressure...His pressure came in the first quarter when he walked LG John Greco back into QB Brandon Weeden, who was unable to follow through on his throw and delivered an underthrown ball toward the sideline that was intercepted by CB Davon House...The turnover resulted in a Packers TD drive that extended the Green Bay lead to 14-0.
- ▶at Minnesota Vikings (10/27): Appeared on 23 defensive snaps and finished with two tackles (one solo), including a no-gain stop of RB Adrian Peterson on a second-quarter carry...Also drew a holding penalty against G Brandon Fusco on the opening drive of the second half...Contributed to a run defense that limited Peterson to 60 yards on 13 attempts (4.6 avg.) during the game.
- ▶vs. Chicago Bears (11/4): Started at LDE and posted three solo tackles, including one for a loss.
- ▶vs. Philadelphia Eagles (11/10): Started at LDE, and appeared on 36 defensive plays, but did not record any statistics.
- ▶at New York Giants (11/17): Started at LDE in his home state and appeared on 44 plays, posting an assisted tackle and helping to hold the Giants to a 3.3-yard rushing average on 24 attempts.
- ▶vs. Minnesota Vikings (11/24): Started at LDE and posted a solo tackle. one that went for a loss when he shot through and dropped Peterson for a 2-yard loss on the opening play of the second half.

28 Sean Richardson, S, 2nd Year, Vanderbilt

- **2013 Season:** Opened the 2013 season on the reserve/physically unable to perform list as he continued to recovery from offseason surgery on his neck...Returned to practice, Nov. 13, and was added to active roster, Nov. 23
- ▶vs. Minnesota Vikings (11/24): Was added to the activated to the 53-man roster the day before the game and was in uniform for the first time in almost a year, with his last game coming at the N.Y. Giants, Nov. 25, 2012...Saw action both defense and special teams, but did not record any statistics.

12 Aaron Rodgers, QB, 9th Year, California

2013 Season: Pro Bowl QB enjoying his sixth season as the starter under center for the Packers...For the season, has completed 167 of 249 attempts (67.1 pct.) for 2,191 yards, 15 TDs and four INTs, a 108.0 rating...Has also carried 28 times for 106 yards (3.8 avg.)...Was named the NFC Offensive Player of the Week for his Week 2 outing against Washington in which he tied the franchise record with 480 yards passing and threw four TDs with no INTs...Suffered a fractured left collarbone on the opening drive of the team's Week 9 loss to Chicago and was inactive for the team's Week 10-12 games vs. Philadelphia, at the N.Y. Giants and vs. Minnesota, as he has now missed just four games due to injury since

taking over as the starting QB in 2008.

▶at San Francisco 49ers (9/8): Despite seeing limited action in the preseason, got the offense off to a strong start in the season opener on the road, completing 21 of 37 passes for 333 yards and three TDs with one INT... The yardage total tied a franchise record for a Packers QB in a season opener, equaling the mark reached by both Lynn Dickey (1983) and Brett Favre (1999)...Passing efforts produced a pair of 100-yard WRs as both Randall Cobb and Jordy Nelson eclipsed the century mark...INT came after an on-target throw was mishandled by TE Jermichael Finley and collected by S Eric Reid...Also rushed twice for 13 yards (6.5 avg.), including a key 6-yard keeper off of left end to convert a third-and-1 and extend a tying TD drive in the third quarter.

▶vs. Washington Redskins (9/15): Had what was statistically one of the most dominating performances of his career, throwing for a career-high and franchise-record-tying 480 yards on 34-of-42 passing with four TDs and no INTs...Guided an offense that overcame a rocky start to mount three consecutive TD drives in the first half en route to a 24-0 halftime lead...His 335 yards and 26 completions in the first half were both career highs for a half and he became the first QB since New England's Tom Brady in 2009 to throw for 335-plus yards and three-plus TDs in the first half...Directed a balanced attack that also featured a 132-yard rushing performance by RB James Starks, making him and Rodgers the first pair of teammates in NFL history to eclipse the 450-yard passing and 125-yard rushing benchmarks in the same game...Became just the second QB in NFL history to throw for 480-plus yards, four-plus TDs and zero INTs in a game (Y.A. Tittle, Oct. 28, 1962)...The completion total tied his personal best and his 81.0 completion percentage set a franchise record for a QB with more than 40 attempts in a game...The offense's 580-yard output was the second-highest single-game effort in franchise history and the game marked his franchise-record third with more than 400 yards passing.

▶at Cincinnati Bengals (9/22): Had a statistically off day by his standards, completing 26 of 43 attempts for 244 yards a TD and two INTs during the game...Marked the first regular-season game in which he'd thrown more than one INT since Oct. 24, 2010...Lost Finley to a concussion following the first offensive series and also saw the only two active RBs, Starks (knee) and rookie Johnathan Franklin (ankle) depart with injuries of their own at different points during the game...Still managed to lead three TD drives and mount a 30-14 lead, but was beset by the pair of second-half INTs and a fourth-quarter fumble by Franklin that was returned for a score. ▶vs. Detroit Lions (10/6): Guided the offense to a steady performance that included six scoring drives (one TD, five FGs)...Completed 20 of 30 attempts for 274 yards and a TD with no INTs...Yardage mark brought his season total to 1,331 yards, setting a new franchise record for the most by a Green Bay QB in the first four games of the season...Connected with WR James Jones on an 83-yard TD pass in the third quarter, hitting him in stride at the 46-yard line along the left side and watching the WR go the rest of the way for the TD, extending the Packers lead to 16-3 (following PAT)...Marked his 12th TD pass of 70-plus yards since 2008, the most in the NFL over that span and the second most in team history (Brett Favre

▶at Baltimore Ravens (10/13): Was once again forced to endure lineup changes on offense that came as a result of injuries, losing top receiving targets Cobb and Jones to knee injuries in the first half...Hung on to complete 17 of 32 attempts for 315 yards and a TD with one INT in a hard-fought victory on the road against the defending Super Bowl champions...Made critical throws in the second half to help the Packers extend and maintain their lead, highlighted by a perfectly placed 64-yard TD bomb to Nelson late in the third quarter that pushed the Green Bay lead to 16-3 (following PAT)... All but sealed the game late in the fourth quarter with a clutch third-down conversion on a throw over the middle to TE Jermichael Finley, a play that ruptured into a 52-yard gain downfield.

▶vs. Cleveland Browns (10/20): Went into the game without both Cobb and Jones, who were inactive, but managed to deliver a steady, productive outing that featured five scoring drives (four TDs, one FG) and saw him complete 25 of 36 attempts for 260 yards and three TDs with no INTs... Completed eight of his passes for 103 yards (12.9 avg.) to second-year WR Jarrett Boykin who was making his first career start, marking the sev-

enth 100-yard WR for the Packers in 2013...Also found Finley and Nelson for TDs in what was an efficient outing that netted him a 117.8 QB rating. ▶at Minnesota Vikings (10/27): Had one of the most efficient, dominant regular-season performances of his career despite directing an offense devastated by injuries at the skill positions...Entered the game without Cobb, Finley and Jones and yet managed to complete 24 of 29 attempts for 285 yards and two TDs with no INTs, a 130.6 QB rating...Helped lead seven scoring drives (four TDs, three FGs) in the hostile Metrodome environment, staking the Packers to a 41-17 lead in the fourth quarter... Was also effective running the football, escaping the pocket six times for 31 yards (5.2 avg.), three of which converted third-down plays and continued separate TD drives...Led a critical 14-play, 90-yard TD march on the offense's opening drive of the game, answering Minnesota's return of the opening kickoff for a TD and settling the momentum at the start of the game...Capped the drive with a perfect throw to Nelson in the back of the end zone for an 11-yard TD...Found Nelson again in the second guarter on a free release down the seam from the Packers' 24-yard line, hitting him in stride and watching him break loose across the field for a 76-yard TD... Was particularly effective on third downs, completing 10 of 10 passes for 172 yards and two TDs (a perfect 158.3 rating)...Also repeatedly escaped the rush and found receivers downfield throughout the game, surrendering

►vs. Chicago Bears (11/4): Suffered a fractured collarbone on the final play of the opening drive, a third-and-8 from the Chicago 9 yard-line...On the play, was sacked by DE Shea McClellin and landed on his non-throwing shoulder, an injury that would sideline him for the remainder of the game. ►vs. Philadelphia Eagles (11/10): Missed the practice week due the injury and was inactive on gameday, his first game missed due to injury since Dec. 19, 2010 (at New England, concussion) and just the second regular-season game he'd missed since becoming the starter at the beginning of the 2008 season (vs. Detroit, 1/1/2012 - rest/coach's decision).

to only two sacks on broken plays near the line of scrimmage.

►at New York Giants (11/17): Inactive.

▶vs. Minnesota Vikings (11/24): Inactive.

78 Derek Sherrod, T, 3rd Year, Mississippi State

2013 Season: Opened the 2013 season on the reserve/physically unable to perform list, having spent the last year and a half rehabilitating a broken leg suffered in Week 15 of 2011...Returned to practice with the team, Oct. 16 and was later activated and added to the 53-man roster, Nov. 5... Dressed for the team's Week 11 game at the N.Y. Giants and played on special teams, his first game action since Dec. 18, 2011.

▶vs. Philadelphia Eagles (11/10): Was activated to the 53-man roster during the week and continued to participate in practice...Was inactive on gameday

►at New York Giants (11/17): Returned to the gameday lineup and saw action on special teams as part of the placement protection units, his first appearance in a game since Dec. 18, 2011.

▶vs. Minnesota Vikings (11/24): Played in the game on special teams.

37 Sam Shields, CB, 4th Year, Miami

2013 Season: Solidified starter on the outside for the Green Bay defense who regularly matches up with the opponent's top wide receiver on gameday...For the season, has started nine games and tallied 42 tackles (38 solo), an INT and a team-leading 15 passes defensed...Suffered a hamstring injury in practice in the week leading up to the team's Week 11 contest at New York and was inactive in Weeks 11-12.

►at San Francisco 49ers (9/8): Started at RCB and appeared on all 75 defensive plays, posting a career-high 11 tackles (10 solo) and a team-leading three passes defensed...Used his noted speed to recover and break up a deep third-down throw to WR Kyle Williams along the sideline in the fourth quarter, swatting the ball away as it arrived to force a San Francisco punt. ►vs. Washington Redskins (9/15): Was awarded one of the defense's game balls after finishing with a team-high nine tackles (eight solo) and a career-high four passes defensed.

▶at Cincinnati Bengals (9/22): Met the challenge of facing one of the NFL's elite WRs in Bengals standout A.J. Green and was part of a concerted effort that limited him to just four catches for 46 yards (11.5 avg.) during the

game...Contributed four tackles (three solo) and made his first INT of the young season...Made the pick at a critical time with the Packers trailing 14-0 late in the first quarter...Was matched in man-coverage with Green along the sideline, playing the WR perfectly on a quick-out to the sideline, before stepping in front of QB Andy Dalton's throw and being pushed out of bounds...The turnover led to a K Mason Crosby FG and the first three of the Packers' 30 unanswered points.

▶vs. Detroit Lions (10/6): Started and was on the field for all 67 defensive plays, finishing with three tackles (all solo) and a pair of passes defensed. ▶at Baltimore Ravens (10/13): Part of an effort that helped limit explosive WR Torrey Smith to just one catch for 12 yards, despite entering the game ranked No. 3 in the NFL in receiving yards...Appeared on 63 plays and finished with one solo tackle.

▶vs. Cleveland Browns (10/20): Appeared on all 70 defensive plays and finished with two passes defensed, helping to limit the Cleveland pass offense to 149 yards on 17 of 42 attempts.

►at Minnesota Vikings (10/27): Played all 47 defensive snaps and posted three solo tackles and a pass defensed...Contributed to a pass defense that limited Minnesota to just 145 yards, including a mere 53 allowed to WRs. ►vs. Chicago Bears (11/4): Tallied four tackles (three solo), a QB hit and two

passes defensed.

▶vs. Philadelphia Eagles (11/10): Finished with seven tackles (all solo) as he met the challenge of facing explosive WR DeSean Jackson for most of the game...Jackson finished with 80 receiving yards, 55 of which came on a play that he was not matched against Shields.

►at New York Giants (11/17): Suffered a hamstring injury late in the practice week and was rendered inactive on gameday.

▶vs. Minnesota Vikings (11/24): Inactive.

71 Josh Sitton, G, 6th Year, Central Florida

2013 Season: Standout OL who has settled in following a switch to LG after playing his first five seasons on the right side...Has opened each of the first 11 games at LG.

▶at San Francisco 49ers (9/8): Made his first career start at LG, after spending his first five seasons at RG...Faced with the difficult challenge of blocking All-Pro DE Justin Smith for the bulk of the game...Helped contribute to an offense that put together four TD drives and 385 yards of offense, and surrendered just two sacks during the game...Made a key block on LB NaVorro Bowman in the open field on a screen pass to RB Eddie Lacy in the first quarter, igniting what was eventually a 31-yard gain to the 49ers' 5-yard line.

▶vs. Washington Redskins (9/15): Despite being limited during the practice week by a back injury, started the game and participated on all 70 offensive plays...Part of a line that quickly rebounded from a challenging start to produce an overall dominating performance in the home opener...Helped block for an offense that rolled up 580 total yards, the second-highest single-game total in franchise history...Allowed QB Aaron Rodgers time to complete 34 of 42 attempts for a career-high 480 yards and four TDs, while also clearing lanes for RB James Starks to gain 132 yards on 20 carries (6.6 avg.), making the tandem the first pair of teammates in NFL history to eclipse the 450-yard passing and 125-yard rushing plateaus in the same game...Made an excellent drive-block on DE Stephen Bowen on Starks' 32-yard TD run in the third quarter, clearing the path for a scoring play that was sparked directly by his effort.

▶at Cincinnati Bengals (9/22): Started at LG and faced the task of blocking the talented DT tandem of Geno Atkins and Domata Peko for much of the game, helping to limit the standout Atkins to zero tackles...Blocked for an offense that once again found success running the ball, with 30 attempts for 182 yards (6.1 avg.) and a TD...Opened holes for rookie RB Johnathan Franklin to become the Packers' second 100-yard rusher in as many weeks as he carried 13 times for 103 yards (7.9 avg.) and a TD in the second half, the first time the Packers had back-to-back 100-yard rushers since Weeks 16-17 of the 2007 season.

▶vs. Detroit Lions (10/6): Was the recipient of one of the offensive game balls for his dominating performance agains the Lions' talented interior DL...Part of an offense that produced 449 yards on 64 plays (7.0 average) and put together six scoring drives (five FGs, one TD)...Offensive performance was

highlighted by a running game that churned out 180 yards on 33 attempts (5.5. avg.)...Had a key block on DT Ndamukong Suh on WR Randall Cobb's game-long 67-yard burst off of LT in the third quarter, keeping Suh inside to create the lane used by Cobb to escape into the secondary.

▶at Baltimore Ravens (10/13): Started at LG and helped the offense grind out what was at times a physically dominating performance up front against a talented Baltimore defense in a hostile road environment...Blocked for what was yet another productive day for the run game, an outing that saw Lacy run for 120 yards on 23 attempts (5.2 avg.), and the offense as a whole gain 140 yards on the ground on 30 attempts (4.7 avg.)...Pinned DT Chris Canty to the inside on Lacy's 37-yard cutback off the left side on the game's second play...Also maintained good protection on DE DeAngelo Tyson on Rodgers' 64-yard TD pass to WR Jordy Nelson late in the third quarter, a play that extended the Green Bay lead to 16-3 (following PAT) and was a big part of another 300-yard passing day for Rodgers.

▶vs. Cleveland Browns (10/20): Started at LG for what was a productive day for the offense, highlighted by five scoring drives (four TDs, one FG) and no turnovers...Helped allow time for Rodgers to complete 25 of 36 attempts for 260 yards and three TDs with no INTs and only one sack during the game...Also blocked for a running game that eclipsed the 100-yard mark once again, netting 104 yards and a TD on 29 attempts (3.6 avg.).

▶at Minnesota Vikings (10/27): Blocked for what was a balanced, efficient performance by an offense that racked up 464 total yards on 73 plays (6.4 avg.) and mounted seven scoring drives (four TDs, three FGs) during the game...Helped set the tone for a ground game that churned out 182 yards and two TDs on 42 rushing attempts (4.3 avg.)...Teamed with FB John Kuhn to flatten DT Letroy Guion on the backside of Starks' 25-yard TD run in the fourth quarter that extended the Green Bay lead to 38-17...Also protected Rodgers to the tune of 24 of 29 passing for 285 yards and two TDs with no INTs

▶vs. Chicago Bears (11/4): Helped clear the way for a rushing offense that produced 199 yards and two TDs on 29 carries (6.9 avg.)...Blocked for Lacy as he racked up a season-high 150 yards on 22 attempts (6.8 avg.), the second-highest yardage total in franchise history by a rookie.

▶vs. Philadelphia Eagles (11/10): Started at LG and helped maintain consistency up front despite knee injuries suffered by both C Evan Dietrich-Smith and RT Don Barclay...Blocked for the offense as it rang up 396 yards on 75 plays despite an inactive Rodgers (collarbone) and starting QB Seneca Wallace exiting after the first series with a groin injury...Allowed time reserve QB Scott Tolzien to complete 24 of 39 attempts for 280 yards and a TD, while only being sacked one time over the remaining three-plus quarters.

▶at New York Giants (11/17): Part of a protection unit that allowed time for Tolzien to complete 24 of 34 passes for 339 yards without being sacked during the game...Had a good pass set on standout DE Jason Pierre-Paul on Tolzien's 45-yard completion to WR James Jones in the second quarter and picked up blitzing S Will Hill on Tolzien's game-long 52-yarder to WR Jarrett Boykin in the fourth...The yardage total was the most in franchise history by a QB in his first career start and Tolzien's two-game yardage mark of 619 yards was the fourth most in NFL history by a player in his first two career games.

▶vs. Minnesota Vikings (11/24): Blocked for an offense that gained 494 total yards on 89 plays (5.6 avg.), including 196 rushing yards on 34 attempts (5.8 avg.), the Packers' second-highest total through the first 11 games of the season...Helped clear consistent running lanes for Lacy, who netted 110 yards on 25 carries (4.4. avg.), his third 100-yard rushing performance of the season...Also protected for QB Matt Flynn, who entered the game in the second half and helped produced three fourth-quarter scoring drives to erase a 16-point deficit and tie the game at 23-23 with :46 remaining...Flynn completed 21 of 36 attempts for 218 yards and a TD and was not sacked during the game.

44 James Starks, RB, 4th Year, Buffalo

2013 Season: Powerful ballcarrier who appeared in the season's first three games before suffering a knee injury at Cincinnati that sidelined him for Weeks 5-7...For the season has played in eight games with one start and carried 56 times for 325 yards (5.8 avg.) and three TDs and made

seven catches for 48 yards (6.9 avg.).

▶at San Francisco 49ers (9/8): Spelled starter Eddie Lacy in the first half, appearing on two series in the second quarter and recording one catch for 8 yards.

▶vs. Washington Redskins (9/15): Came off the bench in the first quarter in relief of an injured Lacy (head), to deliver the strongest performance of his career...Carried 20 times for a career-high 132 yards (6.6 avg.) and a TD, snapping a streak of 45 games without a 100-yard rusher for the Packers... Joined QB Aaron Rodgers (480 passing yards) and the first pair of teammates in NFL history to eclipse the 450-yard passing and 125-yard rushing marks in the same game...Also became the first pair of Packers teammates to ever surpass the 400-yard passing and 100-yard rushing thresholds... Rushing yardage total was the most by a Packer since RB Ryan Grant had 137 on Dec. 13, 2009, at Chicago...Exploded for a 32-yard TD run in the third quarter that extended the Packers lead to 38-7, following his blocks near the line of scrimmage before breaking a pair of tackles in the secondary on his way to the end zone...Also fared well in the passing game, making four catches for 36 yards (9.0 avg.) and assisting in protection, where his pickup of a S Reed Doughty blitz in the third quarter allowed Rodgers time to find WR Jordy Nelson in the end zone for a 15-yard TD.

▶at Cincinnati Bengals (9/22): Picked up where he left off the previous week running the football, carrying 14 times for 55 yards (3.9 avg.) in the first half...Suffered a knee injury just before halftime and was held out for the remainder of the game.

▶vs. Detroit Lions (10/6): Missed the week of practice due to the knee injury and was inactive on gameday.

▶at Baltimore Ravens (10/13): Inactive.

▶vs. Cleveland Browns (10/20): Inactive.

▶at Minnesota Vikings (10/27): Returned to action from the knee injury and picked up where he left off, contributing in a reserve role at RB, but making the most of his opportunities...Carried seven times for 57 yards (8.1 avg.) and a TD...Scored on a 25-yard run early in the fourth quarter...Took a handoff on a draw play and knifed between C and RG, breaking tackles by S Mistral Raymond and LB Chad Greenway at the second level before bursting away from S Andrew Sendejo in the secondary on his way to the end zone...On the TD drive, carried five times for 48 yards (9.6 avg.).

▶vs. Chicago Bears (11/4): Carried six times for 40 yards (6.7 avg.) and a TD, highlighted by a 32-yard TD off of LG in the first quarter that gave the Packers a 10-7 lead...On the play, slashed through the line of scrimmage and quickly made his way into the secondary where he cut away from S Chris Conte on his way to the end zone...With the TD, became the first Packer to record a TD run of 25-plus yards in back-to-back games since RB Ryan Grant did so in Weeks 16-17 of 2007.

▶vs. Philadelphia Eagles (11/10): Saw time on nine offensive plays, carrying four times for 5 yards (1.3 avg.) and making one catch for 9 yards.

►at New York Giants (11/17): Made a brief appearance on offense for what was a challenging day for the run game...Carried twice for minus-1 yard.

▶vs. Minnesota Vikings (11/24): Had three carries for 37 yards (12.3 avg.)... Came on in the third quarter and took his first carry off the right side for a game-long 34-yard gain to the Vikings' 37-yard line...Also had one catch that went for minus-5 yards.

85 Jake Stoneburner, TE, Rookie, Ohio State

2013 Season: A non-drafted rookie who signed with the team following the draft after what was a productive career as a pass-catcher at Ohio State...Began the season as a member of the practice squad, but was signed to the active roster, Oct. 15...Has appeared in six games, playing mostly on special teams.

▶vs. Cleveland Browns (10/20): Was signed to the active roster at the start of the practice week and was active on gameday, making his NFL debut on special teams and also appearing briefly on offense.

▶at Minnesota Vikings (10/27): Played on special teams, where he was credited with a tackle as a member of the kickoff coverage unit and also saw two plays on offense.

▶vs. Chicago Bears (11/4): Played on special teams, but did not record any statistics

▶vs. Philadelphia Eagles (11/10): Played on special teams, but did not record

any statistics.

▶at New York Giants (11/17): Played on special teams.

▶vs. Minnesota Vikings (11/24): Played on special teams and also saw one snap on offense.

65 Lane Taylor, G, Rookie, Oklahoma State

2013 Season: One of three non-drafted rookie free agents to make the opening-day roster, he entered the gameday lineup in Week 5 after an injury to G Greg Van Roten (foot)...Has played in eight games, mostly on special teams but made his debut from scrimmage in the team's Week 10 contest vs. Philadelphia after injuries befell starters Evan Dietrich-Smith and Don Barclay.

▶at San Francisco 49ers (9/8): Inactive.

▶vs. Washington Redskins (9/15): Inactive.

▶at Cincinnati Bengals (9/22): Inactive.

▶vs. Detroit Lions (10/6): Made his NFL debut on special teams.

▶at Baltimore Ravens (10/13) - vs. Chicago Bears (11/4): Played on special teams

▶vs. Philadelphia Eagles (11/10): Was pressed into the first scrimmage action of his career in the fourth quarter after injuries to struck the offensive line... The unit lost starting C Evan Dietrich-Smith in the second quarter and later RT Don Barclay in the fourth...Appeared on four offensive plays and also five snaps on special teams.

►at New York Giants (11/17): Returned to his role on special teams, seeing three plays as a member of the placement protection unit.

▶vs. Minnesota Vikings (11/24): Played on special teams.

82 Ryan Taylor, TE, 3rd Year, North Carolina

2013 Season: One of the leaders of the club's special teams and a reserve contributor on offense...Played in the first five games before suffering a knee injury at Baltimore in Week 6 that caused him to miss the team's Week 7 contest vs. Cleveland...For the season has played in nine games with one start and recorded a career-high three catches for 15 yards (5.0 avg.)...Has also made one tackle on special teams.

►at San Francisco 49ers (9/8): Played in the game on special teams, but did not record any statistics.

▶vs. Washington Redskins (9/15): Played on special teams and saw time on six offensive plays, but did not record any statistics.

▶at Cincinnati Bengals (9/22): Saw the most extended action of his career from scrimmage after starting TE Jermichael Finley exited after the first offensive series with a concussion...Appeared on 34 plays and made a career-high two catches for 11 yards (5.5 avg.).

▶vs. Detroit Lions (10/6): Appeared on both offense and special teams, but did not record any statistics.

▶at Baltimore Ravens (10/13): Made an impact play on special teams, blocking the first punt of his career in the second quarter...With the Ravens punting from their own 30-yard line, came through unblocked off the line and raced past punt protector S Anthony Levine...Dove forward and deflected P Sam Koch's kick, but it bounced toward the line of scrimmage where it was mishandled by FB John Kuhn and the possession was awarded back to Baltimore.

▶vs. Cleveland Browns (10/20): Suffered a knee injury during the previous week's game that forced him to miss the week of practice and land on the inactive list for the game...Snapped a streak of 39 consecutive games played (including playoffs) that dated back to the second game of his rookie season in 2011.

▶at Minnesota Vikings (10/27): Inactive.

▶vs. Chicago Bears (11/4): Returned to practice during the week and was active on gameday, appearing on special teams.

▶vs. Philadelphia Eagles (11/10): Appeared on 11 plays on offense and made one catch for 4 yards, a key third-down grab that extended what was the offense's lone TD drive of the game.

►at New York Giants (11/17): Appeared on four offensive snaps and also on special teams, but did not record any statistics.

▶vs. Minnesota Vikings (11/24): Made his second career start as part of a two-TE personnel grouping on offense...Also played on special teams and recorded his first coverage tackle of the season when he fought off

of a block and brought down WR Cordarrelle Patterson at the Minnesota 23-yard line on a fourth-quarter kickoff return.

16 Scott Tolzien, QB, 3rd Year, Wisconsin

2013 Season: Developing QB who was signed to the Packers' practice squad following the final roster reduction of the 2013 preseason...Spent the 2011-12 seasons as a member of the San Francisco 49ers' active roster, but did not appear in a game...Was signed to the Packers' active roster, Nov. 6, after QB Aaron Rodgers suffered a collarbone injury vs. Chicago, Nov. 4, and was unavailable for the team's Week 10 contest vs. Philadelphia...Made his NFL regular-season debut in the game after Seneca Wallace suffered an injury on the first series and did not return...Made his first career start the following week at the N.Y. Giants...For the season, has played in three games with two starts and completed 55 of 90 attempts for 717 yards with one TD and five INTs...Also has five rushing attempts for 55 yards (11.0 avg.) and a TD...His passing yardage total in his first two starts (619) ranked fourth all-time in NFL history for a QB in his first two career games played.

▶vs. Philadelphia Eagles (11/10): Was signed to the active roster during the week after Rodgers suffered a significant collarbone injury in the team's loss to Chicago on Monday Night Football in Week 9...Dressed for the Philadelphia game as the No. 2 QB behind Seneca Wallace, but was pressed into action after Wallace suffered a groin injury on the first series of the game and did not return...Given the circumstances, had an impressive NFL debut over the remaining three-plus quarters, completing 24 of 39 passes for 280 yards and one TD with two INTs...The passing yardage total was the highest by a Green Bay QB in his first career game with 15-plus attempts since Brett Favre threw for 289 yards vs. Cincinnati on Sept. 20, 1992...The completions and passing vardage totals were also franchise records for a QB in his first game with the Packers...Led the offense to 352 total yards with him at the controls, including four trips inside the red zone...Saw his first NFL TD pass come in the third quarter when he hit TE Brandon Bostick down the left sideline on a 22-yard play. ▶at New York Giants (11/17): Made his first career start on the road against an aggressive New York Giants defense led by an attacking front-seven... Played without the benefit of a running game for the balance of the contest as the Giants crowded the line of scrimmage and the Packers gained just 55 yards on 20 rushing attempts (2.8 avg.)...Still managed to be effective throwing the ball, completing 24 of 34 passes for 339 yards...The yardage total was the most by a Packer QB in his first start, eclipsing the previous mark set by Mike Tomczak (317) vs. Buffalo on Nov. 10, 1991...His twogame yardage total (619) marked the fourth most in NFL history by a QB in his first two games...Despite the yardage success, he again struggled with turnovers, throwing three INTs, including a critical one that was returned for a 24-yard TD by DE Jason Pierre-Paul in the fourth quarter that spoiled a comeback effort by Green Bay and extended the Giants' lead to 27-13... Was successful throwing the ball downfield, as the offense had eight passing plays of 15-plus yards and five of 25-plus, including a game-long 52-yard completion to WR Jarrett Boykin to set up the offense's Ione TD in the fourth quarter.

▶vs. Minnesota Vikings (11/24): Became the first QB besides Brett Favre or Aaron Rodgers to start back-to-back games for the Packers since Don Majikowski opened the first three games in 1992...Led the offense on an 11-play, 87-yard TD drive on their second possession of the game, finishing the series with a 6-yard TD run, the first of his career...On the play, dropped back to pass, pump-faked to get DE Brian Robison in the air before surging forward toward the left side of the defense and putting a spin move on DT Letroy Guion at the 5-yard line, carrying his momentum ahead into the end zone for the score...Struggled with accuracy for the first time, completing just 7 of 17 attempts for 98 yards and was removed from the game following the first drive of the second half in favor of QB Matt Flynn, who went on to finish the game.

73 JC Tretter, T, Rookie, Cornell

 Rookie OL who will begin the season on the reserve/physically unable to perform list after suffering a significant ankle injury in the first practice of the Organized Team Activities in the spring.

- Chosen by Green Bay with the second of three fourth-round draft picks in 2013. Selected with 122nd overall pick.
- A four-year letterman and two-year starter for the Big Red who grew from a 238-pound freshman tight end to a 300-pound All-American left tackle during his time on campus and appeared in 40 games during his career.
- Earned unanimous first-team All-Ivy League honors, and was a first-team All-American (Football Championship Subdivision) selection by the *NFL Draft Report* as a senior in 2012.

64 Greg Van Roten, G/C, 2nd Year, Pennsylvania

2013 Season: Top backup along the interior who added the center position to his repertoire during the offseason program this spring...Had appeared in each of the first three games, but suffered a foot injury in practice following the bye week and was inactive in Weeks 5-6, before being placed on injured reserve, Oct. 15.

- ▶at San Francisco 49ers (9/8): Played on special teams.
- ▶vs. Washington Redskins (9/15): Played on special teams.
- ▶at Cincinnati Bengals (9/22): Played on special teams.
- ▶vs. Detroit Lions (10/6): Suffered a foot injury in practice during the week and was inactive on gameday.
- ▶at Baltimore Ravens (10/13): Inactive.

9 Seneca Wallace, QB, 10th Year, Iowa State

2013 Season: Signed by Green Bay on Sept. 2 to serve as the primary backup to QB Aaron Rodgers...Veteran who spent time with both New Orleans and San Francisco during the 2013 preseason after sitting out the 2012 regular season...Came on in relief of an injured Rodgers (shoulder) in the team's Week 9 contest vs. Chicago, his first game action as a member of the Packers...Started the Week 10 game against Philadelphia but sustained a groin injury on the opening drive and was removed from the game...For the season, appeared in two games and completed 16 of 24 attempts for 139 yards with an INT, and was placed on injured reserve, Nov. 12.

- ►at San Francisco 49ers (9/8): Dressed for the game as the team's No. 2 QB, but did not play.
- ▶vs. Washington Redskins (9/15) at Minnesota Vikings (10/27): Did not play.
- ▶vs. Chicago Bears (11/4): Was pressed into action after Rodgers suffered a left shoulder injury on the offense's opening drive of the game and did not return...Played the remainder of the game at QB, his first regular-season game action since Jan. 1, 2012 as a member of the Cleveland Browns... Completed 11 of 19 attempts for 114 yards and an INT...Led three scoring drives (two TDs, one FG).
- ▶vs. Philadelphia Eagles (11/10): Started the game for the Packers, leading an 11-play, 44-yard drive that resulted in a missed FG attempt...Completed all five of his passes for 25 yards, but suffered a groin injury as he attempted to escape pressure on the final play of the drive and did not return to the game.

19 Myles White, WR, Rookie, Louisiana Tech

2013 Season: Rookie non-drafted free agent who joined the team in the spring and parlayed a consistent training camp into a spot on the practice squad at the conclusion of the preseason...Was signed to the active roster, Oct. 15, after veteran WRs Randall Cobb and James Jones suffered knee injuries at Baltimore in Week 6...For the season, has appeared in five games and made eight catches for 61 yards (7.6 avg.).

- ▶vs. Cleveland Browns (10/20): Was signed to the active roster at the start of the practice week with both Cobb and Jones likely sidelined for the game... Made his NFL debut, appearing on both offense and special teams...Saw action as the No. 3 WR on 47 offensive plays and finished with one catch for 9 yards.
- ▶at Minnesota Vikings (10/27): Saw extended action for the second consecutive week, appearing on 58 plays and posting five catches for 35 yards (7.0 avg.).
- ▶vs. Chicago Bears (11/4): Finished with one catch for 8 yards.
- ▶vs. Philadelphia Eagles (11/10): Appeared on only two offensive plays and finished with one catch for 9 yards.
- ▶at New York Giants (11/17): Dressed for the game, but did not play.

►vs. Minnesota Vikings (11/24): Appeared on two offensive plays, but did not record any statistics.

38 Tramon Williams, CB, 7th Year, Louisiana Tech

- **2013 Season:** Elder statesman in the secondary, a one-time non-drafted free agent and practice-squad player who has gone on to appear in nearly 100 games for the Packers since 2007...For the season, has started all 11 games and posted 59 tackles (42 solo), a career-high 2.5 sacks, a forced fumble, a fumble recovery, an INT and nine passes defensed.
- ▶at San Francisco 49ers (9/8): Joined fellow CB Sam Shields by appearing on all 75 defensive plays, starting at LCB and posting three tackles (two solo) and a pass defensed...Jumped an out pattern by TE Vernon Davis on the 49ers' second offensive play of the game, breaking up the throw and nearly collecting his first INT of the season.
- ▶vs. Washington Redskins (9/15): Started at CB and finished with eight tackles (six solo), two passes defensed and a QB hit...Rotated between playing on the outside and also in the slot in the continued absence of regular nickel CB Casey Hayward (hamstring).
- ▶at Cincinnati Bengals (9/22): Appeared on all 56 defensive plays and finished with three tackles (all solo, one for loss) and a sack...Part of a concerted effort by the secondary to limit Pro Bowl WR A.J. Green, who finished the game with just four catches for 46 yards (11.5 avg.)...Made the third sack of his career in the third quarter when he blitzed from the slot, crashing between RT and RG to drop QB Andy Dalton for an 8-yard loss...Marked his first sack since Sept. 27, 2010, at Chicago.
- ▶vs. Detroit Lions (10/6): Started and appeared on all 67 defensive plays, finishing with eight tackles (two solo) and two passes defensed.
- ►at Baltimore Ravens (10/13): Played all 63 defensive plays and finished with four tackles (one solo).
- ▶vs. Cleveland Browns (10/20): Started and appeared on all 70 defensive plays, posting four tackles (three solo), including his career-high second sack of the season...Sack came in the third quarter when he blitzed and dropped QB Brandon Weeden for a 4-yard loss...Also part of a secondary that limited the Browns to just 149 yards passing, only 81 of which came from WRs during the game.
- ▶at Minnesota Vikings (10/27): Finished with three tackles (all solo), a QB hit and a pass defensed, helping to limit the Vikings to a mere 145 passing yards, only 53 of which went to WRs...Pass defensed came on a third down in the second quarter when he broke up a ball intended for WR Jerome Simpson and nearly intercepted it near the sideline.
- ▶vs. Chicago Bears (11/4): Posted six tackles (four solo) and two passes defensed.
- ▶vs. Philadelphia Eagles (11/10): Had a productive statistical game, finishing with seven tackles (six solo), a half-sack and both a forced and recovered fumble...Recorded the half-sack, forced and recovered fumble on the same play in the fourth quarter when he blitzed from the slot between RT and RG and teamed with DE Mike Daniels to take down Nick Foles...Stripped Foles on his way to the ground and collected the ball at the Philadelphia 13-yard line...The play marked his first forced fumble since Oct. 31, 2010 (at N.Y. Jets), and first recovery since Sept. 8, 2011 (vs. New Orleans).
- ▶at New York Giants (11/17): Had one of his most complete performances, posting eight tackles (all solo, two for loss) and his first INT of the season...Turned in one of the top individual tackling games of his career, repeatedly taking down Giants' WRs in the open field, including twice behind the line of scrimmage for negative plays...Recorded his first INT of the season in the second quarter when QB Eli Manning threw an errant pass to the outside of an in-breaking WR Louis Murphy and he dove to snare the ball out of the air...Regained his footing to return the pick 10 yards...Marked the 23rd regular-season INT of his career and the first since Week 2 of 2012 vs Chicago (Sept. 13).
- ▶vs. Minnesota Vikings (11/24): Started at LCB and saw action on 76 defensive plays, finishing with five tackles (four solol).

98 C.J. Wilson, DE, 4th Year, East Carolina

2013 Season: Reserve DL who has been in and out of the lineup in the early part of the season due to match-ups and added depth at the position...Has appeared in seven games and recorded 10 tackles (five solo).

- ▶at San Francisco 49ers (9/8): Saw 20 snaps as a part of the defensive-line rotation...Part of a concerted effort to stop the 49ers' powerful running game, an outing that saw them finish with just 90 yards on 34 carries (2.6 avg.).
- ▶vs. Washington Redskins (9/15): Inactive.
- ►at Cincinnati Bengals (9/22): Returned to the gameday lineup, appearing on 11 defensive plays and posting an assisted tackle.
- ▶vs. Detroit Lions (10/6): Inactive.
- ►at Baltimore Ravens (10/13): Returned to the gameday lineup and saw action on 10 plays, tallying three tackles (two solo).
- ►vs. Cleveland Browns (10/20): Appeared on nine defensive plays, but did not record any statistics.
- ►at Minnesota Vikings (10/27): Saw action on two defensive snaps, but did not record any statistics.
- ▶vs. Chicago Bears (11/4): Inactive.
- ▶vs. Philadelphia Eagles (11/10): Inactive
- ▶at New York Giants (11/17): Returned to the gameday lineup and appeared on 22 plays, mostly in the second half in relief of an injured Johnny Jolly (groin)...Posted one assisted tackle.
- ▶vs. Minnesota Vikings (11/24): Appeared on 27 defensive snaps and posted three solo tackles...Suffered an ankle injury late in the fourth quarter and did not return to the game.

99 Jerel Worthy, DE, 2nd Year, Michigan State

- **2013 Season:** Opened the 2013 season on the reserve/physically unable to perform list after suffering a significant knee injury late in the fourth quarter of the team's 2012 regular-season finale at Minnesota...Returned to practice, Nov. 13 and was added to the active roster, Nov. 23.
- ▶vs. Minnesota Vikings (11/24): Made his season debut after being activated to the 53-man roster the day before the game... Appeared on nine defensive plays, but did not record any statistics.

National Football League Game Summary

NFL Copyright © 2013 by The National Football League. All rights reserved. This summary and play-by-play is for the express purpose of assisting media in their coverage of the game; any other use of this material is prohibited without the written permission of the National Football League.

Updated: 11/25/2013

Date: Sunday, 11/24/2013 Minnesota Vikings at Green Bay Packers Start Time: 12:02 PM CST

at Lambeau Field, Green Bay, WI

— Game Day Weather –

Game Weather: Mostly cloudy

Played Outdoor on Turf: DD Grassmaster

Temp: 19° F (-7.2° C) Humidity: 52%, Wind: SW 10 mph

Wind Chill: 7

- Officials -

Referee: Vinovich, Bill (52) Umpire: King, Paul (121) Head Linesman: Mello, Jim (48)
Line Judge: Mapp, Julian (10) Side Judge: DeBell, Jimmy (58) Field Judge: Zimmer, Steve (33)

Back Judge: Quirk, Jim (63) Replay Official: Spyskma, Bill

- Lineups -

			Minnesota Vikings			Green Bay Packers								
		Offense			Defense			Offense			Defense			
TE	40	R.Ellison	LE	96	B.Robison	WR	87	J.Nelson	LDE	90	B.Raji			
LT	75	M.Kalil	NT	98	L.Guion	TE	82	R.Taylor	NT	79	R.Pickett			
LG	74	C.Johnson	UT	93	K.Williams	LT	69	D.Bakhtiari	RDE	76	M.Daniels			
С	65	J.Sullivan	RE	69	J.Allen	LG	71	J.Sitton	LOLB	96	M.Neal			
RG	63	B.Fusco	SLB	52	C.Greenway	С	62	E.Dietrich-Smith	BLB	50	A.Hawk			
RT	71	P.Loadholt	MLB	57	A.Cole	RG	70	T.Lang	MLB	59	B.Jones			
TE	89	J.Carlson	WLB	55	M.Mitchell	RT	74	M.Newhouse	ROLB	52	C.Matthews			
WR	15	G.Jennings	LCB	29	X.Rhodes	TE	81	A.Quarless	LCB	38	T.Williams			
QB	7	C.Ponder	RCB	20	C.Cook	WR	89	J.Jones	RCB	31	D.House			
FB	42	J.Felton	SS	33	J.Sanford	QB	16	S.Tolzien	SS	42	M.Burnett			
НВ	28	A.Peterson	FS	34	A.Sendejo	RB	27	E.Lacy	FS	43	M.Jennings			

Substitutions — Substitutions –

K 3 B.Walsh, WR 14 Jo.Webb, WR 17 J.Wright, P 18 J.Locke, CB 24 A.Jefferson, CB 27 S.Prater, RB 32 T.Gerhart, CB 35 M.Sherels, S 36 R.Blanton, S 41 M.Raymond, RB 44 M.Asiata, LS 46 C.Loeffler, LB 51 L.Dean, LB 54 G.Hodges, LB 56 M.Mauti, C 61 J.Berger, WR 81 J.Simpson, WR 84 C.Patterson, TE 86 C.Ford, DT 90 F.Evans, DT 95 S.Floyd, DE 97 E.Griffen

K 2 M.Crosby, P 8 T.Masthay, QB 10 M.Flynn, WR 11 J.Boykin, WR 19 M.White, S 22 J.McMillian, RB 23 J.Franklin, CB 24 J.Bush, S 28 S.Richardson, FB 30 J.Kuhn, S 32 C.Banjo, CB 33 M.Hyde, RB 44 J.Starks, LB 55 A.Mulumba, LB 57 J.Lattimore, LS 61 B.Goode, G 65 L.Taylor, T 78 D.Sherrod, TE 85 J.Stoneburner, TE 86 B.Bostick, DE 93 J.Boyd, DE 95 D.Jones, DE 98 C.Wilson, DE 99 J.Worthy

Did Not Play — Did Not Play —

QB 16 M.Cassel, T 73 JM.Webb

Not Active — Not Active – Not Active –

QB 12 J.Freeman, CB 21 J.Robinson, LB 50 E.Henderson, G 60 J.Baca, TE 82 K.Rudolph, WR 83 R.Smith, DT 91 C.Baker

QB 12 A.Rodgers, WR 13 C.Harper, CB 37 S.Shields, LB 51 N.Palmer, LB 53 N.Perry, T/G 67 D.Barclay, DT 97 J.Jolly

_ Field	Goals	(made	()	Č.	missed)	–
---------	-------	-------	----	----	---------	----------

B.Walsh	(36) (47) (29) (35)	M.Crosby			(27) (20)		
		1	2	3	4	ОТ	Total
VISITOR:	Minnesota Vikings	3	10	7	3	3	26
HOME:	Green Bay Packers	7	0	0	16	3	26

Scoring Plays

Team	Qtr	Time	Play Description (Extra Point) (Drive Info)	Visitor	Home
Packers	1	4:59	S.Tolzien 6 yd. run (M.Crosby kick) (11-87, 5:59)	0	7
Vikings	1	1:37	B.Walsh 36 yd. Field Goal (6-24, 3:22)	3	7
Vikings	2	4:24	B.Walsh 47 yd. Field Goal (10-69, 4:23)	6	7
Vikings	2	0:50	A.Peterson 1 yd. run (B.Walsh kick) (7-63, 2:24)	13	7
Vikings	3	8:22	R.Ellison 12 yd. pass from C.Ponder (B.Walsh kick) (6-59, 3:28)	20	7
Vikings	4	14:22	B.Walsh 29 yd. Field Goal (12-85, 6:04)	23	7
Packers	4	11:42	E.Lacy 3 yd. run (pass failed) (9-80, 2:40)	23	13
Packers	4	3:30	J.Boykin 6 yd. pass from M.Flynn (M.Crosby kick) (12-76, 5:10)	23	20
Packers	4	0:46	M.Crosby 27 yd. Field Goal (10-60, 1:41)	23	23

National Football League Game Summary

NFL Copyright © 2013 by The National Football League. All rights reserved. This summary and play-by-play is for the express purpose of assisting media in their coverage of the game; any other use of this material is prohibited without the written permission of the National Football League.

Updated: 11/25/2013

Packers	5	10:25	M.Crosby 20 yd. Field Goal (10-77, 4:35)	23	26
Vikings	5	3:49	B.Walsh 35 yd. Field Goal (12-63, 6:36)	26	26
Paid Attendance:	77.871			Time: 3	3:54

Final Individual Statistics

	Min	nesot	a Viki	ings							Gre	en Ba	y Pac	kers			
RUSHING			ATT	YDS	AVG	LG	TD	RUSH	IING				ATT	YDS	AVG	LG	TD
A.Peterson			32	146	4.6	22	1	E.Lacy	/				25	110	4.4	17	1
T.Gerhart			8	91	11.4	26	0	J.Star	ks				3	37	12.3	34	0
C.Ponder			3	-5	-1.7	3	0	S.Tolz	ien				2	25	12.5	19	1
								M.Flyr	nn				4	24	6.0	13	0
Total			43	232	5.4	26	1	Total					34	196	5.8	34	2
PASSING	ATT	СМР	YDS	SK/YD	TD LO	3 IN	RT	PASS	ING		ATT	СМР	YDS	SK/YD	TD I	.G IN	RT
C.Ponder	30	21	233	6/18	1 3	1 0	103.9	M.Flyr	nn		36	21	218	0/0	1	34 0	85.2
								S.Tolz	ien		17	7	98	2/18		34 0	60.4
Total	30	21	233	6/18	1 3:	1 0	103.9	Total			53	28	316	2/18	1	34 0	77.2
PASS RECEIVING		TAR	REC	YDS	AVG	LG	TD	PASS	RECE	IVING		TAR	REC	YDS	AVG	LG	TD
C.Patterson		11	8	54	6.8	21	0	J.Jone	es			12	7	80	11.4	28	0
J.Carlson		5	3	36	12.0	15	0	E.Lacy	/			6	6	48	8.0	16	0
J.Simpson		4	2	54	27.0	31	0	J.Boyl	kin			10	5	60	12.0	34	1
G.Jennings		3	2	29	14.5	21	0	J.Nels	on			7	4	58	14.5	34	0
R.Ellison		2	2	26	13.0	14	1	J.Kuhi	า			4	2	29	14.5	20	0
C.Ford		1	1	20	20.0	20	0	A.Qua	rless			3	2	22	11.0	13	0
J.Felton		1	1	7	7.0	7	0	B.Bost	tick			5	1	24	24.0	24	0
T.Gerhart		1	1	5	5.0	5	0	J.Star	ks			2	1	-5	-5.0	-5	0
A.Peterson		1	1	2	2.0	2	0										
J.Wright		1	0	0	0.0	0	0										
Total		30	21	233	11.1	31	1	Total				49	28	316	11.3	34	1
INTERCEPTIONS			NO	YDS	AVG	LG	TD	INTE	RCEP1	TIONS			NO	YDS	AVG	LG	TD
Total			0	0	0	0	0	Total					0	0	0	0	0
PUNTING	NO	YDS	AVG	NET	ТВ	IN20	LG	PUNT	ING		NO	YDS	AVG	NET	ТВ	IN20	LG
J.Locke	6	257	42.8	41.5	0	3	50	T.Mas	thay		8	326	40.8	40.8	0	3	48
Total	6	257	42.8	41.5	0	3	50	Total			8	326	40.8	40.8	0	3	48
PUNT RETURNS		NO	YDS	AVG	FC	LG	TD	PUNT	RETU	JRNS		NO	YDS	AVG	FC	LG	TD
M.Sherels		2	0	0.0	3	0	0	M.Hyc	le			3	8	2.7	3	8	0
[DOWNED]		2	0	0.0	0	0	0										
[OUT OF BOUNDS]		1	0	0.0	0	0	0										
Total		2	0	0.0	3	0	0	Total				3	8	2.7	3	8	0
KICKOFF RETURNS		NO	YDS	AVG	FC	LG	TD	KICK	OFF R	ETURNS		NO	YDS	AVG	FC	LG	TD
C.Patterson		4	126	31.5	0	57	0	M.Hyc	le			2	41	20.5	0	21	0
T.Gerhart		1	17	17.0	0	17	0	J.Fran	klin			1	22	22.0	0	22	0
[OUT OF BOUNDS]		1	0	0.0	0	0	0	[TOU	CHBAC	K]		5	0	0.0	0	0	0
Total		5	143	28.6	0	57	0	Total				3	63	21.0	0	22	0
Minnesota V	/ikings																
FUMBLES					LOST		WN-REC			FORCED	OPF	P-REC	YDS	TD	OUT-		
M.Sherels				1	. 0		1	0	0	0		0	0	0		0	
A.Peterson				1			0		0	0		0	0	0		0	
Total				2	. 1		1	0	0	0		0	0	0		0	
Green Bay P FUMBLES	ackers			FUM	LOST	O	WN-REC	YDS	TD	FORCED	OPE	-REC	YDS	TD	OUT-	BDS	
A.Hawk				0			0		0	1	<u> </u>	0	0	0	331	0	
A.Mulumba				0			0		0	0		1	0	0		0	
Total				0			0		0	1		1	0	0		0	
i Ulai				U	· U		U	U	U	1		1	U	U		U	

Final Team Statistics

	Visitor Vikings	Home Packers
TOTAL FIRST DOWNS	28	30
By Rushing	13	11
By Passing	13	16
By Penalty	2	3
THIRD DOWN EFFICIENCY	6-16-38%	3-16-19%
FOURTH DOWN EFFICIENCY	0-0-0%	2-2-100%
TOTAL NET YARDS	447	494
Total Offensive Plays (inc. times thrown passing)	79	89
Average gain per offensive play	5.7	5.6
NET YARDS RUSHING	232	196
Total Rushing Plays	43	34
Average gain per rushing play	5.4	5.8
Tackles for a loss-number and yards	6-18	1-1
NET YARDS PASSING	215	298
Times thrown - yards lost attempting to pass	6-18	2-18
Gross yards passing	233	316
PASS ATTEMPTS-COMPLETIONS-HAD INTERCEPTED	30-21-0	53-28-0
Avg gain per pass play (inc.# thrown passing)	6.0	5.4
KICKOFFS Number-In End Zone-Touchbacks	8-8-5	6-2-0
PUNTS Number and Average	6-42.8	8-40.8
Had Blocked	0	0
FGs - PATs Had Blocked	0-0	0-0
Net Punting Average	41.5	40.8
TOTAL RETURN YARDAGE (Not Including Kickoffs)	0	8
No. and Yards Punt Returns	2-0	3-8
No. and Yards Kickoff Returns	5-143	3-63
No. and Yards Interception Returns	0-0	0-0
PENALTIES Number and Yards	5-53	7-50
FUMBLES Number and Lost	2-1	0-0
TOUCHDOWNS	2	3
Rushing	1	2
Passing	1	1
EXTRA POINTS Made-Attempts	2-2	2-3
Kicking Made-Attempts	2-2	2-2
Passing Made-Attempts	0-0	0-1
FIELD GOALS Made-Attempts	4-4	2-2
RED ZONE EFFICIENCY	2-5-40%	3-5-60%
GOAL TO GO EFFICIENCY	1-1-100%	3-4-75%
SAFETIES	0	0
FINAL SCORE	26	26
TIME OF POSSESSION	40:33	34:27

Ball Possession And Drive Chart

Minnesota	Vikings
-----------	---------

#	Time Recd	Time Lost	_	How Ball Obtained	Drive Began	# Play	Yds Gain	Yds Pen	Net Yds	1st Down	Last Scrm	How Given Up
1	13:27	10:58	2:29	Punt	MIN 40	4	3	0	3	1	MIN 43	Punt
2	4:59	1:37	3:22	Kickoff	GB 42	6	24	0	24	1	* GB 18	Field Goal
3	12:52	9:33	3:19	Punt	MIN 19	 7	36	0	36	3	GB 47	Fumble
4	8:47	4:24	4:23	Punt	MIN 2	10	69	0	69	3	GB 29	Field Goal
5	3:14	0:50	2:24	Punt	MIN 37	7	48	15	63	4	* GB 1	Touchdown
6	15:00	12:49	2:11	Kickoff	MIN 40	3	5	-5	0	0	MIN 40	Punt
7	11:50	8:22	3:28	Punt	MIN 41	6	59	0	59	3	* GB 12	Touchdown
8	5:26	14:22	6:04	Punt	MIN 4	12	85	0	85	5	* GB 11	Field Goal
9	11:42	8:40	3:02	Kickoff	MIN 23	5	22	0	22	1	MIN 45	Punt
10	3:30	2:27	1:03	Kickoff	MIN 21	3	-2	0	-2	0	MIN 19	Punt
11	0:46	0:02	0:44	Kickoff	MIN 30	4	14	0	14	1	MIN 44	Punt
12	10:25	3:49	6:36	Kickoff	MIN 20	12	58	5	63	5	* GB 17	Field Goal
13	3:26	1:59	1:27	Punt	MIN 39	3	5	0	5	0	MIN 44	Punt
14	0:01	0:00	0:01	Punt	MIN 34	1	21	0	21	1	MIN 34	End of Game

(408) Average MIN 29

_	_		
Green	Rav	Dac	/Arc

#	Time Recd	Time Lost	_	How Ball Obtained	Drive Began	# Play	Yds Gain	Yds Pen	Net Yds	1st Down	Last Scrm	How Given Up
1	15:00	13:27	1:33	Kickoff	GB 22	3	-6	0	-6	0	GB 16	Punt
2	10:58	4:59	5:59	Punt	GB 13	11	87	0	87	5	* MIN 6	Touchdown
3	1:37	12:52	3:45	Kickoff	GB 20	7	19	0	19	2	GB 39	Punt
4	9:33	8:47	0:46	Fumble	GB 45	3	5	0	5	0	50	Punt
5	4:24	3:14	1:10	Kickoff	GB 20	3	8	-5	3	0	GB 23	Punt
6	0:50	0:00	0:50	Kickoff	GB 20	5	54	0	54	3	MIN 45	End of Half
7	12:49	11:50	0:59	Punt	GB 22	3	0	0	0	0	GB 22	Punt
8	8:22	5:26	2:56	Kickoff	GB 20	5	40	0	40	1	MIN 40	Punt
9	14:22	11:42	2:40	Kickoff	GB 20	9	37	43	80	5	* MIN 3	Touchdown
10	8:40	3:30	5:10	Punt	GB 24	12	76	0	76	6	* MIN 6	Touchdown
11	2:27	0:46	1:41	Punt	GB 31	10	60	0	60	2	* MIN 9	Field Goal
12	0:02	0:00	0:02	Punt	GB 16	1	-1	0	-1	0	GB 16	End of Half
13	15:00	10:25	4:35	Kickoff	GB 21	10	77	0	77	4	* MIN 2	Field Goal
14	3:49	3:26	0:23	Kickoff	GB 20	3	1	0	1	0	GB 21	Punt
15	1:59	0:01	1:58	Punt	GB 10	6	37	-20	17	2	GB 27	Punt

(324) Average GB 22

^{*} inside opponent's 20

Time of	Possession by Quarter	1st	2nd	3rd	4th	OT	Total
Visitor	Minnesota Vikings	5:51	10:06	11:05	5:27	8:04	40:33
Home	Green Bay Packers	9:09	4:54	3:55	9:33	6:56	34:27

Kickoff Drive No.-Start Average

Vikings: 6 - MIN 32

Packers: 8 - GB 20

Final Defensive Statistics

Minnesota Vikings			R	egular	Defens	ive P	lays				Special Teams							Misc			
	TKL	AST	СОМВ	SK	/ YDS	TFL	Q	IN	PD	FF	FR	TKL	AST	FF	FR	BL	TKL	AST	FF	FR	
A.Cole	11	2	13	1	7	2	3	0	0	0	0	0	0	0	0	0	0	0	0	0	
C.Greenway	8	1	9	0	0	0	0	0	0	0	0	0	0	0	0	0	0	0	0	0	
C.Cook	7	1	8	0	0	0	0	0	0	0	0	0	0	0	0	0	0	0	0	0	
R.Blanton	5	0	5	0	0	0	0	0	0	0	0	0	0	0	0	0	0	0	0	0	
J.Allen	4	1	5	0	0	1	. 1	0	1	0	0	0	0	0	0	0	0	0	0	0	
M.Sherels	4	1	5	0	0	0	0	0	0	0	0	0	0	0	1	0	0	0	0	0	
A.Sendejo	4	1	5	0	0	0	0	0	0	0	0	0	0	0	0	0	0	0	0	0	
X.Rhodes	4	0	4	0	0	0	0	0	4	0	0	0	0	0	0	0	0	0	0	0	
M.Mitchell	3	1	4	0	0	0	0	0	0	0	0	1	0	0	0	0	0	0	0	0	
J.Sanford	2	2	4	0	0	0	0	0	1	0	0	1	1	0	0	0	0	0	0	0	
B.Robison	1	3	4	1	11	1	. 2	0	0	0	0	0	0	0	0	0	0	0	0	0	
K.Williams	3	0	3	0	0	0	0	0	2	0	0	0	0	0	0	0	0	0	0	0	
E.Griffen	1	1	2	0	0	0	1	0	0	0	0	0	0	0	0	0	0	0	0	0	
M.Mauti	1	0	1	0	0	0	0	0	0	0	0	0	0	0	0	0	0	0	0	0	
S.Floyd	0	1	1	0	0	0	0	0	0	0	0	0	0	0	0	0	0	0	0	0	
L.Guion	0	0	0	0	0	0	0	0	1	0	0	0	0	0	0	0	0	0	0	0	
S.Prater	0	0	0	0	0	0	0	0	0	0	0	2	0	0	0	0	0	0	0	0	
G.Hodges	0	0	0	0	0	0	0	0	0	0	0	1	1	0	0	0	0	0	0	0	
C.Ponder	0	0	0	0	0	0	0	0	0	0	0	0	0	0	0	0	1	0	0	0	
Total	58	15	73	2	18	4	7	0	9	0	0	5	2	0	1	0	1	0	0	0	

TKL = Tackle AST = Assist COMB = Combined QH=QB Hit IN = Interception PD = Pass Defense FF = Forced Fumble FR = Fumble Recovery

Green Bay Packers	Regular Defensive Plays								Special Teams					Misc						
	TKL	AST	СОМВ	SK	/ YDS	TFL	QH	IN	PD	FF	FR	TKL	AST	FF	FR	BL	TKL	AST	FF	FR
M.Burnett	8	4	12	0	0	0	0	0	0	0	0	0	0	0	0	0	0	0	0	0
A.Hawk	9	2	11	1	1	2	1	0	0	1	0	0	0	0	0	0	0	0	0	0
B.Jones	6	4	10	1	5	2	1	0	0	0	0	0	0	0	0	0	0	0	0	0
M.Jennings	6	1	7	0	0	0	0	0	0	0	0	1	0	0	0	0	0	0	0	0
M.Neal	4	2	6	1	1	3	1	0	0	0	0	1	0	0	0	0	0	0	0	0
T.Williams	4	1	5	0	0	0	0	0	0	0	0	0	0	0	0	0	0	0	0	0
M.Hyde	4	0	4	0	0	1	0	0	0	0	0	0	0	0	0	0	0	0	0	0
C.Matthews	3	1	4	2	9	2	3	0	0	0	0	0	0	0	0	0	0	0	0	0
D.House	3	1	4	0	0	0	0	0	2	0	0	1	0	0	0	0	0	0	0	0
C.Wilson	3	0	3	0	0	1	0	0	0	0	0	0	0	0	0	0	0	0	0	0
M.Daniels	2	1	3	1	2	1	1	0	0	0	0	0	0	0	0	0	0	0	0	0
A.Mulumba	1	2	3	0	0	0	0	0	0	0	1	1	0	0	0	0	0	0	0	0
R.Pickett	1	2	3	0	0	0	0	0	0	0	0	0	0	0	0	0	0	0	0	0
D.Jones	2	0	2	0	0	0	0	0	0	0	0	0	0	0	0	0	0	0	0	0
J.Bush	1	0	1	0	0	0	0	0	0	0	0	0	1	0	0	0	0	0	0	0
B.Raji	1	0	1	0	0	1	0	0	0	0	0	0	0	0	0	0	0	0	0	0
C.Banjo	1	0	1	0	0	0	0	0	0	0	0	0	0	0	0	0	0	0	0	0
B.Bostick	0	0	0	0	0	0	0	0	0	0	0	1	1	0	0	0	0	0	0	0
B.Goode	0	0	0	0	0	0	0	0	0	0	0	1	0	0	0	0	0	0	0	0
R.Taylor	0	0	0	0	0	0	0	0	0	0	0	1	0	0	0	0	0	0	0	0
Total	59	21	80	6	18	13	7	0	2	1	1	7	2	0	0	0	0	0	0	0

First Half Summary

						Fir	st	Ha	alf	S	ur	nr	na	ary									
		PE	RIOD SO	ORES										_	OF PO	SSESS:	ION						
Vikings			3	10 = 13	3			,	Viking	JS					15:57	,							
Packers			7 (0 = 7				ı	Packe	rs					14:03	3							
									Sco	ring	g Pla	ys -											
Team	Qtr	Time	Play De	escript	ion (Ext	ra Poi	nt)	(Driv	e Inf	o)										1	/isito	r H	lome
Packers	1	4:59	S.Tolzie	n 6 yd.	run (M.C	rosby	kick)	(11-8	37, 5:	59)											(0	7
Vikings	1	1:37	B.Walsh	36 yd.	Field Go	al (6-2	4, 3:	22)													:	3	7
Vikings	2	4:24	B.Walsh	47 yd.	Field Go	al (10-	69, 4	1:23)													(6	7
Vikings	2	0:50	A.Peters	on 1 yo	d. run (B.	Walsh	kick	(7-6	3, 2:2	24)											13	3	7
TOTAL FIRST	2014/10														Min	nesota	Viking			Greer	n Bay		
TOTAL FIRST			na hu Di	an altur													1 5 - 6 -					5 - 5 -	10
First Dow THIRD DOWN			ng-by Pe	enaity													-						
TOTAL NET Y		NCT														,	3-6-509				2	2-6-33	
_	_																18						67
Total Offe		,															3						32
NET YARDS P																	6						87 80
_																	11 12						
Gross Ya		Ū	ompting	to nace	6												3-1						98 ·18
Times thr																1/	۱-د - 11 - ا				1	-2 - 7 - 5	
Pass Attempts Punts-Number			au mier	cepteu												14	1 - 4	-				3 - 7 · 4 - 43	-
Penalties-Num		•															0 -				,	4 - 43 2 -	
Fumbles-Num																	2 -	-					- O
		LUSI																			4	1-100	-
Red Zone Effic	•																1-2-509				1-		
Average Drive	Start																MIN 3					GB	
		IMI	nnesota			41/6										Gree	п Бау	Packe					
RUSHING				ATT	YDS	AVG		LG	TI			SHI	NG					ATT	YDS	AV		LG	TD
A.Peterson				14	72	5.1		22			E.La							13	62	4.		14	0
C.Ponder				1	-5	-5.0		-5		0		olzie - '	n					2	25	12.		19	1
Total				15	67	4.5)	22		1	Tota	aı						15	87	5.	8	19	1
PASSING		ATT	СМР	YDS	SK/YD	TD	LG	IN	R	T	PAS	SSIN	IG			ATT	СМР	YDS	SK/YD	TD	LG	IN	RT
C.Ponder		14	11	127	3/14	0	31	0	104.5	5	S.To	olzie	n			15	7	98	2/18	0	34	0	68.2
Total		14	11	127	3/14	0	31	0	104.5	5	Tota	al				15	7	98	2/18	0	34	0	68.2
PASS RECEIV	VING		TAR	REC	YDS	AVG	ì	LG	TI)	PAS	SS R	ECE	IVINO	3		TAR	REC	YDS	AV	G	LG	TD
C.Patterson			5	4	25	6.3	3	7	(0	J.Ne	elsor	١				2	2	36	18.	0	34	C
J.Simpson			3	2	54	27.0)	31	(0	J.Ku	ıhn					3	2	29	14.	5	20	(
C.Ford			1	1	20	20.0)	20	(0	J.Jo	nes					6	2	9	4.	5	8	(
R.Ellison			1	1	14	14.0)	14	(0	B.Bo	ostic	k				2	1	24	24.	0	24	(
J.Felton			1	1	7	7.0)	7	(0	J.Bo	oykin					1	0	0	0.	0	0	(
T.Gerhart			1	1	5	5.0)	5	(0													
A.Peterson			1	1	2	2.0)	2	(0													
J.Carlson			1	0	0	0.0)	0		0													
Total			14	11	127	11.5	<u>, </u>	31	(0	Tota	al					14	7	98	14.	0	34	(
Minnesota Vil	kings				Regu	lar De	efen	sive I	Plays	;					Spe	ecial T	eams			ı	Misc		
		TK	L AST	CON	4B S	SK /		TFL	-	I			FF	FR	TKL	AST		FR	BL TK		AST	FF	FR
4.6.1			4	4	_										0							Ω	0
A.Cole				1	5	1	7		1 1		0	0	0	0	1		0 0	0	0	0	0	0	
C.Cook			3	0	3	0	()	0 0)	0	0	0	0	0	(0 0	0	0	0	0	0	0
			3))					1	(

Total

12

2

14

1

7

1 1

0

0 0

0

0

0 0

0

0

0

0 0

0

First Half Summary

Green Bay Packers			R	egular	Defens	ive Pla	ays				Special Teams							Misc			
	TKL	AST	СОМВ	SK	/ YDS	TFL	QН	IN	PD	FF	FR	TKL	AST	FF	FR	BL	TKL	AST	FF	FR	
M.Burnett	6	1	7	0	0	0	0	0	0	0	0	0	0	0	0	0	0	0	0	0	
A.Hawk	5	1	6	0	0	1	0	0	0	1	0	0	0	0	0	0	0	0	0	0	
D.House	3	1	4	0	0	0	0	0	1	0	0	0	0	0	0	0	0	0	0	0	
M.Jennings	2	0	2	0	0	0	0	0	0	0	0	1	0	0	0	0	0	0	0	0	
Total	16	3	19	0	0	1	0	0	1	1	0	1	0	0	0	0	0	0	0	0	

Play By Play First Quarter 11/24/2013

GB wins toss, elects to Receive, and MIN elects to defend the North goal.

B.Walsh kicks 65 yards from MIN 35 to GB 0. J.Franklin to GB 22 for 22 yards (J.Sanford).

Green Bay Packers at 15:00, (1st play from scrimmag

1-10-GB 22	(14:54) S.Tolzien sacked at GB 15 for -7 yards (A.Cole).
------------	--

- 2-17-GB 15 (14:23) E.Lacy right guard to GB 16 for 1 yard (C.Greenway).
- 3-16-GB 16 (13:42) (Shotgun) S.Tolzien pass incomplete short right to J.Jones (K.Williams).
- 4-16-GB 16 (13:38) T.Masthay punts 41 yards to MIN 43, Center-B.Goode. M.Sherels MUFFS catch, and recovers at MIN 40. M.Sherels to MIN 40 for no

gain (M.Jennings).

Minnesota Vikings at 13:27

1-10-MIN 40	(13:27) A.Peterson up the middle to GB 49 for 11 yards (M.Jennings).	R1
<u>1-10-GB 49</u>	(12:50) C.Ponder up the middle to MIN 46 for -5 yards (M.Neal).	
2-15-MIN 46	(12:20) C.Ponder sacked at MIN 38 for -8 yards (C.Matthews).	
3-23-MIN 38	(11:49) (Shotgun) C.Ponder pass short middle to T.Gerhart to MIN 43 for 5 yards (M.Hyde).	

4-18-MIN 43 (11:06) J.Locke punts 44 yards to GB 13, Center-C.Loeffler, fair catch by M.Hyde.

Green Bay Packers at 10:58

1-10-GB 13	(10:58) E.Lacy left end to GB 15 for 2 yards (E.Griffen, J.Sanford).	
2-8-GB 15	(10:18) (Shotgun) S.Tolzien pass short left to J.Jones to GB 23 for 8 yards (C.Cook).	P1

P2.

P3

R4

R5

P2

R6

 $\underline{\text{1-10-GB 23}} \hspace{1cm} \text{(9:37) E.Lacy left end to GB 22 for -1 yards (J.Allen)}.$

2-11-GB 22 (8:58) (Shotgun) E.Lacy right guard to GB 24 for 2 yards (A.Cole).

3-9-GB 24 (8:23) S.Tolzien pass short right to J.Kuhn to GB 44 for 20 yards (C.Greenway).

1-10-GB 44 (7:45) S.Tolzien pass short right to J.Jones to GB 45 for 1 yard (X.Rhodes).

2-9-GB 45 (7:09) (Shotgun) E.Lacy up the middle to 50 for 5 yards (A.Cole).

3-4-50 (6:29) (Shotgun) S.Tolzien pass deep middle to J.Nelson to MIN 16 for 34 yards (M.Sherels).

1-10-MIN 16 (5:45) (Shotgun) E.Lacy left guard to MIN 6 for 10 yards (K.Williams).

<u>1-6-MIN 6</u> (5:10) (Shotgun) S.Tolzien pass incomplete short right to J.Jones (X.Rhodes).

2-6-MIN 6 (5:06) S.Tolzien left tackle for 6 yards, TOUCHDOWN.

M.Crosby extra point is GOOD, Center-B.Goode, Holder-T.Masthay.

MIN 0 GB 7, 11 plays, 87 yards, 5:59 drive, 10:01 elapsed

M.Crosby kicks 64 yards from GB 35 to MIN 1. C.Patterson pushed ob at GB 42 for 57 yards (M.Neal).

Minnesota Vikings at 4:59, (1st play from scrimmage 4:48)

1-10-GB 42	(4:48) C.Ponder pass short middle to C.Patterson to GB 35 for 7 yards (D.House; A.Hawk).
2-3-GB 35	(4:07) C.Ponder pass short right to R.Ellison pushed ob at GB 21 for 14 yards (D.House).
<u>1-10-GB 21</u>	(3:38) A.Peterson left tackle to GB 22 for -1 yards (C.Wilson).
2-11-GB 22	(2:58) A.Peterson left tackle to GB 17 for 5 yards (M.Daniels).
3-6-GB 17	(2:16) (Shotgun) C.Ponder sacked at GB 18 for -1 yards (C.Matthews).
4-7-GB 18	(1:41) B.Walsh 36 yard field goal is GOOD, Center-C.Loeffler, Holder-J.Locke.

MIN 3 GB 7, 6 plays, 24 yards, 3:22 drive, 13:23 elapsed

B.Walsh kicks 73 yards from MIN 35 to GB -8. M.Hyde, Touchback.

Green Bay Packers at 1:37

1-10-GB 20	(1:37) E.Lacy left end to GB 29 for 9 yards (A.Sendejo).
2-1-GB 29	(:55) E.Lacy right guard to GB 34 for 5 yards (M.Mitchell).
1-10-GB 34	(:20) E Lacy left guard to GB 34 for no gain (M Mitchell)

END OF QUARTER		Time	F	irst D	owns		Efficiencies			
	Score	Poss	R	P	X	T	3 Down	4 Down		
Minnesota Vikings	3	5:51	1	1	0	2	0/2	0/0		
Green Bay Packers	7	9:09	3	3	0	6	2/3	0/0		

Play By Play	Second Quarter 11	/24/2013
Green Bay Packers	continued.	
2-10-GB 34	(15:00) E.Lacy right tackle to GB 48 for 14 yards (J.Sanford, A.Cole).	R7
1-10-GB 48	(14:18) S.Tolzien pass incomplete short right to J.Kuhn.	
2-10-GB 48	(14:13) E.Lacy up the middle to 50 for 2 yards (J.Allen).	
3-8-50	(13:31) (Shotgun) S.Tolzien sacked at GB 39 for -11 yards (B.Robison).	
4-19-GB 39	(13:00) T.Masthay punts 42 yards to MIN 19, Center-B.Goode, fair catch by M.Sherels.	
Minnesota Vikings	s at 12:52	
1-10-MIN 19	(12:52) A.Peterson right end to MIN 30 for 11 yards (A.Hawk, A.Mulumba).	R3
1-10-MIN 30	(12:18) A.Peterson right guard to MIN 34 for 4 yards (C.Wilson).	
2-6-MIN 34	(11:39) A.Peterson left end to MIN 41 for 7 yards (M.Burnett).	R4
<u>1-10-MIN 41</u>	(11:06) C.Ponder pass incomplete short middle to J.Carlson (D.House).	
2-10-MIN 41	(11:01) A.Peterson right tackle to MIN 47 for 6 yards (B.Jones; M.Burnett).	
3-4-MIN 47	(10:20) (Shotgun) C.Ponder pass short middle to C.Patterson to GB 47 for 6 yards (D.House).	P5
1-10-GB 47	(9:43) C.Ponder pass short middle to A.Peterson to GB 44 for 3 yards (A.Hawk). FUMBLES (A.Hawk), RECOVERED by GB-A.Mulumba at G	B
Green Bay Packers	45. A.Mulumba to GB 45 for no gain (C.Ponder).	
1-10-GB 45	(9:33) S.Tolzien pass incomplete short middle (K.Williams).	
2-10-GB 45	(9:29) (Shotgun) E.Lacy left end ran ob at 50 for 5 yards (R.Blanton).	
3-5-50	(9:03) (Shotgun) S. Tolzien pass incomplete deep right to J.Boykin (J.Sanford).	
4-5-50		
	(8:56) T.Masthay punts 48 yards to MIN 2, Center-B.Goode, downed by GB-J.Bush.	
Minnesota Vikings		
1-10-MIN 2	(8:47) C.Ponder pass short middle to C.Patterson to MIN 9 for 7 yards (D.House).	DC.
2-3-MIN 9	(8:10) C.Ponder pass short right to J.Felton to MIN 16 for 7 yards (M.Burnett).	P6
1-10-MIN 16	(7:36) A.Peterson right guard to MIN 38 for 22 yards (M.Jennings).	R7
1-10-MIN 38	(6:53) (Shotgun) C.Ponder pass short right to C.Patterson to MIN 43 for 5 yards (T.Williams).	
2-5-MIN 43	(6:12) C.Ponder pass incomplete short left to C.Patterson.	
3-5-MIN 43	(6:06) (Shotgun) C.Ponder pass deep right to J.Simpson to GB 26 for 31 yards (T.Williams).	P8
	Penalty on GB-T.Williams, Illegal Contact, declined.	
<u>1-10-GB 26</u>	(5:49) A.Peterson right tackle to GB 24 for 2 yards (A.Hawk).	
2-8-GB 24	(5:11) C.Ponder sacked at GB 29 for -5 yards (B.Jones).	
3-13-GB 29	(4:35) (Shotgun) C.Ponder pass incomplete short left to J.Simpson [C.Matthews].	
4-13-GB 29	(4:28) B.Walsh 47 yard field goal is GOOD, Center-C.Loeffler, Holder-J.Locke.	\neg
	MIN 6 GB 7, 10 plays, 69 yards, 4:23 drive, 10:36 elapsed	
	ards from MIN 35 to GB -4. M.Hyde, Touchback.	
Green Bay Packers	s at 4:24	
1-10-GB 20	(4:24) E.Lacy right tackle to GB 28 for 8 yards (A.Sendejo; M.Mitchell).	
2-2-GB 28	(3:47) PENALTY on GB-J.Boykin, False Start, 5 yards, enforced at GB 28 - No Play.	
2-7-GB 23	(3:32) (Shotgun) S.Tolzien pass incomplete deep right to J.Jones (X.Rhodes).	
3-7-GB 23	(3:27) (Shotgun) S.Tolzien pass incomplete short middle to J.Jones (X.Rhodes).	
4-7-GB 23	(3:23) T.Masthay punts 40 yards to MIN 37, Center-B.Goode, out of bounds.	
Minnesota Vikings	s at 3:14	
1-10-MIN 37	(3:14) A.Peterson right end to MIN 35 for -2 yards (A.Hawk, M.Neal).	
2-12-MIN 35	(2:38) C.Ponder pass deep right to J.Simpson to GB 42 for 23 yards (M.Burnett).	P9
	PENALTY on GB-M.Burnett, Personal Foul, 15 yards, enforced at GB 42.	X10
<u>1-10-GB 27</u>	(2:16) A.Peterson left end ran ob at GB 22 for 5 yards (M.Burnett).	
Two-Minute Warnin	ng	
2-5-GB 22	(2:00) C.Ponder pass deep left to C.Ford to GB 2 for 20 yards (A.Hawk).	P11
<u>1-2-GB 2</u>	(1:14) A.Peterson right tackle to GB 1 for 1 yard (M.Burnett).	
	Timeout #1 by GB at 01:00.	
2-1-GB 1	(1:00) A.Peterson right guard to GB 1 for no gain (M.Burnett).	

Timeout #2 by GB at 00:53.

3-1-GB 1 (:53) A.Peterson left tackle for 1 yard, TOUCHDOWN.

B.Walsh extra point is GOOD, Center-C.Loeffler, Holder-J.Locke.

MIN 13 GB 7, 7 plays, 63 yards, 1 penalty, 2:24 drive, 14:10 elapsed

B.Walsh kicks 71 yards from MIN 35 to GB -6. M.Hyde, Touchback.

~	т.	ъ .		
(-reen	Kav	Packers	at	11:50

2-10-MIN 45

1-10-GB 20	(:50) (Shotgun) S.Tolzien pass short left to B.Bostick to GB 44 for 24 yards (C.Cook).	P8
<u>1-10-GB 44</u>	(:26) (No Huddle, Shotgun) S.Tolzien pass short middle to J.Kuhn to MIN 47 for 9 yards (C.Greenway).	
	Timeout #3 by GB at 00:19.	
2-1-MIN 47	(:19) (Shotgun) S.Tolzien pass short left to J.Nelson pushed ob at MIN 45 for 2 yards (C.Cook).	P9
1-10-MIN 45	(:13) (Shotgun) S.Tolzien pass incomplete short left to B.Bostick.	

END OF QUARTER		Time			First Downs			Efficiencies	
	Score	Poss	R	P	\mathbf{X}	T	3 Down	4 Down	
Minnesota Vikings	13	10:06	4	5	1	10	3/4	0/0	
Green Bay Packers	7	4:54	2	2	0	4	0/3	0/0	

(:10) (Shotgun) S.Tolzien up the middle to MIN 26 for 19 yards (A.Cole).

R12

R10

Play By Play Third Quarter 11/24/2013

MIN elects to Receive, and GB elects to defend the South goal.

M.Crosby kicks 25 yards from GB 35 to MIN 40, out of bounds.

Minnesota Vikings at 15:00, (1st play from scrimn

1-10-MIN 40	(14:59) A.Peterson	right end to MIN 38	for -2 yards (B.Raji).

- 2-12-MIN 38 (14:24) A.Peterson up the middle to MIN 46 for 8 yards (M.Jennings).
- 3-4-MIN 46 (14:24) (Shotgun) PENALTY on MIN-B.Fusco, False Start, 5 yards, enforced at MIN 46 No Play.
- 3-9-MIN 41 (13:23) (Shotgun) C.Ponder sacked at MIN 40 for -1 yards (A.Hawk).
- 4-10-MIN 40 (12:57) J.Locke punts 38 yards to GB 22, Center-C.Loeffler, fair catch by M.Hyde.

Green Bay Packers at 12:49

1-10-GB 22 (12	2:49) (Shotgun) S.Tolzien p	pass incomplete short left	t to J.Nelson.
----------------	-----------------------------	----------------------------	----------------

- 2-10-GB 22 (12:45) E.Lacy left end to GB 22 for no gain (J.Allen, B.Robison).
- 3-10-GB 22 (12:04) (Shotgun) S.Tolzien pass incomplete short middle to B.Bostick.
- 4-10-GB 22 (11:59) T.Masthay punts 37 yards to MIN 41, Center-B.Goode. M.Sherels to MIN 41 for no gain (B.Goode).

Minnesota Vikings at 11:50

- 1-10-MIN 41 (11:50) A.Peterson left end to MIN 44 for 3 yards (T.Williams).
- 2-7-MIN 44 (11:15) A.Peterson right end to MIN 46 for 2 yards (A.Mulumba).
- 3-5-MIN 46 (10:29) (Shotgun) C.Ponder pass short middle to J.Carlson to GB 39 for 15 yards (M.Jennings). P13

P14

R17

P18

R19

R20

- 1-10-GB 39 (9:49) C.Ponder pass deep middle to G.Jennings to GB 18 for 21 yards (M.Jennings).
- 1-10-GB 18 (9:06) (Shotgun) C.Ponder pass short right to C.Patterson to GB 12 for 6 yards (M.Burnett).
- 2-4-GB 12 (8:29) C.Ponder pass short right to R.Ellison for 12 yards, TOUCHDOWN.
 - B.Walsh extra point is GOOD, Center-C.Loeffler, Holder-J.Locke.

MIN 20 GB 7, 6 plays, 59 yards, 3:28 drive, 6:38 elapsed

B.Walsh kicks 68 yards from MIN 35 to GB -3. M.Hyde, Touchback.

Green Bay Packers at 8:22

1-10-GB 20	(8:22) M.Flynn pass short right to A.Quarless to GB 29 for 9 yards (C.Greenway) [E.Griffen].
------------	--

2-1-GB 29 (7:40) J.Starks right tackle to MIN 37 for 34 yards (R.Blanton).

- 1-10-MIN 37 (6:59) J.Starks left end to MIN 35 for 2 yards (S.Floyd; E.Griffen).
- 2-8-MIN 35 (6:25) (Shotgun) M.Flynn pass incomplete short right to J.Jones.
- 3-8-MIN 35 (6:18) (Shotgun) M.Flynn pass short middle to J.Starks to MIN 40 for -5 yards (A.Cole) [J.Allen].
- 4-13-MIN 40 (5:38) T.Masthay punts 36 yards to MIN 4, Center-B.Goode, downed by GB-C.Banjo.

Minnesota Vikings at 5:26

1-10-MIN 4	(5:26) A.Peterson right end ran ob at MIN 11 for 7 ya	ards (A.Hawk).
------------	---	----------------

2-3-MIN 11 (5:00) A.Peterson left tackle to MIN 16 for 5 yards (C.Wilson).

 $\underline{\text{1-10-MIN 16}} \hspace{1cm} \text{(4:21) T.Gerhart left tackle to MIN 31 for 15 yards (C.Banjo)}.$

1-10-MIN 31 (3:39) T.Gerhart right tackle to MIN 37 for 6 yards (B.Jones).

2-4-MIN 37 (2:57) C.Ponder pass incomplete short right to J.Carlson.

3-4-MIN 37 (2:52) (Shotgun) C.Ponder pass short left to G.Jennings pushed ob at MIN 45 for 8 yards (M.Hyde).

1-10-MIN 45 (2:19) T.Gerhart right guard to GB 29 for 26 yards (M.Burnett).

<u>1-10-GB 29</u> (1:34) T.Gerhart left tackle to GB 18 for 11 yards (A.Mulumba; B.Jones).

1-10-GB 18 (:53) A.Peterson left tackle to GB 17 for 1 yard (B.Jones).

2-9-GB 17 (:14) A.Peterson right end to GB 16 for 1 yard (M.Neal).

	F	First Downs			Efficiencies		
Score	Poss	R	P	X	T	3 Down	4 Down
20	11:05	4	4	0	8	2/3	0/0
7	3:55	1	0	0	1	0/2	0/0
	~~~~	20 11:05	Score Poss R 20 11:05 4	Score Poss R P 20 11:05 4 4	Score Poss R P X 20 11:05 4 4 0	Score Poss R P X T 20 11:05 4 4 0 8	Score Poss R P X T 3 Down 20 11:05 4 4 0 8 2/3

Fourth Quarter **Play By Play** 11/24/2013

Minnesota Vikings continued.

(15:00) (Shotgun) C.Ponder pass short right to C.Patterson pushed ob at GB 11 for 5 yards (T.Williams). 3-8-GB 16

4-3-GB 11 (14:24) B.Walsh 29 yard field goal is GOOD, Center-C.Loeffler, Holder-J.Locke.

#### MIN 23 GB 7, 12 plays, 85 yards, 6:04 drive, 0:38 elapsed

B.Walsh kicks 65 yards from MIN 35 to GB 0. M.Hyde to GB 20 for 20 yards (G.Hodges).

Green Bay Packers at 14:22, (1st play from scrimmage 14:1
-----------------------------------------------------------

1-10-GB 20	(14:16) (Shotgun) M.Flynn pass short middle to E.Lacy to GB 30 for 10 yards (C.Greenway, M.Sherels).	P12
<u>1-10-GB 30</u>	(13:50) (No Huddle, Shotgun) M.Flynn pass incomplete deep right to J.Boykin (X.Rhodes). MIN-X.Rhodes was injured during the play.	
2-10-GB 30	(13:45) (Shotgun) M.Flynn pass incomplete deep right to J.Nelson.	
	PENALTY on MIN-B.Robison, Defensive Offside, 5 yards, enforced at GB 30 - No Play.	
2-5-GB 35	(13:41) E.Lacy up the middle to GB 43 for 8 yards (A.Cole).	R13
<u>1-10-GB 43</u>	(13:14) (No Huddle, Shotgun) M.Flynn left end pushed ob at GB 46 for 3 yards (A.Cole).	

2-7-GB 46 (12:49) (No Huddle, Shotgun) M.Flynn pass short left to E.Lacy pushed ob at 50 for 4 yards (C.Greenway). 3-3-50

(12:21) (No Huddle, Shotgun) M.Flynn pass incomplete deep right to J.Jones. PENALTY on MIN-M.Sherels, Defensive Pass Interference, 35 yards, enforced at 50 - No Play. X14

1-10-MIN 15 (12:15) (Shotgun) M.Flynn pass incomplete short middle to B.Bostick.

2-10-MIN 15 (12:10) (No Huddle, Shotgun) M.Flynn pass incomplete short middle to B.Bostick.

3-10-MIN 15 (12:06) (Shotgun) M.Flynn right guard to MIN 6 for 9 yards (M.Mauti, J.Sanford).

PENALTY on MIN-J.Allen, Illegal Use of Hands, 3 yards, enforced at MIN 6. X15

R16

P21

P22

(11:47) (Shotgun) E.Lacy up the middle for 3 yards, TOUCHDOWN. 1-3-MIN 3

TWO-POINT CONVERSION ATTEMPT. M.Flynn pass to A.Quarless is incomplete. ATTEMPT FAILS.

#### MIN 23 GB 13, 9 plays, 80 yards, 3 penalties, 2:40 drive, 3:18 elapsed

M.Crosby kicks 68 yards from GB 35 to MIN -3. C.Patterson to MIN 23 for 26 yards (R.Taylor).

#### Minnesota Vikings at 11:42, (1st play from scrimmage 11:37)

	()	
2-5-MIN 28	(11:06) (Shotgun) A.Peterson up the middle to MIN 45 for 17 yards (B.Jones).	R21
<u>1-10-MIN 45</u>	(10:25) A.Peterson right end to MIN 48 for 3 yards (R.Pickett).	
2-7-MIN 48	(9:40) C.Ponder pass incomplete deep left to C.Patterson.	

3-7-MIN 48 (9:33) (Shotgun) C.Ponder pass short right to C.Patterson to MIN 45 for -3 yards (M.Hyde).

(11:37) A.Peterson left end ran ob at MIN 28 for 5 yards (A.Hawk).

4-10-MIN 45 (8:50) J.Locke punts 39 yards to GB 16, Center-C.Loeffler. M.Hyde to GB 24 for 8 yards (M.Mitchell).

#### Green Bay Packers at 8:40

1-10-MIN 23

2-10-MIN 10

1-10-MIN 23

1-10-GB 24	(8:40) (Shotgun) E.Lacy left end to GB 41 for 17 yards (R.Blanton, C.Cook).	R17
<u>1-10-GB 41</u>	(8:11) (No Huddle, Shotgun) M.Flynn pass short left to J.Boykin to MIN 49 for 10 yards (C.Cook).	P18
<u>1-10-MIN 49</u>	(7:44) (No Huddle) E.Lacy left end pushed ob at MIN 43 for 6 yards (C.Cook).	
2-4-MIN 43	(7:19) (No Huddle, Shotgun) M.Flynn pass short left to J.Boykin to MIN 36 for 7 yards (C.Cook).	P19
<u>1-10-MIN 36</u>	(6:47) (No Huddle, Shotgun) M.Flynn pass incomplete short left.	
2-10-MIN 36	(6:41) (No Huddle, Shotgun) M.Flynn pass short right to J.Jones to MIN 28 for 8 yards (X.Rhodes, A.Cole).	
3-2-MIN 28	(6:02) (No Huddle, Shotgun) M.Flynn pass short middle to E.Lacy to MIN 27 for 1 yard (A.Cole).	

Timeout #1 by GB at 05:23.

4-1-MIN 27 (5:23) E.Lacy left end to MIN 23 for 4 yards (M.Mitchell). R20

1-10-MIN 10 (4:39) E.Lacy right tackle to MIN 10 for no gain (R.Blanton, J.Allen). MIN-L.Guion was injured during the play.

(4:46) (No Huddle, Shotgun) M.Flynn pass short right to E.Lacy pushed ob at MIN 10 for 13 yards (A.Cole).

(4:15) (Shotgun) M.Flynn pass short left to E.Lacy to MIN 6 for 4 yards (A.Cole).

3-6-MIN 6 (3:33) (Shotgun) M.Flynn pass short right to J.Boykin for 6 yards, TOUCHDOWN.

M.Crosby extra point is GOOD, Center-B.Goode, Holder-T.Masthay.

#### MIN 23 GB 20, 12 plays, 76 yards, 5:10 drive, 11:30 elapsed

M.Crosby kicks 62 yards from GB 35 to MIN 3. C.Patterson to MIN 21 for 18 yards (D.House, J.Bush).

#### Minnesota Vikings at 3:30, (1st play from scrimmage 3:24)

2-8-MIN 23 (2:53) C.Ponder left end to MIN 20 for -3 yards (B.Jones).

	Minnesota Vikings vs Green Bay Packers at Lambeau Field	
	Timeout #2 by GB at 02:44.	
3-11-MIN 20	(2:44) (Shotgun) C.Ponder sacked at MIN 19 for -1 yards (M.Neal).	
3 11 1111 ( 20	Timeout #3 by GB at 02:37.	
4-12-MIN 19	(2:37) J.Locke punts 50 yards to GB 31, Center-C.Loeffler. M.Hyde to GB 31 for no gain (S.Prater).	
Green Bay Packers		
1-10-GB 31	(2:27) (Shotgun) M.Flynn pass short right to J.Jones to GB 40 for 9 yards (X.Rhodes).	
2-1-GB 40	(2:03) (No Huddle, Shotgun) M.Flynn pass short middle to E.Lacy ran ob at MIN 44 for 16 yards (C.Greenway).	P23
Two-Minute Warnin		1 23
1-10-MIN 44	(1:55) (Shotgun) E.Lacy right tackle to MIN 40 for 4 yards (A.Cole, B.Robison).	
2-6-MIN 40	(1:27) (No Huddle, Shotgun) M.Flynn pass incomplete short right.	
3-6-MIN 40	(1:22) (Shotgun) M.Flynn pass incomplete short left to J.Boykin [B.Robison].	
	The Replay Assistant challenged the fumble ruling, and the play was Upheld.	
4-6-MIN 40	(1:17) (No Huddle) M.Flynn pass deep left to J.Jones to MIN 12 for 28 yards (M.Sherels) [A.Cole].	P24
	Penalty on MIN-E.Griffen, Defensive Offside, declined.	
<u>1-10-MIN 12</u>	(1:10) E.Lacy left end to MIN 12 for no gain (K.Williams, B.Robison).	
	Timeout #1 by MIN at 01:03.	
2-10-MIN 12	(1:03) (Shotgun) M.Flynn pass incomplete short left to A.Quarless (L.Guion).	
3-10-MIN 12	(:57) (Shotgun) M.Flynn pass short right to J.Boykin to MIN 9 for 3 yards (X.Rhodes).	
	Timeout #2 by MIN at 00:50.	
4-7-MIN 9	(:50) M.Crosby 27 yard field goal is GOOD, Center-B.Goode, Holder-T.Masthay.	
	MIN 23 GB 23, 10 plays, 60 yards, 1:41 drive, 14:14 elapsed	
M.Crosby kicks 52	yards from GB 35 to MIN 13. T.Gerhart to MIN 30 for 17 yards (A.Mulumba, B.Bostick).	
Minnesota Vikings	at 0:46, (1st play from scrimmage 0:41)	
1-10-MIN 30	(:41) (Shotgun) C.Ponder pass short middle to J.Carlson to MIN 41 for 11 yards (M.Hyde).	P22
<u>1-10-MIN 41</u>	(:24) (No Huddle, Shotgun) C.Ponder pass incomplete short right to J.Wright.	
2 10 MIN 41	(21) (Chatana) C Danda and the middle to MIN 44 for 2 and (D Lana)	

Green Bay Packers a	at 0:02	
4-7-MIN 44	(:09) J.Locke punts 40 yards to GB 16, Center-C.Loeffler. M.Hyde to GB 16 for no gain (S.Prater).	
3-7-MIN 44	(:14) (Shotgun) C.Ponder pass incomplete deep left to J.Simpson.	
	Timeout #3 by MIN at 00:14.	
2-10-MIN 41	(:21) (Shotgun) C.Ponder up the middle to MIN 44 for 3 yards (D.Jones).	
<u>1-10-MIN 41</u>	(:24) (No Huddle, Shotgun) C.Ponder pass incomplete short right to J.Wright.	
1-10-MIN 30	(:41) (Shotgun) C.Ponder pass short middle to J.Carlson to MIN 41 for 11 yards (M.Hyde).	P2

## **Green Bay Packers at 0:02**

1-10-GB 16 (:02) M.Flynn kneels to GB 15 for -1 yards.

END OF OUARTER Time First Do

END OF QUARTER		Time	First Downs				Efficiencies		
	Score	Poss	R	P	$\mathbf{X}$	T	3 Down	4 Down	
Minnesota Vikings	23	5:27	1	1	0	2	0/4	0/0	
Green Bay Packers	23	9:33	4	7	2	13	1/5	2/2	

Play By Play Overtime 11/24/2013

GB wins toss, elects to Receive, and MIN elects to defend the North goal.

B.Walsh kicks 65 yards from MIN 35 to GB 0. M.Hyde to GB 21 for 21 yards (J.Sanford; G.Hodges).

#### Green Bay Packers at 15:00, (1st play from scrimmage 14:55)

1-10-GB 21	(14:55) M.Flynn pass incomplete short right.	
2-10-GB 21	(14:49) E.Lacy right end to GB 22 for 1 yard (M.Sherels).	
3-9-GB 22	(14:10) (No Huddle, Shotgun) M.Flynn sacked at GB 20 for -2 yards (C.Greenway).	
	PENALTY on MIN-R.Blanton, Defensive Holding, 5 yards, enforced at GB 22 - No Play.	X25
<u>1-10-GB 27</u>	(13:53) (Shotgun) M.Flynn pass incomplete short right to J.Boykin (J.Allen).	
2-10-GB 27	(13:49) (Shotgun) M.Flynn pass short middle to J.Nelson to GB 42 for 15 yards (R.Blanton).	P26
<u>1-10-GB 42</u>	(13:13) (No Huddle, Shotgun) PENALTY on GB-T.Lang, False Start, 5 yards, enforced at GB 42 - No Play.	
1-15-GB 37	(12:54) (Shotgun) M.Flynn pass short middle to J.Jones to MIN 41 for 22 yards (J.Sanford).	P27
<u>1-10-MIN 41</u>	(12:18) (No Huddle, Shotgun) M.Flynn pass deep left to J.Boykin pushed ob at MIN 7 for 34 yards (C.Cook).	P28
	Penalty on MIN-R.Blanton, Defensive Holding, declined.	
<u>1-7-MIN 7</u>	(12:02) (Shotgun) E.Lacy left guard to MIN 3 for 4 yards (A.Sendejo, C.Greenway).	
2-3-MIN 3	(11:17) E.Lacy right tackle to MIN 2 for 1 yard (J.Allen).	
3-2-MIN 2	(10:32) (Shotgun) M.Flynn pass incomplete short right to J.Nelson.	
4-2-MIN 2	(10:28) M.Crosby 20 yard field goal is GOOD, Center-B.Goode, Holder-T.Masthay.	

#### MIN 23 GB 26, 10 plays, 77 yards, 1 penalty, 4:35 drive, 4:35 elapsed

M.Crosby kicks 70 yards from GB 35 to MIN -5. C.Patterson to MIN 20 for 25 yards (B.Bostick).

#### Minnesota Vikings at 10:25, (1st play from scrimmage 10:20)

	MIN 27 CD 27 12 along 22 and 1 and by 22 day 11.11 along 1	
4-14-GB 17	(3:54) B.Walsh 35 yard field goal is GOOD, Center-C.Loeffler, Holder-J.Locke.	
3-14-GB 17	(3:59) (Shotgun) C.Ponder pass incomplete deep middle to C.Patterson (D.House).	
2-9-GB 12	(4:42) A.Peterson right end to GB 17 for -5 yards (M.Neal).	
	Timeout #1 by GB at 04:42.	
<u>1-10-GB 13</u>	(5:15) T.Gerhart up the middle to GB 12 for 1 yard (B.Jones; M.Daniels).	
<u>1-10-GB 24</u>	(5:53) T.Gerhart left tackle to GB 13 for 11 yards (B.Jones; M.Burnett).	R27
<u>1-10-GB 36</u>	(6:33) T.Gerhart up the middle to GB 24 for 12 yards (M.Jennings; A.Hawk).	R26
2-6-GB 46	(7:13) C.Ponder pass short right to J.Carlson to GB 36 for 10 yards (B.Jones).	P25
<u>1-10-50</u>	(7:48) A.Peterson right guard to GB 46 for 4 yards (D.Jones, R.Pickett).	
	PENALTY on GB-M.Burnett, Defensive Holding, 5 yards, enforced at MIN 45 - No Play.	X24
2-1-MIN 45	(7:54) C.Ponder pass incomplete short right to J.Simpson.	
<u>1-10-MIN 36</u>	(8:30) T.Gerhart left tackle to MIN 45 for 9 yards (M.Burnett; T.Williams).	
3-9-MIN 21	(9:01) (Shotgun) A.Peterson left guard pushed ob at MIN 36 for 15 yards (M.Jennings).	R23
2-7-MIN 23	(9:37) C.Ponder sacked at MIN 21 for -2 yards (M.Daniels).	
1-10-MIN 20	(10:20) A.Peterson up the middle to MIN 23 for 3 yards (M.Burnett; M.Neal).	

#### MIN 26 GB 26, 12 plays, 63 yards, 1 penalty, 6:36 drive, 11:11 elapsed

B.Walsh kicks 65 yards from MIN 35 to end zone, Touchback.

#### Green Bay Packers at 3:49

1-10-GB 20	(3:49) (Shotgun) M.Flynn pass incomplete short right to J.Boykin.
2-10-GB 20	(3:44) J.Starks right end pushed ob at GB 21 for 1 yard (C.Greenway).
3-9-GB 21	(3:37) (Shotgun) M.Flynn pass incomplete short middle to J.Starks [A.Cole].
4-9-GB 21	(3:33) T.Masthay punts 40 yards to MIN 39, Center-B.Goode, fair catch by M.Sherels.

#### Minnesota Vikings at 3:26

1-10-MIN 39	(3:26) A.Peterson right guard to MIN 42 for 3 yards (A.Hawk).
2-7-MIN 42	(2:50) (Shotgun) A.Peterson up the middle to MIN 44 for 2 yards (C.Matthews).
3-5-MIN 44	(2:11) (Shotgun) C.Ponder pass incomplete short left to G.Jennings.
4-5-MIN 44	(2:07) J.Locke punts 46 yards to GB 10, Center-C.Loeffler, fair catch by M.Hyde.

#### Two-Minute Warning

#### **Green Bay Packers at 1:59**

1-10-GB 10 (1:59) (Shotgun) M.Flynn pass short middle to A.Quarless to GB 23 for 13 yards (A.Sendejo).

<u>1-10-GB 23</u>	(1:37) (No Huddle, Shotgun) M.Flynn pass short right to J.Jones to GB 27 for 4 yards (M.Sherels).	
2-6-GB 27	(1:37) (No Huddle, Shotgun) PENALTY on GB-T.Lang, False Start, 5 yards, enforced at GB 27 - No Play.	
2-11-GB 22	(1:13) (No Huddle, Shotgun) M.Flynn right end to GB 35 for 13 yards (K.Williams).	R30
<u>1-10-GB 35</u>	(:46) (No Huddle, Shotgun) PENALTY on GB-E.Dietrich-Smith, False Start, 5 yards, enforced at GB 35 - No Play.	
1-15-GB 30	(:32) (No Huddle, Shotgun) M.Flynn pass incomplete short right to A.Quarless.	
	PENALTY on GB-D.Bakhtiari, Offensive Holding, 10 yards, enforced at GB 30 - No Play.	
1-25-GB 20	(:24) (No Huddle, Shotgun) M.Flynn pass incomplete short right to J.Kuhn.	
2-25-GB 20	(:19) (No Huddle, Shotgun) M.Flynn pass short left to J.Nelson pushed ob at GB 27 for 7 yards (A.Sendejo).	
3-18-GB 27	(:13) (Shotgun) M.Flynn pass incomplete short right to J.Nelson.	
4-18-GB 27	(:07) T.Masthay punts 39 yards to MIN 34, Center-B.Goode, fair catch by M.Sherels.	

P28

## Minnesota Vikings at 0:01

1-10-MIN 34 (:01) (Shotgun) C.Ponder pass short left to C.Patterson to GB 45 for 21 yards (J.Bush).

END OF QUARTER		Time			owns		Efficiencies	
	Score	Poss	R	P	X	T	3 Down	4 Down
Minnesota Vikings	26	8:04	3	2	1	6	1/3	0/0
Green Bay Packers	26	6:56	1	4	1	6	0/3	0/0

## **Miscellaneous Statistics Report**

#### Minnesota Vikings vs Green Bay Packers 11/24/2013 at Lambeau Field

#### **Ten Longest Plays for Minnesota Vikings**

Yards	Qtr	Play Start	Play Description
38	2	2-12-MIN 35	(2:38) C.Ponder pass deep right to J.Simpson to GB 42 for 23 yards (M.Burnett). PENALTY on GB-M.Burnett, Personal Foul, 15 yards, enforced at GB 42.
31	2	3-5-MIN 43	(6:06) (Shotgun) C.Ponder pass deep right to J.Simpson to GB 26 for 31 yards (T.Williams). Penalty on GB-T.Williams, Illegal Contact, declined.
26	3	1-10-MIN 45	(2:19) T.Gerhart right guard to GB 29 for 26 yards (M.Burnett).
22	2	1-10-MIN 16	(7:36) A.Peterson right guard to MIN 38 for 22 yards (M.Jennings).
21	3	1-10-GB 39	(9:49) C.Ponder pass deep middle to G.Jennings to GB 18 for 21 yards (M.Jennings).
21	5	1-10-MIN 34	(:01) (Shotgun) C.Ponder pass short left to C.Patterson to GB 45 for 21 yards (J.Bush).
20	2	2-5-GB 22	(2:00) C.Ponder pass deep left to C.Ford to GB 2 for 20 yards (A.Hawk).
17	4	2-5-MIN 28	(11:06) (Shotgun) A.Peterson up the middle to MIN 45 for 17 yards (B.Jones).
15	3	3-5-MIN 46	(10:29) (Shotgun) C.Ponder pass short middle to J.Carlson to GB 39 for 15 yards (M.Jennings).
15	3	1-10-MIN 16	(4:21) T.Gerhart left tackle to MIN 31 for 15 yards (C.Banjo).

#### **Ten Longest Plays for Green Bay Packers**

Yards	Qtr	Play Start	Play Description
34	1	3-4-50	(6:29) (Shotgun) S.Tolzien pass deep middle to J.Nelson to MIN 16 for 34 yards (M.Sherels).
34	3	2-1-GB 29	(7:40) J.Starks right tackle to MIN 37 for 34 yards (R.Blanton).
34	5	1-10-MIN 41	(12:18) (No Huddle, Shotgun) M.Flynn pass deep left to J.Boykin pushed ob at MIN 7 for 34 yards (C.Cook).
28	4	4-6-MIN 40	(1:17) (No Huddle) M.Flynn pass deep left to J.Jones to MIN 12 for 28 yards (M.Sherels) [A.Cole].
24	2	1-10-GB 20	(:50) (Shotgun) S.Tolzien pass short left to B.Bostick to GB 44 for 24 yards (C.Cook).
22	5	1-15-GB 37	(12:54) (Shotgun) M.Flynn pass short middle to J.Jones to MIN 41 for 22 yards (J.Sanford).
20	1	3-9-GB 24	(8:23) S.Tolzien pass short right to J.Kuhn to GB 44 for 20 yards (C.Greenway).
19	2	2-10-MIN 45	(:10) (Shotgun) S.Tolzien up the middle to MIN 26 for 19 yards (A.Cole).
17	4	1-10-GB 24	(8:40) (Shotgun) E.Lacy left end to GB 41 for 17 yards (R.Blanton, C.Cook).
16	4	2-1-GB 40	(2:03) (No Huddle, Shotgun) M.Flynn pass short middle to E.Lacy ran ob at MIN 44 for 16 yards (C.Greenway).

Touchdown Sco	ring Information	Offense	Defense	<b>Special Teams</b>
VISITOR	Minnesota Vikings	2	0	0
HOME	Green Bay Packers	3	0	0

### **Player Scoring Information**

Club	Player	TD	Rush TD	Rec KO	) TD	Punt Int TD	TD	Fum TD	Misc TD	FG	ХP	2Pt Rush	2Pt Rec	Sfty	Points
MIN	B.Walsh	0	0	0	0	0	0	0	0	4	2	0	0	0	14
MIN	A.Peterson	0	1	0	0	0	0	0	0	0	0	0	0	0	6
MIN	R.Ellison	0	0	1	0	0	0	0	0	0	0	0	0	0	6
GB	M.Crosby	0	0	0	0	0	0	0	0	2	2	0	0	0	8
GB	S.Tolzien	0	1	0	0	0	0	0	0	0	0	0	0	0	6
GB	E.Lacy	0	1	0	0	0	0	0	0	0	0	0	0	0	6
GB	J.Boykin	0	0	1	0	0	0	0	0	0	0	0	0	0	6

Possession Detail	First H	alf	Second	Half	Game			
	Visitor	Home	Visitor	Home	Visitor	Home		
Largest Lead	6	7	16	3	16	7		
Drives Leading	0	3	5	0	5	3		
Time of Possession Leading	0:00	5:41	15:48	0:00	15:48	5:41		
Largest Deficit	-7	-6	-3	-16	-7	-16		
Drives Trailing	4	1	1	5	5	6		
Time of Possession Trailing	13:28	0:50	6:36	13:26	20:04	14:16		
Times Score Tied Up		0		2		2		
Lead Changes		2		1		3		

Playtime Percentage

Percent of playtime per player on offense, defense and special teams

	Percent of playtime per player on offense, defense and special teams  Minnesota Vikings  Green Bay Packers												
Offense			se Defense Special Teams					ense		ense	Special Teams		
J Sullivan	С	80 100%		6	16%	J Sitton	G	94	100%			4	11%
P Loadholt	Т	80 100%		6	16%	T Lang	G	94	100%			4	11%
B Fusco	G	80 100%		6	16%	M Newhouse	Т	94	100%			4	11%
M Kalil	Т	80 100%		6	16%	D Bakhtiari	Т	94	100%			4	11%
C Ponder	QB	80 100%				E Dietrich-Smith	С	94	100%				
C Johnson	G	77 96%		6	16%	J Nelson	WR	93	99%				
J Carlson	TE	71 89%				J Jones	WR	90	96%				
A Peterson	RB	65 81%				J Boykin	WR	78	83%				
G Jennings	WR	50 62%				A Quarless	TE	70	74%			12	32%
J Simpson	WR	47 59%				E Lacy	RB	70	74%				
R Ellison	TE	42 52%		13	34%	M Flynn	QB	59	63%				
C Patterson	WR	42 52%		6	16%	S Tolzien	QB	35	37%				
J Felton	FB	39 49%				J Kuhn	FB	32	34%			22	58%
J Wright	WR	21 26%				B Bostick	TE	20	21%			27	71%
T Gerhart	RB	14 18%		17	45%	J Starks	RB	8	9%			8	21%
C Ford	TE	7 9%		40	220/	R Taylor	TE	6	6%			32	84%
J Berger	C	3 4%		12	32%	M White	WR	2	2%				
J Webb	WR	2 2%	04.1000/	10	<b>500</b> /	J Stoneburner	TE	1	1%			19	50%
A Sendejo	FS		94 100%	19	50%	M Burnett	FS			80	100%	12	32%
J Sanford	SS		94 100%	14	37%	A Hawk	LB			78	98%	2	5%
A Cole C Cook	LB CB		94 100% 94 100%	12 11	32% 29%	D House	СВ			76	95%	18	47%
C Cook  C Greenway	LB		94 100%	6	29% 16%	T Williams	СВ			76	95%		
J Allen	DE		88 94%	6	16%	C Matthews	LB			67	84%	4	11%
B Robison	DE		85 90%	5	13%	M Neal	DE			61	76%	7	18%
K Williams	DT		71 76%	6	16%	R Pickett	NT			55	69%		
X Rhodes	СВ		63 67%	5	13%	M Jennings	SS			54	68%	20	53%
M Sherels	СВ		58 62%	22	58%	B Jones	LB			54	68%	1	3%
E Griffen	DE		57 61%		5%	B Raji	DT			51	64%		
R Blanton	SS		49 52%	27	71%	M Daniels	DE			45	56%	15	39%
L Guion	NT		34 36%	4	11%	A Mulumba	LB			32	40%	15	39%
S Floyd	DT		25 27%	12	32%	M Hyde	СВ			32	40%	13	34%
F Evans	NT		17 18%			C Wilson	DE			27	34%		
M Mitchell	LB		16 17%	12	32%	J Bush	СВ			23	29%	33	87%
A Jefferson	CB		1 1%	3	8%	D Jones	DE			23	29%	6	16%
S Prater	CB			26	68%	C Banjo	FS			17	21%	28	74%
M Asiata	RB			26	68%	S Richardson	SS				14%	28	74%
L Dean	LB			26	68%	J Worthy	DE			9	11%	6	16%
M Raymond	SS			20	53%	J Lattimore	LB			7	9%	12	32%
G Hodges	LB			20	53%		SS			2	2%	12	32%
M Mauti	LB			18	47%		LS					12	32%
B Walsh	K			14	37%	T Masthay	P					12	32%
C Loeffler	LS			12	32%		K					10	26%
J Locke	Р			12	32%	J Boyd	NT					6	16%
						L Taylor	G					4	11%

D Sherrod T 4 11%

J Franklin RB 1 3%