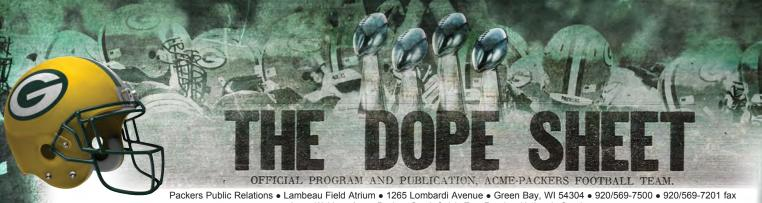


PACKERS WEEKLY MEDIA INFORMATION PACKET

GREEN BAY PACKERS <mark>VS</mark> ST. LOUIS RAMS SATURDAY, AUGUST 16, 2014 @ 3:00 PM CDT - EDWARD JONES DOME



Jason Wahlers, Aaron Popkey, Sarah Quick, Tom Fanning, Nathan LoCascio

VOL. XVI; NO. 4

GREEN BAY, AUG. 11, 2014

PRESEASON WEEK 2

GREEN BAY (0-1) AT ST. LOUIS (0-1) Saturday, Aug. 16 ● Edward Jones Dome ● 3 p.m. CDT

PACKERS VISIT ST. LOUIS FOR SECOND PRESEASON GAME

The Green Bay Packers stay on the road as they travel to St. Louis to take on the Rams for preseason game No. 2. It will be the first time the Packers play a preseason game in the afternoon since Sept. 1, 2006, a home game against the Tennessee Titans that also started at 3 p.m. CDT.



- ▶The Packers/Rams contest is one of only four NFL games to kick off before 5 p.m. local time this preseason.
- Despite squaring off 93 times (including two playoff meetings) in an alltime series that dates back to 1937, this marks just the fifth preseason meeting between the clubs. After a 19-7 Packers' victory in St. Louis last year, the preseason series is tied at 2-2.
- ▶ This will be only the second time Green Bay has faced the Rams in the preseason since they moved to St. Louis in 1995.
- Saturday night will mark the Packers' third preseason game played indoors under Head Coach Mike McCarthy (2006-13). The only other opponent the Packers have faced indoors in a preseason game was Arizona on Aug. 28, 2009. Prior to that contest against the Cardinals, the last indoor preseason game for the Packers was at the Georgia Dome against the Falcons on Aug. 9, 2003.
- Green Bay and St. Louis have played five times in the last eight regular seasons (2006-07, 2009, 2011-12). In the last meeting, the Packers topped the Rams, 30-20, with QB Aaron Rodgers connecting on 30 of 37 passes (81.1 percent) for 342 yards and three TDs.
- Outside of their foes in the NFC North, the Rams tie the Giants for the opponent the Packers have played more regular-season games against under McCarthy than any other opponent in the NFL (five).
- ► This is the first time since 2003 that the Packers have opened the preseason with two games outside of Green Bay and closed the preseason with two home games. That year the Packers opened the preseason in the Hall of Fame game in Canton, Ohio, then played two road games before finishing with two games at Lambeau Field.
- Following the contest at St. Louis this Saturday, the Packers will host the Oakland Raiders at Lambeau Field on Friday, Aug. 22, in a nationally televised game on CBS. This will be the 21st time in the last 22 seasons that the Packers have appeared on national TV at least once during the preseason.

WITH THE CALL

Flagshipped by Milwaukee's WTMJ-TV and in conjunction with WGBA-TV in Green Bay, the game will be televised over the 14-station Packers TV Network throughout the state of Wisconsin, Upper Michigan, northeastern Minnesota, the Quad Cities, Des Moines, Cedar Rapids and Waterloo in Iowa, Omaha in Nebraska and Honolulu in Hawaii.

The top-notch broadcast team includes CBS's **Kevin Harlan** (play-by-

play) alongside fellow CBS broadcaster **Rich Gannon** (analyst), with Rod Burks of WTMJ-TV serving as the sideline reporter. An informative half-hour pregame show prior to the game, hosted by Lance Allan of WTMJ-TV, will feature former Packers tackle Mark Tauscher.

- ► In addition to WTMJ-TV (Milwaukee) and WGBA-TV (Green Bay), three preseason games will be televised over WKOW/ABC, Madison, Wis.; WAOW/ABC, Wausau/Rhinelander, Wis.; WXOW/ABC, La Crosse, Wis.; WQOW/ABC, Eau Claire, Wis.; WLUC/NBC, Escanaba/Marquette, Mich.; KQDS-TV/FOX, Duluth/Superior, Minn.; KLJB-TV/FOX and KGCW/CW, Davenport, Iowa (Quad Cities); KCWI-TV/CW, Des Moines, Iowa; KWWL-TV. Cedar Rapids/Waterloo, Iowa; KMTV-TV/CBS, Omaha, Neb.; and KFVE-TV in Honolulu, Hawaii.
- ▶ In its third season, in conjunction with the Packers TV Network, Telemundo Wisconsin (WYTU-TV in Milwaukee and on Charter Cable elsewhere in Wisconsin) will broadcast three preseason games with Kevin Holden (play-by-play) and Epigmenio (Epi) Guerrero (analyst) calling the action.
- ► Milwaukee's WTMJ (620 AM), airing Green Bay games since November 1929, heads up the Packers Radio Network that is made up of 50 stations in five states. Wayne Larrivee (play-by-play) and two-time Packers Pro Bowler Larry McCarren (color) call the action. McCarren first joined the team's broadcasts in 1995 and enters his 20th season calling Packers' games. After originally being paired together in 1999, McCarren and Larrivee enter their 16th season of broadcasts together.

PRESEASON			
Date	Opponent	Time (CT)	TV
Sat., Aug. 9	at Tennessee Titans	L, 16-20	69,143
Sat., Aug. 16	at St. Louis Rams	3 p.m.	Packers TV
Fri., Aug. 22	OAKLAND RAIDERS (Gold Pkg.) (Midwest Shrine Game)	7 p.m.	CBS
Thu., Aug. 28	KANSAS CITY CHIEFS	6 p.m.	Packers TV

REGULAR SEASON

Date	Opponent	Time (CT)	TV
Thu., Sept. 4	at Seattle Seahawks		NBC
Sun., Sept. 14	NEW YORK JETS		CBS
Sun., Sept. 21	at Detroit Lions	12 p.m.	FOX
Sun., Sept. 28	at Chicago Bears	12 p.m.	FOX
Thu., Oct. 2	MINNESOTA VIKINGS (Gold Pkg.)	7:25 p.m.	CBS/NFLN
Sun., Oct. 12	at Miami Dolphins	*12 p.m.	FOX
Sun., Oct. 19	CAROLINA PANTHERS	*12 p.m.	FOX
Sun., Oct. 26	at New Orleans Saints	. *7:30 p.m.	NBC
Sun., Nov. 2	Open Date		
Sun., Nov. 9	CHICAGO BEARS	. *7:30 p.m.	NBC
Sun., Nov. 16	PHILADELPHIA EAGLES (Gold Pkg	g.) . *12 p.m.	FOX
Sun., Nov. 23	at Minnesota Vikings	*12 p.m.	FOX
Sun., Nov. 30	NEW ENGLAND PATRIOTS	. *3:25 p.m.	CBS
Mon., Dec. 8	ATLANTA FALCONS	7:30 p.m.	ESPN
Sun., Dec. 14	at Buffalo Bills	*12 p.m.	FOX
Sun., Dec. 21	at Tampa Bay Buccaneers	*12 p.m.	FOX
Sun., Dec. 28	DETROIT LIONS	*12 p.m.	FOX
*—Start time and broadcast may shift due to NFL flexible scheduling			





BREAKING DOWN THE ROSTER

The Packers' 90-man roster is composed of 45 offensive players, 42 defensive players and three specialists.

- ▶ Of the 90 players on Green Bay's roster, 41 of them (46.1 percent) were draft picks of the Packers. Dating back to 2009, Green Bay has selected seven players in the first round, all of which are still on the team.
- ► Green Bay has 45 players on the roster that began their careers as non-drafted free agents, with 28 of those originally signed by Green Bay.
- ► More than 60 percent of the players (56 of 90, 62.2 percent) on Green Bay's roster entered the league as a sixth-round or seventh-round pick or as a non-drafted player.
- ► The Packers have nine players on the roster that played in the NFL prior to the 2009 season, and four of those players began their pro careers as non-drafted free agents (CB Tramon Williams, CB Jarrett Bush, FB John Kuhn, LS Brett Goode).
- ► Of the 90 players on the roster, 69 began their pro careers with the Packers (77.5 percent).
- ▶ Only 20 of the 90 players on the roster (22.2 percent) were selected in the first three rounds of the draft, with 19 being drafted by the Packers.
- ► Of the 90 players on the roster, 80 of them (88.9 percent) are 28 years old or younger (as of Aug. 1) and 51 players (56.7 percent) are 24 years old or younger.

'	ia or younger.		
	GREEN BAY'S ROSTER		
	BY AGE (as of Aug	<u>g. 16)</u>	
	21-24	51 players	
	25-28	29 players	
	29-32	9 players	
	33-plus	1 players	
	BY EXPERIENCE		
	R-1	35 players	
	2-3	26 players	
	4-5	13 players	
	6-9	14 players	
	10-plus	2 players	
	BY DRAFT ROUND	<u>)</u>	
	1st	10 players	
	2nd/3rd	10 players	
	4th/5th	14 players	
	6th/7th	11 players	
	Undrafted	45 players	

PACKERS COME UP SHORT IN PRESEASON OPENER

Green Bay opened its preseason slate on Saturday night at Tennessee. The Packers came up four points short (16-20) in a rain-soaked game at LP Field in Nashville, Tenn.

- ▶The Packers started fast with RB **DuJuan Harris** returning the opening kickoff 40 yards to the Green Bay 36-yard line. The Packers' offense took the opening possession of the game 64 yards in eight plays to take a 7-0 lead. The drive was fueled by RB **James Starks**' six carries for 49 yards, including a 20-yard touchdown run to cap it off.
- ► K Mason Crosby made his only extra point attempt from the NFL's new experimental distance that is 13 yards longer than usual. He also connected on a 32-yard field goal that gave Green Bay a 16-13 lead in the fourth quarter.
- ► With heavy rain throughout most of the game, both teams leaned on their running games. Green Bay gained 146 yards on 35 carries (4.2

- avg.) with two rushing touchdowns while Tennessee accumulated 105 yards on 32 carries (3.3 avg.) with two touchdowns. Starks' 49 yards led the way for Green Bay while rookie RB LaDarius Perkins registered the most rushing attempts with 10 for 18 yards (1.8 avg.).
- ▶ QB **Matt Flynn** started the game and in five possessions finished 5 of 10 for 49 yards and a passer rating of 64.2, while leading the Packers on one touchdown drive.
- ▶ QB Scott Tolzien entered the game with less than a minute to go in the first half, and in three possessions he totaled 124 passing yards, completing 8 of 12 attempts for a passer rating of 100.7. Tolzien led the Packers on one scoring drive, going 79 yards on seven plays in the third quarter. On the drive, Tolzien connected with WR Chris Harper for gains of 17 and 38 yards, and RB Rajion Neal racked up 35 yards on four carries (8.8 avg.), including a 12-yard touchdown run. The Packers went for two but the pass to Harper fell incomplete.
- ▶ QB **Chase Rettig** entered the game in the fourth quarter for the final three offensive possessions and finished 1 of 3 for 10 yards and a 43.8 passer rating. In all, Packers quarterbacks were 14 of 25 for 183 yards and a passer rating of 79.3.
- ► Harper's two big receptions gave him a team-high 55 yards receiving for the game, and second-year WR **Kevin Dorsey** led the Packers in receptions with three for 23 yards (7.7 avg.). Harper's 38-yard reception tied Titans WR Brian Robiskie for the longest of the game.
- ► Green Bay's defense forced two turnovers. Early in the fourth quarter, CB Jumal Rolle forced a fumble on a sack of QB Zach Mettenberger that was recovered by LB Jake Doughty at the Tennessee 39-yard line. On the Titans' next possession, LB Korey Jones intercepted Mettenberger and ran it back 8 yards to the Titans' 13-yard line. The ensuing possession resulted in a Crosby 32-yard field goal to put Green Bay up by three with just over seven minutes remaining.
- ► CB Jarrett Bush recorded a game-high eight tackles (four solo) and also registered one sack, one tackle for a loss and one guarterback hit.
- ► The Packers had 11 players not play in the game: QB Aaron Rodgers, RB Eddie Lacy, S Tanner Miller, S Morgan Burnett, TE Colt Lyerla, T/G Don Barclay, WR Jeff Janis, WR Jared Abbrederis, WR Jordy Nelson, DT Letroy Guion and DE Jerel Worthy.

SAVE THE DATE

Important dates to remember (all times CDT):

- ►Saturday, Aug. 16 Preseason game at St. Louis Rams, 3 p.m., Edward Jones Dome
- ► Friday, Aug. 22 Preseason game vs. Oakland Raiders, 7 p.m., Lambeau Field (Midwest Shrine Game)
- ► Tuesday, Aug. 26 Roster reduction to a maximum of 75 players by 3 p.m.
- ► Wednesday, Aug. 27 Final practice open to public, 10:15 a.m., Nitschke Field
- ► Thursday, Aug. 28 Preseason game vs. Kansas City Chiefs, 6 p.m., Lambeau Field (Bishop's Charities Game)
- ► Saturday, Aug. 30 Roster reduction to a maximum of 53 players by 3 p.m.
- ► Sunday, Aug. 31 After 11 a.m., clubs may establish a practice squad of eight players
- ► Thursday, Sept. 4 Regular-season opener at Seattle Seahawks, 7:30 p.m.
- ► Sunday, Sept. 14 Regular-season home opener vs. New York Jets 3:25 p.m.

THE DOPE SHEET

THE DOPE ON THIS WEEK'S OPPONENT:

Packers vs. Rams:

Regular season, all-time: 44-45-2

Preseason, all-time:

2-2

Postseason, all-time: 1-1

Streaks: The Packers have won each of the last four regular-season meetings.

Last meeting, regular season:

Oct. 21, 2012, at Edward Jones Dome; Packers won, 30-20

Last meeting, preseason:

Aug. 17, 2013, at Edward Jones Dome; Packers won, 19-7

COACHES CAPSULES

Mike McCarthy: 88-50-1, .637, (incl. 6-5 postseason); 9th NFL season Jeff Fisher: 161-143-1, .530, (incl. 5-6 postseason); 20th NFL season

Head to Head: 1-1

vs. Opponent: McCarthy 4-1 vs. Rams; Fisher 3-2 vs. Packers

MIKE McCARTHY...Is in his ninth year as the Packers' 14th head coach.

- ▶ Joined Vince Lombardi and Mike Holmgren as the only coaches to guide the Packers to a Super Bowl title with a win over Pittsburgh in Super Bowl XLV.
- ► Led the Packers to their fifth consecutive playoff appearance last season, joining New England as the only two NFL teams to do so over that span. Has also led the team to six playoff appearances in the last seven years (2007, 2009-13).
- ► Has guided the Packers to top-10 finishes in scoring each of the past seven seasons (2007-13), joining the Patriots as the only other team to accomplish the feat.
- ► His .637 winning percentage (including playoffs) ranks No. 4 among active NFL coaches (min. 60 games) entering the 2014 season.
- ► Was named Packers head coach on Jan. 12, 2006, his first head-coaching job after 13 years as an NFL assistant.

JEFF FISHER...Is in his third year as the Rams' 26th head coach.

- ► Ranks third among active NFL coaches and is tied for 17th all-time (Bill Cowher) in career wins with 161.
- ► Spent 16 full seasons (1995-2010) as head coach of the Tennessee Titans, and also served as head coach in 1994 for the final six games.
- ► Guided the Titans to six playoff appearances, three division titles, two AFC Championship games and one Super Bowl appearance.
- ► Previously coached with the Philadelphia Eagles (defensive backs, 1986-88), the Los Angeles Rams (defensive coordinator, 1989-91) and San Francisco 49ers (defensive backs, 1992-93).
- ▶ Played with the Chicago Bears (1981-85) as a defensive back and return specialist, earning a Super Bowl ring.

THE PACKERS-RAMS SERIES

These clubs first met in 1937, when the NFL launched its long relationship with the city of Cleveland. The franchises met every year from 1937-71 except 1943, when the Rams didn't field a team.

- ▶ Beginning in 1946, when the Rams moved from Cleveland to Los Angeles, these foes consistently played their Wisconsin games early in the year (before cold weather set in) and their warm West Coast games late in the year.
- ► The clubs have met twice in the postseason, with the Packers topping the Rams, 28-7, in the 1967 Western Conference Championship in Milwaukee. The Rams beat the Packers, 45-17, in St. Louis in a 2001 Divisional playoff contest.

NOTABLE CONNECTIONS

Packers RB Michael Hill was born in St. Joseph, Mo. and is the all-time leading rusher at Missouri Western State where he was a teammate of Rams K Greg Zuerlein...Packers west regional scout Sam Seale played defensive back for the Rams in 1993...Rams C Scott Wells played for Green Bay for eight seasons (2004-11)...Rams secondary coach Chuck Cecil played safety for the Packers from 1988-92 and was a teammate of Packers offensive line coach James Campen...Rams wide receivers coach Ray Sherman held the same position with the Packers from 2000-04...Sherman coached for the Steelers in 1998 while Packers secondary-safeties coach Darren Perry played...Packers Head Coach Mike McCarthy coached with Rams quarterbacks coach Frank Cignetti at the University of Pittsburgh in 1989 and for the Saints from 2000-01... Packers quarterbacks coach Alex Van Pelt played at Pitt during that time as well...McCarthy also coached with Rams offensive coordinator Brian Schottenheimer with the Chiefs in 1998...Packers VP of football administration/player finance Russ Ball was also working for the Chiefs in 1998 and was with Washington in 2001 while Schottenheimer coached there...Rams strength coach Rock Gullickson served as the strength and conditioning coordinator for the Packers from 2006-08...Gullickson and Rams assistant strength coach Adam Bailey also coached in New Orleans with McCarthy and Packers assistant head coach/LBs Winston Moss... Rams TE Lance Kendricks attended Rufus King High School in Milwaukee and played at the University of Wisconsin with Packers QB Scott Tolzien... Packers tight ends coach Jerry Fontenot played for the Bears when Rams assistant head coach Dave McGinnis was on Chicago's staff...Rams director of operations Bruce Warwick spent six seasons (2000-05) with the Packers...Packers secondary-cornerbacks coach Joe Whitt Jr. was the assistant defensive backs coach in 2007 for the Falcons while Rams general manager Les Snead worked in Atlanta's personnel department... In 2008, Perry and Rams special teams coordinator John Fassel were on the same staff for the Raiders...Packers wide receivers coach Edgar Bennett was teammates on the Bears with Rams assistant defensive line coach Clyde Simmons in 1999...Packers running backs coach Sam Gash and Rams offensive coordinator Brian Schottenheimer coached on the same staff with the Jets in 2006...Gash and Van Pelt played for the Bills while Rams defensive coordinator Gregg Williams was the head coach... Gash coached for the Lions while Rams QB Shaun Hill played...Van Pelt was the QBs coach for the Buccaneers while Rams G Davin Joseph played...Packers LB/DE Julius Peppers played for the Panthers while Rams offensive line coach Paul Boudreau served in the same position in 2002...Gash played for the Patriots while Boudreau coached in 1997... Boudreau and Packers defensive coordinator Dom Capers coached on the same staff for the Saints while Packers offensive line coach James Campen played for New Orleans...Packers LB A.J. Hawk was a senior at Ohio State when Rams LB James Laurinaitis was a freshman in 2005... Other college teammates include Packers DT B.J. Raji and Rams LB Jo-Lonn Dunbar (Boston College), Packers CB Casey Hayward and S Sean Richardson and Rams RB Zac Stacy (Vanderbilt), and Packers TE Ryan Taylor and Rams DE Robert Quinn (North Carolina).

LAST MEETING, PRESEASON

Aug. 17, 2013, at Edward Jones Dome; Packers won, 19-7

- ►QB Aaron Rodgers played three series and led the offense into St. Louis territory on all three possessions. Rodgers connected on 10 of 12 passes for 134 yards for a 113.2 passer rating.
- ► The first-team offense featured a balanced attack, with RB **Eddie**Lacy churning out a team-high 40 rushing yards on eight carries (5.0 avg.) in his pro debut.



2014 OPPONENTS - STRENGTH OF SCHEDULE

► A closer look at the Packers' 2014 opponents:

		Last Overall	Last Lambeau Field
Home Games	'13 Record	Meeting/Result	Meeting/Result
Atlanta	4-12	12/8/13, W, 22-21	12/8/13, W, 22-21
Carolina	12-4	9/18/11, W, 30-23	11/30/08, L, 35-31
Chicago	8-8	12/29/13, W, 33-28	11/4/13, L, 27-20
Detroit	7-9	11/28/13, L, 40-10	10/6/13, W, 22-9
Minnesota	5-10-1	11/24/13, T, 26-26*	11/24/13, T, 26-26*
New England	12-4	12/19/10, L, 31-27	11/19/06, L, 35-0
New York Jets	8-8	10/31/10, W, 9-0	12/3/06, L, 38-10
Philadelphia	10-6	11/10/13, L, 27-13	11/10/13, L, 27-13
Totals	.66-61-1	(.520)	

- overtime			
		Last Overall	Last Away Meeting
Road Games	'13 Record	Meeting/Result	Meeting/Result
Buffalo	6-10	9/19/10, W, 34-7	11/5/06, L, 24-10
Chicago	8-8	12/29/13, W, 33-28	12/29/13, W, 33-28
Detroit	7-9	11/28/13, L, 40-10	11/28/13, L, 40-10
Miami	8-8	10/17/10, L, 23-20*	10/22/06, W, 34-24
Minnesota	5-10-1	11/24/13, T, 26-26*	10/27/13, W, 44-31
New Orleans	11-5	9/30/12, W, 28-27	11/24/08, L, 51-29
Seattle	13-3	9/24/12, L, 14-12	9/24/12, L, 14-12
Tampa Bay	4-12	11/20/11, W, 35-26	11/8/09, L, 38-28
Totals	.62-65-1	(.488)	
* - overtime			
Overall 12	28-126-2	(.504)	

A LOOK AT THE SCHEDULE

The Green Bay Packers' 94th NFL regular-season schedule is headlined by five prime-time games (subject to flexible scheduling), including opening the season on Thursday night in Seattle, marking the first time the Packers have faced the defending Super Bowl champions in Week 1.


- ► Green Bay's schedule includes five games against 2013 playoff teams. with three of those contests (Carolina, Philadelphia, New England) at Lambeau Field and two on the road (Seattle, New Orleans). All five playoff teams that the Packers play won at least 10 games last season, and four won their division.
- ► The Packers have three prime-time contests at home (vs. Minnesota on Thursday night in Week 5, vs. Chicago on Sunday night in Week 10 and vs. Atlanta on Monday Night Football in Week 14) and two on the road (Thursday night at Seattle in Week 1 and Sunday night at New Orleans in Week 8).
- ▶ The Packers' by arrives in Week 9 for the first time since 2004.
- ▶ It is the second time in franchise history (1922) that Green Bay opens with three of their first four games on the road.
- Two of Green Bay's first five games are played on Thursday night, with the next seven taking place on Sunday, one on the following Monday, and three more on Sunday to close out the regular season.
- ► For the second year in a row and just the third time in nine seasons under Head Coach Mike McCarthy (2010), the Packers will open the season on the road. For the third straight season Green Bay will open against an NFC West team after facing San Francisco each of the last two vears.
- ▶ Dating back to 2001, the Packers have always played against an NFC team in Week 1. The last AFC team Green Bay faced in Week 1 was the New York Jets, who will visit the Packers in Week 2 for the home opener.

- Following the home opener the Packers will go on the road to face two division opponents, Detroit and Chicago, before returning home to face Minnesota in a Thursday night divisional matchup. It will be the sixth time in the last seven seasons they have faced off in primetime.
- ► Green Bay will play two of the next three on the road prior to the Week 9 bye. The Packers travel to Miami for the third time in 23 years and first time since 2006, and to New Orleans in a game on Sunday night, marking the third primetime meeting between the two in the last four contests. Between the two road games, Carolina will travel to Lambeau Field for the first time since 2008.
- ► After the bye week, the Packers return to Sunday night to host the Bears, who they have beaten five of the last six times at home.
- ▶ Philadelphia comes to Lambeau for the second straight season, which is only the second time in the series that the two clubs have played at Green Bay in back-to-back seasons (1933-34).
- ► For the second consecutive season, Green Bay will play Minnesota in Week 12, traveling to face the Vikings in the first outdoor game (TCF Bank Stadium) between the two in Minnesota since they played at Metropolitan Stadium on Nov. 29, 1981.
- ▶ The last game in November brings New England to Lambeau Field for the first time since 2006 and only its third visit ever to the stadium (1979).
- ▶ December opens with a Monday night matchup at home versus Atlanta. It marks the 22nd straight season the Packers have appeared on Monday Night Football.
- ► The next two weeks include road games at Buffalo and Tampa Bay. It will be the Packers' first visit to Buffalo since 2006 and first trip to Tampa Bay in the month of December since 1999.
- ►Green Bay closes the regular season at Lambeau Field against Detroit for the fourth time under McCarthy (2007, 2008, 2011).

2013 Results

RI	EGULAR SEASON (8-7-1)	
Date	Opponent Result	Att.
Sun., Sept. 8	at San Francisco 49ers L, 28-34	(69,732)
Sun., Sept. 15	WASHINGTON REDSKINSW, 38-20	(78,020)
Sun., Sept. 22	at Cincinnati BengalsL, 30-34	(64,633)
Sun., Sept. 29	Open Date	
Sun., Oct. 6	DETROIT LIONS (Gold Pkg.)	(78,200)
Sun., Oct. 13	at Baltimore RavensW, 19-17	(71,319)
Sun., Oct. 20	CLEVELAND BROWNS	(77,804)
Sun., Oct. 27	at Minnesota VikingsW, 44-31	(64,134)
Mon., Nov. 4	CHICAGO BEARS	(78,122)
Sun., Nov. 10	PHILADELPHIA EAGLES (Gold Pkg.) L, 13-27	(78,011)
Sun., Nov. 17	at New York GiantsL, 13-27	(79,114)
Sun., Nov. 24	MINNESOTA VIKINGST, 26-26	(77,871)
Thu., Nov. 28	at Detroit Lions L, 10-40	(64,934)
Sun., Dec. 8	ATLANTA FALCONS	(77,550)
Sun., Dec. 15	at Dallas Cowboys	(91,054)
Sun., Dec. 22	PITTSBURGH STEELERSL, 31-38	(77,999)
Sun., Dec. 29	at Chicago Bears	(62,708)
	POSTSEASON (0-1)	
Date	Opponent Result	Att.
Sun., Jan. 5	SAN FRANCISCO 49ERS (Wild Card) L, 20-23	(77,525)

Date	Opponent	Result	Att.
Sun., Jan. 5	SAN FRANCISCO 49ERS (Wild Card).	. L, 20-23	(77,525)



A HISTORY OF SUCCESS

In 2013, the Packers won the NFC North title to secure their 29th postseason berth in the history of the franchise, third most in league annals:

<u>Team</u>	Postseason Appearances
1. N.Y. Giants	31
2. Dallas	30
3. Green Bay	29

► Last season's Wild Card contest against the 49ers marked Green Bay's 49th postseason game. That moved the Packers into sole possession of the No. 3 spot in NFL history:

<u>Team</u>	Postseason Games
1. Dallas	58
2. Pittsburgh	54
3. Green Bay	49
4. N.Y. Giants	48

►The Packers have a 30-19 all-time record in the postseason, a .612 winning percentage that is currently No. 2 in the NFL:

<u>Team</u>	Postseason Winning Pct.
1. Baltimore	.667 (14-7)
2. Green Bay	.612 (30-19)
3. Pittsburgh	.611 (33-21)
4. San Francisco	.600 (30-20)
5t. New England, Oakland	.595 (25-18)

► Green Bay has made the postseason each of the last five seasons, joining New England as the only team in the league to accomplish that feat each year from 2009-13. The streak of five consecutive postseason appearances ranks No. 2 in team history:

<u>Seasons</u>	Consecutive Playoff Berths
1. 1993-98	6
2. 2009-13	5
3. 2001-04	4

- ► With eight wins last season, the Packers enter the 2014 season just two victories shy of becoming the second NFL franchise to win 700 regular-season games.
- ►A look at the top regular-season win totals in league history:

Team	Regular-Season Wins
1. Chicago	730
2. Green Bay	698
3. N.Y. Giants	661
4. Pittsburgh	569
5. Washington	565

RACKING UP YARDS

Green Bay posted 580 yards of total offense in Week 2 of the 2013 season against the Redskins, the second-best performance in team history behind only a 628-yard effort at Philadelphia on Nov. 11, 1962.

►The Packers generated 6,404 yards of total offense last season, an average of 400.3 yards per game that ranked No. 3 in the NFL:

<u>Team</u> 1. Denver	Yards Per Game 457.3
Philadelphia	417.3
3. Green Bay	400.3
4. New Orleans	399.4
5. San Diego	393.3

► The Packers' 6,404 yards of offense in 2013 were the second most in franchise history, just 78 yards shy of the franchise record. A look at the top single-season yardage totals in team annals, with four of the top six coming under the direction of Head Coach **Mike McCarthy**:

<u>Season</u>	Total Net Yards
1. 2011	6,482
2. 2013	6,404
3. 2004	6,357
4. 1983	6,172
5. 2009	6,065
6. 2007	5,931

► Green Bay averaged 266.8 passing yards per game in 2013, good for No. 6 in the league:

Passing Yards Per Game
340.3
307.4
280.1
270.5
267.6
266.8

- ► Combined with a ground game that ranked No. 7 in the NFL, the Packers were one of only three teams in the NFL (Philadelphia and New England) that ranked in the top 10 in both passing and rushing offense.
- ► For Green Bay, it marked the first time since 2004 (No. 3 passing/No. 10 rushing) that it finished in the top 10 in the league in both categories.
- ► The Packers have now finished in the top 10 in total offense in seven of the last eight seasons:

<u>Season</u>	Yards Per Game/Ranking
2006	341.1 (9th)
2007	370.7 (2nd)
2008	351.1 (8th)
2009	379.1 (6th)
2010	358.1 (9th)
2011	405.1 (3rd)
2012	359.4 (13th)
2013	400.3 (3rd)





GETTING IT DONE ON THE GROUND

The Packers posted 196 rushing yards vs. Minnesota in Week 12 last year, their fifth 180-yard rushing game this season.

► Five of the Packers' top six rushing performances since 2009 came in the last 13 games of 2013:

<u>Opponent</u>	Rushing Yards
1. at Cleveland, 10/25/09	202
2. vs. Chicago, 11/4/13	199
3. vs. Minnesota, 11/24/13	196
4t. at Cincinnati, 9/22/13	182
4t. at Minnesota, 10/27/13	182
6. vs. Detroit, 10/6/13	180

► Green Bay's five 180-yard rushing games in 2013 were the most by the Packers since they posted eight in 2003. The Packers were **tied for No.**1 in the NFL in 180-yard rushing games last season:

<u>Team</u>	180-Yard Rushing Games
1t. Green Bay	5
1t. Buffalo	5
1t. Philadelphia	5
1t. Washington	5
5t. N.Y. Jets	4
5t. San Francisco	4

► The Packers rushed for 2,136 yards on 459 carries (4.65 avg.) last season, a 133.5-yard average that ranked No. 7 in the NFL:

<u>Team</u>	Rushing Yards (Per Game)
1. Philadelphia	160.4
2. Buffalo	144.2
3. San Francisco	137.6
4. Seattle	136.8
5. Washington	135.3
6. N.Y. Jets	134.9
7. Green Bay	133.5
8. Minnesota	130.1
9. New England	129.1
10. Kansas City	128.5

- ► For Green Bay, it marked its best finish in the league rankings since it checked in at No. 3 in the league in 2003 (159.9 yards per game).
- ► The Packers' average of 133.5 rushing yards per contest was the sixthbest mark posted by the club since the 1970 AFL-NFL merger:

Season	Rushing Yards (Per Game)
1. 2003	159.9
2. 1971	159.2
3. 1972	151.9
4. 1973	140.9
5. 1985	138.0
6. 2013	133.5

► Green Bay ranked **No. 4 in the NFL** in 2013 with an average of 4.65 yards per carry:

<u>Team</u>	Rushing Avg.
1. Philadelphia	5.13
2. Minnesota	4.92
3. Washington	4.78
4. Green Bay	4.65
5. Kansas City	4.65

- ►The last time Green Bay finished in the top five in the league in yards per carry was in 2003, when it ranked No. 2 in the NFL with a 5.05-yard average.
- ► The Packers were tied for No. 9 in the NFL last season in the category of runs of 10-plus yards:

<u>Team</u>	10-Yard Runs
1. Philadelphia	74
2. Seattle	71
3. San Francisco	68
4. Washington	61
5t. Kansas City, Minnesota	59
7. Chicago	58
8. Buffalo	56
9t. Green Bay , Carolina	54

100-YARD CLUB

After not having a 100-yard rusher over a 44-game span in the regular season (Week 6, 2010-Week 1, 2013), the Packers had a running back eclipse the 100-yard mark in six of their last 15 games this season.

► With the six 100-yard rushers on the season, Green Bay was **tied for** No. 2 in the NFL:

<u>Team</u>	100-Yard Rushers (2013)
1. Philadelphia	7
2t. Green Bay, Minnesot	a 6
Oakland, San Diego	
6t. Buffalo, Chicago, St. Lo	ouis 5

- ► For the Packers, it was the most 100-yard rushers in a season since they had six in 2007.
- ► With three different RBs recording 100-yard games during the 2013 season (Johnathan Franklin, Eddie Lacy, James Starks), the Packers tied the single-season franchise mark for the most 100-yard rushers in a season.
- ▶The only other seasons that saw Green Bay feature three different 100-yard rushers were 1961 (Paul Hornung, Tom Moore, Jim Taylor), 1979 (Steve Atkins, Terdell Middleton, Nate Simpson), 1985 (Jessie Clark, Gerry Ellis, Eddie Lee Ivery) and 2006 (Ahman Green, Noah Herron, Vernand Morency).
- ► According to the Elias Sports Bureau, the Packers became the first NFL team since the 1989 Washington Redskins (Gerald Riggs, Jamie Morris, Earnest Byner) to have three different running backs top the 100-yard mark in the first five games of a season.



COMEBACK PACK

In Green Bay's division-clinching win at Chicago in the regular season finale, the Packers overcame a 28-20 fourth-quarter deficit.

- ►For Green Bay, that was familiar territory in the final month of the season, with the comeback win over Chicago marking the third time in December that the Packers had come back to win after trailing by eight or more points in the second half.
- ▶In Green Bay's 22-21 victory vs. Atlanta in Week 15, it trailed 21-10 in the second half before shutting out the Falcons and scoring 12 points to pull out the win. In the Packers' 37-36 win at Dallas the next week, they matched the biggest comeback in franchise history after trailing by 23 points (26-3) in the second half.
- ► According to the Elias Sports Bureau, it marked the **first time in franchise history** that the Packers had won three games in a calendar month when they trailed by eight-plus points in the second half in each of those victories.
- ► According to Elias, the last NFL team to accomplish the feat in a calendar month was the **Indianapolis Colts in December 1986**.
- ► The Packers scored 83 second-half points in their last four games, No. 2 in the NFL over that span behind only Philadelphia (92).
- ►For the season, Green Bay scored 231 points in the second half, No. 4 in the NFL:

<u>Team</u>	Points (2nd Half)
1. Denver	318
2. New England	263
3. Philadelphia	232
4. Green Bay	231
5. Dallas	223

MAKING GAINS

Green Bay's offense was one of the best in the league when it came to generating big gains last season, with 76 plays of 20-plus yards (65 passes and 11 runs).

►In 2013, Green Bay ranked No. 3 in the league as far as total plays of 20-plus yards:

Team 1. Philadelphia	Plays of 20-Plus Yards 99
2. Denver 3. Green Bay	77 76
4. New Orleans 5t. Detroit, Minnesota	74 70

► The Packers ranked **No. 4 in the NFL** last season with their 65 pass plays of 20-plus yards:

<u>Team</u>	Pass Plays of 20-Plus Yards
1. Philadelphia	80
2. Denver	68
3. New Orleans	67
4. Green Bay	65
5. Detroit	62

►The big plays helped the Packers average 5.96 yards per play on the season, which ranked No. 4 in the NFL:

<u>Team</u>	Yards Per Play (2013)
1. Philadelphia	6.33
2. Denver	6.33
3. Chicago	6.03
4. Green Bay	5.96
5. San Diego	5.94

► The Packers have finished in the top 10 in yards per play in five of eight seasons under Head Coach **Mike McCarthy**:

Season	Yards Per Play/Ranking
2006	5.03 (19th)
2007	6.02 (2nd)
2008	5.55 (11th)
2009	5.82 (9th)
2010	5.73 (6th)
2011	6.56 (2nd)
2012	5.58 (14th)
2013	5.96 (4th)

FEWER FLAGS ON THE FIELD

After committing 28 penalties over a three-game stretch (Weeks 5-7) in 2013, the Packers were flagged for 45 penalties over their final 10 contests, highlighted by a zero-penalty outing vs. Chicago in Week 9.

- ► The Packers' average of 4.50 penalties per game since Week 8 ranked tied for No. 3 in the NFL over that span behind only New England (4.00) and Indianapolis (4.22).
- ► Green Bay ranked No. 8 in the NFL in penalties last season:

<u>Team</u>	Penalties (2013)
1. Indianapolis	66
2. New England	69
3t. Miami, Minnesota	70
5t. Carolina, Pittsburgh	80
7. Chicago	85
8. Green Bay	86
9t. Atlanta, N.Y. Giants	91

- ► For the Packers, it marked the third time in the last four seasons that they finished in the top 10 in the league in the category (tied for first in 2011, tied for third in 2010).
- ► The Packers set a 16-game franchise record in 2011 with 76 accepted penalties. The top two 16-game marks in team annals have come under Head Coach Mike McCarthy (78 in 2010).
- ► Green Bay ranks No. 5 in the NFL in penalties since 2010:

<u>Team</u>	<u>Penalties</u>
1. Atlanta	297
2. Miami	309
3. Indianapolis	315
4. New England	336
5. Green Bay	343



YAC FOR THE PACK

In QB **Aaron Rodgers'** franchise-record-tying 480-yard passing day against the Redskins at Lambeau Field last season, 295 of those yards came after the catch.

- ► According to STATS LLC, it was the most yards after catch registered in a game by an NFL team since STATS began recording the statistic in
- ► A look at the top five single-game performances when it comes to yards after the catch in the NFL since 1993:

Team 1. Green Bay, vs. Was. (9/15/13) 2. New Orleans, at Dal. (12/23/12) 3. Pittsburgh, vs. Den. (11/5/06) 4. Minnesota, vs. Ari. (11/7/10)	Yards After Catch 295 281 273 271
4. Minnesota, vs. Ari. (11/7/10)	271
5t. Denver, vs. Bal. (9/15/13)	270
5t. Detroit, at Phi. (9/23/07)	270

► Three of the top five single-game performances by the Packers since 1992 (according to STATS) have come in the last five seasons:

Opponent	Yards After Catch
1. vs. Washington, 9/15/13	295
2. at Minnesota, 10/5/09	262
3. vs. Miami, 9/11/94	228
4t. vs. Tampa Bay, 9/25/94	226
4t. vs. Detroit, 1/1/12	226

► Green Bay ranked No. 4 in the league in yards after the catch last season and is No. 3 in the category since 2008:

<u>Team</u>	Yards After Catch (2013)
1. Denver	2,750
2. New Orleans	2,576
3. Detroit	2,392
4. Green Bay	2,344
5. Atlanta	2,298

<u>Team</u>	Yards After Catch (Since 2008)
1. New Orleans	14,026
2. New England	13,688
3. Green Bay	12,909
4. San Diego	12,776
5. Dallas	12,771

► A look at the Packers' YAC totals each season since 2008 and where that ranked in the NFL. It includes five straight top-six finishes:

<u>Season</u>	Yards (Game) /Ranking
2008	103.5 (14th)
2009	136.9 (6th)
2010	133.3 (5th)
2011	150.6 (3rd)
2012	136.1 (4th)
2013	146.5 (4th)

HITTING TRIPLE DIGITS

In the first weeks of the 2013 season, the Packers had two receivers record at least 100 yards receiving in each game.

- ▶It marked the **first time in franchise history** that the Packers had a pair of 100-yard receivers in back-to-back games.
- With 11 100-yard receivers this season, the Packers were tied for No.3 in the league in the category:

<u>Team</u>	100-Yard Receivers (2013)
1t. New England, Denver	13
3t. Green Bay, Chicago	11
5t. Cleveland, New Orleans	10

- ► Since 2008, the Packers have had a 100-yard receiver 54 times, with eight in 2008, nine in 2009, 10 in 2010, nine in 2011 and seven in 2012.
- ► The Packers are tied for No. 2 in the NFL in 100-yard receivers since 2008:

<u>Team</u> 1. New England	100-Yard Receivers (2008-13) 68
2t. Green Bay	54
2t. New Orleans	54
4. Atlanta	51
5t. Dallas, Houston	49

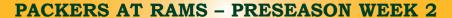
► With WR Jordy Nelson's 161-yard game in Week 17 at Chicago, the Packers tied the franchise record for the most 100-yard games by the team in a season:

<u>Season</u>	100-Yard Receivers	
1t. 2013 , 1995	11	
3. 2010	10	
4t. Six seasons	9	

- ►In Week 7 vs. Cleveland, WR Jarrett Boykin became the fourth Green Bay wide receiver to post a 100-yard receiving game during the 2013 season.
- ► With four different WRs posting 100-yard games in 2013, the Packers tied the single-season franchise record set in 2012.
- ►The Packers' wide receivers accounted for 3,319 yards, an average of 207.4 yards per game that ranked No. 2 in the NFL as season ago behind only Denver (231.0 yards per game).
- ► A look at where Green Bay's yardage total last season from its widereceiver group ranked in franchise history:

<u>Season</u>	Receiving Yards (WRs)
1. 2011	3,667 (229.2)
2. 2013	3,319 (207.4)
3. 2004	3,215 (200.9)





FIRST THINGS FIRST

Green Bay posted 351 first downs during the 2013 season, which ranked No. 6 in the NFL:

<u>Team</u>	Total First Downs (2013)
1. Denver	435
2. New England	378
3. San Diego	373
4. New Orleans	359
Philadelphia	355
6. Green Bay	351

▶ Of the Packers' 351 first downs last season, 119 came on the ground, which ranked **No. 3 in the NFL**:

<u>Team</u>	Rushing First Downs (2013)
 Philadelphia 	133
2. Carolina	122
3. Green Bay	119

- ► Green Bay has finished in the top 10 in the league in total first downs each of the last three seasons, checking in at No. 5 in the NFL in 2011 with 353 and tied for No. 7 in 2012 with 341.
- ► The Packers' 351 first downs last season were the third most by the team in franchise history. Three of the top five seasons have come under Head Coach Mike McCarthy:

<u>Season</u> 1. 2004	First Downs 354
2. 2011	353
3. 2013	351
4. 1989	342
5. 2012	341

BALL CONTROL

The Packers posted 26 drives of five-plus minutes last season, which was **tied for No. 4 in the NFL**. It was the most by Green Bay since it posted 30 in 2010:

5-Minute Drives
31
30
28
26

► The Packers scored on 19 of those drives, which **tied for No. 4** in the league last season:

<u>Team</u>	5-Minute Scoring Drives
1t. New Orleans, San Diego	24
3. Carolina	22
4t. Green Bay, N.Y. Jets	19

►The Packers posted 32 drives of 10 or more plays, which ranked No. 5 in the league last season:

<u>Team</u>	10-Play Drives
1. San Diego	39
2t. Atlanta, Indianapolis	35
4. Washington	33
5. Green Bay	32

- ► The 32 drives of 10-plus plays in 2013 were the most by Green Bay since it registered 33 drives in 2005.
- ► The Packers had an 18-play TD drive in their Week 14 win over Atlanta, their longest TD drive in terms of plays since a 19-play drive vs. Chicago on Sept. 19, 2004.


GOING OVER 50

In the Week 5 win vs. Detroit, WR **Randall Cobb** recorded a 67-yard run in the third quarter, the longest by a Packer since RB Brandon Jackson's 71-yard run at Washington on Oct. 10, 2010.

- ► For the Packers, it marked the second straight game that they had a run of 50-plus yards. In the Week 3 contest at Cincinnati, RB **Johnathan Franklin** registered a 51-yard run in the third quarter, which at the time was the longest by a Green Bay rookie since RB Samkon Gado's 64-yard TD run vs. Detroit on Dec. 11, 2005.
- ► With Cobb's 67-yard run in Week 5 against the Lions, it marked the first time since 2001 that the Packers posted a run of 50-plus yards in back-to-back games in the same season.
- ►In 2001, RB Ahman Green registered a 61-yard run at Minnesota in Week 6 and then followed that up with a 63-yard TD run in the Packers' next game vs. Tampa Bay in Week 8.
- ►RB **Eddie Lacy** recorded the team's third run of 50-plus yards with a 56-yard gain vs. Chicago in Week 9 of the 2013 season.
- ► Lacy registered the Packers' fourth 50-yarder of the season with a 60-yard pickup at Dallas in Week 15. It was the longest run by a Green Bay rookie since Gado's 64-yard TD run in 2005.
- ► The Packers were **tied for No. 1 in the NFL** with four runs of 50-plus yards last season:

<u>Team</u>	50-Yard Runs
1t. Green Bay	4
1t. Buffalo	4
1t. Minnesota	4
4t. Chicago	3
4t. Oakland	3
4t. Philadelphia	3
4t. St. Louis	3

► Green Bay's four runs of 50-plus yards in 2013 were the most in a season since the team posted four 50-yarders in 2003. That season, RB Ahman Green posted TD runs of 98, 65 and 60 yards and RB Najeh Davenport added a 76-yard TD run.



DIVISIONAL DRIVE

The Packers have a 35-12-1 (.740) overall regular-season record against NFC North opponents under Head Coach **Mike McCarthy**, a divisional mark that ranks **No. 2 in the NFL** since 2006:

Team 1. New England 2. Green Bay 3t. Indianapolis 3t. San Diago	Div. W-L Record 38-10-0 35-12-1 34-14-0	Pct. .792 . 740 .708
3t. San Diego	34-14-0	.708
5. Pittsburgh	32-16-0	.667

- ▶In the Packers' 48 divisional games under McCarthy, they registered a plus-27 turnover differential and outscored their opponents 1,232 to 918. Green Bay has held NFC North foes to 20 points or less in 27 of those contests and to 10 points or less in 12 of the games.
- ►The Packers have won 19 of 24 NFC North games with one tie at home under McCarthy, which ranks No. 3 in the NFL since 2006:

<u>Team</u>	Home Div. Record	Pct.
1. New England	21-3-0	.875
2. Indianapolis	20-4-0	.833
3. Green Bay	19-4-1	.813

- ► Green Bay had won 10 straight home games against divisional foes before losing to Chicago at Lambeau Field last season in Week 9.
- ► Green Bay's 37-34 loss at Minnesota in Week 17 of the 2012 season snapped the Packers' 12-game winning streak in regular-season NFC North games, which was the longest divisional winning streak in team history since the league went to a divisional format in 1967:

Seasons	Divisional Winning Streak
1. 2010-2012 2t. 1996-97, 2001-02	12 8
4. 1997-98	7

►The Packers have won 16 of 24 NFC North games on the road under McCarthy, which is tied for the No. 4 road divisional mark in the NFL since 2006:

<u>Team</u> <u>F</u>	Road Div. Record	Pct.
1t. New England, Philade	lphia 17-7	.739
San Diego		
4. Green Bay, N.Y. Gia	nts 16-8	.667

- ▶The Packers finished with a 3-2-1 record in NFC North contests last season. Green Bay has posted a winning record in divisional games in every season under McCarthy (2006-13). The only other team in the league to accomplish that feat each of the past eight seasons was the New England Patriots.
- ►The streak of eight straight seasons with a winning record in divisional games is also a franchise record, topping the previous mark of five straight from 2000-04.

SEEING A RETURN

In the Packers' win at Minnesota in Week 8 of the 2013 season, rookie CB **Micah Hyde** returned a punt 93 yards for a TD, becoming the eighth player in franchise history to post a punt return of 90-plus yards for a score.

►Hyde's return against the Vikings tied for the fourth-longest punt return in team annals:

<u>Player</u>	Longest Punt Return
1. Steve Odom, 11/10/74	95t
2t. Mark Lee, 11/8/81	94t
2t. Tramon Williams, 11/18/07	94t
4t. Micah Hyde, 10/27/13	93t
4t. Veryl Switzer, 11/7/54	93t

► Hyde had 24 punt returns last season for 296 yards, a 12.3-yard average that ranked No. 5 in the NFL and No. 1 among rookies:

<u>Player</u>	Punt Return Avg.
1. Tandon Doss, BAL	15.6
2. Marcus Sherels, MIN	15.2
3. Dwayne Harris, DAL	12.8
4. Antonio Brown, PIT	12.8
5. Micah Hyde, GB	12.3

►Hyde's 296 yards on punt returns in 2013 are the second most in franchise history by a Green Bay rookie behind only Veryl Switzer's 306 in 1954.

STARTING FAST

In the Packers' loss to the Bears in Week 9 last year, the offense drove 68 yards on eight plays on its opening series on the way to a 30-yard field goal from K Mason Crosby.

- ► For the Packers, it marked the fifth straight game that they scored points on their opening possession of the game (three field goals, two TDs). That was the longest streak for Green Bay since it scored on the opening drive in five straight games in 2011 (Weeks 7, 9-12).
- ► The Packers scored 36 points last season on their opening possessions, which tied for No. 8 in the NFL:

<u>Team</u>	Points On First Possession
1. Denver	62
2. Dallas	47
3. Tennessee	44
4. Oakland	41
5t. Atlanta, Cincinnati	38
7. San Diego	37
8t. Green Bay , San Fr	ancisco 36

- ► With their 36 points last season, the Packers easily eclipsed their scoring output on opening drives in 2012. Green Bay was tied for No. 25 in the NFL in 2012 with 21 points on opening possessions.
- ► Green Bay's 18-play TD drive on its opening possession vs. Atlanta was the longest TD drive by an NFL team on its first possession since Houston recorded a 19-play TD drive vs. Pittsburgh on Oct. 2, 2011.



PUT IT ON THE BOARD

The Packers scored 417 points last season, a 26.1-point average that was tied for No. 8 in the NFL:

<u>Team</u>	Points/Game (2013)
1. Denver	37.9 (606)
2. Chicago	27.8 (445)
3. New England	27.8 (444)
4. Philadelphia	27.6 (442)
5. Dallas	27.4 (439)
6t. Cincinnati, Kansas City	26.9 (430)
8t. Green Bay, Seattle	26.1 (417)
10. New Orleans	25.9 (414)

- ► For the Packers, it was their third straight 400-point season and their sixth in the last seven seasons.
- ▶It marked the seventh consecutive campaign (2007-13) that Green Bay finished in the top 10 in the league in scoring. The Packers are joined by New England as the only teams to accomplish that feat over the past seven seasons. Green Bay ranks No. 3 in the league in scoring over that span:

<u>Team</u>	Points/Game (Since 2007)
1. New England	30.9
2. New Orleans	28.2
3. Green Bay	27.8

► A look at Green Bay's scoring average and its league ranking each season since 2006:

<u>Season</u>	Points Per Game/Ranking
2006	18.8 (22nd)
2007	27.2 (4th)
2008	26.2 (5th)
2009	28.8 (3rd)
2010	24.3 (10th)
2011	35.0 (1st)
2012	27.1 (5th)
2013	26.1 (t-8th)

- ►The Packers' scoring average of 31.0 points per game from 2011-12 was the best in franchise history over a two-year span, besting the previous mark of 29.6 from 2010-11 and 28.8 from 1961-62.
- ► Green Bay scored on 76 of 186 offensive drives last season, a 40.9 percent scoring efficiency that ranked **No. 3 in the league:**

<u>Team</u>	Scoring Efficiency (2013)
1. Denver	47.5 (96-202)
2. San Diego	44.9 (75-167)
3. Green Bay	40.9 (76-186)
4. New England	40.8 (82-201)
5. Seattle	40.7 (74-182)

►The Packers scored TDs on 23.1 percent of their possessions (43 of 186) in 2013, which ranked No. 8 in the NFL.

PROLIFIC PACKERS

Over the past four seasons, Green Bay has been one of the most productive offenses in the NFL.

► A glance at where the Packers rank in several offensive categories since 2010:

<u>Team</u>	Points Per Game
1. New England	31.8
2. New Orleans	28.2
3. Green Bay	28.1

Team	30-Point Games
1. New England 2. New Orleans	40 30
3. Denver	29
4. Green Bay	28

<u>Team</u>	40-Point Games
1. New England	12
2. Green Bay	11
3. New Orleans	9

<u>Team</u>	Total Touchdowns
1. New England	240
2. New Orleans	217
3. Green Bay	215

<u>Team</u>	Passing Touchdowns
1. New Orleans	161
2. Green Bay	147
3. Denver	137

<u>Team</u>	Net Yards Per Game
1. New Orleans	412.5
2. New England	401.0
Philadelphia	390.0
4. Detroit	384.0
5. Green Bay	380.7

<u>Team</u>	Net Passing Yards/Game
1. New Orleans	307.9
2. Detroit	281.8
3. New England	276.3
4. Green Bay	271.3
5. Dallas	264.5

► A look at Green Bay's regular-season record **since 2006** by point total:

Points Scored	GB Record Since 2006
30-plus	48-5 (.906)
21-29	25-16-1 (.607)
11-20	6-15 (.286)
10 or less	3-9 (.250)

THE DOPE SHEET (YAT)

PACKERS AT RAMS - PRESEASON WEEK 2

NOT IN A GIVING MOOD

Since 2009, Green Bay has turned the ball over 93 times, which ranks **No. 3 in the NFL** over that span:

<u>Team</u>	Total Giveaways Since 2009
1. New England	85
2. San Francisco	91
3. Green Bay	93
4. Atlanta	109
5. Baltimore	111

- ► Green Bay had 25 giveaways last season, which was tied for No. 15 in the league.
- ► The three best giveaway seasons in franchise history have come under Head Coach Mike McCarthy's direction:

<u>Season</u>	Total Giveaways
1. 2011	14
2t. 2009, 2012	16
4. 1972	19

► Green Bay has registered 26 zero-turnover games since 2009, which ranks No. 3 in the NFL over that span:

<u>Team</u>	Zero-Turnover Games Since 2009
1. New England	30
2. San Francisco	29
3. Green Bay	26
4. Baltimore	24
5t. Atlanta, Houston	19

- ► The Packers and 49ers are the only teams in the NFL to post at least four zero-turnover games each of the past five seasons (2009-13).
- ► Green Bay is 57-17-1 (.767) in the regular season under McCarthy when it doesn't have a giveaway or turns it over just once. A look at the Packers' record by the number of giveaways they have in a game since 2006:

Giveaways In Game	GB Record Since 2006
None	30-5-1 (.847)
One	27-12 (.692)
Two	20-15 (.571)
Three-plus	5-13 (.278)

► A look at Green Bay's giveaway totals each season since 2006 and where that ranked in the NFL:

Season	Giveaways/Ranking
2006	33 (26th)
2007	24 (t-7th)
2008	21 (t-8th)
2009	16 (1st)
2010	22 (10th)
2011	14 (2nd)
2012	16 (t-2nd)
2013	25 (t-15th)

OUTSIDE THE ZONE

Since 2011, Green Bay has scored 408 points outside the red zone, **No. 1** in the NFL over that span:

<u>Team</u>	Pts. Outside Red Zone (Since 2011)
1. Green Bay	408
2. New Orleans	406
3. Denver	388
4. Dallas	361
5. San Francisco	332

- ► The Packers scored 99 points outside the red zone last season, which ranked No. 15 in the league. Green Bay fell one point shy of its seventh straight 100-point season.
- ►The Packers were joined by the Dallas Cowboys as the only two teams in the league to score 100-plus points outside the red zone each season from 2007-12.
- ►In 2012, the Packers ranked No. 1 in the league for the second straight season in scoring (155) and total TDs outside the red zone (17).
- ▶By doing so in 2011 and 2012, the Packers became the **first NFL team** to register back-to-back 150-point seasons outside the red zone since the statistic began to be recorded by STATS LLC in 1995.
- ▶The Packers have finished in the top 10 in the league in scoring outside the red zone in five of the last seven seasons, checking in at No. 2 in 2007 (150 points), tied for No. 10 in 2008 (103 points) and No. 3 in 2009 (134 points). Green Bay was tied for No. 14 in the league in 2010 with 100 points outside the red zone.

RARE FEAT

The Packers took a different path to their third straight NFC North title with four different QBs starting at least one game for the team last season (Aaron Rodgers, Seneca Wallace, Scott Tolzien, Matt Flynn).

- ►According to the Elias Sports Bureau, it marked the first time a division winner had four different QBs start at least one game in that season since the 1987 Chicago Bears. That year, quarterbacks Jim McMahon, Mike Tomczak, Mike Hohensee (replacement games) and Steve Bradley (replacement game) all got the starting nod at least once for the Bears.
- ►The Packers became just the fourth division winner since the 1970 AFL-NFL merger to have four or more quarterbacks start a game in that season:

Division Champion	Starting QBs
1. Chicago, 1984	5
2t. Green Bay, 2013	4
2t. Chicago, 1985	4
2t. Chicago, 1987	4

► For Green Bay, it marked the first time since the 1970 merger that it had four different quarterbacks start a game in the same season. The previous high was three quarterbacks (several seasons).



SACKING PACK

In the win at Minnesota in Week 8 last year, Green Bay's defense recorded three sacks, the team's fifth straight game with at least three sacks.

- ► For the Packers, it marked the first time they had posted three-plus sacks in five consecutive games since the team did so in five straight contests to start the 2010 season.
- ► The Packers finished with 44 sacks in 2013, which was tied for No. 8 in the NFL:

<u>Team</u>	Sacks (2013)
1. Carolina	60
2. Buffalo	57
3. St. Louis	53
4. New Orleans	49
5. New England	48
6t. Arizona, Kansas City	47
8t. Green Bay , Seattle	44

- ► Green Bay has finished in the top 10 in the league in sacks in three of the last four seasons, checking in at No. 4 in 2012 (47 sacks) and tied for No. 2 in 2010 (47 sacks).
- ► The Packers' sack total in 2012 was tied for the fifth best in franchise history since team sacks began to be recorded in 1963:

Season	<u>Sacks</u>
1. 2001	52
2. 1998	50
3t. 1978, 1985	48
5t. 1966, 2010, 2012	47

► Since 2010, Green Bay has registered 167 sacks, which ranks **No. 2 in the NFL** over that span:

<u>Team</u>	Sacks (Since 2010)
1. St. Louis	187
2. Green Bay	167
3t. Cincinnati, Minnesota	166

► The Packers had 14 different players register at least one full sack last season, which was tied for No. 4 in the NFL:

<u>Team</u>	Players With A Full Sack
1t. Carolina Cleveland	16
3. New England	15
4t. Green Bay , Arizona, Oa	ıkland 14
San Diego	

► Green Bay had 15 different players record a sack in 2012, No. 2 in the NFL behind only Cleveland (16). The Packers' 2012 total tied the single-season franchise record and last season's mark is tied for No. 3:

<u>Season</u>	Packers With A Sack
1t. 1987, 2012	15
3t. 2003, 2009, 2010, 2013	14

SACKS FROM THE BACKS

With his 10-yard sack of QB Joe Flacco in Week 6 at Baltimore, CB **Micah Hyde** became the fourth Green Bay defensive back to register a sack during the 2013 season.

- ► With four different defensive backs recording at least one full sack last season, the Packers tied the single-season franchise record (since 1982) set in 1986, 2003, 2009 and 2012.
- ► Green Bay was **tied for No. 2 in the NFL** as far as defensive backs with at least one full sack last season:

<u>Team</u>	DBs/Full Sack
1. Oakland	5
2t. Green Bay, Carolina, San Diego	4
5t. Several teams	3

► Green Bay's defensive backs have generated 23.5 sacks since 2009, which ranks No. 4 in the NFL over that span:

<u>Team</u>	Sacks by DBs
1. N.Y. Jets	26.5
2. Oakland	26.0
3. New Orleans	24.0
4. Green Bay	23.5

RACKING UP TACKLES

With eight tackles against the Bears in Week 17 last season, LB **A.J. Hawk** moved into the No. 1 spot in franchise history for career tackles (since coaches began recording in 1975).

► Hawk led the team with 153 tackles (112 solo) in 2013, giving him 1,025 tackles (734 solo) for his career:

<u>Player</u> 1. A.J. Hawk, 2006-2013	Career Tackles 1,025
2. John Anderson, 1978-89	1,020
3. Nick Barnett, 2003-10	1,014
4. Johnnie Gray, 1975-83	1,001
5. Mike Douglass, 1978-85	967

- ► Hawk has posted 100-plus tackles in four consecutive seasons (2010-13) and in seven of his eight years in the NFL (2006-08, 2010-13).
- ► Hawk registered a career-high three sacks in the Week 6 win at Baltimore and finished the contest with five tackles for a loss. He posted a career-high five sacks on the season.
- ► Hawk was one of nine linebackers in the league to record three sacks in a game last season.
- ► Even more notable, Hawk became just the second Green Bay inside line-backer to record three sacks in a game since sacks became an official statistic in 1982.
- ► A look at the only two inside linebackers to ever register a three-sack game for the Packers (position based on the official gamebook):

Inside Linebacker	<u>Sacks</u>
A.J. Hawk, at Bal., 10/13/13	3.0
Bryce Paup, vs. TB, 9/15/91	3.0



AT THE HELM

Having led Green Bay to the playoffs in five of his seven seasons as head coach, **Mike McCarthy** is joined by Vince Lombardi and Mike Holmgren as the only coaches to guide the Packers to a Super Bowl win with a victory over Pittsburgh in Super Bowl XLV.

- ► McCarthy joined Pittsburgh's Bill Cowher (2005) as the only Super Bowlwinning coaches to lead their respective teams to three road wins as the No. 6 seed in the postseason en route to a world title.
- ►Including playoffs, McCarthy has an 88-50-1 record since taking over as head coach in 2006, a .637 winning percentage that ranks No. 4 among current NFL head coaches (minimum 60 games):

Coach	Winning Pct.
1. Bill Belichick, CLE/NE	.657 (218-114)
2. John Harbaugh, BAL	.651 (71-38)
3. Sean Payton, NO	.648 (79-43)
4. Mike McCarthy, GB	.637 (88-50-1)
5. Mike Tomlin, PIT	.633 (76-44)

► McCarthy coached in his 134th game in Week 13 at Detroit (including playoffs), moving him past Bart Starr for No. 2 in team history:

Coach	Overall Games
1. Curly Lambeau, 1921-49	339
2. Mike McCarthy, 2006-13	138
3. Bart Starr, 1975-83	133

► With a win at Minnesota in Week 8 last season, McCarthy moved ahead of Holmgren for the No. 3 spot in team history as far as overall victories:

Coach 1. Curly Lambeau, 1921-49 2. Vince Lombardi, 1959-67 3. Mike McCarthy, 2006-13	<u>Overall Wins</u> 212 98 88
3. Mike McCarthy, 2006-13 4. Mike Holmgren, 1992-98 5. Mike Sherman, 2000-05	88 84 59

► McCarthy won his 75th career game (including playoffs) at Detroit in Week 11 of 2012, tying Kansas City's Andy Reid and New Orleans' Sean Payton for the fastest to 75 wins among active NFL head coaches. It is the third fastest in team history:

Coach	Games Needed For 75 Wins
1t. Mike McCarthy, GB	114
1t. Sean Payton, NO	114
1t. Andy Reid, PHI/KC	114
4. Mike Shanahan, OAK/DE	N/WAS 119
5. Tom Coughlin, JAX/NYG	140

Coach	Games Needed For 75 Wins
1. Vince Lombardi	102
2. Mike Holmgren	111
3. Mike McCarthy	114
4. Curly Lambeau	117

- ► McCarthy has guided the Packers to four seasons with 11-plus wins (2007, 2009, 2011-12). That is tied with Lombardi (1961-63, 1966) and Holmgren (1995-98) for the most by a coach in franchise history.
- ► Since McCarthy took over in 2006, the Packers rank No. 3 in the NFL in regular-season winning percentage:

Team 1. New England	Winning Pct781 (100-28)
2. Indianapolis 3. Green Bay 4t. Baltimore	.664 (85-43) . 645 (82-45-1) .625 (80-48)
4t. New Orleans	.625 (80-48)

WINNING WAYS

With a win in Week 15 at Chicago in 2012, Green Bay posted its fourth straight 10-win season, tying a franchise record that was done three other times in club annals (1929-32, 1995-98, 2001-04).

► A victory vs. Tennessee in Week 16 brought the Packers' win total to 47 from 2009-12, which ranks second in franchise history:

Seasons	Regular-Season Wins
1. 1995-98	48
2. 2009-12	47
3. 1994-97	46

- ► Green Bay and New England were the only two teams in the league to win at least 10 regular-season games each season from 2009-12.
- ► A look at the top regular-season win totals in the league since 2009:


<u>Team</u>	Regular-Season Wins (Since 2009)
1. New England	61
2t. Green Bay	55
2t. New Orleans	55
4. Baltimore	51
5. San Francisco	50

- ► The Packers are the only NFC team and one of two teams in the league (New England) to make the playoffs each of the past five seasons (2009-13).
- ► Including playoffs, the Packers have won 60 games since 2009, which is tied for No. 2 in the league over that span:

<u>Team</u>	Total Wins (Since 2009)
1. New England	65
2t. Green Bay	60
2t. New Orleans	60
4. Baltimore	58
5. San Francisco	55

► The Packers have a 36-13-1 record over their last 50 regular-season games, a .730 winning percentage that ranks **No. 3 in the NFL** behind only New England (39-11, .780) and San Francisco (37-12-1, .750).





DIFFERENTIAL MAKES A DIFFERENCE

Green Bay finished in the top 10 in the league in turnover differential in six consecutive seasons (2007-12), the only team in the NFL to accomplish that feat over that span. The Packers had a minus-3 turnover differential last season, which ranked No. 19 in the league.

► A look at where Green Bay ranks in the category since 2009:

<u>Team</u>	Turnover Margin (Since 2009)
1. New England	plus-85
2. Green Bay	plus-62
3. San Francisco	plus-57

- ► Green Bay has won or come out even in the turnover battle in 40 of its last 50 regular-season games.
- ► Green Bay ranked **No. 2 in the league** in 2011 with a plus-24 turnover differential, trailing only San Francisco (plus-28). That mark was tied for No. 2 in franchise history. Two of the top five ratios have come under Head Coach **Mike McCarthy**:

Season	Turnover Margin
1. 1943	plus-26
2t. 1941	plus-24
2t. 1965	plus-24
2t. 2009	plus-24
2t. 2011	plus-24

▶ During McCarthy's tenure, the Packers have a 58-7-1 (.886) regularseason record when they come out ahead in the game in turnover ratio:

Turnover Margin	GB Record Since 2006
minus-3 or worse	0-2 (.000)
minus-2	2-10 (.167)
minus-1	7-15 (.318)
even	15-11 (.577)
plus-1	27-4-1 (.859)
plus-2	14-1 (.933)
plus-3 or better	17-2 (.895)
I .	

KEEPING THE CHAINS MOVING

After struggling on third down over a five-game stretch from Weeks 9-13 in 2013 (15 of 59, 25.4 percent), the Packers improved in that area over the last four contests.

►Green Bay converted 29 of its 60 opportunities (48.3 percent) on third down in its last four games of the 2013 season, which helped the Packers finish in the top 10 in the league in the category again this season:

<u>Team</u>	Third-Down Conversion Rate
1. San Diego	49.0
2. Denver	46.3
3. New Orleans	43.9
4. Carolina	43.8
5. Atlanta	43.0
6. Detroit	43.0
7. Chicago	42.1
8. Tennessee	41.4
9. Green Bay	41.2
10. Cincinnati	40.9

- ▶It was the seventh straight season (2007-13) that Green Bay's offense finished in the top 10 on third down, one of only two teams in the league to do so over that span (New Orleans).
- ► The Packers were at their best last season on third-and-short (less than 4 yards to go), checking in at No. 4 in the NFL:

<u>Team</u>	Third-and-Short (<4 Yards)
1t. Philadelphia, San Dieg	0 66.7
3. Denver	66.1
4. Green Bay	65.7

- ►The Packers converted at a 48.1-percent clip on third down in 2011, good for No. 3 in the NFL behind only New Orleans (56.7) and San Diego (48.8).
- ►Two of the top four seasons in team history since the 1970 AFL-NFL merger have come under Head Coach Mike McCarthy:

Season	Third-Down Conversion Rate
1. 1995	49.1
2. 2011	48.1
3. 2004	47.3
4. 2009	47.0

ADJUSTMENTS TO THE STAFF

In addition to making changes to the roster this past offseason, the Packers also made a few changes to the coaching staff.

- ▶ Winston Moss, who is entering his ninth season on Green Bay's staff, served the past five seasons as assistant head coach/inside linebackers and will now coach both the inside and outside linebackers. He began his time in Green Bay as the linebackers coach in 2006 and served as assistant head coach/linebackers in 2007-08.
- ▶Scott McCurley will help Moss with the linebackers as he makes the move to assistant linebackers coach. The former University of Pittsburgh linebacker has been with the Packers since 2007 and served as the defensive quality control coach from 2009-13.
- ▶Alex Van Pelt made the move to quarterbacks coach after spending the last two seasons coaching the Packers' running backs. Prior to joining Green Bay, Van Pelt served as the quarterbacks coach for the Tampa Bay Buccaneers for two seasons (2010-11) and spent the previous four seasons (2006-09) with the Buffalo Bills as an offensive assistant.
- ▶ Former NFL fullback **Sam Gash** was hired as running backs coach. After his 12-year playing career, Gash spent two seasons as an assistant coach with the New York Jets and six seasons as an assistant with the Detroit Lions.
- ►After serving as a coaching administrator with the club for the past three years, **Jason Simmons** will be a defensive/special teams assistant. Longtime assistant and head coach **Ron Zook** will also help the special teams units as an assistant.
- ▶ John Rushing, who is entering his sixth season with the Packers, will be the defensive quality control coach, while Luke Getsy will serve as the offensive quality control coach after spending the past five years as a college assistant coach.
- ► Former Packers linebacker **Chris Gizzi** rejoins the organization as a strength and conditioning assistant.

KEEPING THEM OUT

Since defensive coordinator **Dom Capers** joined the staff in 2009, the Packers rank **No. 7 in the league** in scoring defense and **No. 9 in the NFL** in overall touchdowns allowed:

<u>Team</u>	Points Allowed/Game
1. San Francisco	17.5
2. Pittsburgh	18.3
3. Baltimore	18.7
4. Seattle	19.9
5. New England	20.1
6. Cincinnati	20.4
7. Green Bay	20.8

<u>Team</u>	Overall TDs Allowed
1. San Francisco	147
2. Baltimore	150
3. Pittsburgh	156
4. Seattle	173
5. Miami	176
6. Cincinnati	179
7. N.Y. Jets	186
8. New England	188
9. Green Bay	189

► Green Bay's defense has been stingy when it comes to rushing TDs given up, ranking tied for No. 4 in the NFL in that category since '09:

<u>Team</u>	Rushing TDs Allowed
1. San Francisco	42
2. Baltimore	45
3. Pittsburgh	46
4t. Green Bay , Minnesota	49

- ► The Packers allowed an average of 26.8 points per game last season, which was tied for No. 24 in the NFL.
- ► The Packers allowed 101 touchdowns from 2009-11, the **fewest** allowed by the team over a three-year span since Green Bay gave up 99 touchdowns from 2001-03.
- ► Green Bay ranked No. 11 in 2012 (21.0) and No. 19 in 2011 (22.4). That came on the heels of a 2010 Super Bowl campaign that saw Green Bay finish No. 2 in the NFL at 15.0 points per game, the team's best scoring-defense mark since its Super Bowl team of 1996 (13.1).
- ► It was the second consecutive top-10 finish in scoring defense for the Packers after they ranked No. 7 in the league in 2009 at 18.6 ppg.
- ► Green Bay is 56-9 (.862) under Head Coach **Mike McCarthy** when it allows 20 or fewer points and 74-21-1 (.776) when it allows less than 30 points. A look at the Packers' regular-season record **since 2006** by points allowed:

Points Allowed	GB Record Since 2006
10 or less	21-1 (.955)
11-20	35-8 (.814)
21-29	20-12-1 (.621)
30-plus	6-24 (.200)

HOME COOKING

The Packers have won 24 of their last 29 with one tie and 30 of their last 36 games with one tie at Lambeau Field in the regular season.

► Green Bay's .847 winning percentage (30-5-1) at home since Week 10 of 2009 ranks **No. 2 in the NFL** over that span:

<u>Team</u>	W-L Record	Pct.
1. New England	32-3-0	.914
2. Green Bay	30-5-1	.847
3. Baltimore	30-6-0	.833

► The Packers have averaged 30.5 points per game at home since 2009, No. 3 in the league over that span. Green Bay has posted 18 games of 30-plus points since '09 and nine 40-point games.

<u>Team</u>	Points Per Game/Home (Since 2009)
1. New England	32.2
2. New Orleans	31.8
3. Green Bay	30.5

▶ The defense has done its part as well at home since 2009, generating 86 turnovers at Lambeau Field. With Green Bay's offense posting only 41 giveaways over that span, the Packers have a plus-45 turnover ratio at home, which is **tied for No. 2** in the league since '09.

<u>Team</u>	TO Differential/Home (Since 2009)	
1. San Francisco	plus-47	
2t. Green Bay	plus-45	
2t. New England	plus-45	

► With the 86 takeaways at home since 2009, the Packers are tied for No. 3 in the league in that category:

<u>Team</u>	Takeaways/Home (Since 2009)		
1. Seattle	89		
2. San Francisco	87		
3t. Green Bay, Chic	cago, 86		
New England			

- ▶ Green Bay has generated at least two takeaways in 25 of 40 home games since 2009. The Packers have a 23-2 mark (.920) in those games. The Packers have posted four or more takeaways at Lambeau Field in nine of those contests.
- ▶The Packers' win over Tennessee in Week 16 of 2012 gave the team its third straight season with at least seven wins at home. It marked the second-longest streak in franchise history behind only a span of five straight seasons (1994-98) with seven or more victories at home.
- ► A look at the most home victories over a three-season span in franchise history:

<u>Seasons</u>	Home Wins
1t. 1995-97, 1996-98	23
3t. 1994-96, 2010-12	22
5t. 2000-02, 2009-11	21



POUNDING IT OUT

RB **Eddie Lacy** posted a career-high 150 rushing yards and a TD on 22 carries (6.8 avg.) in the Packers' loss to the Bears in Week 9 at Lambeau Field in 2013.

► Lacy's 150-yard effort was the second-best single-game rushing performance by a Green Bay rookie in franchise history, trailing only RB Samkon Gado's 171-yard game in 2005:

Rookie	Rushing Yards
1. Samkon Gado, vs. Det., 12/11/05	171
2. Eddie Lacy, vs. Chi., 11/4/13	150
3. John Brockington, at Min., 11/14/7	1 149

► Lacy finished with 1,178 rushing yards on the season, despite missing most of the Week 2 game vs. Washington and all of Week 3 at Cincinnati due to a concussion. He ranked No. 1 in the league among rookies and No. 8 among all players in rushing yards last season:

Rookie	Rushing Yards
1. Eddie Lacy, GB	1,178
2. Zac Stacy, STL	973
3. Le'Veon Bell, PIT	860

<u>Player</u>	Rushing Yards
1. LeSean McCoy, PHI	1,607
2. Matt Forté, CHI	1,339
3. Jamaal Charles, KC	1,287
4. Alfred Morris, WAS	1,275
5. Adrian Peterson, MIN	1,266
6. Marshawn Lynch, SEA	1,257
7. Ryan Mathews, SD	1,255
8. Eddie Lacy, GB	1,178
9. Frank Gore, SF	1,128
10. DeMarco Murray, DAL	1,124

► Lacy ranks No. 1 in franchise history for the most rushing yards in a season by a Green Bay rookie, No. 1 in attempts and tied for No. 1 in 100-yard games:

<u>Rookie</u>	Rushing Yards
1. Eddie Lacy, 2013	1,178
2. John Brockington, 1971	1,105
3. Samkon Gado, 2005	582

Rookie	Rushing Attempts
1. Eddie Lacy, 2013	284
2. John Brockington, 1971	216
3. Samkon Gado, 2005	143

<u>Rookie</u>	100-Yard Games
1t. Eddie Lacy, 2013	4
1t. John Brockington, 1971	4
3. Samkon Gado, 2005	3

► Lacy was **tied for No. 5 in the NFL** last season among all players and **tied for No. 1 among rookies** with the four 100-yard rushing games:

<u>Player</u>	100-Yard Games
1. LeSean McCoy, PHI	7
2. Ryan Mathews, SD	6
3t. Matt Forté, CHI	5
3t. Adrian Peterson, MIN	5
5t. Eddie Lacy, GB	4
5t. Jamaal Charles, KC	4
5t. Zac Stacy, STL	4

- ► With Lacy's five straight 80-yard games (Weeks 5-9) and RB Johnathan Franklin's 103-yard effort at Cincinnati in Week 3, the Packers had a rookie RB post at least 80 yards rushing in six consecutive games for the first time in franchise history. The previous record was three in 1971.
- ► Lacy rushed for 1,127 yards over the last 13 games in 2013, **No. 2 in the NFL** over that span:

<u>Player</u>	Rushing Yards (Weeks 5-17)
1. LeSean McCoy, PHI	1,139
2. Eddie Lacy, GB	1,127
3. Ryan Mathews, SD	1,029
4. Matt Forté, CHI	1,019
5. Jamaal Charles, KC	998

► Lacy had 11 rushing TDs last season, the most in franchise history by a rookie:

Rookie	Rushing TDs
1. Eddie Lacy, 2013	11
2. Samkon Gado, 2005	6
3t. Charles Goldenberg, 1933	5
3t. Gerry Ellis, 1980	5
3t. Brent Fullwood, 1987	5

► Lacy was the first Packer to post 10 or more rushing TDs in a season since RB Ryan Grant posted 11 in 2009. He ranked **No. 3 in the league** among all players last season with the 11 rushing TDs:

<u>Player</u>	Rushing TDs
1t. Jamaal Charles, KC	12
1t. Marshawn Lynch, SEA	12
3. Eddie Lacy, GB	11
4t. Knowshon Moreno, DEN	10
4t. Adrian Peterson, MIN	10

- ► Of Lacy's 11 rushing TDs, 10 came between Weeks 7-17, which ranked No. 1 in the league over that span.
- ▶ Lacy ranks No. 2 in team history for the most overall TDs by a rookie:

Rookie	Touchdowns
1. Billy Howton, 1952	13
2. Eddie Lacy, 2013	11
3. Max McGee, 1954	9

THE DOPE SHEET WATER

PACKERS AT RAMS - PRESEASON WEEK 2

AMONG THE LEADERS

QB **Aaron Rodgers**, who was sidelined for seven games (Weeks 10-16) in 2013 with a fractured collarbone, returned to action in the regular-season finale at Chicago.

► Rodgers once again finished among the league leaders in several categories last season:

<u>Quarterback</u>	Passer Rating
1. Nick Foles, PHI	119.2
2. Peyton Manning, DEN	115.1
3. Josh McCown, CHI	109.0
4. Philip Rivers, SD	105.5
5. Aaron Rodgers, GB	104.9

Quarterback	Yards/Attempt
1. Nick Foles, PHI 2. Aaron Rodgers, GB	9.12 8.74
3. Peyton Manning, DEN	8.31
4. Russell Wilson, SEA	8.25
5. Philip Rivers, SD	8.23

Quarterback 1. Philip Rivers, SD 2. Drew Brees, NO 3. Poyton Manning DEN	Completion Pct. 69.5 68.6
3. Peyton Manning, DEN 4. Matt Ryan, ATL 5. Aaron Rodgers, GB	68.3 67.4 66.6

Quarterback	Yards/Completion
1. Nick Foles, PHI	14.24
2. Colin Kaepernick, SF	13.16
3. Aaron Rodgers, GB	13.14
4. Russell Wilson, SEA	13.06
5. Case Keenum, HOU	12.85

- ▶ Rodgers led the league in passer rating (108.0) for the second consecutive season in 2012, becoming the first QB to do so since Peyton Manning led the NFL in the category in three straight seasons (2004-06).
- ► Rodgers' combined passer rating of 114.9 from 2011-12 was the best two-season passer rating in NFL history (min. 700 att.):

<u>Quarterback</u>	Passer Rating
1. Aaron Rodgers, GB, 2011-12	114.9
2. Peyton Manning, IND, 2004-05	113.0
3. Aaron Rodgers, 2010-11	112.1

► With 39 TD passes on the season in 2012, Rodgers has two of the top three single-season totals in franchise annals:

Quarterback	Passing TDs
1. Aaron Rodgers, 2011	45
2t. Aaron Rodgers, 2012	39
2t. Brett Favre, 1996	39

- ▶ Rodgers threw 25 TD passes in the first nine games in 2012, the second straight year he had thrown 25-plus TDs in the opening nine contests. He was the **first quarterback in NFL history** to post 25-plus TD passes in his team's first nine games in two different seasons (28 TD passes in 2011).
- ► The Packers have averaged 28.21 points per game in Rodgers' 87 career regular-season starts, No. 1 among QBs since 1950 (min. 50 starts):

Quarterback	Points Per Game
1. Aaron Rodgers, GB	28.21
2. Tom Brady, NE	27.99
3. Norm Van Brocklin, LA/PHI	27.14

► A look at where Rodgers ranks in several categories **since 2011** (min. 1,000 attempts):

<u>Quarterback</u> 1. Aaron Rodgers, GB	Passer Rating 112.7
2. Peyton Manning, DEN	110.8
3. Drew Brees, NO	103.8

Quarterback	Touchdowns
1. Drew Brees, NO	128
2. Aaron Rodgers, GB	101
3. Tom Brady, NE	98

Quarterback	Yards/Attempt
1. Aaron Rodgers, GB	8.54
2. Peyton Manning, DEN	8.16
3. Drew Brees, NO	8.00

Quarterback	Completion Pct.
1. Peyton Manning, DEN	68.4
2. Drew Brees, NO	67.6
3. Aaron Rodgers, GB	67.5

<u>Quarterback</u>	TD/INT Ratio
1. Aaron Rodgers, GB	5.05 (101/20)
2. Peyton Manning, DEN	4.38 (92/21)
3. Tom Brady, NE	3.16 (98/31)

Quarterback	25-Yard Passes
1. Drew Brees, NO	130
2. Matthew Stafford, DET	107
3t. Aaron Rodgers, GB	101
3t. Eli Manning, NYG	101

Quarterback	Yards/Completion
1. Cam Newton, CAR	12.81
2. Eli Manning, NYG	12.74
3. Aaron Rodgers, GB	12.65



A RATINGS SUCCESS

Since taking over as the starter in 2008 (87 starts), **QB Aaron Rodgers** ranks **No. 2 in the NFL** in 100-plus passer rating games (min. 15 attempts) over that span:

Quarterback	100-Rating Games (Since '08)
1. Drew Brees, NO	52
2. Aaron Rodgers, GB	51
3. Philip Rivers, SD	46

► Rodgers' 43 games with a 100-plus rating in his first 75 career starts set an NFL record among QBs whose careers started since 1970:

Quarterback	100-Ratin	g Games (First 75 Starts)
1. Aaron Rodgers,	GB	43
2. Tony Romo, DAL		40
3. Philip Rivers, SD		36

- ► Rodgers posted a 100-plus passer rating in 12 consecutive games (Games 1-12) in 2011, a streak that **topped the NFL single-season mark** of nine set by Colts QB Peyton Manning in 2004.
- ► A look at where Rodgers' ranks in the NFL **since 2011** (min. 15 att.):

Quarterback	100-rating games
1. Drew Brees, NO	28
2. Aaron Rodgers, GB	26
3. Tom Brady, NE	25

Quarterback	130-rating games
1. Aaron Rodgers, GB	11
2. Drew Brees, NO	9
3. Peyton Manning, DEN	8

PICKING UP YARDS

QB **Aaron Rodgers** once again found himself among the league leaders in yards per attempt, with his 8.74-yard average checking in at **No. 2 in the league last season**.

▶ Rodgers ranks No. 3 in the category in NFL history (min. 1,500 attempts):

Quarterback	Yards/Attempt (Career)
1. Otto Graham, CLE	8.63
2. Sid Luckman, CHI	8.42
3. Aaron Rodgers, GB	8.19

- ▶ Rodgers has finished in the top 10 in the category each season since he became the starter in 2008, the only quarterback in the league to do so over that span. Rodgers finished in the top five in every season but one (9th in 2008).
- ▶ Rodgers posted a career-best average of 9.25 yards per attempt in 2011, the fourth-best single-season mark by an NFL quarterback since the merger behind only Rams QB Kurt Warner (9.88 in 2000), Falcons QB Chris Chandler (9.65 in 1998) and Raiders QB Ken Stabler (9.41 in 1976).
- ► In 87 career starts, Rodgers has posted an average of 8.00 yards per attempt or better in 50 of those games (min. 15 attempts). The Packers have a 41-9 record (.820) in those contests.

TAKING HIS PLACE AMONG THE GAME'S BEST


Rodgers surpassed the 1,500-attempt plateau for his career in 2010, the benchmark to qualify for passer rating in the NFL record book.

► Rodgers has completed 1,945 of 2,955 passes (65.8 percent) in his career for 24,197 yards and 188 touchdowns with 52 interceptions for a 104.9 passer rating in the regular season, No. 1 in NFL history:

<u>Quarterback</u> 1. Aaron Rodgers, GB	Career Passer Rating 104.9
2. Peyton Manning, IND/DEN	97.2
3. Steve Young, TB/SF	96.8
4. Philip Rivers, SD	96.0
5. Tom Brady, NE	95.8

- ► With his 104.9 passer rating this season, Rodgers became the **first quarterback in NFL history** to register five straight 100-plus passer rating seasons. 49ers QB Steve Young (1991-94) accomplished the feat in four consecutive seasons.
- ► With 4,295 passing yards in 2012, Rodgers brought his total in five seasons as a starter to 21,332. That ranked **No. 1 in NFL history** for the most passing yards by a QB in his first five seasons as a starter, topping the previous mark held by Peyton Manning (20,618, 1998-2002).
- ►In 87 career regular-season starts, Rodgers has eclipsed the century mark in passer rating 51 times and recorded 32 games of 300-plus yards.
- ►Where Rodgers ranks among active NFL quarterbacks since he took over as the starter in 2008 (min. 1,000 attempts):

Quarterback 1. Drew Brees, NO 2. Philip Rivers, SD 3. Eli Manning, NYG 4. Aaron Rodgers, GB	Passing Yards 29,892 25,681 23,960 23,868
Quarterback 1. Drew Brees, NO 2. Aaron Rodgers, GB 3. Peyton Manning, IND/DEN	<u>Passing TDs</u> 229 187 185
Quarterback 1. Aaron Rodgers, GB 2. Peyton Manning, IND/DEN 3. Drew Brees, NO	Passer Rating 105.6 101.7 101.1
Quarterback 1. Aaron Rodgers, GB 2. Philip Rivers, SD 3. Drew Brees, NO	Yards/Attempt 8.24 8.13 7.90
Quarterback 1. Tom Brady, NE 2. Aaron Rodgers, GB 3. Alex Smith, SF/KC	INT Percentage 1.6 1.8 2.1
Quarterback 1. Drew Brees, NO 2. Aaron Rodgers, GB 3. Philip Rivers, SD	25-Yard Passes 234 211 201
Quarterback 1. Cam Newton, CAR 2. Michael Vick, PHI/NYJ 3. Aaron Rodgers, GB	Rushing Yards 2,032 1,998 1,515



TAKING CARE OF THE BALL

Since taking over as the starter in 2008, QB **Aaron Rodgers** has been one of the best in the league when it comes to limiting interceptions.

► Rodgers has thrown just 51 interceptions as a starter. His career INT percentage of 1.76 (52 INTs on 2,955 attempts) ranks No. 1 in NFL history (min. 1,500 attempts):

Quarterback	Career INT Pct.
1. Aaron Rodgers, GB	1.76
2. Tom Brady, NE	2.03
3. Neil O'Donnell, PIT/NYJ/CIN/TEN	2.11

▶ Rodgers also ranks **No. 1 in league annals** in career TD/INT ratio:

Quarterback	TD/INT Ratio
1. Aaron Rodgers, GB	3.62 (188/52)
2. Tom Brady, NE	2.68 (359/134)
3. Peyton Manning, IND/DEN	2.24 (491/219)

- ► At the time of Rodgers' 150th career TD pass (Week 7 in 2012), he had thrown just 42 career INTs. That easily bested Dolphins QB Dan Marino's **NFL record** of 69 INTs at the time of his 150th career TD pass.
- ► Rodgers holds two of the three lowest interception-percentage marks (min. 200 attempts) in a season in team history:

Quarterback	Season INT Pct.
1t. Aaron Rodgers, 2011	1.20 (6 INTs, 502 att.)
1t. Bart Starr, 1966	1.20 (3 INTs, 251 att.)
3. Aaron Rodgers, 2009	1.29 (7 INTs, 541 att.)

▶Rodgers leads the NFL with 47 zero-INT games (min. 15 att.) since 2008:

Quarterback	Zero-INT Games
1. Aaron Rodgers, GB	47
2. Tom Brady, NE	45
3. Joe Flacco, BAL	44

- ▶Rodgers saw his streak of 41 straight regular-season starts without a two-INT game come to an end in Week 3 last season, the longest streak by an NFL QB since the 1970 AFL-NFL merger. The previous record was 27 straight games by QB Neil O'Donnell from 1997-99.
- ►In Week 1 at San Francisco, Rodgers' streak of 159 consecutive passing attempts in the regular season without an interception came to an end. It is tied for the fourth-longest streak in team history.

HITTING HIS MARK

QB **Aaron Rodgers** completed 193 of 290 passes last season, a 66.55 completion percentage that ranked **No. 5 in the league**.

► Rodgers set a single-season franchise record with his 68.33 completion percentage (343-502) in 2011. He now holds the top two and four of the top five single-season marks in team annals:

<u>Quarterback</u>	Completion Pct.
1. Aaron Rodgers, 2011	68.33
2. Aaron Rodgers, 2012	67.21
3. Aaron Rodgers, 2013	66.55
4. Brett Favre, 2007	66.54
5. Aaron Rodgers, 2010	65.68

► Rodgers ranks **No. 3 in NFL history** in career completion percentage (min. 1,500 attempts), connecting on 1,945 of 2,955 attempts:

Quarterback	Career Completion Pct.
1. Chad Pennington, NYJ/MIA	66.05
2. Drew Brees, SD/NO	65.91
3. Aaron Rodgers, GB	65.82

► Rodgers finished the 2012 season with 371 completions, one shy of the single-season franchise mark:

Quarterback	Completions
1. Brett Favre, 2005	372
2. Aaron Rodgers, 2012	371
3. Brett Favre, 1994	363

► In 2013, at Cincinnati, Rodgers moved past Bart Starr (1,808) for No. 2 on the all-time franchise completions list behind only Brett Favre (5,377).

THIRD DOWN IS THE CHARM

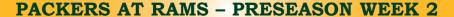
In the Week 8 win at Minnesota in 2013, QB **Aaron Rodgers** posted a perfect 158.3 passer rating on third down for the third time in his career, connecting on all 10 of his passes for 172 yards and two TDs.

► A glance at where Rodgers ranks on third down in several categories since 2009 (min. 250 attempts):

Quarterback 1. Aaron Rodgers, GB 2. Drew Brees, NO 3. Tom Brady, NE	Passer Rating 110.8 103.8 102.1
Quarterback 1. Tom Brady, NE 2. Aaron Rodgers, GB 3. Ben Roethlisberger, PIT	TD/INT Ratio 5.89 (53/9) 4.27 (47/11) 3.08 (40/13)
Quarterback 1. Aaron Rodgers, GB 2. Philip Rivers, SD 3. Drew Brees, NO	<u>Yards/Attempt</u> 9.15 8.44 8.41
Quarterback 1. Eli Manning, NYG 2. Aaron Rodgers, GB 3. Philip Rivers, SD	25-Yard Passes 63 59 58

- ► Rodgers completed 49 of 81 passes for 693 yards and four TDs with three INTs for an 89.2 passer rating on third down last season.
- ▶In 2012, Rodgers threw for 1,298 yards and nine TDs with one INT on 92-of-144 passing (63.9 percent) on third down. He ranked No. 1 in the league in third-down passer rating (110.8), No. 1 in yards per attempt (9.01) on third down and No. 2 in 25-yard passes (15) on third down.
- ▶In '09, Rodgers ranked No. 1 in the NFL with a 133.5 rating. No other quarterback in the league threw for as many yards (1,710) or touchdowns (14) on third down as Rodgers, and his passer rating was the best in the NFL since Kurt Warner's 137.3 rating in 1999 with St. Louis.
- ► In 87 career regular-season starts, Rodgers has posted a 100-plus passer rating on third down in 48 of those contests.





COOL UNDER FIRE

For just the third time as a starter and the first time since Dec. 27, 2009, vs. Seattle, QB **Aaron Rodgers** posted a perfect 158.3 passer rating against the blitz against the Vikings in Week 8 last season.

- ► Rodgers completed all five of his passes for 109 yards and a TD against the blitz (when a defender not lined up on the line of scrimmage rushes the QB, or more than four players rush the QB) for the perfect rating.
- ► A look at where Rodgers ranked in three categories against the blitz in **2012** (min. 60 attempts):

Quarterback 1. Robert Griffin III, WAS 2. Alex Smith, SF 3. Tom Brady, NE 4. Aaron Rodgers, GB	Passer Rating 142.9 127.4 119.5 117.4
Quarterback 1. Tom Brady, NE 2. Aaron Rodgers, GB 3t. Andy Dalton, CIN; Peyton Mar	Passing TDs 15 14 nning, DEN 11
Quarterback 1. Robert Griffin III, WAS 2. Aaron Rodgers, GB 3. Alex Smith, SF	TD Percentage 12.9 11.0 10.3

- ►In 87 career starts, Rodgers has posted a 100-plus passer rating against the blitz 43 times (31-12 record in those games). That includes 23 games with a 125-plus rating.
- ►In nine games last season, Rodgers had a 90.4 rating against the blitz, connecting on 44 of 78 passes for 673 yards and five TDs with two INTs.
- ► A glance at where some of Rodgers' numbers against the blitz rank among active quarterbacks **since 2009** (according to STATS LLC, min. 300 attempts):

Quarterback 1. Aaron Rodgers, GB 2. Tom Brady, NE 3. Drew Brees, NO	Passer Rating 111.5 104.5 102.5
Quarterback 1. Aaron Rodgers, GB 2. Peyton Manning, IND/DEN 3. Tom Brady, NE	TD Percentage 7.5 6.4 6.3
Quarterback 1. Aaron Rodgers, GB 2. Phillip Rivers, SD 3. Drew Brees, NO	Yards/Attempt 9.44 8.72 8.46
Quarterback 1t. Aaron Rodgers, GB 1t. Philip Rivers, SD 1t. Eli Manning, NYG	25-Yard Passes 70 70 70

▶In 2011, Rodgers ranked **No. 1 in the NFL** against the blitz with a 131.4 passer rating (85 of 125, 1,500 yards, 11 TDs, two INTs). He also led the league with an average of 12.0 yards per attempt vs. the blitz.

►The top seasons against the blitz in the NFL since 1993 (according to STATS LLC):

Quarterback 1. Robert Griffin III, WAS, 2012 2. Peyton Manning, IND, 2004 3. Aaron Rodgers, GB, 2011	Passer Rating 142.9 136.8 131.4
Quarterback 1. Aaron Rodgers, GB, 2011 2. Nick Foles, PHI, 2013 3. Robert Griffin III, WAS, 2012	<u>Yards/Attempt</u> 12.00 10.73 10.57
Quarterback 1. Aaron Rodgers, GB, 2009 2t. Three players	25-Yard Passes 20 18

IN THE ZONE

QB **Aaron Rodgers** has been one of the most efficient signal-callers in the league in the red zone since taking over as the starter, and he had another strong season in 2013 in that area, connecting on 29 of 46 passes for 180 yards and 11 TDs with one INT.

► Among QBs with 35-plus attempts, Rodgers ranked No. 7 in the NFL last season in red-zone passer rating:

<u>Quarterback</u>	Red-Zone Rating
1. Nick Foles, PHI	122.4
2. Peyton Manning, DEN	120.7
3. Ryan Fitzpatrick, TEN	110.5
4. Philip Rivers, SD	109.0
5. Drew Brees, NO	103.0
6. Ryan Tannehill, MIA	101.6
7. Aaron Rodgers, GB	101.4

- ► Rodgers ranked No. 2 in the NFL in red-zone rating in 2013 (109.9), No. 2 in 2011 (107.0), No. 3 in 2010 (107.4), No. 4 in 2009 (107.7) and No. 2 in 2008 (106.8).
- ► A look at where Rodgers ranks among active quarterbacks (min. 200 attempts) in three red-zone categories **since 2008**:

Quarterback	Red-Zone Rating
1. Peyton Manning, IND/DEN	107.9
2. Aaron Rodgers, GB	107.0
3. Drew Brees, NO	101.3

<u>Quarterback</u>	Red-Zone TDs
1. Drew Brees, NO	149
2. Peyton Manning, IND/DEN	130
3. Aaron Rodgers, GB	119

<u>Quarterback</u>	TD/INT Ratio (min. 30 TDs)
1. Aaron Rodgers, GB	39.67 (119/3)
2. Russell Wilson, SEA	36.00 (36/1)
3. Peyton Manning, IND/DEN	32.50 (130/4)

►In 87 career starts, Rodgers has posted a 100-plus rating in the red zone in 52 of those games.

LEADING THE WAY

WR **Jordy Nelson** led the team in all three receiving categories last season with a career-high 85 receptions for a career-best 1,314 yards (15.5 avg.) and eight TDs. He ranked No. 10 in the NFL in receiving yards:

Player	Receiving Yards
1. Josh Gordon, CLE	1,646
2. Antonio Brown, PIT	1,499
3. Calvin Johnson, DET	1,492
4. Demaryius Thomas, DEN	1,430
5. A.J. Green, CIN	1,426
6. Alshon Jeffery, CHI	1,421
7. Andre Johnson, HOU	1,407
8. Pierre Garcon, WAS	1,346
9. DeSean Jackson, PHI	1,332
10. Jordy Nelson, GB	1,314

- ▶Nelson became just the fourth Packer in franchise history to register 85-plus catches and 1,300-plus receiving yards in the same season, joining Sterling Sharpe (1989, 1992), Robert Brooks (1995) and Javon Walker (2004).
- ► Nelson **led the league** with 19 catches of 25-plus yards last season, the first Packer to lead the league in the category since STATS LLC began recording it in 1994:

Player 1. Jordy Nelson, GB 2. Demaryius Thomas, DEN 3. DeSean Jackson, PHI 4t Josh Gordon, CLE	25-Yard Catches 19 17 16 15
4t. Josh Gordon, CLE	15
4t. Alshon Jeffery, CHI	15

►The previous high by a Packer since 1994 was 16 by both Nelson in 2011 and Greg Jennings in 2010. A look at the top seasons in the NFL since 1994 (according to STATS):

<u>Player</u>	25-Yard Catches
1t. Calvin Johnson, DET, 2012	21
1t. Jerry Rice, SF, 1995	21
3t. Rob Moore, ARI, 1997	20
3t. Marvin Harrison, IND, 1999	20
5t. Jordy Nelson, GB, 2013	19
5t. Randy Moss, MIN, 1998, 1999,	2000 19
5t. Eric Moulds, BUF, 1998	19
5t. Steve Smith, CAR, 2008	19
I	

▶ Nelson is **tied for No. 3 in the NFL** in 25-yard catches since 2011:

Player 1. Calvin Johnson, DET 2. Demaryius Thomas, DEN 3t. Jordy Nelson, GB 3t. Vincent Jackson, SD/JB	25-Yard Catches 48 42 41
3t. Vincent Jackson, SD/TB	41
5. A.J. Green, CIN	38

▶ Nelson ranks No. 6 in the NFL in TD catches since 2011:

<u>Player</u>	Receiving TDs
1. Jimmy Graham, NO	36
2. Dez Bryant, DAL	34
3. Calvin Johnson, DET	33
4t. Eric Decker, DEN/NYJ	32
4t. Rob Gronkowski, NE	32
6. Jordy Nelson, GB	30

▶ Nelson is **tied for No. 4 in the NFL** in TD catches at home since 2011:

<u>Player</u>	Receiving TDs (Home)
1. Jimmy Graham, NO	23
2. Dez Bryant, DAL	19
3. Rob Gronkowski, NE	18
4t. Jordy Nelson, GB	17
4t. Marques Colston, NO	17

► Since 2011, Nelson has averaged 16.4 yards per catch, No. 5 in the league among players with 125-plus receptions:

<u>Player</u>	Receiving Avg.
1. Josh Gordon, CLE	17.9
2. Vincent Jackson, SD/TB	17.7
3. Torrey Smith, BAL	17.2
4. Calvin Johnson, DET	17.0
5. Jordy Nelson, GB	16.4

► Among players with 250-plus receptions, Nelson ranks No. 9 in team history with his average of 15.2 yards per catch:

<u>Player</u>	Receiving Avg.
1. Carroll Dale, 1965-72	19.72
2. Billy Howton, 1952-58	18.42
3. Max McGee, 1954, 57-67	18.39
4. James Lofton, 1978-86	18.22
5. Don Hutson, 1935-45	16.38
6. Boyd Dowler, 1959-69	15.44
7. Antonio Freeman, 1995-2001, 03	15.43
8. Greg Jennings, 2006-12	15.38
9. Jordy Nelson, 2008-13	15.20
10. James Jones, 2007-13	13.89

- ▶In Week 6 of 2011 vs. St. Louis, Nelson moved into a tie for the No. 2 spot in team history for the most 80-yard TD catches with the third of his career. WR Greg Jennings holds the career franchise mark with four.
- ► With three TD grabs of 80-plus yards during his career, Nelson is tied for No. 2 among active NFL players:

<u>Player</u>	80-Yard TD Catches
 Greg Jennings, GB/MIN 	4
2t. Jordy Nelson, GB	3
2t. Mike Wallace, PIT/MIA	3
2t. Julio Jones, ATL	3



FLYNN IN THE FOURTH

In Green Bay's comeback win at Dallas in Week 15 last season, QB **Matt Flynn** had a strong showing in the fourth quarter, connecting on nine of 12 passes for 99 yards and two TDs for a 138.5 passer rating.

- ► After coming on in relief of QB **Scott Tolzien** in the second half of the Week 12 contest, Flynn had had a lot of success in the fourth quarter of games. He posted a 125.5 passer rating in the final quarter, completing 33 of 46 passes for 383 yards and four TDs with no INTs.
- ► Flynn's fourth-quarter passer rating in Weeks 12-17 ranked **No. 1 in the NFL** over that span:

<u>Player</u>	Passer Rating (4th Qtr)
1. Matt Flynn, GB	125.5
2. Andy Dalton, CIN	112.8
3. Andrew Luck, IND	112.6

►In the Week 15 win at Dallas, Flynn became the first QB in franchise history to throw four TD passes in a second half. He was one of four NFL quarterbacks to do so last season:

<u>Player</u> Passii	ng TDs (2nd Half)
1. Peyton Manning, vs. Bal., 9/5/13	5
2t. Matt Flynn, at Dal., 12/15/13	4
2t. Andrew Luck, at Cin., 12/8/13	4
2t. Tony Romo, at Den., 10/6/13	4

JUMPING RIGHT IN

With veteran WR James Jones sidelined in Weeks 7-8 due to a knee injury sustained at Baltimore in Week 6 last season, second-year WR **Jarrett Boykin** stepped into a starting role and made the most of the opportunity.

- ▶ Boykin got his first NFL start in Week 7 vs. Cleveland and posted thencareer highs for receptions (eight) and receiving yards (103), adding the first TD grab of his career when he hauled in a 20-yard pass in the fourth quarter. He became the first undrafted player to register a 100-yard receiving game for the Packers since WR Ruvell Martin did so in 2006.
- ▶ In Week 17 at Chicago, Boykin recovered an Aaron Rodgers fumble and returned it 15 yards for a TD, the longest offensive fumble recovery for a score by a Packer since Max McGee (Nov. 8, 1964, vs Detroit, 27 yards).
- ► Boykin was No. 2 on the team in receptions, receiving yards and receiving TDs from Week 7 until the end of the season:

<u>Player</u>	Rec. Yards/Weeks 7-17
1. Jordy Nelson	830
2. Jarrett Boykin	638
3. James Jones	468

<u>Player</u>	Receptions/Weeks 7-17
1. Jordy Nelson	58
2. Jarrett Boykin	48
3. James Jones	39

Player	Rec. TDs/Weeks 7-17
1. Jordy Nelson	4
2. Jarrett Boykin	3
3t. Randall Cobb, Andrew Quarle	ss 2

MASTERFUL PERFORMANCES

By clearing the 150-punt mark for his career in 2012, P **Tim Masthay** qualified in the franchise record books for career gross punting average:

<u>Player</u>	Career Punting Avg.
1. Tim Masthay, 2010-13	44.3
2. Craig Hentrich, 1994-97	42.8
3. Dick Deschaine, 1955-57	42.6

► Masthay posted a gross average of 44.6 yards last season, the fourthbest season registered by a Green Bay punter in team history (min. 35 punts). Masthay now holds two of the top four marks in franchise annals:

<u>Player</u>	Gross Punting Avg.
1. Tim Masthay, 2011	45.6
2. Craig Hentrich, 1997	45.0
3. Jerry Norton, 1963	44.7
4. Tim Masthay, 2013	44.6
5. Jon Ryan, 2006	44.5

► With his net punting average of 38.95 yards last season, Masthay once again set the franchise single-season record (since 1976). He now holds the top four marks in team history, topping his previous best in each of his four seasons with the Packers:

Player 1. Tim Masthay, 2013 2. Tim Masthay, 2012 3. Tim Masthay, 2011 4. Tim Masthay, 2010	Net Punting Avg. 38.95 38.93 38.56 37.65
4. Tim Masthay, 2010	37.65
5. Jon Ryan, 2007	37.60

►In 2012, Masthay matched the team record for the most punts inside the 20 in a season (since 1976):

<u>Player</u>	Punts Inside 20
1t. Tim Masthay, 2012	30
1t. Sean Landeta, 1998	30
3. Craig Hentrich, 1996	28

►With four punts inside the 20 vs. Chicago in Week 9, Masthay moved into sole possession of the No. 2 spot in franchise history for the most career punts inside the 20 (since 1976):

Player 1. Craig Hentrich, 1994-97 2. Tim Masthay, 2010-13 3. Josh Bidwell, 2000-03 4. David Beverly, 1975-80	Punts Inside 20 104 100 85 79
4. David Beverly, 1975-80	79
5. Don Bracken, 1985-90	74

THE DOPE SHEET WATER

PACKERS AT RAMS - PRESEASON WEEK 2

RACKING UP POINTS

K **Mason Crosby** connected on 33 of 37 field goals last season, a career-high 89.2 percentage that ranked No. 2 in franchise history (min. one attempt per game):

<u>Player</u>	Field Goal Pct.
1. Jan Stenerud, 1981	91.7 (22-24)
2. Mason Crosby, 2013	89.2 (33-37)
3. Ryan Longwell, 2003	88.5 (23-26)

► Crosby connected on a 57-yard FG at the Giants in Week 11, the longest field goal outdoors in franchise history and the longest in MetLife Stadium history. With another 57-yarder in Week 15 at Dallas, he has now kicked the five longest field goals in team annals:

<u>Player</u> <u>Lo</u>	ngest FG
1. Mason Crosby, at Min., 10/23/11	58
2t. Mason Crosby, at NYG, 11/17/13	57
2t. Mason Crosby, at Dal., 12/15/13	57
4t. Mason Crosby, at Phi., 9/12/10	56
4t. Mason Crosby, at Atl., 10/9/11	56

► Crosby's 57-yarder in Week 15 was his fifth from 50 yards or more last season, which was the second most in franchise history:

<u>Player</u>	50-Yard FGs
1. Chris Jacke, 1993	6
2. Mason Crosby, 2013	5
3. Ryan Longwell, 2005	4

► Crosby was tied for fifth in the NFL in 50-yard FGs last season:

<u>Player</u>	50-Yard FGs
1t. Dan Bailey, DAL	6
1t. Graham Gano, CAR	6
1t. Matt Prater, DEN	6
1t. Justin Tucker, BAL	6
5t. Mason Crosby, GB	5
5t. Stephen Gostkowski, NE	5

► Crosby holds the career franchise record for the most 50-yard FGs:

<u>Player</u> 1. Mason Crosby, 2007-13	50-Yard FGs 19
2. Chris Jacke, 1989-96	17
3. Ryan Longwell, 1997-2005	13

- ► Crosby tied a single-game franchise record with five made FGs vs. Detroit in Week 5, matching Jacke (two games with five FGs) and Longwell (one game).
- ►With 33 FGs in 2013, Crosby tied the single-season team mark:

<u>Player</u>	Field Goals
1t. Mason Crosby, 2013	33 (37 att.)
1t. Chester Marcol, 1972	33 (48 att.)
1t. Ryan Longwell, 2000	33 (38 att.)

► Crosby had 141 points last season (33 FGs, 42 extra points), which ranked **No. 5 in the NFL**:

<u>Kicker</u>	Points (2013)
 Stephen Gostkowski, NE 	158
2. Matt Prater, DEN	150
3. Nick Novak, SD	144
4. Steven Hauschka, SEA	143
5. Mason Crosby, GB	141

► Crosby now holds the top three scoring marks with no TDs in franchise history:

<u>Kicker</u>	Points (2013)
1t. Mason Crosby, 2007, 2013	141
3. Mason Crosby, 2011	140

► Crosby is one of just **three players in NFL history** to post three-plus 140-point seasons:

<u>Player</u>	140-Point Seasons
1. Stephen Gostkowski, 2008, 2017	1-13 4
2t. Mason Crosby, 2007, 2011	, 2013 3
2t. David Akers, 2008, 2010-11	3

► With 14 points against the Vikings in Week 8, Crosby moved past WR Don Hutson for the No. 2 spot on the all-time franchise scoring list:

<u>Player</u>	Career Points
1. Ryan Longwell, 1997-2004	1,054
2. Mason Crosby, 2007-13	903
3. Don Hutson, 1935-45	823

► Crosby reached the 900-point mark for his career at Chicago in Week 17 last season, the **third fastest to 900 points in league history:**

<u>Player</u>	Games/900 Points
1. Gino Cappelletti, BOS	106
2. Stephen Gostkowski, NE	108
3. Mason Crosby, GB	112

► Crosby ranks **No. 1 in NFL history** for the most points scored by a player in his first seven seasons in the NFL:

<u>Player</u> <u>Points</u>	(First 7 Seasons)
1. Mason Crosby, GB, 2007-13	903
2. Mike Vanderjagt, IND, 1998-2004	874
3. Stephen Gostkowski, NE, 2006-12	865

► Crosby has made at least one FG in 15 consecutive regular-season games, which is tied for the longest streak in team history:

<u>Player</u>	Consec. Games/FG
1t. Mason Crosby, 2013	15
1t. Ryan Longwell, 2004-05	15
3. Ryan Longwell, 1997-98	14



BIG-PLAY JAMES

In Green Bay's loss to Chicago in Week 9 last season, RB James Starks scored on a 32-yard TD run, matching his career-long TD run (32 yards vs. Washington this season in Week 2).

- For Starks, it marked his second straight game that he posted a TD run of 25-plus yards (25-yard TD at Minnesota in Week 8). He became the first Packer to accomplish that feat since RB Ryan Grant did so in Weeks 16-17 of 2007.
- ▶It was Starks' third scoring run of 25-plus yards over a four-game span. According to the Elias Sports Bureau, Starks is the first player in franchise history to have three TD runs of 25-plus yards over a fourgame span in the same season.
- ► Starks was **tied for No. 2 in the NFL** last season with three TD runs of 20-plus yards:

Player	20-Yard TD Runs
 LeSean McCoy, PHI 	4
2t. James Starks, GB	3
2t. LeGarrette Blount, NE	3
2t. Cordarrelle Patterson, MIN	3

- ► Starks rushed for 493 yards and a career-high three TDs on 89 carries (5.5 avg.) last season.
- ► Starks' average of 5.54 yards per carry ranked No. 1 in the league last season among running backs with 80-plus carries.

RARE ROOKIE

By starting against the 49ers in the 2013 season opener at San Francisco, David Bakhtiari became just the fourth Green Bay rookie to start at left tackle in Week 1 since the AFL-NFL merger in 1970 and the first to do so

► A look at the four Green Bay rookies who have started at LT in the season opener since the 1970 merger:

<u>Player</u>	Date/Opponent
Bill Bain	Sept. 21, 1975, vs. Detroit
Mark Koncar	Sept. 12, 1976, vs. San Francisco
Ken Ruettgers	Sept. 8, 1985, at New England
David Bakhtiari	Sept. 8, 2013, at San Francisco

- ▶ Bakhtiari was drafted by the Packers in the fourth round (109th overall) out of the University of Colorado. Of the four rookies to start at LT in Week 1 for the Packers since the merger, he is the only one not to be drafted in the first two rounds. Ruettgers (No. 7 overall) and Koncar (No. 23 overall) were first-round picks and Bain was a second-round selection (No. 47 overall).
- ▶ Bakhtiari was the only rookie in the league to start at left tackle in every game for his team last season.
- ► With a start at Chicago in Week 17, Bakhtiari became the first Green Bay rookie to start every game at left tackle since the league went to a 16-game schedule in 1978. The last Packer rookie to start every game at LT was Koncar (14 games) in 1976.

TAKE IT AWAY NOW

The Packers forced 12 turnovers over their last five games in the 2013 regular season, which was tied for No. 3 in the NFL over that span:

<u>Team</u>	Takeaways (Weeks 13-17)
1t. Atlanta, Seattle	13
3t. Green Bay, Indianapolis	12
Kansas City, Philadelphia	

- ► Green Bay posted two or more takeaways in each of the last five games. the longest single-season streak by the Packers since a nine-game stretch in 2002.
- ► Green Bay has generated 244 takeaways since '06, No. 3 in the league over that span:

<u>Team</u>	Total Takeaways Since 2006
1. Chicago	275
2. New England	258
3. Green Bay	244
4t. Arizona	233
4t. N.Y. Giants	233

Since **Dom Capers** took over as defensive coordinator in 2009, the Packers have posted at least 32 takeaways in three of five seasons (2009-11). Green Bay had 22 takeaways last season (tied for No. 21):

<u>Team</u>	Total Takeaways Since 2009
1. New England	170
2. Chicago	166
3. N.Y. Giants	158
4. Green Bay	155
5. San Francisco	148

- ► Green Bay's takeaway total of 110 from 2009-11 was the best three-year mark by the club since it generated 116 turnovers from 2001-03.
- ▶The Packers have a **58-15 record** (.795) when they record at least two takeaways in a game under Head Coach Mike McCarthy. A look at the Packers' record by the number of takeaways since 2006:

Takeaways In Game	GB Record Since 2006
None	3-15 (.167)
One	21-15-1 (.581)
Two	27-8 (.771)
Three-plus	31-7 (.816)

- ► Since 2008, the Packers have registered at least 100 takeaway points in four of six seasons. The lone exceptions were in 2012 (53 points) and last season (55 points).
- ► A glance at the top takeaway point totals in the league since 2008:

<u>Team</u>	Takeaway Points (Since 2008)
1. New England	673
2. Green Bay	602
3. Baltimore	581
4. Chicago	574
5. New Orleans	562

CLAY FINDS HIS WAY TO THE QUARTERBACK

LB **Clay Matthews** has registered 50.0 sacks since entering the NFL in 2009, which ranks **No. 6 in the league** over that span:

<u>Player</u>	Sacks (Since 2009)
1. Jared Allen, MIN/CHI	71.0
2. DeMarcus Ware, DAL/DEN	63.5
3. Robert Mathis, IND	57.5
4. Tamba Hali, KC	55.0
5. Cameron Wake, MIA	51.5
6. Clay Matthews, GB	50.0
7. John Abraham, ATL/ARI	49.5

► Matthews led the team with 7.5 sacks during the 2013 season. He ranked No. 5 in the NFL in 2012 with 13.0 sacks, despite missing four games due to injury:

<u>Player</u>	Sacks (2012)
1. J.J. Watt, HOU	20.5
2. Aldon Smith, SF	19.5
3. Von Miller, DEN	18.5
4. Cameron Wake, MIA	15.0
5. Clay Matthews, GB	13.0

- ► Matthews has finished in the top five in the league in sacks in two of the last four seasons (No. 4 in 2010 with 13.5 sacks).
- ► Matthews ranks No. 3 in team history in 10-sack seasons and is tied for No. 4 in two-sack games:

<u>Player</u>	10-Sack Seasons
1t. Reggie White, 1993, 1995, 1997-98	4
1t. Kabeer Gbaja-Biamila, 2001-04	4
3. Clay Matthews, 2009-10, 2012	3

<u>Player</u>	Two-Sack Games
1. Reggie White, 1993-98	16
2. Kabeer Gbaja-Biamila, 2000-08	15
3. Tim Harris, 1986-90	14
4t. Aaron Kampman, 2002-09	10
4t. Clay Matthews, 2009-13	10

► Matthews ranks No. 5 in team history with 50.0 career sacks (games played in parentheses):

<u>Player</u>		Career Sacks	
1. Kabeer Gbaja-Biar	nila, 2000-08	74.5 (124)	
2. Reggie White, 199	3-98	68.5 (95)	
3. Tim Harris, 1986-	90	55.0 (76)	
4. Aaron Kampman,	2002-09	54.0 (112)	
5. Clay Matthews	, 2009-13	50.0 (69)	

- ► Matthews was named to his fourth straight Pro Bowl in 2012, becoming the **first Packer** to earn Pro Bowl recognition in each of his first four seasons in the league.
- ► When Matthews intercepted Giants QB Eli Manning at New York in Week 13 of 2011 and returned the pick 38 yards for a score, it marked the third

straight season that he had scored a defensive TD.

► Since entering the NFL in 2009, Matthews has registered 157.0 quarter-back knockdowns/hurries, which ranks No. 6 in the NFL over that span (according to STATS LLC):

<u>Player</u>	QB Knockdowns/Hurries
 DeMarcus Ware, DAL/DEN 	188.5
2. Tamba Hali, KC	185.0
3. Jared Allen, MIN/CHI	184.0
4. Cameron Wake, MIA	177.5
5. Trent Cole, PHI	171.0
6. Clay Matthews, GB	158.0
7. Julius Peppers, CAR/CHI/GI	3 155.5

- ► Matthews is the **only player in franchise history** to score a defensive TD in each of his first three seasons in the league (2009-11).
- ► He received first-team All-Pro honors from *The Associated Press* in 2010, the first Packer LB to earn that recognition since Tim Harris in 1989. Matthews finished second to only Pittsburgh S Troy Polamalu in the *AP* Defensive Player of the Year voting in 2010.
- ▶ In 2009, Matthews set a Packers rookie record with 10 sacks on his way to earning Pro Bowl honors, the first Green Bay rookie to be named to the all-star game since Hall of Fame WR James Lofton in 1978.
- ► A look at where Matthews' sack total in his first 20 pro games ranks in NFL history (since 1982):

<u>Player</u>	<u>Sacks</u>
1. Aldon Smith, SF	18.5
2. Clay Matthews, GB	17.0
3t. L. O'Neal, SD; J. Abraham, NYJ; V. Miller DEN	16.5

SPREADING AROUND THE SACKS

With LB/DE **Mike Neal** and LB **Brad Jones** both recording their third sack of the season in Week 12 vs. Minnesota, it brought the Packers' number of players with at least three sacks to seven, which was **tied for No. 2 in the NFL** last season:

<u>Team</u>	Players With 3 Sacks
1. Carolina	8
2t. Green Bay	7
2t. Buffalo	7
2t. Cincinnati	7
2t. Philadelphia	7
6t. Several teams	6

►With the seven players last season, it was the best single-season total by the Packers since they had eight different players post three-plus sacks in 1985. Green Bay finished one player shy of tying the franchise record (since 1982):

<u>Season</u>	Players With 3 Sacks
1t. 1984	8
1t. 1985	8
3. 2013	7
4t. 1996, 1997, 1998, 2001, 201	0 6

STIFLING SIGNAL-CALLERS

Since 2009, opposing quarterbacks have completed 1,625 of 2,811 passes (57.8 percent) for 19,873 yards and 128 touchdowns with 114 interceptions against the Packers. The 78.0 passer rating registered by opposing signal-callers over that span ranks **No. 4** in the **NFL**:

<u>Team</u>	Opp. Passer Rating (Since 2009)
1. N.Y. Jets	74.5
2. Baltimore	76.1
3. Pittsburgh	78.0
4. Green Bay	78.0

► Green Bay has held its opponents to a passer rating of less than 80 in 39 of 80 games since 2009. The Packers have a **37-2 mark (.949)** in those contests:

<u>Team</u>	<80-Rating Games (Since 2009)
1. N.Y. Jets	46 (32-14)
2. Baltimore	43 (35-8)
3. Arizona	42 (28-14)
4. Green Bay	39 (37-2)

► A look at the Packers' record by opponent passer rating since 2009:

GB Record Since 2009
27-1 (.964)
10-1 (.909)
10-5 (.667)
1-4 (.200)
7-12-1 (.375)

SECOND-YEAR SURGE

After recording two sacks in 14 games as a rookie in 2012, DT **Mike Daniels** saw a noticeable jump in playing time and production in his second season with the Packers.

► Daniels led the defensive line and was No. 2 on the team behind only LB Clay Matthews with 6.5 sacks:

Sacks (2013)
7.5
6.5
5.0
5.0

▶Daniels was tied for No. 6 in the NFL in sacks last season among defensive tackles, according to STATS LLC:

Sacks (2013)
11.0
10.5
10.5
9.0
7.5
6.5
6.5

TAKEAWAY TRAMON

After not posting any interceptions in the first nine games last season, CB **Tramon Williams** came on late with three interceptions in the last six games of 2013, including a game-clinching one at Dallas in Week 15.

►Williams was tied for No. 5 in the NFL with three INTs since Week 11:

<u>Player</u>	INTs (Weeks 11-17)
1t. Lavonte David, TB	4
1t. Byron Maxwell, SEA	4
1t. Logan Ryan, NE	4
1t. Richard Sherman, SEA	4
5t. Tramon Williams, GB ; several o	thers 3

- ► Williams led the team in INTs in 2010 with a career-high six picks, and added three more during the postseason.
- ►Including playoffs, Williams ranks No. 3 in the NFL in interceptions and No. 5 in the league in interception return yards since 2010:

<u>Player</u>	Interceptions
1t. Ed Reed, BAL/HOU/NYJ	20
1t. Richard Sherman, SEA	20
3. Tramon Williams, GB	18

<u>Player</u>	INT Return Yards
1. Ed Reed, BAL/HOU/NYJ	341
2. Charles Tillman, CHI	333
3. Brandon Browner, SEA	308
4. Stevie Brown, NYG	307
5. Tramon Williams, GB	306

HEADED NORTH

This past offseason the Packers signed LB/DE **Julius Peppers**. The former Carolina Panther and Chicago Bear has been selected to eight Pro Bowls and was named to the NFL's All-Decade Team for the 2000s.

▶Peppers is third among active players with 118.5 career sacks during the regular season:

<u>Player</u>	Career Sacks
1. John Abraham (NYJ/ATL/ARI)	133.5
2. Jared Allen (KC/MIN/CHI)	128.5
3. Julius Peppers (CAR/CHI/GB)	118.5
4. DeMarcus Ware (DAL/DEN)	117.0
5. Robert Mathis (IND)	111.0

▶The former No. 2 overall pick has registered nine interceptions in his career. According to STATS LLC, he is tied for the most among players that have recorded at least 100 sacks, since sacks became an official statistic in 1982:

<u>Player</u>	Career INTs	Career Sacks
1t. Julius Peppers	9	118.5
1t. Lawrence Taylor	9	132.5
3t. Richard Dent	8	137.5
3t. Chris Doleman	8	150.5
3t. Rickey Jackson	8	128.0
3t. Jason Taylor	8	139.5



ON THE ROAD AGAIN

Green Bay went 7-1 away from Lambeau Field in 2011, with the seven road wins setting a single-season franchise record.

- ►The Packers have been able to stay above the .500 mark on the road during Head Coach **Mike McCarthy's** tenure, a notable achievement in the National Football League.
- ►Since 2006, McCarthy's first season as the head coach in Green Bay, only 10 of 32 NFL teams have regular-season road records above .500.

<u>Team</u>	W-L Record	Pct.
1. New England	45-19-0	.703
2. Philadelphia	37-26-1	.586
3t. Indianapolis	37-27-0	.578
3t. N.Y. Giants	37-27-0	.578
5t. Green Bay	36-28-0	.563
5t. New Orleans	36-28-0	.563
7t. Dallas	34-30-0	.531
7t. San Diego	34-30-0	.531
9t. Denver	33-31-0	.516
9t. Pittsburgh	33-31-0	.516

302 AND COUNTING

Another packed house at Lambeau Field against the Steelers in Week 16 last season brought the stadium's consecutive-sellouts streak to 302 regular-season games (not including replacement games).

- ▶The league's longest-tenured stadium, Lambeau Field hosted its 57th season of football in 2013. A total of 701,102 fans made their way through the turnstiles for the nine games (including playoffs) in 2013.
- ► Across American professional sports, only Boston's Fenway Park (1912) and Chicago's Wrigley Field (1914) have longer tenures.

THE LAMBEAU ADVANTAGE

The crown jewel of the National Football League, Lambeau Field has long been known as one of the tougher venues to play in, particularly during the harsh Wisconsin winter.

- ▶ Re-establishing home-field advantage after a 4-4 mark in 2008 was one of the goals of 2009, and with the Packers finishing 6-2 at home, they accomplished that goal. Green Bay followed that up with a 7-1 mark at Lambeau Field in 2010, a perfect 8-0 record in 2011, the first undefeated home mark since 2002, and a 7-1 mark in 2012.
- ► Head Coach **Mike McCarthy** stated consistently upon his arrival in Green Bay that one of the team's goals would be to reclaim the mystique of playing at Lambeau Field. Mission accomplished. The team is 46-12-1 (.788) at home over its past 59 regular-season games.
- ► Since Ron Wolf and Mike Holmgren began the revitalization of the franchise in 1992, Green Bay owns the best home record in the NFL. A look at the top regular-season home W-L records since the '92 season:

<u>Team</u> 1. Green Bay	W-L Record 133-42-1	<u>Pct.</u> .759
2. Pittsburgh	126-49-1	.719
3. New England	125-51-0	.710
4. Denver	123-53-0	.699
5. Baltimore (since '96)	100-43-1	.698

HOT AT HOME

The Packers' win over Dallas at Lambeau in Week 10 of 2009 was the first step to a 7-1 finish and a playoff berth for Green Bay.

Since that win, the Packers have been one of the best teams in the league at home:

<u>Team</u>	<u>W-L Record</u>	<u>Pct.</u>
1. New England	32-3-0	.914
2. Green Bay3. Baltimore	30-5-1 30-6-0	.847 .833

IN THE FREE-AGENCY ERA

Talk of unrestricted free agency in the early '90s led many to forecast tough times for the small-town Green Bay Packers.

- ► However, Green Bay has remained among the most successful teams since the advent of free agency in 1993. The Packers have won 10 or more games 13 times since '93 and captured 10 division crowns.
- ► A look at the most successful teams in the free-agency era:

4. Deliver 200-130-0 .595 11 5. Indianapolis 198-138-0 .589 15		Team 1. New England 2. Green Bay 3. Pittsburgh 4. Denver 5. Indianapolis	W-L Since '93 222-114-0 213-122-1 209-126-1 200-136-0 198-138-0	Pct. .661 .635 .624 .595	Playoff Berths 15 16 13 11 15
---	--	--	--	--	-------------------------------

IN THE LEAGUE RANKINGS, 2013







GREEN BAY (Team)		ST. LOUIS (Team)	
<u>Category</u> <u>NFC</u>	<u>NFL</u>	<u>Category</u> <u>NFC</u>	<u>NFL</u>
Turnover Margin (-3) 11	19	Turnover Margin (8) 6T	9T
Points Scored (26.1) 4T	8T	Points Scored (21.8) 13	21
Points Allowed (26.8) 11	24T	Points Allowed (22.8) 6	13
Total Offense (400.3) 2	3	Total Offense (304.8) 15	30
Rushing (133.5)5	7	Rushing (109.5)10	19
Passing (266.8) 4	6	Passing (195.3) 13	27
Total Defense (372.3) 11	25	Total Defense (345.0) 7	15
vs. Rush (125.0) 13	25	vs. Rush (102.9) 6	9
vs. Pass (247.3)13	24	vs. Pass (242.1)9	19
Third-Down Offense (41.2%) 6	9	Third-Down Offense (34.4%) . 14	28
Third-Down Defense (38.2%) 8	17T	Third-Down Defense (38.8%)9	19
Red-Zone Offense (50.8%)15	26	Red-Zone Offense (51.0%)14	24
Red-Zone Defense (61.4%) 13	24	Red-Zone Defense (51.7%)5	11
GREEN BAY (Individual)		ST. LOUIS (Individual)	
<u>Category</u> <u>NFC</u>	<u>NFL</u>	<u>Category</u> <u>NFC</u>	<u>NFL</u>
Passing: Rodgers (104.9)3	5	Passing: Bradford (90.9)8	11
Rushing: Lacy (1,178) 6	8	Rushing: Stacy (973) 10	14
Receptions: Nelson (85)6T	14T	Receptions: Cook (51) 36	72T
Rec. Yds.: Nelson (1,314) 5	10	Rec. Yds.: Cook (671)32	59
Interceptions: Shields (4) 8T	11T	Interceptions: T. Johnson (3) 18T	32T
Sacks: Matthews (7.5) 22T	40T	Sacks: Quinn (19.0) 1	2

THE DOPE SHEET (Y

2014 PRESEASON STATISTICS

	Packers	Opponent
TOTAL FIRST DOWNS	19	17
Rushing	8	6
Passing	9	8
Penalty	2	3
3rd Down: Made/Att	4/12	6/13
3rd Down Pct	33.3	46.2
4th Down: Made/Att	0/2	0/0
4th Down Pct	0.0	0.0
POSSESSION AVG	29:22	30:38
TOTAL NET YARDS	294	267
Avg. Per Game	294.0	267.0
Total Plays	64	58
Avg. Per Play	4.6	4.6
NET YARDS RUSHING	146	105
Avg. Per Game	146.0	105.0
Total Rushes	35	32
NET YARDS PASSING	148	162
Avg. Per Game	148.0	162.0
Sacked/Yards Lost	4/35	2/24
Gross Yards	183	186
Att./Completions	25/14	24/15
Completion Pct	56.0	62.5
HAD INTERCEPTED	0	1
PUNTS/AVERAGE	5/39.0	6/39.2
Net Punting Avg	5/35.0	6/37.8
PENALTIES/YARDS	6/62	4/56
FUMBLES/BALL LOST	5/1	3/1
TOUCHDOWNS	2	3
Rushing	2	2
Passing	0	1
Returns	0	0

SCORE BY PERIODS	Q1	Q2	Q3	Q4	ОТ	PTS
PACKERS	7	0	6	3	0	16
OPPONENTS	6	0	7	7	0	20

SCORING	TD -	-Ru	-Pa	-Rt	K-PAT	FG	s	PTS
Rajion Neal	1	1	0	0			0	6
James Starks	1	1	0	0			0	6
Mason Crosby	0	0	0	0	1/1	1/1	0	4
PACKERS	2	2	0	0	1/1	1/1	0	16
OPPONENTS	3	2	1	0	2/3	0/0	0	20
2-Pt Conversions: Packers	s 0-1.	. Op	pon	ents (0-0			

SACKS: Jarrett Bush 1, Jumal Rolle 1, PACKERS 2, OPPONENTS 4

RUSHING	No	Yds	Avg	Long	TD
James Starks	6	49	8.2	20t	1
Rajion Neal	5	39	7.8	15	1
DuJuan Harris	7	18	2.6	11	0
LaDarius Perkins	10	18	1.8	9	0
Scott Tolzien	1	13	13.0	13	0
Matt Flynn	3	9	3.0	5	0
Michael Hill	2	1	0.5	1	0
Chase Rettig	1	-1	-1.0	-1	0
PACKERS	35	146	4.2	20t	2
OPPONENTS	32	105	3.3	13t	2

RECEIVING									
Chris Harper									
Davante Adams. 2 22 11.0 13 0									-
DuJuan Harris 2 6 3.0 6 0									-
Brandon Bostick	: Davante	Adams			_	22		13	
Alex Gillett.	: DuJuan I	Harris			2	6	3.0	6	0
Myles White					1		24.0	24	0
Justin Perillo	: Alex Gille	ett			1	21	21.0	21	-
Richard Rodgers	: Myles W	hite			1	12	12.0	12	0
PACKERS	: Justin Pe	erillo			1	10	10.0	10	0
No Provided No P	: Richard I	Rodgers			1	10	10.0	10	0
INTERCEPTIONS	PACKE	RS			14	183	13.1	38	0
No Yds Avg Net TB In 20 LG Blk	OPPON	IENTS			15	186	12.4	38	1
No Yds Avg Net TB In 20 LG Blk	:								
PACKERS	: <u>inter</u> (<u>CEPTIONS</u>			No	Yds	Avg	Long	TD
OPPONENTS. 0 0 0 PUNTING No Yds Avg Net TB In 20 LG Blk Tim Masthay. 5 195 39.0 35.0 1 2 51 0 PACKERS. 5 195 39.0 35.0 1 2 51 0 OPPONENTS. 6 235 39.2 37.8 0 2 58 0 PUNT RETURNS Ret FC Yds Avg Long TD Davante Adams. 2 0 8 4.0 8 0 Micach Hyde. 1 1 0 0.0 0 0 0 PACKERS. 3 1 8 2.7 8 0	: Korey Jo	nes			1	8	8.0	8	0
PUNTING No Yds Avg Net TB In 20 LG Blk Tim Masthay 5 195 39.0 35.0 1 2 51 0 PACKERS 5 195 39.0 35.0 1 2 51 0 OPPONENTS 6 235 39.2 37.8 0 2 58 0 PUNT RETURNS Ret FC Yds Avg Long TD Davante Adams 2 0 8 4.0 8 0 Micah Hyde 1 1 0 0.0 0 0 PACKERS 3 1 8 2.7 8 0 OPPONENTS 0 1 0 0 Keickoff RETURNS No Yds Avg Long TD Mulan Harris 2 63 31.5 40 0 Kevin Dorsey 1 23	PACKE	RS			1	8	8.0	8	0
Tim Masthay 5 195 39.0 35.0 1 2 51 0 PACKERS 5 195 39.0 35.0 1 2 51 0 OPPONENTS 6 235 39.2 37.8 0 2 58 0 PUNT RETURNS Ret FC Yds Avg Long TD Davante Adams 2 0 8 4.0 8 0 Micach Hyde 1 1 0 0.0 0 0 0 PACKERS 3 1 8 2.7 8 0 OPPONENTS 0 1 0 0 KICKOFF RETURNS No Yds Avg Long TD DuJuan Harris 2 63 31.5 40 0 Kevin Dorsey. 1 23 23.0 23 0 Rajion Neal 1 122 22.0 22	OPPON	IENTS			0	0			0
Tim Masthay 5 195 39.0 35.0 1 2 51 0 PACKERS 5 195 39.0 35.0 1 2 51 0 OPPONENTS 6 235 39.2 37.8 0 2 58 0 PUNT RETURNS Ret FC Yds Avg Long TD Davante Adams 2 0 8 4.0 8 0 Micach Hyde 1 1 0 0.0 0 0 0 PACKERS 3 1 8 2.7 8 0 OPPONENTS 0 1 0 0 KICKOFF RETURNS No Yds Avg Long TD DuJuan Harris 2 63 31.5 40 0 Kevin Dorsey. 1 23 23.0 23 0 Rajion Neal 1 122 22.0 22	:								
Tim Masthay 5 195 39.0 35.0 1 2 51 0 PACKERS 5 195 39.0 35.0 1 2 51 0 OPPONENTS 6 235 39.2 37.8 0 2 58 0 PUNT RETURNS Ret FC Yds Avg Long TD Davante Adams 2 0 8 4.0 8 0 Micach Hyde 1 1 0 0.0 0 0 0 PACKERS 3 1 8 2.7 8 0 OPPONENTS 0 1 0 0 KICKOFF RETURNS No Yds Avg Long TD DuJuan Harris 2 63 31.5 40 0 Kevin Dorsey. 1 23 23.0 23 0 Rajion Neal 1 122 22.0 22	PUNTI	NG	No	Yds	Ava	Net	ТВ	In 20 LG	Blk
PACKERS			5	195		35.0	1	2 51	0
OPPONENTS. 6 235 39.2 37.8 0 2 58 0 PUNT RETURNS Ret FC Yds Avg Long TD Davante Adams 2 0 8 4.0 8 0 Micah Hyde 1 1 0 0.0 0 0 PACKERS 3 1 8 2.7 8 0 OPPONENTS 0 1 0 0 KICKOFF RETURNS No Yds Avg Long TD DUJUAN HARTIS 2 63 31.5 40 0 Kevin Dorsey 1 23 23.0 23 0 Rajion Neal 1 1 22 22.0 22 0 PACKERS 4 108 27.0 40 0 OPPONENTS 1 13 13.0 13 0 FIELD GOALS 1-19 20-29 3							1		-
PUNT RETURNS Ret FC Yds Avg Long TD Davante Adams 2 0 8 4.0 8 0 Micah Hyde 1 1 0 0.0 0 0 PACKERS 3 1 8 2.7 8 0 OPPONENTS 0 1 0 0 KICKOFF RETURNS No Yds Avg Long TD DuJuan Harris 2 63 31.5 40 0 Kevin Dorsey 1 23 23.0 23 0 Rajion Neal 1 1 22 22.0 22 0 PACKERS 4 108 27.0 40 0 OPPONENTS 1 13 13.0 13 0 FIELD GOALS Mason Crosby 0/0 0/0 1/1 0/0 0/0 PACKERS 0/0 0/0 1/			-				-		-
Davante Adams 2 0 8 4.0 8 0 Micah Hyde 1 1 0 0.0 0 0 PACKERS 3 1 8 2.7 8 0 OPPONENTS 0 1 0 0 KICKOFF RETURNS No Yds Avg Long TD DuJuan Harris 2 63 31.5 40 0 Kevin Dorsey 1 23 23.0 23 0 Rajion Neal 1 22 22.0 22 0 PACKERS 4 108 27.0 40 0 OPPONENTS 1 13 13.0 13 0 FIELD GOALS 1-19 20-29 30-39 40-49 50+ Mason Crosby 0/0 0/0 1/1 0/0 0/0 PACKERS 0/0 0/0 1/1 0/0 0/0			-				-		
Davante Adams 2 0 8 4.0 8 0 Micah Hyde 1 1 0 0.0 0 0 PACKERS 3 1 8 2.7 8 0 OPPONENTS 0 1 0 0 KICKOFF RETURNS No Yds Avg Long TD DuJuan Harris 2 63 31.5 40 0 Kevin Dorsey 1 23 23.0 23 0 Rajion Neal 1 22 22.0 22 0 PACKERS 4 108 27.0 40 0 OPPONENTS 1 13 13.0 13 0 FIELD GOALS 1-19 20-29 30-39 40-49 50+ Mason Crosby 0/0 0/0 1/1 0/0 0/0 PACKERS 0/0 0/0 1/1 0/0 0/0	PUNT	RETURNS		Ret	FC	Yds	Ava	Long	TD
Micah Hyde 1 1 0 0.0 0 0 PACKERS 3 1 8 2.7 8 0 OPPONENTS 0 1 0 0 KICKOFF RETURNS No Yds Avg Long TD DuJuan Harris 2 63 31.5 40 0 Kevin Dorsey 1 23 23.0 23 0 Rajion Neal 1 22 22.0 22 0 PACKERS 4 108 27.0 40 0 OPPONENTS 1 13 13.0 13 0 FIELD GOALS 1-19 20-29 30-39 40-49 50+ Mason Crosby 0/0 0/0 1/1 0/0 0/0 PACKERS 0/0 0/0 1/1 0/0 0/0	Davante	Adams		2					
PACKERS				_	-	-		-	-
KICKOFF RETURNS No Yds Avg Long TD DuJuan Harris 2 63 31.5 40 0 Kevin Dorsey 1 23 23.0 23 0 Rajion Neal 1 22 22.0 22 0 PACKERS 4 108 27.0 40 0 OPPONENTS 1 13 13.0 13 0 FIELD GOALS 1-19 20-29 30-39 40-49 50+ Mason Crosby 0/0 0/0 1/1 0/0 0/0 PACKERS 0/0 0/0 1/1 0/0 0/0				3	1	8		-	-
KICKOFF RETURNS No Yds Avg Long TD DuJuan Harris 2 63 31.5 40 0 Kevin Dorsey 1 23 23.0 23 0 Rajion Neal 1 22 22.0 22 0 PACKERS 4 108 27.0 40 0 OPPONENTS 1 13 13.0 13 0 FIELD GOALS 1-19 20-29 30-39 40-49 50+ Mason Crosby 0/0 0/0 1/1 0/0 0/0 PACKERS 0/0 0/0 1/1 0/0 0/0				-	-	_		-	
DuJuan Harris 2 63 31.5 40 0				ŭ	•	·			·
Kevin Dorsey. 1 23 23.0 23 0 Rajion Neal 1 22 22.0 22 0 PACKERS 4 108 27.0 40 0 OPPONENTS 1 13 13.0 13 0 FIELD GOALS 1-19 20-29 30-39 40-49 50+ Mason Crosby 0/0 0/0 1/1 0/0 0/0 PACKERS 0/0 0/0 1/1 0/0 0/0	KICKO	FF RETURNS			No	Yds	Avg	Long	TD
Rajion Neal	: DuJuan I	Harris			2	63	31.5	40	0
PÁCKERS 4 108 27.0 40 0 OPPONENTS 1 13 13.0 13 0 FIELD GOALS 1-19 20-29 30-39 40-49 50+ Mason Crosby 0/0 0/0 1/1 0/0 0/0 PACKERS 0/0 0/0 1/1 0/0 0/0	: Kevin Do	rsey			1	23	23.0	23	0
OPPONENTS 1 13 13.0 13 0 FIELD GOALS 1-19 20-29 30-39 40-49 50+ Mason Crosby. 0/0 0/0 1/1 0/0 0/0 PACKERS 0/0 0/0 1/1 0/0 0/0	: Rajion N	eal			1	22	22.0	22	0
FIELD GOALS 1-19 20-29 30-39 40-49 50+ Mason Crosby 0/0 0/0 1/1 0/0 0/0 PACKERS 0/0 0/0 1/1 0/0 0/0					4	108	27.0	40	0
Mason Crosby. 0/0 0/0 1/1 0/0 0/0 PACKERS 0/0 0/0 1/1 0/0 0/0	OPPON	IENTS			1	13	13.0	13	0
Mason Crosby. 0/0 0/0 1/1 0/0 0/0 PACKERS 0/0 0/0 1/1 0/0 0/0									
Mason Crosby. 0/0 0/0 1/1 0/0 0/0 PACKERS 0/0 0/0 1/1 0/0 0/0	FIELD	GOALS		1-19	20-2	9 5	30-39	40-49	50±
PACKERS 0/0 0/0 1/1 0/0 0/0									
,				-, -	-			-, -	-, -

Crosby: (32G) Opponents: ()

<u>Passing</u>	Att	Cmp	Yds	Cmp%	Yds/Att	TD	TD%	Int	Int%	Long	Sack/Lost	Rating
Scott Tolzien	12	8	124	66.7	10.33	0	0.0	0	0.0	38	2/25	100.7
Matt Flynn	10	5	49	50.0	4.90	0	0.0	0	0.0	24	0/0	64.2
Chase Rettig	3	1	10	33.3	3.33	0	0.0	0	0.0	10	2/10	43.8
PACKERS	25	14	183	56.0	7.32	0	0.0	0	0.0	38	4/35	79.3
OPPONENTS	24	15	186	62.5	7.75	1	4.2	1	4.2	38	2/24	83.0



2014 PRESEASON DEFENSIVE STATISTICS

Unofficial totals (based on press box statistics), through Aug. 9 at Tennessee

	Total			Sacks/	Int/	Fum	For	Pass
<u>Player</u>	<u>Tackles</u>	Solo	<u>Asst</u>	<u>Yards</u>	<u>Yards</u>	Rec	<u>Fum</u>	Def
Jarrett Bush	. 8	4	4	1.0/7.0	0/0	0	0	0
Brad Jones	. 5	4	1_	0.0/0.0	0/0	0	0	0
Jake Doughty	. 5	3	2	0.0/0.0	0/0	1	0	0
Korey Jones	. 5	2	3	0.0/0.0	1/8	0	0	1
Micah Hyde	. 4	1	3	0.0/0.0	0/0	0	0	0
Ha Ha Clinton-Dix		3	0	0.0/0.0	0/0	0	0	1
Nate Palmer	. 3	2	1	0.0/0.0	0/0	0	0	0
Jumal Rolle		2	0	1.0/17.0	0/0	0	1	0
Ryan White		2	0	0.0/0.0	0/0	0	0	1
Sam Barrington		1	1	0.0/0.0	0/0	0	0	0
Mike Pennel		1	1	0.0/0.0	0/0	0	0	0
Sean Richardson	. 2	1	1	0.0/0.0	0/0	0	0	0
Khyri Thornton	. 2	1	1	0.0/0.0	0/0	0	0	0
Charles Clay	. 1	1	0	0.0/0.0	0/0	0	0	0
Mike Daniels	. 1	1	0	0.0/0.0	0/0	0	0	0
A.J. Hawk	. 1	1	0	0.0/0.0	0/0	0	0	0
Tramon Williams	. 1	1	0	0.0/0.0	0/0	0	0	0
Chris Banjo	. 1	0	1	0.0/0.0	0/0	0	0	0
Josh Boyd	. 1	0	1	0.0/0.0	0/0	0	0	0
Casey Hayward	. 1	0	1	0.0/0.0	0/0	0	0	0
Nick Perry		0	1	0.0/0.0	0/0	0	0	0
Demetri Goodson		0	0	0.0/0.0	0/0	0	0	1
Totals		31	22	2.0/24.0	1/8	1	1	4

SPECIAL TEAMS

<u>Player</u>	TT	FR	FF
Jamari Lattimore	1	0	0
Joe Thomas	1	0	0
Totals	2	0	0

TATISTICS

				Packers	OggO	nent	: RECEIVING
TOTAL FIRST DOWNS				351	-	330	Jordy Nelson
Rushing				119		116	James Jones
Passing				201		190	Jarrett Boykin
Penalty				31		24	Eddie Lacy
3rd Down: Made/Att				89/216	78	3/204	: Andrew Quarless
3rd Down Pct				41.2		38.2	Randall Cobb
4th Down: Made/Att				9/13	1	0/17	Jermichael Finley
4th Down Pct				69.2		58.8	John Kuhn
POSSESSION AVG				30:24	_	9:36	: James Starks
TOTAL NET YARDS				6404		5956	: Myles Wille
Avg. Per Game				400.3		372.3	Ryan Taylor
Total Plays				1074		1015	Johnathan Franklin
Avg. Per Play				6.0		5.9	Jeremy Ross
NET YARDS RUSHING				2136		2000	PACKERS
Avg. Per Game				133.5		25.0	OPPONENTS
Total Rushes				459		432	:
NET YARDS PASSING				4268		3956	LINTERGERALONG
Avg. Per Game				266.8		247.3	<u>INTERCEPTIONS</u>
Sacked/Yards Lost				45/270		1/238	Sam Shields
Gross Yards				4538		4194	Tramon Williams
Att./Completions				570/366	539	9/332	: Davon House
Completion Pct				64.2		61.6	A.J. Hawk
HAD INTERCEPTED				16		11	: Mike Neal
PUNTS/AVERAGE				64/44.6		42.8	: Jarrett Bush
Net Punting Avg				64/39.0	70	/35.6	PACKERS
PENALTIES/YARDS							
				86/801		/883	OPPONENTS
				86/801 19/9		/883 8/11	OPPONENTS
FUMBLES/BALL LOST TOUCHDOWNS				19/9 46		8/11 51	
FUMBLES/BALL LOST TOUCHDOWNS Rushing				19/9 46 17		8/11 51 16	PUNTING
FUMBLES/BALL LOST TOUCHDOWNS Rushing Passing		• • • • • • • • • • • • • • • • • • •		19/9 46 17 25		8/11 51 16 30	PUNTING Tim Masthay
FUMBLES/BALL LOST TOUCHDOWNS Rushing		• • • • • • • • • • • • • • • • • • •		19/9 46 17		8/11 51 16	PUNTING Tim MasthayPACKERS
FUMBLES/BALL LOST TOUCHDOWNS Rushing Passing Returns				19/9 46 17 25 4	1	8/11 51 16 30 5	PUNTING Tim Masthay
FUMBLES/BALL LOST FOUCHDOWNS Rushing Passing Returns CORE BY PERIODS	Q1	Q2	Q3	19/9 46 17 25 4	ОТ	8/11 51 16 30 5	PUNTING Tim Masthay PACKERS OPPONENTS
FUMBLES/BALL LOST FOUCHDOWNS Rushing Passing Returns CORE BY PERIODS ACKERS				19/9 46 17 25 4	1	8/11 51 16 30 5	PUNTING TIM Masthay PACKERS OPPONENTS PUNT RETURNS
FUMBLES/BALL LOST FOUCHDOWNS Rushing Passing Returns CORE BY PERIODS ACKERS	Q1 78	Q2 105	Q3 113	19/9 46 17 25 4 Q4 118	от 3	8/11 51 16 30 5 PTS 417	PUNTING Tim Masthay PACKERS OPPONENTS. PUNT RETURNS Micah Hyde
FUMBLES/BALL LOST FOUCHDOWNS Rushing Passing	Q1 78	Q2 105	Q3 113	19/9 46 17 25 4 Q4 118	от 3	8/11 51 16 30 5 PTS 417	PUNTING Tim Masthay PACKERS OPPONENTS PUNT RETURNS Micah Hyde Randall Cobb
FUMBLES/BALL LOST FOUCHDOWNS Rushing	Q1 78	Q2 105 103	Q3 113	19/9 46 17 25 4 Q4 118	OT 3 3 3	8/11 51 16 30 5 PTS 417	PUNTING Tim Masthay. PACKERS. OPPONENTS. PUNT RETURNS Micah Hyde. Randall Cobb Jeremy Ross.
FUMBLES/BALL LOST RUSHING	Q1 78 79	Q2 105 103	Q3 113 115	19/9 46 17 25 4 Q4 118 128	от 3	8/11 51 16 30 5 PTS 417 428	PUNTING Tim Masthay PACKERS OPPONENTS. PUNT RETURNS Micah Hyde Randall Cobb Jeremy Ross John Kuhn
Rushing Passing Returns PONENTS CORE BY PERIODS CORING ason Crosby. Idie Lacy	Q1 78 79 TD -Ru -Pa 0 0 0 0 11 11 0	Q2 105 103 - Rt 0 0	Q3 113 115	19/9 46 17 25 4 Q4 118 128	OT 3 3 8 0 0 0	8/11 51 16 30 5 PTS 417 428 PTS 141 66	PUNTING Tim Masthay PACKERS OPPONENTS PUNT RETURNS Micah Hyde Randall Cobb Jeremy Ross John Kuhn PACKERS
Rushing Passing Returns Persone Person	Q1 78 79 TD -Ru -Pa 0 0 0 0 11 11 0 8 0 8	Q2 105 103 -Rt 0 0	Q3 113 115	19/9 46 17 25 4 Q4 118 128	OT 3 3 3 S 0 0 0 0 0	8/11 51 16 30 5 PTS 417 428 PTS 141 66 48	PUNTING Tim Masthay PACKERS OPPONENTS. PUNT RETURNS Micah Hyde Randall Cobb Jeremy Ross John Kuhn
FUMBLES/BALL LOST FOUCHDOWNS Rushing	Q1 78 79 TD -Ru -Pa 0 0 0 0 11 11 0 8 0 8 8 4 0 3	Q2 105 103 -Rt 0 0 0 1	Q3 113 115	19/9 46 17 25 4 Q4 118 128	OT 3 3 3 S 0 0 0 0 0 0 0	8/11 51 16 30 5 PTS 417 428 PTS 141 66 48 24	PUNTING Tim Masthay PACKERS OPPONENTS. PUNT RETURNS Micah Hyde Randall Cobb Jeremy Ross John Kuhn PACKERS OPPONENTS.
FUMBLES/BALL LOST TOUCHDOWNS	Q1 78 79 TD -Ru -Pa 0 0 0 0 11 11 0 8 0 8 4 0 8 4 0 4	Q2 105 103 -Rt 0 0 0 1	Q3 113 115	19/9 46 17 25 4 Q4 118 128	OT 3 3 3 S 0 0 0 0 0 0 0 0 0 0 0 0 0 0 0 0	8/11 51 16 30 5 PTS 417 428 PTS 141 66 48 24 24	PUNTING Tim Masthay PACKERS OPPONENTS. PUNT RETURNS Micah Hyde Randall Cobb Jeremy Ross John Kuhn PACKERS OPPONENTS.
FUMBLES/BALL LOST FOUCHDOWNS Rushing	Q1 78 79 TD -Ru -Pa 0 0 0 0 11 11 0 8 0 8 4 0 3 4 0 3 4 0 4 4 3 1	Q2 105 103 -Rt 0 0 0 1 1 0 0 0	Q3 113 115	19/9 46 17 25 4 Q4 118 128	OT 3 3 3 S 0 0 0 0 0 0 0 0 0 0 0 0 0 0 0 0	8/11 51 16 30 5 PTS 417 428 PTS 141 66 48 24 24 24	PUNTING Tim Masthay PACKERS OPPONENTS PUNT RETURNS Micah Hyde Randall Cobb Jeremy Ross John Kuhn PACKERS
FUMBLES/BALL LOST TOUCHDOWNS Rushing Passing Returns CORE BY PERIODS ACKERS PPONENTS CORING ason Crosby ddie Lacy ordy Nelson arrett Boykin andall Cobb ames Starks armichael Finley	TD -Ru -Pa 0 0 0 0 11 11 0 8 0 8 4 0 3 4 0 4 4 3 0 3 3 0 3	Q2 105 103 -Rt 0 0 0 1 1 0 0 0 0 0	Q3 113 115	19/9 46 17 25 4 Q4 118 128	OT 3 3 3 S 0 0 0 0 0 0 0 0 0 0 0 0 0 0 0 0	8/11 51 16 30 5 PTS 417 428 PTS 141 66 48 24 24 24 18	PUNTING Tim Masthay PACKERS OPPONENTS. PUNT RETURNS Micah Hyde Randall Cobb Jeremy Ross John Kuhn PACKERS OPPONENTS. KICKOFF RETURNS
FUMBLES/BALL LOST TOUCHDOWNS Rushing Passing Returns CORE BY PERIODS ACKERS PPONENTS CORING ason Crosby ddie Lacy ordy Nelson urrett Boykin andall Cobb umes Starks ermichael Finley umes Jones	Q1 78 79 TD -Ru -Pa 0 0 0 0 11 11 0 8 0 8 4 0 3 4 0 3 4 0 4 4 3 1	Q2 105 103 -Rt 0 0 0 1 1 0 0 0	Q3 113 115	19/9 46 17 25 4 Q4 118 128	OT 3 3 3 S 0 0 0 0 0 0 0 0 0 0 0 0 0 0 0 0	8/11 51 16 30 5 PTS 417 428 PTS 141 66 48 24 24 24	PUNTING Tim Masthay. PACKERS OPPONENTS. PUNT RETURNS Micah Hyde Randall Cobb Jeremy Ross. John Kuhn PACKERS OPPONENTS. KICKOFF RETURNS Micah Hyde
FUMBLES/BALL LOST TOUCHDOWNS Rushing Passing Returns CORE BY PERIODS ACKERS PPONENTS CORING ason Crosby ddie Lacy ordy Nelson urrett Boykin andall Cobb umes Starks ermichael Finley umes Jones ndrew Quarless	TD -Ru -Pa 0 0 0 0 11 11 0 8 0 8 4 0 4 4 3 1 3 0 3 3 0 3	Q2 105 103 -Rt 0 0 0 1 0 0 0 0 0 0 0 0 0 0 0 0 0 0 0	Q3 113 115	19/9 46 17 25 4 Q4 118 128	OT 3 3 3 S 0 0 0 0 0 0 0 0 0 0 0 0 0 0 0 0	PTS 417 428 PTS 141 66 48 24 24 24 18 18	PUNTING Tim Masthay PACKERS OPPONENTS. PUNT RETURNS Micah Hyde Randall Cobb Jeremy Ross. John Kuhn PACKERS OPPONENTS. KICKOFF RETURNS Micah Hyde Jeremy Ross.
FUMBLES/BALL LOST TOUCHDOWNS Rushing Passing Returns CORE BY PERIODS ACKERS PPONENTS CORING ason Crosby didie Lacy ordy Nelson urrett Boykin andall Cobb urest Starks rrmichael Finley umes Jones drew Quarless andon Bostick organ Burnett	TD -Ru -Pa 0 0 0 0 11 11 0 0	-Rt 0 0 0 1 0 0 0 0 0 1 1	Q3 113 115	19/9 46 17 25 4 Q4 118 128	OT 3 3 3 S 0 0 0 0 0 0 0 0 0 0 0 0 0 0 0 0	PTS 417 428 PTS 141 648 24 24 18 18 12 66	PUNTING Tim Masthay. PACKERS OPPONENTS. PUNT RETURNS Micah Hyde Randall Cobb Jeremy Ross. John Kuhn PACKERS OPPONENTS. KICKOFF RETURNS Micah Hyde Jeremy Ross Johnathan Franklin
FUMBLES/BALL LOST. TOUCHDOWNS. Rushing. Passing Returns. CORE BY PERIODS ACKERS PPONENTS CORING ason Crosby. ddie Lacy ordy Nelson. urrett Boykin andall Cobb umes Starks ermichael Finley umes Jones. ndrew Quarless. andon Bostick organ Burnett. bhnathan Franklin.	TD -Ru -Pa 0 0 0 0 11 11 0 8 0 8 4 0 4 4 3 1 3 0 3 2 0 2 1 0 1 1 0 0 1 1 0 0	-Rt 0 0 0 0 0 0 0 0 0 0 0 0 0 0 0 0 0 0 0	Q3 113 115	19/9 46 17 25 4 Q4 118 128	OT 3 3 3 S 0 0 0 0 0 0 0 0 0 0 0 0 0 0 0 0	PTS 417 428 PTS 141 66 48 24 24 24 18 18 12 6 6 6	PUNTING Tim Masthay PACKERS OPPONENTS. PUNT RETURNS Micah Hyde Randall Cobb Jeremy Ross John Kuhn PACKERS OPPONENTS. KICKOFF RETURNS Micah Hyde Jeremy Ross Johnathan Franklin John Kuhn
Rushing Rushing Passing Returns CORE BY PERIODS ACKERS PPONENTS CORING Iason Crosby ddie Lacy ordy Nelson arrett Boykin andall Cobb ames Starks ermichael Finley ames Jones ndrew Quarless randon Bostick lorgan Burnett bhnathan Franklin licah Hyde	TD -Ru -Pa 0 0 0 0 11 11 0 8 0 8 4 0 4 4 3 1 3 0 3 3 0 3 3 0 3 2 0 2 1 0 1 1 0 0 1 1 0 0	-Rt 0 0 0 0 0 0 0 0 0 0 0 1 1 0 0 1	Q3 113 115	19/9 46 17 25 4 Q4 118 128	OT 3 3 3 S 0 0 0 0 0 0 0 0 0 0 0 0 0 0 0 0	8/11 51 16 30 5 PTS 417 428 PTS 141 66 48 24 24 24 18 12 6 6 6 6	PUNTING Tim Masthay PACKERS OPPONENTS. PUNT RETURNS Micah Hyde Randall Cobb Jeremy Ross John Kuhn PACKERS OPPONENTS. KICKOFF RETURNS Micah Hyde Jeremy Ross Johnathan Franklin John Kuhn Chris Banjo
FUMBLES/BALL LOST. TOUCHDOWNS. Rushing Passing Returns GORE BY PERIODS ACKERS PPONENTS CORING Lason Crosby ddie Lacy ordy Nelson. arrett Boykin andall Cobb ames Starks ermichael Finley ames Jones. ndrew Quarless. randon Bostick lorgan Burnett. obnathan Franklin liciah Hyde. LD. Jennings.	TD -Ru -Pa 0 0 0 0 11 11 0 0 8 0 8 4 0 3 4 0 4 4 3 0 3 3 0 3 2 0 0 3 1 0 1 1 0 0 1 1 0 0	-Rt 0 0 0 1 1 0 0 0 0 1 1 0 1 1 1	Q3 113 115	19/9 46 17 25 4 Q4 118 128	OT 3 3 3 S 0 0 0 0 0 0 0 0 0 0 0 0 0 0 0 0	PTS 141 66 66 66 66 6	PUNTING Tim Masthay. PACKERS OPPONENTS. PUNT RETURNS Micah Hyde Randall Cobb Jeremy Ross John Kuhn PACKERS OPPONENTS. KICKOFF RETURNS Micah Hyde Jeremy Ross Johnathan Franklin John Kuhn Chris Banjo Kahill Bell
Rushing Passing Returns CORE BY PERIODS ACKERS PPONENTS CORING Lason Crosby. ddie Lacy ordy Nelson. Arrett Boykin andall Cobb ames Starks ermichael Finley ames Jones. ndrew Quarless. randon Bostick lorgan Burnett. ohnathan Franklin licah Hyde. LD. Jennings. ohn Kuhn	TD -Ru -Pa 0 0 0 0 11 11 0 8 0 8 4 0 3 4 0 4 4 3 1 3 0 3 3 0 3 2 0 2 1 0 1 1 0 0 1 1 0 0 1 1 0 0 1 1 0 0	-Rt 0 0 0 0 1 0 0 0 0 1 1 0 0 0 1 1 0 0 0 0 1 1 0 0 0 0 1 1 0	Q3 113 115	19/9 46 17 25 4 Q4 118 128	OT 3 3 3 S 0 0 0 0 0 0 0 0 0 0 0 0 0 0 0 0	PTS 417 428 PTS 141 648 24 24 24 18 18 12 66 66 66 66	PUNTING Tim Masthay. PACKERS OPPONENTS. PUNT RETURNS Micah Hyde Randall Cobb Jeremy Ross. John Kuhn PACKERS OPPONENTS. KICKOFF RETURNS Micah Hyde Jeremy Ross. Johnathan Franklin John Kuhn Chris Banjo Kahill Bell Randall Cobb
FUMBLES/BALL LOST. TOUCHDOWNS. Rushing. Passing Returns. CORE BY PERIODS ACKERS PPONENTS CORING Lason Crosby. ddie Lacy ordy Nelson. Litrett Boykin andall Cobb Limes Starks Limes Jones. Lindraw Quarless. Lindra	TD -Ru -Pa 0 0 0 0 11 11 0 8 0 8 4 0 4 4 3 1 3 0 3 2 0 2 1 0 1 1 0 0 1 1 0 0 1 1 0 0 1 1 0 0	-Rt 0 0 0 1 1 0 0 0 0 1 1 0 1 1 1	Q3 113 115 K-PAT 42/42	19/9 46 17 25 4 Q4 118 128 FG 33/37	OT 3 3 3 S 0 0 0 0 0 0 0 0 0 0 0 0 0 0 0 0	PTS 417 428 PTS 141 66 48 24 24 24 18 12 6 6 6 6 6 6	PUNTING Tim Masthay. PACKERS OPPONENTS. PUNT RETURNS Micah Hyde Randall Cobb Jeremy Ross. John Kuhn PACKERS OPPONENTS. KICKOFF RETURNS Micah Hyde Jeremy Ross. Johnathan Franklin John Kuhn Chris Banjo Kahill Bell Randall Cobb Michael Hill
FUMBLES/BALL LOST. FOUCHDOWNS. Rushing Passing Returns CORE BY PERIODS ACKERS PPONENTS CORING ASON Crosby. Idie Lacy Irrett Boykin Andall Cobb Imes Starks Irrett Boykin Andere Quarless. Andrew Quarless. Andrew Quarless. Andrew Duarless. Andrew Quarless. ACKERS	TD -Ru -Pa 0 0 0 0 11 11 0 8 0 8 4 0 3 4 0 4 4 3 1 3 0 3 3 0 3 2 0 2 1 0 1 1 0 0 1 1 0 0 1 1 0 0 1 1 0 0	-Rt 0 0 0 0 0 0 0 0 0 0 0 1 1 0 0 0 0 1 1 0	Q3 113 115	19/9 46 17 25 4 Q4 118 128	OT 3 3 3 S 0 0 0 0 0 0 0 0 0 0 0 0 0 0 0 0	PTS 417 428 PTS 141 648 24 24 24 18 18 12 66 66 66 66	PUNTING Tim Masthay PACKERS OPPONENTS. PUNT RETURNS Micah Hyde Randall Cobb Jeremy Ross John Kuhn PACKERS OPPONENTS. KICKOFF RETURNS Micah Hyde Jeremy Ross Johnathan Franklin John Kuhn Chris Banjo Kahlil Bell Randall Cobb Michael Hill Jake Stoneburner
FUMBLES/BALL LOST. TOUCHDOWNS. Rushing Passing Returns. CORE BY PERIODS ACKERS PPONENTS CORING ASSON Crosby didie Lacy ordy Nelson. Arrett Boykin Andall Cobb Amees Starks Arrmichael Finley Ames Jones. Andrew Quarless. Arandon Bostick Alorgan Burnett. Abnathan Franklin Liicah Hyde. D. Jennings ACKERS PPONENTS	TD -Ru -Pa 0 0 0 0 11 11 0 8 0 8 4 0 3 4 0 4 4 3 0 3 3 0 3 2 0 2 1 0 1 1 0 0 1 1 0 0 1 1 0 0 1 1 0 0 1 1 0 0 4 1 7 25 51 16 30	-Rt 0 0 0 0 1 1 0 0 0 0 1 1 0 0 0 4 5 5	Q3 113 115 K-PAT 42/42 42/42	19/9 46 17 25 4 Q4 118 128 FG 33/37	OT 3 3 3 S 0 0 0 0 0 0 0 0 0 0 0 0 0 0 0 0	PTS 417 428 PTS 1417 666 48 24 24 24 18 18 12 666 666 666 666 666 666 666 666 6417	PUNTING Tim Masthay PACKERS OPPONENTS. PUNT RETURNS Micah Hyde Randall Cobb Jeremy Ross John Kuhn PACKERS OPPONENTS. KICKOFF RETURNS Micah Hyde Jeremy Ross Johnathan Franklin John Kuhn Chris Banjo Kahlil Bell Randall Cobb Michael Hill Jake Stoneburner PACKERS
FUMBLES/BALL LOST TOUCHDOWNS Rushing Passing Returns CORE BY PERIODS ACKERS PPONENTS CORING Lason Crosby ddie Lacy ordy Nelson arrett Boykin andall Cobb Immes Starks Immes Jones andrew Quarless randon Bostick organ Burnett ohnathan Franklin licah Hyde D. Jennings ohn Kuhn cott Tolzien ACKERS PPONENTS PP Conversions: Packer	TD -Ru -Pa 0 0 0 0 11 11 0 8 0 8 4 0 4 4 3 1 3 0 3 2 0 2 1 0 1 1 0 0 1 1 0 0 1 1 0 0 1 1 0 0 4 6 17 25 51 16 30 s 0-4, Opport	Q2 105 103 Rt 0 0 0 0 0 0 0 0 0 0 0 0 0 0 0 0 0 0	Q3 113 115 K-PAT 42/42 42/42 48/49	19/9 46 17 25 4 Q4 118 128 FG 33/37	OT 3 3 3 S 0 0 0 0 0 0 0 0 0 0 0 0 0 0 0 0	PTS 417 428 PTS 141 66 48 24 24 24 18 12 6 6 6 6 6 417 428	PUNTING Tim Masthay PACKERS OPPONENTS. PUNT RETURNS Micah Hyde Randall Cobb Jeremy Ross John Kuhn PACKERS OPPONENTS. KICKOFF RETURNS Micah Hyde Jeremy Ross Johnathan Franklin John Kuhn Chris Banjo Kahlil Bell Randall Cobb Michael Hill Jake Stoneburner PACKERS OPPONENTS.
FUMBLES/BALL LOST. TOUCHDOWNS. Rushing Passing Returns CORE BY PERIODS ACKERS PPONENTS CORING ASON Crosby. Iddie Lacy Iddie Lacy Irrett Boykin Andall Cobb Imes Starks Irrett Boykin Index Jones Indrew Quarless. Irrandon Bostick Irrett Boykin Irrett Boy	TD -Ru -Pa 0 0 0 0 11 11 0 0 8 0 8 4 0 3 4 0 4 3 1 3 0 3 2 0 2 1 0 1 1 0 0 1 0 0 1 0 0 1 0 0 0 1 0 0 0	Q2 105 103 - Rt 0 0 0 1 1 0 0 0 0 1 1 0 0 0 4 5 5 enerts 0-2	Q3 113 115 K-PAT 42/42 48/49	19/9 46 17 25 4 Q4 118 128 FG 33/37	OT 3 3 3 S 0 0 0 0 0 0 0 0 0 0 0 0 0 0 0 0	PTS 417 428 PTS 1417 666 48 24 24 24 24 18 18 12 6 6 6 6 6 6 6 6 6 6 6 6 6 6 6 6 6 6	PUNTING Tim Masthay PACKERS OPPONENTS. PUNT RETURNS Micah Hyde Randall Cobb Jeremy Ross John Kuhn PACKERS OPPONENTS. KICKOFF RETURNS Micah Hyde Jeremy Ross Johnathan Franklin John Kuhn Chris Banjo Kahlil Bell Randall Cobb Michael Hill Jake Stoneburner PACKERS OPPONENTS. FIELD GOALS
FUMBLES/BALL LOST. TOUCHDOWNS. Rushing Passing Returns. CORE BY PERIODS ACKERS PPONENTS CORING ASSON Crosby didie Lacy ordy Nelson. Arrett Boykin Andall Cobb Amees Starks Arrmichael Finley Ames Jones. Andrew Quarless. Arandon Bostick Alorgan Burnett. Abnathan Franklin Liicah Hyde. D. Jennings ACKERS PPONENTS	TD -Ru -Pa 0 0 0 0 11 11 0 8 0 8 4 0 3 4 0 4 4 3 0 3 2 0 2 1 0 1 1 0 0 1 1 0 0 1 1 0 0 1 1 0 0 1 1 0 0 1 1 0 0 1 1 0 0 1 1 0 0 1 1 0 0 1 1 0 0 1 1 0 0 1 1 0 0 1 1 0 0 1 1 0 0 1 1 0 0 1 1 0 0 1 1 1 0 1 1 0 0 1 1 1 1	Q2 105 103 -Rt 0 0 0 1 1 0 0 0 0 1 1 0 0 4 5 seents 0-2 5, A.J. Ha ams 2.5,	Q3 113 115 K-PAT 42/42 48/49 wwk 5, Mike Jamari Latti	19/9 46 17 25 4 Q4 118 128 FG 33/37	OT 3 3 3 S 0 0 0 0 0 0 0 0 0 0 0 0 0 0 0 0	PTS 417 428 PTS 141 66 66 66 66 66 66 66 66 66 67 428	PUNTING Tim Masthay PACKERS OPPONENTS. PUNT RETURNS Micah Hyde. Randall Cobb Jeremy Ross John Kuhn PACKERS OPPONENTS. KICKOFF RETURNS Micah Hyde Jeremy Ross Johnathan Franklin John Kuhn Chris Banjo Kahlil Bell Randall Cobb Michael Hill Jake Stoneburner PACKERS OPPONENTS.

RUSHING	No	Yds	Avg	Long	TD
Eddie Lacy	284	1178	4.1	60	11
James Starks	89	493	5.5	41	3
Aaron Rodgers	30	120	4.0	18	0
Johnathan Franklin	19	107	5.6	51	1
Randall Cobb	4	78	19.5	67	0
Matt Flynn	17	61	3.6	17	0
Scott Tolzien	5	55	11.0	19	1
John Kuhn	10	38	3.8	12	1
M.D. Jennings	1	6	6.0	6	0
PACKERS	459	2136	4.7	67	17
OPPONENTS	432	2000	4.6	41	16

F	AR-SLASUN STATIST	1105	•				
	RECEIVING Jordy Nelson. James Jones. Jarrett Boykin Eddie Lacy Andrew Quarless. Randall Cobb Jermichael Finley John Kuhn James Starks Myles White Brandon Bostick Ryan Taylor.		No 85 59 49 35 32 31 25 13 10 9 7 6	Yds 1314 817 681 257 312 433 300 81 89 66 120 30	Avg 15.5 13.8 13.9 7.3 9.8 14.0 12.0 6.2 8.9 7.3 17.1 5.0	Long 76t 83t 52 34 22 48t 52 20 23 15 26 8	TD 8 3 3 0 2 4 4 3 0 1 0 1 0 1 0
	Johnathan Franklin		4 1 366 332	30 8 4538 4194	7.5 8.0 12.4 12.6	10 8 83t 67	0 0 25 30
	INTERCEPTIONS Sam Shields Tramon Williams. Davon House A.J. Hawk Mike Neal Jarrett Bush PACKERS OPPONENTS.		No 4 3 1 1 1 1 11 16	Yds 3 10 11 7 5 0 36 279	0.8 3.3 11.0 7.0 5.0 0.0 3.3 17.4	7 10 11 7 5 0 11 76	7D 0 0 0 0 0 0 0 0 3
	PUNTING No Tim Masthay 64 PACKERS 64 OPPONENTS 70	Yds 2854 2854 2994	44.6 44.6	39.0 39.0	TB I 5 5 8	n 20 LG 22 62 22 62 25 61	0 0 1
	PUNT RETURNS Micah Hyde Randall Cobb Jeremy Ross John Kuhn PACKERS OPPONENTS	24 3 2 1 30 20	FC 14 5 2 0 21 19	Yds 296 23 20 0 339 261	Avg 12.3 7.7 10.0 0.0 11.3 13.1	93t 16 11 0 93t 49	TD 1 0 0 1 1 0 1 0
	KICKOFF RETURNS Micah Hyde. Jeremy Ross. Johnathan Franklin John Kuhn Chris Banjo Kahlil Bell Randall Cobb Michael Hill Jake Stoneburner PACKERS OPPONENTS		No 22 6 4 2 1 1 1 1 1 39 61	Yds 531 75 82 40 12 22 10 19 0 791 1583	Avg 24.1 12.5 20.5 20.0 12.0 22.0 10.0 19.0 0.0 20.3 26.0	Long 70 21 26 21 12 22 10 19 0 70 109t	TD 0 0 0 0 0 0 0 0 0 0 0 1
:	FIELD GOALS	1-19	20-2	29 3	0-39	40-49	50+

0/0 7/8 Crosby: () (286) (41G, 19G, 26G) (26G, 52G, 31G, 42G, 45G) (45G, 44N, 31G, 50G, 31G) (26G, 52N) (30G, 20G, 45G) (30G, 23G) (53N, 42N, 26G, 35G) (24G, 57G) (27G, 20G) (54G) (40G, 33G, 25G) (57G) (22G) (33G, 27G) Opponents: (48N, 27G, 33G) (50N) (52N) (53G) (23G) (46G, 44G) (36G) (24G, 27G) (39N, 25G, 41G) (40G, 28G) (36G, 47G, 29G, 35G) (27G, 31N) (52N) (47G, 23G, 43G, 50G, 50G) (31G) ()

1/1

1/1

13/13

13/13

9/9

8/8

8/8

5/7

6/8

6/8

5/7

5/7

3/6

PASSING	Att	Cmp	Yds	Cmp%	Yds/Att	TD	TD%	Int	Int%	Long	Sack/Lost	Rating
Aaron Rodgers	290	193	2536	66.6	8.74	17	5.9	6	2.1	83t	21/117	104.9
Matt Flynn	166	102	1146	61.4	6.90	7	4.2	4	2.4	56	17/102	86.1
Scott Tolzien	90	55	717	61.1	7.97	1	1.1	5	5.6	52	3/26	66.8
Seneca Wallace	24	16	139	66.7	5.79	0	0.0	1	4.2	17	4/25	64.4
PACKERS	570	366	4538	64.2	7.96	25	4.4	16	2.8	83t	45/270	91.7
OPPONENTS	539	332	4194	61.6	7.78	30	5.6	11	2.0	67	44/238	95.9



2013 REGULAR-SEASON DEFENSIVE STATISTICS

Official totals - based on coaches' film review, through Dec. 29 at Chicago

Player	Total Tackles	Solo	Asst	Sacks/ Yards	Int/ Yards	Fum Rec	For Fum	Pass Def
A.J. Hawk		112	41	5.0/20.0	<u>1 ai us</u> 1/7	<u>nec</u> 1	<u>ruiii</u> 1	<u>Dei</u>
Morgan Burnett		77	29	0.0/0.0	0/0	3	0	9
Brad Jones		73	25	3.0/20.0	0/0	1	1	2
Tramon Williams		68	23	2.5/16.5	3/10	2	2	14
M.D. Jennings		60	19	1.0/4.0	0/0	1	0	
Sam Shields		57	7	0.0/0.0	4/3	0	0	25
Mike Neal	61	39	22	5.0/17.0	1/5	0	1	1
Micah Hyde		38	16	1.0/10.0	0/0	0	1	4
Clay Matthews	50	30	20	7.5/50.5	0/0	0	3	3
Ryan Pickett		18	29	0.0/0.0	0/0	0	0	3
Nick Perry		22	20	4.0/29.0	0/0	0	3	
Jamari Lattimore		31	7	2.0/2.0	0/0	0	1	0
Johnny Jolly		16	22	1.0/2.0	0/0	1	0	1
Mike Daniels	37	22	15	6.5/43.5	0/0	0	0	0
B.J. Raji		14	22	0.0/0.0	0/0	0	0	0
Andy Mulumba		17	17	1.0/2.0	0/0	1	0	0
Davon House	32	26	6	1.0/6.0	1/11	0	0	13
Datone Jones	19	10	9	3.5/15.5	0/0	1	0	0
Nate Palmer	18	12	6	0.0/0.0	0/0	0	0	0
Jerron McMillian	17	14	3	0.0/0.0	0/0	0	0	1
Chris Banjo		12	3	0.0/0.0	0/0	0	0	1
Sean Richardson	12	10	2	0.0/0.0	0/0	0	0	1
Casey Hayward	12	7	5	0.0/0.0	0/0	0	0	1
C.J. Wilson		5	6	0.0/0.0	0/0	0	0	0
Jarrett Bush	10	7	3	0.0/0.0	1/0	0	0	5
Josh Boyd		4	4	0.0/0.0	0/0	0	0	0
Robert Francois	2	0	2	0.0/0.0	0/0	0	0	0
Jerel Worthy	1_	1_	0	0.0/0.0	0/0	0	0	0
Totals	1,185	802	383	44.0/238.0	11/36	11	13	92

SPECIAL TEAMS

Dlaver	TT	ED	
Player	<u>TT</u>	FR	<u>FF</u>
Davon House	12	0	0
Chris Banjo	10	0	0
Micah Hyde	8	0	0
Brandon Bostick	7	0	0
Jarrett Bush	7	0	1
Victor Aiyewa	5	0	0
Jamari Lattimore	5	0	0
Andy Mulumba	5	0	0
M.D. Jennings	5	0	0
Ryan Taylor	5	0	0
John Kuhn		0	0
Jerron McMillian	4	0	0
Sean Richardson		0	0
Sam Barrington		0	0
Morgan Burnett	3	0	0
Tim Masthay	3	0	0
Robert François	2	0	1
Johnathan Franklin		0	0
Kahlil Bell	2	0	0
Chris Harper	2	0	0
Jarrett Boykin		0	0
Mason Crosby		0	0
Brett Goode		0	0
James Nixon		0	0
Nate Palmer		0	0
Jake Stoneburner	1	0	0
Totals	105	0	2

DEFENSIVE SCORING

	Int Fum				
Player	TD	Ret	Ret	Safeties	
Morgan Burnett	1	0	1	0	
M.D. Jennings	1	0	1	0	
Totals	2	0	2	0	

Defensive touchdowns (2):

Burnett — 1-yard fumble return at Detroit (11/28)

Jennings — 24-yard fumble return at Cincinnati (9/22)

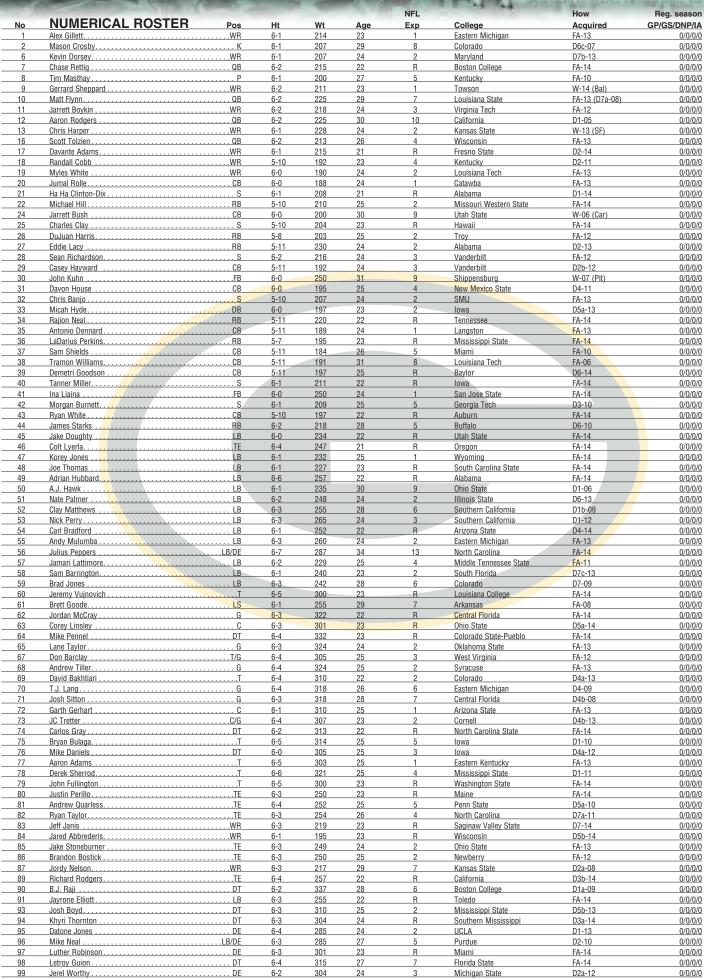
MISCELLANEOUS TACKLES

<u>Player</u>	Tackles
T.J. Lang	. 3
Brandon Bostick	. 2
Jarrett Boykin	
Randall Cobb	
Eddie Lacy	
Andrew Quarless	
Jermichael Finley	
Matt Flynn	
John Kuhn	
Jordy Nelson	
Totals	17

THE DOPE SHEET TYPE

	1000	-	Sept.	-	Section 1999	NFL		
No	ALPHABETICAL ROSTER		Ht	Wt	Birthdate	Exp	College	High School Hometown
<u>84</u> 77	Abbrederis, Jared		6-1 6-5	195 303	12/17/90 5/16/89	R 1	Wisconsin Eastern Kentucky	Wautoma, Wis. Greenacres, Fla.
17	Adams, Davante		6-1	215	12/24/92	R	Fresno State	Palo Alto, Calif.
69	Bakhtiari, David		6-4	310	9/30/91	2	Colorado	San Mateo, Calif.
32	Banjo, Chris	S	5-10	207	2/26/90	2	SMU	Sugar Land, Texas
67	Barclay, Don		6-4	305	4/18/89	3	West Virginia	Harmony, Pa.
<u>58</u> 86	Barrington, Sam		6-1 6-3	240 250	10/5/90 5/3/89	<u>2</u> 2	South Florida Newberry	<u>Jacksonville, Fla.</u> Florence, S.C.
93	Boyd, Josh		6-3	310	8/3/89	2	Mississippi State	Philadelphia, Miss.
11	Boykin, Jarrett		6-2	218	11/4/89	3	Virginia Tech	Matthews, N.C.
54	Bradford, Carl		6-1	252	8/15/92	R	Arizona State	Norco, Calif.
75	Bulaga, Bryan		6-5	314	3/21/89	5	Iowa	Woodstock, III.
42	Burnett, Morgan		6-1	209	1/13/89	5	Georgia Tech	College Park, Ga.
24 25	Bush, JarrettClay, Charles		6-0 5-10	200 204	5/21/84 5/15/91	9 R	<u>Utah State</u> Hawai'i	<u>Vacaville, Calif.</u> Hilo, Hawaii
21	Clinton-Dix, Ha Ha		6-1	208	12/21/92	R	Alabama	Orlando, Fla.
18	Cobb, Randall		5-10	192	8/22/90	4	Kentucky	Alcoa, Tenn.
2	Crosby, Mason		6-1	207	9/3/84	8	Colorado	Georgetown, Texas
76	Daniels, Mike		6-0	305	5/5/89	3	lowa	Blackwood, N.J.
<u>35</u>	Dennard, Antonio		<u>5-11</u> 6-1	189 207	12/20/89 2/23/90	1 2	Langston Maryland	<u>Frisco, Texas</u> Forestville, Md.
45	Doughty, Jake.		6-0	234	8/17/91	R	Utah State	Draper, Utah
91	Elliott, Jayrone		6-3	255	11/11/91	R	Toledo	Cleveland, Ohio
10	Flynn, Matt		6-2	225	6/20/85	7	Louisiana State	Tyler, Texas
79	Fullington, John		6-5	300	5/30/91	R	Washington State	Belfair, Wash.
<u>72</u> 1	Gerhart, GarthGillett, Alex		6-1 6-1	310 214	10/21/88 5/17/91	1 1	Arizona State Eastern Michigan	Norco, Calif. Clyde, Ohio
61	Goode, Brett		6-1	255	11/2/84	7	Arkansas	Fort Smith, Ark.
39	Goodson, Demetri.		5-11	197	6/11/89	Ř	Baylor	Spring, Texas
74	Gray, Carlos		6-2	313	6/30/92	R	North Carolina State	Pinson, Ala.
98	Guion, Letroy		6-4	315	6/21/87	7	Florida State	Starke, Fla.
13 26	Harper, Chris		6-1 5-8	228 203	9/10/89 9/3/88	2	Kansas State Troy	Wichita, Kan. Brooksville, Fla.
50	Hawk, A.J		6-1	235	1/6/84	9	Ohio State	Centerville, Ohio
29	Hayward, Casey		5-11	192	9/9/89	3	Vanderbilt	Perry, Ga.
22	Hill, Michael	RB	5-10	210	8/14/89	2	Missouri Western State	St. Joseph, Mo.
31	House, Davon		6-0	195	7/10/89	4	New Mexico State	Palmdale, Calif.
49	Hubbard, Adrian		6-6	257	2/27/92	R 2	Alabama	Norcross, Ga.
<u>33</u> 83	Hyde, Micah		6-0 6-3	197 219	12/31/90 6/24/91	R	lowa Saginaw Valley State	Fostoria, Ohio Tawas City, Mich.
59	Jones, Brad.		6-3	242	4/1/86	6	Colorado	East Lansing, Mich.
95	Jones, Datone		6-4	285	7/24/90	2	UCLA	Compton, Calif.
47	Jones, Korey <mark></mark>		6-1	232	4/4/89	11	Wyoming	Fort Collins, Colo
30	Kuhn, John		6-0	250	9/9/82	9	Shippensburg	York, Pa.
<u>27</u> 70	Lacy, Eddie		5-11 6-4	230 318	6/2/90 9/20/87	6	Alabama Eastern Michigan	Geismar, La. Birmingham, Mich.
57	Lattimore, Jamari		6-2	229	10/6/88	4	Middle Tennessee State	Hialeah, Fla.
41	Liaina, Ina		6-0	250	1/3/90	1	San Jose State	Oxnard, Calif.
63	Linsley, Corey		6-3	301	7/27/91	R	Ohio State	Boardman, Ohio
46	Lyerla, Colt		6-4	247	11/13/92	R	Oregon	Hillsboro, Ore.
<u>8</u> 52	Masthay, Tim		6-1 6-3	200 255	3/16/87 5/14/86	<u>5</u>	Kentucky	<u>Murray, Ky.</u> Agoura Hills, Calif.
62	Matthews, Clay		6-3	322	5/31/92	R	Southern California Central Florida	Agoura Hills, Galli. Miami, Fla.
40	Miller, Tanner		6-1	211	12/15/91	R	lowa	Wellman, Iowa
55	Mulumba, Andy	LB	6-3	260	1/31/90	2	Eastern Michigan	Montreal, Quebec
96	Neal, Mike	.LB/DE	6-3	285	6/26/87	5	Purdue	Merrillville, Ind.
34	Neal, Rajion.		5-11	220	3/28/92	R	Tennessee	Tyrone, Ga.
87 51	Nelson, Jordy Palmer, Nate		6-3 6-2	217 248	5/31/85 9/23/89		Kansas State Illinois State	Riley, Kan. Chicago, III.
64	Pennel, Mike		6-4	332	5/9/91	R	Colorado State-Pueblo	Aurora, Colo.
56	Peppers, Julius		6-7	287	1/18/80	13	North Carolina	Bailey, N.C.
80	Perillo, Justin		6-3	250	1/5/91	R	Maine	Wilmington, Del.
36	Perkins, LaDarius		5-7	195	9/18/90	R	Mississippi State	Greenville, Miss.
<u>53</u> 81	Perry, Nick		6-3 6-4	265 252	4/12/90 10/6/88	<u>3</u> 5	Southern California Penn State	<u>Detroit, Mich.</u> Uniondale, N.Y.
90	Raji, B.J.		6-2	337	7/11/86	6	Boston College	Washington Township, N.J.
7	Rettig, Chase.		6-2	215	9/26/91	R	Boston College	San Clemente, Calif.
28	Richardson, Sean		6-2	216	1/21/90	3	Vanderbilt	Linden, Ala.
97	Robinson, Luther		6-3	301	2/24/91	R	Miami	Fort Pierce, Fla.
12	Rodgers, Aaron		6-2	225	12/2/83	<u>10</u>	California	Chico, Calif.
89 20	Rodgers, Richard		6-4 6-0	257 188	1/22/92 5/28/90	<u>R</u> 1	California Catawba	Shrewsbury, Mass. Wilson, N.C.
9	Sheppard, Gerrard		6-2	211	11/16/90	1	Towson	Owings Mills, Md.
78	Sherrod, Derek		6-6	321	4/23/89	4	Mississippi State	Columbus, Miss.
37	Shields, Sam		5-11	184	12/8/87	5	Miami	Sarasota, Fla.
71	Sitton, Josh		6-3	318	6/16/86	7	Central Florida	Pensacola, Fla.
<u>44</u> 85	Starks, James		6-2 6-3	218 249	2/25/86 8/25/89	<u>5</u>	Buffalo Ohio State	<u>Niagara Falls, N.Y.</u> Dublin, Ohio
65	Taylor, Lane		6-3	324	11/22/89	2	Onio State Oklahoma State	Arlington, Texas
82	Taylor, Ryan		6-3	254	11/16/87	4	North Carolina	Winston-Salem, N.C.
48	Thomas, Joe	LB	6-1	227	5/6/91	R	South Carolina State	Blackville, S.C.
94	Thornton, Khyri.		6-3	304	11/21/89	R	Southern Mississippi	Panama City, Fla.
68	Tiller, Andrew		6-4	324	3/13/89	2	Syracuse	Central Islip, NY
<u>16</u> 73	Tolzien, Scott		6-2 6-4	213 307	9/4/87 2/12/91	<u>4</u> 2	Wisconsin Cornell	Palatine, III. Akron, N.Y.
60	Vujnovich, Jeremy		6-5	300	10/12/90	R	Louisiana College	Belle Chasse, La.
19	White, Myles		6-0	190	3/30/90	2	Louisiana Tech	Livonia, Mich.
43	White, Ryan	CB	5-10	197	1/22/92	R	Auburn	Tallahassee, Fla.
38	Williams, Tramon		5-11	191	3/16/83	8	Louisiana Tech	Napoleonville, La.
99	Worthy, Jerel	DE	6-2	308	4/26/90	3	Michigan State	<u>Huber Heights, Ohio</u>

THE DOPE SHEET



ROSTER BY POSITION

QUARTERBACK (4/2)

Matt Flynn Chase Rettig Aaron Rodgers Scott Tolzien

FULLBACK (2/1)

John Kuhn Ina Liaina

RUNNING BACK (6/3)

DuJuan Harris Michael Hill Eddie Lacv Rajion Neal LaDarius Perkins James Starks

WIDE RECEIVER (11/5)

Jared Abbrederis Davante Adams Jarrett Boykin Randall Cobb Kevin Dorsev Alex Gillett Chris Harper Jeff Janis Jordy Nelson Gerrard Sheppard Myles White

TIGHT END (7/4)

Brandon Bostick Colt Lyerla Justin Perillo Andrew Quarless Richard Rodgers Jake Stoneburner Ryan Taylor

OFFENSIVE LINE (15/8)

Aaron Adams David Bakhtiari Don Barclay Bryan Bulaga John Fullington Garth Gerhart T.J. Lang Corey Linsley Jordan McCray Derek Sherrod Josh Sitton Lane Taylor Andrew Tiller JC Tretter Jeremy Vujnovich

DEFENSIVE LINE (10/8)

Josh Bovd Mike Daniels Carlos Grav Letroy Guion Datone Jones Mike Pennel B.J. Raii Luther Robinson Khyri Thornton Jerel Worthy

Rookies and first-year players are underlined

The first number lists how many players are currently on the roster at that position, while the second indicates how many players at that position were on the Packers' opening-day roster in 2013.

LINEBACKER (16/9)

Sam Barrington Carl Bradford Jake Doughty Jayrone Elliott A.J. Hawk Adrian Hubbard **Brad Jones** Korev Jones Jamari Lattimore Clay Matthews Andy Mulumba Mike Neal (also DE) Nate Palmer Julius Peppers (also DE) Nick Perry Joe Thomas

CORNERBACK (9/6)

Jarrett Bush Antonio Dennard Demetri Goodson Casey Hayward Davon House Jumal Rolle Sam Shields Rvan White Tramon Williams

SAFETY (7/4)

Chris Banio Morgan Burnett Charles Clay Ha Ha Clinton-Dix Micah Hyde (also CB) Tanner Miller Sean Richardson

SPECIALIST (3/3)

Mason Crosby Brett Goode Tim Masthav

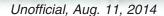
PRONUNCIATION GUIDE

PLAYERS				
Jared Abbrederi	S			ab-bruh-DAIR-is
David Bakhtiari				bock-tee-R-ee
				BAR-clay
Bryan Bulaga				buh-LAH-guh
Antonio Dennaro	d			duh-NARD
Jake Doughty .				DOUBT-ee
Garth Gerhart .				GARE-hart
Alex Gillett				jill-LET
Brett Goode				GEWD
Letroy Guion				GUY-on
				DAY-tone
John Kuhn				KOON
Ina Liaina			E-n	ah LEE-ah-E-nah
Colt Lyerla				LIE-er-luh
Tim Masthay		 .		MASS-tay
Andy Mulumba		 .		moo-LOOM-bah
Daijon Maal				DAV ibon

Mike Pennel	
Justin Perillopu	ıĥ-RILL-oh
Andrew Quarless	QUAR-liss
B.J. Raji	
Derek Sherrod	sher-ROD
Josh Sitton	
Scott Tolzien	
Jeremy Vujnovich	/-nuh-vitch
Tramon Williams t	
Jerel Worthy	.juh-RELL

.luh-VOTT

COACHES James Campen Tom Clements KLEMM-ints
Jerry Fontenot FON-tin-oh



OFFENSE

WR:	87	Jordy Nelson	11 6	Jarrett Boykin Kevin Dorsey	13 83	Chris Harper Jeff Janis
LT: LG: C: RG: RT: TE:	69 71 73 70 75 81	David Bakhtiari Josh Sitton JC Tretter T.J. Lang Bryan Bulaga Andrew Quarless	78 68 63 65 67 86 89 46	Derek Sherrod Andrew Tiller Corey Linsley Lane Taylor Don Barclay Brandon Bostick Richard Rodgers Colt Lyerla	9 60 62 72 79 77 82 85 80	Gerrard Sheppard Jeremy Vujnovich Jordan McCray Garth Gerhart John Fullington Aaron Adams Ryan Taylor Jake Stoneburner Justin Perillo
WR:	18	Randall Cobb	<u>17</u>	Davante Adams	19	Myles White
QB:	12	Aaron Rodgers	1 <u>1</u> 10	<u>Alex Gillett</u> Matt Flynn	84 16	Jared Abbrederis Scott Tolzien
RB:	27	Eddie Lacy	44 22	James Starks Michael Hill	7 26 <u>34</u> 36	Chase Rettig DuJuan Harris Rajion Neal LaDarius Perkins
FB:	30	John Kuhn	<u>41</u>	<u>Ina Liaina</u>	<u>00</u>	<u>Lubunus i Gikins</u>
				<u>DEFENSE</u>		
LDE: NT: RDE:	95 90 76	Datone Jones B.J. Raji Mike Daniels	94 98 93	Khyri Thornton Letroy Guion Josh Boyd	99 <u>64</u> <u>74</u> <u>97</u>	Jerel Worthy Mike Pennel Carlos Gray
LOLB:	56	Julius Peppers	96	Mike Neal	51	<u>Luther Robinson</u> Nate Palmer
BLB:	50	A.J. Hawk	<u>49</u> 58	Adrian Hubbard Sam Barrington	91 45	<u>Jayrone Elliott</u> <u>Jake Doughty</u>
MLB: ROLB:	59 52	Brad Jones Clay Matthews	57 53	Jamari Lattimore Nick Perry	47 48 55 54	Korey Jones Joe Thomas Andy Mulumba Carl Bradford
LCB:	38	Tramon Williams	31	Davon House	24	Jarrett Bush
RCB:	37	Sam Shields	29	Casey Hayward	35 20	Antonio Dennard Jumal Rolle
SS: FS:	42 33	Morgan Burnett Micah Hyde	39 28 <u>21</u>	<u>Demetri Goodson</u> Sean Richardson <u>Ha Ha Clinton-Dix</u>	43 32 40 25	Ryan White Chris Banjo Tanner Miller Charles Clay
			S	PECIAL TEAMS	<u>20</u>	onarioo olay
K: P: H: PR:	2 8 8 33	Mason Crosby Tim Masthay Tim Masthay Micah Hyde	8 2 18 18	Tim Masthay Mason Crosby Randall Cobb Randall Cobb	19 38	Myles White Tramon Williams
KR:	33	Micah Hyde	26 <u>83</u>	DuJuan Harris <u>Jeff Janis</u>	18 <u>34</u> <u>36</u>	Randall Cobb <u>Rajion Neal</u> <u>LaDarius Perkins</u>
LS:	61	Brett Goode	67	Don Barclay	<u>50</u>	Ladailus F Ciniiis

Rookies and first-year players are <u>underlined</u>

COACH LOCATIONS

- ► Coaches' Box: Dom Capers (defensive coordinator), Tom Clements (offensive coordinator), Luke Getsy (offensive quality control), Steve Marshall (assistant offensive line), John Rushing (defensive quality control), Jason Simmons (defensive/special teams assistant) and Joe Whitt Jr. (secondary cornerbacks).
- ▶ Sideline: Edgar Bennett (wide receivers), James Campen (offensive line), Mike Eayrs (research and development), Jerry Fontenot (tight ends), Sam Gash (running backs), Scott McCurley (assistant linebackers), Winston Moss (asst. head coach/linebackers), Darren Perry (secondary safeties), Shawn Slocum (special teams coordinator), Mike Trgovac (defensive line), Alex Van Pelt (quarterbacks) and Ron Zook (assistant special teams).



HOW THE PACKERS WERE BUILT

Year	Record	Draft (40)	Waivers (4)	Free Agents (46)
2005	4-12	QB Aaron Rodgers D1	00 1 11 0 1 (0)	OD T. MUII.
2006	8-8	LB A.J. Hawk D1	CB Jarrett Bush (Car)	CB Tramon Williams
007	13-3	K Mason Crosby D6c	FB John Kuhn (Pit)	LO D+ O
2008	6-10	WR Jordy Nelson D2a		LS Brett Goode
200	44.5	G Josh Sitton D4b		
2009	11-5	DT B.J. Raji D1a		
		LB Clay Matthews D1b		
		G T.J. Lang D4		
2010	40.0	LB Brad Jones D7		D.T. M. II
2010	10-6	T Bryan Bulaga D1		P Tim Masthay
		LB/DE Mike Neal D2		CB Sam Shields
		S Morgan Burnett D3		
		TE Andrew Quarless D5a		
		RB James Starks D6		
2011	15-1	T Derek Sherrod D1		LB Jamari Lattimore
		WR Randall Cobb D2		
		CB Davon House D4		
		TE Ryan Taylor D7a		
2012	11-5	LB Nick Perry D1		T/G Don Barclay
		DE Jerel Worthy D2a		TE Brandon Bostick
		CB Casey Hayward D2b		WR Jarrett Boykin
		DT Mike Daniels D4a		RB DuJuan Harris
				S Sean Richardson
2013	8-7-1	DE Datone Jones D1	WR Chris Harper (SF)	T Aaron Adams
		RB Eddie Lacy D2		S Chris Banjo
		T David Bakhtiari D4a		CB Antonio Dennard
		C/G JC Tretter D4b		QB Matt Flynn (D7a-08)
		DB Micah Hyde D5a		C Garth Gerhart
		DT Josh Boyd D5b		WR Alex Gillett
		LB Nate Palmer D6		LB Andy Mulumba
		WR Kevin Dorsey D7b		CB Jumal Rolle
		LB Sam Barrington D7c		TE Jake Stoneburner
		· ·		G Lane Taylor
				G Andrew Tiller
				QB Scott Tolzien
				WR Myles White
2014		S Ha Ha Clinton-Dix D1	WR Gerrard Sheppard (Bal)	S Charles Clay
		WR Davante Adams D2	ти и и и и и и и и и и и и и и и и и и	LB Jake Doughty
		DT Khyri Thornton D3a		LB Jayrone Elliott
		TE Richard Rodgers D3b		T John Fullington
		LB Carl Bradford D4		DT Carlos Gray
		C Corey Linsley D5a		DT Letroy Guion
		WR Jared Abbrederis D5b		RB Michael Hill
		CB Demetri Goodson D6		LB Adrian Hubbard
		WR Jeff Janis D7		LB Korey Jones
		Witt doil dailis D7		FB Ina Liaina
				TE Colt Lyerla
				G Jordan McCray
				S Tanner Miller
				RB Rajion Neal
				•
				DT Mike Pennel
				LB/DE Julius Peppers
				TE Justin Perillo
				RB LaDarius Perkins
				QB Chase Rettig
				DE Luther Robinson
				LB Joe Thomas
				T Jeremy Vujnovich
				CB Ryan White

Pre Week 2 **National Football League Game Summary**

NFL Copyright © 2014 by The National Football League. All rights reserved. This summary and play-by-play is for the express purpose of assisting media in their coverage of the game; any other use of this material is prohibited without the written permission of the National Football League. Updated: 8/10/2014

Date: Saturday, 8/9/2014 Start Time: 7:06 PM Central **Green Bay Packers at Tennessee Titans** at LP Field, Nashville, Tennessee Game Day Weather -Game Weather: Rain Temp: 77° F (25.0° C) Humidity: 84%, Wind: SSW 13 mph Played Outdoors on Turf: Grass Outdoor Weather: Rain, **Officials** Referee: Leavy, Bill (127) Umpire: Brown, Chad (31) Head Linesman: Veteri, Tony (36) Line Judge: Perlman, Mark (9) Side Judge: Novak, Scott (1) Field Judge: Buchanan, Jimmy (86) Back Judge: Ferguson, Keith (61) Replay Official: Nemmers, Larry () Lineups **Green Bay Packers Tennessee Titans** Offense Offense Defense Defense WR 11 J.Bovkin LDE 95 D.Jones WR 85 N.Washington DE 92 R.Pitoitua 94 S.Hill LT 69 D.Bakhtiari NT 90 B.Raii TE 82 Del.Walker NT 71 J.Sitton **RDE** 76 M.Daniels LT 71 M.Roos DT 99 J.Casey LG 91 D.Morgan С 73 J.Tretter LOLB 52 C.Matthews 67 A.Levitre OLB RG 70 T.Lang BI B 50 A.Hawk 62 B.Schwenke 59 W.Woodyard 70 C.Warmack 75 B.Bulaga MLB 59 B.Jones RG ILB 55 Z.Brown RT TF 89 R.Rodaers ROLB 56 J.Peppers RT 72 M.Oher OLB 95 K.Wimblev 18 R.Cobb CB 24 C.Sensabaugh WR LCB 38 T.Williams WR 13 K.Wright OB 10 M.Flvnn RCB 37 S.Shields OB 10 J.Locker 31 B.Pollard RB 44 J.Starks SS 21 H.Clinton-Dix FΒ 44 J.Battle CB 25 B.Wreh-Wilson WR 17 D.Adams FS 33 M.Hyde RB 23 S.Greene CB 30 J.McCourty **Substitutions Substitutions** WR 1 A.Gillett, K 2 M.Crosby, WR 6 K.Dorsey, QB 7 C.Rettig, P 8 T.Masthay, K 3 M.Bonani, K 4 T.Coons, P 6 B.Kern, QB 7 Z.Mettenberger, WR 11 WR 9 G.Sheppard, WR 13 C.Harper, QB 16 S.Tolzien, WR 19 M.White, CB 20 I.Williams, QB 12 C.Whitehurst, WR 14 M.Preston, WR 15 J.Hunter, WR 17 J.Rolle, RB 22 M.Hill, CB 24 J.Bush, S 25 C.Clay, RB 26 D.Harris, S 28 B.Robiskie, RB 20 B.Sankey, S 21 G.Wilson, RB 22 D.McCluster, CB 26 S.Richardson, CB 29 C.Hayward, FB 30 J.Kuhn, CB 31 D.House, S 32 C.Banjo, R.Anderson, DB 28 M.Huff, DB 32 M.Pellerin, S 33 M.Griffin, CB 35 M.Anthony, RB 34 R.Neal, CB 35 A.Dennard, RB 36 L.Perkins, CB 39 D.Goodson, FB 41 RB 35 A.Andrews, DB 36 K.Wooten, CB 37 T.Campbell, S 38 H.Smith, S 39 I.Liaina, CB 43 R.White, LB 45 J.Doughty, LB 47 K.Jones, LB 48 J.Thomas, LB D.Stafford, CB 40 W.Wright, FB 42 C.Mooney, RB 45 W.James, LB 47 D.Hinds, 49 A.Hubbard, LB 51 N.Palmer, LB 53 N.Perry, LB 54 C.Bradford, LB 55 LS 48 B.Brinkley, LB 50 Z.Gooden, LB 51 B.Copeland, LB 52 C.McCarthy, LB 53 A.Mulumba, LB 57 J.Lattimore, LB 58 S.Barrington, T 60 J.Vujnovich, LS 61 M.Fokou, LB 54 A.Williamson, LB 56 A.Ayers, LB 57 P.Bailey, LB 58 S.Phillips, B.Goode, G 62 J.McCray, C 63 C.Linsley, DT 64 M.Pennel, G 65 L.Taylor, G 68 G/C 60 C.Spencer, C 61 G.Ikard, G 64 J.McCray, G/C 66 E.Olsen, T 68 A.Tiller, C 72 G.Gerhart, DT 74 C.Gray, C 77 A.Adams, T 78 D.Sherrod, T 79 B.Stingily, G/C 69 T.Horn, T 73 W.Poehls, DL 75 D.Jones, DL 76 L.Coleman, T J.Fullington, TE 80 J.Perillo, TE 81 A.Quarless, TE 82 R.Taylor, TE 85 76 J.Adams, T 77 T.Lewan, DL 78 C.Anunoby, G 78 K.Danser, G/T 79 V.Merisma, WR 80 D.Hagan, WR 83 M.Mariani, TE 84 T.Thompson, TE 86 J.Stoneburner, TE 86 B.Bostick, LB 91 J.Elliott, DT 93 J.Boyd, DT 94 K.Thornton, LB 96 M.Neal, DE 97 L.Robinson C.Coffman, TE 88 C.Stevens, TE 89 J.Schepler, DL 96 A.Woods, DE 97 K.Klug, DE 98 L.Edwards Did Not Play **Did Not Play** QB 12 A.Rodgers, RB 27 E.Lacy, S 40 T.Miller, S 42 M.Burnett, TE 46 C.Lyerla, WR 16 J.Reynolds, WR 18 J.Horton, WR 19 D.Walker, RB 29 L.Washington, LB T 67 D.Barclay, WR 83 J.Janis, WR 84 J.Abbrederis, WR 87 J.Nelson, DT 98 46 D.Gilbert, LB 49 J.Willard, DE 79 M.Dixon, WR 81 R.Richardson, DL 90 L.Guion, DE 99 J.Worthy A.Johnson, DL 93 M.Martin Not Active — Not Active — ____ Field Goals (made () & missed) _____ M.Crosby (32)ОТ 2 3 4 1 **Total** 7 0 6 3 0 16 VISITOR: Green Bay Packers 7 0 7 6 0 HOME: Tennessee Titans 20 Scoring Plays Time Play Description (Extra Point) (Drive Info) Visitor

Home

n

6

7

7

Team

Packers

Titans

Otr

1

1

10:34 J.Starks 20 yd. run (M.Crosby kick) (8-64, 4:26)

4:22 S.Greene 13 yd. run (kick failed, wl) (1-13, 0:05)

Pre Week 2 National Football League Game Summary

NFL Copyright © 2014 by The National Football League. All rights reserved. This summary and play-by-play is for the express purpose of assisting media in their coverage of the game; any other use of this material is prohibited without the written permission of the National Football League.

Updated: 8/10/2014

Packers	3	7:59	R.Neal 12 yd. run (pass failed) (7-79, 3:16)	13		6
Titans	3	2:32	B.Sankey 5 yd. pass from C.Whitehurst (T.Coons kick) (10-80, 5:27)	13	1	.3
Packers	4	7:02	M.Crosby 32 yd. Field Goal (41, 1:31)	16	1	.3
Titans	4	5:02	J.Battle 7 yd. run (M.Bonani kick) (5-80, 2:00)	16	2	20
Paid Attenda	nce: 69.143			Т	ime: 2:5	0

Final Individual Statistics

				Fi	na	ΙI	nd	ivid	ual	Sta	ati	stic	S							
	Gree	en Bay	v Pacl	kers									Ter	ness	ee Tit	ans				
RUSHING			ATT	YDS	AVG	3	LG	TD	RUSH	ING					ATT	YDS	AVG	3	LG	TD
J.Starks			6	49	8.2	2	20		B.Sanl	kev					13	37	2.8	3	9	0
R.Neal			5	39	7.8		15	1	S.Gree	•					4	20	5.0		13	1
L.Perkins			10	18	1.8		9	0	D.McC						3	19	6.3		10	0
D.Harris			7	18	2.6	5	11	0	C.Whi	tehurs	t				3	11	3.7	7	9	0
S.Tolzien			1	13	13.0)	13	0	J.Battl	e					2	9	4.5	5	7	1
M.Flynn			3	9	3.0)	5	0	A.And	rews					2	4	2.0)	3	0
M.Hill			2	1	0.5	5	1	0	Z.Mett	enber	ger				3	3	1.0)	5	0
C.Rettig			1	-1	-1.0	0	-1	0	J.Lock	er					2	2	1.0)	2	0
Total			35	146	4.2	2	20	2	Total						32	105	3.3	3	13	2
PASSING	ATT	СМР	YDS	SK/YD	TD	LG	IN	RT	PASS	ING			ATT	СМР	YDS	SK/YD	TD	LG	IN	RT
S.Tolzien	12	8	124	2/25	0	38	0	100.7	C.Whi	tehurs	t		15	10	94	1/7	1	23	0	106.0
M.Flynn	10	5	49	0/0	0	24	0	64.2	Z.Mett	enber	ger		7	4	87	1/17	0	38	1	61.9
C.Rettig	3	1	10	2/10	0	10	0	43.8	J.Lock	er			2	1	5	0/0	0	5	0	56.2
Total	25	14	183	4/35	0	38	0	79.3	Total				24	15	186	2/24	1	38	1	83.0
PASS RECEIVING		TAR	REC	YDS	AVG	3	LG	TD	PASS	RECE	IVIN	G		TAR	REC	YDS	AVG	à	LG	TD
K.Dorsey		5	3	23	7.7	7	13	0	B.Sanl	key				3	3	38	12.7	7	23	1
C.Harper		3	2	55	27.5	5	38	0	T.Tho	mpson	1			5	3	33	11.0)	18	0
D.Adams		3	2	22	11.0)	13	0	M.Mar	iani				4	2	8	4.0)	11	0
D.Harris		2	2	6	3.0		6	0	B.Rob					1	1	38	38.0		38	0
B.Bostick		1	1	24	24.0		24	0	C.Coff					1	1	26	26.0		26	0
A.Gillett		1	1	21	21.0		21	0	I.Willia					1	1	16	16.0		16	0
M.White		2	1	12	12.0		12	0	J.Battl					2	1	11	11.0		11	0
R.Rodgers		3	1	10	10.0		10	0	M.Pres					3	1	7	7.0		7	0
J.Perillo		2	1	10	10.0		10	0	J.Hunt					2	1	5	5.0		5	0
G.Sheppard		1	0	0	0.0		0	0	J.Sche	•				1	1	4	4.0		4	0
A.Quarless		1	0	0	0.0		0	0	D.Hag	an				1	0	0	0.0)	0	0
M.Hill		1	0	0	0.0		0	0	-					2.4	4-	400	40			
Total		25	14	183	13.		38	0	Total					24	15	186	12.4		38	1
INTERCEPTIONS			NO	YDS	AVC		LG	TD	INTE	RCEP	ΓΙΟΝ	S			NO	YDS	AVC	3	LG	TD
K.Jones			1	8	8.0		8	0												
Total			1	8	8.0)	8	0	Total						0	0	()	0	0
PUNTING	NO		AVG	NET	TE	3 I	N20	LG	PUNT				NO	YDS	AVG	NET	TE	3 IN	120	LG
T.Masthay	5	195	39.0	35.0		1	2	51	B.Kerr	1			6	235	39.2	37.8)	2	58
Total	5	195	39.0	35.0		1	2	51	Total				6	235	39.2	37.8	()	2	58
PUNT RETURNS		NO	YDS	AVG	FC	3	LG	TD	PUNT	RETU	JRNS	}		NO	YDS	AVG	FC	3	LG	TD
D.Adams		2	8	4.0	()	8	0	M.Mar	iani				0	0	0.0	:	1	0	0
M.Hyde		1	0	0.0	:	1	0	0	[DOW	_				2	0	0.0	()	0	0
[OUT OF BOUNDS]		2	0	0.0	()	0	0	[OUT			5]		1	0	0.0)	0	0
Total		3	8	2.7		1	8	0	[TOUC	CHBAC	K]			1 0	0	0.0 0.0) 1	0	0 0
										0FF D		NC								
D.Harris		NO 2	YDS 63	AVG 31.5	FC	<u>-</u> 0	LG 40	TD 0	M.Mar		EIUF	KNS		NO	YDS	13.0	FC)	LG	TD
K.Dorsey		1	23	23.0)	23	0	[TOUC		K1			3	0	0.0)	0	0
R.Neal		1	23	22.0)	22	0	ניטטנ	LIDAC	17]			3	U	0.0	,	,	U	U
Total		4	108	27.0)	40	0	Total					1	13	13.0	()	13	0
	·l	'	100	27.0	,	,	10	O	rotai					•	13	13.0	,	,	13	U
Green Bay P FUMBLES	ackers			FUM	LO	ST	OV	VN-REC	YDS	TD	FO	RCED	OPP	-REC	YDS	TD	OUT	Γ-BDS	S	
 D.Adams				2	!	1		1	0	0		0		0	0	0			0	
M.Hyde				1		0		1	0	0		0		0	0	0			0	
,																				

1 0 0

1 -2 0

S.Tolzien

M.Flynn

Final Individual Statistics

		_	-				_			
J.Rolle	0	0	0	0	0	1	0	0	0	0
J.Doughty	0	0	0	0	0	0	1	0	0	0
Total	5	1	4	-2	0	1	1	0	0	0
Tennessee Titans										
FUMBLES	FUM	LOST	OWN-REC	YDS	TD	FORCED	OPP-REC	YDS	TD	OUT-BDS
C.Whitehurst	1	0	1	-1	0	0	0	0	0	0
J.Locker	1	0	1	-2	0	0	0	0	0	0
Z.Mettenberger	1	1	0	0	0	0	0	0	0	0
Z.Gooden	0	0	0	0	0	0	1	0	0	0
Total	3	1	2	-3	0	0	1	0	0	0

Final Team Statistics

	Visitor Packers	Home Titans
TOTAL FIRST DOWNS	19	17
By Rushing	8	6
By Passing	9	8
By Penalty	2	3
THIRD DOWN EFFICIENCY	4-12-33%	6-13-46%
FOURTH DOWN EFFICIENCY	0-2-0%	0-0-0%
TOTAL NET YARDS	294	267
Total Offensive Plays (inc. times thrown passing)	64	58
Average gain per offensive play	4.6	4.6
NET YARDS RUSHING	146	105
Total Rushing Plays	35	32
Average gain per rushing play	4.2	3.3
Tackles for a loss-number and yards	4-7	1-1
NET YARDS PASSING	148	162
Times thrown - yards lost attempting to pass	4-35	2-24
Gross yards passing	183	186
PASS ATTEMPTS-COMPLETIONS-HAD INTERCEPTED	25-14-0	24-15-1
Avg gain per pass play (inc.# thrown passing)	5.1	6.2
KICKOFFS Number-In End Zone-Touchbacks	4-3-3	4-4-0
PUNTS Number and Average	5-39.0	6-39.2
Had Blocked	0	0
FGs - PATs Had Blocked	0-0	0-0
Net Punting Average	35.0	37.8
TOTAL RETURN YARDAGE (Not Including Kickoffs)	16	0
No. and Yards Punt Returns	3-8	0-0
No. and Yards Kickoff Returns	4-108	1-13
No. and Yards Interception Returns	1-8	0-0
PENALTIES Number and Yards	6-62	4-56
FUMBLES Number and Lost	5-1	3-1
TOUCHDOWNS	2	3
Rushing	2	2
Passing	0	1
EXTRA POINTS Made-Attempts	1-2	2-3
Kicking Made-Attempts	1-1	2-3
Passing Made-Attempts	0-1	0-0
FIELD GOALS Made-Attempts	1-1	0-0
RED ZONE EFFICIENCY	1-2-50%	3-3-100%
GOAL TO GO EFFICIENCY	0-0-0%	2-2-100%
SAFETIES	0	0
FINAL SCORE	16	20
TIME OF POSSESSION	29:22	30:38

Ball Possession And Drive Chart

Green Bay Packers

#	Time Recd	Time Lost		How Ball Obtained	Drive Began	# Play	Yds Gain	Yds Pen	Net Yds	1st Down	Last Scrm	How Given Up
1	15:00	10:34	4:26	Kickoff	GB 36	8	64	0	64	4	TEN 20	Touchdown
2	8:59	7:55	1:04	Punt	GB 22	3	-1	0	-1	0	GB 21	Punt
3	4:22	1:06		Kickoff	GB 24	5	21	0	21	1	GB 45	Punt
4	13:38	12:07		Punt	50	3	-1	0	-1	0	GB 49	Punt
5	9:59	5:53	4:06	Punt	GB 27	9	41	-10	31	3	TEN 42	Punt
6	0:36	0:00	0:36	Punt	GB 13	6	24	0	24	3	TEN 49	End of Half
7	11:15	7:59		Punt	GB 21	7	79	0	79	4	* TEN 12	Touchdown
8	2:32	14:18		Kickoff	GB 22	9	46	0	46	2	TEN 32	Downs
9	11:55	9:43	2:12	Fumble	TEN 39	3	-4	0	-4	0	TEN 43	Punt
10	8:33	7:02	1:31	Interception	TEN 13	4	-1	0	-1	0	* TEN 14	Field Goal
11	5:02	0:52	4:10	Kickoff	GB 11	8	24	41	65	2	TEN 24	Downs

(374) Average GB 34

Te	nnessee	Titans										
#	Time Recd	Time Lost		How Ball Obtained	Drive Began	# Play	Yds Gain	Yds Pen	Net Yds	1st Down	Last Scrm	How Given Up
1	10:34	8:59	1:35	Kickoff	TEN 20	3	8	0	8	0	TEN 28	Punt
2	7:55	4:27	3:28	Punt	TEN 34	5	11	5	16	1	50	Punt
3	4:27	4:22	0:05	Muffed Punt	GB 13	1	13	0	13	1	* GB 13	Touchdown
4	1:06	13:38	2:28	Punt	TEN 14	5	17	0	17	1	TEN 31	Punt
5	12:07	9:59	2:08	Punt	TEN 20	3	9	0	9	0	TEN 29	Punt
6	5:53	0:36	5:17	Punt	TEN 20	10	50	-5	45	3	GB 35	Punt
7	15:00	11:15	3:45	Kickoff	TEN 15	6	12	0	12	1	TEN 27	Punt
8	7:59	2:32	5:27	Kickoff	TEN 20	10	58	22	80	5	* GB 5	Touchdown
9	14:18	11:55	2:23	Downs	TEN 32	6	7	0	7	1	GB 44	Fumble
10	9:43	8:33	1:10	Punt	TEN 7	2	1	5	6	1	TEN 13	Interception
11	7:02	5:02	2:00	Kickoff	TEN 20	5	80	0	80	3	* GB 7	Touchdown
12	0:52	0:00	0:52	Downs	TEN 24	2	-2	0	-2	0	TEN 23	End of Game

(313) Average TEN 26

^{*} inside opponent's 20

Time of	Possession by Quarter	1st	2nd	3rd	4th	ОТ	Total
Visitor	Green Bay Packers	8:46	6:13	5:48	8:35		29:22
Home	Tennessee Titans	6:14	8:47	9:12	6:25		30:38

Titans: 4 - TEN 19

Kickoff Drive No.-Start Average Packers: 4 - GB 23

Final Defensive Statistics

Green Bay Packers			Re	egular	Defens	ive Pl	ays	3				S	Special '	Team	ıs			Misc		
	TKL	AST	СОМВ	SK	/ YDS	TFL	Q	IN	PD	FF	FR	TKL	AST	FF	FR	BL	TKL	AST	FF	FR
J.Bush	4	4	8	1	7	1	1	L 0	0	0	0	0	0	0	0	0	0	0	0	0
B.Jones	4	1	5	0	0	1	(0	0	0	0	0	0	0	0	0	0	0	0	0
J.Doughty	3	2	5	0	0	0	(0	0	0	1	0	0	0	0	0	0	0	0	0
K.Jones	2	3	5	0	0	0	() 1	1	0	0	0	0	0	0	0	0	0	0	0
M.Hyde	1	3	4	0	0	0	(0	0	0	0	0	0	0	1	0	0	0	0	0
H.Clinton-Dix	3	0	3	0	0	0	(0	1	0	0	0	0	0	0	0	0	0	0	0
N.Palmer	2	1	3	0	0	0	1	L 0	0	0	0	0	0	0	0	0	0	0	0	0
J.Rolle	2	0	2	1	17	0	(0	0	1	0	0	0	0	0	0	0	0	0	0
R.White	2	0	2	0	0	0	(0	1	0	0	0	0	0	0	0	0	0	0	0
S.Barrington	1	1	2	0	0	0	(0	0	0	0	0	0	0	0	0	0	0	0	0
M.Pennel	1	1	2	0	0	0	(0	0	0	0	0	0	0	0	0	0	0	0	0
K.Thornton	1	1	2	0	0	1	(0	0	0	0	0	0	0	0	0	0	0	0	0
S.Richardson	1	1	2	0	0	0	(0	0	0	0	0	0	0	0	0	0	0	0	0
A.Hawk	1	0	1	0	0	0	(0	0	0	0	0	0	0	0	0	0	0	0	0
T.Williams	1	0	1	0	0	0	(0	0	0	0	0	0	0	0	0	0	0	0	0
M.Daniels	1	0	1	0	0	0	(0	0	0	0	0	0	0	0	0	0	0	0	0
C.Clay	1	0	1	0	0	0	(0	0	0	0	0	0	0	0	0	0	0	0	0
N.Perry	0	1	1	0	0	0	(0	0	0	0	0	0	0	0	0	0	0	0	0
C.Hayward	0	1	1	0	0	0	(0	0	0	0	0	0	0	0	0	0	0	0	0
J.Boyd	0	1	1	0	0	0	(0	0	0	0	0	0	0	0	0	0	0	0	0
C.Banjo	0	1	1	0	0	0	(0	0	0	0	0	0	0	0	0	0	0	0	0
D.Goodson	0	0	0	0	0	0	(0	1	0	0	0	0	0	0	0	0	0	0	0
J.Lattimore	0	0	0	0	0	0	(0	0	0	0	1	0	0	0	0	0	0	0	0
J.Thomas	0	0	0	0	0	0	(0	0	0	0	1	0	0	0	0	0	0	0	0
D.Adams	0	0	0	0	0	0	(0	0	0	0	0	0	0	1	0	0	0	0	0
M.Flynn	0	0	0	0	0	0	(0	0	0	0	0	0	0	0	0	0	0	0	1
S.Tolzien	0	0	0	0	0	0	(0	0	0	0	0	0	0	0	0	0	0	0	1
Total	31	22	53	2	24	3	2	2 1	4	1	1	2	0	0	2	0	0	0	0	2

TKL = Tackle AST = Assist COMB = Combined QH=QB Hit IN = Interception PD = Pass Defense FF = Forced Fumble FR = Fumble Recovery

Final Defensive Statistics

Tennessee Titans			R	egular	Defens	ive Pla	ays					S	pecial ⁻	Team	ıs			Misc		
	TKL	AST	СОМВ	SK	/ YDS	TFL	QH	IN	PD	FF	FR	TKL	AST	FF	FR	BL	TKL	AST	FF	FR
M.Huff	5	0	5	1	14	1	1	0	0	0	0	0	0	0	0	0	0	0	0	0
P.Bailey	4	0	4	1	3	2	1	0	0	0	0	2	0	0	0	0	0	0	0	0
D.Stafford	4	0	4	0	0	0	0	0	0	0	0	0	0	0	0	0	0	0	0	0
K.Wooten	3	1	4	0	0	0	0	0	0	0	0	0	0	0	0	0	0	0	0	0
R.Anderson	3	0	3	0	0	0	0	0	1	0	0	0	0	0	0	0	0	0	0	0
B.Pollard	2	1	3	0	0	0	0	0	0	0	0	0	0	0	0	0	0	0	0	0
M.Fokou	2	1	3	0	0	0	0	0	0	0	0	0	0	0	0	0	0	0	0	0
Z.Gooden	1	2	3	0	0	0	0	0	0	0	0	0	0	0	1	0	0	0	0	0
C.Anunoby	2	0	2	0	0	0	0	0	1	0	0	0	0	0	0	0	0	0	0	0
Z.Brown	2	0	2	0	0	0	0	0	0	0	0	0	0	0	0	0	0	0	0	0
T.Campbell	2	0	2	0	0	0	0	0	0	0	0	0	0	0	0	0	0	0	0	0
D.Hinds	2	0	2	0	0	0	0	0	0	0	0	0	0	0	0	0	0	0	0	0
A.Williamson	1	1	2	0	0	0	0	0	0	0	0	0	0	0	0	0	0	0	0	0
W.Woodyard	0	2	2	0	0	0	0	0	0	0	0	0	0	0	0	0	0	0	0	0
L.Edwards	1	0	1	1	7	1	1	0	0	0	0	0	0	0	0	0	0	0	0	0
D.Morgan	1	0	1	0	0	0	0	0	1	0	0	0	0	0	0	0	0	0	0	0
W.Wright	1	0	1	0	0	0	0	0	0	0	0	1	0	0	0	0	0	0	0	0
S.Hill	1	0	1	0	0	0	0	0	0	0	0	0	0	0	0	0	0	0	0	0
M.Griffin	1	0	1	0	0	1	0	0	0	0	0	0	0	0	0	0	0	0	0	0
S.Phillips	1	0	1	0	0	0	0	0	0	0	0	0	0	0	0	0	0	0	0	0
A.Ayers	1	0	1	0	0	1	0	0	0	0	0	0	0	0	0	0	0	0	0	0
K.Klug	1	0	1	0	0	0	0	0	0	0	0	0	0	0	0	0	0	0	0	0
D.Jones	1	0	1	0	0	1	0	0	0	0	0	0	0	0	0	0	0	0	0	0
M.Pellerin	1	0	1	0	0	0	0	0	0	0	0	0	0	0	0	0	0	0	0	0
B.Copeland	1	0	1	0	0	1	0	0	0	0	0	0	0	0	0	0	0	0	0	0
H.Smith	1	0	1	0	0	1	0	0	0	0	0	0	0	0	0	0	0	0	0	0
M.Anthony	1	0	1	0	0	0	0	0	0	0	0	0	0	0	0	0	0	0	0	0
B.Wreh-Wilson	0	1	1	0	0	0	0	0	0	0	0	0	0	0	0	0	0	0	0	0
A.Woods	0	1	1	0	0	0	0	0	0	0	0	0	0	0	0	0	0	0	0	0
M.Bonani	0	0	0	0	0	0	0	0	0	0	0	1	0	0	0	0	0	0	0	0
T.Thompson	0	0	0	0	0	0	0	0	0	0	0	1	0	0	0	0	0	0	0	0
J.Battle	0	0	0	0	0	0	0	0	0	0	0	0	0	0	0	0	1	0	0	0
B.Stingily	0	0	0	0	0	0	0	0	0	0	0	0	0	0	0	0	1	0	0	0
J.Locker	0	0	0	0	0	0	0	0	0	0	0	0	0	0	0	0	0	0	0	1
C.Whitehurst	0	0	0	0	0	0	0	0	0	0	0	0	0	0	0	0	0	0	0	1
Team Sacks	1	0	0	1	11			0	0	0	0	0	0	0	0	0	0	0	0	0
Total	47	10	56	4	35	9	3	0	3	0	0	5	0	0	1	0	2	0	0	2

First Half Summary

PERIOD SCORES

TIME OF POSSESSION

Packers	7 0 = 7	Packers	14:59
Titans	6 0 = 6	Titans	15:01

Team	Qtr	Time	Play Description (Extra Point) (Drive Info)	Visitor	Home					
Packers	1	10:34	J.Starks 20 yd. run (M.Crosby kick) (8-64, 4:26)	7	0					
Titans	1	4:22	S.Greene 13 yd. run (kick failed, wl) (1-13, 0:05)	7	6					

	Green Bay Packers	Tennessee Titans
TOTAL FIRST DOWNS	11	6
First Downs Rushing-Passing-by Penalty	6 - 4 - 1	3 - 2 - 1
THIRD DOWN EFFICIENCY	2-6-33%	2-7-29%
TOTAL NET YARDS	150	110
Total Offensive Plays	34	27
NET YARDS RUSHING	90	52
NET YARDS PASSING	60	58
Gross Yards Passing	74	65
Times thrown-yards lost attempting to pass	1-14	1-7
Pass Attempts-Completions-Had Intercepted	14 - 7 - 0	12 - 8 - 0
Punts-Number and Average	4 - 39.8	5 - 36.6
Penalties-Number and Yards	3 - 25	3 - 15
Fumbles-Number and Lost	3 - 1	1 - 0
Red Zone Efficiency	0-0-0%	1-1-100%
Average Drive Start	GB 29	TEN 32

	Green Bay Packers										nnesse	e Titar	ıs				
RUSHING			ATT	YDS	AV	G	LG	TD	RUSHING			ATT	YDS	AV	G	LG	TD
J.Starks			6	49	8.	2	20	1	S.Greene			4	20	5.	0	13	1
D.Harris			7	18	2.	6	11	0	D.McCluster			3	19	6.	3	10	0
S.Tolzien			1	13	13.	.0	13	0	B.Sankey			5	11	2.	2	4	0
M.Flynn			3	9	3.	0	5	0	J.Locker			2	2	1.	0	2	0
M.Hill			2	1	0.	5	1	0									
Total			19	90	4.	7	20	1	Total			14	52	3.	7	13	1
PASSING	ATT	СМР	YDS	SK/YD	TD	LG	IN	RT	PASSING	ATT	СМР	YDS	SK/YD	TD	LG	IN	RT
M.Flynn	10	5	49	0/0	0	24	0	64.2	C.Whitehurst	10	7	60	1/7	0	23	0	85.4
S.Tolzien	4	2	25	1/14	0	13	0	69.8	J.Locker	2	1	5	0/0	0	5	0	56.2
Total	14	7	74	1/14	0	24	0	65.8	Total	12	8	65	1/7	0	23	0	80.2
PASS RECEIVING		TAR	REC	YDS	AV	G	LG	TD	PASS RECEIVING		TAR	REC	YDS	AV	G	LG	TD
D.Adams		3	2	22	11.	0	13	0	B.Sankey		2	2	33	16.	5	23	0
D.Harris		2	2	6	3.	0	6	0	T.Thompson		4	2	15	7.	5	8	0
B.Bostick		1	1	24	24.	0	24	0	J.Battle		1	1	11	11.	0	11	0
M.White		2	1	12	12.	0	12	0	J.Hunter		2	1	5	5.	0	5	0
R.Rodgers		3	1	10	10.	0	10	0	J.Schepler		1	1	4	4.	0	4	0
M.Hill		1	0	0	0.	0	0	0	M.Mariani		1	1	-3	-3.	0	-3	0
A.Quarless		1	0	0	0.	0	0	0	D.Hagan		1	0	0	0.	0	0	0
G.Sheppard		1	0	0	0.	0	0	0									
Total		14	7	74	10.	6	24	0	Total		12	8	65	8.	1	23	0

Green Bay Packers			Re	egular	Defens	ive Pl	ays					Spe	cial Te	ams				Misc		
	TKL	AST	СОМВ	SK	/ YDS	TFL	Q	IN	PD	FF	FR	TKL	AST	FF	FR	BL	TKL	AST	FF	FR
J.Bush	3	3	6	1	7	1	1	0	0	0	0	0	0	0	0	0	0	0	0	0
B.Jones	4	1	5	0	0	1	0	0	0	0	0	0	0	0	0	0	0	0	0	0
M.Hyde	1	3	4	0	0	0	0	0	0	0	0	0	0	0	0	0	0	0	0	0
H.Clinton-Dix	3	0	3	0	0	0	0	0	1	0	0	0	0	0	0	0	0	0	0	0
Total	11	7	18	1	7	2	1	0	1	0	0	0	0	0	0	0	0	0	0	0

First Half Summary

Tennessee Titans			R	egular	Defens	ive Pla	ays					S	pecial '	Team	ıs			Misc		
	TKL	AST	СОМВ	SK	/ YDS	TFL	QН	IN	PD	FF	FR	TKL	AST	FF	FR	BL	TKL	AST	FF	FR
D.Stafford	3	0	3	0	0	0	0	0	0	0	0	0	0	0	0	0	0	0	0	0
M.Fokou	2	1	3	0	0	0	0	0	0	0	0	0	0	0	0	0	0	0	0	0
B.Pollard	2	1	3	0	0	0	0	0	0	0	0	0	0	0	0	0	0	0	0	0
Z.Gooden	1	2	3	0	0	0	0	0	0	0	0	0	0	0	1	0	0	0	0	0
Total	8	4	12	0	0	0	0	0	0	0	0	0	0	0	1	0	0	0	0	0

Green Bay Packers vs Tennessee Titans at LP Field First Quarter Play By Play 8/9/2014 TEN wins the coin toss and elects to defer. GB elects to Receive, and TEN elects to defend the south goal. M.Bonani kicks 69 yards from TEN 35 to GB -4. D.Harris to GB 36 for 40 yards (M.Bonani). Green Bay Packers at 15:00, (1st play from scrimmage 14:53) 1-10-GB 36 (14:53) J.Starks right end pushed ob at GB 45 for 9 yards (B.Pollard). 2-1-GB 45 R1 (14:32) (No Huddle) M.Flynn scrambles right end to 50 for 5 yards (D.Morgan). 1-10-50 (13:46) J.Starks up the middle to TEN 48 for 2 yards (S.Hill). 2-8-TEN 48 (13:07) (Shotgun) M.Flynn pass short left to R.Rodgers pushed ob at TEN 38 for 10 yards (B.Wreh-Wilson; W.Woodyard). (12:44) J.Starks right tackle to TEN 34 for 4 yards (Z.Gooden). 1-10-TEN 38 2-6-TEN 34 (11:56) J.Starks up the middle to TEN 31 for 3 yards (B.Pollard). 3-3-TEN 31 (11:21) J.Starks left tackle to TEN 20 for 11 yards (W.Woodyard; B.Pollard). R3 (10:41) J.Starks up the middle for 20 yards, TOUCHDOWN. 1-10-TEN 20 R4 M.Crosby extra point is GOOD, Center-B.Goode, Holder-T.Masthay. GB 7 TEN 0, 8 plays, 64 yards, 4:26 drive, 4:26 elapsed M.Crosby kicks 65 yards from GB 35 to end zone, Touchback. Tennessee Titans at 10:34 1-10-TEN 20 (10:34) S.Greene left tackle to TEN 24 for 4 yards (A.Hawk). 2-6-TEN 24 (9:55) S.Greene up the middle to TEN 28 for 4 yards (B.Jones; M.Hyde). 3-2-TEN 28 (9:15) (Shotgun) J.Locker pass incomplete deep right to J.Hunter. 4-2-TEN 28 (9:09) (Punt formation) B.Kern punts 58 yards to GB 14, Center-B.Brinkley. D.Adams MUFFS catch, and recovers at GB 14. D.Adams pushed ob at GB 22 for 8 yards (P.Bailey). Green Bay Packers at 8:59 1-10-GB 22 (8:59) M.Flynn pass incomplete short right to R.Rodgers (D.Morgan). 2-10-GB 22 (8:52) D.Harris left tackle to GB 21 for -1 yards (M.Griffin). 3-11-GB 21 (8:09) M.Flynn pass incomplete deep right to M.White. 4 11 CD 21 (8:04) (Punt formation) T Moothay punts 45 yards to TEN 24. Contar P Goods, fair actab by M Mariani

	4-11-GB 21	(8:04) (Punt formation) 1. Mastriay punts 45 yards to 1EN 34, Center-B. Goode, fair catch by M. Martani.
6	ennessee Titans at 7	7:55
	1-10-TEN 34	(7:55) (Shotgun) J.Locker up the middle to TEN 36 for 2 yards (B.Jones).
	2-8-TEN 36	(7:18) (Shotgun) J.Locker pass short right to J.Hunter to TEN 41 for 5 yards (T.Williams).
	3-3-TEN 41	(6:41) (Shotgun) J.Locker pass incomplete short left to N.Washington.

PENALTY on GB-C.Hayward, Defensive Holding, 5 yards, enforced at TEN 41 - No Play.

1-10-TEN 46 (6:37) J.Locker FUMBLES (Aborted) at TEN 46, and recovers at TEN 46. J.Locker to TEN 44 for -2 yards.

2-12-TEN 44 (6:02) S.Greene right tackle to TEN 43 for -1 yards (B.Jones).

3-13-TEN 43 (5:23) (Shotgun) D.McCluster up the middle to 50 for 7 yards (B.Jones). 4-6-50 (4:40) (Punt formation) B.Kern punts 40 yards to GB 10, Center-B.Brink

(4:40) (Punt formation) B.Kern punts 40 yards to GB 10, Center-B.Brinkley. D.Adams MUFFS catch, RECOVERED by TEN-Z.Gooden at GB 13. Z.Gooden to GB 13 for no gain (J.Lattimore).

Tennessee Titans at 4:27

Te

1-10-GB 13 (4:27) S.Greene left guard for 13 yards, TOUCHDOWN.

M.Bonani extra point is No Good, Wide Left, Center-B.Brinkley, Holder-B.Kern.

GB 7 TEN 6, 1 plays, 13 yards, 0:05 drive, 10:38 elapsed

T.Coons kicks 69 yards from TEN 35 to GB -4. D.Harris MUFFS catch, and recovers at GB 1. D.Harris to GB 24 for 23 yards (T.Thompson).

Green Bay Packers at 4:22, (1st play from scrimmage 4:15)

1-10-GB 24	(4:15) M.Flynn pass short middle to D.Harris to GB 30 for 6 yards (Z.Gooden; M.Fokou).
2-4-GB 30	(3:39) D.Harris left guard to GB 41 for 11 yards (S.Phillips).
<u>1-10-GB 41</u>	(3:04) D.Harris right tackle to GB 41 for no gain (Z.Brown).
2-10-GB 41	(2:23) (Shotgun) M.Flynn pass short right to D.Harris to GB 41 for no gain (D.Stafford).
3-10-GB 41	(1:43) (Shotgun) M.Flynn scrambles right end pushed ob at GB 45 for 4 yards (Z.Brown).
4-6-GB 45	(1:17) (Punt formation) T.Masthay punts 41 yards to TEN 14, Center-B.Goode, downed by GB-B.Goode.

Tennessee Titans at 1:06

1-10-TEN 14 (:06) D.McCluster left guard to TEN 16 for 2 yards (S.Barrington).

2-8-TEN 16 (:30) D.McCluster right guard to TEN 26 for 10 yards (M.Hyde).

R3

R2

R5

END OF QUARTER		Time	F	irst D	owns		Efficiencies			
	Score	Poss	R	P	X	T	3 Down	4 Down		
Green Bay Packers	7	8:46	4	1	0	5	1/3	0/0		
Tennessee Titans	6	6:14	2	0	1	3	0/2	0/0		

Second Quarter Play By Play 8/9/2014 Tennessee Titans continued. 1-10-TEN 26 (15:00) B.Sankey up the middle to TEN 27 for 1 yard (H.Clinton-Dix). 2-9-TEN 27 (14:30) B.Sankey up the middle to TEN 31 for 4 yards (M.Daniels). 3-5-TEN 31 (13:50) (Shotgun) C.Whitehurst pass incomplete short left to T.Thompson. 4-5-TEN 31 (13:45) (Punt formation) B.Kern punts 19 yards to 50, Center-B.Brinkley, out of bounds. Green Bay Packers at 13:38 1-10-50 (13:38) M.Flynn FUMBLES (Aborted) at GB 48, and recovers at GB 48. M.Flynn to GB 48 for no gain (A.Ayers). 2-12-GB 48 (13:00) M.Hill right guard to GB 49 for 1 yard (D.Stafford). 3-11-GB 49 (12:21) M.Flynn pass incomplete short right to G.Sheppard. (12:16) (Punt formation) T.Masthay punts 51 yards to end zone, Center-B.Goode, Touchback. 4-11-GB 49 Tennessee Titans at 12:07 1-10-TEN 20 (12:07) B.Sankey left guard to TEN 21 for 1 yard (N.Perry; M.Pennel). TEN-C.Spencer was injured during the play. His return is Questionable. 2-9-TEN 21 (11:31) B.Sankey up the middle to TEN 22 for 1 yard (S.Barrington; J.Bush). 3-8-TEN 22 (10:52) (Shotgun) C.Whitehurst pass short middle to T.Thompson to TEN 29 for 7 yards (J.Bush; M.Hyde). 4-1-TEN 29 (10:07) (Punt formation) B.Kern punts 44 yards to GB 27, Center-B.Brinkley, fair catch by M.Hyde. Green Bay Packers at 9:59 1-10-GB 27 (9:59) D.Harris right guard to GB 29 for 2 yards (K.Klug). 2-8-GB 29 (9:31) (No Huddle) D.Harris right guard to GB 28 for -1 yards (D.Jones). 3-9-GB 28 (8:59) (Shotgun) PENALTY on TEN-A.Ayers, Neutral Zone Infraction, 5 yards, enforced at GB 28 - No Play. 3-4-GB 33 (8:47) (Shotgun) M.Flynn pass incomplete deep middle to B.Bostick. PENALTY on TEN-A.Ayers, Defensive Holding, 5 yards, enforced at GB 33 - No Play. X6 1-10-GB 38 (8:41) M.Flynn pass short right to D.Adams to GB 47 for 9 yards (T.Campbell). **R**7 2-1-GB 47 (8:18) (No Huddle) D.Harris up the middle to TEN 48 for 5 yards (M.Fokou). 1-10-TEN 48 (7:50) D.Harris up the middle to TEN 29 for 19 yards (M.Huff). PENALTY on GB-B.Bostick, Offensive Holding, 10 yards, enforced at TEN 46. 1-18-GB 44 (7:27) (Shotgun) M.Flynn pass short left to B.Bostick to TEN 32 for 24 yards (Z.Gooden; A.Woods). **P8** 1-10-TEN 32 (6:51) (No Huddle, Shotgun) M.Flynn pass incomplete deep left to J.Boykin. PENALTY on GB-J.Boykin, Offensive Pass Interference, 10 yards, enforced at TEN 32 - No Play. 1-19-TEN 42 (6:46) M.Flynn pass incomplete to D.Adams. 2-19-TEN 42 (6:41) (Shotgun) M.Hill up the middle to TEN 42 for no gain (D.Stafford). 3-19-TEN 42 (6:05) (Shotgun) M.Flynn pass incomplete short right to R.Rodgers. 4-19-TEN 42 (6:01) (Punt formation) T.Masthay punts 22 yards to TEN 20, Center-B.Goode, out of bounds. Tennessee Titans at 5:53 1-10-TEN 20 (5:53) C.Whitehurst pass short left to J.Battle to TEN 31 for 11 yards (H.Clinton-Dix). P4 (5:10) (Shotgun) C.Whitehurst pass short right to J.Schepler to TEN 35 for 4 yards (B.Jones). 1-10-TEN 31 2-6-TEN 35 (4:24) (Shotgun) PENALTY on TEN-C. Whitehurst, Delay of Game, 5 yards, enforced at TEN 35 - No Play. 2-11-TEN 30 (4:05) (Shotgun) C. Whitehurst pass short left to B. Sankey to TEN 40 for 10 yards (J. Bush). 3-1-TEN 40 (3:25) B.Sankey right end to TEN 44 for 4 yards (M.Hyde; C.Hayward). R5 1-10-TEN 44 (2:37) (Shotgun) C.Whitehurst pass short middle to T.Thompson to GB 48 for 8 yards (J.Bush). 2-2-GB 48 (2:06) (Shotgun) C.Whitehurst pass incomplete deep middle to T.Thompson (H.Clinton-Dix). Two-Minute Warning 3-2-GB 48 (2:00) (Shotgun) C.Whitehurst pass short right to B.Sankey to GB 25 for 23 yards (H.Clinton-Dix). P6 (1:09) (No Huddle, Shotgun) C.Whitehurst pass to M.Mariani to GB 28 for -3 yards (J.Bush; J.Boyd). 1-10-GB 25 Timeout #1 by TEN at 00:58. 2-13-GB 28 (:58) (Shotgun) C.Whitehurst sacked at GB 35 for -7 yards (J.Bush). Timeout #2 by TEN at 00:51.

Green Bay Packers at 0:36

3-20-GB 35

4-20-GB 35

1-10-GB 13 (:36) (Shotgun) S.Tolzien scrambles up the middle to GB 26 for 13 yards (T.Campbell).

(:51) (Shotgun) C. Whitehurst pass incomplete short left to D. Hagan.

(:45) (Punt formation) B.Kern punts 22 yards to GB 13, Center-B.Brinkley, out of bounds.

Timeout #1 by GB at 00:27.

1-10-GB 26 (:27) (Shotgun) S.Tolzien pass incomplete deep left to A.Quarless.

2-10-GB 26 (:21) (Shotgun) S.Tolzien pass incomplete short left to M.Hill.

3-10-GB 26 (:17) (Shotgun) S.Tolzien pass short middle to M.White to GB 38 for 12 yards (M.Fokou).

P10
Timeout #2 by GB at 00:11.

1-10-GB 38 (:11) (Shotgun) S.Tolzien pass short left to D.Adams pushed ob at TEN 49 for 13 yards (M.Pellerin).

P11
1-10-TEN 49 (:05) (Shotgun) S.Tolzien sacked at GB 37 for -14 yards (M.Huff).

END OF QUARTER		Time	F	irst D	owns		Efficiencies			
	Score	Poss	R	P	X	T	3 Down	4 Down		
Green Bay Packers	7	6:13	2	3	1	6	1/3	0/0		
Tennessee Titans	6	8:47	1	2	0	3	2/5	0/0		

Play By Play Third Quarter 8/9/2014

TEN elects to Receive, and GB elects to defend the South goal.

T.Masthay kicks 63 yards from GB 35 to TEN 2. M.Mariani to TEN 15 for 13 yards (J.Thomas).

Tennessee	Titans at 1	15:00, (1	st play from	scrimmage 14:54)

2-11-TEN 14	(14:16) B.Sankey left guard to TEN 15 for 1 yard (J.Bush).	
3-10-TEN 15	(13:37) (Shotgun) C. Whitehurst pass short right to M.Mariani to TEN 26 for 11 yards (S.Richardson).	P7

(14:54) C.Whitehurst FUMBLES (Aborted) at TEN 15, and recovers at TEN 14. C.Whitehurst to TEN 14 for no gain (K.Thornton).

1-10-TEN 26 (12:52) B.Sankey right end to TEN 26 for no gain (J.Rolle).

2-10-TEN 26 (12:07) B.Sankey left end to TEN 27 for 1 yard (J.Doughty; J.Bush).

3-9-TEN 27 (11:29) (Shotgun) C.Whitehurst pass incomplete deep middle to M.Mariani.

4-9-TEN 27 (11:24) (Punt formation) B.Kern punts 51 yards to GB 22, Center-B.Brinkley. M.Hyde MUFFS catch, and recovers at GB 21. M.Hyde, dead ball

declared at GB 21 for no gain.

Green Bay Packers at 11:15

1-10-TEN 15

1-10-GB 21	(11:15)	R.Neal left tackle to GB 21 for no gain (D.Stafford).
------------	---------	---

2-10-GB 21 (10:47) S.Tolzien pass short middle to C.Harper to GB 38 for 17 yards (K.Wooten).

R13

P14

R15

R8

X9

P10

R11

P12

P16

P17

1-10-GB 38 (10:21) (No Huddle) R.Neal right guard to TEN 47 for 15 yards (K.Wooten).

1-10-TEN 47 (9:53) (No Huddle) S.Tolzien sacked at GB 45 for -8 yards. FUMBLES, and recovers at GB 42. S.Tolzien to GB 42 for no gain (B.Copeland).

2-21-GB 42 (9:15) S.Tolzien pass deep left to C.Harper pushed ob at TEN 20 for 38 yards (M.Huff).

1-10-TEN 20 (8:45) (No Huddle) R.Neal right end pushed ob at TEN 12 for 8 yards (M.Huff). TEN-C.McCarthy was injured during the play. His return is

Questionable.

Timeout #1 by GB at 08:07.

2-2-TEN 12 (8:07) R.Neal left end for 12 yards, TOUCHDOWN.

The Replay Official challenged the runner broke the plane ruling, and the play was Upheld. The ruling on the field stands.

TWO-POINT CONVERSION ATTEMPT. S. Tolzien pass to C. Harper is incomplete. ATTEMPT FAILS.

GB 13 TEN 6, 7 plays, 79 yards, 3:16 drive, 7:01 elapsed

M.Crosby kicks 65 yards from GB 35 to end zone, Touchback.

Tennessee Titans at 7:59

1 10 CD 22

1-10-TEN 20 (7:59) I	3.Sankey right tackle to TEN 21 for	or 1 yard (K.Jones).
----------------------	-------------------------------------	----------------------

2-9-TEN 21 (7:14) C.Whitehurst scrambles right end pushed ob at TEN 23 for 2 yards (R.White).

3-7-TEN 23 (6:37) (Shotgun) C.Whitehurst scrambles right end pushed ob at TEN 32 for 9 yards (N.Palmer).

1-10-TEN 32 (6:06) B.Sankey right tackle to TEN 35 for 3 yards (N.Palmer).

2-7-TEN 35 (5:26) (Shotgun) C.Whitehurst pass incomplete deep right to M.Preston.

PENALTY on GB-D.Goodson, Defensive Pass Interference, 22 yards, enforced at TEN 35 - No Play.

1-10-GB 43 (5:21) C.Whitehurst pass deep right to T.Thompson ran ob at GB 25 for 18 yards.

1-10-GB 25 (4:48) B.Sankey left tackle to GB 16 for 9 yards (C.Banjo; K.Jones).

2-1-GB 16 (4:07) B.Sankey up the middle to GB 8 for 8 yards (S.Richardson; N.Palmer).

1-8-GB 8 (3:27) B.Sankey right guard to GB 5 for 3 yards (K.Jones).

Timeout #1 by TEN at 02:41.

2-5-GB 5 (2:41) (Shotgun) C.Whitehurst pass incomplete short left to M.Mariani (R.White).

3-5-GB 5 (2:36) (Shotgun) C.Whitehurst pass short right to B.Sankey for 5 yards, TOUCHDOWN.

T.Coons extra point is GOOD, Center-B.Brinkley, Holder-B.Kern.

GB 13 TEN 13, 10 plays, 80 yards, 1 penalty, 5:27 drive, 12:28 elapsed

M.Bonani kicks 66 yards from TEN 35 to GB -1. K.Dorsey to GB 22 for 23 yards (P.Bailey).

Green Bay Packers at 2:32, (1st play from scrimmage 2:26)

1-10-GB 22	(2:26) L.Perkins up the middle to GB 23 for 1 yard (A.Williamson).

2-9-GB 23 (2:01) (No Huddle) S.Tolzien pass short left to A.Gillett to GB 44 for 21 yards (D.Hinds).

1-10-GB 44 (1:30) (No Huddle) L.Perkins left end pushed ob at GB 45 for 1 yard (D.Hinds).

2-9-GB 45 (1:10) S.Tolzien pass short right to K.Dorsey to GB 48 for 3 yards (M.Huff).

3-6-GB 48 (:37) (Shotgun) S.Tolzien pass short right to K.Dorsey to TEN 39 for 13 yards (R.Anderson).

1111 - GD 22 C 1 1 / A WE'II'

1-10-TEN 39 (:07) (No Huddle) S.Tolzien pass incomplete short right to K.Dorsey.

2-10-TEN 39 (:03) (No Huddle) S.Tolzien pass short right to K.Dorsey to TEN 32 for 7 yards (R.Anderson).

END OF QUARTER		Time	F	irst D	owns		Efficiencies		
	Score	Poss	R	P	X	T	3 Down	4 Down	
Green Bay Packers	13	5:48	2	4	0	6	1/1	0/0	
Tennessee Titans	13	9:12	2	3	1	6	3/4	0/0	

	Green Bay Packers vs Tennessee Titans at LP Field	
Play By Play	Fourth Quarter	/9/2014
Green Bay Packers of	continued.	
3-3-TEN 32	(15:00) L.Perkins right tackle to TEN 32 for no gain (R.Anderson).	
4-3-TEN 32	(14:23) (Shotgun) S.Tolzien pass incomplete short left to C.Harper.	
Tennessee Titans at	14:18	
1-10-TEN 32	(14:18) A.Andrews to TEN 35 for 3 yards (K.Jones; K.Thornton).	
2-7-TEN 35	(13:34) Z.Mettenberger scrambles up the middle to TEN 40 for 5 yards (J.Doughty).	
3-2-TEN 40	(12:54) (Shotgun) Z.Mettenberger pass short left to I.Williams to GB 44 for 16 yards (C.Clay).	P13
	Penalty on GB-S.Richardson, Defensive Holding, declined.	
1-10-GB 44	(12:24) Z.Mettenberger pass incomplete short middle to M.Preston [N.Palmer].	
2-10-GB 44	(12:17) Z.Mettenberger pass incomplete deep right to M.Preston (D.Goodson).	
3-10-GB 44	(12:09) (Shotgun) Z.Mettenberger sacked at TEN 48 for -8 yards (J.Rolle). FUMBLES (J.Rolle), RECOVERED by GB-J.Doughty at TEN 39.	
Green Bay Packers	J.Doughty to TEN 39 for no gain (J.Battle).	
1-10-TEN 39	(11:55) C.Rettig left tackle to TEN 40 for -1 yards (P.Bailey).	
2-11-TEN 40	(11:17) R.Neal up the middle to TEN 36 for 4 yards (P.Bailey).	
	(10:38) (Shotgun) C.Rettig sacked at TEN 43 for -7 yards (L.Edwards).	
3-7-TEN 36		
4-14-TEN 43	(9:53) (Punt formation) T.Masthay punts 36 yards to TEN 7, Center-B.Goode, downed by GB-A.Dennard.	
Tennessee Titans at		
1-10-TEN 7	(9:43) A.Andrews up the middle to TEN 8 for 1 yard (M.Pennel).	
2-9-TEN 8	(9:07) Z.Mettenberger pass short left to C.Mooney to TEN 13 for 5 yards (J.Doughty).	371.4
1 10 FFN 12	PENALTY on GB-L.Robinson, Illegal Use of Hands, 5 yards, enforced at TEN 8 - No Play.	X14
<u>1-10-TEN 13</u>	(8:44) (Shotgun) Z.Mettenberger pass short middle intended for J.Battle INTERCEPTED by K.Jones at TEN 21. K.Jones pushed ob at TEN 13 fo 8 yards (B.Stingily).	r
Green Bay Packers		
1-10-TEN 13	(8:33) L.Perkins left guard to TEN 10 for 3 yards (K.Wooten).	
2-7-TEN 10	(7:54) L.Perkins left end to TEN 14 for -4 yards (H.Smith).	
3-11-TEN 14	(7:12) (Shotgun) C.Rettig pass incomplete short middle to J.Perillo (C.Anunoby).	
4-11-TEN 14	(7:07) (Field Goal formation) M.Crosby 32 yard field goal is GOOD, Center-B.Goode, Holder-T.Masthay.	
	GB 16 TEN 13, 4 plays, -1 yards, 1:31 drive, 7:58 elapsed	
T.Masthay kicks 65	yards from GB 35 to end zone, Touchback.	-
Tennessee Titans at	t 7:02, (1st play from scrimmage 6:59)	
1-10-TEN 20	(6:59) (Shotgun) Z.Mettenberger pass short middle to M.Preston to TEN 27 for 7 yards (R.White).	
2-3-TEN 27	(6:36) (No Huddle, Shotgun) Z.Mettenberger pass deep right to C.Coffman to GB 47 for 26 yards (J.Doughty).	P15
<u>1-10-GB 47</u>	(6:11) (No Huddle, Shotgun) Z.Mettenberger pass deep middle to B.Robiskie to GB 9 for 38 yards (J.Doughty).	P16
<u>1-9-GB 9</u>	(5:44) (No Huddle, Shotgun) J.Battle up the middle to GB 7 for 2 yards (J.Doughty; K.Jones).	
2-7-GB 7	(5:06) J.Battle right end for 7 yards, TOUCHDOWN.	R17
	M.Bonani extra point is GOOD, Center-B.Brinkley, Holder-B.Kern.	
	GB 16 TEN 20, 5 plays, 80 yards, 2:00 drive, 9:58 elapsed	7
T.Coons kicks 66 ya	rds from TEN 35 to GB -1. R.Neal to GB 21 for 22 yards (W.Wright).	1
PENALTY on GB-M	White, Offensive Holding, 10 yards, enforced at GB 21.	
Green Bay Packers	at 5:02, (1st play from scrimmage 4:57)	
1-10-GB 11	(4:57) L.Perkins up the middle to GB 16 for 5 yards (W.Wright).	
2-5-GB 16	(4:20) C.Rettig pass incomplete deep middle to A.Gillett.	
	PENALTY on TEN-M.Anthony, Defensive Pass Interference, 41 yards, enforced at GB 16 - No Play.	X18
	Timeout #2 by GB at 04:13.	
1-10-TEN 43	(4:13) L.Perkins left end to TEN 40 for 3 yards (C.Anunoby).	
2-7-TEN 40	(3:31) C.Rettig sacked at TEN 43 for -3 yards (P.Bailey).	
3-10-TEN 43	(2:43) (Shotgun) C.Rettig pass short left to J.Perillo to TEN 33 for 10 yards (A.Williamson; K.Wooten).	P19
1-10-TEN 33	(2:02) L.Perkins right end pushed ob at TEN 24 for 9 yards (M.Anthony).	
Two-Minute Warnin		
2-1-TEN 24	(1:56) (Shotgun) L.Perkins up the middle to TEN 24 for no gain (C.Anunoby).	
2.1 FFFN 24	(1.04) (AL IV. 11) (B. (1.15) (B.	

(1:34) (No Huddle, Shotgun) L.Perkins left guard to TEN 24 for no gain (P.Bailey).

3-1-TEN 24

4-1-TEN 24 (:58) (Shotgun) C.Rettig pass incomplete deep left to K.Dorsey (R.Anderson).

Tennessee Titans at 0:52

1-10-TEN 24 $\,$ (:52) Z.Mettenberger kneels to TEN 23 for -1 yards.

2-11-TEN 23 (:33) Z.Mettenberger kneels to TEN 22 for -1 yards.

END OF QUARTER		Time	F	irst D	owns		Efficiencies		
	Score	Poss	R	P	\mathbf{X}	T	3 Down	4 Down	
Green Bay Packers	16	8:35	0	1	1	2	1/5	0/2	
Tennessee Titans	20	6:25	1	3	1	5	1/2	0/0	

Miscellaneous Statistics Report

Green Bay Packers vs Tennessee Titans 8/9/2014 at LP Field

Ten Longest Plays for Green Bay Packers

Yards	Qtr	Play Start	Play Description
38	3	2-21-GB 42	(9:15) S.Tolzien pass deep left to C.Harper pushed ob at TEN 20 for 38 yards (M.Huff).
24	2	1-18-GB 44	(7:27) (Shotgun) M.Flynn pass short left to B.Bostick to TEN 32 for 24 yards (Z.Gooden; A.Woods).
21	3	2-9-GB 23	(2:01) (No Huddle) S.Tolzien pass short left to A.Gillett to GB 44 for 21 yards (D.Hinds).
20	1	1-10-TEN 20	(10:41) J.Starks up the middle for 20 yards, TOUCHDOWN.
17	3	2-10-GB 21	(10:47) S.Tolzien pass short middle to C.Harper to GB 38 for 17 yards (K.Wooten).
15	3	1-10-GB 38	(10:21) (No Huddle) R.Neal right guard to TEN 47 for 15 yards (K.Wooten).
13	2	1-10-GB 13	(:36) (Shotgun) S.Tolzien scrambles up the middle to GB 26 for 13 yards (T.Campbell).
13	2	1-10-GB 38	(:11) (Shotgun) S.Tolzien pass short left to D.Adams pushed ob at TEN 49 for 13 yards (M.Pellerin).
13	3	3-6-GB 48	(:37) (Shotgun) S.Tolzien pass short right to K.Dorsey to TEN 39 for 13 yards (R.Anderson).
12	2	3-10-GB 26	(:17) (Shotgun) S.Tolzien pass short middle to M.White to GB 38 for 12 yards (M.Fokou).

Ten Longest Plays for Tennessee Titans

Yards	Qtr	Play Start	Play Description
38	4	1-10-GB 47	(6:11) (No Huddle, Shotgun) Z.Mettenberger pass deep middle to B.Robiskie to GB 9 for 38 yards (J.Doughty).
26	4	2-3-TEN 27	(6:36) (No Huddle, Shotgun) Z.Mettenberger pass deep right to C.Coffman to GB 47 for 26 yards (J.Doughty).
23	2	3-2-GB 48	(2:00) (Shotgun) C.Whitehurst pass short right to B.Sankey to GB 25 for 23 yards (H.Clinton-Dix).
18	3	1-10-GB 43	(5:21) C.Whitehurst pass deep right to T.Thompson ran ob at GB 25 for 18 yards.
16	4	3-2-TEN 40	(12:54) (Shotgun) Z.Mettenberger pass short left to I.Williams to GB 44 for 16 yards (C.Clay).
13	1	1-10-GB 13	(4:27) S.Greene left guard for 13 yards, TOUCHDOWN.
11	2	1-10-TEN 20	(5:53) C.Whitehurst pass short left to J.Battle to TEN 31 for 11 yards (H.Clinton-Dix).
11	3	3-10-TEN 15	(13:37) (Shotgun) C.Whitehurst pass short right to M.Mariani to TEN 26 for 11 yards (S.Richardson).
10	1	2-8-TEN 16	(:30) D.McCluster right guard to TEN 26 for 10 yards (M.Hyde).
10	2	2-11-TEN 30	(4:05) (Shotgun) C.Whitehurst pass short left to B.Sankey to TEN 40 for 10 yards (J.Bush).

Touchdown Sco	ring Information	Offense	Defense	Special Teams
VISITOR	Green Bay Packers	2	0	0
HOME	Tennessee Titans	3	0	0

Player Scoring Information

Clul	o Player	TD	Rush TD	Rec K TD	O TD	Punt Ir TD	nt TD	Fum TD	Misc TD	FG	XP	2Pt Rush	2Pt Rec	Sfty	Points
GB	J.Starks	0	1	0	0	0	0	0	0	0	0	0	0	0	6
GB	R.Neal	0	1	0	0	0	0	0	0	0	0	0	0	0	6
GB	M.Crosby	0	0	0	0	0	0	0	0	1	1	0	0	0	4
TEN	S.Greene	0	1	0	0	0	0	0	0	0	0	0	0	0	6
TEN	J.Battle	0	1	0	0	0	0	0	0	0	0	0	0	0	6
TEN	B.Sankey	0	0	1	0	0	0	0	0	0	0	0	0	0	6
TEN	M.Bonani	0	0	0	0	0	0	0	0	0	1	0	0	0	1
TEN	T.Coons	0	0	0	0	0	0	0	0	0	1	0	0	0	1

Possession Detail	First H	alf	Second I	lalf	Game			
	Visitor	Home	Visitor	Home	Visitor	Home		
Largest Lead	7	0	7	4	7	4		
Drives Leading	5	0	1	1	6	1		
Time of Possession Leading	10:33	0:00	3:16	0:52	13:49	0:52		
Largest Deficit	0	-7	-4	-7	-4	-7		
Drives Trailing	0	6	1	3	1	9		
Time of Possession Trailing	0:00	15:01	4:10	11:12	4:10	26:13		
Times Score Tied Up		0		1		1		
Lead Changes		1		2		3		

Playtime Percentage

Percent of playtime per player on offense, defense and special teams

Percent of playtime per player on offer Green Bay Packers								offense, defense and special teams Tennessee Titans							
			ense	Defe	nse	Special '	Teams				ense		ense	Special	Teams
A Adams	Т	60	88%			1		T Lewan	Т	47	77%			2	8%
L Taylor	G	45	66%			1		E Olsen	G	47	77%			2	8%
D Sherrod	Т	45	66%			1		B Stingily	Т	46	75%			2	8%
A Tiller	G	43	63%			2		G Ikard	С	43	70%				
M Flynn	QB	30	44%					T Thompson	TE	33	54%			11	46%
K Dorsey	WR	29	43%			10	42%	T Horn	С	33	54%				
D Adams	WR	29	43%			7		C Whitehurst	QB	33	54%				
C Linsley	С	28	41%					B Sankey	RB	33	54%				
A Gillett	WR	27	40%			3	12%	M Preston	WR	31	51%			5	21%
M White	WR	26	38%			2	8%	B Robiskie	WR	23	38%				
C Harper	WR	24	35%			5	21%	D Hagan	WR	22	36%			5	21%
G Gerhart	С	24	35%			1	4%	J Hunter	WR	20	33%				
S Tolzien	QB	23	34%					J Schepler	TE	19	31%			7	29%
J Boykin	WR	22	32%			5	21%	Z Mettenberger	QB	16	26%				
L Perkins	RB	21	31%			1	4%	J McCray	G	16	26%				
J Tretter	Т	16	24%			1	4%	M Mariani	WR	15	25%			10	42%
J Perillo	TE	15	22%			4	17%	J Battle	RB	14	23%			9	38%
J McCray	G	15	22%			3	12%	C Coffman	TE	13	21%			6	25%
R Rodgers	TE	15	22%			3	12%	B Schwenke	С	12	20%			2	8%
J Vujnovich	Т	15	22%			1	4%	C Warmack	G	12	20%			1	4%
C Rettig	QB	15	22%					A Levitre	G	12	20%			1	4%
A Quarless	TE	15	22%					M Oher	Т	12	20%			1	4%
J Fullington	T		22%			_		M Roos	Т	12	20%			1	4%
M Hill	RB	14	21%			2	8%	N Washington	WR	12	20%			1	4%
G Sheppard	WR		21%			2	8%	J Locker	QB	12	20%				
D Harris	RB	13	19%			6	25%	K Wright	WR	11	18%				
R Taylor J Stoneburner	TE		18%			7	29%	C Mooney	FB	10	16%			9	38%
	TE TE		18%			2	8% 25%	C Stevens	TE	10	16%			4	17%
B Bostick R Neal			16% 16%			6 2	25%	I Williams	WR	10	16%				
J Starks	RB RB	9	13%			5	21%	A Andrews	RB	9	15%			2	8%
I Liaina	RB	9	13%			3	21 /0	D Walker	TE	8	13%				
B Bulaga	T	8	12%			1	4%	S Greene	RB	7	11%				
J Sitton	G	8	12%			1	4%	C Spencer	С	5	8%				
T Lang	G	8	12%			1	4%	D McCluster	RB	5	8%				
D Bakhtiari	T	8	12%			1	4%	J Adams	Т	2	3%			3	12%
R Cobb	WR	8	12%					W Poehls	Т	2	3%			1	4%
J Kuhn	FB	6	9%			2	8%	V Merisma	Т	2	3%				
J Doughty	LB			33	54%	3	12%	K Danser	G	2	3%				
K Thornton	DE			30	49%	1	4%	M Huff	DB			42	62%	9	38%
H Clinton-Dix	DB			28	46%	7	29%	K Wooten	DB			38	56%	8	33%
M Hyde	СВ				46%	7	29%	M Pellerin	DB			37	54%	8	33%
D Goodson	DB			27	44%	10	42%	D Stafford	SS			33	49%	12	50%
C Banjo	FS			27	44%	8	33%	T Campbell	СВ			33	49%	7	29%
S Richardson	SS			26	43%	6	25%	A Ayers	LB			33	49%		

N Perry	LB	26	43%	2	8%	A Williamson	LB	32	47%	13	54%
J Rolle	DB	25	41%	8	33%	B Copeland	LB	32	47%	1	4%
K Jones	LB	25	41%	4	17%	D Jones	DT	29	43%	5	21%
L Robinson	DE	25	41%	3	12%	Z Gooden	LB	28	41%	12	50%
C Hayward	СВ	24	39%	7	29%	D Hinds	LB	26	38%	6	25%
N Palmer	LB	23	38%	8	33%	K Klug	DE	26	38%	2	8%
M Pennel	DT	23	38%	2	8%	M Fokou	LB	25	37%	1	4%
D Jones	DE	20	33%	4	17%	S Phillips	LB	25	37%		
M Neal	LB	19	31%	1	4%	P Bailey	LB	24	35%	16	67%
S Barrington	LB	18	30%	7		C Anunoby	NT	24	35%	1	4%
D House	СВ	18	30%	6	25%	H Smith	DB	24	35%	1	4%
C Gray	DE	18	30%	3	12%	L Edwards	DE	20	29%	6	25%
R White	DB	18	30%	2	8%	G Wilson	FS	19	28%	8	33%
C Clay	DB	17	28%	5	21%	R Anderson	DB	17	25%	2	8%
M Daniels	DE	17	28%	3	12%	A Woods	DT	15	22%	3	12%
J Lattimore	LB	16	26%	8	33%	C Sensabaugh	СВ	13	19%	7	29%
J Bush	СВ	16	26%	5	21%	D Morgan	DE	12	18%	1	4%
A Mulumba	LB	13	21%	7	29%	L Coleman	DT	12	18%	1	4%
B Jones	LB	12	20%	2	8%	M Anthony	DB	11	16%	1	4%
A Dennard	DB	11	18%	5	21%	J Casey	DT	11	16%	1	4%
C Matthews	LB	10	16%	1	4%	J McCourty	СВ	11	16%	1	4%
J Peppers	LB	10	16%	1	4%	R Pitoitua	DE	11	16%	1	4%
T Williams	СВ	10	16%			W Woodyard	LB	11	16%	1	4%
S Shields	СВ	9	15%	2	8%	K Wimbley	DE	11	16%	1	4%
A Hawk	LB	9	15%			B Pollard	SS	11	16%	1	4%
C Bradford	LB	8	13%	6	25%	W Wright	DB	11	16%	1	4%
J Boyd	NT	8	13%	2	8%	B Wreh-Wilson	DB	10	15%	8	33%
B Raji	DT	8	13%			M Griffin	FS	9	13%	1	4%
J Elliott	LB	6	10%	2	8%	S Hill	DT	8	12%	1	4%
A Hubbard	LB	6	10%			Z Brown	LB	8	12%	-	170
J Thomas	LB	4	7%	6	25%	C McCarthy	LB	6	9%	6	25%
T Masthay	Р			9	38%	B Kern	P	U	J /U	9	38%
B Goode	LS			7	29%	B Brinkley	LS			8	33%
M Crosby	K			4	17%	M Bonani	K			4	17%
						T Coons	K			3	12%
						W James	RB			1	4%