


## PACKERS WEEKLY MEDIA INFORMATION PACKET

OAKLAND RAIDERS VS GREEN BAY PACKERS FRIDAY, AUGUST 22, 2014 @ 7:00 PM CDT - LAMBEAU FIELD



Jason Wahlers, Aaron Popkey, Sarah Quick, Tom Fanning, Nathan LoCascio

VOL. XVI; NO. 5

#### GREEN BAY, AUG. 18, 2014

#### PRESEASON GAME 3

GREEN BAY (1-1) VS. OAKLAND (1-1) Friday, Aug. 22 Lambeau Field 7 p.m. CDT

#### PACKERS TAKE ON RAIDERS IN PRESEASON HOME OPENER

The Green Bay Packers return home to play the Oakland Raiders in a nationally televised game on CBS. It will be the 21st time in the last 22 seasons that the Packers have appeared on national TV at least once during the preseason.



- The Packers and Raiders are meeting for the first time during the preseason since 2001, when Green Bay traveled to Oakland for the preseason finale.
- This will be the ninth time the Packers have played the Raiders during the preseason. It will be the third time in nine contests that the two clubs have met at Lambeau Field. Three contests have taken place in Oakland. and one each in Los Angeles, Canton and Milwaukee.
- ▶ Oakland has won each of the last two preseason games between the two, while the Packers have reeled off six straight victories against the Raiders during the regular season.
- ► Under head coach Mike McCarthy, the Packers have only played Oakland twice during the regular season, winning both contests by a combined score of 84-23.
- Green Bay has won its third game of the preseason five of the last six
- This is the first time since 2003 that the Packers have closed the preseason with two home games. That year, the Packers opened the preseason in the Hall of Fame game in Canton, Ohio, then played two road games before finishing with two games at Lambeau Field.
- Following the contest vs. Oakland this Friday, the Packers will host the Kansas City Chiefs at Lambeau Field on Thursday, Aug. 28, in the 54th annual Bishop's Charities Game. It will be the fifth straight year that Green Bay has faced Kansas City to close out the preseason.

#### MIDWEST SHRINE GAME

One of the NFL's longest team traditions, the Upper Midwest Shrine Game kicks off its 65th installment Friday night. It marks the third time the Packers have hosted the Raiders in the charity game (1981 and 1998). Green Bay is 32-29-3 all-time in the series.

- Each season, the Packers donate a percentage of the gate to the Shriners' Hospitals for Children. The Shriners' facilities provide specialized medical services, helping children with birth defects and other injuries, at absolutely no cost. To date, the series has raised more than \$3.4 million for the Midwest Shrine's burn centers and hospitals for crippled children.
- ►The series has called three separate stadiums home: Milwaukee's State Fair Park (1950-51), Milwaukee County Stadium (1952-82, 1984-94) and Lambeau Field (1983, 1995-present).
- ▶In his first season leading the Packers, Vince Lombardi made an agreement with George Halas to play in the Shrine game annually. Green Bay and Chicago played each preseason at County Stadium from 1959-73.

▶ The Packers annually designate the Shrine game as the first 'Gold package' game for season-ticket holders primarily from the Milwaukee area. The team created the three-game package after moving all of its home games to Green Bay in 1995. Also in the 'Gold package' this season are the contests against Minnesota (Oct. 2) and Philadelphia (Nov. 16).

#### WITH THE CALL

Friday night's game will be televised to a national audience on CBS, with play-by-play man Jim Nantz and color analyst Phil Simms handling the call from the broadcast booth and Tracy Wolfson reporting from the sidelines.



- ▶ In Wisconsin, CBS affiliates around the state, including WFRV (Ch. 5) in Green Bay and WDJT (Ch. 58) in Milwaukee, will carry the Friday night
- ► Milwaukee's WTMJ (620 AM), airing Green Bay games since November 1929, heads up the Packers Radio Network that is made up of 50 stations in five states. Wayne Larrivee (play-by-play) and two-time Packers Pro Bowler Larry McCarren (color) call the action. McCarren first joined the team's broadcasts in 1995 and enters his 20th season calling Packers' games. After originally being paired together in 1999, McCarren and Larrivee enter their 16th season of broadcasts together.

PRESEASON		
ent	Time (CT)	TV
ssee Titans	L, 16-20	69,143
uis Rams	W, 21-7	55,072
	7 p.m.	CBS
	6 p.m.	Packers TV
GULAR SEASO	N	
ent	Time (CT)	TV
e Seahawks	7:30 p.m.	NBC
RK JETS	3:25 p.m.	CBS
t Lions	12 p.m.	FOX
go Bears	12 p.m.	FOX
OTA VIKINGS (Gold Pkg	.) 7:25 p.m.	CBS/NFLN
Dolphins	*12 p.m.	FOX
NA PANTHERS	*12 p.m.	FOX
Orleans Saints	*7:30 p.m.	NBC
te		
D BEARS	*7:30 p.m.	NBC
ELPHIA EAGLES (Gold P	kg.) . *12 p.m.	FOX
sota Vikings	*12 p.m.	FOX
GLAND PATRIOTS	*3:25 p.m.	CBS
A FALCONS	7:30 p.m.	ESPN
o Bills	*12 p.m.	FOX
a Bay Buccaneers	*12 p.m.	FOX
LIONS	*12 p.m.	FOX
ast may shift due to N	FL flexible sch	eduling
	ent ssee Titans uis Rams D RAIDERS (Gold Pkg.) st Shrine Game) CITY CHIEFS 's Charities Game)  EGULAR SEASOI ent e Seahawks RK JETS t Lions go Bears OTA VIKINGS (Gold Pkg i Dolphins VA PANTHERS Drleans Saints tte D BEARS ELPHIA EAGLES (Gold P esota Vikings GLAND PATRIOTS A FALCONS O Bills a Bay Buccaneers I LIONS	### Time (CT) ### Ssee Titans





#### **BREAKING DOWN THE ROSTER**

The Packers' 89-man roster is composed of 45 offensive players, 41 defensive players and three specialists.

- ▶ Of the 89 players on Green Bay's roster, 40 of them (44.9 percent) were draft picks of the Packers. Dating back to 2009, Green Bay has selected seven players in the first round, all of which are still on the team.
- ► Green Bay has 45 players on the roster that began their careers as non-drafted free agents, with 28 of those originally signed by Green Bay.
- ► More than 60 percent of the players (56 of 90, 62.2 percent) on Green Bay's roster entered the league as a sixth-round or seventh-round pick or as a non-drafted player.
- ► The Packers have nine players on the roster that played in the NFL prior to the 2009 season, and four of those players began their pro careers as non-drafted free agents (CB Tramon Williams, CB Jarrett Bush, FB John Kuhn, LS Brett Goode).
- ► Of the 89 players on the roster, 68 began their pro careers with the Packers (76.4 percent).
- ▶ Only 19 of the 89 players on the roster (21.3 percent) were selected in the first three rounds of the draft, with 18 being drafted by the Packers.
- ▶ Of the 89 players on the roster, 79 of them (88.8 percent) are 28 years old or younger (as of Aug. 1) and 50 players (56.1 percent) are 24 years old or younger.

#### GREEN BAY'S ROSTER ... BY AGE (as of Aug. 22) 21-24 50 players 25-28 29 players 29-32 9 players 33-plus 1 players BY EXPERIENCE R-1 35 players 2-3 25 players 4-5 13 players 6-9 14 players 10-plus 2 players BY DRAFT ROUND 1st 10 players 2nd/3rd 9 players 4th/5th 14 players 6th/7th 11 players 45 players Undrafted

#### PACKERS DEFEAT RAMS IN PRESEASON GAME NO. 2

Green Bay finished the road portion of its preseason slate with a 21-7 victory at St. Louis on Saturday. It was the second consecutive year the Packers beat the Rams in the preseason.

- ▶ Packers QB **Aaron Rodgers** made his preseason debut, finishing 11 of 13 for 128 yards with one touchdown and a passer rating of 133.3. In the two possessions Rodgers played, the Packers offense scored a touchdown and a field goal to take a 10-0 lead. It was the third time Rodgers recorded a 100-plus passer rating in the last four preseason games he has played in. For the sixth consecutive year, Rodgers recorded a passer rating of at least 100.0 in the second preseason game (2009-151.6 / 2010-146.2 / 2011-126.0 / 2012-100.2 / 2013-113.2).
- ▶ Green Bay took the opening possession of the game 86 yards in 12 plays. The Packers used a mix of rushing, including five attempts for 25 yards by RB Eddie Lacy and one scramble for 14 yards by Rodgers,

- and passing, with Rodgers completing all seven attempts to three different receivers for 47 yards. The drive was capped off by a 3-yard touchdown pass from Rodgers to WR **Randall Cobb**. Lacy, who made his preseason debut, totaled 47 yards on seven touches on the drive.
- ▶ The Packers' second possession started at their own 7-yard line and after 12 plays and 80 net yards, K Mason Crosby hit a 31-yard field goal. For the second consecutive drive, Green Bay used a lot of no-huddle and Rodgers completed 5 of 7 passes for 81 yards, including a 22-yard completion to Cobb and a 35-yard pass to TE Andrew Quarless.
- ▶ QB Scott Tolzien came into the game after Rodgers and completed 10 of 15 passes for 107 yards and a passer rating of 87.4 in five possessions.
- ▶ QB Matt Flynn played three possessions and led Green Bay to two scores while attempting three passes, completing two for 44 yards. On his first series, he connected with rookie WR Jeff Janis for a 34-yard touchdown and then converted the two-point attempt by finding rookie WR Davante Adams to make it 18-7 late in the third guarter.
- ▶ After Rams K Greg Zuerlien missed a 55-yard field goal early in the fourth quarter, rookie RB **LaDarius Perkins** accumulated 34 yards on one reception and three rushes to bring the Packers to the St. Louis 12-yard line. After a holding penalty and a sack by St. Louis DE Michael Sam, Green Bay settled for a 49-yard field goal by Crosby to make it 21-7.
- ► The Packers offense produced five plays over 20 yards (22, 25, 27, 34, 35), while the defense only surrendered two over 15 yards (26, 41).
- ► Green Bay's offense outgained St. Louis 386 (125 rushing/261 passing) to 216 (78 rushing/138 passing) in total net yards, averaging 6.0 yards per play compared to 3.5 for the Rams.
- ► The Packers entered the red zone four times while only allowing St. Louis one trip inside the 20-vard line.
- ► Green Bay rookie LB **Jayrone Elliott** recorded three sacks for a combined loss of 22 yards and a forced fumble in the span of four plays. He also led the team with two tackles for a loss and two guarterback hits.
- ▶ Besides Elliott, four other members of the Packers defense recorded one sack each (LB Sam Barrington, S Ha Ha Clinton-Dix, LB Adrian Hubbard, DT Mike Pennel).
- Green Bay's defense racked up 13 tackles for a loss and seven quarterback hits.
- ▶ RB **DuJuan Harris** led the Packers with 32 yards on seven attempts while TE **Andrew Quarless** recorded team highs in receptions (four) and receiving yards (58). In all, 14 different Packers caught at least one pass.

#### **SAVE THE DATE**

Important dates to remember (all times CDT):

- ► Friday, Aug. 22 Preseason game vs. Oakland Raiders, 7 p.m., Lambeau Field (Midwest Shrine Game)
- ► Tuesday, Aug. 26 Roster reduction to a maximum of 75 players by 3 p.m.
- ► Wednesday, Aug. 27 Final practice open to public, 10:15 a.m., Nitschke Field
- ► Thursday, Aug. 28 Preseason game vs. Kansas City Chiefs, 6 p.m., Lambeau Field (Bishop's Charities Game)
- ► Saturday, Aug. 30 Roster reduction to a maximum of 53 players by 3 p.m.
- ► Sunday, Aug. 31 After 11 a.m., clubs may establish a practice squad of eight players

#### THE DOPE ON THIS WEEK'S OPPONENT:

Packers vs. Raiders:

Regular season, all-time: 6-5

Preseason, all-time: 3-5

Postseason, all-time: 1-0 Streaks: The Packers have won each

of the last six regular-season meetings.

Last meeting, regular season:

Dec. 11, 2011, at Lambeau Field; Packers won, 46-16

Last meeting, preseason:

Aug. 31, 2001, at Network Associates Coliseum, Raiders won, 24-13

#### COACHES CAPSULES

Mike McCarthy: 88-50-1, .637, (incl. 6-5 postseason); 9th NFL season

Dennis Allen: 8-24, .250; 3rd NFL season

Head to Head: 0-0

vs. Opponent: McCarthy 2-0 vs. Raiders; Allen 0-0 vs. Packers

- MIKE McCARTHY...Is in his ninth year as the Packers' 14th head coach. ▶ Joined Vince Lombardi and Mike Holmgren as the only coaches to guide the Packers to a Super Bowl title with a win over Pittsburgh in Super Bowl XLV.
- Led the Packers to their fifth consecutive playoff appearance last season, joining New England as the only two NFL teams to do so over that span. Has also led the team to six playoff appearances in the last seven years (2007, 2009-13).
- ► Has guided the Packers to top-10 finishes in scoring each of the past seven seasons (2007-13), joining the Patriots as the only other team to accomplish the feat.
- ► His .637 winning percentage (including playoffs) ranks No. 4 among active NFL coaches (min. 60 games) entering the 2014 season.
- ► Was named Packers head coach on Jan. 12, 2006, his first headcoaching job after 13 years as an NFL assistant.

**DENNIS ALLEN**...Is in his third year as the Raiders' 18th head coach.

- ► At age 41, Allen is the youngest current head coach in the NFL.
- Last season, the Raiders defense ranked sixth in the league in yards per rush (4.6). It was a 21-place improvement in the NFL rankings from 2012. Oakland also tied for second in the league with 15 different players getting to the quarterback.
- ► He has 18 years of coaching experience, including 10 as an NFL assis-
- ▶ Before Allen came to Oakland, he was the defensive coordinator for the Denver Broncos in 2011, a team that won the AFC West.
- ► Previously coached with the New Orleans Saints (2006-10) and Atlanta Falcons (2002-05).

#### THE PACKERS-RAIDERS SERIES

These clubs first met in Super Bowl II, a Packers 33-14 victory to make Green Bay back-to-back Super Bowl champions.

- ▶ The regular-season series started in 1972 and the Raiders won each of the first five matchups. The Packers' first victory against the Raiders during the regular season came in 1990 and Green Bay has not lost to the Raiders since.
- ► In the last six regular-season victories, the Packers have outscored the Raiders 210-70, including scoring at least 35 points in each of the last three games (41, 38, 46).

#### NOTABLE CONNECTIONS

Packers assistant head coach/linebackers Winston Moss played LB for the Raiders for four seasons (1991-94)...Packers West regional scout Sam Seale played for the Raiders for five seasons (1984-87, 1992)... Packers secondary-safeties coach Darren Perry coached defensive backs for the Raiders for two seasons (2007-08) before coming to Green Bay in '09...Packers QB Matt Flynn played for the Raiders for part of the 2013 season...Raiders S Charles Woodson was selected to the Pro Bowl four times (2008-11) and named AP Defensive Player of the Year (2009) when he played for the Packers (2006-12)...Raiders WR James Jones

was originally drafted by Green Bay in the third round (78th overall) of the 2007 NFL Draft and spent the first seven seasons of his career with the Packers...Raiders general manager Reggie McKenzie worked in the Green Bay personnel department from 1994-2011, including serving as the director of pro personnel from 1997-2007 and the director of football operations from 2008-11...Raiders linebackers coach Bob Sanders coached defensive ends (2005) and was the defensive coordinator (2006-08) for the Packers...Raiders director-college scouting Shaun Herock spent 19 years with the Packers, including 11 as the assistant director of college scouting...Raiders college scout Raleigh McKenzie played guard for the Packers from 1999-2000...Raiders DL C.J. Wilson played for the Packers from 2010-13 after orginally being drafted by Green Bay in the seventh round...Raiders S Brandian Ross spent the entire 2011 season and early September 2012 on the Packers' practice squad... Players with connections to California include QB Aaron Rodgers (Chico, University of California), WR Davante Adams (Palo Alto, Fresno State), T David Bakhtiari (San Mateo), LB Carl Bradford (Norco), CB Jarrett Bush (Vacaville), C Garth Gerhart (Norco), CB Davon House (Palmdale), DE Datone Jones (Compton, UCLA), FB Ina Liaina (Oxnard, San Jose State), LB Clay Matthews (Aguora Hills, USC), LB Nick Perry (USC), QB Chase Rettig (San Clemente) and TE Richard Rodgers (University of California)...California natives on the coaching staff include offensive line coach James Campen (Sacramento), defensive quality control coach John Rushing (Merced) and defensive/special teams assistant Jason Simmons (Inglewood)...Seale's son, Ricky, is a fifth-year senior running back at Stanford...Packers defensive coordinator Dom Capers coached at San Jose State (1977) and the University of California (1978-79)...Raiders players with connections to Wisconsin include DE Shelby Harris (Milwaukee), LB Nick Roach (Milwaukee) and S Shelton Johnson (University of Wisconsin)...Roach was a teammate of Packers LB/DE Julius Peppers on the Bears from 2010-13...In 2005, Packers head coach Mike McCarthy and Raiders defensive coordinator Jason Tarver were both on the 49ers coaching staff...McCarthy coached in Kansas City with Raiders senior offensive assistant Al Saunders...Packers VP of football administration/player finance Russ Ball and Saunders both worked for the Chiefs from 1989-98...Seale played for the Chargers while Saunders was the head coach (1988)...In 2006-07, Raiders head coach Dennis Allen coached for the Saints while Ball worked for New Orleans...Ball worked for Washington and Packers defensive line coach Mike Trgovac coached there in 2001 with Raiders assistant head coach/ offensive line Tony Sparano...Packers EVP/General Manager/Director of Football Operations Ted Thompson was the VP of football operations for the Seahawks while Raiders assistant defensive backs coach Marcus Robertson played there in 2001-02...Packers running backs coach Sam Gash was on the Lions' coaching staff with Robertson in 2012...Packers quarterbacks coach Alex Van Pelt and Raiders offensive coordinator Greg Olson worked in the same roles on the Buccaneers coaching staff in 2010-11, and Raiders T Donald Penn played for the Bucs...Van Pelt coached in Buffalo while Sanders coached there (2009) and Raiders QB Trent Edwards played (2007-09)...Perry played for the Steelers while Capers and Raiders special teams coordinator Bobby April worked in the same positions for Pittsburgh...Capers was the head coach for the Carolina Panthers when Raiders quarterbacks coach John DeFilippo was a summer coaching intern in 1997...Packers QB Scott Tolzien and Raiders CBs Tarell Brown and Carlos Rogers were teammates on the 49ers from 2011-12...In 2007, Simmons was a teammate of Raiders QB Matt Schaub on the Texans...In 1993, Reggie McKenzie was a graduate assistant/defense at the University of Tennessee and Packers assistant offensive line coach Steve Marshall was the offensive line coach... Marshall coached at the University of California from 2009-10...Packers special teams coordinator Shawn Slocum and Marshall coached at Texas A&M when Allen was a graduate assistant...Former college teammates include Matthews, Perry and Raiders TE David Ausberry and LB Kaluka Maiava (Southern California), Bakhtiari and Raiders TE Nick Kasa (Colorado), Adams and Raiders QB Derek Carr and K Kevin Goessling (Fresno State), Bush and Penn (Utah State), and Packers LB Nate Palmer and Harris (Illinois State).

#### LAST MEETING, PRESEASON

Aug. 31, 2001, at Network Associates Coliseum, Raiders won, 24-13 ▶ QB Brett Favre played two series, completing 2 of 5 passes for 99 yards, including an 87-yard touchdown to WR Corey Bradford.



#### 2014 OPPONENTS - STRENGTH OF SCHEDULE

► A closer look at the Packers' 2014 opponents:

		Last Overall	Last Lambeau Field
<b>Home Games</b>	'13 Record	Meeting/Result	Meeting/Result
Atlanta	4-12	12/8/13, W, 22-21	12/8/13, W, 22-21
Carolina	12-4	9/18/11, W, 30-23	11/30/08, L, 35-31
Chicago	8-8	12/29/13, W, 33-28	11/4/13, L, 27-20
Detroit	7-9	11/28/13, L, 40-10	10/6/13, W, 22-9
Minnesota	5-10-1	11/24/13, T, 26-26*	11/24/13, T, 26-26*
New England	12-4	12/19/10, L, 31-27	11/19/06, L, 35-0
New York Jets	8-8	10/31/10, W, 9-0	12/3/06, L, 38-10
Philadelphia	10-6	11/10/13, L, 27-13	11/10/13, L, 27-13
Totals	.66-61-1	(.520)	
* - overtime			

	- OVGILIIIIG			
			Last Overall	<b>Last Away Meeting</b>
Ţ	Road Games	'13 Record	Meeting/Result	Meeting/Result
E	Buffalo	6-10	9/19/10, W, 34-7	11/5/06, L, 24-10
(	Chicago	8-8	12/29/13, W, 33-28	12/29/13, W, 33-28
[	Detroit	7-9	11/28/13, L, 40-10	11/28/13, L, 40-10
I	Miami	8-8	10/17/10, L, 23-20*	10/22/06, W, 34-24
I	Minnesota	5-10-1	11/24/13, T, 26-26*	10/27/13, W, 44-31
Ī	New Orleans	11-5	9/30/12, W, 28-27	11/24/08, L, 51-29
(	Seattle	13-3	9/24/12, L, 14-12	9/24/12, L, 14-12
1	Гатра Вау	4-12	11/20/11, W, 35-26	11/8/09, L, 38-28
•	Totals	.62-65-1	(.488)	
4	* – overtime		. ,	
	Overall 13	28-126-2	(504)	

#### A LOOK AT THE SCHEDULE


The Green Bay Packers' 94th NFL regular-season schedule is headlined by five prime-time games (subject to flexible scheduling), including opening the season on Thursday night in Seattle, marking the first time the Packers have faced the defending Super Bowl champions in Week 1.

- ► Green Bay's schedule includes five games against 2013 playoff teams, with three of those contests (Carolina, Philadelphia, New England) at Lambeau Field and two on the road (Seattle, New Orleans). All five playoff teams that the Packers play won at least 10 games last season, and four won their division.
- ► The Packers have three prime-time contests at home (vs. Minnesota on Thursday night in Week 5, vs. Chicago on Sunday night in Week 10 and vs. Atlanta on *Monday Night Football* in Week 14) and two on the road (Thursday night at Seattle in Week 1 and Sunday night at New Orleans in Week 8).
- ▶ The Packers' bye arrives in Week 9 for the first time since 2004.
- ▶ It is the second time in franchise history (1922) that Green Bay opens with three of their first four games on the road.
- ► Two of Green Bay's first five games are played on Thursday night, with the next seven taking place on Sunday, one on the following Monday, and three more on Sunday to close out the regular season.
- ► For the second year in a row and just the third time in nine seasons under Head Coach **Mike McCarthy** (2010), the Packers will open the season on the road. For the third straight season Green Bay will open against an NFC West team after facing San Francisco each of the last two years.
- ▶ Dating back to 2001, the Packers have always played against an NFC team in Week 1. The last AFC team Green Bay faced in Week 1 was the New York Jets, who will visit the Packers in Week 2 for the home opener.

- ► Following the home opener the Packers will go on the road to face two division opponents, Detroit and Chicago, before returning home to face Minnesota in a Thursday night divisional matchup. It will be the sixth time in the last seven seasons they have faced off in primetime.
- ► Green Bay will play two of the next three on the road prior to the Week 9 bye. The Packers travel to Miami for the third time in 23 years and first time since 2006, and to New Orleans in a game on Sunday night, marking the third primetime meeting between the two in the last four contests. Between the two road games, Carolina will travel to Lambeau Field for the first time since 2008.
- ► After the bye week, the Packers return to Sunday night to host the Bears, who they have beaten five of the last six times at home.
- ▶ Philadelphia comes to Lambeau for the second straight season, which is only the second time in the series that the two clubs have played at Green Bay in back-to-back seasons (1933-34).
- ► For the second consecutive season, Green Bay will play Minnesota in Week 12, traveling to face the Vikings in the first outdoor game (TCF Bank Stadium) between the two in Minnesota since they played at Metropolitan Stadium on Nov. 29, 1981.
- ► The last game in November brings New England to Lambeau Field for the first time since 2006 and only its third visit ever to the stadium (1979).
- ▶ December opens with a Monday night matchup at home versus Atlanta. It marks the 22nd straight season the Packers have appeared on *Monday Night Football*.
- ► The next two weeks include road games at Buffalo and Tampa Bay. It will be the Packers' first visit to Buffalo since 2006 and first trip to Tampa Bay in the month of December since 1999.
- ► Green Bay closes the regular season at Lambeau Field against Detroit for the fourth time under McCarthy (2007, 2008, 2011).

# 2013 Results REGULAR SEASON (8-7-1

R	EGULAR SEASON (8:	-7-1)	
Date	Opponent	Result	Att.
Sun., Sept. 8	at San Francisco 49ers	L, 28-34	(69,732)
Sun., Sept. 15	WASHINGTON REDSKINS	W, 38-20	(78,020)
Sun., Sept. 22	at Cincinnati Bengals	L, 30-34	(64,633)
Sun., Sept. 29	Open Date		
Sun., Oct. 6	DETROIT LIONS (Gold Pkg.)	W, 22 <b>-</b> 9	(78,200)
Sun., Oct. 13	at Baltimore Ravens	W, 19-17	(71,319
Sun., Oct. 20	CLEVELAND BROWNS	W, 31-13	(77,804
Sun., Oct. 27	at Minnesota Vikings	W, 44-31	(64,134
Mon., Nov. 4	CHICAGO BEARS	L, 20-27	(78,122
Sun., Nov. 10	PHILADELPHIA EAGLES (Gold Pkg.	)L, 13-27	(78,011
Sun., Nov. 17	at New York Giants	L, 13-27	(79,114
Sun., Nov. 24	MINNESOTA VIKINGS	T, 26-26	(77,871
Thu., Nov. 28	at Detroit Lions	L, 10-40	(64,934
Sun., Dec. 8	ATLANTA FALCONS	W, 22-21	(77,550
Sun., Dec. 15	at Dallas Cowboys	W, 37-36	(91,054
Sun., Dec. 22	PITTSBURGH STEELERS	L, 31-38	(77,999
Sun., Dec. 29	at Chicago Bears	W, 33-28	(62,708
POSTSEASON (0-1)			
Date	Opponent	Result	Att.



#### A HISTORY OF SUCCESS

In 2013, the Packers won the NFC North title to secure their 29th postseason berth in the history of the franchise, third most in league annals:

<u>Team</u>	Postseason Appearances
1. N.Y. Giants	31
2. Dallas	30
3. Green Bay	29

► Last season's Wild Card contest against the 49ers marked Green Bay's 49th postseason game. That moved the Packers into sole possession of the No. 3 spot in NFL history:

<u>Team</u>	Postseason Games
1. Dallas	58
2. Pittsburgh	54
3. Green Bay	49
4. N.Y. Giants	48

► The Packers have a 30-19 all-time record in the postseason, a .612 winning percentage that is currently **No. 2 in the NFL**:

<u>Team</u>	Postseason Winning Pct.
1. Baltimore	.667 (14-7)
2. Green Bay	.612 (30-19)
3. Pittsburgh	.611 (33-21)
4. San Francisco	.600 (30-20)
5t. New England, Oakland	.595 (25-18)

► Green Bay has made the postseason each of the last five seasons, joining New England as the only team in the league to accomplish that feat each year from 2009-13. The streak of five consecutive postseason appearances ranks No. 2 in team history:

<u>Seasons</u>	Consecutive Playoff Berths
1. 1993-98	6
2. 2009-13	5
3. 2001-04	4

- ► With eight wins last season, the Packers enter the 2014 season just two victories shy of becoming the second NFL franchise to win 700 regular-season games.
- ►A look at the top regular-season win totals in league history:

<u>Team</u>	Regular-Season Wins
1. Chicago	730
2. Green Bay	698
3. N.Y. Giants	661
4. Pittsburgh	569
5. Washington	565

#### **RACKING UP YARDS**

Green Bay posted 580 yards of total offense in Week 2 of the 2013 season against the Redskins, the second-best performance in team history behind only a 628-yard effort at Philadelphia on Nov. 11, 1962.

►The Packers generated 6,404 yards of total offense last season, an average of 400.3 yards per game that ranked No. 3 in the NFL:

Team 1. Denver	Yards Per Game 457.3
<ol><li>2. Philadelphia</li><li>3. Green Bay</li></ol>	417.3 <b>400.3</b>
<ol> <li>New Orleans</li> <li>San Diego</li> </ol>	399.4 393.3

► The Packers' 6,404 yards of offense in 2013 were the second most in franchise history, just 78 yards shy of the franchise record. A look at the top single-season yardage totals in team annals, with four of the top six coming under the direction of Head Coach **Mike McCarthy**:

<u>Season</u>	Total Net Yards
1. 2011	6,482
2. 2013	6,404
3. 2004	6,357
4. 1983	6,172
5. 2009	6,065
6. 2007	5,931

► Green Bay averaged 266.8 passing yards per game in 2013, good for No. 6 in the league:

<u>Team</u>	Passing Yards Per Game
1. Denver	340.3
2. New Orleans	307.4
3. Detroit	280.1
4. San Diego	270.5
5. Chicago	267.6
6. Green Bay	266.8

- ► Combined with a ground game that ranked No. 7 in the NFL, the Packers were one of only three teams in the NFL (Philadelphia and New England) that ranked in the top 10 in both passing and rushing offense.
- ► For Green Bay, it marked the first time since 2004 (No. 3 passing/No. 10 rushing) that it finished in the top 10 in the league in both categories.
- ► The Packers have now finished in the top 10 in total offense in seven of the last eight seasons:

<u>Season</u>	Yards Per Game/Ranking
2006	341.1 (9th)
2007	370.7 (2nd)
2008	351.1 (8th)
2009	379.1 (6th)
2010	358.1 (9th)
2011	405.1 (3rd)
2012	359.4 (13th)
2013	400.3 (3rd)





#### **GETTING IT DONE ON THE GROUND**

The Packers posted 196 rushing yards vs. Minnesota in Week 12 last year, their fifth 180-yard rushing game this season.

► Five of the Packers' top six rushing performances since 2009 came in the last 13 games of 2013:

<u>Opponent</u>	Rushing Yards
1. at Cleveland, 10/25/09	202
2. vs. Chicago, 11/4/13	199
3. vs. Minnesota, 11/24/13	196
4t. at Cincinnati, 9/22/13	182
4t. at Minnesota, 10/27/13	182
6. vs. Detroit, 10/6/13	180

► Green Bay's five 180-yard rushing games in 2013 were the most by the Packers since they posted eight in 2003. The Packers were **tied for No.**1 in the NFL in 180-yard rushing games last season:

<u>Team</u>	180-Yard Rushing Games
1t. Green Bay	5
1t. Buffalo	5
1t. Philadelphia	5
1t. Washington	5
5t. N.Y. Jets	4
5t. San Francisco	4

► The Packers rushed for 2,136 yards on 459 carries (4.65 avg.) last season, a 133.5-yard average that ranked No. 7 in the NFL:

<u>Team</u>	Rushing Yards (Per Game)
1. Philadelphia	160.4
2. Buffalo	144.2
3. San Francisco	137.6
4. Seattle	136.8
5. Washington	135.3
6. N.Y. Jets	134.9
7. Green Bay	133.5
8. Minnesota	130.1
9. New England	129.1
10. Kansas City	128.5

- ► For Green Bay, it marked its best finish in the league rankings since it checked in at No. 3 in the league in 2003 (159.9 yards per game).
- ► The Packers' average of 133.5 rushing yards per contest was the sixthbest mark posted by the club since the 1970 AFL-NFL merger:

Season	Rushing Yards (Per Game)
1. 2003	159.9
2. 1971	159.2
3. 1972	151.9
4. 1973	140.9
5. 1985	138.0
6. 2013	133.5

► Green Bay ranked **No. 4 in the NFL** in 2013 with an average of 4.65 yards per carry:

<u>Team</u>	Rushing Avg.
1. Philadelphia	5.13
<ol><li>Minnesota</li></ol>	4.92
3. Washington	4.78
4. Green Bay	4.65
5. Kansas City	4.65

- ►The last time Green Bay finished in the top five in the league in yards per carry was in 2003, when it ranked No. 2 in the NFL with a 5.05-yard average.
- ►The Packers were tied for No. 9 in the NFL last season in the category of runs of 10-plus yards:

<u>Team</u>	10-Yard Runs
1. Philadelphia	74
2. Seattle	71
3. San Francisco	68
4. Washington	61
5t. Kansas City, Minnesota	59
7. Chicago	58
8. Buffalo	56
9t. <b>Green Bay</b> , Carolina	54


#### 100-YARD CLUB

After not having a 100-yard rusher over a 44-game span in the regular season (Week 6, 2010-Week 1, 2013), the Packers had a running back eclipse the 100-yard mark in six of their last 15 games this season.

►With the six 100-yard rushers on the season, Green Bay was **tied for** No. 2 in the NFL:

<u>Team</u>	100-Yard Rushers (2013)
1. Philadelphia	7
2t. Green Bay, Minneso	ta 6
Oakland, San Diego	
6t. Buffalo, Chicago, St. Lo	ouis 5

- ► For the Packers, it was the most 100-yard rushers in a season since they had six in 2007.
- ► With three different RBs recording 100-yard games during the 2013 season (Johnathan Franklin, Eddie Lacy, James Starks), the Packers tied the single-season franchise mark for the most 100-yard rushers in a season.
- ▶The only other seasons that saw Green Bay feature three different 100-yard rushers were 1961 (Paul Hornung, Tom Moore, Jim Taylor), 1979 (Steve Atkins, Terdell Middleton, Nate Simpson), 1985 (Jessie Clark, Gerry Ellis, Eddie Lee Ivery) and 2006 (Ahman Green, Noah Herron, Vernand Morency).
- ► According to the Elias Sports Bureau, the Packers became the first NFL team since the 1989 Washington Redskins (Gerald Riggs, Jamie Morris, Earnest Byner) to have three different running backs top the 100-yard mark in the first five games of a season.



#### **COMEBACK PACK**

In Green Bay's division-clinching win at Chicago in the regular season finale, the Packers overcame a 28-20 fourth-quarter deficit.

- ►For Green Bay, that was familiar territory in the final month of the season, with the comeback win over Chicago marking the third time in December that the Packers had come back to win after trailing by eight or more points in the second half.
- ▶In Green Bay's 22-21 victory vs. Atlanta in Week 15, it trailed 21-10 in the second half before shutting out the Falcons and scoring 12 points to pull out the win. In the Packers' 37-36 win at Dallas the next week, they matched the biggest comeback in franchise history after trailing by 23 points (26-3) in the second half.
- ► According to the Elias Sports Bureau, it marked the **first time in franchise history** that the Packers had won three games in a calendar month when they trailed by eight-plus points in the second half in each of those victories.
- ► According to Elias, the last NFL team to accomplish the feat in a calendar month was the **Indianapolis Colts in December 1986**.
- ► The Packers scored 83 second-half points in their last four games, No. 2 in the NFL over that span behind only Philadelphia (92).
- ► For the season, Green Bay scored 231 points in the second half, No. 4 in the NFL:

<u>Team</u>	Points (2nd Half)
1. Denver	318
2. New England	263
3. Philadelphia	232
4. Green Bay	231
5. Dallas	223

#### **MAKING GAINS**

Green Bay's offense was one of the best in the league when it came to generating big gains last season, with 76 plays of 20-plus yards (65 passes and 11 runs).

►In 2013, Green Bay ranked No. 3 in the league as far as total plays of 20-plus yards:

<u>Team</u> 1. Philadelphia	Plays of 20-Plus Yards 99
2. Denver	77
3. Green Bay	76
4. New Orleans	74
5t. Detroit, Minnesota	70

► The Packers ranked **No. 4 in the NFL** last season with their 65 pass plays of 20-plus yards:

<u>Team</u>	Pass Plays of 20-Plus Yards
1. Philadelphia	80
2. Denver	68
3. New Orleans	67
4. Green Bay	65
5. Detroit	62

►The big plays helped the Packers average 5.96 yards per play on the season, which ranked No. 4 in the NFL:

<u>Team</u>	Yards Per Play (2013)
1. Philadelphia	6.33
2. Denver	6.33
3. Chicago	6.03
4. Green Bay	5.96
5. San Diego	5.94

► The Packers have finished in the top 10 in yards per play in five of eight seasons under Head Coach **Mike McCarthy**:

<u>Season</u>	Yards Per Play/Ranking
2006	5.03 (19th)
2007	6.02 (2nd)
2008	5.55 (11th)
2009	5.82 (9th)
2010	5.73 (6th)
2011	6.56 (2nd)
2012	5.58 (14th)
2013	5.96 (4th)

#### FEWER FLAGS ON THE FIELD


After committing 28 penalties over a three-game stretch (Weeks 5-7) in 2013, the Packers were flagged for 45 penalties over their final 10 contests, highlighted by a zero-penalty outing vs. Chicago in Week 9.

- ► The Packers' average of 4.50 penalties per game since Week 8 ranked tied for No. 3 in the NFL over that span behind only New England (4.00) and Indianapolis (4.22).
- ► Green Bay ranked No. 8 in the NFL in penalties last season:

<u>Team</u>	Penalties (2013)
1. Indianapolis	66
2. New England	69
3t. Miami, Minnesota	70
5t. Carolina, Pittsburgh	80
7. Chicago	85
8. Green Bay	86
9t. Atlanta, N.Y. Giants	91

- ► For the Packers, it marked the third time in the last four seasons that they finished in the top 10 in the league in the category (tied for first in 2011, tied for third in 2010).
- ► The Packers set a 16-game franchise record in 2011 with 76 accepted penalties. The top two 16-game marks in team annals have come under Head Coach Mike McCarthy (78 in 2010).
- ► Green Bay ranks No. 5 in the NFL in penalties since 2010:

<u>Team</u>	<u>Penalties</u>
1. Atlanta	297
2. Miami	309
3. Indianapolis	315
4. New England	336
5. Green Bay	343



#### **YAC FOR THE PACK**

In QB **Aaron Rodgers'** franchise-record-tying 480-yard passing day against the Redskins at Lambeau Field last season, 295 of those yards came after the catch.

- ► According to STATS LLC, it was the most yards after catch registered in a game by an NFL team since STATS began recording the statistic in
- ► A look at the top five single-game performances when it comes to yards after the catch in the NFL since 1993:

Team 1. Green Bay, vs. Was. (9/15/13) 2. New Orleans, at Dal. (12/23/12) 3. Pittsburgh, vs. Den. (11/5/06) 4. Minnesota, vs. Ari. (11/7/10)	Yards After Catch 295 281 273
4. Minnesota, vs. Ari. (11/7/10)	271
5t. Denver, vs. Bal. (9/15/13)	270
5t. Detroit, at Phi. (9/23/07)	270

► Three of the top five single-game performances by the Packers since 1992 (according to STATS) have come in the last five seasons:

Opponent 1. vs. Washington, 9/15/13	Yards After Catch 295
2. at Minnesota, 10/5/09	262
3. vs. Miami, 9/11/94	228
4t. vs. Tampa Bay, 9/25/94	226
4t. vs. Detroit, 1/1/12	226

► Green Bay ranked No. 4 in the league in yards after the catch last season and is No. 3 in the category since 2008:

<u>Team</u>	Yards After Catch (2013)
1. Denver	2,750
2. New Orleans	2,576
3. Detroit	2,392
4. Green Bay	2,344
5. Atlanta	2,298

<u>Team</u>	Yards After Catch (Since 2008)
1. New Orleans	14,026
2. New England	13,688
3. Green Bay	12,909
4. San Diego	12,776
5. Dallas	12,771

► A look at the Packers' YAC totals each season since 2008 and where that ranked in the NFL. It includes five straight top-six finishes:

<u>Season</u>	Yards (Game) /Ranking
2008	103.5 (14th)
2009	136.9 (6th)
2010	133.3 (5th)
2011	150.6 (3rd)
2012	136.1 (4th)
2013	146.5 (4th)

#### HITTING TRIPLE DIGITS

In the first weeks of the 2013 season, the Packers had two receivers record at least 100 yards receiving in each game.

- ▶It marked the **first time in franchise history** that the Packers had a pair of 100-yard receivers in back-to-back games.
- ► With 11 100-yard receivers this season, the Packers were tied for No.3 in the league in the category:

<u>Team</u>	100-Yard Receivers (2013)
1t. New England, Denver	13
3t. Green Bay, Chicago	11
5t. Cleveland, New Orleans	10

- ► Since 2008, the Packers have had a 100-yard receiver 54 times, with eight in 2008, nine in 2009, 10 in 2010, nine in 2011 and seven in 2012.
- ►The Packers are tied for No. 2 in the NFL in 100-yard receivers since 2008:

<u>Team</u>	100-Yard Receivers (2008-13)
1. New England	68
2t. Green Bay	54
2t. New Orleans	54
4. Atlanta	51
5t. Dallas, Houston	49

► With WR Jordy Nelson's 161-yard game in Week 17 at Chicago, the Packers tied the franchise record for the most 100-yard games by the team in a season:

<u>Season</u>	100-Yard Receivers
1t. <b>2013</b> , 1995	11
3. 2010	10
4t. Six seasons	9

- ►In Week 7 vs. Cleveland, WR Jarrett Boykin became the fourth Green Bay wide receiver to post a 100-yard receiving game during the 2013 season.
- ► With four different WRs posting 100-yard games in 2013, the Packers tied the single-season franchise record set in 2012.
- ►The Packers' wide receivers accounted for 3,319 yards, an average of 207.4 yards per game that ranked No. 2 in the NFL as season ago behind only Denver (231.0 yards per game).
- ► A look at where Green Bay's yardage total last season from its widereceiver group ranked in franchise history:

<u>Season</u>	Receiving Yards (WRs)
1. 2011	3,667 (229.2)
2. 2013	3,319 (207.4)
3. 2004	3,215 (200.9)
i	



#### **FIRST THINGS FIRST**

Green Bay posted 351 first downs during the 2013 season, which ranked No. 6 in the NFL:

<u>Team</u>	Total First Downs (2013)
1. Denver	435
2. New England	378
3. San Diego	373
4. New Orleans	359
<ol><li>Philadelphia</li></ol>	355
6. Green Bay	351

▶ Of the Packers' 351 first downs last season, 119 came on the ground, which ranked **No. 3 in the NFL**:

<u>Team</u>	Rushing First Downs (2013)
1. Philadelphia	133
2. Carolina	122
3. Green Bay	119

- ► Green Bay has finished in the top 10 in the league in total first downs each of the last three seasons, checking in at No. 5 in the NFL in 2011 with 353 and tied for No. 7 in 2012 with 341.
- ► The Packers' 351 first downs last season were the third most by the team in franchise history. Three of the top five seasons have come under Head Coach Mike McCarthy:

<u>Season</u> 1. 2004	First Downs 354
2. 2011	353
<b>3. 2013</b>	<b>351</b>
4. 1989	342
5. 2012	341

#### **BALL CONTROL**

The Packers posted 26 drives of five-plus minutes last season, which was **tied for No. 4 in the NFL**. It was the most by Green Bay since it posted 30 in 2010:

<b>Team</b> 1. San Diego 2. Carolina	5-Minute Drives 31 30
3. New Orleans	28
4t. <b>Green Bay</b> , Chicago, Atlanta	26

► The Packers scored on 19 of those drives, which **tied for No. 4** in the league last season:

<u>Team</u>	5-Minute Scoring Drives
1t. New Orleans, San Diego	24
3. Carolina	22
4t. Green Bay, N.Y. Jets	19

►The Packers posted 32 drives of 10 or more plays, which ranked No. 5 in the league last season:

<u>Team</u>	10-Play Drives
1. San Diego	39
2t. Atlanta, Indianapolis	35
4. Washington	33
5. Green Bay	32

- ► The 32 drives of 10-plus plays in 2013 were the most by Green Bay since it registered 33 drives in 2005.
- ► The Packers had an 18-play TD drive in their Week 14 win over Atlanta, their longest TD drive in terms of plays since a 19-play drive vs. Chicago on Sept. 19, 2004.


#### **GOING OVER 50**

In the Week 5 win vs. Detroit, WR **Randall Cobb** recorded a 67-yard run in the third quarter, the longest by a Packer since RB Brandon Jackson's 71-yard run at Washington on Oct. 10, 2010.

- ► For the Packers, it marked the second straight game that they had a run of 50-plus yards. In the Week 3 contest at Cincinnati, RB **Johnathan Franklin** registered a 51-yard run in the third quarter, which at the time was the longest by a Green Bay rookie since RB Samkon Gado's 64-yard TD run vs. Detroit on Dec. 11, 2005.
- ► With Cobb's 67-yard run in Week 5 against the Lions, it marked the first time since 2001 that the Packers posted a run of 50-plus yards in back-to-back games in the same season.
- ►In 2001, RB Ahman Green registered a 61-yard run at Minnesota in Week 6 and then followed that up with a 63-yard TD run in the Packers' next game vs. Tampa Bay in Week 8.
- ►RB **Eddie Lacy** recorded the team's third run of 50-plus yards with a 56-yard gain vs. Chicago in Week 9 of the 2013 season.
- ► Lacy registered the Packers' fourth 50-yarder of the season with a 60-yard pickup at Dallas in Week 15. It was the longest run by a Green Bay rookie since Gado's 64-yard TD run in 2005.
- ► The Packers were **tied for No. 1 in the NFL** with four runs of 50-plus yards last season:

<u>Team</u>	50-Yard Runs
1t. Green Bay	4
1t. Buffalo	4
1t. Minnesota	4
4t. Chicago	3
4t. Oakland	3
4t. Philadelphia	3
4t. St. Louis	3

► Green Bay's four runs of 50-plus yards in 2013 were the most in a season since the team posted four 50-yarders in 2003. That season, RB Ahman Green posted TD runs of 98, 65 and 60 yards and RB Najeh Davenport added a 76-yard TD run.



#### **DIVISIONAL DRIVE**

The Packers have a 35-12-1 (.740) overall regular-season record against NFC North opponents under Head Coach **Mike McCarthy**, a divisional mark that ranks **No. 2 in the NFL** since 2006:

<u>Team</u>	Div. W-L Record	Pct.
1. New England	38-10-0	.792
2. Green Bay	35-12-1	.740
3t. Indianapolis	34-14-0	.708
3t. San Diego	34-14-0	.708
5. Pittsburgh	32-16-0	.667

- ▶In the Packers' 48 divisional games under McCarthy, they registered a plus-27 turnover differential and outscored their opponents 1,232 to 918. Green Bay has held NFC North foes to 20 points or less in 27 of those contests and to 10 points or less in 12 of the games.
- ► The Packers have won 19 of 24 NFC North games with one tie at home under McCarthy, which ranks **No. 3 in the NFL** since 2006:

<u>Team</u>	Home Div. Record	Pct.
1. New England	21-3-0	.875
2. Indianapolis	20-4-0	.833
3. Green Bay	19-4-1	.813

- ► Green Bay had won 10 straight home games against divisional foes before losing to Chicago at Lambeau Field last season in Week 9.
- ► Green Bay's 37-34 loss at Minnesota in Week 17 of the 2012 season snapped the Packers' 12-game winning streak in regular-season NFC North games, which was the longest divisional winning streak in team history since the league went to a divisional format in 1967:

<u>Seasons</u>	<b>Divisional Winning Streak</b>
1. 2010-2012	12
2t. 1996-97, 2001-02	8
4. 1997-98	7

► The Packers have won 16 of 24 NFC North games on the road under McCarthy, which is tied for the No. 4 road divisional mark in the NFL since 2006:

<u>Team</u>	Road Div. Record	Pct.
1t. New England, Phila	delphia 17-7	.739
San Diego		
4. Green Bay, N.Y. G	iants 16-8	.667

- ▶The Packers finished with a 3-2-1 record in NFC North contests last season. Green Bay has posted a winning record in divisional games in every season under McCarthy (2006-13). The only other team in the league to accomplish that feat each of the past eight seasons was the New England Patriots.
- ► The streak of eight straight seasons with a winning record in divisional games is also a franchise record, topping the previous mark of five straight from 2000-04.

#### **SEEING A RETURN**

In the Packers' win at Minnesota in Week 8 of the 2013 season, rookie CB **Micah Hyde** returned a punt 93 yards for a TD, becoming the eighth player in franchise history to post a punt return of 90-plus yards for a score.

►Hyde's return against the Vikings tied for the fourth-longest punt return in team annals:

<u>Player</u>	Longest Punt Return
1. Steve Odom, 11/10/74	95t
2t. Mark Lee, 11/8/81	94t
2t. Tramon Williams, 11/18/07	94t
4t. Micah Hyde, 10/27/13	93t
4t. Veryl Switzer, 11/7/54	93t

► Hyde had 24 punt returns last season for 296 yards, a 12.3-yard average that ranked No. 5 in the NFL and No. 1 among rookies:

<u>Player</u>	Punt Return Avg.
1. Tandon Doss, BAL	15.6
2. Marcus Sherels, MIN	15.2
3. Dwayne Harris, DAL	12.8
4. Antonio Brown, PIT	12.8
5. Micah Hyde, GB	12.3

►Hyde's 296 yards on punt returns in 2013 are the second most in franchise history by a Green Bay rookie behind only Veryl Switzer's 306 in 1954.

#### **STARTING FAST**

In the Packers' loss to the Bears in Week 9 last year, the offense drove 68 yards on eight plays on its opening series on the way to a 30-yard field goal from K Mason Crosby.

- ► For the Packers, it marked the fifth straight game that they scored points on their opening possession of the game (three field goals, two TDs). That was the longest streak for Green Bay since it scored on the opening drive in five straight games in 2011 (Weeks 7, 9-12).
- ► The Packers scored 36 points last season on their opening possessions, which tied for No. 8 in the NFL:

<u>Team</u>	Points On First Possession
1. Denver	62
2. Dallas	47
3. Tennessee	44
4. Oakland	41
5t. Atlanta, Cincinnati	38
7. San Diego	37
8t. <b>Green Bay</b> , San Fr	ancisco 36

- ► With their 36 points last season, the Packers easily eclipsed their scoring output on opening drives in 2012. Green Bay was tied for No. 25 in the NFL in 2012 with 21 points on opening possessions.
- ► Green Bay's 18-play TD drive on its opening possession vs. Atlanta was the longest TD drive by an NFL team on its first possession since Houston recorded a 19-play TD drive vs. Pittsburgh on Oct. 2, 2011.



#### **PUT IT ON THE BOARD**

The Packers scored 417 points last season, a 26.1-point average that was tied for No. 8 in the NFL:

<u>Team</u>	Points/Game (2013)
1. Denver	37.9 (606)
2. Chicago	27.8 (445)
3. New England	27.8 (444)
4. Philadelphia	27.6 (442)
5. Dallas	27.4 (439)
6t. Cincinnati, Kansas City	26.9 (430)
8t. Green Bay, Seattle	26.1 (417)
10. New Orleans	25.9 (414)

- ► For the Packers, it was their third straight 400-point season and their sixth in the last seven seasons.
- ▶It marked the seventh consecutive campaign (2007-13) that Green Bay finished in the top 10 in the league in scoring. The Packers are joined by New England as the only teams to accomplish that feat over the past seven seasons. Green Bay ranks No. 3 in the league in scoring over that span:

<u>Team</u>	Points/Game (Since 2007)
1. New England	30.9
2. New Orleans	28.2
3. Green Bay	27.8

► A look at Green Bay's scoring average and its league ranking each season since 2006:

_		
	<u>Season</u>	Points Per Game/Ranking
ı	2006	18.8 (22nd)
ı	2007	27.2 (4th)
ı	2008	26.2 (5th)
ı	2009	28.8 (3rd)
ı	2010	24.3 (10th)
ı	2011	35.0 (1st)
ı	2012	27.1 (5th)
	2013	26.1 (t-8th)
	2012	35.0 (1st) 27.1 (5th)

- ►The Packers' scoring average of 31.0 points per game from 2011-12 was the best in franchise history over a two-year span, besting the previous mark of 29.6 from 2010-11 and 28.8 from 1961-62.
- ► Green Bay scored on 76 of 186 offensive drives last season, a 40.9 percent scoring efficiency that ranked **No. 3 in the league:**

<u>Team</u>	Scoring Efficiency (2013)
1. Denver	47.5 (96-202)
2. San Diego	44.9 (75-167)
3. Green Bay	40.9 (76-186)
4. New England	40.8 (82-201)
5. Seattle	40.7 (74-182)

► The Packers scored TDs on 23.1 percent of their possessions (43 of 186) in 2013, which ranked No. 8 in the NFL.

#### **PROLIFIC PACKERS**

Over the past four seasons, Green Bay has been one of the most productive offenses in the NFL.

► A glance at where the Packers rank in several offensive categories since 2010:

<u>Team</u>	Points Per Game
1. New England	31.8
2. New Orleans	28.2
3. Green Bay	28.1

<u>Team</u>	30-Point Games
1. New England	40
2. New Orleans	30
3. Denver	29
4. Green Bay	28

<u>Team</u>	40-Point Games
1. New England	12
2. Green Bay	11
3. New Orleans	9

<u>Team</u>	Total Touchdowns
1. New England	240
2. New Orleans	217
3. Green Bay	215

<u>Team</u>	Passing Touchdowns
1. New Orleans	161
2. Green Bay	147
3. Denver	137

<u>Team</u>	Net Yards Per Game
1. New Orleans	412.5
2. New England	401.0
<ol><li>Philadelphia</li></ol>	390.0
4. Detroit	384.0
5. Green Bay	380.7

<u>Team</u>	Net Passing Yards/Game
1. New Orleans	307.9
2. Detroit	281.8
3. New England	276.3
4. Green Bay	271.3
5. Dallas	264.5

► A look at Green Bay's regular-season record **since 2006** by point total:

Points Scored	<b>GB Record Since 2006</b>
30-plus	48-5 (.906)
21-29	25-16-1 (.607)
11-20	6-15 (.286)
10 or less	3-9 (.250)

## THE DOPE SHEET (VAL

#### PACKERS VS. RAIDERS - PRESEASON GAME 3

#### **NOT IN A GIVING MOOD**

Since 2009, Green Bay has turned the ball over 93 times, which ranks **No. 3 in the NFL** over that span:

<u>Team</u>	Total Giveaways Since 2009
1. New England	85
2. San Francisco	91
3. Green Bay	93
4. Atlanta	109
5. Baltimore	111

- ► Green Bay had 25 giveaways last season, which was tied for No. 15 in the league.
- ► The three best giveaway seasons in franchise history have come under Head Coach Mike McCarthy's direction:

<u>Season</u>	Total Giveaways
1. 2011	14
2t. 2009, 2012	16
4. 1972	19

► Green Bay has registered 26 zero-turnover games since 2009, which ranks No. 3 in the NFL over that span:

<u>Team</u>	Zero-Turnover Games Since 2009
1. New England	30
2. San Francisco	29
3. Green Bay	26
4. Baltimore	24
5t. Atlanta, Houston	19

- ► The Packers and 49ers are the only teams in the NFL to post at least four zero-turnover games each of the past five seasons (2009-13).
- ► Green Bay is 57-17-1 (.767) in the regular season under McCarthy when it doesn't have a giveaway or turns it over just once. A look at the Packers' record by the number of giveaways they have in a game since 2006:

<b>GB Record Since 2006</b>
30-5-1 (.847)
27-12 (.692)
20-15 (.571)
5-13 (.278)

► A look at Green Bay's giveaway totals each season since 2006 and where that ranked in the NFL:

<u>Season</u>	Giveaways/Ranking
2006	33 (26th)
2007	24 (t-7th)
2008	21 (t-8th)
2009	16 (1st)
2010	22 (10th)
2011	14 (2nd)
2012	16 (t-2nd)
2013	25 (t-15th)

#### **OUTSIDE THE ZONE**

Since 2011, Green Bay has scored 408 points outside the red zone, **No. 1** in the NFL over that span:

Team 1. Green Bay 2. New Orleans	Pts. Outside Red Zone (Since 2011) 408 406
3. Denver	388
4. Dallas	361
5. San Francisco	332

- ►The Packers scored 99 points outside the red zone last season, which ranked No. 15 in the league. Green Bay fell one point shy of its seventh straight 100-point season.
- ►The Packers were joined by the Dallas Cowboys as the only two teams in the league to score 100-plus points outside the red zone each season from 2007-12.
- ►In 2012, the Packers ranked No. 1 in the league for the second straight season in scoring (155) and total TDs outside the red zone (17).
- ▶By doing so in 2011 and 2012, the Packers became the **first NFL team** to register back-to-back 150-point seasons outside the red zone since the statistic began to be recorded by STATS LLC in 1995.
- ▶The Packers have finished in the top 10 in the league in scoring outside the red zone in five of the last seven seasons, checking in at No. 2 in 2007 (150 points), tied for No. 10 in 2008 (103 points) and No. 3 in 2009 (134 points). Green Bay was tied for No. 14 in the league in 2010 with 100 points outside the red zone.

#### **RARE FEAT**

The Packers took a different path to their third straight NFC North title with four different QBs starting at least one game for the team last season (Aaron Rodgers, Seneca Wallace, Scott Tolzien, Matt Flynn).

- ►According to the Elias Sports Bureau, it marked the first time a division winner had four different QBs start at least one game in that season since the 1987 Chicago Bears. That year, quarterbacks Jim McMahon, Mike Tomczak, Mike Hohensee (replacement games) and Steve Bradley (replacement game) all got the starting nod at least once for the Bears.
- ► The Packers became just the fourth division winner since the 1970 AFL-NFL merger to have four or more quarterbacks start a game in that season:

<b>Division Champion</b>	Starting QBs
1. Chicago, 1984	5
2t. Green Bay, 2013	4
2t. Chicago, 1985	4
2t. Chicago, 1987	4

► For Green Bay, it marked the first time since the 1970 merger that it had four different quarterbacks start a game in the same season. The previous high was three quarterbacks (several seasons).



#### **SACKING PACK**

In the win at Minnesota in Week 8 last year, Green Bay's defense recorded three sacks, the team's fifth straight game with at least three sacks.

- ► For the Packers, it marked the first time they had posted three-plus sacks in five consecutive games since the team did so in five straight contests to start the 2010 season.
- ► The Packers finished with 44 sacks in 2013, which was tied for No. 8 in the NFL:

<u>Team</u>	Sacks (2013)
1. Carolina	60
2. Buffalo	57
3. St. Louis	53
4. New Orleans	49
5. New England	48
6t. Arizona, Kansas City	47
8t. Green Bay, Seattle	44

- ► Green Bay has finished in the top 10 in the league in sacks in three of the last four seasons, checking in at No. 4 in 2012 (47 sacks) and tied for No. 2 in 2010 (47 sacks).
- ► The Packers' sack total in 2012 was tied for the fifth best in franchise history since team sacks began to be recorded in 1963:

1	<u>Season</u> 1. 2001 2. 1998	<u>Sacks</u> 52 50
1 31, 1900, 2010, 2012 47	3t. 1978, 1985 5t. 1966, 2010, 2012	48 47

► Since 2010, Green Bay has registered 167 sacks, which ranks **No. 2 in the NFL** over that span:

<u>Team</u>	Sacks (Since 2010)
1. St. Louis	187
2. Green Bay	167
3t. Cincinnati, Minnesota	166

► The Packers had 14 different players register at least one full sack last season, which was tied for No. 4 in the NFL:

<u>Team</u>	Players With A Full Sack
1t. Carolina Cleveland	16
3. New England	15
4t. Green Bay, Arizona, Oa	kland 14
San Diego	

► Green Bay had 15 different players record a sack in 2012, No. 2 in the NFL behind only Cleveland (16). The Packers' 2012 total tied the single-season franchise record and last season's mark is tied for No. 3:

<u>Season</u>	Packers With A Sack
1t. 1987, 2012	15
3t. 2003, 2009, 2010, 2013	14

#### SACKS FROM THE BACKS

With his 10-yard sack of QB Joe Flacco in Week 6 at Baltimore, CB **Micah Hyde** became the fourth Green Bay defensive back to register a sack during the 2013 season.

- ► With four different defensive backs recording at least one full sack last season, the Packers tied the single-season franchise record (since 1982) set in 1986, 2003, 2009 and 2012.
- ► Green Bay was **tied for No. 2 in the NFL** as far as defensive backs with at least one full sack last season:

<u>Team</u>	DBs/Full Sack
1. Oakland	5
2t. Green Bay, Carolina, San Diego	4
5t. Several teams	3

► Green Bay's defensive backs have generated 23.5 sacks since 2009, which ranks No. 4 in the NFL over that span:

<u>Team</u>	Sacks by DBs
1. N.Y. Jets	26.5
2. Oakland	26.0
3. New Orleans	24.0
4. Green Bay	23.5

#### **RACKING UP TACKLES**

With eight tackles against the Bears in Week 17 last season, LB **A.J. Hawk** moved into the No. 1 spot in franchise history for career tackles (since coaches began recording in 1975).

► Hawk led the team with 153 tackles (112 solo) in 2013, giving him 1,025 tackles (734 solo) for his career:

<u>Player</u> 1. A.J. Hawk, 2006-2013	Career Tackles 1,025
2. John Anderson, 1978-89	1,020
3. Nick Barnett, 2003-10	1,014
4. Johnnie Gray, 1975-83	1,001
5. Mike Douglass, 1978-85	967

- ► Hawk has posted 100-plus tackles in four consecutive seasons (2010-13) and in seven of his eight years in the NFL (2006-08, 2010-13).
- ► Hawk registered a career-high three sacks in the Week 6 win at Baltimore and finished the contest with five tackles for a loss. He posted a careerhigh five sacks on the season.
- ► Hawk was one of nine linebackers in the league to record three sacks in a game last season.
- ► Even more notable, Hawk became just the second Green Bay inside line-backer to record three sacks in a game since sacks became an official statistic in 1982.
- ► A look at the only two inside linebackers to ever register a three-sack game for the Packers (position based on the official gamebook):

Inside Linebacker	Sacks	
A.J. Hawk, at Bal., 10/13/13	3.0	
Bryce Paup, vs. TB, 9/15/91	3.0	



#### AT THE HELM

Having led Green Bay to the playoffs in five of his seven seasons as head coach, **Mike McCarthy** is joined by Vince Lombardi and Mike Holmgren as the only coaches to guide the Packers to a Super Bowl win with a victory over Pittsburgh in Super Bowl XLV.

- ► McCarthy joined Pittsburgh's Bill Cowher (2005) as the only Super Bowlwinning coaches to lead their respective teams to three road wins as the No. 6 seed in the postseason en route to a world title.
- ►Including playoffs, McCarthy has an 88-50-1 record since taking over as head coach in 2006, a .637 winning percentage that ranks No. 4 among current NFL head coaches (minimum 60 games):

<u>Coach</u> 1. Bill Belichick, CLE/NE	Winning Pct657 (218-114)
2. John Harbaugh, BAL 3. Sean Payton, NO	.651 (71-38) .648 (79-43)
4. Mike McCarthy, GB 5. Mike Tomlin, PIT	. <b>637 (88-50-1)</b> .633 (76-44)

► McCarthy coached in his 134th game in Week 13 at Detroit (including playoffs), moving him past Bart Starr for No. 2 in team history:

Coach	Overall Games
1. Curly Lambeau, 1921-49	339
2. Mike McCarthy, 2006-13	138
3. Bart Starr, 1975-83	133

► With a win at Minnesota in Week 8 last season, McCarthy moved ahead of Holmgren for the No. 3 spot in team history as far as overall victories:

Coach 1. Curly Lambeau, 1921-49	Overall Wins 212
2. Vince Lombardi, 1959-67  3. Mike McCarthy, 2006-13	98 <b>88</b>
4. Mike Holmgren, 1992-98 5. Mike Sherman, 2000-05	84 59

► McCarthy won his 75th career game (including playoffs) at Detroit in Week 11 of 2012, tying Kansas City's Andy Reid and New Orleans' Sean Payton for the fastest to 75 wins among active NFL head coaches. It is the third fastest in team history:

<u>Coach</u>	Games Needed For 75 Wins
1t. Mike McCarthy, GB	114
1t. Sean Payton, NO	114
1t. Andy Reid, PHI/KC	114
4. Mike Shanahan, OAK/DE	N/WAS 119
5. Tom Coughlin, JAX/NYG	140

Coach	Games Needed For 75 Wins
1. Vince Lombardi	102
2. Mike Holmgren	111
3. Mike McCarthy	114
4. Curly Lambeau	117

- ► McCarthy has guided the Packers to four seasons with 11-plus wins (2007, 2009, 2011-12). That is tied with Lombardi (1961-63, 1966) and Holmgren (1995-98) for the most by a coach in franchise history.
- ► Since McCarthy took over in 2006, the Packers rank No. 3 in the NFL in regular-season winning percentage:

Team 1. New England	Winning Pct. .781 (100-28)
2. Indianapolis 3. Green Bay	.664 (85-43) . <b>645 (82-45-1)</b>
4t. Baltimore 4t. New Orleans	.625 (80-48) .625 (80-48)

#### WINNING WAYS

With a win in Week 15 at Chicago in 2012, Green Bay posted its fourth straight 10-win season, tying a franchise record that was done three other times in club annals (1929-32, 1995-98, 2001-04).

► A victory vs. Tennessee in Week 16 brought the Packers' win total to 47 from 2009-12, which ranks second in franchise history:

Seasons	Regular-Season Wins
1. 1995-98	48
2. 2009-12	47
3. 1994-97	46


- ► Green Bay and New England were the only two teams in the league to win at least 10 regular-season games each season from 2009-12.
- ► A look at the top regular-season win totals in the league since 2009:

Team 1. New England	Regular-Season Wins (Since 2009)
2t. Green Bay	55
2t. New Orleans	55
4. Baltimore	51
5. San Francisco	50

- ► The Packers are the only NFC team and one of two teams in the league (New England) to make the playoffs each of the past five seasons (2009-13).
- ► Including playoffs, the Packers have won 60 games since 2009, which is tied for No. 2 in the league over that span:

<u>Team</u>	Total Wins (Since 2009)
1. New England	65
2t. Green Bay	60
2t. New Orleans	60
4. Baltimore	58
5. San Francisco	55

► The Packers have a 36-13-1 record over their last 50 regular-season games, a .730 winning percentage that ranks **No. 3 in the NFL** behind only New England (39-11, .780) and San Francisco (37-12-1, .750).





#### **DIFFERENTIAL MAKES A DIFFERENCE**

Green Bay finished in the top 10 in the league in turnover differential in six consecutive seasons (2007-12), the only team in the NFL to accomplish that feat over that span. The Packers had a minus-3 turnover differential last season, which ranked No. 19 in the league.

► A look at where Green Bay ranks in the category since 2009:

<u>Team</u>	Turnover Margin (Since 2009)
1. New England	plus-85
2. Green Bay	plus-62
3. San Francisco	plus-57

- ► Green Bay has won or come out even in the turnover battle in 40 of its last 50 regular-season games.
- ▶Green Bay ranked No. 2 in the league in 2011 with a plus-24 turnover differential, trailing only San Francisco (plus-28). That mark was tied for No. 2 in franchise history. Two of the top five ratios have come under Head Coach Mike McCarthy:

Season	Turnover Margin
1. 1943	plus-26
2t. 1941	plus-24
2t. 1965	plus-24
2t. 2009	plus-24
2t. 2011	plus-24

▶ During McCarthy's tenure, the Packers have a 58-7-1 (.886) regularseason record when they come out ahead in the game in turnover ratio:

Turnover Margin	GB Record Since 2006
minus-3 or worse	0-2 (.000)
minus-2	2-10 (.167)
minus-1	7-15 (.318)
even	15-11 (.577)
plus-1	27-4-1 (.859)
plus-2	14-1 (.933)
plus-3 or better	17-2 (.895)
1	

#### **KEEPING THE CHAINS MOVING**

After struggling on third down over a five-game stretch from Weeks 9-13 in 2013 (15 of 59, 25.4 percent), the Packers improved in that area over the last four contests.

►Green Bay converted 29 of its 60 opportunities (48.3 percent) on third down in its last four games of the 2013 season, which helped the Packers finish in the top 10 in the league in the category again this season:

<u>Team</u>	Third-Down Conversion Rate
1. San Diego	49.0
2. Denver	46.3
3. New Orleans	43.9
4. Carolina	43.8
5. Atlanta	43.0
6. Detroit	43.0
7. Chicago	42.1
8. Tennessee	41.4
9. Green Bay	41.2
10. Cincinnati	40.9

- ▶It was the seventh straight season (2007-13) that Green Bay's offense finished in the top 10 on third down, one of only two teams in the league to do so over that span (New Orleans).
- ► The Packers were at their best last season on third-and-short (less than 4 yards to go), checking in at No. 4 in the NFL:

Team 1	hird-and-Short (<4 Yards)
1t. Philadelphia, San Diego	66.7
3. Denver	66.1
4. Green Bay	65.7

- ►The Packers converted at a 48.1-percent clip on third down in 2011, good for No. 3 in the NFL behind only New Orleans (56.7) and San Diego (48.8).
- ►Two of the top four seasons in team history since the 1970 AFL-NFL merger have come under Head Coach Mike McCarthy:

Season	Third-Down Conversion Rate
1. 1995	49.1
2. 2011	48.1
3. 2004	47.3
4. 2009	47.0

#### ADJUSTMENTS TO THE STAFF

In addition to making changes to the roster this past offseason, the Packers also made a few changes to the coaching staff.

- ▶Winston Moss, who is entering his ninth season on Green Bay's staff, served the past five seasons as assistant head coach/inside linebackers and will now coach both the inside and outside linebackers. He began his time in Green Bay as the linebackers coach in 2006 and served as assistant head coach/linebackers in 2007-08.
- ▶Scott McCurley will help Moss with the linebackers as he makes the move to assistant linebackers coach. The former University of Pittsburgh linebacker has been with the Packers since 2007 and served as the defensive quality control coach from 2009-13.
- ▶Alex Van Pelt made the move to quarterbacks coach after spending the last two seasons coaching the Packers' running backs. Prior to joining Green Bay, Van Pelt served as the quarterbacks coach for the Tampa Bay Buccaneers for two seasons (2010-11) and spent the previous four seasons (2006-09) with the Buffalo Bills as an offensive assistant.
- ▶ Former NFL fullback **Sam Gash** was hired as running backs coach. After his 12-year playing career, Gash spent two seasons as an assistant coach with the New York Jets and six seasons as an assistant with the Detroit Lions.
- ►After serving as a coaching administrator with the club for the past three years, **Jason Simmons** will be a defensive/special teams assistant. Longtime assistant and head coach **Ron Zook** will also help the special teams units as an assistant.
- ▶ John Rushing, who is entering his sixth season with the Packers, will be the defensive quality control coach, while Luke Getsy will serve as the offensive quality control coach after spending the past five years as a college assistant coach.
- ► Former Packers linebacker **Chris Gizzi** rejoins the organization as a strength and conditioning assistant.

#### **KEEPING THEM OUT**

Since defensive coordinator **Dom Capers** joined the staff in 2009, the Packers rank **No. 7 in the league** in scoring defense and **No. 9 in the NFL** in overall touchdowns allowed:

<u>Team</u>	Points Allowed/Game
1. San Francisco	17.5
2. Pittsburgh	18.3
3. Baltimore	18.7
4. Seattle	19.9
5. New England	20.1
6. Cincinnati	20.4
7. Green Bay	20.8

<u>Team</u>	Overall TDs Allowed
1. San Francisco	147
2. Baltimore	150
3. Pittsburgh	156
4. Seattle	173
5. Miami	176
6. Cincinnati	179
7. N.Y. Jets	186
8. New England	188
9. Green Bay	189

► Green Bay's defense has been stingy when it comes to rushing TDs given up, ranking tied for No. 4 in the NFL in that category since '09:

<u>Team</u>	Rushing TDs Allowed
1. San Francisco	42
2. Baltimore	45
3. Pittsburgh	46
4t. <b>Green Bay</b> , Minnesota	49

- ► The Packers allowed an average of 26.8 points per game last season, which was tied for No. 24 in the NFL.
- ► The Packers allowed 101 touchdowns from 2009-11, the **fewest** allowed by the team over a three-year span since Green Bay gave up 99 touchdowns from 2001-03.
- ► Green Bay ranked No. 11 in 2012 (21.0) and No. 19 in 2011 (22.4). That came on the heels of a 2010 Super Bowl campaign that saw Green Bay finish No. 2 in the NFL at 15.0 points per game, the team's best scoring-defense mark since its Super Bowl team of 1996 (13.1).
- ► It was the second consecutive top-10 finish in scoring defense for the Packers after they ranked No. 7 in the league in 2009 at 18.6 ppg.
- ► Green Bay is 56-9 (.862) under Head Coach **Mike McCarthy** when it allows 20 or fewer points and 74-21-1 (.776) when it allows less than 30 points. A look at the Packers' regular-season record **since 2006** by points allowed:

<b>Points Allowed</b>	<b>GB Record Since 2006</b>
10 or less	21-1 (.955)
11-20	35-8 (.814)
21-29	20-12-1 (.621)
30-plus	6-24 (.200)

#### **HOME COOKING**

The Packers have won 24 of their last 29 with one tie and 30 of their last 36 games with one tie at Lambeau Field in the regular season.

► Green Bay's .847 winning percentage (30-5-1) at home since Week 10 of 2009 ranks **No. 2 in the NFL** over that span:

<u>Team</u>	W-L Record	Pct.
1. New England	32-3-0	.914
2. Green Bay	30-5-1	.847
3. Baltimore	30-6-0	.833

► The Packers have averaged 30.5 points per game at home since 2009, No. 3 in the league over that span. Green Bay has posted 18 games of 30-plus points since '09 and nine 40-point games.

<u>Team</u>	Points Per Game/Home (Since 2009)		
1. New England	32.2		
2. New Orleans	31.8		
3. Green Bay	30.5		

▶ The defense has done its part as well at home since 2009, generating 86 turnovers at Lambeau Field. With Green Bay's offense posting only 41 giveaways over that span, the Packers have a plus-45 turnover ratio at home, which is **tied for No. 2 in the league** since '09.

<u>Team</u>	TO Differential/Home (Since 2009)	
1. San Francisco	plus-47	
2t. Green Bay	plus-45	
2t. New England	plus-45	

► With the 86 takeaways at home since 2009, the Packers are **tied for** No. 3 in the league in that category:

<u>Team</u>	Takeaways/Home (Since 2009)		
1. Seattle	89		
2. San Francisco	87		
3t. Green Bay, Chic	cago, 86		
New England			

- ► Green Bay has generated at least two takeaways in 25 of 40 home games since 2009. The Packers have a 23-2 mark (.920) in those games. The Packers have posted four or more takeaways at Lambeau Field in nine of those contests.
- ▶The Packers' win over Tennessee in Week 16 of 2012 gave the team its third straight season with at least seven wins at home. It marked the second-longest streak in franchise history behind only a span of five straight seasons (1994-98) with seven or more victories at home.
- ► A look at the most home victories over a three-season span in franchise history:

<u>Seasons</u>	Home Wins
1t. 1995-97, 1996-98	23
3t. 1994-96, <b>2010-12</b>	22
5t. 2000-02, 2009-11	21



#### **POUNDING IT OUT**

RB **Eddie Lacy** posted a career-high 150 rushing yards and a TD on 22 carries (6.8 avg.) in the Packers' loss to the Bears in Week 9 at Lambeau Field in 2013.

► Lacy's 150-yard effort was the second-best single-game rushing performance by a Green Bay rookie in franchise history, trailing only RB Samkon Gado's 171-yard game in 2005:

Rookie	Rushing Yards
1. Samkon Gado, vs. Det., 12/11/05	171
2. Eddie Lacy, vs. Chi., 11/4/13	150
3. John Brockington, at Min., 11/14/7	1 149

► Lacy finished with 1,178 rushing yards on the season, despite missing most of the Week 2 game vs. Washington and all of Week 3 at Cincinnati due to a concussion. He ranked No. 1 in the league among rookies and No. 8 among all players in rushing yards last season:

Rookie	Rushing Yards
1. Eddie Lacy, GB	1,178
2. Zac Stacy, STL	973
3. Le'Veon Bell, PIT	860

<u>Player</u>	Rushing Yards
1. LeSean McCoy, PHI	1,607
2. Matt Forté, CHI	1,339
3. Jamaal Charles, KC	1,287
4. Alfred Morris, WAS	1,275
5. Adrian Peterson, MIN	1,266
6. Marshawn Lynch, SEA	1,257
7. Ryan Mathews, SD	1,255
8. Eddie Lacy, GB	1,178
9. Frank Gore, SF	1,128
10. DeMarco Murray, DAL	1,124

► Lacy ranks No. 1 in franchise history for the most rushing yards in a season by a Green Bay rookie, No. 1 in attempts and tied for No. 1 in 100-yard games:

<b>Rushing Yards</b>
1,178
1,105
582

Rookie	Rushing Attempts
1. Eddie Lacy, 2013	284
2. John Brockington, 1971	216
3. Samkon Gado, 2005	143

<u>Rookie</u>	100-Yard Games
1t. Eddie Lacy, 2013	4
1t. John Brockington, 1971	4
3. Samkon Gado, 2005	3

► Lacy was tied for No. 5 in the NFL last season among all players and tied for No. 1 among rookies with the four 100-yard rushing games:

<u>Player</u>	100-Yard Games
1. LeSean McCoy, PHI	7
2. Ryan Mathews, SD	6
3t. Matt Forté, CHI	5
3t. Adrian Peterson, MIN	5
5t. Eddie Lacy, GB	4
5t. Jamaal Charles, KC	4
5t. Zac Stacy, STL	4

- ► With Lacy's five straight 80-yard games (Weeks 5-9) and RB Johnathan Franklin's 103-yard effort at Cincinnati in Week 3, the Packers had a rookie RB post at least 80 yards rushing in six consecutive games for the first time in franchise history. The previous record was three in 1971.
- ► Lacy rushed for 1,127 yards over the last 13 games in 2013, **No. 2 in the NFL** over that span:

<u>Player</u>	Rushing Yards (Weeks 5-17)
1. LeSean McCoy, PHI	1,139
2. Eddie Lacy, GB	1,127
3. Ryan Mathews, SD	1,029
4. Matt Forté, CHI	1,019
5. Jamaal Charles, KC	998

► Lacy had 11 rushing TDs last season, the most in franchise history by a rookie:

Rookie	Rushing TDs
1. Eddie Lacy, 2013	11
2. Samkon Gado, 2005	6
3t. Charles Goldenberg, 1933	5
3t. Gerry Ellis, 1980	5
3t. Brent Fullwood, 1987	5

► Lacy was the first Packer to post 10 or more rushing TDs in a season since RB Ryan Grant posted 11 in 2009. He ranked **No. 3 in the league** among all players last season with the 11 rushing TDs:

<u>Player</u>	Rushing TDs
1t. Jamaal Charles, KC	12
1t. Marshawn Lynch, SEA	12
3. Eddie Lacy, GB	11
4t. Knowshon Moreno, DEN	10
4t. Adrian Peterson, MIN	10

- ► Of Lacy's 11 rushing TDs, 10 came between Weeks 7-17, which ranked No. 1 in the league over that span.
- ▶ Lacy ranks No. 2 in team history for the most overall TDs by a rookie:

Rookie	<u>Touchdowns</u>
1. Billy Howton, 1952	13
2. Eddie Lacy, 2013	11
3. Max McGee, 1954	9

## THE DOPE SHEET (1941)

#### PACKERS VS. RAIDERS - PRESEASON GAME 3

#### **AMONG THE LEADERS**

QB **Aaron Rodgers**, who was sidelined for seven games (Weeks 10-16) in 2013 with a fractured collarbone, returned to action in the regular-season finale at Chicago.

► Rodgers once again finished among the league leaders in several categories last season:

<u>Quarterback</u>	Passer Rating
1. Nick Foles, PHI	119.2
2. Peyton Manning, DEN	115.1
3. Josh McCown, CHI	109.0
4. Philip Rivers, SD	105.5
5. Aaron Rodgers, GB	104.9

<u>Quarterback</u>	Yards/Attempt
1. Nick Foles, PHI	9.12
2. Aaron Rodgers, GB	8.74
3. Peyton Manning, DEN	8.31
4. Russell Wilson, SEA	8.25
5. Philip Rivers, SD	8.23

<u>Quarterback</u>	Completion Pct.
1. Philip Rivers, SD	69.5
2. Drew Brees, NO	68.6
3. Peyton Manning, DEN	68.3
4. Matt Ryan, ATL	67.4
5. Aaron Rodgers, GB	66.6

<u>Quarterback</u>	Yards/Completion
1. Nick Foles, PHI	14.24
2. Colin Kaepernick, SF	13.16
3. Aaron Rodgers, GB	13.14
4. Russell Wilson, SEA	13.06
5. Case Keenum, HOU	12.85

- ▶ Rodgers led the league in passer rating (108.0) for the second consecutive season in 2012, becoming the first QB to do so since Peyton Manning led the NFL in the category in three straight seasons (2004-06).
- ► Rodgers' combined passer rating of 114.9 from 2011-12 was the best two-season passer rating in NFL history (min. 700 att.):

<u>Quarterback</u>	Passer Rating
1. Aaron Rodgers, GB, 2011-12	114.9
2. Peyton Manning, IND, 2004-05	113.0
3. Aaron Rodgers, 2010-11	112.1

► With 39 TD passes on the season in 2012, Rodgers has two of the top three single-season totals in franchise annals:

<u>Quarterback</u>	Passing TDs
1. Aaron Rodgers, 2011	45
2t. Aaron Rodgers, 2012	39
2t. Brett Favre, 1996	39

- ▶ Rodgers threw 25 TD passes in the first nine games in 2012, the second straight year he had thrown 25-plus TDs in the opening nine contests. He was the **first quarterback in NFL history** to post 25-plus TD passes in his team's first nine games in two different seasons (28 TD passes in 2011).
- ► The Packers have averaged 28.21 points per game in Rodgers' 87 career regular-season starts, No. 1 among QBs since 1950 (min. 50 starts):

Quarterback	Points Per Game
1. Aaron Rodgers, GB	28.21
2. Tom Brady, NE	27.99
3. Norm Van Brocklin, LA/PHI	27.14

► A look at where Rodgers ranks in several categories **since 2011** (min. 1,000 attempts):

Quarterback	Passer Rating
1. Aaron Rodgers, GB	112.7
2. Peyton Manning, DEN	110.8
3. Drew Brees, NO	103.8

<u>Quarterback</u>	<b>Touchdowns</b>
1. Drew Brees, NO	128
2. Aaron Rodgers, GB	101
3. Tom Brady, NE	98

Yards/Attempt
8.54
8.16
8.00

<u>Quarterback</u>	Completion Pct.
1. Peyton Manning, DEN	68.4
2. Drew Brees, NO	67.6
3. Aaron Rodgers, GB	67.5

<u>Quarterback</u>	TD/INT Ratio
1. Aaron Rodgers, GB	5.05 (101/20)
2. Peyton Manning, DEN	4.38 (92/21)
3. Tom Brady, NE	3.16 (98/31)

<u>Quarterback</u>	25-Yard Passes
1. Drew Brees, NO	130
2. Matthew Stafford, DET	107
3t. Aaron Rodgers, GB	101
3t. Eli Manning, NYG	101

Quarterback	Yards/Completion
1. Cam Newton, CAR	12.81
2. Eli Manning, NYG	12.74
3. Aaron Rodgers, GB	12.65



#### A RATINGS SUCCESS

Since taking over as the starter in 2008 (87 starts), **QB Aaron Rodgers** ranks **No. 2 in the NFL** in 100-plus passer rating games (min. 15 attempts) over that span:

<b>Quarterback</b>	100-Rating Games (Since '08)
1. Drew Brees, NO	52
2. Aaron Rodgers, GB	51
3. Philip Rivers, SD	46

► Rodgers' 43 games with a 100-plus rating in his first 75 career starts set an NFL record among QBs whose careers started since 1970:

Quarterback	100-Rating	g Games (First 75 Starts)
1. Aaron Rodgers,	GB	43
2. Tony Romo, DAL		40
3. Philip Rivers, SD		36

- ▶ Rodgers posted a 100-plus passer rating in 12 consecutive games (Games 1-12) in 2011, a streak that topped the NFL single-season mark of nine set by Colts QB Peyton Manning in 2004.
- ► A look at where Rodgers' ranks in the NFL **since 2011** (min. 15 att.):

<u>Quarterback</u>	100-rating games
1. Drew Brees, NO	28
2. Aaron Rodgers, GB	26
3. Tom Brady, NE	25

<u>Quarterback</u>	130-rating games
1. Aaron Rodgers, GB	11
2. Drew Brees, NO	9
3. Peyton Manning, DEN	8

#### **PICKING UP YARDS**

QB **Aaron Rodgers** once again found himself among the league leaders in yards per attempt, with his 8.74-yard average checking in at **No. 2 in the league last season**.

▶ Rodgers ranks No. 3 in the category in NFL history (min. 1,500 attempts):

Quarterback	Yards/Attempt (Career)
1. Otto Graham, CLE	8.63
2. Sid Luckman, CHI	8.42
3. Aaron Rodgers, GB	8.19

- ▶ Rodgers has finished in the top 10 in the category each season since he became the starter in 2008, the only quarterback in the league to do so over that span. Rodgers finished in the top five in every season but one (9th in 2008).
- ▶ Rodgers posted a career-best average of 9.25 yards per attempt in 2011, the fourth-best single-season mark by an NFL quarterback since the merger behind only Rams QB Kurt Warner (9.88 in 2000), Falcons QB Chris Chandler (9.65 in 1998) and Raiders QB Ken Stabler (9.41 in 1976).
- ► In 87 career starts, Rodgers has posted an average of 8.00 yards per attempt or better in 50 of those games (min. 15 attempts). The Packers have a 41-9 record (.820) in those contests.

#### TAKING HIS PLACE AMONG THE GAME'S BEST

Rodgers surpassed the 1,500-attempt plateau for his career in 2010, the benchmark to qualify for passer rating in the NFL record book.

► Rodgers has completed 1,945 of 2,955 passes (65.8 percent) in his career for 24,197 yards and 188 touchdowns with 52 interceptions for a 104.9 passer rating in the regular season, **No. 1 in NFL history**:

<u>Quarterback</u> 1. Aaron Rodgers, GB	Career Passer Rating 104.9
2. Peyton Manning, IND/DEN	97.2
3. Steve Young, TB/SF	96.8
4. Philip Rivers, SD	96.0
5. Tom Brady, NE	95.8

- ►With his 104.9 passer rating this season, Rodgers became the first quarterback in NFL history to register five straight 100-plus passer rating seasons. 49ers QB Steve Young (1991-94) accomplished the feat in four consecutive seasons.
- ►With 4,295 passing yards in 2012, Rodgers brought his total in five seasons as a starter to 21,332. That ranked **No. 1 in NFL history** for the most passing yards by a QB in his first five seasons as a starter, topping the previous mark held by Peyton Manning (20,618, 1998-2002).
- ▶In 87 career regular-season starts, Rodgers has eclipsed the century mark in passer rating 51 times and recorded 32 games of 300-plus yards.
- ►Where Rodgers ranks among active NFL quarterbacks since he took over as the starter in 2008 (min. 1,000 attempts):

	•
Quarterback 1. Drew Brees, NO 2. Philip Rivers, SD 3. Eli Manning, NYG 4. Aaron Rodgers, GB	Passing Yards 29,892 25,681 23,960 23,868
Quarterback 1. Drew Brees, NO 2. Aaron Rodgers, GB 3. Peyton Manning, IND/DEN Quarterback 1. Aaron Rodgers, GB 2. Peyton Manning, IND/DEN	Passing TDs  229  187  185  Passer Rating  105.6  101.7
3. Drew Brees, NO  Quarterback  1. Aaron Rodgers, GB  2. Philip Rivers, SD  3. Drew Brees, NO	101.1 <u>Yards/Attempt</u> <b>8.24</b> 8.13  7.90
Quarterback 1. Tom Brady, NE 2. Aaron Rodgers, GB 3. Alex Smith, SF/KC	1.6 1.8 2.1
Quarterback 1. Drew Brees, NO 2. Aaron Rodgers, GB 3. Philip Rivers, SD	25-Yard Passes 234 211 201
Quarterback 1. Cam Newton, CAR 2. Michael Vick, PHI/NYJ 3. Aaron Rodgers, GB	Rushing Yards 2,032 1,998 <b>1,515</b>

#### TAKING CARE OF THE BALL

Since taking over as the starter in 2008, QB **Aaron Rodgers** has been one of the best in the league when it comes to limiting interceptions.

► Rodgers has thrown just 51 interceptions as a starter. His career INT percentage of 1.76 (52 INTs on 2,955 attempts) ranks No. 1 in NFL history (min. 1,500 attempts):

<u>Quarterback</u>	Career INT Pct.
1. Aaron Rodgers, GB	1.76
2. Tom Brady, NE	2.03
3. Neil O'Donnell, PIT/NYJ/CIN/TEN	2.11

▶ Rodgers also ranks **No. 1 in league annals** in career TD/INT ratio:

<u>Quarterback</u>	TD/INT Ratio
1. Aaron Rodgers, GB	3.62 (188/52)
2. Tom Brady, NE	2.68 (359/134)
3. Peyton Manning, IND/DEN	2.24 (491/219)

- ► At the time of Rodgers' 150th career TD pass (Week 7 in 2012), he had thrown just 42 career INTs. That easily bested Dolphins QB Dan Marino's **NFL record** of 69 INTs at the time of his 150th career TD pass.
- ► Rodgers holds two of the three lowest interception-percentage marks (min. 200 attempts) in a season in team history:

<u>Quarterback</u>	Season INT Pct.
1t. Aaron Rodgers, 2011	1.20 (6 INTs, 502 att.)
1t. Bart Starr, 1966	1.20 (3 INTs, 251 att.)
3. Aaron Rodgers, 2009	1.29 (7 INTs, 541 att.)

▶Rodgers leads the NFL with 47 zero-INT games (min. 15 att.) since 2008:

<u>Quarterback</u>	Zero-INT Games
1. Aaron Rodgers, GB	47
2. Tom Brady, NE	45
3. Joe Flacco, BAL	44

- ▶Rodgers saw his streak of 41 straight regular-season starts without a two-INT game come to an end in Week 3 last season, the longest streak by an NFL QB since the 1970 AFL-NFL merger. The previous record was 27 straight games by QB Neil O'Donnell from 1997-99.
- ►In Week 1 at San Francisco, Rodgers' streak of 159 consecutive passing attempts in the regular season without an interception came to an end. It is tied for the fourth-longest streak in team history.

#### HITTING HIS MARK

QB **Aaron Rodgers** completed 193 of 290 passes last season, a 66.55 completion percentage that ranked **No. 5 in the league**.

► Rodgers set a single-season franchise record with his 68.33 completion percentage (343-502) in 2011. He now holds the top two and four of the top five single-season marks in team annals:

<u>Quarterback</u>	Completion Pct.
1. Aaron Rodgers, 2011	68.33
2. Aaron Rodgers, 2012	67.21
3. Aaron Rodgers, 2013	66.55
4. Brett Favre, 2007	66.54
5. Aaron Rodgers, 2010	65.68

► Rodgers ranks **No. 3 in NFL history** in career completion percentage (min. 1,500 attempts), connecting on 1,945 of 2,955 attempts:

<u>Quarterback</u>	Career Completion Pct.
1. Chad Pennington, NYJ/MIA	66.05
2. Drew Brees, SD/NO	65.91
3. Aaron Rodgers, GB	65.82

► Rodgers finished the 2012 season with 371 completions, one shy of the single-season franchise mark:

<u>Quarterback</u>	<b>Completions</b>
1. Brett Favre, 2005	372
2. Aaron Rodgers, 2012	371
3. Brett Favre, 1994	363

▶ In 2013, at Cincinnati, Rodgers moved past Bart Starr (1,808) for No. 2 on the all-time franchise completions list behind only Brett Favre (5,377).

#### THIRD DOWN IS THE CHARM

In the Week 8 win at Minnesota in 2013, QB **Aaron Rodgers** posted a perfect 158.3 passer rating on third down for the third time in his career, connecting on all 10 of his passes for 172 yards and two TDs.

► A glance at where Rodgers ranks on third down in several categories since 2009 (min. 250 attempts):

Quarterback 1. Aaron Rodgers, GB 2. Drew Brees, NO 3. Tom Brady, NE	Passer Rating 110.8 103.8 102.1
Quarterback 1. Tom Brady, NE 2. Aaron Rodgers, GB 3. Ben Roethlisberger, PIT	TD/INT Ratio 5.89 (53/9) <b>4.27 (47/11)</b> 3.08 (40/13)
Quarterback 1. Aaron Rodgers, GB 2. Philip Rivers, SD 3. Drew Brees, NO	<u>Yards/Attempt</u> 9.15 8.44 8.41
<ul><li>Quarterback</li><li>1. Eli Manning, NYG</li><li>2. Aaron Rodgers, GB</li><li>3. Philip Rivers, SD</li></ul>	<b>25-Yard Passes</b> 63 <b>59</b> 58

- ► Rodgers completed 49 of 81 passes for 693 yards and four TDs with three INTs for an 89.2 passer rating on third down last season.
- ▶In 2012, Rodgers threw for 1,298 yards and nine TDs with one INT on 92-of-144 passing (63.9 percent) on third down. He ranked No. 1 in the league in third-down passer rating (110.8), No. 1 in yards per attempt (9.01) on third down and No. 2 in 25-yard passes (15) on third down.
- ▶In '09, Rodgers ranked No. 1 in the NFL with a 133.5 rating. No other quarterback in the league threw for as many yards (1,710) or touchdowns (14) on third down as Rodgers, and his passer rating was the best in the NFL since Kurt Warner's 137.3 rating in 1999 with St. Louis.
- ► In 87 career regular-season starts, Rodgers has posted a 100-plus passer rating on third down in 48 of those contests.



#### **COOL UNDER FIRE**

For just the third time as a starter and the first time since Dec. 27, 2009, vs. Seattle, QB **Aaron Rodgers** posted a perfect 158.3 passer rating against the blitz against the Vikings in Week 8 last season.

- ► Rodgers completed all five of his passes for 109 yards and a TD against the blitz (when a defender not lined up on the line of scrimmage rushes the QB, or more than four players rush the QB) for the perfect rating.
- ► A look at where Rodgers ranked in three categories against the blitz in **2012** (min. 60 attempts):

Quarterback 1. Robert Griffin III, WAS 2. Alex Smith, SF 3. Tom Brady, NE 4. Aaron Rodgers, GB	Passer Rating 142.9 127.4 119.5 117.4
Quarterback 1. Tom Brady, NE 2. Aaron Rodgers, GB 3t. Andy Dalton, CIN; Peyton Manni	Passing TDs 15 14 ng, DEN 11
<ul><li><u>Quarterback</u></li><li>1. Robert Griffin III, WAS</li><li><b>2. Aaron Rodgers, GB</b></li><li>3. Alex Smith, SF</li></ul>	TD Percentage 12.9 11.0 10.3

- ►In 87 career starts, Rodgers has posted a 100-plus passer rating against the blitz 43 times (31-12 record in those games). That includes 23 games with a 125-plus rating.
- ►In nine games last season, Rodgers had a 90.4 rating against the blitz, connecting on 44 of 78 passes for 673 yards and five TDs with two INTs.
- ►A glance at where some of Rodgers' numbers against the blitz rank among active quarterbacks **since 2009** (according to STATS LLC, min. 300 attempts):

Quarterback 1. Aaron Rodgers, GB 2. Tom Brady, NE 3. Drew Brees, NO	Passer Rating 111.5 104.5 102.5
Quarterback 1. Aaron Rodgers, GB 2. Peyton Manning, IND/DEN 3. Tom Brady, NE	<b>TD Percentage 7.5</b> 6.4 6.3
Quarterback  1. Aaron Rodgers, GB  2. Philip Rivers, SD  3. Drew Brees, NO	Yards/Attempt 9.44 8.72 8.46
Quarterback 1t. Aaron Rodgers, GB 1t. Philip Rivers, SD 1t. Eli Manning, NYG	<b>25-Yard Passes 70</b> 70 70

►In 2011, Rodgers ranked **No. 1 in the NFL** against the blitz with a 131.4 passer rating (85 of 125, 1,500 yards, 11 TDs, two INTs). He also led the league with an average of 12.0 yards per attempt vs. the blitz.

►The top seasons against the blitz in the NFL since 1993 (according to STATS LLC):

Quarterback 1. Robert Griffin III, WAS, 2012	Passer Rating
2. Peyton Manning, IND, 2004	136.8
3. Aaron Rodgers, GB, 2011	131.4
<u>Quarterback</u>	Yards/Attempt
1. Aaron Rodgers, GB, 2011	12.00
2. Nick Foles, PHI, 2013	10.73
3. Robert Griffin III, WAS, 2012	10.57
<u>Quarterback</u>	25-Yard Passes
1. Aaron Rodgers, GB, 2009	20
2t. Three players	18

#### IN THE ZONE

QB **Aaron Rodgers** has been one of the most efficient signal-callers in the league in the red zone since taking over as the starter, and he had another strong season in 2013 in that area, connecting on 29 of 46 passes for 180 yards and 11 TDs with one INT.

► Among QBs with 35-plus attempts, Rodgers ranked No. 7 in the NFL last season in red-zone passer rating:

<u>Quarterback</u>	Red-Zone Rating
1. Nick Foles, PHI	122.4
2. Peyton Manning, DEN	120.7
3. Ryan Fitzpatrick, TEN	110.5
4. Philip Rivers, SD	109.0
5. Drew Brees, NO	103.0
6. Ryan Tannehill, MIA	101.6
7. Aaron Rodgers, GB	101.4

- ► Rodgers ranked No. 2 in the NFL in red-zone rating in 2013 (109.9), No. 2 in 2011 (107.0), No. 3 in 2010 (107.4), No. 4 in 2009 (107.7) and No. 2 in 2008 (106.8).
- ► A look at where Rodgers ranks among active quarterbacks (min. 200 attempts) in three red-zone categories **since 2008**:

<b>Quarterback</b>	Red-Zone Rating
1. Peyton Manning, IND/DEN	107.9
2. Aaron Rodgers, GB	107.0
3. Drew Brees, NO	101.3

<b>Quarterback</b>	Red-Zone TDs
1. Drew Brees, NO	149
2. Peyton Manning, IND/DEN	130
3. Aaron Rodgers, GB	119

<u>Quarterback</u>	TD/INT Ratio (min. 30 TDs)
1. Aaron Rodgers, GB	39.67 (119/3)
2. Russell Wilson, SEA	36.00 (36/1)
3. Peyton Manning, IND/DEN	32.50 (130/4)

►In 87 career starts, Rodgers has posted a 100-plus rating in the red zone in 52 of those games.

#### **LEADING THE WAY**

WR **Jordy Nelson** led the team in all three receiving categories last season with a career-high 85 receptions for a career-best 1,314 yards (15.5 avg.) and eight TDs. He ranked No. 10 in the NFL in receiving yards:

<u>Player</u>	Receiving Yards
1. Josh Gordon, CLE	1,646
2. Antonio Brown, PIT	1,499
3. Calvin Johnson, DET	1,492
4. Demaryius Thomas, DEN	1,430
5. A.J. Green, CIN	1,426
6. Alshon Jeffery, CHI	1,421
7. Andre Johnson, HOU	1,407
8. Pierre Garcon, WAS	1,346
9. DeSean Jackson, PHI	1,332
10. Jordy Nelson, GB	1,314

- ▶Nelson became just the fourth Packer in franchise history to register 85-plus catches and 1,300-plus receiving yards in the same season, joining Sterling Sharpe (1989, 1992), Robert Brooks (1995) and Javon Walker (2004).
- ► Nelson **led the league** with 19 catches of 25-plus yards last season, the first Packer to lead the league in the category since STATS LLC began recording it in 1994:

Player 1. Jordy Nelson, GB 2. Demaryius Thomas, DEN 3. DeSean Jackson, PHI	25-Yard Catches 19 17 16
4t. Josh Gordon, CLE	15
4t. Alshon Jeffery, CHI	15

▶The previous high by a Packer since 1994 was 16 by both Nelson in 2011 and Greg Jennings in 2010. A look at the top seasons in the NFL since 1994 (according to STATS):

<u>Player</u>	25-Yard Catches
1t. Calvin Johnson, DET, 2012	21
1t. Jerry Rice, SF, 1995	21
3t. Rob Moore, ARI, 1997	20
3t. Marvin Harrison, IND, 1999	20
5t. Jordy Nelson, GB, 2013	19
5t. Randy Moss, MIN, 1998, 1999,	2000 19
5t. Eric Moulds, BUF, 1998	19
5t. Steve Smith, CAR, 2008	19

▶ Nelson is **tied for No. 3 in the NFL** in 25-yard catches since 2011:

Player  1. Calvin Johnson, DET  2. Demaryius Thomas, DEN  3t. Jordy Nelson, GB  3t. Vincent Jackson, SD/TB	25-Yard Catches 48 42 41
3t. Vincent Jackson, SD/TB 5. A.J. Green, CIN	41 38
J. A.J. GIEGH, OIN	30

▶ Nelson ranks No. 6 in the NFL in TD catches since 2011:

<u>Player</u>	Receiving TDs
1. Jimmy Graham, NO	36
2. Dez Bryant, DAL	34
3. Calvin Johnson, DET	33
4t. Eric Decker, DEN/NYJ	32
4t. Rob Gronkowski, NE	32
6. Jordy Nelson, GB	30

▶ Nelson is **tied for No. 4 in the NFL** in TD catches at home since 2011:

<u>Player</u>	Receiving TDs (Home)
1. Jimmy Graham, NO	23
2. Dez Bryant, DAL	19
3. Rob Gronkowski, NE	18
4t. Jordy Nelson, GB	17
4t. Marques Colston, NO	17

► Since 2011, Nelson has averaged 16.4 yards per catch, No. 5 in the league among players with 125-plus receptions:

<u>Player</u>	Receiving Avg.
1. Josh Gordon, CLE	17.9
2. Vincent Jackson, SD/TB	17.7
3. Torrey Smith, BAL	17.2
4. Calvin Johnson, DET	17.0
5. Jordy Nelson, GB	16.4

► Among players with 250-plus receptions, Nelson ranks No. 9 in team history with his average of 15.2 yards per catch:

<u>Player</u>	Receiving Avg.
1. Carroll Dale, 1965-72	19.72
2. Billy Howton, 1952-58	18.42
3. Max McGee, 1954, 57-67	18.39
4. James Lofton, 1978-86	18.22
5. Don Hutson, 1935-45	16.38
6. Boyd Dowler, 1959-69	15.44
7. Antonio Freeman, 1995-2001, 03	15.43
8. Greg Jennings, 2006-12	15.38
9. Jordy Nelson, 2008-13	15.20
10. James Jones, 2007-13	13.89

- ▶In Week 6 of 2011 vs. St. Louis, Nelson moved into a tie for the No. 2 spot in team history for the most 80-yard TD catches with the third of his career. WR Greg Jennings holds the career franchise mark with four.
- ► With three TD grabs of 80-plus yards during his career, Nelson is tied for No. 2 among active NFL players:

<u>Player</u>	80-Yard TD Catches
1. Greg Jennings, GB/MIN	4
2t. Jordy Nelson, GB	3
2t. Mike Wallace, PIT/MIA	3
2t. Julio Jones, ATL	3



#### FLYNN IN THE FOURTH

In Green Bay's comeback win at Dallas in Week 15 last season, QB **Matt Flynn** had a strong showing in the fourth quarter, connecting on nine of 12 passes for 99 yards and two TDs for a 138.5 passer rating.

- ▶ After coming on in relief of QB **Scott Tolzien** in the second half of the Week 12 contest, Flynn had had a lot of success in the fourth quarter of games. He posted a 125.5 passer rating in the final quarter, completing 33 of 46 passes for 383 yards and four TDs with no INTs.
- ► Flynn's fourth-quarter passer rating in Weeks 12-17 ranked **No. 1 in the NFL** over that span:

<u>Player</u>	Passer Rating (4th Qtr)
1. Matt Flynn, GB	125.5
2. Andy Dalton, CIN	112.8
3. Andrew Luck, IND	112.6

►In the Week 15 win at Dallas, Flynn became the first QB in franchise history to throw four TD passes in a second half. He was one of four NFL quarterbacks to do so last season:

<u>Player</u> <u>Passii</u>	ng TDs (2nd Half)
1. Peyton Manning, vs. Bal., 9/5/13	5
2t. Matt Flynn, at Dal., 12/15/13	4
2t. Andrew Luck, at Cin., 12/8/13	4
2t. Tony Romo, at Den., 10/6/13	4

#### JUMPING RIGHT IN

With veteran WR James Jones sidelined in Weeks 7-8 due to a knee injury sustained at Baltimore in Week 6 last season, second-year WR **Jarrett Boykin** stepped into a starting role and made the most of the opportunity.

- ▶ Boykin got his first NFL start in Week 7 vs. Cleveland and posted thencareer highs for receptions (eight) and receiving yards (103), adding the first TD grab of his career when he hauled in a 20-yard pass in the fourth quarter. He became the first undrafted player to register a 100-yard receiving game for the Packers since WR Ruvell Martin did so in 2006.
- ▶ In Week 17 at Chicago, Boykin recovered an Aaron Rodgers fumble and returned it 15 yards for a TD, the longest offensive fumble recovery for a score by a Packer since Max McGee (Nov. 8, 1964, vs Detroit, 27 yards).
- ► Boykin was No. 2 on the team in receptions, receiving yards and receiving TDs from Week 7 until the end of the season:

<u>Player</u>	Rec. Yards/Weeks 7-17
1. Jordy Nelson	830
2. Jarrett Boykin	638
3. James Jones	468

<u>Player</u>	Receptions/Weeks 7-17
1. Jordy Nelson	58
2. Jarrett Boykin	48
3. James Jones	39

<u>Player</u>	Rec. TDs/Weeks 7-17
1. Jordy Nelson	4
2. Jarrett Boykin	3
3t. Randall Cobb, Andrew Quarle	ss 2

#### **MASTERFUL PERFORMANCES**

By clearing the 150-punt mark for his career in 2012, P **Tim Masthay** qualified in the franchise record books for career gross punting average:

<u>Player</u>	Career Punting Avg.
1. Tim Masthay, 2010-13	44.3
2. Craig Hentrich, 1994-97	42.8
3. Dick Deschaine, 1955-57	42.6

►Masthay posted a gross average of 44.6 yards last season, the fourthbest season registered by a Green Bay punter in team history (min. 35 punts). Masthay now holds two of the top four marks in franchise annals:

<u>Player</u>	<b>Gross Punting Avg.</b>
1. Tim Masthay, 2011	45.6
2. Craig Hentrich, 1997	45.0
3. Jerry Norton, 1963	44.7
4. Tim Masthay, 2013	44.6
5. Jon Ryan, 2006	44.5

► With his net punting average of 38.95 yards last season, Masthay once again set the franchise single-season record (since 1976). He now holds the top four marks in team history, topping his previous best in each of his four seasons with the Packers:

Player 1. Tim Masthay, 2013 2. Tim Masthay, 2012	Net Punting Avg. 38.95 38.93
<ul><li>3. Tim Masthay, 2011</li><li>4. Tim Masthay, 2010</li><li>5. Jon Ryan, 2007</li></ul>	<b>38.56</b> <b>37.65</b> 37.60

► In 2012, Masthay matched the team record for the most punts inside the 20 in a season (since 1976):

<u>Player</u> 1t. Tim Masthay, 2012	Punts Inside 20 30
1t. Sean Landeta, 1998	30
3. Craig Hentrich, 1996	28

►With four punts inside the 20 vs. Chicago in Week 9, Masthay moved into sole possession of the No. 2 spot in franchise history for the most career punts inside the 20 (since 1976):

Player 1. Craig Hentrich, 1994-97 2. Tim Masthay, 2010-13 3. Josh Bidwell, 2000-03	Punts Inside 20 104 100 85
3. Josh Bidwell, 2000-03 4. David Beverly, 1975-80	85 79
5. Don Bracken, 1985-90	74

#### **RACKING UP POINTS**

K **Mason Crosby** connected on 33 of 37 field goals last season, a career-high 89.2 percentage that ranked No. 2 in franchise history (min. one attempt per game):

<u>Player</u>	Field Goal Pct.
1. Jan Stenerud, 1981	91.7 (22-24)
2. Mason Crosby, 2013	89.2 (33-37)
3. Ryan Longwell, 2003	88.5 (23-26)

► Crosby connected on a 57-yard FG at the Giants in Week 11, the longest field goal outdoors in franchise history and the longest in MetLife Stadium history. With another 57-yarder in Week 15 at Dallas, he has now kicked the five longest field goals in team annals:

<u>Player</u> <u>Lo</u>	ngest FG
1. Mason Crosby, at Min., 10/23/11	58
2t. Mason Crosby, at NYG, 11/17/13	57
2t. Mason Crosby, at Dal., 12/15/13	57
4t. Mason Crosby, at Phi., 9/12/10	56
4t. Mason Crosby, at Atl., 10/9/11	56

► Crosby's 57-yarder in Week 15 was his fifth from 50 yards or more last season, which was the second most in franchise history:

<u>Player</u>	50-Yard FGs
1. Chris Jacke, 1993	6
2. Mason Crosby, 2013	5
3. Ryan Longwell, 2005	4

► Crosby was tied for fifth in the NFL in 50-yard FGs last season:

<u>Player</u>	50-Yard FGs
1t. Dan Bailey, DAL	6
1t. Graham Gano, CAR	6
1t. Matt Prater, DEN	6
1t. Justin Tucker, BAL	6
5t. Mason Crosby, GB	5
5t. Stephen Gostkowski, NE	5

► Crosby holds the career franchise record for the most 50-yard FGs:

<u>Player</u> 1. Mason Crosby, 2007-13	50-Yard FGs 19
2. Chris Jacke, 1989-96	17
3. Ryan Longwell, 1997-2005	13

- ► Crosby tied a single-game franchise record with five made FGs vs. Detroit in Week 5, matching Jacke (two games with five FGs) and Longwell (one game).
- ►With 33 FGs in 2013, Crosby tied the single-season team mark:

<u>Player</u>	Field Goals
1t. Mason Crosby, 2013	33 (37 att.)
1t. Chester Marcol, 1972	33 (48 att.)
1t. Ryan Longwell, 2000	33 (38 att.)

► Crosby had 141 points last season (33 FGs, 42 extra points), which ranked No. 5 in the NFL:

<u>Kicker</u>	Points (2013)
1. Stephen Gostkowski, NE	158
2. Matt Prater, DEN	150
3. Nick Novak, SD	144
4. Steven Hauschka, SEA	143
5. Mason Crosby, GB	141

► Crosby now holds the top three scoring marks with no TDs in franchise history:

<u>Kicker</u>	Points (2013)
1t. Mason Crosby, 2007, 2013	141
3. Mason Crosby, 2011	140

► Crosby is one of just **three players in NFL history** to post three-plus 140-point seasons:

<u>Player</u>	140-Point Seasons
1. Stephen Gostkowski, 2008, 2011	l <b>-</b> 13 4
2t. Mason Crosby, 2007, 2011	, 2013 3
2t. David Akers, 2008, 2010-11	3

► With 14 points against the Vikings in Week 8, Crosby moved past WR Don Hutson for the No. 2 spot on the all-time franchise scoring list:

<u>Player</u>	Career Points
1. Ryan Longwell, 1997-2004	1,054
2. Mason Crosby, 2007-13	903
3. Don Hutson, 1935-45	823

► Crosby reached the 900-point mark for his career at Chicago in Week 17 last season, the **third fastest to 900 points in league history:** 

<u>Player</u>	Games/900 Points
1. Gino Cappelletti, BOS	106
2. Stephen Gostkowski, NE	108
3. Mason Crosby, GB	112

► Crosby ranks **No. 1 in NFL history** for the most points scored by a player in his first seven seasons in the NFL:

<u>Player</u>	Points (First 7 Seasons)
1. Mason Crosby, GB, 200	07-13 903
2. Mike Vanderjagt, IND, 1998-	-2004 874
3. Stephen Gostkowski, NE, 20	006-12 865

► Crosby has made at least one FG in 15 consecutive regular-season games, which is tied for the longest streak in team history:

<u>Player</u>	Consec. Games/FG
1t. Mason Crosby, 2013	15
1t. Ryan Longwell, 2004-05	15
3. Ryan Longwell, 1997-98	14



#### **BIG-PLAY JAMES**

In Green Bay's loss to Chicago in Week 9 last season, RB **James Starks** scored on a 32-yard TD run, matching his career-long TD run (32 yards vs. Washington this season in Week 2).

- ▶ For Starks, it marked his second straight game that he posted a TD run of 25-plus yards (25-yard TD at Minnesota in Week 8). He became the first Packer to accomplish that feat since RB Ryan Grant did so in Weeks 16-17 of 2007.
- ▶It was Starks' third scoring run of 25-plus yards over a four-game span. According to the Elias Sports Bureau, Starks is the first player in franchise history to have three TD runs of 25-plus yards over a fourgame span in the same season.
- Starks was **tied for No. 2 in the NFL** last season with three TD runs of 20-plus yards:

Player 1. LeSean McCoy, PHI 2t. James Starks, GB 2t. LeGarrette Blount, NE 2t. Cordarrelle Patterson, MIN	20-Yard TD Runs 4 3 3 3
2t. Cordarrelle Patterson, MIN	3

- ► Starks rushed for 493 yards and a career-high three TDs on 89 carries (5.5 avg.) last season.
- ► Starks' average of 5.54 yards per carry ranked **No. 1 in the league** last season among running backs with 80-plus carries.

#### RARE ROOKIE

By starting against the 49ers in the 2013 season opener at San Francisco, **David Bakhtiari** became just the fourth Green Bay rookie to start at left tackle in Week 1 since the AFL-NFL merger in 1970 and the first to do so since 1985

► A look at the four Green Bay rookies who have started at LT in the season opener since the 1970 merger:

<u>Player</u>	Date/Opponent
Bill Bain	Sept. 21, 1975, vs. Detroit
Mark Koncar	Sept. 12, 1976, vs. San Francisco
Ken Ruettgers	Sept. 8, 1985, at New England
David Bakhtiari	Sept. 8, 2013, at San Francisco

- ▶ Bakhtiari was drafted by the Packers in the fourth round (109th overall) out of the University of Colorado. Of the four rookies to start at LT in Week 1 for the Packers since the merger, he is the only one not to be drafted in the first two rounds. Ruettgers (No. 7 overall) and Koncar (No. 23 overall) were first-round picks and Bain was a second-round selection (No. 47 overall).
- ▶ Bakhtiari was the **only rookie in the league** to start at left tackle in every game for his team last season.
- ► With a start at Chicago in Week 17, Bakhtiari became the first Green Bay rookie to start every game at left tackle since the league went to a 16-game schedule in 1978. The last Packer rookie to start every game at LT was Koncar (14 games) in 1976.

#### **TAKE IT AWAY NOW**

The Packers forced 12 turnovers over their last five games in the 2013 regular season, which was tied for No. 3 in the NFL over that span:

<u>Team</u>	Takeaways (Weeks 13-17)
1t. Atlanta, Seattle	13
3t. Green Bay, Indianapolis	12
Kansas City, Philadelphia	

- ► Green Bay posted two or more takeaways in each of the last five games, the longest single-season streak by the Packers since a nine-game stretch in 2002.
- ► Green Bay has generated 244 takeaways since '06, No. 3 in the league over that span:

<u>Team</u>	Total Takeaways Since 2006
1. Chicago	275
2. New England	258
3. Green Bay	244
4t. Arizona	233
4t. N.Y. Giants	233

► Since **Dom Capers** took over as defensive coordinator in 2009, the Packers have posted at least 32 takeaways in three of five seasons (2009-11). Green Bay had 22 takeaways last season (tied for No. 21):

<u>Team</u>	Total Takeaways Since 2009
1. New England	170
2. Chicago	166
3. N.Y. Giants	158
4. Green Bay	155
5. San Francisco	148

- ► Green Bay's takeaway total of 110 from 2009-11 was the best three-year mark by the club since it generated 116 turnovers from 2001-03.
- ►The Packers have a **58-15 record** (.795) when they record **at least two takeaways** in a game under Head Coach **Mike McCarthy**. A look at the Packers' record by the number of takeaways since 2006:

Takeaways In Game	GB Record Since 2006
None	3-15 (.167)
One	21-15-1 (.581)
Two	27-8 (.771)
Three-plus	31-7 (.816)

- ► Since 2008, the Packers have registered at least 100 takeaway points in four of six seasons. The lone exceptions were in 2012 (53 points) and last season (55 points).
- ► A glance at the top takeaway point totals in the league since 2008:

<u>Team</u>	Takeaway Points (Since 2008)
1. New England	673
2. Green Bay	602
3. Baltimore	581
4. Chicago	574
5. New Orleans	562

#### **CLAY FINDS HIS WAY TO THE QUARTERBACK**

LB **Clay Matthews** has registered 50.0 sacks since entering the NFL in 2009, which ranks **No. 6 in the league** over that span:

<u>Player</u>	Sacks (Since 2009)
1. Jared Allen, MIN/CHI	71.0
2. DeMarcus Ware, DAL/DEN	63.5
3. Robert Mathis, IND	57.5
4. Tamba Hali, KC	55.0
5. Cameron Wake, MIA	51.5
6. Clay Matthews, GB	50.0
7. John Abraham, ATL/ARI	49.5

► Matthews led the team with 7.5 sacks during the 2013 season. He ranked No. 5 in the NFL in 2012 with 13.0 sacks, despite missing four games due to injury:

<u>Player</u>	Sacks (2012)
1. J.J. Watt, HOU	20.5
2. Aldon Smith, SF	19.5
3. Von Miller, DEN	18.5
4. Cameron Wake, MIA	15.0
5. Clay Matthews, GB	13.0

- ► Matthews has finished in the top five in the league in sacks in two of the last four seasons (No. 4 in 2010 with 13.5 sacks).
- ► Matthews ranks No. 3 in team history in 10-sack seasons and is tied for No. 4 in two-sack games:

<u>Player</u>	10-Sack Seasons
1t. Reggie White, 1993, 1995, 1997-98	4
1t. Kabeer Gbaja-Biamila, 2001-04	4
3. Clay Matthews, 2009-10, 2012	3

<u>Player</u>	Two-Sack Games
1. Reggie White, 1993-98	16
2. Kabeer Gbaja-Biamila, 2000-08	15
3. Tim Harris, 1986-90	14
4t. Aaron Kampman, 2002-09	10
4t. Clay Matthews, 2009-13	10

► Matthews ranks No. 5 in team history with 50.0 career sacks (games played in parentheses):

Pla	<u>yer</u>	Career Sacks	
1. K	abeer Gbaja-Biamila, 2000-08	74.5 (124)	
2. R	eggie White, 1993-98	68.5 (95)	
3. T	im Harris, 1986-90	55.0 (76)	
4. A	aron Kampman, 2002-09	54.0 (112)	
5. 0	Clay Matthews, 2009-13	50.0 (69)	

- ► Matthews was named to his fourth straight Pro Bowl in 2012, becoming the **first Packer** to earn Pro Bowl recognition in each of his first four seasons in the league.
- ► When Matthews intercepted Giants QB Eli Manning at New York in Week 13 of 2011 and returned the pick 38 yards for a score, it marked the third

straight season that he had scored a defensive TD.

► Since entering the NFL in 2009, Matthews has registered 157.0 quarter-back knockdowns/hurries, which ranks No. 6 in the NFL over that span (according to STATS LLC):

<u>Player</u>	QB Knockdowns/Hurries
1. DeMarcus Ware, DAL/DEN	188.5
2. Tamba Hali, KC	185.0
3. Jared Allen, MIN/CHI	184.0
4. Cameron Wake, MIA	177.5
5. Trent Cole, PHI	171.0
6. Clay Matthews, GB	158.0
7. Julius Peppers, CAR/CHI/G	B 155.5

- ► Matthews is the **only player in franchise history** to score a defensive TD in each of his first three seasons in the league (2009-11).
- ► He received first-team All-Pro honors from *The Associated Press* in 2010, the first Packer LB to earn that recognition since Tim Harris in 1989. Matthews finished second to only Pittsburgh S Troy Polamalu in the *AP* Defensive Player of the Year voting in 2010.
- ▶ In 2009, Matthews set a Packers rookie record with 10 sacks on his way to earning Pro Bowl honors, the first Green Bay rookie to be named to the all-star game since Hall of Fame WR James Lofton in 1978.
- ► A look at where Matthews' sack total in his first 20 pro games ranks in NFL history (since 1982):

<u>Player</u>	<u>Sacks</u>
1. Aldon Smith, SF	18.5
2. Clay Matthews, GB	17.0
3t. L. O'Neal, SD; J. Abraham, NYJ; V. Miller DEN	16.5

#### **SPREADING AROUND THE SACKS**

With LB/DE **Mike Neal** and LB **Brad Jones** both recording their third sack of the season in Week 12 vs. Minnesota, it brought the Packers' number of players with at least three sacks to seven, which was **tied for No. 2 in the NFL** last season:

<u>Team</u>	Players With 3 Sacks
1. Carolina	8
2t. Green Bay	7
2t. Buffalo	7
2t. Cincinnati	7
2t. Philadelphia	7
6t. Several teams	6

►With the seven players last season, it was the best single-season total by the Packers since they had eight different players post three-plus sacks in 1985. Green Bay finished one player shy of tying the franchise record (since 1982):

<u>Season</u>	Players With 3 Sacks
1t. 1984	8
1t. 1985	8
3. 2013	7
4t. 1996, 1997, 1998, 2001, 2010	6



#### STIFLING SIGNAL-CALLERS

**Since 2009**, opposing quarterbacks have completed 1,625 of 2,811 passes (57.8 percent) for 19,873 yards and 128 touchdowns with 114 interceptions against the Packers. The 78.0 passer rating registered by opposing signal-callers over that span ranks **No. 4 in the NFL**:

<u>Team</u>	Opp. Passer Rating (Since 2009)
1. N.Y. Jets	74.5
2. Baltimore	76.1
3. Pittsburgh	78.0
4. Green Bay	78.0

► Green Bay has held its opponents to a passer rating of less than 80 in 39 of 80 games since 2009. The Packers have a **37-2 mark (.949)** in those contests:

<u>Team</u>	<80-Rating Games (Since 2009)
1. N.Y. Jets	46 (32-14)
2. Baltimore	43 (35-8)
3. Arizona	42 (28-14)
4. Green Bay	39 (37-2)

► A look at the Packers' record by opponent passer rating since 2009:

Passer Rating	GB Record Since 2009
Less than 70	27-1 (.964)
71-79	10-1 (.909)
80-89	10-5 (.667)
90-99	1-4 (.200)
100-plus	7-12-1 (.375)

#### **SECOND-YEAR SURGE**

After recording two sacks in 14 games as a rookie in 2012, DT **Mike Daniels** saw a noticeable jump in playing time and production in his second season with the Packers.

► Daniels led the defensive line and was No. 2 on the team behind only LB Clay Matthews with 6.5 sacks:

<u>Player</u>	Sacks (2013)
1. Clay Matthews	7.5
2. Mike Daniels	6.5
3t. A.J. Hawk	5.0
3t. Mike Neal	5.0

▶Daniels was tied for No. 6 in the NFL in sacks last season among defensive tackles, according to STATS LLC:

Defensive Tackle	Sacks (2013)
1. Jason Hatcher, DAL	11.0
2t. Jurrell Casey, TEN	10.5
2t. Kyle Williams, BUF	10.5
4. Gerald McCoy, TB	9.0
5. Marcell Dareus, BUF	7.5
6t. Mike Daniels, GB	6.5
6t. Justin Smith, SF	6.5

#### TAKEAWAY TRAMON

After not posting any interceptions in the first nine games last season, CB **Tramon Williams** came on late with three interceptions in the last six games of 2013, including a game-clinching one at Dallas in Week 15.

►Williams was tied for No. 5 in the NFL with three INTs since Week 11:

<u>Player</u>	INTs (Weeks 11-17)
1t. Lavonte David, TB	4
1t. Byron Maxwell, SEA	4
1t. Logan Ryan, NE	4
1t. Richard Sherman, SEA	4
5t. <b>Tramon Williams, GB</b> ; several o	thers 3

- ► Williams led the team in INTs in 2010 with a career-high six picks, and added three more during the postseason.
- ► Including playoffs, Williams ranks No. 3 in the NFL in interceptions and No. 5 in the league in interception return yards since 2010:

<u>Player</u>	<u>Interceptions</u>
1t. Ed Reed, BAL/HOU/NYJ	20
1t. Richard Sherman, SEA	20
3. Tramon Williams, GB	18

<u>Player</u>	INT Return Yards
1. Ed Reed, BAL/HOU/NYJ	341
2. Charles Tillman, CHI	333
3. Brandon Browner, SEA	308
4. Stevie Brown, NYG	307
5. Tramon Williams, GB	306

#### **HEADED NORTH**

This past offseason the Packers signed LB/DE **Julius Peppers**. The former Carolina Panther and Chicago Bear has been selected to eight Pro Bowls and was named to the NFL's All-Decade Team for the 2000s.

▶Peppers is third among active players with 118.5 career sacks during the regular season:

<u>Player</u>	Career Sacks
1. John Abraham (NYJ/ATL/ARI)	133.5
2. Jared Allen (KC/MIN/CHI)	128.5
3. Julius Peppers (CAR/CHI/GB)	118.5
4. DeMarcus Ware (DAL/DEN)	117.0
5. Robert Mathis (IND)	111.0

▶The former No. 2 overall pick has registered nine interceptions in his career. According to STATS LLC, he is tied for the most among players that have recorded at least 100 sacks, since sacks became an official statistic in 1982:

<u>Player</u>	Career INTs	Career Sacks
1t. Julius Peppers	9	118.5
1t. Lawrence Taylor	9	132.5
3t. Richard Dent	8	137.5
3t. Chris Doleman	8	150.5
3t. Rickey Jackson	8	128.0
3t. Jason Taylor	8	139.5



#### ON THE ROAD AGAIN

Green Bay went 7-1 away from Lambeau Field in 2011, with the seven road wins setting a single-season franchise record.

- ►The Packers have been able to stay above the .500 mark on the road during Head Coach **Mike McCarthy's** tenure, a notable achievement in the National Football League.
- ►Since 2006, McCarthy's first season as the head coach in Green Bay, only 10 of 32 NFL teams have regular-season road records above .500.

Team  1. New England 2. Philadelphia 3t. Indianapolis 3t. N.Y. Giants 5t. Green Bay 5t. New Orleans 7t. Dallas 7t. San Diego 9t. Denver	W-L Record  45-19-0  37-26-1  37-27-0  37-27-0  36-28-0  36-28-0  34-30-0  34-30-0  33-31-0	Pct. .703 .586 .578 .578 .563 .563 .531 .531
9t. Denver 9t. Pittsburgh	33-31-0 33-31-0	.516 .516
,		

#### **302 AND COUNTING**

Another packed house at Lambeau Field against the Steelers in Week 16 last season brought the stadium's consecutive-sellouts streak to 302 regular-season games (not including replacement games).

- ►The league's longest-tenured stadium, Lambeau Field hosted its 57th season of football in 2013. A total of 701,102 fans made their way through the turnstiles for the nine games (including playoffs) in 2013.
- ► Across American professional sports, only Boston's Fenway Park (1912) and Chicago's Wrigley Field (1914) have longer tenures.

#### THE LAMBEAU ADVANTAGE

The crown jewel of the National Football League, Lambeau Field has long been known as one of the tougher venues to play in, particularly during the harsh Wisconsin winter.

- ▶ Re-establishing home-field advantage after a 4-4 mark in 2008 was one of the goals of 2009, and with the Packers finishing 6-2 at home, they accomplished that goal. Green Bay followed that up with a 7-1 mark at Lambeau Field in 2010, a perfect 8-0 record in 2011, the first undefeated home mark since 2002, and a 7-1 mark in 2012.
- ► Head Coach **Mike McCarthy** stated consistently upon his arrival in Green Bay that one of the team's goals would be to reclaim the mystique of playing at Lambeau Field. Mission accomplished. The team is 46-12-1 (.788) at home over its past 59 regular-season games.
- ► Since Ron Wolf and Mike Holmgren began the revitalization of the franchise in 1992, Green Bay owns the best home record in the NFL. A look at the top regular-season home W-L records since the '92 season:

<u>Team</u> 1. Green Bay	W-L Record 133-42-1	<u>Pct.</u> .759
<ol><li>Pittsburgh</li></ol>	126-49-1	.719
3. New England	125-51-0	.710
4. Denver	123-53-0	.699
5. Baltimore (since '96)	100-43-1	.698

#### **HOT AT HOME**

The Packers' win over Dallas at Lambeau in Week 10 of 2009 was the first step to a 7-1 finish and a playoff berth for Green Bay.

Since that win, the Packers have been one of the best teams in the league at home:

<u>Team</u>	W-L Record	<u>Pct.</u>
1. New England	32-3-0	.914
2. Green Bay 3. Baltimore	<b>30-5-1</b> 30-6-0	<b>.847</b> .833

#### IN THE FREE-AGENCY ERA

Talk of unrestricted free agency in the early '90s led many to forecast tough times for the small-town Green Bay Packers.

- ► However, Green Bay has remained among the most successful teams since the advent of free agency in 1993. The Packers have won 10 or more games 13 times since '93 and captured 10 division crowns.
- ► A look at the most successful teams in the free-agency era:

Team 1. New England 2. Green Bay 3. Pittsburgh	W-L Since '93 222-114-0 213-122-1 209-126-1	<u>Pct.</u> .661 . <b>635</b> .624	Playoff Berths 15 16 13
3. Pittsburgh 4. Denver	209-126-1 200-136-0	.624 .595	13 11
5. Indianapolis	198-138-0	.589	15

#### IN THE LEAGUE RANKINGS, 2013







GREEN BAY (Team)		OAKLAND (Team)	
Category NFC	<u>NFL</u>	<u>Category</u> <u>AFC</u>	<u>NFL</u>
Turnover Margin (-3) 11	19	Turnover Margin (-9)14	27
Points Scored (26.1) 4T	8T	Points Scored (20.1) 10	24
Points Allowed (26.8) 11	24T	Points Allowed (28.3) 16	29
Total Offense (400.3) 2	3	Total Offense (333.8) 12	23
Rushing (133.5) 5	7	Rushing (125.0)5	12
Passing (266.8) 4	6	Passing (208.8) 13T	24T
Total Defense (372.3) 11	25	Total Defense (363.7) 12	22
vs. Rush (125.0) 13	25	vs. Rush (107.9) 6	13
vs. Pass (247.3)13	24	vs. Pass (255.8)15	28
Third-Down Offense (41.2%) 6	9	Third-Down Offense (34.9%) . 13	26
Third-Down Defense (38.2%) 8	17T	Third-Down Defense (43.1%). 15	28
Red-Zone Offense (50.8%)15	26	Red-Zone Offense (59.5%)3	5
Red-Zone Defense (61.4%) 13	24	Red-Zone Defense (59.7%)10	22
GREEN BAY (Individual)		OAKLAND (Individual)	
<u>Category</u> <u>NFC</u>	<u>NFL</u>	<u>Category</u> <u>AFC</u>	<u>NFL</u>
Passing: Rodgers (104.9)3	5	Passing: Pryor (69.2) 17	36
Rushing: Lacy (1,178) 6	8	Rushing: Jennings (733) 14	25
Receptions: Nelson (85)6T	14T	Receptions: Streater (60) 23T	49T
Rec. Yds.: Nelson (1,314) 5	10	Rec. Yds.: Streater (888) 16	33
Interceptions: Shields (4) 8T	11T	Interceptions: Porter/Jenkins (2) 31T	67T
Sacks: Matthews (7.5) 22T	40T	Sacks: Houston (6.0) 24T	53T

### **2014 PRESEASON STATISTICS**

	Packers	Opponent
TOTAL FIRST DOWNS	41	34
Rushing	14	8
Passing	21	19
Penalty	6	7
3rd Down: Made/Att	8/24	9/27
3rd Down Pct	33.3	33.3
4th Down: Made/Att	0/3	2/2
4th Down Pct	0.0	100.0
POSSESSION AVG	28:21	31:39
TOTAL NET YARDS	680	483
Avg. Per Game	340.0	241.5
Total Plays	128	120
Avg. Per Play	5.3	4.0
NET YARDS RUSHING	271	183
Avg. Per Game	135.5	91.5
Total Rushes	65	59
NET YARDS PASSING	409	300
Avg. Per Game	204.5	150.0
Sacked/Yards Lost	7/53	9/73
Gross Yards	462	373
Att./Completions	56/37	52/31
Completion Pct	66.1	59.6
HAD INTERCEPTED	0	1
PUNTS/AVERAGE	10/43.4	14/42.0
Net Punting Avg	10/42.2	14/40.8
PENALTIES/YARDS	18/157	14/132
FUMBLES/BALL LOST	6/2	4/1
TOUCHDOWNS	4	4
Rushing	2	2
Passing	2	2
Returns	0	0

PACKERS OPPONENTS		G	14 6	<b>Q2</b> 3 7	<b>Q3</b> 14 7	<b>Q4</b> 6 7	<b>OT</b> 0 0	<b>PTS</b> 37 27
SCORING	_	Ru -		-Rt	K-PAT	FG	s	PTS
Mason Crosby	0	0	0	0	2/2	3/3	0	11
Randall Cobb	1	0	1	0			0	6
Jeff Janis	1	0	1	0			0	6
Rajion Neal	1	1	0	0			0	6
James Starks	1	1	0	0			0	6
Davante Adams	0	0	0	0			0	2
PACKERS	4	2	2	0	2/2	3/3	0	37
OPPONENTS	4_	2	2	0	3/4	0/1	0	27

| Nation | N 3/3 2-Pt Conversions: D. Adams, Packers 1-2, Opponents 0-0

SACKS: Jayrone Elliott 3, Sam Barrington 1, Jarrett Bush 1, Ha Ha Clinton-Dix 1, Adrian Hubbard 1, Mike Pennel 1, Jumal Rolle 1, PACKERS 9, OPPONENTS 7

RUSHING	No	Yds	Avg	Long	TD
James Starks	10	58	5.8	20t	1
DuJuan Harris	14	50	3.6	11	0
LaDarius Perkins	17	43	2.5	14	0
Rajion Neal	5	39	7.8	15	1
Eddie Lacy	5	25	5.0	13	0
Michael Hill	6	18	3.0	9	0
Aaron Rodgers	1	14	14.0	14	0
Scott Tolzien	1	13	13.0	13	0
Matt Flynn	4	10	2.5	5	0
Ina Liaina	1	2	2.0	2	0
Chase Rettig	1	-1	-1.0	-1	0
PACKERS	65	271	4.2	20t	2
OPPONENTS	59	183	3.1	14	2

H	SEASON STATISTI	CS						
:	RECEIVING			No	Yds	Avg	Long	TD
:	Andrew Quarless			4	58	14.5	35	0
:	Davante Adams			4	50	12.5	14	0
:	Kevin Dorsey			4	41	10.3	18	0
:	Chris Harper			3	56	18.7	38	0
:	Randall Cobb			3	34	11.3	22	1
:	Jarrett Boykin			3	21	7.0	8	0
:	DuJuan Harris			3	8	2.7	6	0
:	Alex Gillett			2	34	17.0	21	0
:	Brandon Bostick			2	33	16.5	24	0
:	Eddie Lacy			2	22	11.0	18	0
:	Myles White			2	14	7.0	12	0
:	Jeff Janis			1	34	34.0	34t	1
:				1		27.0		
:	Michael Hill			1	27		27	0
:	Justin Perillo			1	10	10.0	10	•
:	LaDarius Perkins			•	10	10.0	10	0
:	Richard Rodgers			1	10	10.0	10	0
:	PACKERS			37	462	12.5	38	2
:	OPPONENTS			31	373	12.0	41	2
:	INTERCEPTIONS							
:	INTERCEPTIONS			No	Yds	Avg	Long	TD
:	Korey Jones			1	8	8.0	8	0
:	PACKERS			1	8	8.0	8	0
:	OPPONENTS			0	0			0
:								
:	PUNTING	No	Yds	Avg	Net	ТВ	In 20 LG	Blk
:	Tim Masthay	10	434	43.4	42.2	1	5 56	0
:	PACKERS	10	434	43.4	42.2	1	5 56	0
:	OPPONENTS	14	588	42.0	40.8	0	5 60	0
:								
:	PUNT RETURNS		D-4		Vala	A		TD
:			Ret	FC	Yds	Avg		TD
:	Davante Adams		4	0	8	2.0		0
:	Micah Hyde		1	1	0	0.0		0
:	Jeff Janis		1	2	. 9	9.0	-	0
:	PACKERS		6	3	17	2.8		0
:	OPPONENTS		2	3	-8	-4.0	-3	0
:	KICKOFF RETURNS			NI-	Vala	A		TD
:				No	Yds	Avg	Long	TD
:	DuJuan Harris			4	99	24.8	40	0
:	Kevin Dorsey			1	23	23.0	23	0
:	Rajion Neal			1	22	22.0	22	0
:	PACKERS			6	144	24.0	40	0
:	OPPONENTS	• • •		6	148	24.7	33	0
:								
:	FIELD GOALS		1-19	20-2		0-39	40-49	50+
٠	Magan Crachy		0/0	0	/ <b>n</b>	0/0	4 /4	0/0

0/0

0/0

0/0

0/0

0/0

0/0

2/2

2/2

0/0

1/1

1/1

0/0

0/0

0/0

0/1

Crosby: (32G) (31G, 49G) Opponents: () (55N)

Mason Crosby.....

PACKERS .....

PASSING PASSING	Att	Cmp	Yds	Cmp%	Yds/Att	TD	TD%	Int	Int%	Long	Sack/Lost	Rating
Scott Tolzien	27	18	231	66.7	8.56	0	0.0	0	0.0	38	3/26	93.3
Matt Flynn	13	7	93	53.8	7.15	1	7.7	0	0.0	34t	2/17	102.4
Aaron Rodgers	13	11	128	84.6	9.85	1	7.7	0	0.0	35	0/0	133.3
Chase Rettig	3	1	10	33.3	3.33	0	0.0	0	0.0	10	2/10	43.8
PACKERS	56	37	462	66.1	8.25	2	3.6	0	0.0	38	7/53	103.4
OPPONENTS	52	31	373	59.6	7.17	2	3.8	1	1.9	41	9/73	86.5



## **2014** PRESEASON DEFENSIVE STATISTICS

Unofficial totals (based on press box statistics), through Aug. 16 at St. Louis

	Total			Sacks/	Int/	Fum	For	Pass
<u>Player</u>	<u>Tackles</u>	Solo	<u>Asst</u>	<u>Yards</u>	<u>Yards</u>	Rec	<u>Fum</u>	<u>Def</u>
Brad Jones		8	1	0.0/0.0	0/0	0	0	0
Jarrett Bush		5	4	1.0/7.0	0/0	0	0	0
Korey Jones	. 9	5	4	0.0/0.0	1/8	0	0	1
Jake Doughty		5	2	0.0/0.0	0/0	1_	0	0
Nate Palmer		4	2	0.0/0.0	0/0	0	0	0
Ha Ha Clinton-Dix		5	0	1.0/3.0	0/0	0	0	1
Micah Hyde	. 5	2	3	0.0/0.0	0/0	0	0	0
Ryan White	. 4	4	0	0.0/0.0	0/0	0	0	1
Josh Boyd	. 4	3	1	0.0/0.0	0/0	0	0	0
Khyri Thornton	. 4	3	1	0.0/0.0	0/0	0	0	0
Jayrone Elliott	. 3	3	0	3.0/22.0	0/0	0	1	0
Andy Mulumba		3	0	0.0/0/0	0/0	0	0	0
Tramon Williams	. 3	3	0	0.0/0.0	0/0	0	0	0
Sam Barrington	. 3	2	1	1.0/7.0	0/0	0	0	0
A.J. Hawk		2	1	0.0/0.0	0/0	0	0	0
Mike Pennel	. 3	2	1	1.0/9.0	0/0	0	0	0
Nick Perry		2	1	0.0/0.0	0/0	0	0	0
Sean Richardson		2	1	0.0/0.0	0/0	0	0	0
Casey Hayward	. 3	1	2	0.0/0.0	0/0	0	0	1
Charles Clay	. 2	2	0	0.0/0.0	0/0	0	0	0
Jamari Lattimore	. 2	2	0	0.0/0.0	0/0	0	0	0
Jumal Rolle		2	0	1.0/17.0	0/0	0	1	0
Mike Daniels	. 1	1	0	0.0/0.0	0/0	0	0	0
Demetri Goodson	. 1	1	0	0.0/0.0	0/0	0	0	1
Davon House	. 1	1	0	0.0/0.0	0/0	0	0	1
Adrian Hubbard		1	0	1.0/8.0	0/0	0	0	0
Datone Jones		1	0	0.0/0.0	0/0	0	0	0
Clay Matthews		1	0	0.0/0.0	0/0	0	0	0
Mike Neal		1	0	0.0/0.0	0/0	0	0	0
Julius Peppers		1	0	0.0/0/0	0/0	0	0	0
Chris Banjo		0	1	0.0/0.0	0/0	0	0	0
Totals		78	26	9.0/73.0	1/8	1	2	6

### **SPECIAL TEAMS**

<u>Player</u>	TT	<u>FR</u>	FF
Morgan Burnett	2	0	0
Gerrard Sheppard	2	0	0
Jamari Lattimore		0	0
Andy Mulumba		0	0
Ryan Taylor	1	0	0
Joe Thomas		0	0
Myles White		0	0
Totals	9	0	0


#### **MISCELLANEOUS TACKLES**

<u>Player</u>	<u>Tackles</u>
Kevin Dorsey	1
Totals	1

## **2013 REGULAR-SEASON STATISTICS**

	201	REGUI	AK-SEASUN STATIST	ICS				
	Packers	Opponent	<u>RECEIVING</u>	No	Yds	Avg	Long	TD
TOTAL FIRST DOWNS		330	: Jordy Nelson		1314	15.5	76t	8
Rushing		116	James Jones		817	13.8	83t	3
Passing		190	Jarrett Boykin		681	13.9	52	3
Penalty	. 31	24	Eddie Lacy		257	7.3	34	0
3rd Down: Made/Att		78/204	Andrew Quarless		312	9.8	22	2
3rd Down Pct		38.2	Randall Cobb		433	14.0	48t	4
4th Down: Made/Att		10/17	: Jermichael Finley		300	12.0	52	3
4th Down Pct	. 69.2	58.8	John Kuhn		81	6.2	20	0
POSSESSION AVG	. 30:24	29:36	James Starks		89	8.9	23	1
TOTAL NET YARDS	. 6404	5956	Myles White		66	7.3	15	0
Avg. Per Game	. 400.3	372.3	: Brandon Bostick		120	17.1	26	1
Total Plays	. 1074	1015	: Ryan Taylor		30	5.0	8	0
Avg. Per Play	. 6.0	5.9	Johnathan Franklin		30	7.5	10	0
NET YARDS RUSHING	. 2136	2000	Jeremy Ross		8	8.0	8	0
Avg. Per Game	. 133.5	125.0	PACKERS		4538	12.4	83t	25
Total Rushes		432	OPPONENTS	332	4194	12.6	67	30
NET YARDS PASSING		3956	:					
Avg. Per Game.		247.3	INTERCEPTIONS	No	Yds	Avg	Long	TD
Sacked/Yards Lost		44/238	Sam Shields	4	3	0.8	7	0
Gross Yards		4194	Tramon Williams	3	10	3.3	10	0
Att./Completions		539/332	Davon House	1	11	11.0	11	0
·				1	7	7.0	7	0
Completion Pct		61.6 <b>11</b>	A.J. Hawk	1	, 5	7.0 5.0	<i>7</i> 5	0
HAD INTERCEPTED			•	1	0			0
PUNTS/AVERAGE		70/42.8	Jarrett Bush	-	-	0.0	0	-
Net Punting Avg		70/35.6	PACKERS	11	36	3.3	11	0
PENALTIES/YARDS		99/883	OPPONENTS	16	279	17.4	76	3
FUMBLES/BALL LOST		18/11	:					
TOUCHDOWNS		51	PUNTING No	Yds Av	g Net	ТВ	In 20 LG	Blk
Rushing		16	Tim Masthay 64	2854 44.	_	5	22 62	0
Passing	. 25	30		2854 44.		5 5	22 62	0
Returns	. 4	5	OPPONENTS 70	2994 42.		8	25 61	1
			OPPONENTS	2994 42.	0 33.0	0	25 61	'
SCORE BY PERIODS Q1 Q2 Q3	Q4	OT PTS	:					
PACKERS 78 105 113	118	3 417	PUNT RETURNS	Ret FC	Yds	Avg	Long	TD
DPPONENTS 79 103 115	128	3 428	: Micah Hyde	24 14		12.3		1
			: Randall Cobb	3 5		7.7		0
CODING			Jeremy Ross	2 2		10.0		0
SCORING TD -Ru -Pa - Rt K-PA1		S PTS	John Kuhn	1 0		0.0		0
Mason Crosby	33/37	0 141 0 66	PACKERS	30 21	-	11.3		1
Eddie Lacy		0 66 0 48	OPPONENTS	20 19		13.1		Ö
arrett Boykin 4 0 3 1		0 40	:		20.		-10	•
Randall Cobb 4 0 4 0		0 24	: WOYOUT DETUDING					
lames Starks 4 3 1 0		0 24	KICKOFF RETURNS	No	Yds	Avg	Long	TD
lermichael Finley 3 0 3 0		0 18	Micah Hyde	22	531	24.1	70	0
lames Jones 3 0 3 0		0 18	Jeremy Ross	6	75	12.5	21	0
Andrew Quarless 2 0 2 0		0 12	Johnathan Franklin	4	82	20.5	26	0
Brandon Bostick 1 0 1 0		0 6	John Kuhn	2	40	20.0	21	0
Morgan Burnett 1 0 0 1		0 6	Chris Banjo	1	12	12.0	12	0
ohnathan Franklin		0 6	Kahlil Bell	1	22	22.0	22	0
Alicah Hyde		0 6	Randall Cobb	1	10	10.0	10	0
M.D. Jennings		0 6 0 6	Michael Hill	1	19	19.0	19	0
Scott Tolzien		0 6	Jake Stoneburner	1	0	0.0	0	0
PACKERS 46 17 25 4 42/42	33/37	0 417	PACKERS	39	791	20.3	70	0
DPPONENTS 51 16 30 5 48/49		1 428	OPPONENTS	61	1583	26.0	109t	1
P-Pt Conversions: Packers 0-4, Opponents 0-2			:					
			FIFED COME					
SACKS: Clay Matthews 7.5, Mike Daniels 6.5, A.J. Hawk 5, Mi	ke Neal 5, Nic	k Perry 4,				30-39	40-49	50+
Datone Jones 3.5, Brad Jones 3, Tramon Williams 2.5, Jamari L			Mason Crosby		3/13	8/8	6/8	5/7
Micah Hyde 1, M.D. Jennings 1, Johnny Jolly 1, Andy Mulumba	1, PACKERS 4	4, OPPONENTS	PACKERS		/13	8/8	6/8	5/7
5			OPPONENTS	0/0	9/9	5/7	7/8	3/6
RUSHING No Yds	Auc	lana ID	Crosby: () (28G) (41G, 19G, 26G) (26G, 52					
		Long TD	(26G, 52N) (30G, 20G, 45G) (30G, 23G) (5	3N, 42N, 26	G, 35G) (2	24G, 57G	) (27G, 20G	i) (54G)
Eddie Lacy         284         1178           James Starks         89         493	4.1 5.5	60 11 41 3	(40G, 33G, 25G) (57G) (22G) (33G, 27G)					
Aaron Rodgers	4.0	18 0	Opponents: (48N, 27G, 33G) (50N) (52N)	(53G) (23G)	(46G, 44G	i) (36G) (	24G, 27G)	(39N,
	5.6	51 1	: 25G, 41G) (40G, 28G) (36G, 47G, 29G, 35	G) (27G, 31N	) (52N) (4	47G, 23G	, 43G, 50G,	, 50G)
Johnsthan Franklin 10 107			: (31G) ()	, ,	, , , ,			,
Johnathan Franklin		67 N						
Johnathan Franklin         19         107           Randall Cobb         4         78	19.5	67 0 17 0	: (01d) ()					
Johnathan Franklin         19         107           Randall Cobb         4         78           Matt Flynn         17         61	19.5 3.6	17 0	: (614) ()					
Johnathan Franklin         19         107           Randall Cobb         4         78           Agatt Flynn         17         61           Scott Tolzien         5         55	19.5		(6.6) (7					
Johnathan Franklin     19     107       Randall Cobb     4     78       Watt Flynn     17     61       Scott Tolzien     5     55       John Kuhn     10     38	19.5 3.6 11.0	17 0 19 1 12 1 6 0						
Johnathan Franklin     19     107       Randall Cobb     4     78       Watt Flynn     17     61       Scott Tolzien     5     55       John Kuhn     10     38       W.D. Jennings     1     6       PACKERS     459     2136	19.5 3.6 11.0 3.8 6.0 <b>4.7</b>	17 0 19 1 12 1 6 0 <b>67 17</b>						
Johnathan Franklin     19     107       Randall Cobb     4     78       Matt Flynn     17     61       Scott Tolzien     5     55       John Kuhn     10     38       M.D. Jennings     1     6	19.5 3.6 11.0 3.8 6.0	17 0 19 1 12 1 6 0	(0.0) ()					

					•							
<u>PASSING</u>	Att	Cmp	Yds	Cmp%	Yds/Att	TD	TD%	Int	Int%	Long	Sack/Lost	Rating
Aaron Rodgers	290	193	2536	66.6	8.74	17	5.9	6	2.1	83t	21/117	104.9
Matt Flynn	166	102	1146	61.4	6.90	7	4.2	4	2.4	56	17/102	86.1
Scott Tolzien	90	55	717	61.1	7.97	1	1.1	5	5.6	52	3/26	66.8
Seneca Wallace	24	16	139	66.7	5.79	0	0.0	1	4.2	17	4/25	64.4
PACKERS	570	366	4538	64.2	7.96	25	4.4	16	2.8	83t	45/270	91.7
OPPONENTS	539	332	4194	61.6	7.78	30	5.6	11	2.0	67	44/238	95.9



#### **2013** REGULAR-SEASON DEFENSIVE STATISTICS

Official totals - based on coaches' film review, through Dec. 29 at Chicago

	Total			Sacks/	Int/	Fum	For	Pass
<u>Player</u>	<b>Tackles</b>	Solo	<u>Asst</u>	<u>Yards</u>	<b>Yards</b>	Rec	<u>Fum</u>	<u>Def</u>
A.J. Hawk		112	41	5.0/20.0	1/7	1	1	5
Morgan Burnett	. 106	77	29	0.0/0.0	0/0	3	0	9
Brad Jones		73	25	3.0/20.0	0/0	1	1	2
Tramon Williams	. 91	68	23	2.5/16.5	3/10	2	2	14
M.D. Jennings	. 79	60	19	1.0/4.0	0/0	1	0	2
Sam Shields	. 64	57	7	0.0/0.0	4/3	0	0	25
Mike Neal	. 61	39	22	5.0/17.0	1/5	0	1	1
Micah Hyde	. 54	38	16	1.0/10.0	0/0	0	1	4
Clay Matthews	. 50	30	20	7.5/50.5	0/0	0	3	3
Ryan Pickett		18	29	0.0/0.0	0/0	0	0	3
Nick Perry	. 42	22	20	4.0/29.0	0/0	0	3	1
Jamari Lattimore		31	7	2.0/2.0	0/0	0	1	0
Johnny Jolly		16	22	1.0/2.0	0/0	1	0	1
Mike Daniels		22	15	6.5/43.5	0/0	0	0	0
B.J. Raji	. 36	14	22	0.0/0.0	0/0	0	0	0
Andy Mulumba	. 34	17	17	1.0/2.0	0/0	1	0	0
Davon House		26	6	1.0/6.0	1/11	0	0	13
Datone Jones	. 19	10	9	3.5/15.5	0/0	1	0	0
Nate Palmer	. 18	12	6	0.0/0.0	0/0	0	0	0
Jerron McMillian		14	3	0.0/0.0	0/0	0	0	1
Chris Banjo	. 15	12	3	0.0/0.0	0/0	0	0	1
Sean Richardson	. 12	10	2	0.0/0.0	0/0	0	0	1
Casey Hayward		7	5	0.0/0.0	0/0	0	0	1
C.J. Wilson		5	6	0.0/0.0	0/0	0	0	0
Jarrett Bush	. 10	7	3	0.0/0.0	1/0	0	0	5
Josh Boyd	. 8	4	4	0.0/0.0	0/0	0	0	0
Robert Francois		0	2	0.0/0.0	0/0	0	0	0
Jerel Worthy		1	0	0.0/0.0	0/0	0	0	0
Totals		802	383	44.0/238.0	11/36	11	13	92

#### **SPECIAL TEAMS**

Player	TT	FR	FF
Davon House	12	0	0
Chris Banjo	10	0	0
Micah Hyde		0	0
Brandon Bostick	7	0	0
Jarrett Bush		0	1
Victor Aiyewa		0	0
Jamari Lattimore	5	0	0
Andy Mulumba		0	0
M.D. Jennings		0	0
Ryan Taylor	5	0	0
John Kuhn	4	0	0
Jerron McMillian		0	0
Sean Richardson		0	0
Sam Barrington		0	0
Morgan Burnett	3	0	0
Tim Masthay	3	0	0
Robert Francois	2	0	1
Johnathan Franklin	2	0	0
Kahlil Bell		0	0
Chris Harper		0	0
Jarrett Boykin	1	0	0
Mason Crosby		0	0
Brett Goode		0	0
James Nixon		0	0
Nate Palmer		0	0
Jake Stoneburner	1	0	0
	105	0	2

#### **DEFENSIVE SCORING**

		Int	Fum	
<u>Player</u>	TD	Ret	Ret	<u>Safeties</u>
Morgan Burnett	1	0	1	0
M.D. Jennings	1	0	1	0
Totals	2	0	2	0

<u>Defensive touchdowns (2):</u> Burnett — 1-yard fumble return at Detroit (11/28) Jennings — 24-yard fumble return at Cincinnati (9/22)

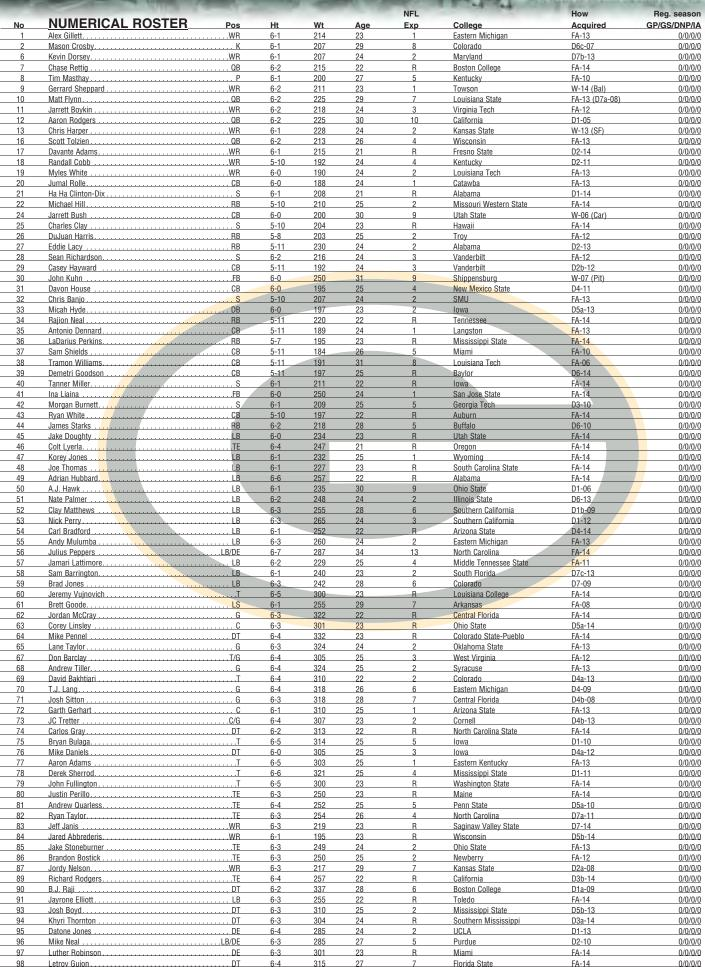
#### **MISCELLANEOUS TACKLES**

<u>Player</u>	<u>Tackles</u>
T.J. Lang	. 3
Brandon Bostick	. 2
Jarrett Boykin	. 2
Randall Cobb	
Eddie Lacy	. 2
Andrew Quarless	
Jermichael Finley	
Matt Flynn	
John Kuhn	
Jordy Nelson	
Totals	

# THE DOPE SHEET TYPE

	1000	410		-	Commence	NFL	4	200
No	ALPHABETICAL ROSTER		Ht	Wt	Birthdate	Exp	College	High School Hometown
84 77	Abbrederis, Jared		6-1 6-5	195 303	12/17/90 5/16/89	R 1	Wisconsin Eastern Kentuckv	Wautoma, Wis. Greenacres, Fla.
17	Adams, Davante		6-1	215	12/24/92	R	Fresno State	Palo Alto, Calif.
69	Bakhtiari, David.		6-4	310	9/30/91	2	Colorado	San Mateo, Calif.
32	Banjo, Chris		5-10	207	2/26/90	2	SMU	Sugar Land, Texas
67	Barclay, Don		6-4	305	4/18/89	3	West Virginia	Harmony, Pa.
58	Barrington, Sam		6-1	240	10/5/90	2	South Florida	Jacksonville, Fla.
86 93	Bostick, BrandonBoyd, Josh		6-3 6-3	250 310	5/3/89 8/3/89	2	Newberry Mississippi State	Florence, S.C. Philadelphia, Miss.
11	Boykin, Jarrett.		6-2	218	11/4/89	3	Virginia Tech	Matthews, N.C.
54	Bradford, Carl		6-1	252	8/15/92	R	Arizona State	Norco, Calif.
75	Bulaga, Bryan		6-5	314	3/21/89	5	Iowa	Woodstock, III.
42	Burnett, Morgan		6-1	209	1/13/89	5	Georgia Tech	College Park, Ga.
24	Bush, Jarrett		6-0	200	5/21/84	9	Utah State	Vacaville, Calif.
25	Clay, Charles		5-10	204	5/15/91	R	Hawai'i	Hilo, Hawaii
21 18	Clinton-Dix, Ha Ha		6-1 5-10	208 192	12/21/92 8/22/90	R 4	Alabama Kantualar	Orlando, Fla. Alcoa, Tenn.
2	Crosby, Mason		6-1	207	9/3/84	8	Kentucky Colorado	Georgetown, Texas
76	Daniels, Mike		6-0	305	5/5/89	3	lowa	Blackwood, N.J.
35	Dennard, Antonio		5-11	189	12/20/89	1	Langston	Frisco, Texas
6	Dorsey, Kevin	WR	6-1	207	2/23/90	2	Maryland	Forestville, Md.
45	Doughty, Jake		6-0	234	8/17/91	R	Utah State	Draper, Utah
91	Elliott, Jayrone		6-3	255	11/11/91	R	Toledo	Cleveland, Ohio
10 79	Flynn, Matt		6-2 6-5	225 300	6/20/85 5/30/91	7 R	Louisiana State Washington State	<u>Tyler, Texas</u> Belfair, Wash.
79	Fullington, John		6-1	310	10/21/88	n	Arizona State	Norco, Calif.
1	Gillett, Alex		6-1	214	5/17/91	1	Eastern Michigan	Clyde, Ohio
61	Goode, Brett		6-1	255	11/2/84	7	Arkansas	Fort Smith, Ark.
39	Goodson, Demetri	CB	5-11	197	6/11/89	R	Baylor	Spring, Texas
74	Gray, Carlos		6-2	313	6/30/92	R	North Carolina State	Pinson, Ala.
98	Guion, Letroy		6-4	315	6/21/87	7	Florida State	Starke, Fla.
13	Harper, Chris.		6-1	228	9/10/89	2	Kansas State	Wichita, Kan.
<u>26</u> 50	Harris, DuJuan	RB LB	5-8 6-1	203 235	9/3/88 1/6/84	9	Troy Ohio State	Brooksville, Fla. Centerville, Ohio
29	Hayward, Casey		5-11	192	9/9/89	3	Vanderbilt	Perry, Ga.
22	Hill, Michael		5-10	210	8/14/89	2	Missouri Western State	St. Joseph, Mo.
31	House, Davon		6-0	195	7/10/89	4	New Mexico State	Palmdale, Calif.
49	Hubbard, Adrian	LB	6-6	257	2/27/92	R	Alabama	Norcross, Ga.
33	Hyde, Micah <mark></mark>	DB	6-0	197	12/31/90	2	Iowa	Fostoria, Ohio
83	Janis, Jeff		6-3	219	6/24/91	R	Saginaw Valley State	Tawas City, Mich.
59	Jones, Brad.	LB	6-3	242	4/1/86	6	Colorado	East Lansing, Mich.
95 47	Jones, Datone	DE	6-4 6-1	285 232	7/24/90 4/4/89	2	UCLA Wyoming	Compton, Calif. Fort Collins, Colo
30	Kuhn, John	FB	6-0	250	9/9/82	9	Shippensburg	York, Pa.
27	Lacy, Eddie		5-11	230	6/2/90	2	Alabama	Geismar, La.
70	Lang, T.J.		6-4	318	9/20/87	6	Eastern Michigan	Birmingham, Mich.
57	Lattimore, Jamari		6-2	229	10/6/88	4	Middle Tennessee State	Hialeah, Fla.
41	Liaina, Ina		6-0	250	1/3/90	11	San Jose State	Oxnard, Calif.
63	Linsley, Corey		6-3	301	7/27/91	R	Ohio State	Boardman, Ohio
46 8	Lyerla, Colt		6-4 6-1	247 200	11/13/92 3/16/87	R 5	Oregon Kentucky	Hillsboro, Ore. Murray, Ky.
52	Matthews, Clay		6-3	255	5/14/86	6	Southern California	Agoura Hills, Calif.
62	McCray, Jordan.		6-3	322	5/31/92	R	Central Florida	Miami, Fla.
40	Miller, Tanner		6-1	211	12/15/91	R	lowa	Wellman, Iowa
55	Mulumba, Andy	LB	6-3	260	1/31/90	2	Eastern Michigan	Montreal, Quebec
96	•	LB/DE	6-3	285	6/26/87	5	Purdue	Merrillville, Ind.
34	Neal, Rajion		5-11	220	3/28/92	R	Tennessee	Tyrone, Ga.
87	Nelson, Jordy		6-3	217	5/31/85	7 2	Kansas State	Riley, Kan.
51 64	Pennel, Mike		6-2 6-4	248 332	9/23/89 5/9/91	R R	Illinois State Colorado State-Pueblo	<u>Chicago, III.</u> Aurora, Colo.
56	Peppers, Julius L		6-7	287	1/18/80	13	North Carolina	Bailey, N.C.
80	Perillo, Justin		6-3	250	1/5/91	R	Maine	Wilmington, Del.
36	Perkins, LaDarius	RB	5-7	195	9/18/90	R	Mississippi State	Greenville, Miss.
53	Perry, Nick		6-3	265	4/12/90	3	Southern California	Detroit, Mich.
81	Quarless, Andrew		6-4	252	10/6/88	5	Penn State	Uniondale, N.Y.
90 7	Raji, B.J.		6-2	337	7/11/86	<u>6</u> R	Boston College	Washington Township, N.J.
28	Rettig, ChaseRichardson, Sean		6-2 6-2	215 216	9/26/91 1/21/90	ĸ3	Boston College Vanderbilt	San Clemente, Calif. Linden, Ala.
97	Robinson, Luther		6-3	301	2/24/91	R	Miami	Fort Pierce, Fla.
12	Rodgers, Aaron.		6-2	225	12/2/83	10	California	Chico, Calif.
89	Rodgers, Richard		6-4	257	1/22/92	R	California	Shrewsbury, Mass.
20	Rolle, Jumal		6-0	188	5/28/90	1	Catawba	Wilson, N.C.
9	Sheppard, Gerrard		6-2	211	11/16/90	1	Towson	Owings Mills, Md.
78	Sherrod, Derek		6-6	321	4/23/89	4	Mississippi State	Columbus, Miss.
37	Shields, Sam		5-11 6 2	184	12/8/87	5 7	Miami Control Florida	Sarasota, Fla.
71 44	Sitton, Josh. Starks, James		6-3 6-2	318 218	6/16/86 2/25/86	5	Central Florida Buffalo	Pensacola, Fla. Niagara Falls, N.Y.
85	Stoneburner, Jake		6-3	249	8/25/89	2	Ohio State	Dublin, Ohio
65	Taylor, Lane		6-3	324	11/22/89	2	Oklahoma State	Arlington, Texas
82	Taylor, Ryan	TE	6-3	254	11/16/87	4	North Carolina	Winston-Salem, N.C.
48	Thomas, Joe	LB	6-1	227	5/6/91	R	South Carolina State	Blackville, S.C.
94	Thornton, Khyri		6-3	304	11/21/89	R	Southern Mississippi	Panama City, Fla.
	Tiller, Andrew		6-4	324	3/13/89	2	Syracuse	Central Islip, NY
68	LOUZIAN SCOTT	QB	6-2	213	9/4/87	2	Wisconsin Cornell	Palatine, III. Akron, N.Y.
16	Tolzien, Scott	0.0	C 1					
16 73	Tretter, JC		6-4 6-5	307 300	2/12/91			
16 73 60	Tretter, JC	I	6-5	300	10/12/90	R	Louisiana College	Belle Chasse, La.
16 73	Tretter, JC	T WR						

# THE DOPE SHEET अ



#### ROSTER BY POSITION

#### **QUARTERBACK (4/2)**

Matt Flynn Chase Rettig Aaron Rodgers Scott Tolzien

#### FULLBACK (2/1)

John Kuhn Ina Liaina

#### **RUNNING BACK (6/3)**

DuJuan Harris Michael Hill Eddie Lacv Rajion Neal LaDarius Perkins James Starks

#### **WIDE RECEIVER (11/5)**

Jared Abbrederis Davante Adams Jarrett Boykin Randall Cobb Kevin Dorsev Alex Gillett Chris Harper Jeff Janis Jordy Nelson Gerrard Sheppard Myles White

#### TIGHT END (7/4)

**Brandon Bostick** Colt Lyerla Justin Perillo Andrew Quarless Richard Rodgers Jake Stoneburner Ryan Taylor

#### **OFFENSIVE LINE (15/8)**

Aaron Adams David Bakhtiari Don Barclay Bryan Bulaga John Fullington Garth Gerhart T.J. Lang Corey Linsley Jordan McCray Derek Sherrod Josh Sitton Lane Taylor Andrew Tiller JC Tretter Jeremy Vujnovich

#### **DEFENSIVE LINE (9/8)**

Mike Daniels Carlos Grav Letroy Guion Datone Jones Mike Pennel B.J. Raii Luther Robinson Khvri Thornton

Josh Bovd

Rookies and first-year players are underlined

The first number lists how many players are currently on the roster at that position, while the second indicates how many players at that position were on the Packers' opening-day roster in 2013.

#### LINEBACKER (16/9)

Sam Barrington Carl Bradford Jake Doughty Jayrone Elliott A.J. Hawk Adrian Hubbard **Brad Jones** Korev Jones Jamari Lattimore Clay Matthews Andy Mulumba Mike Neal (also DE) Nate Palmer Julius Peppers (also DE) Nick Perry Joe Thomas

#### **CORNERBACK (9/6)**

Jarrett Bush Antonio Dennard Demetri Goodson Casey Hayward Davon House Jumal Rolle Sam Shields Rvan White Tramon Williams

#### **SAFETY (7/4)**

Chris Banio Morgan Burnett Charles Clav Ha Ha Clinton-Dix Micah Hyde (also CB) Tanner Miller Sean Richardson

#### SPECIALIST (3/3)

Mason Crosby Brett Goode Tim Masthav

#### PRONUNCIATION GUIDE

PLAYERS
Jared Abbrederisab-bruh-DAIR-is
David Bakhtiari bock-tee-R-ee
Don BarclayBAR-clay
Bryan Bulaga buh-LAH-guh
Antonio Dennardduh-NARD
Jake DoughtyDOUBT-ee
Garth GerhartGARE-hart
Alex Gillettjill-LET
Brett Goode
Letroy Guion
Datone Jones DAY-tone
John Kuhn
Ina Liaina E-nah LEE-ah-E-nah
Colt LyerlaLIE-er-luh
Tim Masthay MASS-tay
Andy Mulumba moo-LOOM-bah
Paijon Neal PAV-ihon

Mike Pennel Justin Perillo put	
Andrew Quarless	
B.J. Raji.	
Derek Sherrod Josh Sitton	
Scott Tolzien	
Jeremy Vujnovich	
Tramon Williamstr	ah-MAHN

## **COACHES**

James Campen ..... Tom Clements KLEMM-ints
Jerry Fontenot FON-tin-oh
Mark Lovat Sluh-VOTT
Shawn Slocum SLOW-North Mike Trgovac ......TER-guh-vac



### **OFFENSE**

WR:	87	Jordy Nelson	11 6	Jarrett Boykin Kevin Dorsey	13 <u>83</u>	Chris Harper <u>Jeff Janis</u> <u>Gerrard Sheppard</u>
LT: LG: C: RG: RT: TE:	69 71 73 70 75 81	David Bakhtiari Josh Sitton JC Tretter T.J. Lang Bryan Bulaga Andrew Quarless	78 68 <u>63</u> 65 67 86 <u>89</u>	Derek Sherrod Andrew Tiller <u>Corey Linsley</u> Lane Taylor Don Barclay Brandon Bostick <u>Richard Rodgers</u> <u>Colt Lyerla</u>	9 60 62 72 79 77 82 85 80	Jeremy Vujnovich Jordan McCray Garth Gerhart John Fullington Aaron Adams Ryan Taylor Jake Stoneburner Justin Perillo
WR:	18	Randall Cobb	46 17 1	<u>Davante Adams</u> Alex Gillett	19	Myles White  Jared Abbrederis
QB:	12	Aaron Rodgers	10	Matt Flynn	84 16	Scott Tolzien
RB:	27	Eddie Lacy	44 22	James Starks Michael Hill	7 26 <u>34</u> 36	Chase Rettig DuJuan Harris Rajion Neal LaDarius Perkins
FB:	30	John Kuhn	<u>41</u>	<u>Ina Liaina</u>		
				<u>DEFENSE</u>		
LDE: NT: RDE: LOLB: BLB: MLB: ROLB: LCB: RCB: SS: FS:	95 90 76 52 50 59 56 38 37 42 33	Datone Jones B.J. Raji Mike Daniels Clay Matthews A.J. Hawk Brad Jones Julius Peppers Tramon Williams Sam Shields Morgan Burnett Micah Hyde	94 98 93 96 49 58 57 53 31 29 28 21	Khyri Thornton Letroy Guion Josh Boyd Mike Neal Adrian Hubbard Sam Barrington  Jamari Lattimore Nick Perry  Davon House  Casey Hayward Demetri Goodson Sean Richardson Ha Ha Clinton-Dix	97 64 74 51 91 45 47 48 55 54 24 35 20 43 32 40 25	Luther Robinson Mike Pennel Carlos Gray Nate Palmer Jayrone Elliott Jake Doughty Korey Jones Joe Thomas Andy Mulumba Carl Bradford Jarrett Bush Antonio Dennard Jumal Rolle Ryan White Chris Banjo Tanner Miller Charles Clay
K: P: H: PR: KR:	2 8 8 33 33	Mason Crosby Tim Masthay Tim Masthay Micah Hyde Micah Hyde	8 2 18 18 26 83	Tim Masthay Mason Crosby Randall Cobb Randall Cobb DuJuan Harris Jeff Janis	19 38 18 <u>34</u> 36	Myles White Tramon Williams Randall Cobb <u>Rajion Neal</u> LaDarius Perkins
LS:	61	Brett Goode	67 Don Barclay		<u></u>	

## Rookies and first-year players are underlined ##

#### **COACH LOCATIONS**

- ▶ Coaches' Box: Dom Capers (defensive coordinator), Tom Clements (offensive coordinator), Luke Getsy (offensive quality control), Steve Marshall (assistant offensive line), John Rushing (defensive quality control), Jason Simmons (defensive/special teams assistant) and Joe Whitt Jr. (secondary cornerbacks).
- ▶ Sideline: Edgar Bennett (wide receivers), James Campen (offensive line), Mike Eayrs (research and development), Jerry Fontenot (tight ends), Sam Gash (running backs), Scott McCurley (assistant linebackers), Winston Moss (asst. head coach/linebackers), Darren Perry (secondary safeties), Shawn Slocum (special teams coordinator), Mike Trgovac (defensive line), Alex Van Pelt (quarterbacks) and Ron Zook (assistant special teams).



### HOW THE PACKERS WERE BUILT

<b>Year</b> 2005	Record 4-12	<b>Draft (39)</b> QB Aaron Rodgers D1	Waivers (4)	Free Agents (46)
2006	8-8	LB A.J. Hawk D1	CB Jarrett Bush (Car)	CB Tramon Williams
2007	13-3	K Mason Crosby D6c	FB John Kuhn (Pit)	
2008	6-10	WR Jordy Nelson D2a G Josh Sitton D4b		LS Brett Goode
2009	11-5	DT B.J. Raji D1a LB Clay Matthews D1b G T.J. Lang D4 LB Brad Jones D7		
2010	10-6	T Bryan Bulaga D1 LB/DE Mike Neal D2 S Morgan Burnett D3 TE Andrew Quarless D5a RB James Starks D6		P Tim Masthay CB Sam Shields
2011	15-1	T Derek Sherrod D1 WR Randall Cobb D2 CB Davon House D4 TE Ryan Taylor D7a		LB Jamari Lattimore
2012	11-5	LB Nick Perry D1 CB Casey Hayward D2b DT Mike Daniels D4a		T/G Don Barclay TE Brandon Bostick WR Jarrett Boykin RB DuJuan Harris S Sean Richardson
2013	8-7-1	DE Datone Jones D1 RB Eddie Lacy D2 T David Bakhtiari D4a C/G JC Tretter D4b DB Micah Hyde D5a DT Josh Boyd D5b LB Nate Palmer D6 WR Kevin Dorsey D7b LB Sam Barrington D7c	WR Chris Harper (SF)	T Aaron Adams S Chris Banjo CB Antonio Dennard QB Matt Flynn (D7a-08) C Garth Gerhart WR Alex Gillett LB Andy Mulumba CB Jumal Rolle TE Jake Stoneburner G Lane Taylor G Andrew Tiller QB Scott Tolzien WR Myles White
2014		S Ha Ha Clinton-Dix D1 WR Davante Adams D2 DT Khyri Thornton D3a TE Richard Rodgers D3b LB Carl Bradford D4 C Corey Linsley D5a WR Jared Abbrederis D5b CB Demetri Goodson D6 WR Jeff Janis D7	WR Gerrard Sheppard (Bal)	S Charles Clay LB Jake Doughty LB Jayrone Elliott T John Fullington DT Carlos Gray DT Letroy Guion RB Michael Hill LB Adrian Hubbard LB Korey Jones FB Ina Liaina TE Colt Lyerla G Jordan McCray S Tanner Miller RB Rajion Neal DT Mike Pennel LB/DE Julius Peppers TE Justin Perillo RB LaDarius Perkins QB Chase Rettig DE Luther Robinson LB Joe Thomas T Jeremy Vujnovich CB Ryan White

### **National Football League Game Summary**

NFL Copyright © 2014 by The National Football League. All rights reserved. This summary and play-by-play is for the express purpose of assisting media in their coverage of the game; any other use of this material is prohibited without the written permission of the National Football League.

Updated: 8/17/2014

Date: Saturday, 8/16/2014 Green Bay Packers at St. Louis Rams Start Time: 3:00 PM CDT

at Edward Jones Dome, St. Louis, Missouri

— Game Day Weather –

Played Dome on Turf: Field Turf Outdoor Weather: Showers, 79 degrees,

#### Officials

Referee: Hussey, John (35) Umpire: Rice, Jeff (44) Head Linesman: Stelljes, Steve (22) Line Judge: Codey, Kevin (138) Side Judge: Meyer, Greg (78) Field Judge: Hall, Eugene (103)

Back Judge: Miles, Terrence (111) Replay Official: Smith, Billy ()

#### - Lineups -

		<b>Green Bay Packers</b>			St. Louis Rams						
	Offense		Defense			Offense		Defense			
WR	87 J.Nelson	LDE	95 D.Jones	WR	83	B.Quick	LDE	91 C.Long			
LT	69 D.Bakhtiari	NT	90 B.Raji	LT	79	G.Robinson	LDT	98 K.Langford			
LG	71 J.Sitton	RDE	76 M.Daniels	LG	73	M.Person	RDT	99 A.Donald			
С	73 J.Tretter	LOLB	52 C.Matthew	rs C	63	S.Wells	RDE	94 R.Quinn			
RG	70 T.Lang	BLB	50 A.Hawk	RG	69	D.Joseph	LLB	52 A.Ogletree			
RT	75 B.Bulaga	MLB	59 B.Jones	RT	72	J.Barksdale	MLB	58 J.Dunbar			
TE	89 R.Rodgers	ROLB	56 J.Peppers	TE	88	L.Kendricks	RLB	50 R.Armstrong			
WR	18 R.Cobb	LCB	38 T.Williams	WR	11	T.Austin	LCB	22 T.Johnson			
WR	11 J.Boykin	RCB	37 S.Shields	QB	8	S.Bradford	RCB	47 M.Roberson			
QB	12 A.Rodgers	SS	42 M.Burnett	RB	30	Z.Stacy	FS	20 L.Joyner			
RB	27 E.Lacy	FS	33 M.Hyde	FB	46	C.Harkey	SS	23 R.McLeod			

#### Substitutions — Substitutions – Substitutions

WR 1 A.Gillett, K 2 M.Crosby, WR 6 K.Dorsey, QB 7 C.Rettig, P 8 T.Masthay, WR 9 G.Sheppard, QB 10 M.Flynn, WR 13 C.Harper, QB 16 S.Tolzien, WR 17 D.Adams, WR 19 M.White, CB 20 J.Rolle, S 21 H.Clinton-Dix, RB 22 M.Hill, CB 24 J.Bush, S 25 C.Clay, RB 26 D.Harris, S 28 S.Richardson, CB 29 C.Hayward, FB 30 J.Kuhn, CB 31 D.House, S 32 C.Banjo, CB 35 A.Dennard, RB 36 L.Perkins, CB 39 D.Goodson, S 40 T.Miller, FB 41 I.Liaina, CB 43 R.White, RB 44 J.Starks, LB 45 J.Doughty, LB 47 K.Jones, LB 49 A.Hubbard, LB 51 N.Palmer, LB 53 N.Perry, LB 54 C.Bradford, LB 55 A.Mulumba, LB 57 J.Lattimore, LB 58 S.Barrington, T 60 J.Vujnovich, LS 61 B.Goode, G 62 J.McCray, C 63 C.Linsley, DT 64 M.Pennel, G 65 L.Taylor, G 68 A.Tiller, C 72 G.Gerhart, DT 74 C.Gray, C 77 A.Adams, T 78 D.Sherrod, T 79 J.Fullington, TE 80 J.Perillo, TE 81 A.Quarless, TE 82 R.Taylor, WR 83 J.Janis, TE 85 J.Stoneburner, TE 86 B.Bostick, LB 91 J.Elliott, DT 93 J.Boyd, DT 94 K.Thornton, LB 96 M.Neal, DE 97 L.Robinson, DE 99 J.Worthy

P 2 B.Cowan, K 4 G.Zuerlein, QB 5 G.Gilbert, P 6 J.Hekker, QB 9 A.Davis, WR 10 J.Harris, WR 12 S.Bailey, WR 13 C.Givens, QB 14 S.Hill, WR 15 A.Franklin, WR 16 E.Blake, WR 18 A.Pettis, WR 19 J.Veltung, RB 24 I.Pead, S 25 T.McDonald, S 26 C.Bryant, RB 27 T.Mason, S 31 M.Alexander, CB 32 B.McGee, RB 34 C.Reynolds, RB 36 B.Cunningham, S 38 C.Davis, CB 39 G.Reid, CB 41 J.Bryant, RB 42 T.Watts, S 43 A.Cunningham, LS 44 J.McQuaide, DB 47 B.Smelley, LB 48 J.Millard, LB 49 L.Wilson, LS 49 J.Hus, LB 51 A.Hill, LB 53 D.Bates, LB 54 P.Steward, LB 56 P.Schiller, LB 59 E.Sabino, OL 60 T.Bond, C 61 T.Barnes, DT 62 E.Westbrooks, OT 62 R.Dill, OL 64 S.Hooey, OT 66 M.Van Dyk, DT 68 D.Harlan, OT 68 D.Morrell, DT 71 M.Conrath, WR 81 K.Britt, TE 82 A.Bayer, TE 84 J.Cunningham, WR 87 T.Moe, TE 89 J.Cook, DT 92 A.Carrington, DE 93 K.Brown, DE 96 M.Sam, DE 97 E.Sims

Did Not Play — Did Not Play – Did Not Play –

CB 21 J.Jenkins, CB 33 E.Gaines, CB 35 D.Woodard, S 37 M.Daniels, FB 45 K.Jones, LB 55 J.Laurinaitis, DE 57 S.Brown, OL 65 D.Rhaney, G/C 67 B.Jones, G 70 B.Washington, T 76 R.Saffold, T 77 J.Long, DT 90 M.Brockers, DE 95 W.Hayes

- Not Active ---- Not Active -

RB 34 R.Neal, TE 46 C.Lyerla, LB 48 J.Thomas, T 67 D.Barclay, WR 84 J.Abbrederis, DT 98 L.Guion

Tiolal	01-	//- /	•	0!
_ rieia	Goals	(made (	. )	& missed) .

M.Crosby	(31) (49)	G.Zuerlein		55WR				
		1	2	3	4	ОТ	Total	
VISITOR:	Green Bay Packers	7	3	8	3	0	21	
HOME:	St. Louis Rams	0	7	0	0	0	7	

Scoring Plays -

**Qtr** 

## **National Football League Game Summary**

NFL Copyright © 2014 by The National Football League. All rights reserved. This summary and play-by-play is for the express purpose of assisting media in their coverage of the game; any other use of this material is prohibited without the written permission of the National Football League.

Updated: 8/17/2014

Packers	1	9:38	R.Cobb 3 yd. pass from A.Rodgers (M.Crosby kick) (12-86, 5:22)	7	0
Packers	2	12:41	M.Crosby 31 yd. Field Goal (12-80, 5:21)	10	0
Rams	2	8:02	L.Kendricks 11 yd. pass from S.Bradford (G.Zuerlein kick) (8-76, 4:39)	10	7
Packers	3	1:08	J.Janis 34 yd. pass from M.Flynn (M.Flynn-D.Adams pass) (3-43, 1:09)	18	7
Packers	4	6:46	M.Crosby 49 yd. Field Goal (7-24, 2:51)	21	7
Paid Attenda	ance: 55,07	72		Tin	ne: 3:04

## **Final Individual Statistics**

	Gree	en Bay	y Pac	kers						Si	t. Lou	is Raı	ms			
RUSHING		•	ATT	YDS	AV	3	LG	TD	RUSHING			ATT	YDS	AVG	LG	TD
D.Harris			7	32	4.	6	10	0	T.Mason			12	30	2.5	11	. 0
L.Perkins			7	25	3.	6	14	0	B.Cunningham			5	24	4.8	9	0
E.Lacy			5	25	5.	0	13	0	T.Watts			3	19	6.3	14	. 0
M.Hill			4	17	4.	3	9	0	Z.Stacy			6	6	1.0	4	. 0
A.Rodgers			1	14	14.	0	14	0	S.Hill			1	-1	-1.0	-1	. 0
J.Starks			4	9	2.		5									
I.Liaina			1	2	2.		2									
M.Flynn			1	1	1.		1									
Total			30	125	4.		14		Total			27	78	2.9	14	. 0
PASSING	ATT	СМР	YDS	SK/YD	TD	LG	IN	RT	PASSING	ATT	СМР	YDS	SK/YD	TD	LG IN	RT
S.Tolzien	15	10	107	1/1	0	27	0	87.4	S.Bradford	12	9	101	0/0	1	41 0	127.4
A.Rodgers	13	11	128	0/0	1	35	0	133.3	A.Davis	6	3	40	4/30	0	26 0	71.5
M.Flynn	3	2	44	2/17	1	34	0	149.3	G.Gilbert	6	3	32	1/3	0	14 0	66.0
									S.Hill	4	1	14	2/16	0	14 0	41.7
Total	31	23	279	3/18	2	35	0	122.9	Total	28	16	187	7/49	1	41 0	89.4
PASS RECEIVING		TAR	REC	YDS	AV	G	LG	TD	PASS RECEIVING		TAR	REC	YDS	AVG	LG	TD
A.Quarless		5	4	58	14.	5	35	0	S.Bailey		4	2	28	14.0	14	0
R.Cobb		3	3	34	11.	3	22	1	T.Austin		3	2	20	10.0	14	0
J.Boykin		4	3	21	7.	0	8	0	L.Kendricks		2	2	15	7.5	11	1
D.Adams		3	2	28	14.	0	14	0	J.Cunningham		3	2	13	6.5	7	0
E.Lacy		2	2	22	11.		18	0	B.Quick		1	1	41	41.0	41	0
J.Janis		1	1	34	34.		34	1	J.Harris		1	1	26	26.0		0
M.Hill		1	1	27	27.		27	0	A.Bayer		1	1	11	11.0		
K.Dorsey		1	1	18	18.		18		Z.Stacy		1	1	10	10.0		
A.Gillett		2	1	13	13.		13		T.Watts		1	1	8	8.0		
L.Perkins		1	1	10	10.		10		K.Britt		2	1	5	5.0		
B.Bostick		1	1	9	9.		9	0	C.Harkey		1	1	5	5.0		
M.White		3	1	2	2.		2		J.Cook		1	1	5	5.0		
D.Harris		1	1	2	2.		2		C.Givens		2	0	0	0.0		
C.Harper		1	1	1	1.		1		T.Mason		1	0	0	0.0		
J.Starks		1	0	0	0.		0		A.Franklin		1	0	0	0.0		
G.Sheppard		1	0	0	0.		0				1	0	0	0.0		
		31	23	279	12.		35	2	B.Cunningham Total		26	16	187	11.7		
Total		31									20					
Total			<b>NO</b>	<b>YDS</b>	AVO	<b>.</b> 0	LG 0	<b>TD</b>	INTERCEPTIONS Total			<b>NO</b>	<b>YDS</b> 0	AVG		
PUNTING	NO	YDS	AVG	NET	TI		N20	LG	PUNTING	NO	YDS	AVG	NET	ТВ		
T.Masthay	5	239	47.8	49.4		0	3	56	J.Hekker	4	182	45.5	43.3	0		
i .iviaSuriay	3	239	47.0	49.4		U	3	30	B.Cowan	-	171	42.8	42.8	0		
Total	5	239	47.8	49.4		0	3	56	Total	4 8	353	44.1	43.0	0		
PUNT RETURNS		NO	YDS	AVG	F	С	LG	TD	PUNT RETURNS		NO	YDS	AVG	FC	LG	TD
D.Adams		2	0	0.0		0	0	0	T.Austin		1	-3	-3.0	0		
J.Janis		1	9	9.0		2	9	0	G.Reid		1	-5	-5.0	1		
[OUT OF BOUNDS]		3	0	0.0		0	0	0	J.Veltung		0	0	0.0	1		
[פטו טו מטטואטט]		J	U	0.0		J	U	U	[DOWNED]		1	0	0.0	0		
Total		3	9	3.0		2	9	0	Total		2	-8	-4.0	2		
KICKOFF RETURNS		NO	YDS	AVG	F	С	LG	TD	KICKOFF RETURNS		NO	YDS	AVG	FC	LG	TD
D.Harris		2	36	18.0		0	22	0	A.Franklin		2	43	21.5	0		
		=					-	-	I.Pead		1	33	33.0	0		
									C.Givens		1	30	30.0	0		
									J.Veltung		1	29	29.0	0		
Total		2	36	18.0		0	22	0	Total		5	135	27.0	0		
ıotai		_	30	10.0		J	22	U	i Otai		3	133	27.0	U	33	U

## **Final Individual Statistics**

Green	Bay	<b>Packers</b>
-------	-----	----------------

FUMBLES	FUM	LOST	OWN-REC	YDS	TD	FORCED	OPP-REC	YDS	TD	OUT-BDS
D.Harris	1	1	0	0	0	0	0	0	0	0
J.Elliott	0	0	0	0	0	1	0	0	0	0
Total	1	1	0	0	0	1	0	0	0	0
St. Louis Rams										
FUMBLES	FUM	LOST	OWN-REC	YDS	TD	FORCED	OPP-REC	YDS	TD	OUT-BDS
A.Davis	1	0	1	0	0	0	0	0	0	0
L.Joyner	0	0	0	0	0	1	0	0	0	0
C.Davis	0	0	0	0	0	0	1	8	0	0
Total	1	0	1	0	0	1	1	8	0	0

## **Final Team Statistics**

	Visitor Packers	Home Rams
TOTAL FIRST DOWNS	22	17
By Rushing	6	2
By Passing	12	11
By Penalty	4	4
THIRD DOWN EFFICIENCY	4-12-33%	3-14-21%
FOURTH DOWN EFFICIENCY	0-1-0%	2-2-100%
TOTAL NET YARDS	386	216
Total Offensive Plays (inc. times thrown passing)	64	62
Average gain per offensive play	6.0	3.5
NET YARDS RUSHING	125	78
Total Rushing Plays	30	27
Average gain per rushing play	4.2	2.9
Tackles for a loss-number and yards	3-6	6-8
NET YARDS PASSING	261	138
Times thrown - yards lost attempting to pass	3-18	7-49
Gross yards passing	279	187
PASS ATTEMPTS-COMPLETIONS-HAD INTERCEPTED	31-23-0	28-16-0
Avg gain per pass play (inc.# thrown passing)	7.7	3.9
KICKOFFS Number-In End Zone-Touchbacks	5-5-0	2-2-0
PUNTS Number and Average	5-47.8	8-44.1
Had Blocked	0	0
FGs - PATs Had Blocked	0-0	0-0
Net Punting Average	49.4	43.0
TOTAL RETURN YARDAGE (Not Including Kickoffs)	9	-8
No. and Yards Punt Returns	3-9	28
No. and Yards Kickoff Returns	2-36	5-135
No. and Yards Interception Returns	0-0	0-0
PENALTIES Number and Yards	12-95	10-76
FUMBLES Number and Lost	1-1	1-0
TOUCHDOWNS	2	1
Rushing	0	0
Passing	2	1
EXTRA POINTS Made-Attempts	2-2	1-1
Kicking Made-Attempts	1-1	1-1
Passing Made-Attempts	1-1	0-0
FIELD GOALS Made-Attempts	2-2	0-1
RED ZONE EFFICIENCY	1-4-25%	1-1-100%
GOAL TO GO EFFICIENCY	1-2-50%	1-1-100%
SAFETIES	0	0
FINAL SCORE	21	7
TIME OF POSSESSION	27:20	32:40

## **Ball Possession And Drive Chart**

#### **Green Bay Packers**

#	Time Recd	Time Lost		How Ball Obtained	Drive Began	# Play	Yds Gain	Yds Pen	Net Yds	1st Down	Last Scrm	How Given Up
1	15:00	9:38	5:22	Kickoff	GB 14	12	86	0	86	6	* SL 3	Touchdown
2	3:02	12:41	5:21	Punt	GB 7	12	90	-10	80	4	* SL 13	Field Goal
3	8:02	5:56	2:06	Kickoff	GB 7	4	15	5	20	2	GB 27	Punt
4	2:54	2:13	0:41	Punt	GB 23	3	8	0	8	0	GB 31	Punt
5	1:10	0:15	0:55	Punt	GB 30	3	8	0	8	0	GB 38	Punt
6	12:17	11:10	1:07	Punt	GB 30	3	30	0	30	1	50	Fumble
7	8:37	3:15	5:22	Punt	GB 14	13	86	-5	81	5	* SL 5	Downs
8	2:17	1:08	1:09	Punt	SL 43	3	43	0	43	1	SL 34	Touchdown
9	9:37	6:46	2:51	Missed FG	GB 45	7	19	5	24	3	* SL 31	Field Goal
10	4:14	3:03	1:11	Punt	GB 15	3	-3	0	-3	0	GB 12	Punt
11	2:12	0:57	1:15	Punt	GB 6	3	4	0	4	0	GB 10	Punt

(248) Average GB 23

St.		

#	Time Recd	Time Lost		How Ball Obtained	Drive Began	# Play	Yds Gain	Yds Pen	Net Yds	1st Down	Last Scrm	How Given Up
1	9:38	3:02	6:36	Kickoff	SL 30	10	36	-15	21	2	GB 49	Punt
2	12:41	8:02	4:39	Kickoff	SL 24	8	71	5	76	4	* GB 11	Touchdown
3	5:56	2:54	3:02	Punt	SL 14	6	21	0	21	1	SL 35	Punt
4	2:13	1:10	1:03	Punt	SL 17	3	8	0	8	0	SL 25	Punt
5	0:15	0:00	0:15	Punt	SL 4	1	-1	0	-1	0	SL 4	End of Half
6	15:00	12:17	2:43	Kickoff	SL 23	4	-9	5	-4	1	SL 19	Punt
7	11:10	8:37	2:33	Fumble	SL 41	4	17	0	17	1	GB 42	Punt
8	3:15	2:17		Downs	SL 5	3	3	0	3	0	SL 8	Punt
9	1:08	9:37		Kickoff	SL 17	12	40	5	45	4	GB 38	Missed FG
10	6:46	4:14	2:32	Kickoff	SL 14	5	4	-2	2	2	SL 16	Punt
11	3:03	2:12	0:51	Punt	GB 43	3	0	-10	-10	0	SL 47	Punt
12	0:57	0:00	0:57	Punt	SL 39	4	26	0	26	2	GB 49	End of Game

(285) Average SL 24

<sup>\*</sup> inside opponent's 20

Time of	Possession by Quarter	1st	2nd	3rd	4th	ОТ	Total
Visitor	Green Bay Packers	8:24	6:01	7:38	5:17		27:20
Home	St. Louis Rams	6:36	8:59	7:22	9:43		32:40

**Kickoff Drive No.-Start Average** Packers: 2 - GB 10 Rams: 5 - SL 22

### **Final Defensive Statistics**

<b>Green Bay Packers</b>	Regular Defensive Plays										S	pecial <sup>-</sup>	Геат	S			Misc			
	TKL	AST	СОМВ	SK	/ YDS	TFL	Q	IN	PD	FF	FR	TKL	AST	FF	FR	BL	TKL	AST	FF	FR
B.Jones	4	0	4	0	0	0	0	0	0	0	0	0	0	0	0	0	0	0	0	0
K.Jones	3	1	4	0	0	0	0	0	0	0	0	0	0	0	0	0	0	0	0	0
J.Elliott	3	0	3	3	22	2	2	0	0	1	0	0	0	0	0	0	0	0	0	0
A.Mulumba	3	0	3	0	0	2	0	0	0	0	0	1	0	0	0	0	0	0	0	0
J.Boyd	3	0	3	0	0	0	0	0	0	0	0	0	0	0	0	0	0	0	0	0
N.Palmer	2	1	3	0	0	0	0	0	0	0	0	0	0	0	0	0	0	0	0	0
H.Clinton-Dix	2	0	2	1	3	1	1	0	0	0	0	0	0	0	0	0	0	0	0	0
T.Williams	2	0	2	0	0	0	0	0	0	0	0	0	0	0	0	0	0	0	0	0
N.Perry	2	0	2	0	0	1	0	0	0	0	0	0	0	0	0	0	0	0	0	0
J.Lattimore	2	0	2	0	0	1	0	0	0	0	0	0	0	0	0	0	0	0	0	0
K.Thornton	2	0	2	0	0	1	0	0	0	0	0	0	0	0	0	0	0	0	0	0
J.Doughty	2	0	2	0	0	0	0	0	0	0	0	0	0	0	0	0	0	0	0	0
R.White	2	0	2	0	0	0	0	0	0	0	0	0	0	0	0	0	0	0	0	0
C.Hayward	1	1	2	0	0	0	0	0	1	0	0	0	0	0	0	0	0	0	0	0
A.Hawk	1	1	2	0	0	1	0	0	0	0	0	0	0	0	0	0	0	0	0	0
M.Pennel	1	0	1	1	9	1	1	0	0	0	0	0	0	0	0	0	0	0	0	0
S.Barrington	1	0	1	1	7	1	1	0	0	0	0	0	0	0	0	0	0	0	0	0
A.Hubbard	1	0	1	1	8	1	1	0	0	0	0	0	0	0	0	0	0	0	0	0
J.Peppers	1	0	1	0	0	1	1	0	0	0	0	0	0	0	0	0	0	0	0	0
D.House	1	0	1	0	0	0	0	0	1	0	0	0	0	0	0	0	0	0	0	0
M.Hyde	1	0	1	0	0	0	0	0	0	0	0	0	0	0	0	0	0	0	0	0
D.Jones	1	0	1	0	0	0	0	0	0	0	0	0	0	0	0	0	0	0	0	0
C.Matthews	1	0	1	0	0	0	0	0	0	0	0	0	0	0	0	0	0	0	0	0
M.Neal	1	0	1	0	0	0	0	0	0	0	0	0	0	0	0	0	0	0	0	0
S.Richardson	1	0	1	0	0	0	0	0	0	0	0	0	0	0	0	0	0	0	0	0
J.Bush	1	0	1	0	0	0	0	0	0	0	0	0	0	0	0	0	0	0	0	0
C.Clay	1	0	1	0	0	0	0	0	0	0	0	0	0	0	0	0	0	0	0	0
D.Goodson	1	0	1	0	0	0	0	0	0	0	0	0	0	0	0	0	0	0	0	0
M.Burnett	0	0	0	0	0	0	0	0	0	0	0	2	0	0	0	0	0	0	0	0
G.Sheppard	0	0	0	0	0	0	0	0	0	0	0	2	0	0	0	0	0	0	0	0
R.Taylor	0	0	0	0	0	0	0	0	0	0	0	1	0	0	0	0	0	0	0	0
M.White	0	0	0	0	0	0	0	0	0	0	0	1	0	0	0	0	0	0	0	0
K.Dorsey	0	0	0	0	0	0	0	0	0	0	0	0	0	0	0	0	1	0	0	0
Total	47	4	51	7	49	13	7	0	2	1	0	7	0	0	0	0	1	0	0	0

TKL = Tackle AST = Assist COMB = Combined QH=QB Hit IN = Interception PD = Pass Defense FF = Forced Fumble FR = Fumble Recovery

## **Final Defensive Statistics**

St. Louis Rams	Regular Defensive Plays								Special Teams								Misc			
	TKL	AST	СОМВ	SK	/ YDS	TFL	QH	IN	PD	FF	FR	TKL	AST	FF	FR	BL	TKL	AST	FF	FR
L.Joyner	5	1	6	0	0	0	0	0	1	1	0	0	0	0	0	0	0	0	0	0
M.Alexander	4	1	5	0	0	0	0	0	0	0	0	0	0	0	0	0	0	0	0	0
E.Westbrooks	4	0	4	1	1	1	2	0	0	0	0	0	0	0	0	0	0	0	0	0
C.Davis	4	0	4	0	0	0	0	0	0	0	1	0	0	0	0	0	0	0	0	0
G.Reid	3	0	3	0	0	1	0	0	2	0	0	0	0	0	0	0	0	0	0	0
R.Armstrong	3	0	3	0	0	0	0	0	0	0	0	0	0	0	0	0	0	0	0	0
T.Johnson	3	0	3	0	0	1	0	0	0	0	0	0	0	0	0	0	0	0	0	0
D.Bates	3	0	3	0	0	0	0	0	0	0	0	0	0	0	0	0	0	0	0	0
M.Sam	2	0	2	1	10	1	2	0	0	0	0	0	0	0	0	0	0	0	0	0
A.Ogletree	2	0	2	0	0	0	0	0	0	0	0	0	0	0	0	0	0	0	0	0
R.McLeod	2	0	2	0	0	0	0	0	0	0	0	0	0	0	0	0	0	0	0	0
K.Langford	2	0	2	0	0	0	0	0	0	0	0	0	0	0	0	0	0	0	0	0
J.Dunbar	2	0	2	0	0	0	0	0	0	0	0	0	0	0	0	0	0	0	0	0
P.Steward	1	0	1	1	7	1	1	0	0	0	0	0	0	0	0	0	0	0	0	0
A.Donald	1	0	1	0	0	0	1	0	0	0	0	0	0	0	0	0	0	0	0	0
K.Brown	1	0	1	0	0	1	1	0	0	0	0	0	0	0	0	0	0	0	0	0
B.McGee	1	0	1	0	0	0	0	0	0	0	0	0	0	0	0	0	0	0	0	0
C.Long	1	0	1	0	0	0	0	0	0	0	0	0	0	0	0	0	0	0	0	0
R.Quinn	1	0	1	0	0	0	0	0	0	0	0	0	0	0	0	0	0	0	0	0
T.McDonald	1	0	1	0	0	0	0	0	0	0	0	0	0	0	0	0	0	0	0	0
M.Roberson	1	0	1	0	0	0	0	0	0	0	0	0	0	0	0	0	0	0	0	0
D.Joseph	1	0	1	0	0	0	0	0	0	0	0	0	0	0	0	0	0	0	0	0
A.Hill	1	0	1	0	0	0	0	0	0	0	0	0	0	0	0	0	0	0	0	0
J.Bryant	1	0	1	0	0	0	0	0	0	0	0	0	0	0	0	0	0	0	0	0
D.Harlan	1	0	1	0	0	0	0	0	0	0	0	0	0	0	0	0	0	0	0	0
L.Wilson	1	0	1	0	0	0	0	0	0	0	0	0	0	0	0	0	0	0	0	0
E.Sims	0	0	0	0	0	0	1	0	0	0	0	0	0	0	0	0	0	0	0	0
B.Cunningham	0	0	0	0	0	0	0	0	0	0	0	1	0	0	0	0	0	0	0	0
E.Blake	0	0	0	0	0	0	0	0	0	0	0	1	0	0	0	0	0	0	0	0
T.Watts	0	0	0	0	0	0	0	0	0	0	0	1	0	0	0	0	0	0	0	0
P.Schiller	0	0	0	0	0	0	0	0	0	0	0	1	0	0	0	0	0	0	0	0
J.Millard	0	0	0	0	0	0	0	0	0	0	0	1	0	0	0	0	0	0	0	0
A.Davis	0	0	0	0	0	0	0	0	0	0	0	0	0	0	0	0	0	0	0	1
Total	52	2	54	3	18	6	8	0	3	1	1	5	0	0	0	0	0	0	0	1

## **First Half Summary**

	PERIOD SCORES		TIME OF POSSESSION
Packers	7 3 = 10	Packers	14:25
Rams	0 7 = 7	Rams	15:35

Team	Qtr	Time	Play Description (Extra Point) (Drive Info)	Visitor	Home
Packers	1	9:38	R.Cobb 3 yd. pass from A.Rodgers (M.Crosby kick) (12-86, 5:22)	7	0
Packers	2	12:41	M.Crosby 31 yd. Field Goal (12-80, 5:21)	10	0
Rams	2	8:02	L.Kendricks 11 yd. pass from S.Bradford (G.Zuerlein kick) (8-76, 4:39)	10	7

Scoring Plays

	Green Bay Packers	St. Louis Rams
TOTAL FIRST DOWNS	12	7
First Downs Rushing-Passing-by Penalty	4 - 7 - 1	0 - 6 - 1
THIRD DOWN EFFICIENCY	2-6-33%	3-7-43%
TOTAL NET YARDS	207	135
Total Offensive Plays	33	28
NET YARDS RUSHING	58	29
NET YARDS PASSING	149	106
Gross Yards Passing	150	115
Times thrown-yards lost attempting to pass	1-1	1-9
Pass Attempts-Completions-Had Intercepted	19 - 14 - 0	15 - 10 - 0
Punts-Number and Average	3 - 54	3 - 43.7
Penalties-Number and Yards	4 - 39	5 - 34
Fumbles-Number and Lost	0 - 0	0 - 0
Red Zone Efficiency	1-2-50%	1-1-100%
Average Drive Start	GB 16	SL 18

	Gr	een Ba	y Pack	ers						S	t. Louis	Rams					
RUSHING			ATT	YDS	AV	G	LG	TD	RUSHING			ATT	YDS	AV	G	LG	TD
E.Lacy			5	25	5.	.0	13	0	B.Cunningham			5	24	4.	8	9	0
A.Rodgers			1	14	14.	.0	14	0	Z.Stacy			6	6	1.	0	4	0
D.Harris			3	10	3.	.3	8	0	S.Hill			1	-1	-1.	0	-1	0
J.Starks			4	9	2.	.3	5	0									
Total			13	58	4.	.5	14	0	Total			12	29	2.	4	9	0
PASSING	ATT	СМР	YDS	SK/YD	TD	LG	IN	RT	PASSING	ATT	СМР	YDS	SK/YD	TD	LG	IN	RT
A.Rodgers	13	11	128	0/0	1	35	0	133.3	S.Bradford	12	9	101	0/0	1	41	0	127.4
S.Tolzien	6	3	22	1/1	0	13	0	59.0	S.Hill	3	1	14	1/9	0	14	0	49.3
Total	19	14	150	1/1	1	35	0	113.9	Total	15	10	115	1/9	1	41	0	111.8
PASS RECEIVING		TAR	REC	YDS	AV	G	LG	TD	PASS RECEIVING		TAR	REC	YDS	AV	G	LG	TD
A.Quarless		3	3	49	16.	.3	35	0	T.Austin		3	2	20	10.	0	14	0
R.Cobb		3	3	34	11.	.3	22	1	L.Kendricks		2	2	15	7.	5	11	1
J.Boykin		4	3	21	7.	.0	8	0	B.Quick		1	1	41	41.	0	41	0
E.Lacy		2	2	22	11.	.0	18	0	S.Bailey		2	1	14	14.	0	14	0
A.Gillett		2	1	13	13.	.0	13	0	Z.Stacy		1	1	10	10.	0	10	0
B.Bostick		1	1	9	9.	.0	9	0	K.Britt		2	1	5	5.	0	5	0
M.White		2	1	2	2.	.0	2	0	J.Cook		1	1	5	5.	0	5	0
D.Adams		1	0	0	0.	.0	0	0	C.Harkey		1	1	5	5.	0	5	0
J.Starks		1	0	0	0.	.0	0	0	B.Cunningham		1	0	0	0.	0	0	0
									C.Givens		1	0	0	0.	0	0	0

Green Bay Packers Regular Defensive Plays Special Teams Misc

## **First Half Summary**

	TKL	AST	COMB	SK	/ YDS	TFL	Q	IN	PD	FF	FR	TKL	AST	FF	FR	BL	TKL	AST	FF	FR
B.Jones	4	0	4	0	0	0	0	0	0	0	0	0	0	0	0	0	0	0	0	0
N.Perry	2	0	2	0	0	1	0	0	0	0	0	0	0	0	0	0	0	0	0	0
T.Williams	2	0	2	0	0	0	0	0	0	0	0	0	0	0	0	0	0	0	0	0
A.Hawk	1	1	2	0	0	1	0	0	0	0	0	0	0	0	0	0	0	0	0	0
Total	9	1	10	0	0	2	0	0	0	0	0	0	0	0	0	0	0	0	0	0

St. Louis Rams		Regular Defensive Plays											pecial '	Team	ıs			Misc		
	TKL	AST	СОМВ	SK	/ YDS	TFL	QH	IN	PD	FF	FR	TKL	AST	FF	FR	BL	TKL	AST	FF	FR
T.Johnson	3	0	3	0	0	1	0	0	0	0	0	0	0	0	0	0	0	0	0	0
L.Joyner	3	0	3	0	0	0	0	0	1	0	0	0	0	0	0	0	0	0	0	0
E.Westbrooks	3	0	3	1	1	1	2	0	0	0	0	0	0	0	0	0	0	0	0	0
R.Armstrong	2	0	2	0	0	0	0	0	0	0	0	0	0	0	0	0	0	0	0	0
Total	11	0	11	1	1	2	2	0	1	0	0	0	0	0	0	0	0	0	0	0

Green Bay Packers vs St. Louis Rams at Edward Jones Dome First Quarter **Play By Play** 8/16/2014 GB wins toss, elects to Receive, and SL elects to defend the North goal. G.Zuerlein kicks 73 yards from SL 35 to GB -8. D.Harris to GB 14 for 22 yards (B.Cunningham). SL-D.Bates was injured during the play. Green Bay Packers at 15:00, (1st play from scrimmage 14:56) 1-10-GB 14 (14:56) E.Lacy left end to GB 27 for 13 yards (R.Armstrong). R1 (14:33) (No Huddle) A.Rodgers pass short middle to E.Lacy to GB 31 for 4 yards (A.Ogletree). 1-10-GB 27 (13:58) (No Huddle) A.Rodgers scrambles left tackle to GB 45 for 14 yards (A.Ogletree). 2-6-GB 31 R2 1-10-GB 45 (13:20) (No Huddle) A.Rodgers pass short right to J.Boykin to SL 48 for 7 yards (T.Johnson). 2-3-SL 48 (12:43) (No Huddle, Shotgun) A.Rodgers pass short right to J.Boykin to SL 42 for 6 yards (T.Johnson). P3 1-10-SL 42 (12:11) (No Huddle, Shotgun) A.Rodgers pass short left to R.Cobb to SL 33 for 9 yards (L.Joyner). 2-1-SL 33 (12:11) (No Huddle) A.Rodgers pass short right to E.Lacy to SL 15 for 18 yards (B.McGee). P4 (11:38) (No Huddle) E.Lacy left tackle to SL 8 for 7 yards (R.McLeod). 1-10-SL 15 2-3-SL 8 (11:20) (No Huddle, Shotgun) E.Lacy up the middle to SL 6 for 2 yards (R.Armstrong). (10:54) (No Huddle) E.Lacy left tackle to SL 4 for 2 yards (C.Long). 3-1-SL 6 R5 1-4-SL 4 (10:16) (No Huddle, Shotgun) E.Lacy up the middle to SL 3 for 1 yard (K.Langford). 2-3-SL 3 (9:44) (No Huddle, Shotgun) A.Rodgers pass short right to R.Cobb for 3 yards, TOUCHDOWN. Р6 M.Crosby extra point is GOOD, Center-B.Goode, Holder-T.Masthay. GB 7 SL 0, 12 plays, 86 yards, 5:22 drive, 5:22 elapsed M.Crosby kicks 68 yards from GB 35 to SL -3. I.Pead to SL 30 for 33 yards (M.Burnett). SL-I.Pead was injured during the play. St. Louis Rams at 9:38, (1st play from scrimmage 9:32) 1-10-SL 30 (9:32) Z.Stacy left tackle to SL 31 for 1 yard (B.Jones). (8:53) S.Bradford pass short right to C.Harkey to SL 36 for 5 yards (M.Hyde). 2-9-SL 31 (8:08) S.Bradford pass short left to T.Austin to 50 for 14 yards (T.Williams). 3-4-SL 36 Ρ1 (7:32) Z.Stacy up the middle to SL 48 for -2 yards (J.Peppers). 1-10-50 2-12-SL 48 (6:51) (Shotgun) Z.Stacy right tackle to SL 47 for -1 yards (A.Hawk). 3-13-SL 47 (6:12) (Shotgun) S.Bradford pass short right to Z.Stacy to GB 43 for 10 yards (B.Jones). (5:22) (Shotgun) S.Bradford pass short middle to J.Cook to GB 38 for 5 yards (H.Clinton-Dix). P2 4-3-GB 43 (4:49) Z.Stacy left guard to GB 40 for -2 yards (A.Hawk). 1-10-GB 38 PENALTY on SL-M.Person, Offensive Holding, 10 yards, enforced at GB 38 - No Play. 1-20-GB 48 (4:26) (Shotgun) S.Bradford pass short left to T.Austin to GB 48 for no gain (C.Hayward). PENALTY on SL, Illegal Formation, 5 yards, enforced at GB 48 - No Play. (4:06) (Shotgun) S.Bradford pass short right to L.Kendricks to GB 49 for 4 yards (C.Hayward). 1-25-SL 47 2-21-GB 49 (3:19) (Shotgun) S.Bradford pass incomplete deep right to K.Britt. 3-21-GB 49 (3:12) (Shotgun) S.Bradford pass incomplete short right to B.Cunningham. 4-21-GB 49 (3:09) J.Hekker punts 35 yards to GB 14, Center-J.McQuaide, out of bounds. PENALTY on GB-J.Lattimore, Offensive Holding, 7 yards, enforced at GB 14. Green Bay Packers at 3:02 1-10-GB 7 (3:02) (Shotgun) A.Rodgers pass incomplete short left to J.Boykin. 2-10-GB 7 (2:59) (No Huddle) A.Rodgers pass short middle to R.Cobb to GB 29 for 22 yards (L.Joyner). **P7** 1-10-GB 29 (2:19) (No Huddle, Shotgun) A.Rodgers pass short middle to B.Bostick to GB 38 for 9 yards (J.Dunbar). 2-1-GB 38 (1:43) (No Huddle) J.Starks left tackle to GB 40 for 2 yards (K.Langford). R8 1-10-GB 40 (1:18) (No Huddle) A.Rodgers pass incomplete short right to J.Starks.

END OF QUARTER		Time	F	irst D	owns		Effici	encies
	Score	Poss	R	P	$\mathbf{X}$	T	3 Down	4 Dowr
Green Bay Packers	7	8:24	4	6	0	10	2/2	0/0
St. Louis Rams	0	6:36	0	2	0	2.	1/3	1/1

(1:16) (No Huddle, Shotgun) J.Starks left tackle to GB 45 for 5 yards (R.Quinn).

(:40) (No Huddle, Shotgun) A.Rodgers pass short left to J.Boykin pushed ob at SL 47 for 8 yards (R.McLeod).

(:28) (No Huddle, Shotgun) A.Rodgers pass deep right to A.Quarless to SL 12 for 35 yards (L.Joyner).

**P9** 

P10

2-10-GB 40

3-5-GB 45 1-10-SL 47

**Second Quarter Play By Play** 8/16/2014

<u>1-10-SL 12</u>	(15:00) J.Starks left tackle to SL 9 for 3 yards (J.Dunbar).
2-7-SL 9	(14:18) J.Starks right end to SL 10 for -1 yards (T.Johnson).
3-8-SL 10	$(13:35) \ (Shotgun) \ A. Rodgers \ pass \ short \ left \ to \ J. Nelson \ for \ 10 \ yards, \ TOUCHDOWN \ NULLIFIED \ by \ Penalty.$
	PENALTY on GB-D.Bakhtiari, Illegal Use of Hands, 10 yards, enforced at SL 10 - No Play.
3-18-SL 20	(13:25) (Shotgun) A.Rodgers pass short left to A.Quarless to SL 13 for 7 yards (T.McDonald).
4-11-SL 13	(12:46) M.Crosby 31 yard field goal is GOOD, Center-B.Goode, Holder-T.Masthay.

#### GB 10 SL 0, 12 plays, 80 yards, 5:21 drive, 2:19 elapsed

M.Crosby kicks 71 yards from GB 35 to SL -6. C.Givens pushed ob at SL 24 for 30 yards (M.Burnett).

#### St. Louis Rams at 12:41, (1st play from scrimmage 12:36)

1-10-SL 24	(12:36) S.Bradford pass deep middle to B.Quick to GB 35 for 41 yards (T.Williams).	P3
<u>1-10-GB 35</u>	(11:57) Z.Stacy up the middle to GB 32 for 3 yards (D.Jones).	
2-7-GB 32	(11:18) S.Bradford pass incomplete short middle to T.Austin [J.Peppers].	
3-7-GB 32	(11:11) (Shotgun) S.Bradford pass incomplete deep right to B.Quick.	
	PENALTY on GB-S.Shields, Defensive Pass Interference, 15 yards, enforced at GB 32 - No Play.	X4
<u>1-10-GB 17</u>	(10:59) Z.Stacy right tackle to GB 16 for 1 yard (C.Matthews).	
2-9-GB 16	(10:27) S.Bradford pass short right to T.Austin to GB 10 for 6 yards (B.Jones).	
3-3-GB 10	(9:46) (Shotgun) S.Bradford pass short middle to K.Britt to GB 5 for 5 yards (A.Hawk; C.Hayward).	P5
<u>1-5-GB 5</u>	(9:06) Z.Stacy right guard to GB 6 for -1 yards (A.Hawk).	
	PENALTY on SL-J.Barksdale, Offensive Holding, 10 yards, enforced at GB 5 - No Play.	
1-15-GB 15	(8:50) (Shotgun) Z.Stacy up the middle to GB 11 for 4 yards (B.Jones).	
2-11-GB 11	(8:07) S.Bradford pass short middle to L.Kendricks for 11 yards, TOUCHDOWN.	P6
	G.Zuerlein extra point is GOOD, Center-J.McQuaide, Holder-J.Hekker.	

P7

#### GB 10 SL 7, 8 plays, 76 yards, 1 penalty, 4:39 drive, 6:58 elapsed

G.Zuerlein kicks 65 yards from SL 35 to GB 0. D.Harris to GB 24 for 24 yards (E.Blake).

PENALTY on GB-D.Jones, Offensive Holding, 7 yards, enforced at GB 14.

#### Green Bay Packers at 8:02, (1st play from scrimmage 7:54) (7.54) 0 TO 1 '

1-10-GB 7	(7:54) S.Tolzien pass incomplete deep left to D.Adams.					
	PENALTY on SL-A.Carrington, Illegal Use of Hands, 5 yards, enforced at GB 7 - No Play.	X11				
<u>1-10-GB 12</u>	(7:50) S.Tolzien pass short left to A.Gillett to GB 25 for 13 yards (C.Davis) [E.Westbrooks].	P12				
<u>1-10-GB 25</u>	(7:24) (No Huddle) D.Harris right tackle to GB 25 for no gain (E.Westbrooks).					
2-10-GB 25	(6:53) (No Huddle, Shotgun) D.Harris right guard to GB 27 for 2 yards (E.Westbrooks).					
3-8-GB 27	(6:14) (No Huddle, Shotgun) S.Tolzien pass incomplete short middle to M.White (L.Joyner) [E.Sims].					
4-8-GB 27	(6:07) T.Masthay punts 56 yards to SL 17, Center-B.Goode. T.Austin to SL 14 for -3 yards (R.Taylor).					
St. Louis Rams at 5::	. Louis Rams at 5:56					

1-10-SL 14	(5:56) B.Cunningham left tackle to SL 18 for 4 yards (N.Perry).
2-6-SL 18	(5:26) B.Cunningham up the middle to SL 21 for 3 yards (M.Neal).
	Timeout #1 by SL at 04:42.
3-3-SL 21	(4:42) (Shotgun) S.Hill pass short left to S.Bailey to SL 35 for 14 yards (D.House).
1-10-SL 35	(4:13) S.Hill pass incomplete deep right to S.Bailey (D.House).
2-10-SL 35	(4:07) S.Hill sacked at SL 26 for -9 yards (M.Pennel).
3-19-SL 26	(3:26) (Shotgun) B.Cunningham up the middle to SL 35 for 9 yards (J.Boyd).
	Penalty on SL-G.Robinson, Offensive Holding, declined.
4-10-SL 35	(3:05) J.Hekker punts 51 yards to GB 14, Center-J.McQuaide. J.Janis to GB 23 for 9 yards (T.Watts).

#### **Green Bay Packers at 2:54**

1-10-GB 23	(2:54) D.Harris right guard to GB 31 for 8 yards (D.Bates).
2-2-GB 31	(2:29) (No Huddle, Shotgun) S.Tolzien pass incomplete short right to D.Adams.
3-2-GB 31	(2:24) (No Huddle, Shotgun) S.Tolzien pass incomplete short right to A.Gillett (G.Reid).
4-2-GB 31	(2:21) T.Masthay punts 52 yards to SL 17, Center-B.Goode, fair catch by J.Veltung.

#### St. Louis Rams at 2:13

1-10-SL 17	(2:13) B.Cunningham left tackle to SL 26 for 9 yards (S.Richardson).
vo Minuto Womino	

#### Two-Minute Warning

2-1-SL 26	(2:00) B.Cunningham left tackle to SL 25 for -1 yards (N.Perry).
3-2-SL 25	(1:21) (Shotgun) S.Hill pass incomplete deep left to C.Givens (C.Hayward).
4-2-SL 25	(1:16) J.Hekker punts 45 yards to GB 30, Center-J.McQuaide, out of bounds.

#### Green Bay Packers at 1:10

•	
1-10-GB 30	(1:10) (Shotgun) S.Tolzien pass short left to A.Quarless to GB 37 for 7 yards (M.Alexander).
2-3-GB 37	(:46) (No Huddle, Shotgun) S.Tolzien pass short right to M.White to GB 39 for 2 yards (G.Reid).
3-1-GB 39	(:39) (No Huddle, Shotgun) S.Tolzien sacked at GB 38 for -1 yards (E.Westbrooks).
4-2-GB 38	(:30) T.Masthay punts 54 yards to SL 8, Center-B.Goode, downed by GB-B.Goode.
	PENALTY on SL-I Hus Offensive Holding 4 yards enforced at SL 8

#### St. Louis Rams at 0:15

1-10-SL 4 (:15) S.Hill kneels to SL 3 for -1 yards.

END OF QUARTER		Time	First Downs				Efficiencies		
	Score	Poss	R	P	$\mathbf{X}$	T	3 Down	4 Down	
Green Bay Packers	10	6:01	0	1	1	2	0/4	0/0	
St. Louis Rams	7	8:59	0	4	1	5	2/4	0/0	

Third Quarter Play By Play 8/16/2014 SL elects to Receive, and GB elects to defend the South goal. M.Crosby kicks 71 yards from GB 35 to SL -6. J. Veltung to SL 23 for 29 yards (A.Mulumba). St. Louis Rams at 15:00, (1st play from scrimmage 14:56) 1-10-SL 23 (14:56) S.Hill sacked at SL 16 for -7 yards (S.Barrington). 2-17-SL 16 (14:15) (Shotgun) S.Hill pass short right to T.Mason to SL 21 for 5 yards (J.Lattimore; K.Thornton). X8 PENALTY on GB-J.Rolle, Defensive Holding, 5 yards, enforced at SL 16 - No Play. 1-10-SL 21 (13:53) T.Mason right guard to SL 19 for -2 yards (J.Lattimore). 2-12-SL 19 (13:11) T.Mason right tackle to SL 19 for no gain (J.Boyd). 3-12-SL 19 (12:32) (Shotgun) S.Hill pass incomplete deep right to C.Givens. 4-12-SL 19 (12:24) J.Hekker punts 51 yards to GB 30, Center-J.McQuaide, fair catch by J.Janis. Green Bay Packers at 12:17 1-10-GB 30 (12:17) S.Tolzien pass short middle to K.Dorsey to GB 48 for 18 yards (C.Davis). P13 1-10-GB 48 (11:48) (No Huddle, Shotgun) S.Tolzien pass short right to D.Harris to 50 for 2 yards (M.Alexander). 2-8-50 (11:24) (No Huddle) D.Harris up the middle to SL 40 for 10 yards (L.Joyner). FUMBLES (L.Joyner), RECOVERED by SL-C.Davis at SL 33. C.Davis to SL 41 for 8 yards (K.Dorsey). St. Louis Rams at 11:10 1-10-SL 41 P9 (11:10) G.Gilbert pass short left to S.Bailey to GB 45 for 14 yards (J.Bush). Penalty on GB-S.Barrington, Defensive Holding, declined. 1-10-GB 45 (10:53) T.Mason right tackle to GB 42 for 3 yards (J.Boyd). 2-7-GB 42 (10:08) T.Mason left guard to GB 39 for 3 yards (J.Lattimore). 3-4-GB 39 (9:31) G.Gilbert sacked at GB 42 for -3 yards (H.Clinton-Dix). 4-7-GB 42 (8:55) B.Cowan punts 28 yards to GB 14, Center-J.Hus, fair catch by J.Janis. Green Bay Packers at 8:37 1-10-GB 14 (8:37) D.Harris left tackle to GB 18 for 4 yards (D.Bates). 2-6-GB 18 (8:12) (No Huddle) D.Harris left guard to GB 20 for 2 yards (D.Bates). 3-4-GB 20 (7:38) (Shotgun) S.Tolzien pass incomplete deep right to K.Dorsey. X14 PENALTY on SL-L.Joyner, Defensive Holding, 5 yards, enforced at GB 20 - No Play. 1-10-GB 25 (7:29) (Shotgun) S.Tolzien pass short right to C.Harper to GB 26 for 1 yard (C.Davis). P15 2-9-GB 26 (6:59) S.Tolzien pass short left to D.Adams to GB 40 for 14 yards (M.Roberson). 1-10-GB 40 (6:24) (No Huddle) D.Harris left end pushed ob at GB 46 for 6 yards (C.Davis). PENALTY on SL-K.Brown, Illegal Use of Hands, 5 yards, enforced at GB 46. X16 (6:04) (Shotgun) S.Tolzien pass short right to M.Hill to SL 22 for 27 yards (L.Joyner; M.Alexander) [M.Sam]. P17 1-10-SL 49 1-10-SL 22 (5:30) M.Hill right end to SL 23 for -1 yards (G.Reid). 2-11-SL 23 (5:00) (No Huddle, Shotgun) S.Tolzien pass short right to A.Quarless to SL 14 for 9 yards (M.Alexander). 3-2-SL 14 (4:46) (No Huddle, Shotgun) M.Hill right tackle to SL 5 for 9 yards (L.Joyner). R18 1-5-SL 5 (4:14) M.Hill right guard to SL 4 for 1 yard (A.Donald). 2-4-SL 4 (3:45) (No Huddle, Shotgun) S.Tolzien pass incomplete short left to M.White (G.Reid). 3-4-SL 4 (3:42) S.Tolzien pass short left to M.White for 4 yards, TOUCHDOWN NULLIFIED by Penalty. PENALTY on GB-C.Linsley, Illegal Use of Hands, 10 yards, enforced at SL 4 - No Play. Penalty on GB, Unsportsmanlike Conduct, declined. 3-14-SL 14 (3:37) PENALTY on GB-D.Sherrod, False Start, 5 yards, enforced at SL 14 - No Play. 3-19-SL 19 (3:36) (Shotgun) S.Tolzien pass short left to D.Adams to SL 5 for 14 yards (M.Alexander). 4-5-SL 5 (3:20) (Shotgun) S.Tolzien pass incomplete short left to A.Quarless. Penalty on GB-A.Quarless, Offensive Pass Interference, declined. St. Louis Rams at 3:15 1-10-SL 5 (3:15) G.Gilbert pass incomplete deep right to S.Bailey. 2-10-SL 5 (3:09) T.Mason right tackle to SL 8 for 3 yards (K.Jones). 3-7-SL 8 (2:31) (Shotgun) G.Gilbert pass incomplete short right to T.Mason. (2:25) B.Cowan punts 35 yards to SL 43, impetus ends at GB 48, Center-J.Hus, out of bounds. Kick Touched by SL #10 J Harris. 4-7-SL 8 Green Bay Packers at 2:17 1-10-SL 43 (2:17) M.Hill right tackle to SL 35 for 8 yards (R.Armstrong).

(1:48) (Shotgun) M.Flynn scrambles left end to SL 34 for 1 yard (D.Joseph).

2-2-SL 35

3-1-SL 34  $(1:15)\ (No\ Huddle, Shotgun)\ M. Flynn\ pass\ short\ middle\ to\ J. Janis\ for\ 34\ yards,\ TOUCHDOWN.$ 

Penalty on SL-M.Conrath, Illegal Use of Hands, declined.

(Pass formation) TWO-POINT CONVERSION ATTEMPT. M.Flynn pass to D.Adams is complete. ATTEMPT SUCCEEDS.

#### GB 18 SL 7, 3 plays, 43 yards, 1:09 drive, 13:52 elapsed

M.Crosby kicks 73 yards from GB 35 to SL -8. A.Franklin to SL 17 for 25 yards (G.Sheppard).

#### St. Louis Rams at 1:08, (1st play from scrimmage 1:03)

1-10-SL 17 (1:03) T.Mason right tackle to SL 28 for 11 yards (C.Clay).

(:32) T.Mason left guard to SL 27 for -1 yards (A.Mulumba). 1-10-SL 28

END OF QUARTER		First Downs				Efficiencies		
	Score	Poss	R	P	X	T	3 Down	4 Down
Green Bay Packers	18	7:38	1	4	2	7	2/3	0/1
St. Louis Rams	7	7:22	1	1	1	3	0/3	0/0

P19

R10

Play By Play	Fourth Quarter	8/16/2014
St. Louis Rams cor	ntinued.	
2-11-SL 27	(15:00) G.Gilbert pass short right to A.Bayer to SL 38 for 11 yards (N.Palmer).	P11
1-10-SL 38	(14:25) T.Mason left tackle to SL 42 for 4 yards (A.Mulumba).	
2-6-SL 42	(13:53) G.Gilbert pass deep middle intended for A.Pettis INTERCEPTED by C.Banjo at GB 39. C.Banjo to SL 42 for 19 yards (T.Mason).	
	PENALTY on GB-C.Gray, Illegal Use of Hands, 5 yards, enforced at SL 42 - No Play.	X12
1-10-SL 47	(13:35) T.Mason right tackle to GB 46 for 7 yards (D.Goodson).	
2-3-GB 46	(13:00) T.Mason left tackle to GB 45 for 1 yard (K.Thornton).	
3-2-GB 45	(12:26) T.Mason right guard to GB 45 for no gain (N.Palmer; K.Jones).	
4-2-GB 45	(11:38) G.Gilbert pass short right to J.Cunningham to GB 38 for 7 yards (J.Doughty).	P13
<u>1-10-GB 38</u>	(11:08) T.Mason right tackle to GB 37 for 1 yard (N.Palmer).	
2-9-GB 37	(10:29) T.Watts left tackle to GB 38 for -1 yards (A.Mulumba).	
3-10-GB 38	(9:46) (Shotgun) G.Gilbert pass incomplete short left to A.Franklin.	
4-10-GB 38	(9:42) G.Zuerlein 55 yard field goal is No Good, Wide Right, Center-J.McQuaide, Holder-J.Hekker.	
Green Bay Packer	rs at 9:37	
1-10-GB 45	(9:37) (Shotgun) M.Flynn pass short left to L.Perkins to SL 40 for 15 yards (A.Hill) [K.Brown].	P20
	PENALTY on SL-K.Brown, Roughing the Passer, 15 yards, enforced at SL 45.	X21
1-10-SL 30	(9:21) L.Perkins right guard to SL 26 for 4 yards.	
2-6-SL 26	(8:52) (No Huddle, Shotgun) L.Perkins left guard to SL 12 for 14 yards (J.Bryant).	R22
<u>1-10-SL 12</u>	(8:47) (No Huddle) L.Perkins left end to SL 11 for 1 yard (M.Sam).	
2-9-SL 11	(7:54) (No Huddle) L.Perkins left end to SL 5 for 6 yards.	
	PENALTY on GB-C.Linsley, Offensive Holding, 10 yards, enforced at SL 11 - No Play.	
2-19-SL 21	(7:36) M.Flynn pass incomplete deep right to G.Sheppard [A.Donald].	
3-19-SL 21	(7:32) (No Huddle, Shotgun) M.Flynn sacked at SL 31 for -10 yards (M.Sam).	
4-29-SL 31	(6:52) M.Crosby 49 yard field goal is GOOD, Center-B.Goode, Holder-T.Masthay.	
	GB 21 SL 7, 7 plays, 24 yards, 1 penalty, 2:51 drive, 8:14 elapsed	
M.Crosby kicks 69	yards from GB 35 to SL -4. A.Franklin to SL 14 for 18 yards (G.Sheppard).	
St. Louis Rams at	6:46, (1st play from scrimmage 6:41)	
1-10-SL 14	(6:41) A.Davis pass incomplete deep left to T.Moe.	
	PENALTY on SL-T.Moe, Offensive Pass Interference, 7 yards, enforced at SL 14 - No Play.	
1-17-SL 7	(6:37) A.Davis pass incomplete short right to T.Moe.	
<u>1-10-SL 12</u>	PENALTY on GB-R.White, Defensive Holding, 5 yards, enforced at SL 7 - No Play.  Penalty on GB-D.Goodson, Defensive Holding, declined.  (6:32) (Shotgun) A.Davis sacked at SL 4 for -8 yards (J.Elliott).	X14
2-18-SL 4	(5:52) A.Davis pass short right to J.Harris pushed ob at SL 30 for 26 yards (K.Jones).	P15
1-10-SL 30	(5:45) (No Huddle, Shotgun) A.Davis sacked at SL 23 for -7 yards (J.Elliott).	
2-17-SL 23	(5:21) (Shotgun) A.Davis sacked at SL 15 for -8 yards (J.Elliott). FUMBLES (J.Elliott), and recovers at SL 15. A.Davis to SL 16 for 1 yard	
3-24-SL 16	(K.Thornton). (4:33) (Shotgun) A.Davis pass incomplete short right to J.Cunningham.	
4-24-SL 16	(4:29) B.Cowan punts 60 yards to GB 24, Center-J.Hus. D.Adams to GB 21 for -3 yards (P.Schiller).	
	PENALTY on GB-L.Perkins, Offensive Holding, 10 yards, enforced at GB 25.	
Green Bay Packer	rs at 4:14	
1-10-GB 15	(4:14) L.Perkins right guard to GB 18 for 3 yards (E.Westbrooks).	
2-7-GB 18	(3:34) L.Perkins right end to GB 19 for 1 yard (G.Reid).	
	Timeout #1 by SL at 03:21.	
3-6-GB 19	(3:21) (Shotgun) M.Flynn sacked at GB 12 for -7 yards (P.Steward).	
	Timeout #2 by SL at 03:11.	
4-13-GB 12	(3:11) T.Masthay punts 31 yards to GB 43, Center-B.Goode, fair catch by G.Reid.	
St. Louis Rams at	Penalty on SL, Offensive Holding, offsetting, enforced at GB 43.  Penalty on GB-A.Dennard, Unsportsmanlike Conduct, offsetting. 3.03	
1-10-GB 43		
	(3:03) (Shotgun) PENALTY on SL, Offensive Holding, 10 yards, enforced at GB 43 - No Play.  (2:57) (Shotgun) A Davis sacked at SL 30 for, 8 yards (A Hubbard)	
1-20-SL 47	(2:57) (Shotgun) A.Davis sacked at SL 39 for -8 yards (A.Hubbard).	

(2:28) (Shotgun) A.Davis pass incomplete short right.	
(2:28) (Shotgun) A.Davis pass short right to T.Watts ran ob at SL 47 for 8 yards (K.Jones).	
(2:22) B.Cowan punts 39 yards to GB 14, Center-J.Hus. D.Adams to GB 32 for 18 yards (J.Millard).	
PENALTY on GB-I.Liaina, Offensive Holding, 6 yards, enforced at GB 12.	
s at 2:12	
(2:12) I.Liaina up the middle to GB 8 for 2 yards (D.Harlan).	
ng	
(2:00) L.Perkins left tackle to GB 14 for 6 yards (L.Wilson).	
(1:15) L.Perkins left tackle to GB 10 for -4 yards (K.Brown).	
Timeout #3 by SL at 01:08.	
(1:08) T.Masthay punts 46 yards to SL 44, Center-B.Goode. G.Reid to SL 39 for -5 yards (M.White).	
0:57	
(:57) T.Watts left guard to SL 45 for 6 yards (R.White).	
(:32) (No Huddle, Shotgun) A.Davis pass short middle to J.Cunningham to GB 49 for 6 yards (J.Doughty).	P16
(:15) A.Davis spiked the ball to stop the clock.	
1	(2:28) (Shotgun) A.Davis pass short right to T.Watts ran ob at SL 47 for 8 yards (K.Jones). (2:22) B.Cowan punts 39 yards to GB 14, Center-J.Hus. D.Adams to GB 32 for 18 yards (J.Millard).  PENALTY on GB-1.Liaina, Offensive Holding, 6 yards, enforced at GB 12.  s at 2:12 (2:12) I.Liaina up the middle to GB 8 for 2 yards (D.Harlan).  ng (2:00) L.Perkins left tackle to GB 14 for 6 yards (L.Wilson). (1:15) L.Perkins left tackle to GB 10 for -4 yards (K.Brown).  Timeout #3 by SL at 01:08. (1:08) T.Masthay punts 46 yards to SL 44, Center-B.Goode. G.Reid to SL 39 for -5 yards (M.White).  0:57 (:57) T.Watts left guard to SL 45 for 6 yards (R.White). (:32) (No Huddle, Shotgun) A.Davis pass short middle to J.Cunningham to GB 49 for 6 yards (J.Doughty).

R17

END OF QUARTER		Time	F.	irst D	owns		Efficiencies		
	Score	Poss	R	P	X	T	3 Down	4 Down	
Green Bay Packers	21	5:17	1	1	1	3	0/3	0/0	
St. Louis Rams	7	9:43	1	4	2	7	0/4	1/1	

 $2\text{-}10\text{-}GB \ 49 \hspace{1.5cm} \text{(:14) (Shotgun) T.Watts up the middle to GB 35 for 14 yards (R.White)}.$ 

## **Miscellaneous Statistics Report**

Green Bay Packers vs St. Louis Rams 8/16/2014 at Edward Jones Dome

	_		-	_	_	
Ten L	onaest	Plavs	for	Green	Bav	Packers

Yards	Qtr	Play Start	Play Description
35	1	1-10-SL 47	(:28) (No Huddle, Shotgun) A.Rodgers pass deep right to A.Quarless to SL 12 for 35 yards (L.Joyner).
34	3	3-1-SL 34	(1:15) (No Huddle, Shotgun) M.Flynn pass short middle to J.Janis for 34 yards, TOUCHDOWN. Penalty on SL-M.Conrath, Illegal Use of Hands, declined.
27	3	1-10-SL 49	(6:04) (Shotgun) S.Tolzien pass short right to M.Hill to SL 22 for 27 yards (L.Joyner; M.Alexander) [M.Sam].
25	4	1-10-GB 45	(9:37) (Shotgun) M.Flynn pass short left to L.Perkins to SL 40 for 15 yards (A.Hill) [K.Brown]. PENALTY on SL-K.Brown, Roughing the Passer, 15 yards, enforced at SL 45.
22	1	2-10-GB 7	(2:59) (No Huddle) A.Rodgers pass short middle to R.Cobb to GB 29 for 22 yards (L.Joyner).
18	1	2-1-SL 33	(12:11) (No Huddle) A.Rodgers pass short right to E.Lacy to SL 15 for 18 yards (B.McGee).
18	3	1-10-GB 30	(12:17) S.Tolzien pass short middle to K.Dorsey to GB 48 for 18 yards (C.Davis).
14	1	2-6-GB 31	(13:58) (No Huddle) A.Rodgers scrambles left tackle to GB 45 for 14 yards (A.Ogletree).
14	3	2-9-GB 26	(6:59) S.Tolzien pass short left to D.Adams to GB 40 for 14 yards (M.Roberson).
14	3	3-19-SI 19	(3:36) (Shotgun) S.Tolzien pass short left to D.Adams to Sl. 5 for 14 yards (M.Alexander).

#### **Ten Longest Plays for St. Louis Rams**

Yards	Qtr	Play Start	Play Description
41	2	1-10-SL 24	(12:36) S.Bradford pass deep middle to B.Quick to GB 35 for 41 yards (T.Williams).
26	4	2-18-SL 4	(5:52) A.Davis pass short right to J.Harris pushed ob at SL 30 for 26 yards (K.Jones).
14	1	3-4-SL 36	(8:08) S.Bradford pass short left to T.Austin to 50 for 14 yards (T.Williams).
14	2	3-3-SL 21	(4:42) (Shotgun) S.Hill pass short left to S.Bailey to SL 35 for 14 yards (D.House).
14	3	1-10-SL 41	(11:10) G.Gilbert pass short left to S.Bailey to GB 45 for 14 yards (J.Bush).
14	4	2-10-GB 49	(:14) (Shotgun) T.Watts up the middle to GB 35 for 14 yards (R.White).
11	2	2-11-GB 11	(8:07) S.Bradford pass short middle to L.Kendricks for 11 yards, TOUCHDOWN.
11	3	1-10-SL 17	(1:03) T.Mason right tackle to SL 28 for 11 yards (C.Clay).
11	4	2-11-SL 27	(15:00) G.Gilbert pass short right to A.Bayer to SL 38 for 11 yards (N.Palmer).
10	1	3-13-SL 47	(6:12) (Shotgun) S.Bradford pass short right to Z.Stacy to GB 43 for 10 yards (B.Jones).

Touchdown S	coring Information	Offense	Defense	<b>Special Teams</b>
VISITOR	Green Bay Packers	2	0	0
HOME	St. Louis Rams	1	0	0

#### **Player Scoring Information**

Club	Player	TD	Rush TD	Rec K TD	O TD	Punt In TD	t TD	Fum TD	Misc TD	FG	ХP	2Pt Rush	2Pt Rec	Sfty	Points
GB	M.Crosby	0	0	0	0	0	0	0	0	2	1	0	0	0	7
GB	R.Cobb	0	0	1	0	0	0	0	0	0	0	0	0	0	6
GB	J.Janis	0	0	1	0	0	0	0	0	0	0	0	0	0	6
GB	D.Adams	0	0	0	0	0	0	0	0	0	0	0	1	0	2
SL	L.Kendricks	0	0	1	0	0	0	0	0	0	0	0	0	0	6
SL	G.Zuerlein	0	0	0	0	0	0	0	0	0	1	0	0	0	1

Possession Detail	First H	alf	Second I	Half	Game			
	Visitor	Home	Visitor	Home	Visitor	Home		
Largest Lead	10	0	14	0	14	0		
Drives Leading	4	0	6	0	10	0		
Time of Possession Leading	9:03	0:00	12:55	0:00	21:58	0:00		
Largest Deficit	0	-10	0	-14	0	-14		
Drives Trailing	0	5	0	7	0	12		
Time of Possession Trailing	0:00	15:35	0:00	17:05	0:00	32:40		
Times Score Tied Up		0		0		0		
Lead Changes		1		0		1		

## **Playtime Percentage**

Percent of playtime per player on offense, defense and special teams

	n Ra	<i>Perce</i> y <b>Pack</b> e	ent of playtime per player on offense, defense and special teams  St. Louis Rams												
	GICC		ense		ense	Special	Taams		50		ense		ense	Special	Toams
A Adams	т		66%	Dei	CIISC	_		M Person	_		100%	Dei	CHSC	2	8%
L Taylor	T G	46 40	57%			1 2		S Hooey	T	71 49	69%			2	8%
D Sherrod	T	40	57%			2		T Bond	T G						8%
A Tiller	G	40	57%			1				41	58%			2	
	C					1	4%	M Van Dyk	T	39	55%			1	4%
C Linsley D Adams	WR	40	57% 47%			2	120/	A Bayer	TE	37	52%			11	44%
		33				3	12%	J Cunningham	TE _	35	49%			9	36%
S Tolzien	QB	29	41%				40/	G Robinson	Т	32	45%			1	4%
A Quarless	TE	26	37%			1		R Dill	Т	27	38%			2	8%
B Bulaga	T	24	34%			2		A Franklin	WR	23	32%			8	32%
J Sitton	G		34%			2		T Barnes	С	22	31%			2	8%
T Lang	G	24	34%			2	8%	J Barksdale	Т	22	31%			1	4%
D Bakhtiari	T -		34%			2	8%	D Joseph	G	22	31%				
J Tretter	T	24	34%			1	4%	S Wells	С	22	31%				
A Rodgers	QB		34%					S Bradford	QB	22	31%				
J Nelson	WR		34%					T Mason	RB	22	31%				
R Cobb	WR	24	34%			_		S Bailey	WR	21	30%			2	8%
C Harper	WR		31%			6	24%	B Quick	WR	21	30%				
J Boykin	WR		31%			5	20%	T Austin	WR	19	27%			1	4%
K Dorsey	WR	20	29%			8	32%	G Gilbert	QB	19	27%				
D Harris	RB	20	29%			4	16%	T Watts	RB	17	24%			12	48%
J Janis	WR	18	26%			6	24%	E Blake	WR	16	23%			9	36%
M White	WR	17	24%			6	24%	B Cunningham	RB	16	23%			4	16%
R Rodgers	TE	17	24%			3	12%	C Givens	WR	16	23%			1	4%
M Flynn	QB	14	20%					Z Stacy	RB	16	23%				
L Perkins	RB	13	19%			4	16%	A Davis	QB	15	21%				
M Hill	RB	13	19%			3	12%	S Hill	QB	15	21%				
J Starks	RB		17%			3	12%	J Cook	TE	14	20%				
E Lacy	RB		17%					J Harris	WR	13	18%			7	28%
A Gillett	WR	11	16%			5	20%	T Moe	WR	13	18%			2	8%
G Sheppard	WR	9	13%			7	28%	L Kendricks	TE	12				1	4%
J Stoneburner	TE	9	13%			6	24%	K Britt	WR		15%			-	170
J Kuhn	FB	8	11%			2	8%	A Pettis	WR	11					
R Taylor	TE	7	10%			6	24%	B Smelley	TE	9	13%				
J Perillo	TE	6	9%			4	16%	C Harkey	TE	8	11%			5	20%
J McCray	G	6	9%			1	4%								
G Gerhart	С	6	9%			1	4%	D Morrell	T	8	11%			1	4%
J Vujnovich	Т	6	9%			1	4%	J Veltung	WR	5	7%		700/	5	20%
J Fullington	T	6	9%					L Joyner	DB				73%	2	8%
B Bostick	TE	4	6%			2	8%	R Armstrong	LB			47	67%	6	24%
I Liaina	RB	3	4%			3	12%	G Reid	DB			41	59%	3	12%
C Rettig	QB	3	4%					M Alexander	DB			40	57%	14	56%
J Rolle	DB			36	51%	3	12%	E Westbrooks	DT			39	56%	3	12%
H Clinton-Dix	DB			34	48%	4	16%	A Donald	DT			38	54%	1	4%
J Doughty	LB			29	41%	8	32%	M Roberson	DB			34	49%	6	24%
K Jones	LB			28	39%	7	28%	D Bates	LB			33	47%	3	12%

J Boyd	NT	26	37%	3 12	% M Conrath	DT	32	46%	5	20%
D Jones	DE	24	34%	5 20	% D Harlan	DT	30	43%	1	4%
S Richardson	SS	23	32%	6 24	% B McGee	СВ	28	40%	5	20%
M Neal	LB	23	32%	1 4	% C Davis	DB	28	40%	3	12%
C Banjo	FS	22	31%	9 36	% K Brown	DE	28	40%	1	4%
D Goodson	DB	22	31%	9 36	M Sam	DE	27	39%	3	12%
S Shields	СВ	22	31%	3 12	% R McLeod	FS	24	34%	2	8%
J Peppers	LB	22	31%	1 4	% T Johnson	СВ	24	34%	2	8%
C Matthews	LB	22	31%	1 4	<sup>‰</sup> J Dunbar	LB	24	34%	2	8%
K Thornton	DE	22	31%	1 4	<sup>%</sup> A Ogletree	LB	24	34%		
L Robinson	DE	22	31%		<sup>%</sup> C Long	DE	20	29%	1	4%
T Williams	СВ	22	31%		K Langford	DT	20	29%	1	4%
B Jones	LB	22	31%		R Quinn	DE	19	27%	1	4%
C Gray	DE	20	28%	1 4	<sup>%</sup> A Cunningham	DB	17	24%	10	40%
M Hyde	СВ	20	28%	1 4		DB	17	24%	2	8%
D House	СВ	19	27%	5 20		DE	16	23%	3	12%
S Barrington	LB	19	27%	4 16		LB	13	19%	13	52%
R White	DB	19	27%	4 16		LB	13	19%	11	44%
N Perry	LB	19	27%	2 8		DB	13	19%	3	12%
C Hayward	СВ	19	27%	2 8		SS	12	17%	4	16%
M Daniels	DE	19	27%	2 8		DT	12	17%	1	4%
M Pennel	DT	19	27%	1 4		LB	6	9%	16	64%
C Clay	DB	18	25%	7 28	% E Sabino	LB	·	270	13	52%
A Dennard	DB	18	25%	5 20	% J Millard	LB			7	28%
A Hawk	LB	18	25%		J McQuaide	LS			6	24%
T Miller	DB	17	24%	7 28	% J Hekker	P			6	24%
N Palmer	LB	16	23%	2 8'	% C Reynolds	RB			5	20%
A Mulumba	LB	15	21%	8 32	% G Zuerlein	K			4	16%
B Raji	DT	15	21%		P Schiller	LB			4	16%
J Lattimore	LB	14	20%	6 24	% B Cowan	Р			4	16%
J Bush	СВ	14	20%	5 20	<b>%</b>				4	
M Burnett	FS	12	17%	2 8'	T Dood	LS				16%
A Hubbard	LB	11	15%	8 32	<sub>%</sub> I Pead	RB			2	8%
C Bradford	LB	11	15%	4 16	%					
J Elliott	LB	8	11%	5 20	%					
T Masthay	Р			8 32	%					
M Crosby	K			8 32	%					
B Goode	LS			8 32	%					