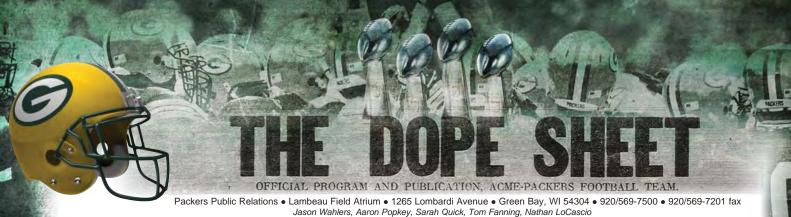


PACKERS WEEKLY MEDIA INFORMATION PACKET

KANSAS CITY CHIEFS VS GREEN BAY PACKERS
THURSDAY, AUGUST 28, 2014 @ 6 PM CDT - LAMBEAU FIELD



VOL. XVI; NO. 6

GREEN BAY, AUG. 24, 2014

PRESEASON GAME 4

GREEN BAY (2-1) VS. KANSAS CITY (1-2) Thursday, Aug. 28 • Lambeau Field • 6 p.m. CDT

PACKERS TAKE ON CHIEFS IN PRESEASON FINALE

The Green Bay Packers host the Kansas City Chiefs in the final game of the preseason for both teams.



- It marks the fifth consecutive year that the Packers and Chiefs have faced each other in the final week of the preseason.
- ▶ It will be Kansas City's third trip to Lambeau Field in the last four preseasons, with Green Bay winning both previous contests. The Chiefs last won a preseason game at Lambeau Field in 1978, while Kansas City's last regular-season victory at Green Bay came in an overtime matchup in 2003.
- ▶ This will be the 16th preseason meeting between the two clubs (7-7-1).
- ▶ Following the contest vs. Kansas City this Thursday, the Packers will travel to Seattle to take on the Seahawks on Thursday, Sept. 4. It is the first time the Packers have faced the defending Super Bowl champions in Week 1.

BISHOP'S CHARITIES GAME

Thursday night marks another Green Bay preseason tradition: the Bishop's Charities Game. It was first played in 1961 after **Vince Lombardi** was approached by the Diocese of Green Bay about playing a charitable contest in Green Bay (the Shrine contest was a fixture in Milwaukee).

- ► The series enjoys its 54th contest this year and has raised more than \$3.7 million.
- For more than 30 years, the church handled much of the game's business-related tasks, including game-program and advertising sales, using a network of volunteers covering 14 counties throughout north-eastern Wisconsin. The Packers assumed many of those tasks beginning in 1994.
- ► The Packers are 28-24-1 all-time in the series. The Chiefs will be the Packers' opponent in the game for the third time in the last four years and for the sixth time overall (1978-79, 1992, 2011-12)
- ▶ Green Bay has won four of the last five games in the series, including a 24-3 victory over Kansas City in 2012. Prior to that, the Packers had lost six consecutive Bishop's Charities contests. That six-game losing streak (2003-08) came on the heels of a 12-game winning streak (1991-2002) in the series.

WITH THE CALL

Flagshipped by Milwaukee's WTMJ-TV and in conjunction with WGBA-TV in Green Bay, the game will be televised over the 14-station Packers TV Network throughout the state of Wisconsin, Upper Michigan, northeastern Minnesota, the Quad Cities, Des Moines, Cedar Rapids and Waterloo in Iowa, Omaha in Nebraska and Honolulu in Hawaii.

► The top-notch broadcast team includes CBS's **Kevin Harlan** (play-by-play) alongside fellow CBS broadcaster **Rich Gannon** (analyst), with **Rod Burks** of WTMJ-TV serving as the sideline reporter. An informa-

tive half-hour pregame show prior to the game, hosted by **Lance Allan** of WTMJ-TV, will feature former Packers tackle **Mark Tauscher**.

- ▶ In addition to WTMJ-TV (Milwaukee) and WGBA-TV (Green Bay), three preseason games will be televised over WKOW/ABC, Madison, Wis.; WAOW/ABC, Wausau/Rhinelander, Wis.; WXOW/ABC, La Crosse, Wis.; WQOW/ABC, Eau Claire, Wis.; WLUC/NBC, Escanaba/Marquette, Mich.; KQDS-TV/FOX, Duluth/Superior, Minn.; KLJB-TV/FOX and KGCW/CW, Davenport, Iowa (Quad Cities); KCWI-TV/CW, Des Moines, Iowa; KWWL-TV, Cedar Rapids/Waterloo, Iowa; KMTV-TV/CBS, Omaha, Neb.; and KFVE-TV in Honolulu, Hawaii.
- ► In its third season, in conjunction with the Packers TV Network, Telemundo Wisconsin (WYTU-TV in Milwaukee and on Charter Cable elsewhere in Wisconsin) will broadcast three preseason games with **Kevin Holden** (play-by-play) and **Epigmenio (Epi) Guerrero** (analyst) calling the action.
- ▶ Milwaukee's WTMJ (620 AM), airing Green Bay games since November 1929, heads up the Packers Radio Network that is made up of 50 stations in five states. Wayne Larrivee (play-by-play) and two-time Packers Pro Bowler Larry McCarren (color) call the action. McCarren first joined the team's broadcasts in 1995 and enters his 20th season calling Packers' games. After originally being paired together in 1999, McCarren and Larrivee enter their 16th season of broadcasts together.

			1
	PRESEASON		
Date	Opponent	Time (CT)	TV
Sat., Aug. 9	at Tennessee Titans	L, 16-20	69,143
Sat., Aug. 16	at St. Louis Rams	W, 21-7	55,072
Fri., Aug. 22	OAKLAND RAIDERS (Gold Pkg.). (Midwest Shrine Game)	W, 31-21	73,907
Thu., Aug. 28	KANSAS CITY CHIEFS(Bishop's Charities Game)	6 p.m.	Packers TV
	REGULAR SEASON		
Date	Opponent	Time (CT)	TV
Thu., Sept. 4	at Seattle Seahawks	7:30 p.m.	NBC
Sun., Sept. 14	NEW YORK JETS	3:25 p.m.	CBS
Sun., Sept. 21	at Detroit Lions	12 p.m.	FOX
Sun., Sept. 28	at Chicago Bears	12 p.m.	FOX
Thu., Oct. 2	MINNESOTA VIKINGS (Gold Pkg.)	7:25 p.m.	CBS/NFLN
Sun., Oct. 12	at Miami Dolphins	*12 p.m.	FOX
Sun., Oct. 19	CAROLINA PANTHERS	*12 p.m.	FOX
Sun., Oct. 26	at New Orleans Saints	*7:30 p.m.	NBC
Sun., Nov. 2	Open Date		
Sun., Nov. 9	CHICAGO BEARS	*7:30 p.m.	NBC
Sun., Nov. 16	PHILADELPHIA EAGLES (Gold Pk	g.) . *12 p.m.	FOX
Sun., Nov. 23	at Minnesota Vikings	*12 p.m.	FOX
Sun., Nov. 30	NEW ENGLAND PATRIOTS	*3:25 p.m.	CBS
Mon., Dec. 8	ATLANTA FALCONS	7:30 p.m.	ESPN
Sun., Dec. 14	at Buffalo Bills	*12 p.m.	FOX
Sun., Dec. 21	at Tampa Bay Buccaneers	*12 p.m.	FOX
Sun., Dec. 28	DETROIT LIONS	*12 p.m.	FOX
*—Start time ar	nd broadcast may shift due to NF	L flexible sche	eduling





BREAKING DOWN THE ROSTER

The Packers' 81-man roster is composed of 40 offensive players, 38 defensive players and three specialists.

- ▶ Of the 81 players on Green Bay's roster, 40 of them (49.4 percent) were draft picks of the Packers. Dating back to 2009, Green Bay has selected seven players in the first round, all of which are still on the team.
- ► Green Bay has 38 players on the roster that began their careers as non-drafted free agents, with 25 of those originally signed by Green Bay.
- ► More than 60 percent of the players (49 of 81, 60.5 percent) on Green Bay's roster entered the league as a sixth-round or seventh-round pick or as a non-drafted player.
- ► The Packers have nine players on the roster that played in the NFL prior to the 2009 season, and four of those players began their pro careers as non-drafted free agents (CB Tramon Williams, CB Jarrett Bush, FB John Kuhn, LS Brett Goode).
- ► Of the 81 players on the roster, 65 began their pro careers with the Packers (80.2 percent).
- ▶ Only 19 of the 81 players on the roster (23.5 percent) were selected in the first three rounds of the draft, with 18 being drafted by the Packers.
- ▶ Of the 81 players on the roster, 71 of them (87.7 percent) are 28 years old or younger (as of Aug. 28) and 42 players (51.9 percent) are 24 years old or younger.

GREEN BAY'S ROSTER ... BY AGE (as of Aug. 28) 21-24 42 players 25-28 29 players 29-32 9 players 33-plus 1 players BY EXPERIENCE R-1 28 players 2-3 24 players 4-5 13 players 6-9 14 players 10-plus 2 players **BY DRAFT ROUND** 1st 10 players 2nd/3rd 9 players 4th/5th 13 players 6th/7th 11 players 38 players Undrafted

PACKERS BEAT RAIDERS IN PRESEASON HOME OPENER

Green Bay recorded a 31-21 win over the Oakland Raiders at Lambeau Field. It was the Packers' second consecutive victory to improve them to 2-1 this preseason. The win guarentees Green Bay at least a .500 record in the preseason for the sixth time under Head Coach **Mike McCarthy**.

- ► For the third straight game, the Packers took their opening drive for a touchdown, going 73 yards in seven plays.
- ► A big part of the drive was RB **Eddie Lacy**, who recorded 36 yards on six carries (6.0 avg.), including a 1-yard touchdown. Lacy has played in two drives this preseason and both have resulted in touchdowns. In those two drives Lacy recorded 61 rushing yards on 11 carries (5.5 avg.) with one touchdown and two receptions for 22 yards (11.0 avg.).
- ▶ QB Aaron Rodgers played the majority of the first half, leading Green Bay to three touchdowns on six drives. After guiding the Packers to scores on both drives last week, Rodgers has led Green Bay to four

- touchdowns and one field goal on the eight drives he has played in this preseason.
- ▶Rodgers finished with a passer rating of 101.9, completing 9 of 20 passes for 139 yards and two touchdowns. He has registered a 100.0-plus passer rating in both games he has played in this year and in four of the last five preseason games he has participated in.
- ► QB Matt Flynn played the final two drives of the first half and two to open the second half, leading Green Bay to one field goal to make it 25-7 late in the third quarter.
- ▶QB Scott Tolzien finished out the game and led the Packers to one touchdown, a 15-yard pass to WR Alex Gillett that put Green Bay up 31-7 early in the fourth quarter. Tolzien finished the game with a teamhigh 133.5 passer rating by completing 8 of 11 passes for 107 yards and the touchdown. Tolzien has attempted (38) and completed (26) the most passes for the Packers this preseason while recording a 104.9 passer rating and a team-high 338 yards. His 68.4 completion percentage also leads Green Bay.
- ▶The Packers' rushing attack eclipsed 100 yards for the third consecutive game with 115 yards on 37 attempts (3.1 avg.). RB **DuJuan Harris** led the way with a game-high 56 yards on 12 carries (4.7 avg.). He leads Green Bay this preseason in rushing yards (106) and carries (26) and is second (4.1 avg.) behind Lacy (5.5 avg.) in yards per carry among Packers who have 10-plus attempts this preseason.
- ► Harris' 42 receiving yards on two receptions also led Green Bay against Oakland, while TE Jake Stoneburner led the Packers in receptions with three for 29 yards. In all, 12 different Packers had at least one reception.
- ► Gillett was joined in the receiving touchdown department by WR Jordy Nelson and TE Andrew Quarless, who both caught touchdowns from Rodgers.
- ▶The Packers defense put together a strong showing, holding Raiders starting QB Matt Schaub to 110 yards on 27 pass attempts with a passer rating of 59.2. Green Bay also limited Oakland to seven points in the first three quarters.
- ► Green Bay held the Raiders to 77 rushing yards on 17 carries and 234 net passing yards on 44 attempts.
- ►LB/DE Julius Peppers recorded three solo tackles, one sack, two tackles for a loss and one quarterback hit in 22 defensive snaps.
- ►LB **Jayrone Elliott** registered one sack, giving him four in the last two games.
- ▶The Packers defense also forced two turnovers. The first came with just over a minute to go in the first half when LB **Nick Perry** forced a fumble on a sack of Schaub that was recovered by LB/DE **Mike Neal** and returned to the Oakland 39-yard line. The second came early in the third quarter when S **Sean Richardson** forced RB Kory Sheets to fumble and it was recovered by S **Chris Banjo** at the Green Bay 43-yard line.

SAVE THE DATE

Important dates to remember (all times CDT):

- ► Tuesday, Aug. 26 Roster reduction to a maximum of 75 players by 3 p.m.
- ► Wednesday, Aug. 27 Final practice open to public, 10:30 a.m., Nitschke Field
- ► Thursday, Aug. 28 Preseason game vs. Kansas City Chiefs, 6 p.m., Lambeau Field (Bishop's Charities Game)
- ► Saturday, Aug. 30 Roster reduction to a maximum of 53 players by 3 p.m.
- ► Sunday, Aug. 31 After 11 a.m., clubs may establish a practice squad of 10 players
- ► Thursday, Sept. 4 Regular-season opener at Seattle Seahawks, 7:30 p.m.

THE DOPE SHEET

THE DOPE ON THIS WEEK'S OPPONENT:

Packers vs. Chiefs:

Regular season, all-time: 2-7-1

Preseason, all-time:

7-7-1

Postseason, all-time: 1-0
Streaks: The Chiefs have won six

of the last seven regular-season meetings.

Last meeting, regular season:

Dec. 18, 2011, at Arrowhead Stadium; Chiefs won, 19-14

Last meeting, preseason:

Aug. 29, 2013, at Arrowhead Stadium; Chiefs won, 30-8

COACHES CAPSULES

Mike McCarthy: 88-50-1, .637, (incl. 6-5 postseason); 9th NFL season Andy Reid: 151-108-1, .583 (incl. 10-10 postseason); 16th NFL sea-

son (2nd with Chiefs) **Head to Head:** McCarthy 3-1

vs. Opponent: McCarthy 1-1 vs. Chiefs; Reid 5-4 vs. Packers

MIKE McCARTHY...Is in his ninth year as the Packers' 14th head coach.

- ▶ Joined Vince Lombardi and Mike Holmgren as the only coaches to guide the Packers to a Super Bowl title with a win over Pittsburgh in Super Bowl XLV.
- ▶ Led the Packers to their fifth consecutive playoff appearance last season, joining New England as the only two NFL teams to do so over that span. Has also led the team to six playoff appearances in the last seven years (2007, 2009-13).
- ► Has guided the Packers to top-10 finishes in scoring each of the past seven seasons (2007-13), joining the Patriots as the only other team to accomplish the feat.
- ► His .637 winning percentage (including playoffs) ranks No. 4 among active NFL coaches (min. 60 games) entering the 2014 season.
- ► Was named Packers head coach on Jan. 12, 2006, his first headcoaching job after 13 years as an NFL assistant.

ANDY REID...Is in his second year as the Chiefs' 13th head coach.

- ► Led Kansas City to an 11-5 record and a playoff berth in his first season after inheriting a team that went 2-14 in 2012.
- ► Spent 14 seasons (1999-2012) as head coach of the Philadelphia Eagles, where he compiled the best win total (140) and playoff-victory total (10) in franchise history.
- ▶ During his time in Philadelphia, he was named NFL Coach of the Year three times, captured six division titles and earned five trips to the NFC Championship Game and one to the Super Bowl.
- ▶Prior to becoming the head coach in Philadelphia, he spent seven seasons (1992-98) on Green Bay's coaching staff.
- ► Also coached on the collegiate level at Brigham Young (1982), San Francisco State (1983-85), Northern Arizona (1986), Texas-El Paso (1987-88) and Missouri (1989-91).

THE PACKERS-CHIEFS SERIES

The first meeting between the teams came in January 1967 when the NFL champion Packers met the AFL champion Chiefs in the first-ever Super Bowl, won by the Packers, 35-10.

- ► Kansas City has had the upper hand in the series ever since. The Chiefs have the second-highest winning percentage against the Packers (7-2-1, .750) among NFL teams. Only the Dolphins (10-3-0, .769) have a better regular-season record against Green Bay.
- ► When the Packers visited Kansas City in 2007, it was their first trip to

that city since 1996, and they broke a five-game losing streak to the Chiefs by winning 33-22.

NOTABLE CONNECTIONS

Packers head coach Mike McCarthy began his NFL coaching career in Kansas City, first as quality control/offensive assistant (1993-94) and later as quarterbacks coach (1995-98)...Packers offensive coordinator Tom Clements served as the quarterbacks coach in Kansas City (2000) and also played quarterback for the Chiefs in 1980...Packers senior personnel executive Alonzo Highsmith's son, Alonzo, plays LB for Kansas City...Chiefs general manager John Dorsey served as Green Bay's director of college scouting from 2000-11 and as director-football operations in 2012. He also played for the Packers from 1984-88 and worked in scouting from 1991-98...Chiefs head coach Andy Reid was on Green Bay's coaching staff from 1992-98, serving as the tight ends/ asst. offensive line coach from 1992-96 and the quarterbacks coach from 1997-98...Chiefs offensive coordinator Doug Pederson is a former Packers QB who backed up Brett Favre from 1996-98 and 2001-04... Chiefs assistant secondary coach Al Harris played CB for the Packers for seven seasons (2003-09)...Chiefs strength and conditioning coach Barry Rubin spent 11 seasons (1995-2005) on Green Bay's coaching staff... Chiefs LB Frank Zombo signed with Green Bay as a non-drafted free agent in 2010 and played in 25 games with the Packers from 2010-12...Chiefs LS Thomas Gafford was with the Packers during 2006 training camp and the 2008 offseason...Chiefs TE Demetrius Harris played basketball at the University of Wisconsin-Milwaukee...Chiefs spread game analyst/ special projects Brad Childress coached on the staff at the University of Wisconsin from 1991-98...Packers VP of football administration/ player finance Russ Ball began his NFL career with the Chiefs and went on to work 10 seasons there (1989-98), the first eight as an assistant strength and conditioning coach and the final two in football operations... Ball played center at Central Missouri St. when Chiefs defensive backs coach Emmitt Thomas was on the staff there...Thomas was Green Bay's defensive coordinator in 1999, when McCarthy was the QB coach for the Packers...Thomas also coached in Atlanta with Packers secondarycornerbacks coach Joe Whitt Jr. ... Chiefs director of player personnel Chris Ballard played for the University of Wisconsin...Chiefs director of pro scouting Will Lewis worked for the Packers as a pro scout (1997) and as assistant director of pro personnel (1998-99)...Chiefs QB Alex Smith played for the 49ers in 2005 when McCarthy was San Francisco's offensive coordinator...Packers tight ends coach Jerry Fontenot and Chiefs offensive line coach Andy Heck played on the offensive line together in Chicago from 1994-96...Packers assistant director of pro personnel Tim Terry (1999) and director of player development Rob Davis (1996) went to training camp as players with the Chiefs...Packers director of college scouting Brian Gutekunst worked for the Chiefs as a scouting assistant in 1998...Chiefs national scout Matt Donahoe was a summer scouting intern for the Packers in 2012...Chiefs player personnel assistant Dan Zegers graduated from St. Norbert College in De Pere, Wis., and worked for the Packers as an equipment assistant (2004-12) and scouting assistant during the NFL Draft (2008-13)...Packers WR Jordy Nelson played at Kansas State and is a native of Manhattan, Kan. ... Packers DT B.J. Raji played at Boston College with Chiefs college scouting coordinator Ryan Poles and area scout Trey Koziol.

LAST MEETING, PRESEASON

Aug. 29, 2013, at Arrowhead Stadium; Chiefs won 30-8

- ►CB **Tramon Williams** registered an interception on the Chiefs' first offensive play. The ensuing possession resulted in a field goal.
- ▶QB Vince Young started and played the majority of the game for the Packers, completing 14 of 30 passes for 144 yards and a passer rating of 61.0. He also recorded three rushes for 12 yards.



2014 OPPONENTS - STRENGTH OF SCHEDULE

► A closer look at the Packers' 2014 opponents:

		Last Overall	Last Lambeau Field
Home Games	'13 Record	Meeting/Result	Meeting/Result
Atlanta	4-12	12/8/13, W, 22-21	12/8/13, W, 22-21
Carolina	12-4	9/18/11, W, 30-23	11/30/08, L, 35-31
Chicago	8-8	12/29/13, W, 33-28	11/4/13, L, 27-20
Detroit	7-9	11/28/13, L, 40-10	10/6/13, W, 22-9
Minnesota	5-10-1	11/24/13, T, 26-26*	11/24/13, T, 26-26*
New England	12-4	12/19/10, L, 31-27	11/19/06, L, 35-0
New York Jets	8-8	10/31/10, W, 9-0	12/3/06, L, 38-10
Philadelphia	10-6	11/10/13, L, 27-13	11/10/13, L, 27-13
Totals	.66-61-1	(.520)	
* – overtime			

- Overtillie			
		Last Overall	Last Away Meeting
Road Games	'13 Record	Meeting/Result	Meeting/Result
Buffalo	6-10	9/19/10, W, 34-7	11/5/06, L, 24-10
Chicago	8-8	12/29/13, W, 33-28	12/29/13, W, 33-28
Detroit	7-9	11/28/13, L, 40-10	11/28/13, L, 40-10
Miami	8-8	10/17/10, L, 23-20*	10/22/06, W, 34-24
Minnesota	5-10-1	11/24/13, T, 26-26*	10/27/13, W, 44-31
New Orleans	11-5	9/30/12, W, 28-27	11/24/08, L, 51-29

9/24/12, L, 14-12

11/20/11, W, 35-26

9/24/12, L, 14-12

11/8/09, L, 38-28

Totals......62-65-1 (.488)

Tampa Bay 4-12

* - overtime

Overall 128-126-2 (.504)

A LOOK AT THE SCHEDULE

The Green Bay Packers' 94th NFL regular-season schedule is headlined by five prime-time games (subject to flexible scheduling), including opening the season on Thursday night in Seattle, marking the first time the Packers have faced the defending Super Bowl champions in Week 1.


- ► Green Bay's schedule includes five games against 2013 playoff teams, with three of those contests (Carolina, Philadelphia, New England) at Lambeau Field and two on the road (Seattle, New Orleans). All five playoff teams that the Packers play won at least 10 games last season, and four won their division.
- ► The Packers have three prime-time contests at home (vs. Minnesota on Thursday night in Week 5, vs. Chicago on Sunday night in Week 10 and vs. Atlanta on *Monday Night Football* in Week 14) and two on the road (Thursday night at Seattle in Week 1 and Sunday night at New Orleans in Week 8).
- ► The Packers' bye arrives in Week 9 for the first time since 2004.
- ▶ It is the second time in franchise history (1922) that Green Bay opens with three of their first four games on the road.
- ► Two of Green Bay's first five games are played on Thursday night, with the next seven taking place on Sunday, one on the following Monday, and three more on Sunday to close out the regular season.
- ► For the second year in a row and just the third time in nine seasons under Head Coach **Mike McCarthy** (2010), the Packers will open the season on the road. For the third straight season Green Bay will open against an NFC West team after facing San Francisco each of the last two years.
- ▶ Dating back to 2001, the Packers have always played against an NFC team in Week 1. The last AFC team Green Bay faced in Week 1 was the New York Jets, who will visit the Packers in Week 2 for the home opener.

- ► Following the home opener the Packers will go on the road to face two division opponents, Detroit and Chicago, before returning home to face Minnesota in a Thursday night divisional matchup. It will be the sixth time in the last seven seasons they have faced off in primetime.
- ► Green Bay will play two of the next three on the road prior to the Week 9 bye. The Packers travel to Miami for the third time in 23 years and first time since 2006, and to New Orleans in a game on Sunday night, marking the third primetime meeting between the two in the last four contests. Between the two road games, Carolina will travel to Lambeau Field for the first time since 2008.
- ► After the bye week, the Packers return to Sunday night to host the Bears, who they have beaten five of the last six times at home.
- ▶ Philadelphia comes to Lambeau for the second straight season, which is only the second time in the series that the two clubs have played at Green Bay in back-to-back seasons (1933-34).
- ► For the second consecutive season, Green Bay will play Minnesota in Week 12, traveling to face the Vikings in the first outdoor game (TCF Bank Stadium) between the two in Minnesota since they played at Metropolitan Stadium on Nov. 29, 1981.
- ► The last game in November brings New England to Lambeau Field for the first time since 2006 and only its third visit ever to the stadium (1979).
- ▶ December opens with a Monday night matchup at home versus Atlanta. It marks the 22nd straight season the Packers have appeared on *Monday Night Football*.
- ► The next two weeks include road games at Buffalo and Tampa Bay. It will be the Packers' first visit to Buffalo since 2006 and first trip to Tampa Bay in the month of December since 1999.
- ► Green Bay closes the regular season at Lambeau Field against Detroit for the fourth time under McCarthy (2007, 2008, 2011).

2013 Results REGULAR SEASON (8-7-1)

K	LUULAK SLASUN (8-7-1)	
Date	Opponent Re:	sult Att.
Sun., Sept. 8	at San Francisco 49ers L, 28	3-34 (69,732)
Sun., Sept. 15	WASHINGTON REDSKINSW, 38	3-20 (78,020)
Sun., Sept. 22	at Cincinnati Bengals	0-34 (64,633)
Sun., Sept. 29	Open Date	
Sun., Oct. 6	DETROIT LIONS (Gold Pkg.)W, 2	22-9 (78,200)
Sun., Oct. 13	at Baltimore RavensW, 19	9-17 (71,319)
Sun., Oct. 20	CLEVELAND BROWNS	1-13 (77,804)
Sun., Oct. 27	at Minnesota VikingsW, 44	4-31 (64,134)
Mon., Nov. 4	CHICAGO BEARSL, 20)-27 (78,122)
Sun., Nov. 10	PHILADELPHIA EAGLES (Gold Pkg.) L, 13	3-27 (78,011)
Sun., Nov. 17	at New York GiantsL, 13	3-27 (79,114)
Sun., Nov. 24	MINNESOTA VIKINGS	3-26 (77,871)
Thu., Nov. 28	at Detroit Lions	0-40 (64,934)
Sun., Dec. 8	ATLANTA FALCONS	2-21 (77,550)
Sun., Dec. 15	at Dallas Cowboys	7-36 (91,054)
Sun., Dec. 22	PITTSBURGH STEELERSL, 3°	1-38 (77,999)
Sun., Dec. 29	at Chicago Bears	3-28 (62,708)
	POSTSEASON (0-1)	
Data	Ouncount	

<u>Date</u>	Opponent	Result	Att.
Sun., Jan. 5	SAN FRANCISCO 49ERS (Wild Card).	. L, 20-23	(77,525)



A HISTORY OF SUCCESS

In 2013, the Packers won the NFC North title to secure their 29th postseason berth in the history of the franchise, third most in league annals:

<u>Team</u>	Postseason Appearances
1. N.Y. Giants	31
2. Dallas	30
3. Green Bay	29

► Last season's Wild Card contest against the 49ers marked Green Bay's 49th postseason game. That moved the Packers into sole possession of the No. 3 spot in NFL history:

<u>Team</u>	Postseason Games
1. Dallas	58
2. Pittsburgh	54
3. Green Bay	49
4. N.Y. Giants	48

► The Packers have a 30-19 all-time record in the postseason, a .612 winning percentage that is currently **No. 2 in the NFL**:

<u>Team</u>	Postseason Winning Pct.
1. Baltimore	.667 (14-7)
2. Green Bay	.612 (30-19)
3. Pittsburgh	.611 (33-21)
4. San Francisco	.600 (30-20)
5t. New England, Oakland	.595 (25-18)

► Green Bay has made the postseason each of the last five seasons, joining New England as the only team in the league to accomplish that feat each year from 2009-13. The streak of five consecutive postseason appearances ranks No. 2 in team history:

<u>Seasons</u>	Consecutive Playoff Berths
1. 1993-98	6
2. 2009-13	5
3. 2001-04	4

- ► With eight wins last season, the Packers enter the 2014 season just two victories shy of becoming the second NFL franchise to win 700 regular-season games.
- ► A look at the top regular-season win totals in league history:

<u>Team</u>	Regular-Season Wins
1. Chicago	730
2. Green Bay	698
3. N.Y. Giants	661
4. Pittsburgh	569
5. Washington	565

RACKING UP YARDS

Green Bay posted 580 yards of total offense in Week 2 of the 2013 season against the Redskins, the second-best performance in team history behind only a 628-yard effort at Philadelphia on Nov. 11, 1962.

►The Packers generated 6,404 yards of total offense last season, an average of 400.3 yards per game that ranked No. 3 in the NFL:

<u>Team</u>	Yards Per Game
1. Denver	457.3
2. Philadelphia	417.3
3. Green Bay	400.3
4. New Orleans	399.4
5. San Diego	393.3

► The Packers' 6,404 yards of offense in 2013 were the second most in franchise history, just 78 yards shy of the franchise record. A look at the top single-season yardage totals in team annals, with four of the top six coming under the direction of Head Coach **Mike McCarthy**:

<u>Season</u>	Total Net Yards
1. 2011	6,482
2. 2013	6,404
3. 2004	6,357
4. 1983	6,172
5. 2009	6,065
6. 2007	5,931

► Green Bay averaged 266.8 passing yards per game in 2013, good for No. 6 in the league:

<u>Team</u>	Passing Yards Per Game
1. Denver	340.3
2. New Orleans	307.4
3. Detroit	280.1
4. San Diego	270.5
5. Chicago	267.6
6. Green Bay	266.8
o. Green Bay	∠00.8

- ► Combined with a ground game that ranked No. 7 in the NFL, the Packers were one of only three teams in the NFL (Philadelphia and New England) that ranked in the top 10 in both passing and rushing offense.
- ► For Green Bay, it marked the first time since 2004 (No. 3 passing/No. 10 rushing) that it finished in the top 10 in the league in both categories.
- ► The Packers have now finished in the top 10 in total offense in seven of the last eight seasons:

<u>Season</u>	Yards Per Game/Ranking
2006	341.1 (9th)
2007	370.7 (2nd)
2008	351.1 (8th)
2009	379.1 (6th)
2010	358.1 (9th)
2011	405.1 (3rd)
2012	359.4 (13th)
2013	400.3 (3rd)





GETTING IT DONE ON THE GROUND

The Packers posted 196 rushing yards vs. Minnesota in Week 12 last year, their fifth 180-yard rushing game this season.

► Five of the Packers' top six rushing performances since 2009 came in the last 13 games of 2013:

<u>Opponent</u>	Rushing Yards
1. at Cleveland, 10/25/09	202
2. vs. Chicago, 11/4/13	199
3. vs. Minnesota, 11/24/13	196
4t. at Cincinnati, 9/22/13	182
4t. at Minnesota, 10/27/13	182
6. vs. Detroit, 10/6/13	180

► Green Bay's five 180-yard rushing games in 2013 were the most by the Packers since they posted eight in 2003. The Packers were **tied for No.**1 in the NFL in 180-yard rushing games last season:

<u>Team</u>	180-Yard Rushing Games
1t. Green Bay	5
1t. Buffalo	5
1t. Philadelphia	5
1t. Washington	5
5t. N.Y. Jets	4
5t. San Francisco	4

► The Packers rushed for 2,136 yards on 459 carries (4.65 avg.) last season, a 133.5-yard average that ranked No. 7 in the NFL:

<u>Team</u>	Rushing Yards (Per Game)
1. Philadelphia	160.4
2. Buffalo	144.2
3. San Francisco	137.6
4. Seattle	136.8
5. Washington	135.3
6. N.Y. Jets	134.9
7. Green Bay	133.5
8. Minnesota	130.1
9. New England	129.1
10. Kansas City	128.5

- ► For Green Bay, it marked its best finish in the league rankings since it checked in at No. 3 in the league in 2003 (159.9 yards per game).
- ► The Packers' average of 133.5 rushing yards per contest was the sixthbest mark posted by the club since the 1970 AFL-NFL merger:

<u>Season</u>	Rushing Yards (Per Game)
1. 2003	159.9
2. 1971	159.2
3. 1972	151.9
4. 1973	140.9
5. 1985	138.0
6. 2013	133.5

► Green Bay ranked **No. 4 in the NFL** in 2013 with an average of 4.65 yards per carry:

<u>Team</u>	Rushing Avg.
 Philadelphia 	5.13
2. Minnesota	4.92
3. Washington	4.78
4. Green Bay	4.65
5. Kansas City	4.65

- ►The last time Green Bay finished in the top five in the league in yards per carry was in 2003, when it ranked No. 2 in the NFL with a 5.05-yard average.
- ►The Packers were tied for No. 9 in the NFL last season in the category of runs of 10-plus yards:

<u>Team</u>	10-Yard Runs
1. Philadelphia	74
2. Seattle	71
3. San Francisco	68
4. Washington	61
5t. Kansas City, Minnesota	59
7. Chicago	58
8. Buffalo	56
9t. Green Bay , Carolina	54


100-YARD CLUB

After not having a 100-yard rusher over a 44-game span in the regular season (Week 6, 2010-Week 1, 2013), the Packers had a running back eclipse the 100-yard mark in six of their last 15 games this season.

►With the six 100-yard rushers on the season, Green Bay was **tied for** No. 2 in the NFL:

<u>Team</u>	100-Yard Rushers (2013)
1. Philadelphia	7
2t. Green Bay, Minnesot	ta 6
Oakland, San Diego	
6t. Buffalo, Chicago, St. Lo	ouis 5

- ► For the Packers, it was the most 100-yard rushers in a season since they had six in 2007.
- ► With three different RBs recording 100-yard games during the 2013 season (Johnathan Franklin, Eddie Lacy, James Starks), the Packers tied the single-season franchise mark for the most 100-yard rushers in a season.
- ▶The only other seasons that saw Green Bay feature three different 100-yard rushers were 1961 (Paul Hornung, Tom Moore, Jim Taylor), 1979 (Steve Atkins, Terdell Middleton, Nate Simpson), 1985 (Jessie Clark, Gerry Ellis, Eddie Lee Ivery) and 2006 (Ahman Green, Noah Herron, Vernand Morency).
- ► According to the Elias Sports Bureau, the Packers became the first NFL team since the 1989 Washington Redskins (Gerald Riggs, Jamie Morris, Earnest Byner) to have three different running backs top the 100-yard mark in the first five games of a season.



COMEBACK PACK

In Green Bay's division-clinching win at Chicago in the regular season finale, the Packers overcame a 28-20 fourth-quarter deficit.

- ►For Green Bay, that was familiar territory in the final month of the season, with the comeback win over Chicago marking the third time in December that the Packers had come back to win after trailing by eight or more points in the second half.
- ▶In Green Bay's 22-21 victory vs. Atlanta in Week 15, it trailed 21-10 in the second half before shutting out the Falcons and scoring 12 points to pull out the win. In the Packers' 37-36 win at Dallas the next week, they matched the biggest comeback in franchise history after trailing by 23 points (26-3) in the second half.
- ► According to the Elias Sports Bureau, it marked the **first time in franchise history** that the Packers had won three games in a calendar month when they trailed by eight-plus points in the second half in each of those victories.
- ►According to Elias, the last NFL team to accomplish the feat in a calendar month was the Indianapolis Colts in December 1986.
- ► The Packers scored 83 second-half points in their last four games, No. 2 in the NFL over that span behind only Philadelphia (92).
- ►For the season, Green Bay scored 231 points in the second half, No. 4 in the NFL:

<u>Team</u>	Points (2nd Half)
1. Denver	318
2. New England	263
3. Philadelphia	232
4. Green Bay	231
5. Dallas	223

MAKING GAINS

Green Bay's offense was one of the best in the league when it came to generating big gains last season, with 76 plays of 20-plus yards (65 passes and 11 runs).

► In 2013, Green Bay ranked **No. 3 in the league** as far as total plays of 20-plus yards:

<u>Team</u> 1. Philadelphia	Plays of 20-Plus Yards 99
2. Denver	77
3. Green Bay	76
4. New Orleans	74
5t. Detroit, Minnesota	70

► The Packers ranked **No. 4 in the NFL** last season with their 65 pass plays of 20-plus yards:

<u>Team</u>	Pass Plays of 20-Plus Yards
1. Philadelphia	80
2. Denver	68
3. New Orleans	67
4. Green Bay	65
5. Detroit	62

►The big plays helped the Packers average 5.96 yards per play on the season, which ranked No. 4 in the NFL:

<u>Team</u>	Yards Per Play (2013)
1. Philadelphia	6.33
2. Denver	6.33
3. Chicago	6.03
4. Green Bay	5.96
5. San Diego	5.94

► The Packers have finished in the top 10 in yards per play in five of eight seasons under Head Coach **Mike McCarthy**:

<u>Season</u>	Yards Per Play/Ranking
2006	5.03 (19th)
2007	6.02 (2nd)
2008	5.55 (11th)
2009	5.82 (9th)
2010	5.73 (6th)
2011	6.56 (2nd)
2012	5.58 (14th)
2013	5.96 (4th)

FEWER FLAGS ON THE FIELD


After committing 28 penalties over a three-game stretch (Weeks 5-7) in 2013, the Packers were flagged for 45 penalties over their final 10 contests, highlighted by a zero-penalty outing vs. Chicago in Week 9.

- ► The Packers' average of 4.50 penalties per game since Week 8 ranked tied for No. 3 in the NFL over that span behind only New England (4.00) and Indianapolis (4.22).
- ► Green Bay ranked No. 8 in the NFL in penalties last season:

<u>Team</u>	Penalties (2013)
1. Indianapolis	66
2. New England	69
3t. Miami, Minnesota	70
5t. Carolina, Pittsburgh	80
7. Chicago	85
8. Green Bay	86
9t. Atlanta, N.Y. Giants	91

- ► For the Packers, it marked the third time in the last four seasons that they finished in the top 10 in the league in the category (tied for first in 2011, tied for third in 2010).
- ► The Packers set a 16-game franchise record in 2011 with 76 accepted penalties. The top two 16-game marks in team annals have come under Head Coach Mike McCarthy (78 in 2010).
- ► Green Bay ranks No. 5 in the NFL in penalties since 2010:

<u>Team</u>	<u>Penalties</u>
1. Atlanta	297
2. Miami	309
3. Indianapolis	315
4. New England	336
5. Green Bay	343



YAC FOR THE PACK

In QB **Aaron Rodgers'** franchise-record-tying 480-yard passing day against the Redskins at Lambeau Field last season, 295 of those yards came after the catch.

- ► According to STATS LLC, it was the most yards after catch registered in a game by an NFL team since STATS began recording the statistic in 1993
- ► A look at the top five single-game performances when it comes to yards after the catch in the NFL since 1993:

<u>Team</u>	Yards After Catch
1. Green Bay, vs. Was. (9/15/13)	295
2. New Orleans, at Dal. (12/23/12)	281
3. Pittsburgh, vs. Den. (11/5/06)	273
4. Minnesota, vs. Ari. (11/7/10)	271
5t. Denver, vs. Bal. (9/15/13)	270
5t. Detroit, at Phi. (9/23/07)	270

► Three of the top five single-game performances by the Packers since 1992 (according to STATS) have come in the last five seasons:

Opponent	Yards After Catch
1. vs. Washington, 9/15/13	295
2. at Minnesota, 10/5/09	262
3. vs. Miami, 9/11/94	228
4t. vs. Tampa Bay, 9/25/94	226
4t. vs. Detroit, 1/1/12	226

► Green Bay ranked No. 4 in the league in yards after the catch last season and is No. 3 in the category since 2008:

<u>Team</u>	Yards After Catch (2013)
1. Denver	2,750
2. New Orleans	2,576
3. Detroit	2,392
4. Green Bay	2,344
5. Atlanta	2,298

<u>Team</u>	Yards After Catch (Since 2008)
1. New Orleans	14,026
2. New England	13,688
3. Green Bay	12,909
4. San Diego	12,776
5. Dallas	12,771

► A look at the Packers' YAC totals each season since 2008 and where that ranked in the NFL. It includes five straight top-six finishes:

<u>Season</u>	Yards (Game) /Ranking
2008	103.5 (14th)
2009	136.9 (6th)
2010	133.3 (5th)
2011	150.6 (3rd)
2012	136.1 (4th)
2013	146.5 (4th)

HITTING TRIPLE DIGITS

In the first weeks of the 2013 season, the Packers had two receivers record at least 100 yards receiving in each game.

- ▶It marked the **first time in franchise history** that the Packers had a pair of 100-yard receivers in back-to-back games.
- ► With 11 100-yard receivers this season, the Packers were tied for No.3 in the league in the category:

<u>Team</u>	100-Yard Receivers (2013)
1t. New England, Denver	13
3t. Green Bay, Chicago	11
5t. Cleveland, New Orleans	10

- ► Since 2008, the Packers have had a 100-yard receiver 54 times, with eight in 2008, nine in 2009, 10 in 2010, nine in 2011 and seven in 2012.
- ►The Packers are tied for No. 2 in the NFL in 100-yard receivers since 2008:

Team 1. New England	100-Yard Receivers (2008-13) 68
2t. Green Bay	54
2t. New Orleans	54
4. Atlanta	51
5t. Dallas, Houston	49

► With WR Jordy Nelson's 161-yard game in Week 17 at Chicago, the Packers tied the franchise record for the most 100-yard games by the team in a season:

<u>Season</u>	100-Yard Receivers
1t. 2013 , 1995	11
3. 2010	10
4t. Six seasons	9

- ►In Week 7 vs. Cleveland, WR Jarrett Boykin became the fourth Green Bay wide receiver to post a 100-yard receiving game during the 2013 season.
- ► With four different WRs posting 100-yard games in 2013, the Packers tied the single-season franchise record set in 2012.
- ►The Packers' wide receivers accounted for 3,319 yards, an average of 207.4 yards per game that ranked No. 2 in the NFL as season ago behind only Denver (231.0 yards per game).
- ► A look at where Green Bay's yardage total last season from its widereceiver group ranked in franchise history:

Season Receiving Yards (WRs)		Receiving Yards (WRs)
	1. 2011	3,667 (229.2)
	2. 2013	3,319 (207.4)
	3. 2004	3,215 (200.9)



FIRST THINGS FIRST

Green Bay posted 351 first downs during the 2013 season, which ranked No. 6 in the NFL:

<u>Team</u>	Total First Downs (2013)
1. Denver	435
2. New England	378
3. San Diego	373
4. New Orleans	359
Philadelphia	355
6. Green Bay	351

▶ Of the Packers' 351 first downs last season, 119 came on the ground, which ranked **No. 3 in the NFL**:

<u>Team</u>	Rushing First Downs (2013)	
1. Philadelphia	133	
2. Carolina	122	
3. Green Bay	119	

- ► Green Bay has finished in the top 10 in the league in total first downs each of the last three seasons, checking in at No. 5 in the NFL in 2011 with 353 and tied for No. 7 in 2012 with 341.
- ► The Packers' 351 first downs last season were the third most by the team in franchise history. Three of the top five seasons have come under Head Coach Mike McCarthy:

<u>Season</u>	<u>First Downs</u>
1. 2004	354
2. 2011	353
3. 2013	351
4. 1989	342
5. 2012	341

BALL CONTROL

The Packers posted 26 drives of five-plus minutes last season, which was **tied for No. 4 in the NFL**. It was the most by Green Bay since it posted 30 in 2010:

<u>Team</u>	5-Minute Drives
1. San Diego	31
2. Carolina	30
3. New Orleans	28
4t. Green Bay , Chicago, Atlanta	26

► The Packers scored on 19 of those drives, which **tied for No. 4** in the league last season:

<u>Team</u>	5-Minute Scoring Drives
1t. New Orleans, San Diego	24
3. Carolina	22
4t. Green Bay, N.Y. Jets	19

►The Packers posted 32 drives of 10 or more plays, which ranked No. 5 in the league last season:

<u>Team</u>	10-Play Drives
1. San Diego	39
2t. Atlanta, Indianapolis	35
4. Washington	33
5. Green Bay	32

- ► The 32 drives of 10-plus plays in 2013 were the most by Green Bay since it registered 33 drives in 2005.
- ► The Packers had an 18-play TD drive in their Week 14 win over Atlanta, their longest TD drive in terms of plays since a 19-play drive vs. Chicago on Sept. 19, 2004.

GOING OVER 50

In the Week 5 win vs. Detroit, WR **Randall Cobb** recorded a 67-yard run in the third quarter, the longest by a Packer since RB Brandon Jackson's 71-yard run at Washington on Oct. 10, 2010.

- ► For the Packers, it marked the second straight game that they had a run of 50-plus yards. In the Week 3 contest at Cincinnati, RB **Johnathan Franklin** registered a 51-yard run in the third quarter, which at the time was the longest by a Green Bay rookie since RB Samkon Gado's 64-yard TD run vs. Detroit on Dec. 11, 2005.
- ► With Cobb's 67-yard run in Week 5 against the Lions, it marked the first time since 2001 that the Packers posted a run of 50-plus yards in back-to-back games in the same season.
- ►In 2001, RB Ahman Green registered a 61-yard run at Minnesota in Week 6 and then followed that up with a 63-yard TD run in the Packers' next game vs. Tampa Bay in Week 8.
- ►RB **Eddie Lacy** recorded the team's third run of 50-plus yards with a 56-yard gain vs. Chicago in Week 9 of the 2013 season.
- ► Lacy registered the Packers' fourth 50-yarder of the season with a 60-yard pickup at Dallas in Week 15. It was the longest run by a Green Bay rookie since Gado's 64-yard TD run in 2005.
- ► The Packers were **tied for No. 1 in the NFL** with four runs of 50-plus yards last season:

<u>Team</u>	50-Yard Runs
1t. Green Bay	4
1t. Buffalo	4
1t. Minnesota	4
4t. Chicago	3
4t. Oakland	3
4t. Philadelphia	3
4t. St. Louis	3

► Green Bay's four runs of 50-plus yards in 2013 were the most in a season since the team posted four 50-yarders in 2003. That season, RB Ahman Green posted TD runs of 98, 65 and 60 yards and RB Najeh Davenport added a 76-yard TD run.



DIVISIONAL DRIVE

The Packers have a 35-12-1 (.740) overall regular-season record against NFC North opponents under Head Coach **Mike McCarthy**, a divisional mark that ranks **No. 2 in the NFL** since 2006:

Team	<u>Div. W-L Record</u>	<u>Pct.</u>
1. New England	38-10-0	.792
2. Green Bay	35-12-1	.740
3t. Indianapolis	34-14-0	.708
3t. San Diego	34-14-0	.708
5. Pittsburgh	32-16-0	.667

- ▶In the Packers' 48 divisional games under McCarthy, they registered a plus-27 turnover differential and outscored their opponents 1,232 to 918. Green Bay has held NFC North foes to 20 points or less in 27 of those contests and to 10 points or less in 12 of the games.
- ► The Packers have won 19 of 24 NFC North games with one tie at home under McCarthy, which ranks **No. 3 in the NFL** since 2006:

<u>Team</u>	Home Div. Record	Pct.
1. New England	21-3-0	.875
2. Indianapolis	20-4-0	.833
3. Green Bay	19-4-1	.813

- ▶Green Bay had won 10 straight home games against divisional foes before losing to Chicago at Lambeau Field last season in Week 9.
- ► Green Bay's 37-34 loss at Minnesota in Week 17 of the 2012 season snapped the Packers' 12-game winning streak in regular-season NFC North games, which was the longest divisional winning streak in team history since the league went to a divisional format in 1967:

<u>Seasons</u>	Divisional Winning Streak	
1. 2010-2012	12	
2t. 1996-97, 2001-02	8	
4. 1997-98	7	

►The Packers have won 16 of 24 NFC North games on the road under McCarthy, which is tied for the No. 4 road divisional mark in the NFL since 2006:

<u>Team</u>	Road Div. Record	Pct.
1t. New England, Phila	delphia 17-7	.739
San Diego		
4. Green Bay, N.Y. G	iants 16-8	.667

- ▶The Packers finished with a 3-2-1 record in NFC North contests last season. Green Bay has posted a winning record in divisional games in every season under McCarthy (2006-13). The only other team in the league to accomplish that feat each of the past eight seasons was the New England Patriots.
- ► The streak of eight straight seasons with a winning record in divisional games is also a franchise record, topping the previous mark of five straight from 2000-04.

SEEING A RETURN

In the Packers' win at Minnesota in Week 8 of the 2013 season, rookie CB **Micah Hyde** returned a punt 93 yards for a TD, becoming the eighth player in franchise history to post a punt return of 90-plus yards for a score.

► Hyde's return against the Vikings tied for the fourth-longest punt return in team annals:

<u>Player</u>	Longest Punt Return
1. Steve Odom, 11/10/74	95t
2t. Mark Lee, 11/8/81	94t
2t. Tramon Williams, 11/18/07	94t
4t. Micah Hyde, 10/27/13	93t
4t. Veryl Switzer, 11/7/54	93t

► Hyde had 24 punt returns last season for 296 yards, a 12.3-yard average that ranked No. 5 in the NFL and No. 1 among rookies:

<u>Player</u>	Punt Return Avg.
1. Tandon Doss, BAL	15.6
2. Marcus Sherels, MIN	15.2
3. Dwayne Harris, DAL	12.8
4. Antonio Brown, PIT	12.8
5. Micah Hyde, GB	12.3

► Hyde's 296 yards on punt returns in 2013 are the **second most in franchise history by a Green Bay rookie** behind only Veryl Switzer's 306 in 1954.

STARTING FAST

In the Packers' loss to the Bears in Week 9 last year, the offense drove 68 yards on eight plays on its opening series on the way to a 30-yard field goal from K Mason Crosby.

- ► For the Packers, it marked the fifth straight game that they scored points on their opening possession of the game (three field goals, two TDs). That was the longest streak for Green Bay since it scored on the opening drive in five straight games in 2011 (Weeks 7, 9-12).
- ► The Packers scored 36 points last season on their opening possessions, which tied for No. 8 in the NFL:

<u>Team</u>	Points On First Possession
1. Denver	62
2. Dallas	47
3. Tennessee	44
4. Oakland	41
5t. Atlanta, Cincinnati	38
7. San Diego	37
8t. Green Bay , San Fra	ancisco 36

- ► With their 36 points last season, the Packers easily eclipsed their scoring output on opening drives in 2012. Green Bay was tied for No. 25 in the NFL in 2012 with 21 points on opening possessions.
- ► Green Bay's 18-play TD drive on its opening possession vs. Atlanta was the longest TD drive by an NFL team on its first possession since Houston recorded a 19-play TD drive vs. Pittsburgh on Oct. 2, 2011.



PUT IT ON THE BOARD

The Packers scored 417 points last season, a 26.1-point average that was tied for No. 8 in the NFL:

<u>Team</u>	Points/Game (2013)
1. Denver	37.9 (606)
2. Chicago	27.8 (445)
3. New England	27.8 (444)
4. Philadelphia	27.6 (442)
5. Dallas	27.4 (439)
6t. Cincinnati, Kansas City	26.9 (430)
8t. Green Bay, Seattle	26.1 (417)
10. New Orleans	25.9 (414)

- ► For the Packers, it was their third straight 400-point season and their sixth in the last seven seasons.
- ▶It marked the seventh consecutive campaign (2007-13) that Green Bay finished in the top 10 in the league in scoring. The Packers are joined by New England as the only teams to accomplish that feat over the past seven seasons. Green Bay ranks No. 3 in the league in scoring over that span:

<u>Team</u>	Points/Game (Since 2007)
1. New England	30.9
2. New Orleans	28.2
3. Green Bay	27.8

► A look at Green Bay's scoring average and its league ranking each season since 2006:

<u>Season</u>	Points Per Game/Ranking
2006	18.8 (22nd)
2007	27.2 (4th)
2008	26.2 (5th)
2009	28.8 (3rd)
2010	24.3 (10th)
2011	35.0 (1st)
2012	27.1 (5th)
2013	26.1 (t-8th)

- ►The Packers' scoring average of 31.0 points per game from 2011-12 was the best in franchise history over a two-year span, besting the previous mark of 29.6 from 2010-11 and 28.8 from 1961-62.
- ► Green Bay scored on 76 of 186 offensive drives last season, a 40.9 percent scoring efficiency that ranked **No. 3 in the league:**

<u>Team</u>	Scoring Efficiency (2013)
1. Denver	47.5 (96-202)
2. San Diego	44.9 (75-167)
3. Green Bay	40.9 (76-186)
4. New England	40.8 (82-201)
5. Seattle	40.7 (74-182)

►The Packers scored TDs on 23.1 percent of their possessions (43 of 186) in 2013, which ranked No. 8 in the NFL.

PROLIFIC PACKERS

Over the past four seasons, Green Bay has been one of the most productive offenses in the NFL.

► A glance at where the Packers rank in several offensive categories since 2010:

<u>Team</u>	Points Per Game
1. New England	31.8
2. New Orleans	28.2
3. Green Bay	28.1

<u>Team</u>	30-Point Games
1. New England	40
2. New Orleans	30
3. Denver	29
4. Green Bay	28

<u>Team</u>	40-Point Games
1. New England	12
2. Green Bay	11
3. New Orleans	9

Total Touchdowns
240
217
215

<u>Team</u>	Passing Touchdowns
1. New Orleans	161
2. Green Bay	147
3. Denver	137

<u>Team</u>	Net Yards Per Game
1. New Orleans	412.5
2. New England	401.0
Philadelphia	390.0
4. Detroit	384.0
5. Green Bay	380.7

<u>Team</u>	Net Passing Yards/Game
1. New Orleans	307.9
2. Detroit	281.8
3. New England	276.3
4. Green Bay	271.3
5. Dallas	264.5

► A look at Green Bay's regular-season record **since 2006** by point total:

Points Scored	GB Record Since 2006
30-plus	48-5 (.906)
21-29	25-16-1 (.607)
11-20	6-15 (.286)
10 or less	3-9 (.250)

THE DOPE SHEET OF

PACKERS VS. CHIEFS - PRESEASON GAME 4

NOT IN A GIVING MOOD

Since 2009, Green Bay has turned the ball over 93 times, which ranks **No. 3 in the NFL** over that span:

<u>Team</u>	Total Giveaways Since 2009
1. New England	85
2. San Francisco	91
3. Green Bay	93
4. Atlanta	109
5. Baltimore	111

- ► Green Bay had 25 giveaways last season, which was tied for No. 15 in the league.
- ► The three best giveaway seasons in franchise history have come under Head Coach Mike McCarthy's direction:

<u>Season</u>	Total Giveaways
1. 2011	14
2t. 2009, 2012	16
4. 1972	19

► Green Bay has registered 26 zero-turnover games since 2009, which ranks No. 3 in the NFL over that span:

<u>Team</u>	Zero-Turnover Games Since 2009
1. New England	30
2. San Francisco	29
3. Green Bay	26
4. Baltimore	24
5t. Atlanta, Houston	19

- ► The Packers and 49ers are the only teams in the NFL to post at least four zero-turnover games each of the past five seasons (2009-13).
- ► Green Bay is 57-17-1 (.767) in the regular season under McCarthy when it doesn't have a giveaway or turns it over just once. A look at the Packers' record by the number of giveaways they have in a game since 2006:

GB Record Since 2006
30-5-1 (.847)
27-12 (.692)
20-15 (.571)
5-13 (.278)

► A look at Green Bay's giveaway totals each season since 2006 and where that ranked in the NFL:

Season	Giveaways/Ranking
2006	33 (26th)
2007	24 (t-7th)
2008	21 (t-8th)
2009	16 (1st)
2010	22 (10th)
2011	14 (2nd)
2012	16 (t-2nd)
2013	25 (t-15th)

OUTSIDE THE ZONE

Since 2011, Green Bay has scored 408 points outside the red zone, **No. 1** in the NFL over that span:

<u>Team</u>	Pts. Outside Red Zone (Since 2011)
1. Green Bay	408
2. New Orleans	406
3. Denver	388
4. Dallas	361
5. San Francisco	332

- ►The Packers scored 99 points outside the red zone last season, which ranked No. 15 in the league. Green Bay fell one point shy of its seventh straight 100-point season.
- ► The Packers were joined by the Dallas Cowboys as the **only two teams in the league** to score 100-plus points outside the red zone each season from 2007-12.
- ▶In 2012, the Packers ranked No. 1 in the league for the second straight season in scoring (155) and total TDs outside the red zone (17).
- ▶ By doing so in 2011 and 2012, the Packers became the **first NFL team** to register back-to-back 150-point seasons outside the red zone since the statistic began to be recorded by STATS LLC in 1995.
- ▶The Packers have finished in the top 10 in the league in scoring outside the red zone in five of the last seven seasons, checking in at No. 2 in 2007 (150 points), tied for No. 10 in 2008 (103 points) and No. 3 in 2009 (134 points). Green Bay was tied for No. 14 in the league in 2010 with 100 points outside the red zone.

RARE FEAT

The Packers took a different path to their third straight NFC North title with four different QBs starting at least one game for the team last season (Aaron Rodgers, Seneca Wallace, Scott Tolzien, Matt Flynn).

- ►According to the Elias Sports Bureau, it marked the first time a division winner had four different QBs start at least one game in that season since the 1987 Chicago Bears. That year, quarterbacks Jim McMahon, Mike Tomczak, Mike Hohensee (replacement games) and Steve Bradley (replacement game) all got the starting nod at least once for the Bears.
- ►The Packers became just the fourth division winner since the 1970 AFL-NFL merger to have four or more quarterbacks start a game in that season:

Division Champion	Starting QBs
1. Chicago, 1984	5
2t. Green Bay, 2013	4
2t. Chicago, 1985	4
2t. Chicago, 1987	4

► For Green Bay, it marked the first time since the 1970 merger that it had four different quarterbacks start a game in the same season. The previous high was three quarterbacks (several seasons).



SACKING PACK

In the win at Minnesota in Week 8 last year, Green Bay's defense recorded three sacks, the team's fifth straight game with at least three sacks.

- ► For the Packers, it marked the first time they had posted three-plus sacks in five consecutive games since the team did so in five straight contests to start the 2010 season.
- ► The Packers finished with 44 sacks in 2013, which was tied for No. 8 in the NFL:

<u>Team</u>	Sacks (2013)
1. Carolina	60
2. Buffalo	57
3. St. Louis	53
4. New Orleans	49
5. New England	48
6t. Arizona, Kansas City	47
8t. Green Bay, Seattle	44

- ► Green Bay has finished in the top 10 in the league in sacks in three of the last four seasons, checking in at No. 4 in 2012 (47 sacks) and tied for No. 2 in 2010 (47 sacks).
- ► The Packers' sack total in 2012 was tied for the fifth best in franchise history since team sacks began to be recorded in 1963:

<u>Season</u>	<u>Sacks</u>
1. 2001	52
2. 1998	50
3t. 1978, 1985	48
5t. 1966, 2010, 2012	47

► Since 2010, Green Bay has registered 167 sacks, which ranks **No. 2 in the NFL** over that span:

<u>Team</u>	Sacks (Since 2010)
1. St. Louis	187
2. Green Bay	167
3t. Cincinnati, Minnesota	166

► The Packers had 14 different players register at least one full sack last season, which was tied for No. 4 in the NFL:

<u>Team</u>	Players With A Full Sack
1t. Carolina Cleveland	16
3. New England	15
4t. Green Bay , Arizona, Oal	kland 14
San Diego	

► Green Bay had 15 different players record a sack in 2012, No. 2 in the NFL behind only Cleveland (16). The Packers' 2012 total tied the single-season franchise record and last season's mark is tied for No. 3:

<u>Season</u>	Packers With A Sack
1t. 1987, 2012	15
3t. 2003, 2009, 2010, 2013	14

SACKS FROM THE BACKS

With his 10-yard sack of QB Joe Flacco in Week 6 at Baltimore, CB **Micah Hyde** became the fourth Green Bay defensive back to register a sack during the 2013 season.

- ► With four different defensive backs recording at least one full sack last season, the Packers tied the single-season franchise record (since 1982) set in 1986, 2003, 2009 and 2012.
- ► Green Bay was **tied for No. 2 in the NFL** as far as defensive backs with at least one full sack last season:

<u>Team</u>	DBs/Full Sack
1. Oakland	5
2t. Green Bay, Carolina, San Diego	4
5t. Several teams	3

► Green Bay's defensive backs have generated 23.5 sacks since 2009, which ranks No. 4 in the NFL over that span:

<u>Team</u>	Sacks by DBs
1. N.Y. Jets	26.5
2. Oakland	26.0
3. New Orleans	24.0
4. Green Bay	23.5

RACKING UP TACKLES

With eight tackles against the Bears in Week 17 last season, LB **A.J. Hawk** moved into the No. 1 spot in franchise history for career tackles (since coaches began recording in 1975).

► Hawk led the team with 153 tackles (112 solo) in 2013, giving him 1,025 tackles (734 solo) for his career:

<u>Player</u> 1. A.J. Hawk, 2006-2013	Career Tackles 1,025
2. John Anderson, 1978-89	1,020
3. Nick Barnett, 2003-10	1,014
4. Johnnie Gray, 1975-83	1,001
5. Mike Douglass, 1978-85	967

- ► Hawk has posted 100-plus tackles in four consecutive seasons (2010-13) and in seven of his eight years in the NFL (2006-08, 2010-13).
- ► Hawk registered a career-high three sacks in the Week 6 win at Baltimore and finished the contest with five tackles for a loss. He posted a career-high five sacks on the season.
- ► Hawk was one of nine linebackers in the league to record three sacks in a game last season.
- ► Even more notable, Hawk became just the second Green Bay inside line-backer to record three sacks in a game since sacks became an official statistic in 1982.
- ► A look at the only two inside linebackers to ever register a three-sack game for the Packers (position based on the official gamebook):

Inside Linebacker	Sacks	
A.J. Hawk, at Bal., 10/13/13	3.0	
Bryce Paup, vs. TB, 9/15/91	3.0	

THE DOPE SHEET (YA)

PACKERS VS. CHIEFS - PRESEASON GAME 4

AT THE HELM

Having led Green Bay to the playoffs in five of his seven seasons as head coach, **Mike McCarthy** is joined by Vince Lombardi and Mike Holmgren as the only coaches to guide the Packers to a Super Bowl win with a victory over Pittsburgh in Super Bowl XLV.

- ► McCarthy joined Pittsburgh's Bill Cowher (2005) as the only Super Bowlwinning coaches to lead their respective teams to three road wins as the No. 6 seed in the postseason en route to a world title.
- ►Including playoffs, McCarthy has an 88-50-1 record since taking over as head coach in 2006, a .637 winning percentage that ranks No. 4 among current NFL head coaches (minimum 60 games):

<u>Coach</u> 1. Bill Belichick, CLE/NE	Winning Pct657 (218-114)
2. John Harbaugh, BAL 3. Sean Payton, NO	.651 (71-38) .648 (79-43)
4. Mike McCarthy, GB 5. Mike Tomlin, PIT	.637 (88-50-1) .633 (76-44)

► McCarthy coached in his 134th game in Week 13 at Detroit (including playoffs), moving him past Bart Starr for No. 2 in team history:

Coach	Overall Games
1. Curly Lambeau, 1921-49	339
2. Mike McCarthy, 2006-13	138
3. Bart Starr, 1975-83	133

► With a win at Minnesota in Week 8 last season, McCarthy moved ahead of Holmgren for the No. 3 spot in team history as far as overall victories:

Coach 1. Curly Lambeau, 1921-49 2. Vince Lombardi, 1959-67 3. Mike McCarthy, 2006-13	Overall Wins 212 98 88
4. Mike Holmgren, 1992-98	84
5. Mike Sherman, 2000-05	59

► McCarthy won his 75th career game (including playoffs) at Detroit in Week 11 of 2012, tying Kansas City's Andy Reid and New Orleans' Sean Payton for the fastest to 75 wins among active NFL head coaches. It is the third fastest in team history:

<u>Coach</u>	Games Needed For 75 Wins
1t. Mike McCarthy, GB	114
1t. Sean Payton, NO	114
1t. Andy Reid, PHI/KC	114
4. Mike Shanahan, OAK/DE	N/WAS 119
5. Tom Coughlin, JAX/NYG	140

Coach	Games Needed For 75 Wins
1. Vince Lombardi	102
2. Mike Holmgren	111
3. Mike McCarthy	114
4. Curly Lambeau	117

- ► McCarthy has guided the Packers to four seasons with 11-plus wins (2007, 2009, 2011-12). That is tied with Lombardi (1961-63, 1966) and Holmgren (1995-98) for the most by a coach in franchise history.
- ► Since McCarthy took over in 2006, the Packers rank No. 3 in the NFL in regular-season winning percentage:

<u>Team</u>	Winning Pct.
1. New England	.781 (100-28)
2. Indianapolis	.664 (85-43)
3. Green Bay	.645 (82-45-1)
4t. Baltimore	.625 (80-48)
4t. New Orleans	.625 (80-48)

WINNING WAYS

With a win in Week 15 at Chicago in 2012, Green Bay posted its fourth straight 10-win season, tying a franchise record that was done three other times in club annals (1929-32, 1995-98, 2001-04).

► A victory vs. Tennessee in Week 16 brought the Packers' win total to 47 from 2009-12, which ranks second in franchise history:

Seasons	Regular-Season Wins
1. 1995-98	48
2. 2009-12	47
3. 1994-97	46

- ► Green Bay and New England were the only two teams in the league to win at least 10 regular-season games each season from 2009-12.
- ► A look at the top regular-season win totals in the league since 2009:

<u>Team</u>	Regular-Season Wins (Since 2009)
1. New England	61
2t. Green Bay	55
2t. New Orleans	55
4. Baltimore	51
5. San Francisco	50

- ► The Packers are the only NFC team and one of two teams in the league (New England) to make the playoffs each of the past five seasons (2009-13).
- ► Including playoffs, the Packers have won 60 games since 2009, which is tied for No. 2 in the league over that span:

<u>Team</u>	Total Wins (Since 2009)
1. New England	65
2t. Green Bay	60
2t. New Orleans	60
4. Baltimore	58
5. San Francisco	55

► The Packers have a 36-13-1 record over their last 50 regular-season games, a .730 winning percentage that ranks **No. 3 in the NFL** behind only New England (39-11, .780) and San Francisco (37-12-1, .750).





DIFFERENTIAL MAKES A DIFFERENCE

Green Bay finished in the top 10 in the league in turnover differential in six consecutive seasons (2007-12), the only team in the NFL to accomplish that feat over that span. The Packers had a minus-3 turnover differential last season, which ranked No. 19 in the league.

► A look at where Green Bay ranks in the category since 2009:

<u>Team</u>	Turnover Margin (Since 2009)
1. New England	plus-85
2. Green Bay	plus-62
3. San Francisco	plus-57

- ► Green Bay has won or come out even in the turnover battle in 40 of its last 50 regular-season games.
- ► Green Bay ranked **No. 2 in the league** in 2011 with a plus-24 turnover differential, trailing only San Francisco (plus-28). That mark was tied for No. 2 in franchise history. Two of the top five ratios have come under Head Coach **Mike McCarthy**:

<u>Season</u>	<u>Turnover Margin</u>
1. 1943	plus-26
2t. 1941	plus-24
2t. 1965	plus-24
2t. 2009	plus-24
2t. 2011	plus-24

▶ During McCarthy's tenure, the Packers have a 58-7-1 (.886) regularseason record when they come out ahead in the game in turnover ratio:

Turnover Margin	GB Record Since 2006
minus-3 or worse	0-2 (.000)
minus-2	2-10 (.167)
minus-1	7-15 (.318)
even	15-11 (.577)
plus-1	27-4-1 (.859)
plus-2	14-1 (.933)
plus-3 or better	17-2 (.895)
1	

KEEPING THE CHAINS MOVING

After struggling on third down over a five-game stretch from Weeks 9-13 in 2013 (15 of 59, 25.4 percent), the Packers improved in that area over the last four contests.

►Green Bay converted 29 of its 60 opportunities (48.3 percent) on third down in its last four games of the 2013 season, which helped the Packers finish in the top 10 in the league in the category again this season:

<u>Team</u>	Third-Down Conversion Rate
1. San Diego	49.0
2. Denver	46.3
3. New Orleans	43.9
4. Carolina	43.8
5. Atlanta	43.0
6. Detroit	43.0
7. Chicago	42.1
8. Tennessee	41.4
9. Green Bay	41.2
10. Cincinnati	40.9

- ▶It was the seventh straight season (2007-13) that Green Bay's offense finished in the top 10 on third down, one of only two teams in the league to do so over that span (New Orleans).
- ► The Packers were at their best last season on third-and-short (less than 4 yards to go), checking in at No. 4 in the NFL:

<u>Team</u>	Third-and-Short (<4 Yards)
1t. Philadelphia, San Dieg	go 66.7
3. Denver	66.1
4. Green Bay	65.7

- ►The Packers converted at a 48.1-percent clip on third down in 2011, good for No. 3 in the NFL behind only New Orleans (56.7) and San Diego (48.8).
- ►Two of the top four seasons in team history since the 1970 AFL-NFL merger have come under Head Coach Mike McCarthy:

Season	Third-Down Conversion Rate
1. 1995	49.1
2. 2011	48.1
3. 2004	47.3
4. 2009	47.0

ADJUSTMENTS TO THE STAFF

In addition to making changes to the roster this past offseason, the Packers also made a few changes to the coaching staff.

- ▶Winston Moss, who is entering his ninth season on Green Bay's staff, served the past five seasons as assistant head coach/inside linebackers and will now coach both the inside and outside linebackers. He began his time in Green Bay as the linebackers coach in 2006 and served as assistant head coach/linebackers in 2007-08.
- ▶Scott McCurley will help Moss with the linebackers as he makes the move to assistant linebackers coach. The former University of Pittsburgh linebacker has been with the Packers since 2007 and served as the defensive quality control coach from 2009-13.
- ▶Alex Van Pelt made the move to quarterbacks coach after spending the last two seasons coaching the Packers' running backs. Prior to joining Green Bay, Van Pelt served as the quarterbacks coach for the Tampa Bay Buccaneers for two seasons (2010-11) and spent the previous four seasons (2006-09) with the Buffalo Bills as an offensive assistant.
- ▶ Former NFL fullback **Sam Gash** was hired as running backs coach. After his 12-year playing career, Gash spent two seasons as an assistant coach with the New York Jets and six seasons as an assistant with the Detroit Lions.
- ►After serving as a coaching administrator with the club for the past three years, **Jason Simmons** will be a defensive/special teams assistant. Longtime assistant and head coach **Ron Zook** will also help the special teams units as an assistant.
- ▶ John Rushing, who is entering his sixth season with the Packers, will be the defensive quality control coach, while Luke Getsy will serve as the offensive quality control coach after spending the past five years as a college assistant coach.
- ► Former Packers linebacker **Chris Gizzi** rejoins the organization as a strength and conditioning assistant.

KEEPING THEM OUT

Since defensive coordinator **Dom Capers** joined the staff in 2009, the Packers rank **No. 7 in the league** in scoring defense and **No. 9 in the NFL** in overall touchdowns allowed:

<u>Team</u>	Points Allowed/Game
1. San Francisco	17.5
2. Pittsburgh	18.3
3. Baltimore	18.7
4. Seattle	19.9
5. New England	20.1
6. Cincinnati	20.4
7. Green Bay	20.8

<u>Team</u>	Overall TDs Allowed
1. San Francisco	147
2. Baltimore	150
3. Pittsburgh	156
4. Seattle	173
5. Miami	176
6. Cincinnati	179
7. N.Y. Jets	186
8. New England	188
9. Green Bay	189

► Green Bay's defense has been stingy when it comes to rushing TDs given up, ranking tied for No. 4 in the NFL in that category since '09:

<u>Team</u>	Rushing TDs Allowed
1. San Francisco	42
2. Baltimore	45
3. Pittsburgh	46
4t. Green Bay , Minnesota	49

- ► The Packers allowed an average of 26.8 points per game last season, which was tied for No. 24 in the NFL.
- ► The Packers allowed 101 touchdowns from 2009-11, the **fewest** allowed by the team over a three-year span since Green Bay gave up 99 touchdowns from 2001-03.
- ► Green Bay ranked No. 11 in 2012 (21.0) and No. 19 in 2011 (22.4). That came on the heels of a 2010 Super Bowl campaign that saw Green Bay finish No. 2 in the NFL at 15.0 points per game, the team's best scoring-defense mark since its Super Bowl team of 1996 (13.1).
- ► It was the second consecutive top-10 finish in scoring defense for the Packers after they ranked No. 7 in the league in 2009 at 18.6 ppg.
- ► Green Bay is 56-9 (.862) under Head Coach **Mike McCarthy** when it allows 20 or fewer points and 74-21-1 (.776) when it allows less than 30 points. A look at the Packers' regular-season record **since 2006** by points allowed:

Points Allowed	GB Record Since 2006
10 or less	21-1 (.955)
11-20	35-8 (.814)
21-29	20-12-1 (.621)
30-plus	6-24 (.200)

HOME COOKING

The Packers have won 24 of their last 29 with one tie and 30 of their last 36 games with one tie at Lambeau Field in the regular season.

► Green Bay's .847 winning percentage (30-5-1) at home since Week 10 of 2009 ranks **No. 2 in the NFL** over that span:

<u>Team</u>	W-L Record	Pct.
1. New England	32-3-0	.914
2. Green Bay	30-5-1	.847
3. Baltimore	30-6-0	.833

► The Packers have averaged 30.5 points per game at home since 2009, No. 3 in the league over that span. Green Bay has posted 18 games of 30-plus points since '09 and nine 40-point games.

<u>Team</u>	Points Per Game/Home (Since 2009)
1. New England	32.2
2. New Orleans	31.8
3. Green Bay	30.5

▶ The defense has done its part as well at home since 2009, generating 86 turnovers at Lambeau Field. With Green Bay's offense posting only 41 giveaways over that span, the Packers have a plus-45 turnover ratio at home, which is **tied for No. 2 in the league** since '09.

<u>Team</u>	TO Differential/Home (Since 2009)	
1. San Francisco	plus-47	
2t. Green Bay	plus-45	
2t. New England	plus-45	

► With the 86 takeaways at home since 2009, the Packers are tied for No. 3 in the league in that category:

<u>Team</u>	Takeaways/Home (Since 2009)
1. Seattle	89
2. San Francisco	87
3t. Green Bay, Chic	cago, 86
New England	

- ▶ Green Bay has generated at least two takeaways in 25 of 40 home games since 2009. The Packers have a 23-2 mark (.920) in those games. The Packers have posted four or more takeaways at Lambeau Field in nine of those contests.
- ►The Packers' win over Tennessee in Week 16 of 2012 gave the team its third straight season with at least seven wins at home. It marked the second-longest streak in franchise history behind only a span of five straight seasons (1994-98) with seven or more victories at home.
- ► A look at the most home victories over a three-season span in franchise history:

<u>Seasons</u>	Home Wins
1t. 1995-97, 1996-98	23
3t. 1994-96, 2010-12	22
5t. 2000-02, 2009-11	21



POUNDING IT OUT

RB **Eddie Lacy** posted a career-high 150 rushing yards and a TD on 22 carries (6.8 avg.) in the Packers' loss to the Bears in Week 9 at Lambeau Field in 2013.

► Lacy's 150-yard effort was the second-best single-game rushing performance by a Green Bay rookie in franchise history, trailing only RB Samkon Gado's 171-yard game in 2005:

Rookie	Rushing Yards
1. Samkon Gado, vs. Det., 12/11/05	171
2. Eddie Lacy, vs. Chi., 11/4/13	150
3. John Brockington, at Min., 11/14/7	1 149

► Lacy finished with 1,178 rushing yards on the season, despite missing most of the Week 2 game vs. Washington and all of Week 3 at Cincinnati due to a concussion. He ranked No. 1 in the league among rookies and No. 8 among all players in rushing yards last season:

Rookie	Rushing Yards
1. Eddie Lacy, GB	1,178
2. Zac Stacy, STL	973
3. Le'Veon Bell, PIT	860

<u>Player</u>	Rushing Yards
1. LeSean McCoy, PHI	1,607
2. Matt Forté, CHI	1,339
3. Jamaal Charles, KC	1,287
4. Alfred Morris, WAS	1,275
5. Adrian Peterson, MIN	1,266
6. Marshawn Lynch, SEA	1,257
7. Ryan Mathews, SD	1,255
8. Eddie Lacy, GB	1,178
9. Frank Gore, SF	1,128
10. DeMarco Murray, DAL	1,124

► Lacy ranks No. 1 in franchise history for the most rushing yards in a season by a Green Bay rookie, No. 1 in attempts and tied for No. 1 in 100-yard games:

Rushing Yards
1,178
1,105
582

<u>Rookie</u>	Rushing Attempts	
1. Eddie Lacy, 2013	284	
2. John Brockington, 1971	216	
3. Samkon Gado, 2005	143	

<u>Rookie</u>	100-Yard Games
1t. Eddie Lacy, 2013	4
1t. John Brockington, 1971	4
3. Samkon Gado, 2005	3

► Lacy was tied for No. 5 in the NFL last season among all players and tied for No. 1 among rookies with the four 100-yard rushing games:

<u>Player</u>	100-Yard Games
1. LeSean McCoy, PHI	7
2. Ryan Mathews, SD	6
3t. Matt Forté, CHI	5
3t. Adrian Peterson, MIN	5
5t. Eddie Lacy, GB	4
5t. Jamaal Charles, KC	4
5t. Zac Stacy, STL	4

- ► With Lacy's five straight 80-yard games (Weeks 5-9) and RB Johnathan Franklin's 103-yard effort at Cincinnati in Week 3, the Packers had a rookie RB post at least 80 yards rushing in six consecutive games for the first time in franchise history. The previous record was three in 1971.
- ► Lacy rushed for 1,127 yards over the last 13 games in 2013, **No. 2 in the NFL** over that span:

<u>Player</u>	Rushing Yards (Weeks 5-17)
 LeSean McCoy, PHI 	1,139
2. Eddie Lacy, GB	1,127
3. Ryan Mathews, SD	1,029
4. Matt Forté, CHI	1,019
5. Jamaal Charles, KC	998

► Lacy had 11 rushing TDs last season, the most in franchise history by a rookie:

Rookie	Rushing TDs
1. Eddie Lacy, 2013	11
2. Samkon Gado, 2005	6
3t. Charles Goldenberg, 1933	5
3t. Gerry Ellis, 1980	5
3t. Brent Fullwood, 1987	5

► Lacy was the first Packer to post 10 or more rushing TDs in a season since RB Ryan Grant posted 11 in 2009. He ranked **No. 3 in the league** among all players last season with the 11 rushing TDs:

<u>Player</u>	Rushing TDs
1t. Jamaal Charles, KC	12
1t. Marshawn Lynch, SEA	12
3. Eddie Lacy, GB	11
4t. Knowshon Moreno, DEN	10
4t. Adrian Peterson, MIN	10

- ► Of Lacy's 11 rushing TDs, 10 came between Weeks 7-17, which ranked No. 1 in the league over that span.
- ▶ Lacy ranks No. 2 in team history for the most overall TDs by a rookie:

Rookie	Touchdowns
1. Billy Howton, 1952	13
2. Eddie Lacy, 2013	11
3. Max McGee, 1954	9

THE DOPE SHEET (1941)

PACKERS VS. CHIEFS - PRESEASON GAME 4

AMONG THE LEADERS

QB **Aaron Rodgers**, who was sidelined for seven games (Weeks 10-16) in 2013 with a fractured collarbone, returned to action in the regular-season finale at Chicago.

► Rodgers once again finished among the league leaders in several categories last season:

<u>Quarterback</u>	Passer Rating
1. Nick Foles, PHI	119.2
2. Peyton Manning, DEN	115.1
3. Josh McCown, CHI	109.0
4. Philip Rivers, SD	105.5
5. Aaron Rodgers, GB	104.9

<u>Quarterback</u>	Yards/Attempt
1. Nick Foles, PHI	9.12
2. Aaron Rodgers, GB	8.74
3. Peyton Manning, DEN	8.31
4. Russell Wilson, SEA	8.25
5. Philip Rivers, SD	8.23

<u>Quarterback</u>	Completion Pct.
1. Philip Rivers, SD	69.5
2. Drew Brees, NO	68.6
3. Peyton Manning, DEN	68.3
4. Matt Ryan, ATL	67.4
5. Aaron Rodgers, GB	66.6

Quarterback	Yards/Completion
1. Nick Foles, PHI	14.24
2. Colin Kaepernick, SF	13.16
3. Aaron Rodgers, GB	13.14
4. Russell Wilson, SEA	13.06
5. Case Keenum, HOU	12.85

- ▶ Rodgers led the league in passer rating (108.0) for the second consecutive season in 2012, becoming the first QB to do so since Peyton Manning led the NFL in the category in three straight seasons (2004-06).
- ► Rodgers' combined passer rating of 114.9 from 2011-12 was the best two-season passer rating in NFL history (min. 700 att.):

<u>Quarterback</u>	Passer Rating
1. Aaron Rodgers, GB, 2011-12	114.9
2. Peyton Manning, IND, 2004-05	113.0
3. Aaron Rodgers, 2010-11	112.1

► With 39 TD passes on the season in 2012, Rodgers has two of the top three single-season totals in franchise annals:

<u>Quarterback</u>	Passing TDs
1. Aaron Rodgers, 2011	45
2t. Aaron Rodgers, 2012	39
2t. Brett Favre, 1996	39

- ▶ Rodgers threw 25 TD passes in the first nine games in 2012, the second straight year he had thrown 25-plus TDs in the opening nine contests. He was the **first quarterback in NFL history** to post 25-plus TD passes in his team's first nine games in two different seasons (28 TD passes in 2011).
- ► The Packers have averaged 28.21 points per game in Rodgers' 87 career regular-season starts, No. 1 among QBs since 1950 (min. 50 starts):

Quarterback	Points Per Game
1. Aaron Rodgers, GB	28.21
2. Tom Brady, NE	27.99
3. Norm Van Brocklin, LA/PHI	27.14

► A look at where Rodgers ranks in several categories **since 2011** (min. 1,000 attempts):

Quarterback	Passer Rating
1. Aaron Rodgers, GB	112.7
2. Peyton Manning, DEN	110.8
3. Drew Brees, NO	103.8

<u>Quarterback</u>	Touchdowns
1. Drew Brees, NO	128
2. Aaron Rodgers, GB	101
3. Tom Brady, NE	98

Yards/Attempt
8.54
8.16
8.00

Quarterback	Completion Pct.
1. Peyton Manning, DEN	68.4
2. Drew Brees, NO	67.6
3. Aaron Rodgers, GB	67.5

Quarterback	TD/INT Ratio
1. Aaron Rodgers, GB	5.05 (101/20)
2. Peyton Manning, DEN	4.38 (92/21)
3. Tom Brady, NE	3.16 (98/31)

<u>Quarterback</u>	25-Yard Passes
1. Drew Brees, NO	130
2. Matthew Stafford, DET	107
3t. Aaron Rodgers, GB	101
3t. Eli Manning, NYG	101

<u>Quarterback</u>	Yards/Completion
1. Cam Newton, CAR	12.81
2. Eli Manning, NYG	12.74
3. Aaron Rodgers, GB	12.65



A RATINGS SUCCESS

Since taking over as the starter in 2008 (87 starts), **QB Aaron Rodgers** ranks **No. 2 in the NFL** in 100-plus passer rating games (min. 15 attempts) over that span:

Quarterback	100-Rating Games (Since '08)
1. Drew Brees, NO	52
2. Aaron Rodgers, GB	51
3. Philip Rivers, SD	46

► Rodgers' 43 games with a 100-plus rating in his first 75 career starts set an NFL record among QBs whose careers started since 1970:

Quarterback	100-Rating	g Games (First 75 Starts)
1. Aaron Rodgers,	GB	43
2. Tony Romo, DAL		40
3. Philip Rivers, SD		36

- ► Rodgers posted a 100-plus passer rating in 12 consecutive games (Games 1-12) in 2011, a streak that **topped the NFL single-season mark** of nine set by Colts QB Peyton Manning in 2004.
- ► A look at where Rodgers' ranks in the NFL **since 2011** (min. 15 att.):

<u>Quarterback</u>	100-rating games
1. Drew Brees, NO	28
2. Aaron Rodgers, GB	26
3. Tom Brady, NE	25

<u>Quarterback</u>	130-rating games
1. Aaron Rodgers, GB	11
2. Drew Brees, NO	9
3. Peyton Manning, DEN	8

PICKING UP YARDS

QB **Aaron Rodgers** once again found himself among the league leaders in yards per attempt, with his 8.74-yard average checking in at **No. 2 in the league last season**.

▶ Rodgers ranks No. 3 in the category in NFL history (min. 1,500 attempts):

Quarterback	Yards/Attempt (Career)
1. Otto Graham, CLE	8.63
2. Sid Luckman, CHI	8.42
3. Aaron Rodgers, GB	8.19

- ▶ Rodgers has finished in the top 10 in the category each season since he became the starter in 2008, the only quarterback in the league to do so over that span. Rodgers finished in the top five in every season but one (9th in 2008).
- ▶ Rodgers posted a career-best average of 9.25 yards per attempt in 2011, the fourth-best single-season mark by an NFL quarterback since the merger behind only Rams QB Kurt Warner (9.88 in 2000), Falcons QB Chris Chandler (9.65 in 1998) and Raiders QB Ken Stabler (9.41 in 1976).
- ► In 87 career starts, Rodgers has posted an average of 8.00 yards per attempt or better in 50 of those games (min. 15 attempts). The Packers have a 41-9 record (.820) in those contests.

TAKING HIS PLACE AMONG THE GAME'S BEST

Rodgers surpassed the 1,500-attempt plateau for his career in 2010, the benchmark to qualify for passer rating in the NFL record book.

► Rodgers has completed 1,945 of 2,955 passes (65.8 percent) in his career for 24,197 yards and 188 touchdowns with 52 interceptions for a 104.9 passer rating in the regular season, No. 1 in NFL history:

<u>Quarterback</u> 1. Aaron Rodgers, GB	Career Passer Rating 104.9
2. Peyton Manning, IND/DEN	97.2
3. Steve Young, TB/SF	96.8
4. Philip Rivers, SD	96.0
5. Tom Brady, NE	95.8

- ▶With his 104.9 passer rating this season, Rodgers became the first quarterback in NFL history to register five straight 100-plus passer rating seasons. 49ers QB Steve Young (1991-94) accomplished the feat in four consecutive seasons.
- ►With 4,295 passing yards in 2012, Rodgers brought his total in five seasons as a starter to 21,332. That ranked **No. 1 in NFL history** for the most passing yards by a QB in his first five seasons as a starter, topping the previous mark held by Peyton Manning (20,618, 1998-2002).
- ▶In 87 career regular-season starts, Rodgers has eclipsed the century mark in passer rating 51 times and recorded 32 games of 300-plus yards.
- ►Where Rodgers ranks among active NFL quarterbacks since he took over as the starter in 2008 (min. 1,000 attempts):

Quarterback 1. Drew Brees, NO 2. Philip Rivers, SD 3. Eli Manning, NYG 4. Aaron Rodgers, GB	Passing Yards 29,892 25,681 23,960 23,868
Quarterback 1. Drew Brees, NO 2. Aaron Rodgers, GB 3. Peyton Manning, IND/DEN	<u>Passing TDs</u> 229 187 185
Quarterback 1. Aaron Rodgers, GB 2. Peyton Manning, IND/DEN 3. Drew Brees, NO	Passer Rating 105.6 101.7 101.1
Quarterback 1. Aaron Rodgers, GB 2. Philip Rivers, SD 3. Drew Brees, NO	Yards/Attempt 8.24 8.13 7.90
Quarterback 1. Tom Brady, NE 2. Aaron Rodgers, GB 3. Alex Smith, SF/KC	INT Percentage 1.6 1.8 2.1
Quarterback 1. Drew Brees, NO 2. Aaron Rodgers, GB 3. Philip Rivers, SD	25-Yard Passes 234 211 201
Quarterback 1. Cam Newton, CAR 2. Michael Vick, PHI/NYJ 3. Aaron Rodgers, GB	Rushing Yards 2,032 1,998 1,515

TAKING CARE OF THE BALL

Since taking over as the starter in 2008, QB **Aaron Rodgers** has been one of the best in the league when it comes to limiting interceptions.

► Rodgers has thrown just 51 interceptions as a starter. His career INT percentage of 1.76 (52 INTs on 2,955 attempts) ranks **No. 1 in NFL history** (min. 1,500 attempts):

Quarterback	Career INT Pct.
1. Aaron Rodgers, GB	1.76
2. Tom Brady, NE	2.03
3. Neil O'Donnell, PIT/NYJ/CIN/TEN	2.11

▶ Rodgers also ranks **No. 1 in league annals** in career TD/INT ratio:

Quarterback	TD/INT Ratio
1. Aaron Rodgers, GB	3.62 (188/52)
2. Tom Brady, NE	2.68 (359/134)
3. Peyton Manning, IND/DEN	2.24 (491/219)

- ►At the time of Rodgers' 150th career TD pass (Week 7 in 2012), he had thrown just 42 career INTs. That easily bested Dolphins QB Dan Marino's **NFL record** of 69 INTs at the time of his 150th career TD pass.
- ► Rodgers holds two of the three lowest interception-percentage marks (min. 200 attempts) in a season in team history:

Quarterback	Season INT Pct.
1t. Aaron Rodgers, 2011	1.20 (6 INTs, 502 att.)
1t. Bart Starr, 1966	1.20 (3 INTs, 251 att.)
3. Aaron Rodgers, 2009	1.29 (7 INTs, 541 att.)

▶Rodgers leads the NFL with 47 zero-INT games (min. 15 att.) since 2008:

<u>Quarterback</u>	Zero-INT Games
1. Aaron Rodgers, GB	47
2. Tom Brady, NE	45
3. Joe Flacco, BAL	44

- ▶Rodgers saw his streak of 41 straight regular-season starts without a two-INT game come to an end in Week 3 last season, the longest streak by an NFL QB since the 1970 AFL-NFL merger. The previous record was 27 straight games by QB Neil O'Donnell from 1997-99.
- ►In Week 1 at San Francisco, Rodgers' streak of 159 consecutive passing attempts in the regular season without an interception came to an end. It is tied for the fourth-longest streak in team history.

HITTING HIS MARK

QB **Aaron Rodgers** completed 193 of 290 passes last season, a 66.55 completion percentage that ranked **No. 5 in the league**.

► Rodgers set a single-season franchise record with his 68.33 completion percentage (343-502) in 2011. He now holds the top two and four of the top five single-season marks in team annals:

<u>Quarterback</u>	Completion Pct.
1. Aaron Rodgers, 2011	68.33
2. Aaron Rodgers, 2012	67.21
3. Aaron Rodgers, 2013	66.55
4. Brett Favre, 2007	66.54
5. Aaron Rodgers, 2010	65.68

► Rodgers ranks **No. 3 in NFL history** in career completion percentage (min. 1,500 attempts), connecting on 1,945 of 2,955 attempts:

Quarterback	Career Completion Pct.
1. Chad Pennington, NYJ/MIA	66.05
2. Drew Brees, SD/NO	65.91
3. Aaron Rodgers, GB	65.82

► Rodgers finished the 2012 season with 371 completions, one shy of the single-season franchise mark:

<u>Quarterback</u>	Completions
1. Brett Favre, 2005	372
2. Aaron Rodgers, 2012	371
3. Brett Favre, 1994	363

▶ In 2013, at Cincinnati, Rodgers moved past Bart Starr (1,808) for No. 2 on the all-time franchise completions list behind only Brett Favre (5,377).

THIRD DOWN IS THE CHARM

In the Week 8 win at Minnesota in 2013, QB **Aaron Rodgers** posted a perfect 158.3 passer rating on third down for the third time in his career, connecting on all 10 of his passes for 172 yards and two TDs.

► A glance at where Rodgers ranks on third down in several categories since 2009 (min. 250 attempts):

Quarterback 1. Aaron Rodgers, GB 2. Drew Brees, NO 3. Tom Brady, NE	Passer Rating 110.8 103.8 102.1
Quarterback 1. Tom Brady, NE 2. Aaron Rodgers, GB 3. Ben Roethlisberger, PIT	TD/INT Ratio 5.89 (53/9) 4.27 (47/11) 3.08 (40/13)
Quarterback 1. Aaron Rodgers, GB 2. Philip Rivers, SD 3. Drew Brees, NO	<u>Yards/Attempt</u> 9.15 8.44 8.41
Quarterback1. Eli Manning, NYG2. Aaron Rodgers, GB3. Philip Rivers, SD	25-Yard Passes 63 59 58

- ► Rodgers completed 49 of 81 passes for 693 yards and four TDs with three INTs for an 89.2 passer rating on third down last season.
- ▶In 2012, Rodgers threw for 1,298 yards and nine TDs with one INT on 92-of-144 passing (63.9 percent) on third down. He ranked No. 1 in the league in third-down passer rating (110.8), No. 1 in yards per attempt (9.01) on third down and No. 2 in 25-yard passes (15) on third down.
- ▶In '09, Rodgers ranked No. 1 in the NFL with a 133.5 rating. No other quarterback in the league threw for as many yards (1,710) or touchdowns (14) on third down as Rodgers, and his passer rating was the best in the NFL since Kurt Warner's 137.3 rating in 1999 with St. Louis.
- ► In 87 career regular-season starts, Rodgers has posted a 100-plus passer rating on third down in 48 of those contests.



COOL UNDER FIRE

For just the third time as a starter and the first time since Dec. 27, 2009, vs. Seattle, QB **Aaron Rodgers** posted a perfect 158.3 passer rating against the blitz against the Vikings in Week 8 last season.

- ► Rodgers completed all five of his passes for 109 yards and a TD against the blitz (when a defender not lined up on the line of scrimmage rushes the QB, or more than four players rush the QB) for the perfect rating.
- ► A look at where Rodgers ranked in three categories against the blitz in **2012** (min. 60 attempts):

Quarterback 1. Robert Griffin III, WAS 2. Alex Smith, SF 3. Tom Brady, NE 4. Aaron Rodgers, GB	Passer Rating 142.9 127.4 119.5 117.4
Quarterback 1. Tom Brady, NE 2. Aaron Rodgers, GB 3t. Andy Dalton, CIN; Peyton Manni	Passing TDs 15 14 ng, DEN 11
Quarterback1. Robert Griffin III, WAS2. Aaron Rodgers, GB3. Alex Smith, SF	TD Percentage 12.9 11.0 10.3

- ►In 87 career starts, Rodgers has posted a 100-plus passer rating against the blitz 43 times (31-12 record in those games). That includes 23 games with a 125-plus rating.
- ►In nine games last season, Rodgers had a 90.4 rating against the blitz, connecting on 44 of 78 passes for 673 yards and five TDs with two INTs.
- ►A glance at where some of Rodgers' numbers against the blitz rank among active quarterbacks **since 2009** (according to STATS LLC, min. 300 attempts):

Quarterback 1. Aaron Rodgers, GB 2. Tom Brady, NE 3. Drew Brees, NO	Passer Rating 111.5 104.5 102.5
Quarterback 1. Aaron Rodgers, GB 2. Peyton Manning, IND/DEN 3. Tom Brady, NE	TD Percentage 7.5 6.4 6.3
Quarterback 1. Aaron Rodgers, GB 2. Philip Rivers, SD 3. Drew Brees, NO	Yards/Attempt 9.44 8.72 8.46
Quarterback 1t. Aaron Rodgers, GB 1t. Philip Rivers, SD 1t. Eli Manning, NYG	25-Yard Passes 70 70 70

▶In 2011, Rodgers ranked **No. 1 in the NFL** against the blitz with a 131.4 passer rating (85 of 125, 1,500 yards, 11 TDs, two INTs). He also led the league with an average of 12.0 yards per attempt vs. the blitz.

►The top seasons against the blitz in the NFL since 1993 (according to STATS LLC):

Quarterback 1. Robert Griffin III, WAS, 2012 2. Peyton Manning, IND, 2004	Passer Rating 142.9 136.8
3. Aaron Rodgers, GB, 2011	131.4
<u>Quarterback</u>	Yards/Attempt
1. Aaron Rodgers, GB, 2011	12.00
2. Nick Foles, PHI, 2013	10.73
3. Robert Griffin III, WAS, 2012	10.57
<u>Quarterback</u>	25-Yard Passes
1. Aaron Rodgers, GB, 2009	20
2t. Three players	18

IN THE ZONE

QB **Aaron Rodgers** has been one of the most efficient signal-callers in the league in the red zone since taking over as the starter, and he had another strong season in 2013 in that area, connecting on 29 of 46 passes for 180 yards and 11 TDs with one INT.

► Among QBs with 35-plus attempts, Rodgers ranked No. 7 in the NFL last season in red-zone passer rating:

<u>Quarterback</u>	Red-Zone Rating
1. Nick Foles, PHI	122.4
2. Peyton Manning, DEN	120.7
3. Ryan Fitzpatrick, TEN	110.5
4. Philip Rivers, SD	109.0
5. Drew Brees, NO	103.0
6. Ryan Tannehill, MIA	101.6
7. Aaron Rodgers, GB	101.4

- ► Rodgers ranked No. 2 in the NFL in red-zone rating in 2013 (109.9), No. 2 in 2011 (107.0), No. 3 in 2010 (107.4), No. 4 in 2009 (107.7) and No. 2 in 2008 (106.8).
- ► A look at where Rodgers ranks among active quarterbacks (min. 200 attempts) in three red-zone categories **since 2008**:

<u>Quarterback</u>	Red-Zone Rating
1. Peyton Manning, IND/DEN	107.9
2. Aaron Rodgers, GB	107.0
3. Drew Brees, NO	101.3

<u>Quarterback</u>	Red-Zone TDs
1. Drew Brees, NO	149
2. Peyton Manning, IND/DEN	130
3. Aaron Rodgers, GB	119

<u>Quarterback</u>	TD/INT Ratio (min. 30 TDs)
1. Aaron Rodgers, GB	39.67 (119/3)
2. Russell Wilson, SEA	36.00 (36/1)
3. Peyton Manning, IND/DEN	32.50 (130/4)

►In 87 career starts, Rodgers has posted a 100-plus rating in the red zone in 52 of those games.

LEADING THE WAY

WR **Jordy Nelson** led the team in all three receiving categories last season with a career-high 85 receptions for a career-best 1,314 yards (15.5 avg.) and eight TDs. He ranked No. 10 in the NFL in receiving yards:

<u>Player</u>	Receiving Yards
1. Josh Gordon, CLE	1,646
2. Antonio Brown, PIT	1,499
3. Calvin Johnson, DET	1,492
4. Demaryius Thomas, DEN	1,430
5. A.J. Green, CIN	1,426
6. Alshon Jeffery, CHI	1,421
7. Andre Johnson, HOU	1,407
8. Pierre Garcon, WAS	1,346
9. DeSean Jackson, PHI	1,332
10. Jordy Nelson, GB	1,314

- ▶ Nelson became just the fourth Packer in franchise history to register 85-plus catches and 1,300-plus receiving yards in the same season, joining Sterling Sharpe (1989, 1992), Robert Brooks (1995) and Javon Walker (2004).
- ► Nelson **led the league** with 19 catches of 25-plus yards last season, the first Packer to lead the league in the category since STATS LLC began recording it in 1994:

Player 1. Jordy Nelson, GB 2. Demaryius Thomas, DEN 3. DeSean Jackson, PHI	25-Yard Catches 19 17 16
4t. Josh Gordon, CLE	15
4t. Alshon Jeffery, CHI	15

▶The previous high by a Packer since 1994 was 16 by both Nelson in 2011 and Greg Jennings in 2010. A look at the top seasons in the NFL since 1994 (according to STATS):

<u>Player</u>	25-Yard Catches
1t. Calvin Johnson, DET, 2012	21
1t. Jerry Rice, SF, 1995	21
3t. Rob Moore, ARI, 1997	20
3t. Marvin Harrison, IND, 1999	20
5t. Jordy Nelson, GB, 2013	19
5t. Randy Moss, MIN, 1998, 1999, 2	2000 19
5t. Eric Moulds, BUF, 1998	19
5t. Steve Smith, CAR, 2008	19

▶ Nelson is **tied for No. 3 in the NFL** in 25-yard catches since 2011:

Player 1. Calvin Johnson, DET 2. Demaryius Thomas, DEN 3t. Jordy Nelson, GB 3t. Vincent Jackson, SD/TB	25-Yard Catches 48 42 41
3t. Vincent Jackson, SD/TB 5. A.J. Green, CIN	41 38
J. A.J. GIEGH, OIN	30

▶ Nelson ranks No. 6 in the NFL in TD catches since 2011:

<u>Player</u>	Receiving TDs
1. Jimmy Graham, NO	36
2. Dez Bryant, DAL	34
3. Calvin Johnson, DET	33
4t. Eric Decker, DEN/NYJ	32
4t. Rob Gronkowski, NE	32
6. Jordy Nelson, GB	30

▶ Nelson is **tied for No. 4 in the NFL** in TD catches at home since 2011:

<u>Player</u>	Receiving TDs (Home)
1. Jimmy Graham, NO	23
2. Dez Bryant, DAL	19
3. Rob Gronkowski, NE	18
4t. Jordy Nelson, GB	17
4t. Marques Colston, NO	17

► Since 2011, Nelson has averaged 16.4 yards per catch, No. 5 in the league among players with 125-plus receptions:

<u>Player</u>	Receiving Avg.
1. Josh Gordon, CLE	17.9
2. Vincent Jackson, SD/TB	17.7
3. Torrey Smith, BAL	17.2
4. Calvin Johnson, DET	17.0
5. Jordy Nelson, GB	16.4

►Among players with 250-plus receptions, Nelson ranks No. 9 in team history with his average of 15.2 yards per catch:

<u>Player</u>	Receiving Avg.
1. Carroll Dale, 1965-72	19.72
2. Billy Howton, 1952-58	18.42
3. Max McGee, 1954, 57-67	18.39
4. James Lofton, 1978-86	18.22
5. Don Hutson, 1935-45	16.38
6. Boyd Dowler, 1959-69	15.44
7. Antonio Freeman, 1995-2001, 03	15.43
8. Greg Jennings, 2006-12	15.38
9. Jordy Nelson, 2008-13	15.20
10. James Jones, 2007-13	13.89

- ▶In Week 6 of 2011 vs. St. Louis, Nelson moved into a tie for the No. 2 spot in team history for the most 80-yard TD catches with the third of his career. WR Greg Jennings holds the career franchise mark with four.
- ► With three TD grabs of 80-plus yards during his career, Nelson is tied for No. 2 among active NFL players:

<u>Player</u>	80-Yard TD Catches
1. Greg Jennings, GB/MIN	4
2t. Jordy Nelson, GB	3
2t. Mike Wallace, PIT/MIA	3
2t. Julio Jones, ATL	3



FLYNN IN THE FOURTH

In Green Bay's comeback win at Dallas in Week 15 last season, QB **Matt Flynn** had a strong showing in the fourth quarter, connecting on nine of 12 passes for 99 yards and two TDs for a 138.5 passer rating.

- ►After coming on in relief of QB **Scott Tolzien** in the second half of the Week 12 contest, Flynn had had a lot of success in the fourth quarter of games. He posted a 125.5 passer rating in the final quarter, completing 33 of 46 passes for 383 yards and four TDs with no INTs.
- ► Flynn's fourth-quarter passer rating in Weeks 12-17 ranked **No. 1 in the NFL** over that span:

<u>Player</u>	Passer Rating (4th Qtr)
1. Matt Flynn, GB	125.5
2. Andy Dalton, CIN	112.8
3. Andrew Luck, IND	112.6

►In the Week 15 win at Dallas, Flynn became the first QB in franchise history to throw four TD passes in a second half. He was one of four NFL quarterbacks to do so last season:

<u>Player</u> <u>Passir</u>	ng TDs (2nd Half)
1. Peyton Manning, vs. Bal., 9/5/13	5
2t. Matt Flynn, at Dal., 12/15/13	4
2t. Andrew Luck, at Cin., 12/8/13	4
2t. Tony Romo, at Den., 10/6/13	4

JUMPING RIGHT IN

With veteran WR James Jones sidelined in Weeks 7-8 due to a knee injury sustained at Baltimore in Week 6 last season, second-year WR **Jarrett Boykin** stepped into a starting role and made the most of the opportunity.

- ▶ Boykin got his first NFL start in Week 7 vs. Cleveland and posted thencareer highs for receptions (eight) and receiving yards (103), adding the first TD grab of his career when he hauled in a 20-yard pass in the fourth quarter. He became the first undrafted player to register a 100-yard receiving game for the Packers since WR Ruvell Martin did so in 2006.
- ▶ In Week 17 at Chicago, Boykin recovered an Aaron Rodgers fumble and returned it 15 yards for a TD, the longest offensive fumble recovery for a score by a Packer since Max McGee (Nov. 8, 1964, vs Detroit, 27 yards).
- ► Boykin was No. 2 on the team in receptions, receiving yards and receiving TDs from Week 7 until the end of the season:

<u>Player</u>	Rec. Yards/Weeks 7-17
1. Jordy Nelson	830
2. Jarrett Boykin	638
3. James Jones	468

<u>Player</u>	Receptions/Weeks 7-17
1. Jordy Nelson	58
2. Jarrett Boykin	48
3. James Jones	39

<u>Player</u>	Rec. TDs/Weeks 7-17
1. Jordy Nelson	4
2. Jarrett Boykin	3
3t. Randall Cobb, Andrew Quarle	ss 2

MASTERFUL PERFORMANCES

By clearing the 150-punt mark for his career in 2012, P **Tim Masthay** qualified in the franchise record books for career gross punting average:

<u>Player</u>	Career Punting Avg.
1. Tim Masthay, 2010-13	44.3
2. Craig Hentrich, 1994-97	42.8
3. Dick Deschaine, 1955-57	42.6

► Masthay posted a gross average of 44.6 yards last season, the fourthbest season registered by a Green Bay punter in team history (min. 35 punts). Masthay now holds two of the top four marks in franchise annals:

<u>Player</u>	Gross Punting Avg.
1. Tim Masthay, 2011	45.6
2. Craig Hentrich, 1997	45.0
3. Jerry Norton, 1963	44.7
4. Tim Masthay, 2013	44.6
5. Jon Ryan, 2006	44.5

► With his net punting average of 38.95 yards last season, Masthay once again set the franchise single-season record (since 1976). He now holds the top four marks in team history, topping his previous best in each of his four seasons with the Packers:

Player 1. Tim Masthay, 2013 2. Tim Masthay, 2012 3. Tim Masthay, 2011 4. Tim Masthay, 2010	Net Punting Avg. 38.95 38.93 38.56 37.65
4. Tim Masthay, 2010	37.65
5. Jon Ryan, 2007	37.60

► In 2012, Masthay matched the team record for the most punts inside the 20 in a season (since 1976):

<u>Player</u>	Punts Inside 20
1t. Tim Masthay, 2012	30
1t. Sean Landeta, 1998	30
3. Craig Hentrich, 1996	28

►With four punts inside the 20 vs. Chicago in Week 9, Masthay moved into sole possession of the No. 2 spot in franchise history for the most career punts inside the 20 (since 1976):

Player 1. Craig Hentrich, 1994-97 2. Tim Masthay, 2010-13 3. Josh Bidwell, 2000-03 4. David Beverly, 1975-80	Punts Inside 20 104 100 85 79
4. David Beverly, 1975-80	79
5. Don Bracken, 1985-90	74

RACKING UP POINTS

K **Mason Crosby** connected on 33 of 37 field goals last season, a career-high 89.2 percentage that ranked No. 2 in franchise history (min. one attempt per game):

<u>Player</u>	Field Goal Pct.
1. Jan Stenerud, 1981	91.7 (22-24)
2. Mason Crosby, 2013	89.2 (33-37)
3. Ryan Longwell, 2003	88.5 (23-26)

► Crosby connected on a 57-yard FG at the Giants in Week 11, the longest field goal outdoors in franchise history and the longest in MetLife Stadium history. With another 57-yarder in Week 15 at Dallas, he has now kicked the five longest field goals in team annals:

<u>Player</u> <u>Lo</u>	ngest FG
1. Mason Crosby, at Min., 10/23/11	58
2t. Mason Crosby, at NYG, 11/17/13	57
2t. Mason Crosby, at Dal., 12/15/13	57
4t. Mason Crosby, at Phi., 9/12/10	56
4t. Mason Crosby, at Atl., 10/9/11	56

► Crosby's 57-yarder in Week 15 was his fifth from 50 yards or more last season, which was the second most in franchise history:

<u>Player</u>	50-Yard FGs
1. Chris Jacke, 1993	6
2. Mason Crosby, 2013	5
3. Ryan Longwell, 2005	4

► Crosby was tied for fifth in the NFL in 50-yard FGs last season:

<u>Player</u>	50-Yard FGs
1t. Dan Bailey, DAL	6
1t. Graham Gano, CAR	6
1t. Matt Prater, DEN	6
1t. Justin Tucker, BAL	6
5t. Mason Crosby, GB	5
5t. Stephen Gostkowski, NE	5

► Crosby holds the career franchise record for the most 50-yard FGs:

Player 1. Mason Crosby, 2007-13	50-Yard FGs 19
2. Chris Jacke, 1989-96	17
3. Ryan Longwell, 1997-2005	13

- ► Crosby tied a single-game franchise record with five made FGs vs. Detroit in Week 5, matching Jacke (two games with five FGs) and Longwell (one game).
- ►With 33 FGs in 2013, Crosby tied the single-season team mark:

<u>Player</u>	Field Goals
1t. Mason Crosby, 2013	33 (37 att.)
1t. Chester Marcol, 1972	33 (48 att.)
1t. Ryan Longwell, 2000	33 (38 att.)

► Crosby had 141 points last season (33 FGs, 42 extra points), which ranked No. 5 in the NFL:

<u>Kicker</u>	Points (2013)
1. Stephen Gostkowski, NE	158
2. Matt Prater, DEN	150
3. Nick Novak, SD	144
4. Steven Hauschka, SEA	143
5. Mason Crosby, GB	141

► Crosby now holds the top three scoring marks with no TDs in franchise history:

<u>Kicker</u>	Points (2013)
1t. Mason Crosby, 2007, 2013	141
3. Mason Crosby, 2011	140

► Crosby is one of just **three players in NFL history** to post three-plus 140-point seasons:

Player 140	-Point Seasons
1. Stephen Gostkowski, 2008, 2011-13	3 4
2t. Mason Crosby, 2007, 2011, 20	013 3
2t. David Akers, 2008, 2010-11	3

► With 14 points against the Vikings in Week 8, Crosby moved past WR Don Hutson for the No. 2 spot on the all-time franchise scoring list:

<u>Player</u>	Career Points
1. Ryan Longwell, 1997-2004	1,054
2. Mason Crosby, 2007-13	903
3. Don Hutson, 1935-45	823

► Crosby reached the 900-point mark for his career at Chicago in Week 17 last season, the **third fastest to 900 points in league history:**

<u>Player</u>	Games/900 Points
1. Gino Cappelletti, BOS	106
2. Stephen Gostkowski, NE	108
3. Mason Crosby, GB	112

► Crosby ranks **No. 1 in NFL history** for the most points scored by a player in his first seven seasons in the NFL:

<u>Player</u>	Points (First 7 Se	easons)
1. Mason Crosby, GB, 20	07-13 903	
2. Mike Vanderjagt, IND, 1998	3-2004 874	
3. Stephen Gostkowski, NE, 2	006-12 865	

► Crosby has made at least one FG in 15 consecutive regular-season games, which is tied for the longest streak in team history:

<u>Player</u>	Consec. Games/FG
1t. Mason Crosby, 2013	15
1t. Ryan Longwell, 2004-05	15
3. Ryan Longwell, 1997-98	14



BIG-PLAY JAMES

In Green Bay's loss to Chicago in Week 9 last season, RB **James Starks** scored on a 32-yard TD run, matching his career-long TD run (32 yards vs. Washington this season in Week 2).

- ►For Starks, it marked his second straight game that he posted a TD run of 25-plus yards (25-yard TD at Minnesota in Week 8). He became the first Packer to accomplish that feat since RB Ryan Grant did so in Weeks 16-17 of 2007.
- ▶It was Starks' third scoring run of 25-plus yards over a four-game span. According to the Elias Sports Bureau, Starks is the first player in franchise history to have three TD runs of 25-plus yards over a fourgame span in the same season.
- Starks was **tied for No. 2 in the NFL** last season with three TD runs of 20-plus yards:

20-Yard TD Runs 4 3 3
3

- ► Starks rushed for 493 yards and a career-high three TDs on 89 carries (5.5 avg.) last season.
- ► Starks' average of 5.54 yards per carry ranked **No. 1 in the league** last season among running backs with 80-plus carries.

RARE ROOKIE

By starting against the 49ers in the 2013 season opener at San Francisco, **David Bakhtiari** became just the fourth Green Bay rookie to start at left tackle in Week 1 since the AFL-NFL merger in 1970 and the first to do so since 1985

► A look at the four Green Bay rookies who have started at LT in the season opener since the 1970 merger:

<u>Player</u>	Date/Opponent
Bill Bain	Sept. 21, 1975, vs. Detroit
Mark Koncar	Sept. 12, 1976, vs. San Francisco
Ken Ruettgers	Sept. 8, 1985, at New England
David Bakhtiari	Sept. 8, 2013, at San Francisco

- ▶ Bakhtiari was drafted by the Packers in the fourth round (109th overall) out of the University of Colorado. Of the four rookies to start at LT in Week 1 for the Packers since the merger, he is the only one not to be drafted in the first two rounds. Ruettgers (No. 7 overall) and Koncar (No. 23 overall) were first-round picks and Bain was a second-round selection (No. 47 overall).
- ▶ Bakhtiari was the **only rookie in the league** to start at left tackle in every game for his team last season.
- ► With a start at Chicago in Week 17, Bakhtiari became the first Green Bay rookie to start every game at left tackle since the league went to a 16-game schedule in 1978. The last Packer rookie to start every game at LT was Koncar (14 games) in 1976.

TAKE IT AWAY NOW

The Packers forced 12 turnovers over their last five games in the 2013 regular season, which was tied for No. 3 in the NFL over that span:

<u>Team</u>	Takeaways (Weeks 13-17)
1t. Atlanta, Seattle	13
3t. Green Bay, Indianapolis	12
Kansas City, Philadelphia	

- ► Green Bay posted two or more takeaways in each of the last five games, the longest single-season streak by the Packers since a nine-game stretch in 2002.
- ► Green Bay has generated 244 takeaways since '06, No. 3 in the league over that span:

<u>Team</u>	Total Takeaways Since 2006
1. Chicago	275
2. New England	258
3. Green Bay	244
4t. Arizona	233
4t. N.Y. Giants	233

►Since **Dom Capers** took over as defensive coordinator in 2009, the Packers have posted at least 32 takeaways in three of five seasons (2009-11). Green Bay had 22 takeaways last season (tied for No. 21):

<u>Team</u>	Total Takeaways Since 2009
1. New England	170
2. Chicago	166
3. N.Y. Giants	158
4. Green Bay	155
5. San Francisco	148

- ► Green Bay's takeaway total of 110 from 2009-11 was the best three-year mark by the club since it generated 116 turnovers from 2001-03.
- ►The Packers have a **58-15 record** (.795) when they record **at least two takeaways** in a game under Head Coach **Mike McCarthy**. A look at the Packers' record by the number of takeaways since 2006:

Takeaways In Game	GB Record Since 2006
None	3-15 (.167)
One	21-15-1 (.581)
Two	27-8 (.771)
Three-plus	31-7 (.816)

- ► Since 2008, the Packers have registered at least 100 takeaway points in four of six seasons. The lone exceptions were in 2012 (53 points) and last season (55 points).
- ► A glance at the top takeaway point totals in the league since 2008:

<u>Team</u>	Takeaway Points (Since 2008)
1. New England	673
2. Green Bay	602
3. Baltimore	581
4. Chicago	574
5. New Orleans	562

CLAY FINDS HIS WAY TO THE QUARTERBACK

LB **Clay Matthews** has registered 50.0 sacks since entering the NFL in 2009, which ranks **No. 6 in the league** over that span:

<u>Player</u>	Sacks (Since 2009)
1. Jared Allen, MIN/CHI	71.0
2. DeMarcus Ware, DAL/DEN	63.5
3. Robert Mathis, IND	57.5
4. Tamba Hali, KC	55.0
5. Cameron Wake, MIA	51.5
6. Clay Matthews, GB	50.0
7. John Abraham, ATL/ARI	49.5

► Matthews led the team with 7.5 sacks during the 2013 season. He ranked No. 5 in the NFL in 2012 with 13.0 sacks, despite missing four games due to injury:

<u>Player</u>	Sacks (2012)
1. J.J. Watt, HOU	20.5
2. Aldon Smith, SF	19.5
3. Von Miller, DEN	18.5
4. Cameron Wake, MIA	15.0
5. Clay Matthews, GB	13.0

- ► Matthews has finished in the top five in the league in sacks in two of the last four seasons (No. 4 in 2010 with 13.5 sacks).
- ► Matthews ranks No. 3 in team history in 10-sack seasons and is tied for No. 4 in two-sack games:

<u>Player</u>	10-Sack Seasons
1t. Reggie White, 1993, 1995, 1997-98	4
1t. Kabeer Gbaja-Biamila, 2001-04	4
3. Clay Matthews, 2009-10, 2012	3

<u>Player</u>	Two-Sack Games
1. Reggie White, 1993-98	16
2. Kabeer Gbaja-Biamila, 2000-08	15
3. Tim Harris, 1986-90	14
4t. Aaron Kampman, 2002-09	10
4t. Clay Matthews, 2009-13	10

► Matthews ranks No. 5 in team history with 50.0 career sacks (games played in parentheses):

Player	Career Sacks
1. Kabeer Gbaja-Biamila, 2000-08	74.5 (124)
2. Reggie White, 1993-98	68.5 (95)
3. Tim Harris, 1986-90	55.0 (76)
4. Aaron Kampman, 2002-09	54.0 (112)
5. Clay Matthews, 2009-13	50.0 (69)

- ► Matthews was named to his fourth straight Pro Bowl in 2012, becoming the **first Packer** to earn Pro Bowl recognition in each of his first four seasons in the league.
- ► When Matthews intercepted Giants QB Eli Manning at New York in Week 13 of 2011 and returned the pick 38 yards for a score, it marked the third

straight season that he had scored a defensive TD.

► Since entering the NFL in 2009, Matthews has registered 157.0 quarter-back knockdowns/hurries, which ranks No. 6 in the NFL over that span (according to STATS LLC):

<u>Player</u>	QB Knockdowns/Hurries
1. DeMarcus Ware, DAL/DEN	188.5
2. Tamba Hali, KC	185.0
3. Jared Allen, MIN/CHI	184.0
4. Cameron Wake, MIA	177.5
5. Trent Cole, PHI	171.0
6. Clay Matthews, GB	158.0
7. Julius Peppers, CAR/CHI/GI	3 155.5

- ► Matthews is the **only player in franchise history** to score a defensive TD in each of his first three seasons in the league (2009-11).
- ► He received first-team All-Pro honors from *The Associated Press* in 2010, the first Packer LB to earn that recognition since Tim Harris in 1989. Matthews finished second to only Pittsburgh S Troy Polamalu in the *AP* Defensive Player of the Year voting in 2010.
- ▶ In 2009, Matthews set a Packers rookie record with 10 sacks on his way to earning Pro Bowl honors, the first Green Bay rookie to be named to the all-star game since Hall of Fame WR James Lofton in 1978.
- ► A look at where Matthews' sack total in his first 20 pro games ranks in NFL history (since 1982):

<u>Player</u>	<u>Sacks</u>
1. Aldon Smith, SF	18.5
2. Clay Matthews, GB	17.0
3t. L. O'Neal, SD; J. Abraham, NYJ; V. Miller DEN	16.5

SPREADING AROUND THE SACKS

With LB/DE **Mike Neal** and LB **Brad Jones** both recording their third sack of the season in Week 12 vs. Minnesota, it brought the Packers' number of players with at least three sacks to seven, which was **tied for No. 2 in the NFL** last season:

<u>Team</u>	Players With 3 Sacks
1. Carolina	8
2t. Green Bay	7
2t. Buffalo	7
2t. Cincinnati	7
2t. Philadelphia	7
6t. Several teams	6

►With the seven players last season, it was the best single-season total by the Packers since they had eight different players post three-plus sacks in 1985. Green Bay finished one player shy of tying the franchise record (since 1982):

<u>Season</u>	Players With 3 Sacks
1t. 1984	8
1t. 1985	8
3. 2013	7
4t. 1996, 1997, 1998, 2001, 2010	6



STIFLING SIGNAL-CALLERS

Since 2009, opposing quarterbacks have completed 1,625 of 2,811 passes (57.8 percent) for 19,873 yards and 128 touchdowns with 114 interceptions against the Packers. The 78.0 passer rating registered by opposing signal-callers over that span ranks **No. 4 in the NFL**:

Team 1. N.Y. Jets 2. Baltimore	Opp. Passer Rating (Since 2009) 74.5 76.1
3. Pittsburgh	78.0
4. Green Bay	78.0

► Green Bay has held its opponents to a passer rating of less than 80 in 39 of 80 games since 2009. The Packers have a **37-2 mark (.949)** in those contests:

<u>Team</u>	<80-Rating Games (Since 2009)
1. N.Y. Jets	46 (32-14)
2. Baltimore	43 (35-8)
3. Arizona	42 (28-14)
4. Green Bay	39 (37-2)

► A look at the Packers' record by opponent passer rating since 2009:

Passer Rating	GB Record Since 2009
Less than 70	27-1 (.964)
71-79	10-1 (.909)
80-89	10-5 (.667)
90-99	1-4 (.200)
100-plus	7-12-1 (.375)

SECOND-YEAR SURGE

After recording two sacks in 14 games as a rookie in 2012, DT **Mike Daniels** saw a noticeable jump in playing time and production in his second season with the Packers.

► Daniels led the defensive line and was No. 2 on the team behind only LB Clay Matthews with 6.5 sacks:

<u>Player</u>	Sacks (2013)
1. Clay Matthews	7.5
2. Mike Daniels	6.5
3t. A.J. Hawk	5.0
3t. Mike Neal	5.0

▶Daniels was tied for No. 6 in the NFL in sacks last season among defensive tackles, according to STATS LLC:

Defensive Tackle	Sacks (2013)
1. Jason Hatcher, DAL	11.0
2t. Jurrell Casey, TEN	10.5
2t. Kyle Williams, BUF	10.5
4. Gerald McCoy, TB	9.0
5. Marcell Dareus, BUF	7.5
6t. Mike Daniels, GB	6.5
6t. Justin Smith, SF	6.5

TAKEAWAY TRAMON

After not posting any interceptions in the first nine games last season, CB **Tramon Williams** came on late with three interceptions in the last six games of 2013, including a game-clinching one at Dallas in Week 15.

►Williams was tied for No. 5 in the NFL with three INTs since Week 11:

<u>Player</u>	INTs (Weeks 11-17)
1t. Lavonte David, TB	4
1t. Byron Maxwell, SEA	4
1t. Logan Ryan, NE	4
1t. Richard Sherman, SEA	4
5t. Tramon Williams, GB ; several o	thers 3

- ► Williams led the team in INTs in 2010 with a career-high six picks, and added three more during the postseason.
- ► Including playoffs, Williams ranks No. 3 in the NFL in interceptions and No. 5 in the league in interception return yards since 2010:

<u>Player</u>	Interceptions
1t. Ed Reed, BAL/HOU/NYJ	20
1t. Richard Sherman, SEA	20
3. Tramon Williams, GB	18

<u>Player</u>	INT Return Yards
1. Ed Reed, BAL/HOU/NYJ	341
2. Charles Tillman, CHI	333
3. Brandon Browner, SEA	308
4. Stevie Brown, NYG	307
5. Tramon Williams, GB	306

HEADED NORTH

This past offseason the Packers signed LB/DE **Julius Peppers**. The former Carolina Panther and Chicago Bear has been selected to eight Pro Bowls and was named to the NFL's All-Decade Team for the 2000s.

▶Peppers is third among active players with 118.5 career sacks during the regular season:

<u>Player</u>	Career Sacks
1. John Abraham (NYJ/ATL/ARI)	133.5
2. Jared Allen (KC/MIN/CHI)	128.5
3. Julius Peppers (CAR/CHI/GB)	118.5
4. DeMarcus Ware (DAL/DEN)	117.0
5. Robert Mathis (IND)	111.0

▶The former No. 2 overall pick has registered nine interceptions in his career. According to STATS LLC, he is tied for the most among players that have recorded at least 100 sacks, since sacks became an official statistic in 1982:

Player 1t. Julius Peppers 1t. Lawrence Taylor 3t. Richard Dent 3t. Chris Doleman	Career INTs 9 9 8 8	Career Sacks 118.5 132.5 137.5 150.5
3t. Chris Doleman 3t. Rickey Jackson	8 8	150.5 128.0
3t. Jason Taylor	8	139.5



ON THE ROAD AGAIN

Green Bay went 7-1 away from Lambeau Field in 2011, with the seven road wins setting a single-season franchise record.

- ►The Packers have been able to stay above the .500 mark on the road during Head Coach **Mike McCarthy's** tenure, a notable achievement in the National Football League.
- ►Since 2006, McCarthy's first season as the head coach in Green Bay, only 10 of 32 NFL teams have regular-season road records above .500.

<u>Team</u>	W-L Record	Pct.
1. New England	45-19-0	.703
2. Philadelphia	37-26-1	.586
3t. Indianapolis	37-27-0	.578
3t. N.Y. Giants	37-27-0	.578
5t. Green Bay	36-28-0	.563
5t. New Orleans	36-28-0	.563
7t. Dallas	34-30-0	.531
7t. San Diego	34-30-0	.531
9t. Denver	33-31-0	.516
9t. Pittsburgh	33-31-0	.516

302 AND COUNTING

Another packed house at Lambeau Field against the Steelers in Week 16 last season brought the stadium's consecutive-sellouts streak to 302 regular-season games (not including replacement games).

- ▶The league's longest-tenured stadium, Lambeau Field hosted its 57th season of football in 2013. A total of 701,102 fans made their way through the turnstiles for the nine games (including playoffs) in 2013.
- ► Across American professional sports, only Boston's Fenway Park (1912) and Chicago's Wrigley Field (1914) have longer tenures.

THE LAMBEAU ADVANTAGE

The crown jewel of the National Football League, Lambeau Field has long been known as one of the tougher venues to play in, particularly during the harsh Wisconsin winter.

- ▶ Re-establishing home-field advantage after a 4-4 mark in 2008 was one of the goals of 2009, and with the Packers finishing 6-2 at home, they accomplished that goal. Green Bay followed that up with a 7-1 mark at Lambeau Field in 2010, a perfect 8-0 record in 2011, the first undefeated home mark since 2002, and a 7-1 mark in 2012.
- ► Head Coach **Mike McCarthy** stated consistently upon his arrival in Green Bay that one of the team's goals would be to reclaim the mystique of playing at Lambeau Field. Mission accomplished. The team is 46-12-1 (.788) at home over its past 59 regular-season games.
- ► Since Ron Wolf and Mike Holmgren began the revitalization of the franchise in 1992, Green Bay owns the best home record in the NFL. A look at the top regular-season home W-L records since the '92 season:

<u>Team</u> 1. Green Bay	W-L Record 133-42-1	<u>Pct.</u> .759
Pittsburgh	126-49-1	.719
3. New England	125-51-0	.710
4. Denver	123-53-0	.699
5. Baltimore (since '96)	100-43-1	.698

HOT AT HOME

The Packers' win over Dallas at Lambeau in Week 10 of 2009 was the first step to a 7-1 finish and a playoff berth for Green Bay.

Since that win, the Packers have been one of the best teams in the league at home:

<u>Team</u>	W-L Record	<u>Pct.</u>
1. New England	32-3-0	.914
2. Green Bay 3. Baltimore	30-5-1 30-6-0	.847 .833

IN THE FREE-AGENCY ERA

Talk of unrestricted free agency in the early '90s led many to forecast tough times for the small-town Green Bay Packers.

- ► However, Green Bay has remained among the most successful teams since the advent of free agency in 1993. The Packers have won 10 or more games 13 times since '93 and captured 10 division crowns.
- ► A look at the most successful teams in the free-agency era:

Team 1. New England	W-L Since '93 222-114-0	<u>Pct.</u> .661	Playoff Berths
2. Green Bay	213-122-1	.635	16
3. Pittsburgh	209-126-1	.624	13
4. Denver	200-136-0	.595	11
5. Indianapolis	198-138-0	.589	15

IN THE LEAGUE RANKINGS, 2013







GREEN BAY (Team)		KANSAS CITY (Team)	
<u>Category</u> <u>NFC</u>	<u>NFL</u>	<u>Category</u> <u>AFC</u>	<u>NFL</u>
Turnover Margin (-3) 11	19	Turnover Margin (+18) 1	2
Points Scored (26.1) 4T	8T	Points Scored (26.9) 3T	6T
Points Allowed (26.8) 11	24T	Points Allowed (19.1) 1T	5T
Total Offense (400.3) 2	3	Total Offense (337.3) 10	21
Rushing (133.5)5	7	Rushing (128.5) 4	10
Passing (266.8) 4	6	Passing (208.8) 13T	24T
Total Defense (372.3) 11	25	Total Defense (367.8) 14	24
vs. Rush (125.0)13	25	vs. Rush (120.2)10	22
vs. Pass (247.3)13	24	vs. Pass (247.6)12T	25T
Third-Down Offense (41.2%) 6	9	Third-Down Offense (34.7%) . 14	27
Third-Down Defense (38.2%) 8	17T	Third-Down Defense (34.1%)3	5
Red-Zone Offense (50.8%)15	26	Red-Zone Offense (57.9%)4	8
Red-Zone Defense (61.4%)13	24	Red-Zone Defense (51.4%)6	10
GREEN BAY (Individual)		KANSAS CITY (Individual)	
<u>Category</u> <u>NFC</u>	<u>NFL</u>	<u>Category</u> <u>AFC</u>	<u>NFL</u>
Passing: Rodgers (104.9)3	5	Passing: A. Smith (89.1) 4	14
Rushing: Lacy (1,178) 6	8	Rushing: Charles (1,287) 1	3
Receptions: Nelson (85)6T	14T	Receptions: Charles (70) 17	37
Rec. Yds.: Nelson (1,314) 5	10	Rec. Yds.: Charles (693)26	56
Interceptions: Shields (4) 8T	11T	Interceptions: Demps (4) 4T	11T
Sacks: Matthews (7.5) 22T	40T	Sacks: Hali/Houston (11.0)5T	11T

THE DOPE SHEET

2014 PRESEASON STATISTICS

		Packers	Opponent
TOTAL FIRST DOWNS		65	52
Rushing		22	11
Passing		33	31
Penalty		10	10
3rd Down: Made/Att		17/43	13/41
3rd Down Pct		39.5	31.7
4th Down: Made/Att		1/4	3/5
4th Down Pct		25.0	60.0
POSSESSION AVG		30:30	29:30
TOTAL NET YARDS		1072	794
Avg. Per Game		357.3	264.7
Total Plays		208	184
Avg. Per Play		5.2	4.3
NET YARDS RUSHING		386	260
Avg. Per Game		128.7	86.7
Total Rushes		102	76
NET YARDS PASSING		686	534
Avg. Per Game		228.7	178.0
Sacked/Yards Lost		9/59	12/111
Gross Yards		745	645
Att./Completions		97/58	96/54
Completion Pct		59.8	56.3
HAD INTERCEPTED		1	1
PUNTS/AVERAGE		16/43.2	21/43.2
Net Punting Avg		16/42.0	21/40.6
PENALTIES/YARDS		29/266	23/216
FUMBLES/BALL LOST		7/2	7/3
TOUCHDOWNS		8	7
Rushing		3	3
Passing		5	4
Returns		0	0
SCORE BY PERIODS Q1 Q2 C	23	Q4	OT PTS

SCORE BY PERIODS	Q1	Q2	Q3	Q4	ОТ	PTS
PACKERS	22	17	17	12	0	68
OPPONENTS	13	7	7	21	0	48

TD -	·Ru	-Pa	-Rt	K-PAT	FG	S	PTS
0	0	0	0	2/2	4/5	0	14
1	0	1	0			0	8
1	1	0	0			0	8
1	0	1	0			0	6
1	0	1	0			0	6
1	0	1	0			0	6
1	1	0	0			0	6
1	1	0	0			0	6
1	0	1	0			0	6
0	0	0	0			0	2
8	3	5	0	2/2	4/5	0	68
7	3	4	0	4/5	0/1	0	48
ns, J	. Ne	Ison	ı, J.	Starks, Packers	3-6, O _l	pponen	ts 1-2
	0 1 1 1 1 1 1 1 1 0 8	0 0 1 0 1 1 1 0 1 0 1 0 1 0 1 1 1 1 1 0 0 0 8 3 7 3	0 0 0 1 1 1 1 1 0 1 1 1 1 0 1 1 1 1 0 1 1 1 1 0 1 1 1 1 0 1 1 1 1 0 1 1 1 0 1 1 0 1 0 0 0 0 0 0 0 0 0 5 7 3 4	1 0 1 0 1 1 0 0 1 1 0 0 1 0 1 0 1 0 1 0 1 0 1 0 1 1 0 0 1 1 0 0 1 1 0 0 1 1 0 0 0 0 0 0 0 0 8 3 5 0 7 3 4 0	0 0 0 0 0 2/2 1 0 1 0 0 1 1 0 0 1 1 0 0 1 0 1 0 1 0 1 0 1 0 1 0 1 1 0 0 1 1 0 0 1 1 0 0 1 1 0 0 1 1 0 0 1 0 1 0 0 0 0 0 8 3 5 0 2/2 7 3 4 0 4/5	0 0 0 0 0 2/2 4/5 1 0 1 0 0 1 1 0 0 1 0 1 0 1 0 1 0 1 0 1 0 1 0 1 0 1 1 0 0 1 1 0 0 1 1 0 0 1 1 0 0 1 1 0 0 1 0 1 0 0 0 0 0 8 3 5 0 2/2 4/5 7 3 4 0 4/5 0/1	0 0 0 0 0 2/2 4/5 0 1 0 1 0 0 0 1 1 0 0 0 1 1 0 1 0 1 0 1 0

SACKS: Jayrone Elliott 4, Sam Barrington 1, Jarrett Bush 1, Ha Ha Clinton-Dix 1, Adrian Hubbard 1, Mike Pennel 1, Julius Peppers 1, Nick Perry 1, Jumal Rolle 1, PACKERS 12, OPPONENTS 9

RUSHING	No	Yds	Avg	Long	TD
DuJuan Harris	26	106	4.1	17	0
James Starks	17	67	3.9	20t	1
Eddie Lacy	11	61	5.5	17	1
LaDarius Perkins	23	48	2.1	14	0
Rajion Neal	5	39	7.8	15	1
Michael Hill	10	22	2.2	9	0
Matt Flynn	5	16	3.2	6	0
Aaron Řodgers	1	14	14.0	14	0
Scott Tolzien	2	12	6.0	13	0
Ina Liaina	1	2	2.0	2	0
Chase Rettig	1	-1	-1.0	-1	0
PACKERŠ	102	386	3.8	20t	3
OPPONENTS	76	260	3.4	40t	3

*	SEASON STATISTIC	>					
:	RECEIVING Chris Harper		No 5	Yds 89	Avg 17.8	Long 38	TD
:	Andrew Quarless		5	64	12.8	35	1
:	DuJuan Harris		5	50	10.0	31	0
:	Alex Gillett.		4	57	14.3	21	1
:	Davante Adams		4	50	12.5	14	0
:	Kevin Dorsey		4	41	10.3	18	0
:	Richard Rodgers		3	50	16.7	32	0
:	Randall Cobb		3	34	11.3	22	1
:	Myles White		3	33	11.0	19	0
:	Jake Stoneburner		3	29	9.7	16	0
:	Jarrett Boykin		3	21	7.0	8	0
:	Brandon Bostick		2	33	16.5	24	0
:	Michael Hill		2	32	16.0	27	0
:	James Starks		2	32	16.0	23	0
:	Justin Perillo		2	23	11.5	13	0
:	Eddie Lacy		2	22	11.0	18	0
:	Ryan Taylor		2	22	11.0	15	0
:	Jordy Nelson		2	19	9.5	12t	1
:	Jeff Janis		1	34	34.0	34t	1
:	LaDarius Perkins		1	10	10.0	10	0
:	PACKERS		58	745	12.8	38	5
:	OPPONENTS		54	645	11.9	41	4
:							
:	<u>INTERCEPTIONS</u>		No	Yds	A	1	TD
:	Korey Jones		1	8 8	Avg 8.0	Long 8	0
:	PACKERS		1	8	8.0	8	0
:	OPPONENTS		1	13	13.0	13	0
:	OFF ONENTS		'	13	13.0	13	·
:							
:	PUNTING No	Yds	Avg	Net		ln 20 LG	Blk
:	Tim Masthay 16	691	43.2	42.0	1	5 56	0
:	PACKERS 16	691	43.2	42.0	1	5 56	0
:	OPPONENTS	907	43.2	40.6	1	9 62	0
:							
:	PUNT RETURNS	Ret	FC	Yds	Avg	Long	TD
:	Davante Adams	4	0	8	2.0	8	0
:	Micah Hyde	3	2	18	6.0	18	0
:	Randall Cobb	1	0	0	0.0	0	0
:	Jeff Janis	1	3	9	9.0	9	0
:	PACKERS	9	5	35	3.9	18	0
:	OPPONENTS	6	3	-1	-0.2	7	0
:							
:	KICKOFF RETURNS		No	Yds	Avg	Long	TD
:	DuJuan Harris		5	133	26.6	40	0
:	Kevin Dorsey		3	66	22.0	26	0
:	Rajion Neal		1	22	22.0	22	0
:	PÁCKERS		9	221	24.6	40	0
:	OPPONENTS		8	190	23.8	33	0
:							

1-19

0/0

0/0

0/0

20-29

0/0

0/0

0/0

30-39

2/2

2/2

0/0

40-49

2/2

2/2

0/0

50+

0/1

0/1

0/1

Crosby: (32G) (31G, 49G) (41G, 53N) Opponents: () (55N) ()

Mason Crosby.....

PACKERS

FIELD GOALS

<u>PASSING</u>	Att	Cmp	Yds	Cmp%	Yds/Att	TD	TD%	Int	Int%	Long	Sack/Lost	Rating
Scott Tolzien	38	26	338	68.4	8.89	1	2.6	0	0.0	38	4/26	104.9
Aaron Rodgers	33	20	267	60.6	8.09	3	9.1	0	0.0	35	1/6	116.6
Matt Flynn	23	11	130	47.8	5.65	1	4.3	1	4.3	34t	2/17	61.9
Chase Rettig	3	1	10	33.3	3.33	0	0.0	0	0.0	10	2/10	43.8
PACKERS	97	58	745	59.8	7.68	5	5.2	1	1.0	38	9/59	96.8
OPPONENTS	96	54	645	56.3	6.72	4	4.2	1	1.0	41	12/111	86.5



2014 PRESEASON DEFENSIVE STATISTICS

Unofficial totals (based on press box statistics), through Aug. 22 vs. Oakland

Player	Total Tackles	Solo	Asst	Sacks/ Yards	Int/ Yards	Fum Rec	For Fum	Pass Def
Korey Jones		6	4	0.0/0.0	1/8	0	0	1
Jarrett Bush		5	5	1.0/7.0	0/0	0	0	0
Brad Jones		8	1	0.0/0.0	0/0	0	0	0
Micah Hvde		5	3	0.0/0.0	0/0	0	0	1
Jumal Rolle		7	0	1.0/17.0	0/0	0	1	0
Jake Doughty		5	2	0.0/0.0	0/0	1	0	0
Sean Richardson		5	1	0.0/0.0	0/0	0	1	0
Josh Boyd	. 6	4	2	0.0/0.0	0/0	0	0	0
Nate Palmer	. 6	4	2	0.0/0.0	0/0	0	0	0
Khyri Thornton	. 6	4	2	0.0/0.0	0/0	0	0	0
Ha Ha Clinton-Dix	. 5	5	0	1.0/3.0	0/0	0	0	1
Jayrone Elliott	. 5	4	1	4.0/37.0	0/0	0	1	1
Davon House		4	1	0.0/0.0	0/0	0	0	4
Tramon Williams	. 5	4	1	0.0/0.0	0/0	0	0	0
Jamari Lattimore	. 4	4	0	0.0/0.0	0/0	0	0	1
Julius Peppers	. 4	4	0	1.0/5.0	0/0	0	0	0
Ryan White	. 4	4	0	0.0/0.0	0/0	0	0	2
Sam Barrington	. 4	3	1	1.0/7.0	0/0	0	0	0
<u>A.J. Hawk</u>		3	1	0.0/0.0	0/0	0	0	0
Andy Mulumba		3	1	0.0/0/0	0/0	0	0	0
Mike Pennel		3	1	1.0/9.0	0/0	0	0	0
Nick Perry	. 4	3	1	1.0/18.0	0/0	0	0	0
Chris Banjo		1	2	0.0/0.0	0/0	1	0	0
Casey Hayward		1	2	0.0/0.0	0/0	0	1	1
Charles Clay		2	0	0.0/0.0	0/0	0	0	0
Mike Daniels		2	0	0.0/0.0	0/0	0	0	0
Demetri Goodson		2	0	0.0/0.0	0/0	0	0	2
Datone Jones		2	0	0.0/0.0	0/0	0	0	0
Sam Shields	. 2	1_	1_	0.0/0.0	0/0	0	0	1
Carl Bradford		1	0	0.0/0.0	0/0	0	0	0
Carlos Gray		1	0	0.0/0.0	0/0	0	0	0
Adrian Hubbard		1	0	1.0/8.0	0/0	0	0	1
Clay Matthews	. 1	1	0	0.0/0.0	0/0	0	0	0
Tanner Miller	. 1	1_	0	0.0/0.0	0/0	0	0	0
Mike Neal		1	0	0.0/0.0	0/0	1_	0	0
<u>B.J. Raji</u>		1_	0	0.0/0.0	0/0	0	0	0
Morgan Burnett		0	0	0.0/0.0	0/0	0	0	1
Totals	. 150	115	35	12.0/111.0	1/8	3	4	17

SPECIAL TEAMS

<u>Player</u>	TT	FR	FF
Morgan Burnett	2	0	0
Gerrard Sheppard	2	0	0
Andy Mulumba		0	0
Myles White	2	0	0
Davante Adams	1	0	0
Sam Barrington		0	0
Jake Doughty	1	0	0
Chris Harper		0	0
Davon House		0	0
Adrian Hubbard	1	0	0
Jamari Lattimore	1	0	0
Ryan Taylor	1	0	0
Joe Thomas		0	0
Totals		0	0

MISCELLANEOUS TACKLES

<u>Player</u>	Tackles
Kevin Dorsey	. 1
DuJuan Harris	. 1
Totals	2

2013 REGULAR-SEASON STATISTICS

	201	REGUI	AR-SEASUN STATIST	ics				
	Packers	Opponent	RECEIVING	No	Yds	Avg	Long	TD
TOTAL FIRST DOWNS		330	: Jordy Nelson		1314	15.5	76t	8
Rushing		116	James Jones		817	13.8	83t	3
Passing		190	Jarrett Boykin		681	13.9	52	3
Penalty		24	Eddie Lacy		257	7.3	34	0
3rd Down: Made/Att		78/204	Andrew Quarless		312	9.8	22	2
3rd Down Pct		38.2	Randall Cobb		433	14.0	48t	4
4th Down: Made/Att		10/17	: Jermichael Finley		300	12.0	52	3
4th Down Pct	. 69.2	58.8	John Kuhn		81	6.2	20	0
POSSESSION AVG	. 30:24	29:36	James Starks		89	8.9	23	1
TOTAL NET YARDS	. 6404	5956	Myles White		66	7.3	15	0
Avg. Per Game	. 400.3	372.3	: Brandon Bostick		120	17.1	26	1
Total Plays	. 1074	1015	: Ryan Taylor		30	5.0	8	0
Avg. Per Play	. 6.0	5.9	Johnathan Franklin		30	7.5	10	0
NET YARDS RUSHING	. 2136	2000	Jeremy Ross		8	8.0	8	0
Avg. Per Game	. 133.5	125.0	PACKERS		4538	12.4	83t	25
Total Rushes		432	OPPONENTS	332	4194	12.6	67	30
NET YARDS PASSING		3956	:					
Avg. Per Game		247.3	INTERCEPTIONS	No	Yds	Avg	Long	TD
Sacked/Yards Lost.		44/238	Sam Shields	4	3	0.8	7	0
Gross Yards		4194	Tramon Williams	3	10	3.3	10	0
Att./Completions		539/332	Davon House	1	11	11.0	11	0
·		61.6	A.J. Hawk	1	7	7.0	7	0
Completion Pct			Mike Neal	1	5	5.0	5	0
HAD INTERCEPTED		11	•	1	0			0
PUNTS/AVERAGE		70/42.8	Jarrett Bush	-	-	0.0	0	-
Net Punting Avg		70/35.6	PACKERS	11	36	3.3	11	0
PENALTIES/YARDS		99/883	OPPONENTS	16	279	17.4	76	3
FUMBLES/BALL LOST		18/11	:					
TOUCHDOWNS		51	PUNTING No	Yds Av	q Net	ТВ	In 20 LG	Blk
Rushing		16	Tim Masthay 64	2854 44	_		22 62	
Passing	. 25	30		2854 44			22 62 22 62	
Returns	. 4	5	OPPONENTS 70	2994 42			25 61	1
			OPPONENTS	2994 42	.0 33.0	0	25 01	'
SCORE BY PERIODS Q1 Q2 Q3	Q4	OT PTS	:					
PACKERS 78 105 113	118	3 417	PUNT RETURNS	Ret FC	Yds	Avg	Long	TD
DPPONENTS 79 103 115	128	3 428	: Micah Hyde	24 14		12.3		1
			: Randall Cobb	3 :		7.7		0
*CODINC			Jeremy Ross	2		10.0		0
SCORING TD -Ru -Pa - Rt K-PA1		S PTS	John Kuhn	1 (0.0		0
Mason Crosby	33/37	0 141 0 66	PACKERS	30 2	-	11.3		1
Eddie Lacy		0 66 0 48	OPPONENTS	20 19		13.1		0
larrett Boykin		0 24	:	20			-10	·
Randall Cobb		0 24	: WOVOEF DETUDNO					
lames Starks		0 24	KICKOFF RETURNS	No	Yds	Avg	Long	TD
Jermichael Finley		0 18	: Micah Hyde	22	531	24.1	70	0
ames Jones		0 18	Jeremy Ross	6	75	12.5	21	0
Andrew Quarless 2 0 2 0		0 12	Johnathan Franklin	4	82	20.5	26	0
Brandon Bostick		0 6	John Kuhn	2	40	20.0	21	0
Morgan Burnett 1 0 0 1		0 6	: Chris Banjo	1	12	12.0	12	0
ohnathan Franklin		0 6	Kahlil Bell	1	22	22.0	22	0
Micah Hyde		0 6	Randall Cobb	1	10	10.0	10	0
И.D. Jennings		0 6 0 6	Michael Hill	1	19	19.0	19	0
ohn Kuhn		0 6	Jake Stoneburner	1	0	0.0	0	0
PACKERS	33/37	0 417	PACKERS	39	791	20.3	70	0
DPPONENTS 51 16 30 5 48/49		1 428	OPPONENTS	61	1583	26.0	109t	1
P-Pt Conversions: Packers 0-4, Opponents 0-2			:					
			FIFED COME					
SACKS: Clay Matthews 7.5, Mike Daniels 6.5, A.J. Hawk 5, Mi	ke Neal 5, Nic	k Perry 4,				30-39	40-49	50+
Datone Jones 3.5, Brad Jones 3, Tramon Williams 2.5, Jamari La			Mason Crosby		3/13	8/8	6/8	5/7
Micah Hyde 1, M.D. Jennings 1, Johnny Jolly 1, Andy Mulumba	1, PACKERS 4	4, OPPONENTS	PACKERS	1/1 13	3/13	8/8	6/8	5/7
.5			OPPONENTS	0/0	9/9	5/7	7/8	3/6
			:					
RUSHING No Yds			: Crosby: () (28G) (41G, 19G, 26G) (26G, 52					
		Long TD	(26G, 52N) (30G, 20G, 45G) (30G, 23G) (5	3N, 42N, 26	·G, 35G) (2	24G, 57G) (27G, 20G	i) (54G)
Eddie Lacy 284 1178 James Starks 89 493	4.1 5.5	60 11 41 3	(40G, 33G, 25G) (57G) (22G) (33G, 27G)					
Aaron Rodgers	4.0	18 0	Opponents: (48N, 27G, 33G) (50N) (52N)	(53G) (23G)	(46G, 44G	i) (36G) ((24G, 27G)	(39N,
Johnathan Franklin	5.6	51 1	25G, 41G) (40G, 28G) (36G, 47G, 29G, 35	G) (27G, 31I	ر) (52N) (4	47G, 23G	, 43G, 50G,	, 50G)
Randall Cobb	19.5	67 0	: (31G) ()	, ,	, , , , ,			,
Aatt Flynn	3.6	17 0	:					
Scott Tolzien	11.0	19 1	:					
		12 1	:					
	3.8	14 1	•					
John Kuhn	6.0	6 0						
John Kuhn 10 38 M.D. Jennings 1 6 PACKERS 459 2136	6.0 4.7	6 0 67 17						
John Kuhn 10 38 M.D. Jennings 1 6	6.0	6 0						

					•							
<u>PASSING</u>	Att	Cmp	Yds	Cmp%	Yds/Att	TD	TD%	Int	Int%	Long	Sack/Lost	Rating
Aaron Rodgers	290	193	2536	66.6	8.74	17	5.9	6	2.1	83t	21/117	104.9
Matt Flynn	166	102	1146	61.4	6.90	7	4.2	4	2.4	56	17/102	86.1
Scott Tolzien	90	55	717	61.1	7.97	1	1.1	5	5.6	52	3/26	66.8
Seneca Wallace	24	16	139	66.7	5.79	0	0.0	1	4.2	17	4/25	64.4
PACKERS	570	366	4538	64.2	7.96	25	4.4	16	2.8	83t	45/270	91.7
OPPONENTS	539	332	4194	61.6	7.78	30	5.6	11	2.0	67	44/238	95.9



2013 REGULAR-SEASON DEFENSIVE STATISTICS

Official totals - based on coaches' film review, through Dec. 29 at Chicago

	Total			Sacks/	Int/	Fum	For	Pass
<u>Player</u>	Tackles	Solo	<u>Asst</u>	<u>Yards</u>	Yards	Rec	<u>Fum</u>	<u>Def</u>
A.J. Hawk		112	41	5.0/20.0	1/7	1	1	5
Morgan Burnett	. 106	77	29	0.0/0.0	0/0	3	0	9
Brad Jones		73	25	3.0/20.0	0/0	1	1	2
Tramon Williams	. 91	68	23	2.5/16.5	3/10	2	2	14
M.D. Jennings	. 79	60	19	1.0/4.0	0/0	1	0	2
Sam Shields	. 64	57	7	0.0/0.0	4/3	0	0	25
Mike Neal	. 61	39	22	5.0/17.0	1/5	0	1	1
Micah Hyde	. 54	38	16	1.0/10.0	0/0	0	1	4
Clay Matthews	. 50	30	20	7.5/50.5	0/0	0	3	3
Ryan Pickett		18	29	0.0/0.0	0/0	0	0	3
Nick Perry	. 42	22	20	4.0/29.0	0/0	0	3	1
Jamari Lattimore		31	7	2.0/2.0	0/0	0	1	0
Johnny Jolly		16	22	1.0/2.0	0/0	1	0	1
Mike Daniels		22	15	6.5/43.5	0/0	0	0	0
B.J. Raji	. 36	14	22	0.0/0.0	0/0	0	0	0
Andy Mulumba	. 34	17	17	1.0/2.0	0/0	1	0	0
Davon House		26	6	1.0/6.0	1/11	0	0	13
Datone Jones	. 19	10	9	3.5/15.5	0/0	1	0	0
Nate Palmer	. 18	12	6	0.0/0.0	0/0	0	0	0
Jerron McMillian		14	3	0.0/0.0	0/0	0	0	1
Chris Banjo	. 15	12	3	0.0/0.0	0/0	0	0	1
Sean Richardson	. 12	10	2	0.0/0.0	0/0	0	0	1
Casey Hayward		7	5	0.0/0.0	0/0	0	0	1
C.J. Wilson		5	6	0.0/0.0	0/0	0	0	0
Jarrett Bush	. 10	7	3	0.0/0.0	1/0	0	0	5
Josh Boyd	. 8	4	4	0.0/0.0	0/0	0	0	0
Robert Francois		0	2	0.0/0.0	0/0	0	0	0
Jerel Worthy		1	0	0.0/0.0	0/0	0	0	0
Totals		802	383	44.0/238.0	11/36	11	13	92

SPECIAL TEAMS

Player	TT	FR	FF
Davon House	12	0	0
Chris Banjo	10	0	0
Micah Hyde		0	0
Brandon Bostick	7	0	0
Jarrett Bush		0	1
Victor Aiyewa		0	0
Jamari Lattimore	5	0	0
Andy Mulumba		0	0
M.D. Jennings		0	0
Ryan Taylor	5	0	0
John Kuhn	4	0	0
Jerron McMillian		0	0
Sean Richardson		0	0
Sam Barrington		0	0
Morgan Burnett	3	0	0
Tim Masthay	3	0	0
Robert Francois	2	0	1
Johnathan Franklin	2	0	0
Kahlil Bell		0	0
Chris Harper		0	0
Jarrett Boykin	1	0	0
Mason Crosby		0	0
Brett Goode	1	0	0
James Nixon		0	0
Nate Palmer		0	0
Jake Stoneburner	1	0	0
	105	0	2

DEFENSIVE SCORING

	Int Fum							
<u>Player</u>	TD	Ret	Ret	<u>Safeties</u>				
Morgan Burnett	1	0	1	0				
M.D. Jennings	1	0	1	0				
Totals	2	0	2	0				

<u>Defensive touchdowns (2):</u> Burnett — 1-yard fumble return at Detroit (11/28) Jennings — 24-yard fumble return at Cincinnati (9/22)

MISCELLANEOUS TACKLES

<u>Player</u>	<u>Tackles</u>
T.J. Lang	. 3
Brandon Bostick	. 2
Jarrett Boykin	. 2
Randall Cobb	
Eddie Lacy	. 2
Andrew Quarless	
Jermichael Finley	
Matt Flynn	
John Kuhn	
Jordy Nelson	
Totals	

THE DOPE SHEET TY

		-				NFL	4.00
No 84	ALPHABETICAL ROSTER. Abbrederis, Jared	<u>. Pos</u> WR	Ht 6-1	Wt 195	Birthdate 12/17/90		<u> Hometown</u> /automa. Wis.
77	Adams. Aaron	T	6-5	303	5/16/89		reenacres, Fla.
17	Adams, Davante	WR	6-1	215	12/24/92		alo Alto, Calif.
69	Bakhtiari, David	<u>T</u>	6-4	310	9/30/91		n Mateo, Calif.
<u>32</u> 67	Banjo, Chris Barclay, Don	S	<u>5-10</u> 6-4	207 305	2/26/90 4/18/89		<u>ır Land, Texas</u> Harmony, Pa.
58	Barrington, Sam	LB	6-1	240	10/5/90		ksonville, Fla.
86	Bostick, Brandon	TE	6-3	250	5/3/89	2 Newberry	Florence, S.C.
93	Bovd. Josh	DT	6-3	310	8/3/89		<u>delphia, Miss.</u>
<u>11</u> 54	Boykin, Jarrett	WR	6-2 6-1	218 252	11/4/89 8/15/92	3 Virginia Tech N R Arizona State	<u>latthews, N.C.</u> Norco, Calif.
75	Bulaga, Bryan		6-5	314	3/21/89	5 Iowa V	Voodstock, III.
42	Burnett, Morgan	S	6-1	209	1/13/89		lege Park. Ga.
24	Bush. Jarrett	CB	6-0	200	5/21/84		acaville, Calif.
21	Clinton-Dix, Ha Ha	<u> S</u>	6-1	208	12/21/92	R Alabama	Orlando, Fla.
<u>18</u>	Cobb, Randall		<u>5-10</u> 6-1	192 207	8/22/90 9/3/84	4 Kentucky 8 Colorado Georg	<u>Alcoa, Tenn.</u> getown. Texas
76	Daniels, Mike	DT	6-0	305	5/5/89		ackwood, N.J.
6	Dorsey, Kevin	WR	6-1	207	2/23/90	2 Maryland F	orestville, Md.
45	Doughty, Jake	LB	6-0	234	8/17/91	R Utah State	<u>Draper, Utah</u>
91 10	Elliott, Jayrone Flynn, Matt	<u>LB</u> QB	6-3 6-2	255 225	11/11/91 6/20/85	R Toledo C 7 Louisiana State	<u>leveland, Ohio</u> Tyler, Texas
79	Fullington, John	<u> ub</u> T	6-5	300	5/30/91		Belfair, Wash.
72	Gerhart, Garth	C	6-1	310	10/21/88	1 Arizona State	Norco, Calif.
1	Gillett, Alex	WR	6-1	214	5/17/91	1 Eastern Michigan	Clyde, Ohio
61	Gooden Demetri	LS CB	6-1	255	11/2/84 6/11/89		ort Smith, Ark.
<u>39</u> 74	Goodson, DemetriGray, Carlos	DT	5-11 6-2	<u>197</u> 313	6/11/89 6/30/92	R Baylor R North Carolina State	Spring, Texas Pinson, Ala.
98	Guion, Letroy	DT	6-4	315	6/21/87	7 Florida State	Starke, Fla.
26	Harris, DuJuan	RB	5-8	203	9/3/88		rooksville, Fla.
50	Hawk, A.J	<u>LB</u>	6-1	235	1/6/84		nterville, Ohio
29 22	Hayward, Casey	CB RB	5-11 5-10	192 210	9/9/89 8/14/89	3 Vanderbilt 2 Missouri Western State St	Perry, Ga. Joseph, Mo.
31	House, Davon	CB	6-0	195	7/10/89	4 New Mexico State P	almdale. Calif.
49	Hubbard, Adr <mark>ian</mark>	LB	6-6	257	2/27/92		Norcross, Ga.
33	Hvde. Micah	DB	6-0	197	12/31/90		Fostoria, Ohio
<u>83</u> 59	Janis, Jeff	WR LB	6-3 6-3	219 242	6/24/91 4/1/86		as City, Mich.
95	Jones, Brad Jones, Datone	LB	6-4	285	7/24/90		<mark>.ansing, Mich.</mark> ompton, Calif.
30	Kuhn, John	FB	6-0	250	9/9/82	9 Shippensburg	York, Pa.
27	Lacv. Eddie	KB	5-11	230	6/2/90	2 Alabama	Geismar, La.
<u>70</u>	Lang. T.J	G	6-4	318	9/20/87		ngham, Mich.
<u>57</u> 63	Lattimore, Jam <mark>ari Linsley, Corey</mark>	<u>LB</u>	6-2 6-3	229 301	10/6/88 7/27/91	4 Middle Tennessee State R Ohio State Bo	<u>Hialeah, Fla.</u> pardman, Ohio
8	Masthay, Tim	P	6-1	200	3/16/87	5 Kentucky	Murray, Ky.
52	Matthews, Clay	LB	6-3	255	5/14/86		ıra Hills, Calif.
62	McCray, Jordan	<u>G</u>	6-3	322	5/31/92	R Central Florida	Miami, Fla.
<u>40</u> 55	Miller, Tanner	<u>S</u>	6-1 6-3	211 260	12/15/91 1/31/90		<u>Vellman, İowa</u> ntreal, Quebec
96	Neal, Mike	B/DF	6-3	285	6/26/87	5 Purdue M	lerrillville, Ind.
34	Neal, Rajion	RB	5-11	220	3/28/92	R Tennessee	Tvrone, Ga.
87	Nelson, Jordy		6-3	217	5/31/85	7 Kansas State	Riley, Kan.
<u>51</u> 64	Palmer, Nate	<u> LB</u> DT	6-2 6-4	248 332	9/23/89 5/9/91	2 Illinois State R Colorado State-Pueblo	Chicago, III. Aurora, Colo.
56		B/DE	6-7	287	1/18/80	13 North Carolina	Bailev. N.C.
80	Perillo. Justin	TE	6-3	250	1/5/91	R Maine Wi	lminaton. Del.
36	Perkins, LaDarius	RB	5-7	195	9/18/90	R Mississippi State Gr	<u>eenville, Miss.</u>
53	Perry, Nick	<u>LB</u>	6-3	265	4/12/90	3 Southern California	Detroit, Mich.
<u>81</u> 90	Quarless, Andrew	T <u>E</u> DT	6-4 6-2	252 337	10/6/88 7/11/86	5 Penn State U 6 Boston College Washington T	niondale, N.Y. ownship N.J.
28	Richardson, Sean	S	6-2	216	1/21/90	3 Vanderbilt	Linden. Ala.
97	Robinson, Luther	DE	6-3	301	2/24/91	R Miami Fo	ort Pierce. Fla.
12	Rodgers, Aaron	QB	6-2	225	12/2/83	10 California	Chico, Calif.
89 20	Rodgers, Richard	TE CB	6-4 6-0	257 188	1/22/92 5/28/90	R California Shrev 1 Catawba	vsbury, Mass. Wilson, N.C.
78	Sherrod, Derek	T	6-6	321	4/23/89		lumbus, Miss.
37	Shields, Sam	CB	5-11	184	12/8/87	5 Miami	Sarasota, Fla.
71	Sitton, Josh	<u>G</u>	6-3	318	6/16/86		Pensacola, Fla.
<u>44</u> 85	Starks, James	<u>RB</u> TE	6-2 6-3	218 249	2/25/86 8/25/89	5 Buffalo Niag 2 Ohio State	ara Falls, N.Y. Dublin, Ohio
65	Taylor, Lane	I G	6-3	324	11/22/89	2 Oklahoma State Ar	lington. Texas
82	Taylor, Ryan	TE	6-3	254	11/16/87	4 North Carolina Winsto	n-Šalem, N.C.
48	Thomas, Joe	<u>LB</u>	6-1	227	5/6/91	R South Carolina State E	Blackville, S.C.
94 68	Thornton, Khyri	<u>DT</u> G	6-3 6-4	304 324	11/21/89 3/13/89		nama City, Fla. entral Islip, NY
16	Tolzien. Scott	<u>. և</u> QB	6-2	213	3/13/89 9/4/87	2 Syracuse Ce 4 Wisconsin	Palatine. III.
73	Tretter, JC	C/G	6-4	307	2/12/91	2 Cornell	Akron, N.Y.
60	Vujnovich, Jeremy	I	6-5	300	10/12/90		le Chasse, La.
19	White Byan	WR	6-0 5-10	190	3/30/90		Livonia, Mich.
<u>43</u> 38	White, Ryan	<u> CB</u> CB	<u>5-10</u> 5-11	<u>197</u> 191	1/22/92 3/16/83		<u>llahassee, Fla.</u> oleonville, La.
		טט	<u> </u>	101	5, 10,00	υαρ	5.0011VIII0, LQ.
	Reserve	_	_				
46	Lyerla, Colt	TE	6-4	247	11/13/92	R Oregon I	<u> Hillsboro, Ore.</u>

THE DOPE SHEET 🚜

-	NUMERICAL POSTER	-	-		100	NFL	The state of the s	How	Reg. season
<u>No</u>	NUMERICAL ROSTER Alex Gillett	Pos WR	Ht 6-1	Wt 214	Age 23	Exp 1	College Eastern Michigan	Acquired FA-13	GP/GS/DNP/IA 0/0/0/0
2	Mason Crosby	K	6-1	207	29	8	Colorado	D6c-07	0/0/0/0
6	Kevin Dorsey	WR	6-1	207	24	2	Maryland	D7b-13	0/0/0/0
<u>8</u> 10	Tim Masthay	P QB	6-1 6-2	200 225	27 29	<u>5</u> 7	Kentucky Louisiana State	FA-10 FA-13 (D7a-0	0/0/0/0 0/0/0/0
11	Jarrett Bovkin	WR	6-2	218	24	3	Virginia Tech	FA-12	0/0/0/0
12	Aaron Rodgers	QB	6-2	225	30	10	California	D1-05	0/0/0/0
16	Scott Tolzien	QB	6-2	213	26	<u>4</u>	Wisconsin	FA-13	0/0/0/0
<u>17</u> 18	Davante Adams	WR WR	6-1 5-10	215 192	21 24	R 4	Fresno State Kentuckv	D2-14 D2-11	0/0/0/0 0/0/0/0
19	Myles White	WR	6-0	190	24	2	Louisiana Tech	FA-13	0/0/0/0
20	Jumal Rolle	CB	6-0	188	24	1	Catawba	FA-13	0/0/0/0
21	Ha Ha Clinton-Dix	<u>S</u>	6-1	208	21	R		D1-14	0/0/0/0
22 24	Michael Hill	RB CB	5-10 6-0	210 200	25 30	<u>2</u> 9	Missouri Western State Utah State	FA-14 W-06 (Car)	<u>0/0/0/0</u> 0/0/0/0
26	DuJuan Harris	RB	5-8	203	25	2	Trov	FA-12	0/0/0/0
27	Eddie Lacv	RB	5-11	230	24	2		D2-13	0/0/0/0
28	Sean Richardson	S	6-2	216	24	3	Alabama Vanderbilt	FA-12	0/0/0/0
<u>29</u> 30	Casey Hayward	<u>CB</u> FB	<u>5-11</u> 6-0	192 250	24 31	<u>3</u> 9	Vanderbilt Shippensburg	D2b-12 W-07 (Pit)	0/0/0/0 0/0/0/0
31	Davon House	CB	6-0	195	25	4	New Mexico State	D4-11	0/0/0/0
32	Chris Banio	S	5-10	207	24	2	SMU	FA-13	0/0/0/0
33	Micah Hyde	DB	6-0	197	23	2	lowa	D5a-13	0/0/0/0
34	Rajion Neal	RB	5-11	220	22 23	R	Tennessee Mississippi State	FA-14	0/0/0/0 0/0/0/0
<u>36</u> 37	LaDarius Perkins	RB CB	5-7 5-11	195 184	26	<u>R</u> 5	Miami	FA-14 FA-10	0/0/0/0
38	Tramon Williams	CB	5-11	191	31	8	Louisiana Tech	FA-06	0/0/0/0
39	Demetri Goodson	CB	5-11	197	25	R	Baylor	D6-14	0/0/0/0
40	Tanner Miller	<u>S</u>	6-1	211	22	R	lowa Oceania Teels	FA-14	0/0/0/0
<u>42</u> 43	Morgan BurnettRyan White	S CB	6-1 5-10	209 197	25 22	5 R	Georgia Tech Auburn	D3-10 FA-14	<u>0/0/0/0</u> 0/0/0/0
44	James Starks	RB	6-2	218	28	5	Buffalo	D6-10	0/0/0/0
45	Jake Doughty	LB	6-0	234	23	R	Utah State	FA-14	0/0/0/0
48	Joe Thomas	I B	6-1	227	23	<u>R</u>	South Carolina State	FA-14	0/0/0/0
<u>49</u> 50	Adrian Hubba <mark>rd</mark> A.J. Hawk	LB	6-6 6-1	257 235	22 30	<u>R</u> 9	Alabama Ohio State	FA-14 D1-06	0/0/0/0
51	Nate Palmer	LB	6-2	248	24	2	Illinois State	D6-13	0/0/0/0
52	Clay Matthews	LB	6-3	255	28	6	Southern California	D1b-09	0/0/0/0
53	Nick Perry	LB	6-3	265	24	3	Southern California	D1-12	0/0/0/0
<u>54</u> 55	Carl Bradfor <mark>d</mark>	LB	6-1 6-3	252 260	22 24	<u>R</u> 2	Arizona State Eastern Michigan	D4-14 FA-13	0/0/0/0
56	Julius Peppers	I B/DF	6-7	287	34	13	North Carolina	FA-14	0/0/0/0
57	Jamari Lattimore	LB	6-2	229	25	4	Middle Tennessee State	FA-11	0/0/0/0
58	Sam Barrington	LB	6-1	240	23	2	South Florida	D7c-13	0/0/0/0
<u>59</u>	Brad Jones	<u>LB</u> T	6-3 6-5	242 300	28 23	6 R	Colorado Louisiana College	D7-09 FA-14	0/0/0/0 0/0/0/0
61	Brett Goode	LS	6-1	255	29	7	Arkansas	FA-14 FA-08	0/0/0/0
62	Jordan McCray	G	6-3	322	22	Ř	Central Florida	FA-14	0/0/0/0
63	Corev Linsley	C	6-3	301	23	<u>R</u>	Ohio State	D5a-14	0/0/0/0
64 65	Mike Pennel	DT	6-4 6-3	332 324	23 24	R 2	Colorado State-Pueblo Oklahoma State	FA-14 FA-13	<u>0/0/0/0</u> 0/0/0/0
67	Lane Taylor	T (0	6-3 6-4	305	25	3	West Virginia	FA-13	0/0/0/0
68	Andrew Tiller		6-4	324	25	2	Syracuse	FA-13	0/0/0/0
69	David Bakhtiari		6-4	310	22	2	Colorado	D4a-13	0/0/0/0
<u>70</u> 71	T.J. Lang		6-4 6-3	318	26 28	6	Eastern Michigan	D4-09 D4b-08	0/0/0/0 0/0/0/0
72	Josh Sitton		6-3 6-1	318 310	25		Central Florida Arizona State	FA-13	0/0/0/0
73	JC Tretter	C/G	6-4	307	23	2	Cornell	D4b-13	0/0/0/0
74	Carlos Gray	DT	6-2	313	22	R	North Carolina State	FA-14	0/0/0/0
<u>75</u>	Bryan Bulaga	T DT	6-5	314	25	5	lowa	D1-10	0/0/0/0
<u>76</u> 77	Mike Daniels	T	6-0 6-5	305 303	25 25	<u>3</u>	lowa Eastern Kentucky	D4a-12 FA-13	0/0/0/0 0/0/0/0
78	Derek Sherrod		6-6	321	25	4	Mississippi State	D1-11	0/0/0/0
79	John Fullington	T	6-5	300	23	R	Washington State	FA-14	0/0/0/0
80	Justin Perillo	<u>TE</u>	6-3	250	23	<u> </u>	Maine	FA-14	0/0/0/0
81 82	Andrew Quarless	TE TE	6-4 6-3	252 254	25 26	<u>5</u> 4	Penn State North Carolina	D5a-10 D7a-11	0/0/0/0 0/0/0/0
83	Jeff Janis	WR	6-3	219	23	4	Saginaw Valley State	D7-14	0/0/0/0
84	Jared Abbrederis	WR	6-1	195	23	R	Wisconsin	D5b-14	0/0/0/0
85	Jake Stoneburner	<u>TE</u>	6-3	249	25	2	Ohio State	FA-13	0/0/0/0
<u>86</u>	Brandon Bostick	TE WR	6-3 6-3	250 217	25 29	2 7	Newberry Kansas Štate	FA-12 D2a-08	0/0/0/0 0/0/0/0
<u>87</u> 89	Richard Rodgers	WK TE	6-4	217 257	29	/ R	California	D2a-08 D3b-14	0/0/0/0
90	B.J. Raii	DT	6-2	337	28	6	Boston College	D1a-09	0/0/0/0
91	Jayroné Elliott	<u>LB</u>	6-3	255	22	R	Toledo	FA-14	0/0/0/0
93	Josh Boyd	<u>DT</u>	6-3	310	25	2	Mississippi State	D5b-13	0/0/0/0
94 95	Khyri Thornton	DT DE	6-3 6-4	304 285	24 24	R 2	Southern Mississippi UCLA	<u>D3a-14</u> D1-13	0/0/0/0 0/0/0/0
96	Mike Neal	LB/DE	6-3	285	27	5	Purdue	D2-10	0/0/0/0
97	Luther Robinson	DE	6-3	301	23	Ř	Miami	FA-14	0/0/0/0
98	Letroy Guion	DT	6-4	315	27	7	Florida State	FA-14	0/0/0/0
Injured	Reserve								
46	Colt Lyerla	TE	6-4	247	21	R	Oregon	FA-14	0/0/0/0

ROSTER BY POSITION

QUARTERBACK (3/2)

Matt Flynn Aaron Rodgers Scott Tolzien

FULLBACK (1/1)

John Kuhn

RUNNING BACK (6/3)

DuJuan Harris Michael Hill Eddie Lacy Rajion Neal LaDarius Perkins James Starks

WIDE RECEIVER (9/5)

Jared Abbrederis
Davante Adams
Jarrett Boykin
Randall Cobb
Kevin Dorsey
Alex Gillett
Jeff Janis
Jordy Nelson
Myles White

TIGHT END (6/4)

Brandon Bostick
<u>Justin Perillo</u>
Andrew Quarless
<u>Richard Rodgers</u>
Jake Stoneburner
Ryan Taylor

OFFENSIVE LINE (15/8)

Aaron Adams
David Bakhtiari
Don Barclay
Bryan Bulaga
John Fullington
Garth Gerhart
T.J. Lang
Corey Linsley
Jordan McCray
Derek Sherrod
Josh Sitton
Lane Taylor
Andrew Tiller
JC Tretter
Jeremy Vujnovich

DEFENSIVE LINE (9/8)

Josh Boyd
Mike Daniels
Carlos Gray
Letroy Guion
Datone Jones
Mike Pennel
B.J. Raji
Luther Robinson
Khyri Thornton

Rookies and first-year players are underlined

The first number lists how many players are currently on the roster at that position, while the second indicates how many players at that position were on the Packers' opening-day roster in 2013.

LINEBACKER (15/9)

Sam Barrington
Carl Bradford
Jake Doughty
Jayrone Elliott
A.J. Hawk
Adrian Hubbard
Brad Jones
Jamari Lattimore
Clay Matthews
Andy Mulumba
Mike Neal (also DE)
Nate Palmer
Julius Peppers (also DE)
Nick Perry
Joe Thomas

CORNERBACK (8/6)

Jarrett Bush
Demetri Goodson
Casey Hayward
Davon House
Jumal Rolle
Sam Shields
Ryan White
Tramon Williams

SAFETY (6/4)

Chris Banjo Morgan Burnett Ha Ha Clinton-Dix Micah Hyde (also CB) Tanner Miller Sean Richardson

SPECIALIST (3/3)

Mason Crosby Brett Goode Tim Masthay

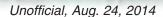
PRONUNCIATION GUIDE

<u>PLAYERS</u>
Jared Abbrederisab-bruh-DAIR-is
David Bakhtiari bock-tee-R-ee
Don Barclay
Bryan Bulaga buh-LAH-guh
Jake DoughtyDOUBT-ee
Garth GerhartGARE-hart
Alex Gillettjill-LET
Brett Goode
Letroy Guion
Datone Jones DAY-tone
John Kuhn KOON
Tim Masthay MASS-tay
Andy Mulumba moo-LOOM-bah
Rajion Neal
Mike Pennel
Justin Perillo
Andrew Quarless

B.J. Raji.	RAH-jee
Derek Sherrod	
Josh Sitton	
Scott Tolzien	
Jeremy Vujnovich	
Transon Williams	all IVI/ II II V

COACHES

James Campen	٠.	ı.	 	ŀ	 	ı.	ï	ú		ŀ	ú	 	ı.	 		ı.	ı		K	AM	P-	er
Tom Clements	٠.	ı.	 	ŀ	 	ı.	ï	ú		ŀ	ú	 	ı.	 		ı.	ı	. K	LEI	MM	-ir	its
Jerry Fontenot	٠.	ı.	 	ŀ	 	ı.	ï	ú		ŀ	ú	 	ı.	 		ı.	ı		F0	N-ti	n-	oł
Mark Lovat	٠.	ı.	 	ŀ	 	ı.	ï	ú		ŀ	ú	 	ı.	 		ı.	ı		.lı	ıh-\	10	Π
Shawn Slocum		ı.	 		 		ı	ı			ï	 	ı.	 			ı	SL	.00	√-kι	ım	m
Mike Trgovac .		ı.	 	ı			ı			ı		 	ı	 		ı	ı	.TE	R-	aut	ı-v	ac




OFFENSE

WR:	87	Jordy Nelson	11	Jarrett Boykin	6	Kevin Dorsey
LT: LG: C: RG: RT: TE:	69 71 73 70 75 81	David Bakhtiari Josh Sitton JC Tretter T.J. Lang Bryan Bulaga Andrew Quarless	78 68 63 65 67 86 89	Derek Sherrod Andrew Tiller Corey Linsley Lane Taylor Don Barclay Brandon Bostick Richard Rodgers	83 60 62 72 79 77 82 85 80	Jeff Janis Jeremy Vujnovich Jordan McCray Garth Gerhart John Fullington Aaron Adams Ryan Taylor Jake Stoneburner Justin Perillo
WR:	18	Randall Cobb	<u>17</u> <u>1</u>	<u>Davante Adams</u> <u>Alex Gillett</u>	19 84	Myles White Jared Abbrederis
QB: RB:	12 27	Aaron Rodgers Eddie Lacy	10 44 22	Matt Flynn James Starks Michael Hill	16 26 <u>34</u> 36	Scott Tolzien DuJuan Harris Rajion Neal LaDarius Perkins
FB:	30	John Kuhn			_	
				<u>DEFENSE</u>		
LDE: NT: RDE: LOLB:	95 90 76 52	Datone Jones B.J. Raji Mike Daniels Clay Matthews	94 98 93 96 49	Khyri Thornton Letroy Guion Josh Boyd Mike Neal Adrian Hubbard	97 64 74 51	Luther Robinson Mike Pennel Carlos Gray Nate Palmer Jayrone Elliott
BLB: MLB: ROLB:	50 59 56	A.J. Hawk Brad Jones Julius Peppers	58 57 53	Sam Barrington Jamari Lattimore Nick Perry	91 45 48 55 54	Jake Doughty Joe Thomas Andy Mulumba Carl Bradford
LCB: RCB:	38 37	Tramon Williams Sam Shields	31 29 <u>39</u>	Davon House Casey Hayward Demetri Goodson	24 20 43	Jarrett Bush Jumal Rolle Ryan White
SS: FS:	42 33	Morgan Burnett Micah Hyde	28 21	Sean Richardson Ha Ha Clinton-Dix	32 40	Chris Banjo Tanner Miller
			S	PECIAL TEAMS		
K: P: H: PR:	2 8 8 33	Mason Crosby Tim Masthay Tim Masthay Micah Hyde	8 2 18 18	Tim Masthay Mason Crosby Randall Cobb Randall Cobb	19 38	Myles White Tramon Williams
KR:	33	Micah Hyde	26 <u>83</u>	DuJuan Harris <u>Jeff Janis</u>	18 <u>34</u> <u>36</u>	Randall Cobb Rajion Neal LaDarius Perkins
LS:	61	Brett Goode	67	Don Barclay	<u>55</u>	<u>Labariao I orinirio</u>

Rookies and first-year players are underlined

COACH LOCATIONS

- ▶ Coaches' Box: Dom Capers (defensive coordinator), Tom Clements (offensive coordinator), Luke Getsy (offensive quality control), Steve Marshall (assistant offensive line), John Rushing (defensive quality control), Jason Simmons (defensive/special teams assistant) and Joe Whitt Jr. (secondary cornerbacks).
- ▶ Sideline: Edgar Bennett (wide receivers), James Campen (offensive line), Mike Eayrs (research and development), Jerry Fontenot (tight ends), Sam Gash (running backs), Scott McCurley (assistant linebackers), Winston Moss (asst. head coach/linebackers), Darren Perry (secondary safeties), Shawn Slocum (special teams coordinator), Mike Trgovac (defensive line), Alex Van Pelt (quarterbacks) and Ron Zook (assistant special teams).



HOW THE PACKERS WERE BUILT

4-12 8-8	QB Aaron Rodgers D1		
9_9			
	LB A.J. Hawk D1	CB Jarrett Bush (Car)	CB Tramon Williams
13-3	K Mason Crosby D6c	FB John Kuhn (Pit)	100 100 1
6-10	•		LS Brett Goode
44.5			
11-5			
10.0			D Time Months.
10-6			P Tim Masthay
			CB Sam Shields
	_		
45.4			I.D. Jamani I attimore
15-1			LB Jamari Lattimore
44 5			T/C Day Dayalay
11-5			T/G Don Barclay
			TE Brandon Bostick
	DT MIKE Dameis D4a		WR Jarrett Boykin
			RB DuJuan Harris
0.7.1	DE Datana Janea D1		S Sean Richardson
8-7-1			T Aaron Adams
			S Chris Banjo
			QB Matt Flynn (D7a-08)
			C Garth Gerhart WR Alex Gillett
	-		LB Andy Mulumba CB Jumal Rolle
			TE Jake Stoneburner
	LB Saill Ballington D70		G Lane Taylor
			G Andrew Tiller QB Scott Tolzien
			WR Myles White
	S Ha Ha Clinton Div D1		LB Jake Doughty
			LB Jayrone Elliott
			T John Fullington
	-		DT Carlos Gray
			DT Letroy Guion
			RB Michael Hill
			LB Adrian Hubbard
			G Jordan McCray
			S Tanner Miller
	WIT OCH DAMS DI		RB Rajion Neal
			DT Mike Pennel
			LB/DE Julius Peppers
			TE Justin Perillo
			RB LaDarius Perkins
			DE Luther Robinson
			LB Joe Thomas
			T Jeremy Vujnovich
			r actemy vollovich
	6-10 11-5 10-6 15-1 8-7-1	G Josh Sitton D4b 11-5 DT B.J. Raji D1a LB Clay Matthews D1b G T.J. Lang D4 LB Brad Jones D7 10-6 T Bryan Bulaga D1 LB/DE Mike Neal D2 S Morgan Burnett D3 TE Andrew Quarless D5a RB James Starks D6 15-1 T Derek Sherrod D1 WR Randall Cobb D2 CB Davon House D4 TE Ryan Taylor D7a 11-5 LB Nick Perry D1 CB Casey Hayward D2b DT Mike Daniels D4a	G Josh Sitton D4b 11-5 DT B.J. Raji D1a LB Clay Matthews D1b G T.J. Lang D4 LB Brad Jones D7 10-6 T Bryan Bulaga D1 LB/DE Mike Neal D2 S Morgan Burnett D3 TE Andrew Quarless D5a RB James Starks D6 15-1 T Derek Sherrod D1 WR Randall Cobb D2 CB Davon House D4 TE Ryan Taylor D7a 11-5 LB Nick Perry D1 CB Casey Hayward D2b DT Mike Daniels D4a 8-7-1 DE Datone Jones D1 RB Eddie Lacy D2 T David Bakhtiari D4a C/G JC Tretter D4b DB Micah Hyde D5a DT Josh Boyd D5b LB Nate Palmer D6 WR Kevin Dorsey D7b LB Sam Barrington D7c S Ha Ha Clinton-Dix D1 WR Davante Adams D2 DT Khyri Thornton D3a TE Richard Rodgers D3b LB Carl Bradford D4 C Corey Linsley D5a WR Jared Abbrederis D5b CB Demetri Goodson D6

National Football League Game Summary

NFL Copyright © 2014 by The National Football League. All rights reserved. This summary and play-by-play is for the express purpose of assisting media in their coverage of the game; any other use of this material is prohibited without the written permission of the National Football League.

Updated: 8/23/2014

Date: Friday, 8/22/2014 Oakland Raiders at Green Bay Packers

at Lambeau Field, Green Bay, WI

— Game Day Weather —

Game Weather: Sunny

Temp: 79° F (26.1° C) Humidity: 79%, Wind: East 9 mph

Start Time: 7:06 PM CST

Played Outdoor on Turf: DD GrassMaster

- Officials -

Referee: Triplette, Jeff (42) Umpire: Hannah, Butch (40) Head Linesman: McKenzie, Dana (8) Line Judge: Bergman, Jeff (32) Side Judge: Kemp, Alex (55) Field Judge: Cheek, Boris (41)

Back Judge: Freeman, Steve (133) Replay Official: Wimmer, Mike ()

Lineups

		Oakland Raiders					Green Ba	y Packers		
	Offense			Defense			Offense			Defense
WR	89 J.Jones	RE	57	L.Woodley	WR	87	J.Nelson	LDE	95	D.Jones
LT	72 D.Penn	DT	94	A.Smith	LT	69	D.Bakhtiari	NT	90	B.Raji
LG	69 K.Barnes	NT	90	P.Sims	LG	71	J.Sitton	RDE	76	M.Daniels
С	61 S.Wisniewsk	i LE	91	J.Tuck	С	73	J.Tretter	LOLB	52	C.Matthews
RG	77 A.Howard	WLB	55	S.Moore	RG	70	T.Lang	BLB	50	A.Hawk
RT	71 M.Watson	MLB	53	N.Roach	RT	75	B.Bulaga	MLB	59	B.Jones
TE	81 M.Rivera	SLB	52	K.Mack	TE	89	R.Rodgers	ROLB	56	J.Peppers
WR	80 R.Streater	RCB	23	T.Brown	WR	18	R.Cobb	LCB	38	T.Williams
QB	8 M.Schaub	LCB	27	C.Rogers	WR	11	J.Boykin	RCB	37	S.Shields
RB	21 M.Jones-Dre	w FS	24	C.Woodson	QB	12	A.Rodgers	SS	42	M.Burnett
FB	45 M.Reece	SS	33	T.Branch	RB	27	E.Lacy	FS	33	M.Hyde

Substitutions — Substitutions

K 6 K.Goessling, P 7 M.King, WR 10 G.Jenkins, WR 12 B.Butler, WR 13 R.Vaughn, QB 14 M.McGloin, WR 15 G.Little, WR 17 D.Moore, WR 18 A.Holmes, RB 20 D.McFadden, RB 28 L.Murray, S 29 B.Ross, RB 30 K.Sheets, CB 31 N.Thorpe, RB 32 J.Stewart, RB 34 G.Atkinson, CB 37 C.Casey, CB 38 T.Carrie, CB 39 K.McGill, S 41 J.Dowling, CB 43 J.Watson, LB 46 J.Cole, LB 47 B.Filimoeatu, S 48 L.Asante, FB/RB 49 J.Olawale, LB 50 K.Maiava, LB 51 S.Hadley, LB 56 M.Burris, DE 58 R.Robinson, LS 59 J.Condo, G 63 L.Mady, T 65 D.Kistler, G 66 G.Jackson, G 67 K.Boothe, T 68 E.Ladson, G 70 T.Bergstrom, DE 75 S.Harris, T 79 J.Cornell, TE 82 J.Murphy, TE 83 S.Simonson, WR 84 J.Criner, WR 85 S.Roberts, TE 87 B.Leonhardt, DT 92 S.McGee, DT 93 R.Lumpkin, LB 95 K.Burnett, DL 98 C.Wilson, DE 99 J.Crawford

WR 1 A.Gillett, K 2 M.Crosby, WR 6 K.Dorsey, P 8 T.Masthay, WR 9 G.Sheppard, QB 10 M.Flynn, WR 13 C.Harper, QB 16 S.Tolzien, WR 17 D.Adams, WR 19 M.White, CB 20 J.Rolle, S 21 H.Clinton-Dix, RB 22 M.Hill, CB 24 J.Bush, S 25 C.Clay, RB 26 D.Harris, S 28 S.Richardson, FB 30 J.Kuhn, CB 31 D.House, S 32 C.Banjo, CB 35 A.Dennard, RB 36 L.Perkins, CB 39 D.Goodson, S 40 T.Miller, FB 41 I.Liaina, CB 43 R.White, RB 44 J.Starks, LB 45 J.Doughty, LB 47 K.Jones, LB 49 A.Hubbard, LB 51 N.Palmer, LB 53 N.Perry, LB 54 C.Bradford, LB 55 A.Mulumba, LB 57 J.Lattimore, LB 58 S.Barrington, T 60 J.Vujnovich, LS 61 B.Goode, G 62 J.McCray, C 63 C.Linsley, DT 64 M.Pennel, G 65 L.Taylor, G 68 A.Tiller, C 72 G.Gerhart, DT 74 C.Gray, T 77 A.Adams, T 78 D.Sherrod, T 79 J.Fullington, TE 80 J.Perillo, TE 81 A.Quarless, TE 82 R.Taylor, WR 83 J.Janis, TE 85 J.Stoneburner, LB 91 J.Elliott, DT 93 J.Boyd, DT 94 K.Thornton, LB/DE 96 M.Neal, DE 97 L.Robinson

Did Not Play -

QB 7 C.Rettig

QB 4 D.Carr, QB 5 T.Edwards, WR 19 M.Davis, S 26 U.Young, FB 40 K.Williams, TE 42 K.Auffray, LB 44 C.Fields, T 62 E.Cleary, DT 64 T.Troup, OL 74 J.Shaw, DE 96 D.Autry

CD 25 D 11 | CD 25 C Cl | T =

Not Active

Did Not Play -

K 11 S.Janikowski, CB 22 T.Jones, CB 25 D.Hayden, CB 35 C.Chekwa, T 73 M.McCants, G 76 L.Nix, DT 78 J.Ellis, TE 86 D.Ausberry, TE 88 N.Kasa

Not Active

CB 29 C.Hayward, RB 34 R.Neal, LB 48 J.Thomas, T/G 67 D.Barclay, WR 84 J.Abbrederis, TE 86 B.Bostick, DT 98 L.Guion

_ Field	Goals ((made ()) & missed) -

		M.Crosby			(41) 53WL		
		1	2	3	4	ОТ	Total
VISITOR:	Oakland Raiders	7	0	0	14	0	21
HOME:	Green Bay Packers	8	14	3	6	0	31

Scoring Plays -

Team	Qtr	Time	Play Description (Extra Point) (Drive Info)	Visitor	Home
Packers	1	11:53	E.Lacy 1 yd. run (A.Rodgers-J.Nelson pass) (7-73, 3:07)	0	8
Raiders	1	9:23	M.Jones-Drew 40 yd. run (K.Goessling kick) (5-60, 2:30)	7	8

National Football League Game Summary

NFL Copyright © 2014 by The National Football League. All rights reserved. This summary and play-by-play is for the express purpose of assisting media in their coverage of the game; any other use of this material is prohibited without the written permission of the National Football League.

Updated: 8/23/2014

Packers	2	13:37	J.Nelson 12 yd. pass from A.Rodgers (pass failed) (6-67, 1:50)	7	14
Packers	2	5:58	A.Quarless 6 yd. pass from A.Rodgers (J.Starks run) (14-66, 5:52)	7	22
Packers	3	4:10	M.Crosby 41 yd. Field Goal (12-34, 4:16)	7	25
Packers	4	10:44	A.Gillett 15 yd. pass from S.Tolzien (pass failed) (11-80, 4:44)	7	31
Raiders	4	2:41	B.Butler 19 yd. pass from M.McGloin (pass failed) (4-57, 1:48)	13	31
Raiders	4	0:11	B.Butler 28 yd. pass from M.McGloin (G.Atkinson run) (6-66, 0:49)	21	31
Paid Attendar	nce: 73.90)7		Tim	ne: 3:20

Final Individual Statistics

	_				IIA		IIU	IVIU	uai Statistic		_	_				
	Oal	kland								Gre	en Ba	•				
RUSHING			ATT	YDS	AVC		LG	TD	RUSHING			ATT	YDS	AVG	LG	TD
M.Jones-Drew			3	45	15.0		40	1	D.Harris			12	56	4.7	17	0
L.Murray			6	12	2.0		6	0	E.Lacy			6	36	6.0	17	1
K.Sheets			2	6	3.0)	6	0	J.Starks			7	9	1.3	5	0
D.McFadden			3	5	1.7		3	0	M.Flynn			1	6	6.0	6	0
J.Stewart			2	5	2.5	5	3	0	L.Perkins			6	5	0.8	3	0
G.Atkinson			1	4	4.0)	4	0	M.Hill			4	4	1.0	3	0
									S.Tolzien			1	-1	-1.0	-1	0
Total			17	77	4.5	5	40	1	Total			37	115	3.1	17	1
PASSING	ATT	СМР	YDS	SK/YD	TD	LG	IN	RT	PASSING	ATT	СМР	YDS	SK/YD	TD	LG IN	RT
M.Schaub	27	13	110	2/23	0	40	0	59.2	A.Rodgers	20	9	139	1/6	2	32 0	101.9
M.McGloin	17	10	162	1/15	2	28	0	130.0	S.Tolzien	11	8	107	1/0	1	27 0	133.5
									M.Flynn	10	4	37	0/0	0	19 1	11.2
Total	44	23	272	3/38	2	40	0	86.6	Total	41	21	283	2/6	3	32 1	87.8
PASS RECEIVING		TAR	REC	YDS	AVG	3	LG	TD	PASS RECEIVING		TAR	REC	YDS	AVG	LG	TD
J.Jones		10	4	36	9.0)	12	0	J.Stoneburner		3	3	29	9.7	16	0
B.Butler		4	3	60	20.0)	28	2	D.Harris		3	2	42	21.0	31	0
D.Moore		3	2	46	23.0)	40	0	R.Rodgers		3	2	40	20.0	32	0
A.Holmes		3	2	27	13.5	5	24	0	C.Harper		2	2	33	16.5	27	0
K.Sheets		3	2	7	3.5	5	6	0	J.Starks		5	2	32	16.0	23	0
M.Rivera		4	2	3	1.5		3	0	A.Gillett		3	2	23	11.5	15	1
S.Simonson		1	1	21	21.0		21	0	R.Taylor		2	2	22	11.0	15	0
L.Murray		2	1	20	20.0)	20	0	J.Nelson		4	2	19	9.5	12	1
R.Streater		3	1	16	16.0		16	0	M.White		2	1	19	19.0	19	0
B.Leonhardt		2	1	14	14.0		14	0	J.Perillo		1	1	13	13.0	13	0
J.Criner		2	1	14	14.0		14	0	A.Quarless		1	1	6	6.0	6	1
G.Little		1	1	6	6.0		6	0	M.Hill		2	1	5	5.0	5	0
M.Reece		2	1	4	4.0		4	0	R.Cobb		3	0	0	0.0	0	0
D.McFadden		1	1	-2	-2.0		-2	0	D.Adams		3	0	0	0.0	0	0
J.Murphy		1	0	0	0.0		0	0	J.Janis		2	0	0	0.0	0	0
G.Atkinson		1	0	0	0.0		0	0	J.Boykin		2	0	0	0.0	0	0
Total		43	23	272	11.8		40	2	Total		41	21	283	13.5	32	3
INTERCEPTIONS			NO	YDS	AVG	3	LG	TD	INTERCEPTIONS			NO	YDS	AVG	LG	TD
K.Mack			1	13	13.0		13	0								
Total			1	13	13.0		13	0	Total			0	0	0	0	0
PUNTING	NO	YDS	AVG	NET	TE	3 IN	120	LG	PUNTING	NO	YDS	AVG	NET	ТВ	IN20	LG
M.King	7	319	45.6	40.1		1	4	62	T.Masthay	6	257	42.8	41.7	0	0	48
Total	7	319	45.6	40.1	:	1	4	62	Total	6	257	42.8	41.7	0	0	48
PUNT RETURNS		NO	YDS	AVG	FC	2	LG	TD	PUNT RETURNS		NO	YDS	AVG	FC	LG	TD
T.Carrie		2	0	0.0	()	0	0	M.Hyde		2	18	9.0	1	18	0
G.Jenkins		1	7	7.0	()	7	0	R.Cobb		1	0	0.0	0	0	0
D.Moore		1	0	0.0	(0	0	0	J.Janis		0	0	0.0	1	0	0
[DOWNED]		1	0	0.0	()	0	0	[DOWNED]		1	0	0.0	0	0	0
[OUT OF BOUNDS]		1	0	0.0	()	0	0	[TOUCHBACK]		1	0	0.0	0	0	0
Total		4	7	1.8	(0	7	0	Total		3	18	6.0	2	18	0
KICKOFF RETURNS		NO	YDS	AVG	FC	2	LG	TD	KICKOFF RETURNS		NO	YDS	AVG	FC	LG	TD
L.Murray		1	26	26.0	()	26	0	K.Dorsey		2	43	21.5	0	26	0
J.Stewart		1	16	16.0)	16	0	D.Harris		1	34	34.0	0	34	0
[OUT OF BOUNDS]		1	0	0.0)	0	0	[TOUCHBACK]		1	0	0.0	0	0	0
[TOUCHBACK]		3	0	0.0)	0	0			-	-		•	,	-
Total		2	42	21.0)	26	0	Total		3	77	25.7	0	34	0
		-			,	-		•			_	• • •	_5.,	5	٥,	5

Oakland Raiders

Final Individual Statistics

FUMBLES	FUM	LOST	OWN-REC	YDS	TD	FORCED	OPP-REC	YDS	TD	OUT-BDS
T.Carrie	1	0	1	0	0	0	0	0	0	0
M.Schaub	1	1	0	0	0	0	0	0	0	0
K.Sheets	1	1	0	0	0	0	0	0	0	0
Total	3	2	1	0	0	0	0	0	0	0
Green Bay Packers										
FUMBLES	FUM	LOST	OWN-REC	YDS	TD	FORCED	OPP-REC	YDS	TD	OUT-BDS
M.Hyde	1	0	1	0	0	0	0	0	0	0
N.Perry	0	0	0	0	0	1	0	0	0	0
S.Richardson	0	0	0	0	0	1	0	0	0	0
C.Banjo	0	0	0	0	0	0	1	0	0	0
M.Neal	0	0	0	0	0	0	1	17	0	0
Total	1	0	1	0	0	2	2	17	0	0

Final Team Statistics

	Visitor Raiders	Home Packers
TOTAL FIRST DOWNS	18	24
By Rushing	3	8
By Passing	12	12
By Penalty	3	4
THIRD DOWN EFFICIENCY	4-14-29%	9-19-47%
FOURTH DOWN EFFICIENCY	1-3-33%	1-1-100%
TOTAL NET YARDS	311	392
Total Offensive Plays (inc. times thrown passing)	64	80
Average gain per offensive play	4.9	4.9
NET YARDS RUSHING	77	115
Total Rushing Plays	17	37
Average gain per rushing play	4.5	3.1
Tackles for a loss-number and yards	1-2	5-9
NET YARDS PASSING	234	277
Times thrown - yards lost attempting to pass	3-38	2-6
Gross yards passing	272	283
PASS ATTEMPTS-COMPLETIONS-HAD INTERCEPTED	44-23-0	41-21-1
Avg gain per pass play (inc.# thrown passing)	5.0	6.4
KICKOFFS Number-In End Zone-Touchbacks	4-2-1	6-3-3
PUNTS Number and Average	7-45.6	6-42.8
Had Blocked	0	0
FGs - PATs Had Blocked	0-0	0-0
Net Punting Average	40.1	41.7
TOTAL RETURN YARDAGE (Not Including Kickoffs)	20	18
No. and Yards Punt Returns	4-7	3-18
No. and Yards Kickoff Returns	2-42	3-77
No. and Yards Interception Returns	1-13	0-0
PENALTIES Number and Yards	9-84	11-109
FUMBLES Number and Lost	3-2	1-0
TOUCHDOWNS	3	4
Rushing	1	1
Passing	2	3
EXTRA POINTS Made-Attempts	2-3	2-4
Kicking Made-Attempts	1-1	0-0
Passing Made-Attempts	0-1	1-3
Rushing Made-Attempts	1-1	1-1
FIELD GOALS Made-Attempts	0-0	1-2
RED ZONE EFFICIENCY	1-2-50%	4-5-80%
GOAL TO GO EFFICIENCY	0-0-0%	2-2-100%
SAFETIES	0	0
FINAL SCORE	21	31
TIME OF POSSESSION	25:12	34:48

Ball Possession And Drive Chart

Oa	kl	a	nd	R	ai	d	ei	S

#	Time Recd	Time Lost		How Ball Obtained	Drive Began	# Play	Yds Gain	Yds Pen	Net Yds	1st Down	Last Scrm	How Given Up
1	11:53	9:23	2:30	Kickoff	OAK 40	5	60	0	60	2	GB 40	Touchdown
2	6:56	5:01	1:55	Punt	OAK 37	3	-6	0	-6	0	OAK 31	Punt
3	3:38	1:57	1:41	Punt	GB 48	3	4	0	4	0	GB 44	Punt
4	1:37	0:27	1:10	Punt	OAK 45	3	0	0	0	0	OAK 45	Punt
5	13:37	11:50	1:47	Kickoff	OAK 20	3	2	0	2	0	OAK 22	Punt
6	5:58	4:42	1:16	Kickoff	OAK 22	3	0	29	29	2	GB 49	Punt
7	2:47	0:58	1:49	Punt	OAK 40	8	16	0	16	2	GB 26	Fumble
8	0:51	0:00	0:51	Interception	GB 42	5	10	-10	0	1	GB 42	End of Half
9	15:00	11:25	3:35	Kickoff	OAK 20	8	61	5	66	3	* GB 14	Downs
10	9:10	8:26	0:44	Punt	OAK 42	2	9	0	9	0	OAK 45	Fumble
11	4:10	0:28	3:42	Kickoff	OAK 29	8	27	0	27	2	GB 44	Punt
12	10:44	9:09	1:35	Kickoff	OAK 20	3	5	0	5	0	OAK 25	Punt
13	4:29	2:41	1:48	Missed FG	OAK 43	4	57	0	57	3	* GB 19	Touchdown
14	1:00	0:11	0:49	Punt	OAK 34	6	66	0	66	3	GB 28	Touchdown

(502) Average OAK 36

Green Ba	ay Packers
----------	------------

#	Time Recd	Time Lost		How Ball Obtained	Drive Began	# Play	Yds Gain	Yds Pen	Net Yds	1st Down	Last Scrm	How Given Up
1	15:00	11:53	3:07	Kickoff	GB 27	7	68	5	73	4	* OAK 1	Touchdown
2	9:23	6:56	2:27	Kickoff	GB 20	6	20	-10	10	1	GB 30	Punt
3	5:01	3:38	1:23	Punt	GB 12	3	-3	0	-3	0	GB 9	Punt
4	1:57	1:37	0:20	Punt	GB 11	3	0	0	0	0	GB 11	Punt
5	0:27	13:37	1:50	Punt	GB 33	6	52	15	67	3	* OAK 12	Touchdown
6	11:50	5:58	5:52	Punt	GB 34	14	68	-2	66	6	* OAK 6	Touchdown
7	4:42	2:47	1:55	Punt	GB 14	3	6	-5	1	0	GB 15	Punt
8	0:58	0:51	0:07	Fumble	OAK 39	1	0	0	0	0	OAK 39	Interception
9	11:25	9:10	2:15	Downs	GB 14	3	12	-5	7	0	GB 21	Punt
10	8:26	4:10	4:16	Fumble	GB 43	12	54	-20	34	3	* OAK 23	Field Goal
11	0:28	10:44	4:44	Punt	GB 20	11	65	15	80	5	* OAK 15	Touchdown
12	9:09	4:29	4:40	Punt	GB 25	9	50	-10	40	2	OAK 35	Missed FG
13	2:41	1:00	1:41	Kickoff	GB 28	3	1	0	1	0	GB 29	Punt
14	0:11	0:00	0:11	Kickoff	GB 20	1	-1	0	-1	0	GB 20	End of Game

(362) Average GB 26

^{*} inside opponent's 20

Time of	Possession by Quarter	1st	2nd	3rd	4th	ОТ	Total
Visitor	Oakland Raiders	7:16	5:43	8:01	4:12		25:12
Home	Green Bay Packers	7:44	9:17	6:59	10:48		34:48

Kickoff Drive No.-Start AverageRaiders: 6 - OAK 25
Packers: 4 - GB 24

Final Defensive Statistics

Oakland Raiders		Regular Defensive Plays										S	pecial ⁻	Геат	S			Misc		
	TKL	AST	СОМВ	SK	/ YDS	TFL	Q	IN	PD	FF	FR	TKL	AST	FF	FR	BL	TKL	AST	FF	FR
N.Roach	6	2	8	0	0	0	0	0	0	0	0	0	0	0	0	0	0	0	0	0
M.Burris	6	0	6	0	0	1	0	0	0	0	0	0	0	0	0	0	0	0	0	0
K.Mack	4	1	5	0	0	2	0	1	1	0	0	0	0	0	0	0	0	0	0	0
T.Branch	4	1	5	0	0	0	0	0	0	0	0	0	0	0	0	0	0	0	0	0
K.Maiava	4	0	4	0	0	0	0	0	0	0	0	0	0	0	0	0	0	0	0	0
C.Wilson	3	1	4	0	0	0	0	0	0	0	0	0	0	0	0	0	0	0	0	0
S.Harris	3	0	3	0	0	0	0	0	1	0	0	0	0	0	0	0	0	0	0	0
C.Casey	3	0	3	0	0	0	0	0	0	0	0	0	0	0	0	0	0	0	0	0
C.Woodson	2	1	3	0	0	0	0	0	0	0	0	0	0	0	0	0	0	0	0	0
S.Moore	2	0	2	0	0	1	1	0	0	0	0	0	0	0	0	0	0	0	0	0
T.Carrie	2	0	2	0	0	0	0	0	1	0	0	0	0	0	1	0	0	0	0	0
S.McGee	2	0	2	0	0	0	0	0	0	0	0	0	0	0	0	0	0	0	0	0
B.Ross	0	2	2	0	0	0	0	0	1	0	0	1	0	0	0	0	0	0	0	0
K.Burnett	1	0	1	1	0	0	1	0	0	0	0	1	0	0	0	0	0	0	0	0
L.Woodley	1	0	1	1	6	1	1	0	0	0	0	0	0	0	0	0	0	0	0	0
N.Thorpe	1	0	1	0	0	0	0	0	1	0	0	1	0	0	0	0	0	0	0	0
P.Sims	1	0	1	0	0	0	0	0	0	0	0	0	0	0	0	0	0	0	0	0
J.Dowling	1	0	1	0	0	0	0	0	0	0	0	0	0	0	0	0	0	0	0	0
K.McGill	1	0	1	0	0	0	0	0	0	0	0	0	0	0	0	0	0	0	0	0
R.Lumpkin	1	0	1	0	0	1	0	0	0	0	0	0	0	0	0	0	0	0	0	0
L.Asante	1	0	1	0	0	0	0	0	0	0	0	0	0	0	0	0	0	0	0	0
R.Robinson	1	0	1	0	0	0	0	0	0	0	0	0	0	0	0	0	0	0	0	0
J.Crawford	1	0	1	0	0	0	0	0	0	0	0	0	0	0	0	0	0	0	0	0
T.Brown	0	1	1	0	0	0	0	0	0	0	0	0	0	0	0	0	0	0	0	0
J.Tuck	0	1	1	0	0	0	0	0	0	0	0	0	0	0	0	0	0	0	0	0
C.Rogers	0	0	0	0	0	0	0	0	1	0	0	0	0	0	0	0	0	0	0	0
A.Holmes	0	0	0	0	0	0	0	0	0	0	0	1	0	0	0	0	0	0	0	0
G.Jenkins	0	0	0	0	0	0	0	0	0	0	0	1	0	0	0	0	0	0	0	0
S.Simonson	0	0	0	0	0	0	0	0	0	0	0	1	0	0	0	0	0	0	0	0
K.Sheets	0	0	0	0	0	0	0	0	0	0	0	0	0	0	0	0	1	0	0	0
J.Olawale	0	0	0	0	0	0	0	0	0	0	0	0	0	0	0	0	1	0	0	0
Total	51	10	61	2	6	6	3	1	6	0	0	6	0	0	1	0	2	0	0	0

TKL = Tackle AST = Assist COMB = Combined QH=QB Hit IN = Interception PD = Pass Defense FF = Forced Fumble FR = Fumble Recovery

Final Defensive Statistics

Green Bay Packers		Regular Defensive Plays								Special Teams							Misc			
	TKL	AST	СОМВ	SK	/ YDS	TFL	QН	IN	PD	FF	FR	TKL	AST	FF	FR	BL	TKL	AST	FF	FR
J.Rolle	5	0	5	0	0	0	0	0	0	0	0	0	0	0	0	0	0	0	0	0
D.House	3	1	4	0	0	0	0	0	3	0	0	1	0	0	0	0	0	0	0	0
J.Peppers	3	0	3	1	5	2	1	0	0	0	0	0	0	0	0	0	0	0	0	0
M.Hyde	3	0	3	0	0	1	1	0	1	0	0	0	0	0	1	0	0	0	0	0
S.Richardson	3	0	3	0	0	0	0	0	0	1	0	0	0	0	0	0	0	0	0	0
J.Lattimore	2	0	2	0	0	0	0	0	1	0	0	0	0	0	0	0	0	0	0	0
J.Elliott	1	1	2	1	15	1	1	0	1	0	0	0	0	0	0	0	0	0	0	0
S.Shields	1	1	2	0	0	0	0	0	1	0	0	0	0	0	0	0	0	0	0	0
C.Banjo	1	1	2	0	0	0	0	0	0	0	1	0	0	0	0	0	0	0	0	0
T.Williams	1	1	2	0	0	0	0	0	0	0	0	0	0	0	0	0	0	0	0	0
J.Boyd	1	1	2	0	0	0	0	0	0	0	0	0	0	0	0	0	0	0	0	0
K.Thornton	1	1	2	0	0	0	0	0	0	0	0	0	0	0	0	0	0	0	0	0
N.Perry	1	0	1	1	18	0	0	0	0	1	0	0	0	0	0	0	0	0	0	0
D.Goodson	1	0	1	0	0	0	0	0	1	0	0	0	0	0	0	0	0	0	0	0
S.Barrington	1	0	1	0	0	0	0	0	0	0	0	1	0	0	0	0	0	0	0	0
B.Raji	1	0	1	0	0	0	0	0	0	0	0	0	0	0	0	0	0	0	0	0
A.Hawk	1	0	1	0	0	0	0	0	0	0	0	0	0	0	0	0	0	0	0	0
M.Daniels	1	0	1	0	0	0	0	0	0	0	0	0	0	0	0	0	0	0	0	0
D.Jones	1	0	1	0	0	0	0	0	0	0	0	0	0	0	0	0	0	0	0	0
M.Pennel	1	0	1	0	0	0	0	0	0	0	0	0	0	0	0	0	0	0	0	0
C.Gray	1	0	1	0	0	0	0	0	0	0	0	0	0	0	0	0	0	0	0	0
C.Bradford	1	0	1	0	0	0	0	0	0	0	0	0	0	0	0	0	0	0	0	0
K.Jones	1	0	1	0	0	0	0	0	0	0	0	0	0	0	0	0	0	0	0	0
T.Miller	1	0	1	0	0	0	0	0	0	0	0	0	0	0	0	0	0	0	0	0
A.Mulumba	0	1	1	0	0	0	0	0	0	0	0	1	0	0	0	0	0	0	0	0
J.Bush	0	1	1	0	0	0	0	0	0	0	0	0	0	0	0	0	0	0	0	0
M.Neal	0	0	0	0	0	0	1	0	0	0	1	0	0	0	0	0	0	0	0	0
C.Matthews	0	0	0	0	0	0	1	0	0	0	0	0	0	0	0	0	0	0	0	0
A.Hubbard	0	0	0	0	0	0	0	0	1	0	0	0	1	0	0	0	0	0	0	0
M.Burnett	0	0	0	0	0	0	0	0	1	0	0	0	0	0	0	0	0	0	0	0
R.White	0	0	0	0	0	0	0	0	1	0	0	0	0	0	0	0	0	0	0	0
D.Adams	0	0	0	0	0	0	0	0	0	0	0	1	0	0	0	0	0	0	0	0
J.Doughty	0	0	0	0	0	0	0	0	0	0	0	1	0	0	0	0	0	0	0	0
M.White	0	0	0	0	0	0	0	0	0	0	0	1	0	0	0	0	0	0	0	0
C.Harper	0	0	0	0	0	0	0	0	0	0	0	0	1	0	0	0	0	0	0	0
D.Harris	0	0	0	0	0	0	0	0	0	0	0	0	0	0	0	0	1	0	0	0
Total	37	9	46	3	38	4	5	0	11	2	2	6	2	0	1	0	1	0	0	0

17:01

First Half Summary

Packers

PERIOD SCORES TIME OF POSSESSION $7 \ 0 = 7$ Raiders 12:59

8 14 = 22

Raiders Packers

			Scoring Plays —		
Team	Qtr	Time	Play Description (Extra Point) (Drive Info)	Visitor	Home
Packers	1	11:53	E.Lacy 1 yd. run (A.Rodgers-J.Nelson pass) (7-73, 3:07)	0	8
Raiders	1	9:23	M.Jones-Drew 40 yd. run (K.Goessling kick) (5-60, 2:30)	7	8
Packers	2	13:37	J.Nelson 12 yd. pass from A.Rodgers (pass failed) (6-67, 1:50)	7	14
Packers	2	5:58	A.Quarless 6 yd. pass from A.Rodgers (J.Starks run) (14-66, 5:52)	7	22

	Oakland Raiders	Green Bay Packers
TOTAL FIRST DOWNS	7	14
First Downs Rushing-Passing-by Penalty	2 - 3 - 2	5 - 6 - 3
THIRD DOWN EFFICIENCY	3-9-33%	4-10-40%
TOTAL NET YARDS	86	211
Total Offensive Plays	33	43
NET YARDS RUSHING	48	78
NET YARDS PASSING	38	133
Gross Yards Passing	61	139
Times thrown-yards lost attempting to pass	2-23	1-6
Pass Attempts-Completions-Had Intercepted	22 - 11 - 0	22 - 9 - 1
Punts-Number and Average	5 - 45	4 - 44
Penalties-Number and Yards	7 - 54	6 - 69
Fumbles-Number and Lost	2 - 1	1 - 0
Red Zone Efficiency	0-0-0%	3-3-100%
Average Drive Start	OAK 39	GB 26

	0	akland	Raide	rs						Gre	en Bay	Packe	ers				
RUSHING			ATT	YDS	AVG		LG	TD	RUSHING			ATT	YDS	AV	G	LG	TD
M.Jones-Drew			3	45	15.0		40	1	E.Lacy			6	36	6.	0	17	1
D.McFadden			3	5	1.7		3	0	D.Harris			7	33	4.	7	17	C
K.Sheets			1	0	0.0		0	0	J.Starks			7	9	1.	3	5	C
L.Murray			2	-2	-1.0		0	0									
Total			9	48	5.3		40	1	Total			20	78	3.	9	17	1
PASSING	ATT	СМР	YDS	SK/YD	TD L	.G I	[N	RT	PASSING	ATT	СМР	YDS	SK/YD	TD	LG	IN	RT
M.Schaub	22	11	61	2/23	0	16	0	56.2	A.Rodgers	20	9	139	1/6	2	32	0	101.9
									M.Flynn	2	0	0	0/0	0	0	1	0.0
Total	22	11	61	2/23	0	16	0	56.3	Total	22	9	139	1/6	2	32	1	73.9
PASS RECEIVING		TAR	REC	YDS	AVG		LG	TD	PASS RECEIVING		TAR	REC	YDS	AV	G	LG	TD
J.Jones		8	3	27	9.0		12	0	D.Harris		3	2	42	21.	0	31	C
K.Sheets		3	2	7	3.5		6	0	R.Rodgers		3	2	40	20.	0	32	C
M.Rivera		4	2	3	1.5		3	0	J.Starks		5	2	32	16.	0	23	C
R.Streater		2	1	16	16.0		16	0	J.Nelson		4	2	19	9.	5	12	1
D.Moore		2	1	6	6.0		6	0	A.Quarless		1	1	6	6.	0	6	1
M.Reece		1	1	4	4.0		4	0	R.Cobb		3	0	0	0.	0	0	C
D.McFadden		1	1	-2	-2.0		-2	0	J.Boykin		2	0	0	0.	0	0	C
									D.Adams		1	0	0	0.	0	0	C
Total		21	11	61	5.5		16	0	Total		22	9	139	15.	4	32	2

Oakland Raiders		Regular Defensive Plays									Special Teams								Misc			
	TKL	AST	AST COMB SK / YDS TFL Q IN PD F								FR	TKL	AST	FF	FR	BL	TKL	AST	FF	FR		
N.Roach	6	2	8	0	0	0	0	0	0	0	0	0	0	0	0	0	0	0	0	0		
T.Branch	4	1	5	0	0	0	0	0	0	0	0	0	0	0	0	0	0	0	0	0		
K.Mack	4	1	5	0	0	2	0	1	1	0	0	0	0	0	0	0	0	0	0	0		
C.Woodson	2	1	3	0	0	0	0	0	0	0	0	0	0	0	0	0	0	0	0	0		
Total	16	5	21	0	0	2	0	1	1	0	0	0	0	0	0	0	0	0	0	0		

First Half Summary

Green Bay Packers			R		Special Teams						Misc									
	TKL	AST	СОМВ	SK	/ YDS	TFL	QН	IN	PD	FF	FR	TKL	AST	FF	FR	BL	TKL	AST	FF	FR
D.House	3	1	4	0	0	0	0	0	3	0	0	1	0	0	0	0	0	0	0	0
J.Peppers	3	0	3	1	5	2	1	0	0	0	0	0	0	0	0	0	0	0	0	0
M.Hyde	2	0	2	0	0	1	1	0	1	0	0	0	0	0	1	0	0	0	0	0
J.Boyd	1	1	2	0	0	0	0	0	0	0	0	0	0	0	0	0	0	0	0	0
Total	9	2	11	1	5	3	2	0	4	0	0	1	0	0	1	0	0	0	0	0

First Quarter Play By Play 8/22/2014

GB wins toss, elects to Receive, and OAK elects to defend the North goal.

K.Goessling kicks 72 yards from OAK 35 to GB -7. D.Harris to GB 27 for 34 yards (B.Ross).

Green Bay Packers at 15:00, (1st play from scrimmage 14:54)

1-10-GB 27	(14:54) E.Lacy left end to GB 31 for 4 yards (P.Sims).	
2-6-GB 31	(14:31) (No Huddle, Shotgun) E.Lacy left guard to GB 30 for -1 yards (S.Moore).	
3-7-GB 30	(14:31) (No Huddle, Shotgun) PENALTY on OAK-J.Tuck, Neutral Zone Infraction, 5 yards, enforced at GB 30 - No Play.	
3-2-GB 35	(13:47) (No Huddle, Shotgun) A.Rodgers pass short middle to R.Rodgers to OAK 33 for 32 yards (C.Woodson).	P1
1-10-OAK 33	(13:22) E.Lacy right guard to OAK 21 for 12 yards (T.Branch).	R2
<u>1-10-OAK 21</u>	(12:50) (No Huddle, Shotgun) E.Lacy right guard to OAK 4 for 17 yards (N.Roach).	R3
<u>1-4-OAK 4</u>	(12:22) E.Lacy right guard to OAK 1 for 3 yards (T.Carrie).	
2-1-OAK 1	(11:58) (No Huddle, Shotgun) E.Lacy up the middle for 1 yard, TOUCHDOWN.	R4
	TWO-POINT CONVERSION ATTEMPT. A.Rodgers pass to J.Nelson is complete. ATTEMPT SUCCEEDS.	

OAK 0 GB 8, 7 plays, 73 yards, 1 penalty, 3:07 drive, 3:07 elapsed

M.Crosby kicks 48 yards from GB 35 to OAK 17, out of bounds.

Oakland Raiders at 11:53

1-10-OAK 40	(11:53) M.Schaub pass short left to J.Jones to OAK 49 for 9 yards (S.Shields).	
	Penalty on GB-A.Hawk, Illegal Contact, declined.	
2-1-OAK 49	(11:28) M.Jones-Drew up the middle to GB 48 for 3 yards (B.Raji).	R1
<u>1-10-GB 48</u>	(10:48) (Shotgun) M.Schaub pass short right to J.Jones to GB 42 for 6 yards (T.Williams).	
2-4-GB 42	(10:09) K.Boothe reported in as eligible. M.Jones-Drew left tackle to GB 40 for 2 yards (A.Hawk, S.Shields).	
3-2-GB 40	(9:32) M.Jones-Drew right end for 40 yards, TOUCHDOWN.	R2
	K.Goessling extra point is GOOD, Center-J.Condo, Holder-M.King.	

OAK 7 GB 8, 5 plays, 60 yards, 2:30 drive, 5:37 elapsed

K.Goessling kicks 74 yards from OAK 35 to GB -9. D.Harris, Touchback.

Green Bay Packers at 9:23

1-10-GB 20	(9:23) (Shotgun) A.Rodgers pass short middle to R.Rodgers to GB 28 for 8 yards (T.Branch; N.Roach).
2-2-GB 28	(9:01) (No Huddle) J.Starks right tackle to GB 29 for 1 yard (S.Moore).
3-1-GB 29	(8:39) (No Huddle) J.Starks right guard to GB 31 for 2 yards (N.Roach).
<u>1-10-GB 31</u>	(8:09) (No Huddle) A.Rodgers pass incomplete deep right to J.Nelson [S.Moore].
2-10-GB 31	(8:02) (No Huddle, Shotgun) A.Rodgers pass incomplete short left to J.Boykin.
3-10-GB 31	(7:57) (No Huddle, Shotgun) A.Rodgers pass short middle to J.Starks to GB 40 for 9 yards (K.Mack).
4-1-GB 40	(7:13) (No Huddle) J.Starks left end to GB 41 for 1 yard (C.Woodson).
	PENALTY on GB-J.Tretter, Offensive Holding, 10 yards, enforced at GB 40 - No Play.
4-11-GB 30	(7:05) T.Masthay punts 48 yards to OAK 22, Center-B.Goode. T.Carrie MUFFS catch, and recovers at OAK 22. T.Carrie to OAK 22 for no gain (D.House). PENALTY on GB-J.Bush, Interference with Opportunity to Catch, 15 yards, enforced at OAK 22. Penalty on GB-J.Lattimore, Illegal Formation, declined.
Oakland Raiders at	t 6:56

R5

0

1-10-OAK 37	(6:56) K.Boothe reported in as eligible. M.Schaub sacked at OAK 32 for -5 yards (J.Peppers).
	Penalty on OAK-K.Boothe, Offensive Holding, declined.
2-15-OAK 32	(6:29) (Shotgun) D.McFadden right guard to OAK 33 for 1 yard (M.Daniels).
3-14-OAK 33	(5:50) (Shotgun) M.Schaub pass short right to D.McFadden to OAK 31 for -2 yards (M.Hyde).
4-16-OAK 31	(5:11) M.King punts 57 yards to GB 12, Center-J.Condo. R.Cobb to GB 12 for no gain (N.Thorpe).

Green Bay Packers at 5:01

1-10-GB 12	(5:01) A.Rodgers pass incomplete short middle to J.Starks.
2-10-GB 12	(4:57) (No Huddle) J.Starks left tackle to GB 15 for 3 yards (K.Mack, C.Woodson).
3-7-GB 15	(4:27) (No Huddle, Shotgun) A.Rodgers sacked at GB 9 for -6 yards (L.Woodley).
4-13-GB 9	(3:49) T.Masthay punts 39 yards to GB 48, Center-B.Goode, downed by GB-S.Richardson.

Oakland Raiders at 3:38

1-10-GB 48	(3:38) D.McFadden left end to GB 45 fo	or 3 yards (J.Peppers).
2-7-GB 45	(2:57) K.Boothe reported in as eligible.	D.McFadden left end to G

(2:57) K.Boothe reported in as eligible. D.McFadden left end to GB 44 for 1 yard (D.Jones, J.Boyd).

Timeout #1 by OAK at 02:12.

	3-6-GB 44	(2:12) (Shotgun) M.Schaub pass incomplete short middle to J.Jones (S.Shields).
	4-6-GB 44	(2:09) M.King punts 33 yards to GB 11, Center-J.Condo, downed by OAK-N.Thorpe.
G	reen Bay Packers a	t 1:57
	1-10-GB 11	(1:57) (Shotgun) A.Rodgers pass incomplete short middle to R.Cobb.
	2-10-GB 11	(1:54) (No Huddle, Shotgun) A.Rodgers pass incomplete short left to R.Cobb (C.Rogers).
	3-10-GB 11	(1:50) (No Huddle, Shotgun) A.Rodgers pass incomplete short left to J.Starks.
		Penalty on GB-D.Bakhtiari, Offensive Holding, declined.

(1:45) T.Masthay punts 44 yards to OAK 45, Center-B.Goode, out of bounds.

Oakland Raiders at 1:37

4-10-GB 11

1-10-OAK 45	(1:37) (Shotgun) M.Schaub pass incomplete short middle to J.Jones.
2-10-OAK 45	(1:33) (Shotgun) M.Schaub pass short right to M.Rivera to OAK 45 for no gain (D.House; T.Williams).
3-10-OAK 45	(:42) (Shotgun) M.Schaub pass incomplete short middle to J.Jones (D.House) [M.Hyde].
4-10-OAK 45	(:37) M.King punts 38 yards to GB 17, Center-J.Condo. M.Hyde MUFFS catch, and recovers at GB 18. M.Hyde to GB 18 for no gain (A.Holmes). PENALTY on OAK-N Thorne Unnecessary Roughness 15 yards, enforced at GB 18.

Green Bay Packers at 0:27

1-10-GB 33 (:27) D.Harris up the middle to GB 35 for 2 yards (K.Mack; N.Roach).

PENALTY on OAK-S.Moore, Unnecessary Roughness, 15 yards, enforced at GB 35.

END OF QUARTER		Time	First Downs				Efficiencies		
	Score	Poss	R	P	X	T	3 Down	4 Down	
Oakland Raiders	7	7:16	2	0	0	2	1/4	0/0	
Green Bay Packers	8	7:44	4	1	1	6	2/5	0/0	

X6

Oakland Raiders vs Green Bay Packers at Lambeau Field Second Quarter **Play By Play** 8/22/2014 Green Bay Packers continued. 1-10-50 (15:00) (Shotgun) A.Rodgers pass short middle to D.Harris to OAK 19 for 31 yards (T.Branch, T.Brown). **P7** 1-10-OAK 19 (14:13) (No Huddle, Shotgun) A.Rodgers pass short right to J.Nelson pushed ob at OAK 12 for 7 yards (T.Carrie). 2-3-OAK 12 (13:52) (No Huddle, Shotgun) A.Rodgers pass incomplete short right to R.Rodgers. 3-3-OAK 12 (13:46) (No Huddle) A.Rodgers pass incomplete short right to J.Nelson (T.Carrie). 4-3-OAK 12 (13:42) (Shotgun) A.Rodgers pass short right to J.Nelson for 12 yards, TOUCHDOWN. P8 TWO-POINT CONVERSION ATTEMPT. A.Rodgers pass to D.Adams is incomplete. ATTEMPT FAILS. OAK 7 GB 14, 6 plays, 67 yards, 1 penalty, 1:50 drive, 1:23 elapsed M.Crosby kicks 65 yards from GB 35 to end zone, Touchback. Oakland Raiders at 13:37 1-10-OAK 20 (13:37) L.Murray right tackle to OAK 18 for -2 yards (J.Peppers). 2-12-OAK 18 (12:52) (Shotgun) M.Schaub pass short left to M.Reece pushed ob at OAK 22 for 4 yards (D.House). 3-8-OAK 22 (12:09) (Shotgun) M.Schaub pass incomplete short middle to M.Rivera (M.Burnett). 4-8-OAK 22 (12:04) M.King punts 62 yards to GB 16, Center-J.Condo. M.Hyde to GB 34 for 18 yards (K.Burnett). Green Bay Packers at 11:50 1-10-GB 34 (11:50) D.Harris up the middle to GB 43 for 9 yards (N.Roach). PENALTY on GB-J.Kuhn, Offensive Holding, 10 yards, enforced at GB 38. **R9** 1-16-GB 28 (11:26) D.Harris right tackle to GB 45 for 17 yards (T.Branch). 1-10-GB 45 (10:51) D.Harris right end to GB 48 for 3 yards (N.Roach). OAK-S.Moore was injured during the play. 2-7-GB 48 (10:21) A.Rodgers pass short middle to D.Harris to OAK 41 for 11 yards (N.Roach). P10 1-10-OAK 41 (9:52) (No Huddle) D.Harris right end to OAK 40 for 1 yard (M.Burris). 2-9-OAK 40 (9:22) (No Huddle) A.Rodgers pass incomplete short right to J.Nelson. X11 PENALTY on OAK-T.Carrie, Illegal Contact, 5 yards, enforced at OAK 40 - No Play. 1-10-OAK 35 (9:18) (No Huddle, Shotgun) A.Rodgers pass incomplete short right to J.Starks. 2-10-OAK 35 (9:14) (No Huddle) J.Starks right end to OAK 30 for 5 yards (N.Roach). P12 3-5-OAK 30 (8:36) (No Huddle, Shotgun) A.Rodgers pass short right to J.Starks to OAK 7 for 23 yards (T.Branch). 1-7-OAK 7 (7:58) (No Huddle, Shotgun) J.Starks right end to OAK 8 for -1 yards (K.Mack). 2-8-OAK 8 (7:29) (No Huddle, Shotgun) A.Rodgers pass incomplete short left to R.Cobb. 3-8-OAK 8 (7:23) (No Huddle, Shotgun) J.Starks left guard to OAK 6 for 2 yards (S.McGee). PENALTY on OAK-A.Smith, Unsportsmanlike Conduct, 3 yards, enforced at OAK 6. X13 1-3-OAK 3 (6:43) A.Rodgers pass incomplete short left to J.Boykin. 2-3-OAK 3 (6:39) (No Huddle, Shotgun) J.Starks up the middle to OAK 6 for -3 yards (K.Mack). P14 3-6-OAK 6 (6:02) (No Huddle, Shotgun) A.Rodgers pass short middle to A.Quarless for 6 yards, TOUCHDOWN. TWO-POINT CONVERSION ATTEMPT. A.Rodgers pass is incomplete. ATTEMPT FAILS. PENALTY on OAK-N.Thorpe, Defensive Pass Interference, 1 yard, enforced at OAK 2 - No Play. Penalty on OAK-C. Woodson, Defensive Holding, declined. TWO-POINT CONVERSION ATTEMPT. J.Starks rushes up the middle. ATTEMPT SUCCEEDS. OAK 7 GB 22, 14 plays, 66 yards, 2 penalties, 5:52 drive, 9:02 elapsed M.Crosby kicks 59 yards from GB 35 to OAK 6. J.Stewart to OAK 22 for 16 yards (S.Barrington). Oakland Raiders at 5:58, (1st play from scrimmage 5:50) 1-10-OAK 22 (5:50) M.Schaub pass incomplete short left to D.Moore. PENALTY on GB-S.Shields, Defensive Pass Interference, 11 yards, enforced at OAK 22 - No Play. X3 1-10-OAK 33 (5:43) M.Schaub pass incomplete deep left to D.Moore. X4 PENALTY on GB-S.Shields, Defensive Pass Interference, 18 yards, enforced at OAK 33 - No Play. 1-10-GB 49 (5:40) L.Murray right guard to GB 49 for no gain (J.Lattimore). 2-10-GB 49 (5:02) M.Schaub pass incomplete deep left to J.Jones. 3-10-GB 49 (4:57) (Shotgun) M.Schaub pass incomplete short right to M.Rivera [C.Matthews].

Green Bay Packers at 4:42

4-10-GB 49

1-10-GB 14 (4:42) D.Harris left end to GB 18 for 4 yards (C.Woodson).

2-6-GB 18 (4:07) D.Harris right guard to GB 20 for 2 yards (J.Tuck; C.Wilson).

(4:50) M.King punts 35 yards to GB 14, Center-J.Condo, fair catch by M.Hyde.

	Oakland Raiders vs Green Bay Packers at Lambeau Field	
3-4-GB 20	(4:07) (Shotgun) PENALTY on GB-D.Harris, False Start, 5 yards, enforced at GB 20 - No Play.	
3-9-GB 15	(3:03) (Shotgun) M.Flynn pass incomplete short left to D.Adams.	
4-9-GB 15	(2:58) T.Masthay punts 45 yards to OAK 40, Center-B.Goode. D.Moore to OAK 40 for no gain (A.Mulumba, A.Hubbard).	
Oakland Raiders at	2:47	
1-10-OAK 40	(2:47) (Shotgun) M.Schaub pass short left to D.Moore to OAK 46 for 6 yards (J.Boyd, J.Bush).	
2-4-OAK 46	(2:13) (Shotgun) K.Sheets right end to OAK 46 for no gain (S.Barrington).	
Two-Minute Warnin	g S	
3-4-OAK 46	(2:00) (Shotgun) M.Schaub pass short left to R.Streater pushed ob at GB 38 for 16 yards (S.Richardson).	P5
<u>1-10-GB 38</u>	(1:54) (Shotgun) M.Schaub pass short left to J.Jones to GB 26 for 12 yards (D.House).	P6
<u>1-10-GB 26</u>	(1:31) (No Huddle, Shotgun) M.Schaub pass incomplete short left to K.Sheets (J.Lattimore).	
2-10-GB 26	(1:26) (Shotgun) M.Schaub pass incomplete deep left to D.Moore (D.House).	
3-10-GB 26	(1:20) (Shotgun) M.Schaub pass incomplete short right.	
4-10-GB 26	(1:10) (Shotgun) M.Schaub sacked at GB 40 for -14 yards (N.Perry). FUMBLES (N.Perry), RECOVERED by GB-M.Neal at GB 44. M.Neal to OAK 39 for 17 yards (K.Sheets).	
Green Bay Packers		
1-10-OAK 39	(:58) (Shotgun) M.Flynn pass short right intended for D.Harris INTERCEPTED by K.Mack at OAK 45. K.Mack to GB 42 for 13 yards (D.Harris).	
Oakland Raiders at	0:51	
1-10-GB 42	(:51) (Shotgun) M.Schaub pass short left to M.Rivera pushed ob at GB 39 for 3 yards (D.House) [M.Neal].	
2-7-GB 39	(:47) (Shotgun) M.Schaub pass short left to K.Sheets to GB 33 for 6 yards (M.Hyde).	
	Timeout #2 by OAK at 00:40.	
3-1-GB 33	(:40) (Shotgun) M.Schaub pass short right to K.Sheets to GB 32 for 1 yard (J.Rolle).	P7
<u>1-10-GB 32</u>	(:16) (No Huddle, Shotgun) M.Schaub pass incomplete deep left to J.Jones (D.House).	
2-10-GB 32	(:10) (Shotgun) M.Schaub pass incomplete short right to M.Rivera.	
	PENALTY on OAK-D.Penn, Offensive Holding, 10 yards, enforced at GB 32 - No Play.	
2-20-GB 42	(:03) (Shotgun) M.Schaub pass incomplete deep left to R.Streater (M.Hyde).	

END OF QUARTER		Time	First Downs				Efficiencies		
	Score	Poss	R	P	\mathbf{X}	T	3 Down	4 Down	
Oakland Raiders	7	5:43	0	3	2	5	2/5	0/1	
Green Bay Packers	22	9:17	1	5	2	8	2/5	1/1	

Oakland Raiders vs Green Bay Packers at Lambeau Field Third Quarter Play By Play 8/22/2014 OAK elects to Receive, and GB elects to defend the South goal. M.Crosby kicks 65 yards from GB 35 to end zone, Touchback. Oakland Raiders at 15:00, (1st play from scrimmage 14:59) 1-10-OAK 20 (14:59) M.Schaub pass short left to J.Jones to OAK 29 for 9 yards (J.Rolle). 2-1-OAK 29 R8 (14:25) L.Murray left guard to OAK 35 for 6 yards (J.Lattimore). 1-10-OAK 35 (13:46) M.Schaub pass deep right to D.Moore to GB 25 for 40 yards (M.Hyde). **P9** 1-10-GB 25 (13:05) L.Murray right guard to GB 20 for 5 yards (K.Thornton). 2-5-GB 20 (12:28) M.Schaub pass incomplete deep right to D.Moore. PENALTY on GB-D. Goodson, Illegal Contact, 5 yards, enforced at GB 20 - No Play. X10 1-10-GB 15 (12:22) L.Murray right guard to GB 14 for 1 yard (J.Elliott; K.Thornton). 2-9-GB 14 (11:42) (Shotgun) M.Schaub pass incomplete short left to M.Reece. 3-9-GB 14 (11:36) (Shotgun) M.Schaub pass short right to J.Jones for 14 yards, TOUCHDOWN. The Replay Official challenged the pass completion ruling, and the play was REVERSED. (Shotgun) M.Schaub pass incomplete short right to J.Jones. 4-9-GB 14 (11:30) (Shotgun) M.Schaub pass incomplete short middle to R.Streater. Green Bay Packers at 11:25 1-10-GB 14 (11:25) D.Harris up the middle to GB 18 for 4 yards (K.Maiava). 2-6-GB 18 (11:00) (No Huddle) D.Harris right end to GB 20 for 2 yards (C.Wilson). 3-4-GB 20 (11:00) (No Huddle, Shotgun) PENALTY on GB-D.Harris, False Start, 5 yards, enforced at GB 20 - No Play. 3-9-GB 15 (10:03) (Shotgun) M.Flynn up the middle to GB 21 for 6 yards (C.Wilson). 4-3-GB 21 (9:18) T.Masthay punts 37 yards to OAK 42, Center-B.Goode. T.Carrie to OAK 42 for no gain (D.Adams). Oakland Raiders at 9:10 1-10-OAK 42 (9:10) M.McGloin pass short right to A.Holmes to OAK 45 for 3 yards (D.Goodson). 2-7-OAK 45 (8:37) K.Sheets right tackle to GB 49 for 6 yards (S.Richardson), FUMBLES (S.Richardson), RECOVERED by GB-C.Banjo at GB 43. C.Banjo to GB 43 for no gain (J.Olawale). OAK-K.Sheets was injured during the play. The Replay Official challenged the fumble ruling, and the play was Upheld. Green Bay Packers at 8:26 1-10-GB 43 (8:26) (Shotgun) M.Flynn pass short left to J.Stoneburner to OAK 48 for 9 yards (M.Burris). R15 2-1-OAK 48 (8:01) (No Huddle) D.Harris up the middle to OAK 44 for 4 yards (C.Casey). 1-10-OAK 44 (7:37) (No Huddle) M.Flynn pass short right to J.Stoneburner to OAK 40 for 4 yards (J.Dowling). 2-6-OAK 40 (7:04) (No Huddle, Shotgun) M.Flynn pass incomplete short left to M.White. 3-6-OAK 40 (7:01) (No Huddle, Shotgun) D.Harris left guard to OAK 32 for 8 yards (C.Wilson, B.Ross). R16 1-10-OAK 32 (6:30) (No Huddle) D.Harris left tackle to OAK 27 for 5 yards (S.McGee, B.Ross). 2-5-OAK 27 (5:51) (No Huddle) M.Flynn pass incomplete short left to J.Janis. 3-5-OAK 27 (5:51) (No Huddle, Shotgun) PENALTY on GB-A.Tiller, False Start, 5 yards, enforced at OAK 27 - No Play. 3-10-OAK 32 (5:48) (Shotgun) M.Flynn pass short middle to M.White to OAK 13 for 19 yards (M.Burris). P17 (5:14) (No Huddle) D.Harris left end to OAK 10 for 3 yards (M.Burris). 1-10-OAK 13 PENALTY on GB-A.Tiller, Personal Foul, 15 yards, enforced at OAK 13 - No Play. 1-25-OAK 28 (4:56) (No Huddle, Shotgun) M.Flynn pass short right to M.Hill to OAK 23 for 5 yards (K.Maiava). 2-20-OAK 23 (4:23) (No Huddle, Shotgun) M.Flynn pass incomplete short middle to D.Adams. 3-20-OAK 23 (4:20) (No Huddle, Shotgun) M.Flynn pass incomplete deep right to D.Adams (B.Ross). 4-20-OAK 23 (4:14) M.Crosby 41 yard field goal is GOOD, Center-B.Goode, Holder-T.Masthay. OAK 7 GB 25, 12 plays, 34 yards, 4:16 drive, 10:50 elapsed M.Crosby kicks 62 yards from GB 35 to OAK 3. L.Murray pushed ob at OAK 29 for 26 yards (J.Doughty). Oakland Raiders at 4:10, (1st play from scrimmage 4:05) 1-10-OAK 29 (4:05) M.McGloin pass short middle to B.Leonhardt to OAK 43 for 14 yards (S.Richardson). P11 1-10-OAK 43 (3:25) L.Murray right guard to OAK 45 for 2 yards (M.Pennel, C.Banjo).

1-10-OAK 29 (4:05) M.McGloin pass short middle to B.Leonhardt to OAK 43 for 14 yards (S.Richardson).

1-10-OAK 43 (3:25) L.Murray right guard to OAK 45 for 2 yards (M.Pennel, C.Banjo).

2-8-OAK 45 (2:40) (Shotgun) M.McGloin pass incomplete short left to B.Leonhardt (J.Elliott).

3-8-OAK 45 (2:37) (Shotgun) M.McGloin pass short right to G.Little pushed ob at GB 49 for 6 yards.

4-2-GB 49 (1:55) (Shotgun) M.McGloin pass short right to L.Murray to GB 29 for 20 yards (C.Banjo).

Penalty on GB-S.Barrington, Illegal Contact, declined.
Penalty on GB-J.Rolle, Defensive Holding, declined.

1-10-GB 29 (1:24) M.McGloin sacked at GB 44 for -15 yards (J.Elliott).

2-25-GB 44	(:45) (Shotgun) M.McGloin pass incomplete short right to L.Murray.
3-25-GB 44	(:41) (Shotgun) M.McGloin pass incomplete short right to J.Murphy.
4-25-GB 44	(:37) M.King punts 44 yards to end zone, Center-J.Condo, Touchback.

Green Bay Packers at 0:28

1-10-GB 20 (:28) S.Tolzien pass incomplete short left to A.Gillett (S.Harris).

2-10-GB 20 (:24) M.Hill right end to GB 20 for no gain (S.Harris).

END OF QUARTER		Time	First Downs				Efficiencies	
	Score	Poss	R	P	X	T	3 Down	4 Down
Oakland Raiders	7	8:01	1	3	1	5	0/3	1/2
Green Bay Packers	25	6:59	2	1	0	3	2/4	0/0

Fourth Quarter Play By Play 8/22/2014 Green Bay Packers continued. 3-10-GB 20 (15:00) (Shotgun) S.Tolzien pass short left to J.Stoneburner to GB 36 for 16 yards (C.Casey). P18 1-10-GB 36 (14:25) (Shotgun) S.Tolzien pass short left to R.Taylor pushed ob at OAK 49 for 15 yards (K.Maiava). GB-A.Tiller was injured during the play. P19 1-10-OAK 49 (13:52) (Shotgun) S.Tolzien pass short middle to A.Gillett to OAK 41 for 8 yards (K.McGill). 2-2-OAK 41 R20 (13:17) M.Hill right end to OAK 38 for 3 yards (S.Harris). 1-10-OAK 38 (12:37) (Shotgun) S.Tolzien pass short left to R.Taylor to OAK 31 for 7 yards (K.Maiava). 2-3-OAK 31 (12:03) M.Hill right guard to OAK 29 for 2 yards (M.Burris). X21 PENALTY on OAK-K.Burnett, Unsportsmanlike Conduct, 15 yards, enforced at OAK 29. 1-10-OAK 14 (11:30) M.Hill left end to OAK 15 for -1 yards (M.Burris). 2-11-OAK 15 (10:54) (Shotgun) S.Tolzien pass incomplete short left to M.Hill. 3-11-OAK 15 (10:50) (Shotgun) S.Tolzien pass short right to A.Gillett for 15 yards, TOUCHDOWN. P22 PENALTY on OAK-E.Ladson, Roughing the Passer, 15 yards, enforced between downs. TWO-POINT CONVERSION ATTEMPT. S. Tolzien pass to A. Gillett is incomplete. ATTEMPT FAILS. OAK 7 GB 31, 11 plays, 80 yards, 1 penalty, 4:44 drive, 4:16 elapsed M.Crosby kicks 50 yards from 50 to end zone, Touchback. Oakland Raiders at 10:44 1-10-OAK 20 (10:44) J.Stewart right guard to OAK 23 for 3 yards (C.Gray). 2-7-OAK 23 (10:07) J.Stewart right end to OAK 25 for 2 yards (C.Bradford). 3-5-OAK 25 (9:23) (Shotgun) M.McGloin pass incomplete short right to A.Holmes (D.Goodson). 4-5-OAK 25 (9:17) M.King punts 50 yards to GB 25, Center-J.Condo, fair catch by J.Janis. Green Bay Packers at 9:09 1-10-GB 25 (9:09) L.Perkins right end to GB 26 for 1 yard (M.Burris). 2-9-GB 26 P23 (8:32) S.Tolzien pass deep left to C.Harper ran ob at OAK 47 for 27 yards. 1-10-OAK 47 (8:11) L.Perkins left end pushed ob at OAK 44 for 3 yards (N.Thorpe). 2-7-OAK 44 (7:37) L.Perkins right end to OAK 47 for -3 yards (R.Lumpkin). 3-10-OAK 47 (7:00) (Shotgun) S.Tolzien pass short middle to J.Perillo to OAK 34 for 13 yards (L.Asante). P24 1-10-OAK 34 (6:23) L.Perkins up the middle to OAK 29 for 5 yards (L.Asante). PENALTY on GB-A.Adams, Offensive Holding, 10 yards, enforced at OAK 34 - No Play. 1-20-OAK 44 (5:56) L.Perkins right end to OAK 41 for 3 yards (R.Robinson). 2-17-OAK 41 (5:20) (Shotgun) S.Tolzien pass short middle to C.Harper to OAK 35 for 6 yards (C.Casey). 3-11-OAK 35 (4:38) (Shotgun) S.Tolzien pass incomplete short left to J.Janis (N.Thorpe). 4-11-OAK 35 (4:32) M.Crosby 53 yard field goal is No Good, Wide Left, Center-B.Goode, Holder-T.Masthay. Oakland Raiders at 4:29 1-10-OAK 43 (4:29) M.McGloin pass short right to B.Butler to GB 44 for 13 yards (J.Rolle). P13 1-10-GB 44 (3:55) M.McGloin pass deep middle to S.Simonson to GB 23 for 21 yards (J.Rolle). P14 (3:21) (Shotgun) G.Atkinson left end to GB 19 for 4 yards (K.Jones, A.Mulumba). 1-10-GB 23 2-6-GB 19 (2:47) (Shotgun) M.McGloin pass short middle to B.Butler for 19 yards, TOUCHDOWN. P15 TWO-POINT CONVERSION ATTEMPT. M.McGloin pass to J.Criner is incomplete. ATTEMPT FAILS. OAK 13 GB 31, 4 plays, 57 yards, 1:48 drive, 12:19 elapsed K.Goessling kicks 63 yards from OAK 35 to GB 2. K.Dorsey ran ob at GB 28 for 26 yards (G.Jenkins). Green Bay Packers at 2:41, (1st play from scrimmage 2:35) 1-10-GB 28 (2:35) L.Perkins up the middle to GB 28 for no gain (J.Crawford). Two-Minute Warning 2-10-GB 28 (2:00) L.Perkins right end to GB 29 for 1 yard (S.Harris). 3-9-GB 29 (1:20) (Shotgun) S.Tolzien sacked at GB 29 for 0 yards (K.Burnett). Timeout #1 by OAK at 01:12. 4-9-GB 29 (1:12) T.Masthay punts 44 yards to OAK 27, Center-B.Goode. G.Jenkins to OAK 34 for 7 yards (M.White, C.Harper). Oakland Raiders at 1:00

(1:00) (Shotgun) M.McGloin pass incomplete short middle to B.Butler (A.Hubbard).

(:54) (Shotgun) M.McGloin pass incomplete deep middle to J.Criner.

1-10-OAK 34

2-10-OAK 34

3-10-OAK 34	(:50) (Shotgun) M.McGloin pass short middle to J.Criner to OAK 48 for 14 yards (J.Rolle).	P16
1-10-OAK 48	(:30) (No Huddle, Shotgun) M.McGloin pass deep left to A.Holmes pushed ob at GB 28 for 24 yards (T.Miller).	P17
<u>1-10-GB 28</u>	(:23) (Shotgun) M.McGloin pass incomplete short right to G.Atkinson (R.White).	
2-10-GB 28	(:19) (Shotgun) M.McGloin pass deep middle to B.Butler for 28 yards, TOUCHDOWN.	P18
	TWO-POINT CONVERSION ATTEMPT G Atkinson rushes left tackle. ATTEMPT SUCCEEDS	

OAK 21 GB 31, 6 plays, 66 yards, 0:49 drive, 14:49 elapsed

K.Goessling kicks 62 yards from OAK 35 to GB 3. K.Dorsey to GB 20 for 17 yards (S.Simonson).

Green Bay Packers at 0:11, (1st play from scrimmage 0:06)

1-10-GB 20 (:06) S.Tolzien kneels to GB 19 for -1 yards.

END OF QUARTER		Time	F	irst D	owns		Efficiencies		
	Score	Poss	R	P	P X		3 Down	4 Down	
Oakland Raiders	21	4:12	0	6	0	6	1/2	0/0	
Green Bay Packers	31	10:48	1	5	1	7	3/5	0/0	

Miscellaneous Statistics Report

Oakland Raiders vs Green Bay Packers 8/22/2014 at Lambeau Field

Ten	l ongest	Dlave	for	Oakland	d Raiders
I ell I	LUIIUESL	riavs	IUI	Vakialii	ı Kaiueis

Yards	Qtr	Play Start	Play Description
40	1	3-2-GB 40	(9:32) M.Jones-Drew right end for 40 yards, TOUCHDOWN.
40	3	1-10-OAK 35	(13:46) M.Schaub pass deep right to D.Moore to GB 25 for 40 yards (M.Hyde).
28	4	2-10-GB 28	(:19) (Shotgun) M.McGloin pass deep middle to B.Butler for 28 yards, TOUCHDOWN.
24	4	1-10-OAK 48	(:30) (No Huddle, Shotgun) M.McGloin pass deep left to A.Holmes pushed ob at GB 28 for 24 yards (T.Miller).
21	4	1-10-GB 44	(3:55) M.McGloin pass deep middle to S.Simonson to GB 23 for 21 yards (J.Rolle).
20	3	4-2-GB 49	(1:55) (Shotgun) M.McGloin pass short right to L.Murray to GB 29 for 20 yards (C.Banjo). Penalty on GB-S.Barrington, Illegal Contact, declined. Penalty on GB-J.Rolle, Defensive Holding, declined.
19	4	2-6-GB 19	(2:47) (Shotgun) M.McGloin pass short middle to B.Butler for 19 yards, TOUCHDOWN.
16	2	3-4-OAK 46	(2:00) (Shotgun) M.Schaub pass short left to R.Streater pushed ob at GB 38 for 16 yards (S.Richardson).
14	3	1-10-OAK 29	(4:05) M.McGloin pass short middle to B.Leonhardt to OAK 43 for 14 yards (S.Richardson).
14	4	3-10-OAK 34	(:50) (Shotgun) M.McGloin pass short middle to 1.Criner to OAK 48 for 14 yards (1.Rolle).

Ten Longest Plays for Green Bay Packers

Yards	Qtr	Play Start	Play Description
32	1	3-2-GB 35	(13:47) (No Huddle, Shotgun) A.Rodgers pass short middle to R.Rodgers to OAK 33 for 32 yards (C.Woodson).
31	2	1-10-50	(15:00) (Shotgun) A.Rodgers pass short middle to D.Harris to OAK 19 for 31 yards (T.Branch, T.Brown).
27	4	2-9-GB 26	(8:32) S.Tolzien pass deep left to C.Harper ran ob at OAK 47 for 27 yards.
23	2	3-5-OAK 30	(8:36) (No Huddle, Shotgun) A.Rodgers pass short right to J.Starks to OAK 7 for 23 yards (T.Branch).
19	3	3-10-OAK 32	(5:48) (Shotgun) M.Flynn pass short middle to M.White to OAK 13 for 19 yards (M.Burris).
17	1	1-10-OAK 21	(12:50) (No Huddle, Shotgun) E.Lacy right guard to OAK 4 for 17 yards (N.Roach).
17	1	1-10-GB 33	(:27) D.Harris up the middle to GB 35 for 2 yards (K.Mack; N.Roach).
17	2	1-16-GB 28	(11:26) D.Harris right tackle to GB 45 for 17 yards (T.Branch).
17	4	2-3-OAK 31	(12:03) M.Hill right guard to OAK 29 for 2 yards (M.Burris).
16	4	3-10-GB 20	(15:00) (Shotgun) S.Tolzien pass short left to J.Stoneburner to GB 36 for 16 yards (C.Casey).

Touchdown Sco	ring Information	Offense	Defense	Special Teams
VISITOR	Oakland Raiders	3	0	0
HOME	Green Bay Packers	4	0	0

Player Scoring Information

Club	Player	TD	Rush TD	Rec K	O TD	Punt In TD	t TD	Fum TD	Misc TD	FG	ХP	2Pt Rush	2Pt Rec	Sfty	Points
OAK	B.Butler	0	0	2	0	0	0	0	0	0	0	0	0	0	12
OAK	M.Jones-Drew	0	1	0	0	0	0	0	0	0	0	0	0	0	6
OAK	G.Atkinson	0	0	0	0	0	0	0	0	0	0	1	0	0	2
OAK	K.Goessling	0	0	0	0	0	0	0	0	0	1	0	0	0	1
GB	J.Nelson	0	0	1	0	0	0	0	0	0	0	0	1	0	8
GB	E.Lacy	0	1	0	0	0	0	0	0	0	0	0	0	0	6
GB	A.Quarless	0	0	1	0	0	0	0	0	0	0	0	0	0	6
GB	A.Gillett	0	0	1	0	0	0	0	0	0	0	0	0	0	6
GB	M.Crosby	0	0	0	0	0	0	0	0	1	0	0	0	0	3
GB	J.Starks	0	0	0	0	0	0	0	0	0	0	1	0	0	2

Possession Detail	First H	alf	Second I	Half	Game		
	Visitor	Home	Visitor	Home	Visitor	Home	
Largest Lead	0	15	0	24	0	24	
Drives Leading	0	7	0	6	0	13	
Time of Possession Leading	0:00	13:54	0:00	17:47	0:00	31:41	
Largest Deficit	-15	0	-24	0	-24	0	
Drives Trailing	8	0	6	0	14	0	
Time of Possession Trailing	12:59	0:00	12:13	0:00	25:12	0:00	
Times Score Tied Up		0		0		0	
Lead Changes		1		0		1	

Playtime Percentage

Percent of playtime per player on offense, defense and special teams

Percent of playtime per player on offense, de Oakland Raiders								ffense, defense and special teams Green Bay Packers							
	Offense			Defense Special Teams				Offense			_		ense	Special	Teams
K Barnes	Т	45	64%			1	4%	D Bakhtiari	Т	46	52%				
D Penn	Т	45	64%			1	4%	R Cobb	WR	45	51%			1	4%
A Howard	Т	45	64%			1	4%	A Rodgers	QB	45	51%				
S Wisniewski	С	45	64%			1	4%	J Nelson	WR	45	51%				
M Schaub	QB	45	64%					J Sitton	G	45	51%				
M Rivera	TE	35	50%			6	23%	T Lang	G	45	51%				
R Streater	WR	35	50%					B Bulaga	Т	45	51%				
J Jones	WR	35	50%					J Tretter	Т	45	51%				
G Jackson	G	33	47%			1	4%	C Linsley	С	44	49%			1	4%
D Moore	WR	28	40%			1	4%	A Adams	Т	43	48%			2	8%
K Boothe	G	28	40%					J Boykin	WR	40	45%			3	12%
L Murray	RB	25	36%			5	19%	D Sherrod	Т	40	45%				
T Bergstrom	G	25	36%			3	12%	L Taylor	G	40	45%				
J Cornell	G	25	36%					D Harris	RB	26	29%			2	8%
M McGloin	QB	25	36%					J Starks	RB	26	29%				
D Kistler	T	25	36%					S Tolzien	QB	25	28%				
G Little	WR	24	34%					D Adams	WR	24	27%			5	19%
L Mady	G	23	33%					J Stoneburner	TE	23	26%			4	15%
A Holmes	WR	19	27%			11	42%	A Tiller	G	23	26%			1	4%
B Leonhardt	TE	18	26%			9	35%	J Janis	WR	21				5	19%
B Butler	WR	17	24%			2	8%	R Rodgers	TE	21	24%			1	4%
K Sheets	RB	17	24%			1	4%	M White	WR	19	21%			6	23%
M Reece	FB	16	23%			3	12%	M Flynn	QB	19	21%				
J Murphy	TE	15	21%			5	19%	C Harper	WR	18	20%			5	19%
J Criner	WR	14	20%			2	8%	R Taylor	TE	17				6	23%
M Watson	Т	14				1	4%	M Hill	RB	16	18%			6	23%
G Atkinson	RB		17%			4	15%	J McCray	G		17%			2	8%
J Olawale	FB		16%			14	54%	A Quarless	TE		16%			_	
D McFadden	RB	9	13%					L Perkins	RB		15%			1	4%
S Simonson	TE	6	9%			4	15%	J Perillo	TE	12				6	23%
M Jones-Drew	RB	5	7%					G Sheppard	WR		13%			3	12%
J Stewart	RB	4	6%			6	23%	J Kuhn	FB	12				2	8%
G Jenkins	WR	2	3%			3	12%	K Dorsey	WR		12%			16	62%
M Burris	LB			57	64%	16	62%	A Gillett	WR		12%			1	4%
N Thorpe	DB			53	60%	12	46%	I Liaina	RB	10	11%			3	12%
T Branch	SS			48	54%	4	15%	E Lacy	RB	8	9%			3	1270
C Rogers	CB			48	54%	_		G Gerhart	C	7	8%			2	8%
T Carrie	DB			47	53%	6	23%	J Vujnovich	T	4	4%			2	8%
C Woodson	FS			47	53%			J Fullington	T	4	4%			2	8%
N Roach	LB			45	51%	4.6	600/	J Rolle	DB	•	170	48	69%	5	19%
K Maiava	LB			44	49%	16	62%	H Clinton-Dix	DB DB			38	54%	10	38%
K McGill	DB			41	46%	16	62%					38	54%	8	31%
J Dowling	DB			41	46%	12	46%	S Barrington M Hyde	LB CB			36 34	49%	8	31%
J Tuck	DE			41	46%	_	,=-:	,						0	3170
K Mack	LB			40	45%	4	15%	K Thornton	DE			28	40%		

S McGee	NT	38	43%	1	4%	L Robinson	DE	28	40%		
R Robinson	DE	35	39%	8	31%	J Lattimore	LB	25	36%	13	50%
A Smith	DE	35	39%			D House	СВ	25	36%	7	27%
S Harris	DE	34	38%	4	15%	C Bradford	LB	24	34%	20	77%
C Wilson	DE	34	38%	1	4%	M Pennel	DT	23	33%		
C Casey	DB	31	35%	8	31%	S Richardson	SS	22	31%	11	42%
S Moore	LB	31	35%	2	8%	J Elliott	LB	22	31%	5	19%
L Woodley	DE	31	35%			S Shields	СВ	22	31%	4	15%
P Sims	DT	29	33%			M Burnett	FS	22	31%	4	15%
B Ross	SS	28	31%	10	38%	C Matthews	LB	22	31%	1	4%
T Brown	СВ	28	31%			J Peppers	LB	22	31%	1	4%
R Lumpkin	NT	24	27%	2	8%	T Williams	СВ	22	31%		
J Crawford	DE	20	22%	5	19%	J Boyd	NT	21	30%	1	4%
K Burnett	LB	14	16%	13	50%	C Gray	DE	20	29%		
L Asante	FS	13	15%	7	27%	D Goodson	DB	19	27%	5	19%
B Filimoeatu	LB	1	1%	7	27%	J Bush	СВ	18	26%	11	42%
J Watson	DB	1	1%			R White	DB	18	26%	4	15%
J Cole	LB			9	35%	M Daniels	DE	18	26%	3	12%
M King	Р			8	31%	M Neal	LB	17	24%	1	4%
J Condo	LS			8	31%	D Jones	DE	16	23%	1	4%
S Hadley	LB			8	31%	B Jones	LB	16	23%		
K Goessling	K			5	19%	J Doughty	LB	15	21%	5	19%
S Roberts	WR			4	15%	K Jones	LB	15	21%	5	19%
M Davis	WR			2	8%	A Dennard	DB	15	21%	1	4%
K Williams	RB			1	4%	A Hawk	LB	14	20%		
R Vaughn	WR			1	4%	C Banjo	FS	13	19%	12	46%
K Auffray	TE			1	4%	C Clay	DB	13	19%	3	12%
						T Miller	DB	12	17%	1	4%
						N Perry	LB	12			
						N Palmer	LB	10	14%	11	42%
						A Hubbard	LB	9	13%	5	19%
						A Mulumba	LB	7		7	27%
						B Raji	DT		10%	,	_, ,,
						T Masthay	Р	,	20.0	8	31%
						M Crosby	K			8	31%
						B Goode	LS			8	31%
						_ 00000				0	3170