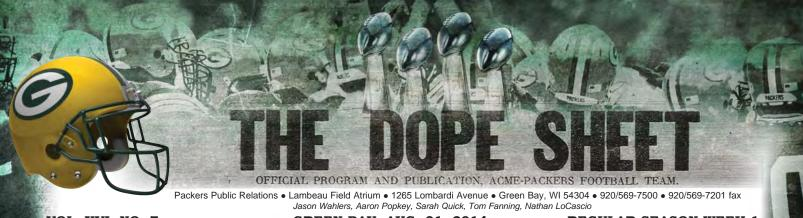


## PACKERS WEEKLY MEDIA INFORMATION PACKET

GREEN BAY PACKERS VS SEATTLE SEAHAWKS
THURSDAY, SEPTEMBER 4, 2014 @ 7:30 PM CDT - CENTURYLINK FIELD



VOL. XVI; NO. 7

### GREEN BAY, AUG. 31, 2014

#### **REGULAR-SEASON WEEK 1**

GREEN BAY (0-0) AT SEATTLE (0-0) Thursday, Sept. 4 ● CenturyLink Field ● 7:30 p.m. CDT

### PACKERS TRAVEL TO SEATTLE FOR SEASON OPENER

The Green Bay Packers take on the Seahawks in the first game of the NFL regular season. It is the first time the Packers have taken on the defending Super Bowl Champions in Week 1.



- This will be the second time in the last four seasons that the Packers have played in the NFL's primetime regular-season opener (2011 vs. New Orleans).
- Nine of the last 12 primetime kickoff games have been decided by 10 points or less.
- ► The Packers have won each of the last two games they played on Thursday night.
- ► This is the first time Green Bay has opened the regular season in Seattle.
- The contest is one of two matchups in Week 1 between teams that made the playoffs last season (Indianapolis at Denver).
- ► This marks the the third straight season that the Packers have traveled to face the defending Super Bowl champions (N.Y. Giants in 2012, Baltimore in 2013), a first for the franchise.
- ▶ This will be the sixth time Green Bay has played in Seattle in the regular season. The Seahawks have won three of the previous five matchups. All but one of the five contests between the Packers and Seahawks has been decided by at least 10 points. The only game between the two that was decided by single digits was the 2012 contest, which Seattle won 14-12.
- ► Green Bay is opening up the season against a team from the NFC West for the third consecutive year and against a team from the NFC for the 14th straight season. The last time the Packers faced an AFC team in Week 1 was in 2000 (New York Jets).
- For the fifth consecutive year Green Bay opens the regular season against a team the made the playoffs the previous year.
- ▶ Since 2010, Green Bay has made the playoffs four times, won three division titles, 44 regular-season games and a Super Bowl, while Seattle has made the playoffs three times, won two division titles, 38 regular-season games and a Super Bowl. They are joined by San Francisco and Atlanta as the only NFC teams with at least three playoff appearances and two division titles since 2010.

#### STARTING STRONG

Under Head Coach **Mike McCarthy**, the Packers are 5-3 in season openers. McCarthy's .625 winning percentage in openers is tied with Seattle's Pete Carroll (5-3) for the sixth highest among current head coaches who have coached in five-plus season openers.

- From 2007-11, the Packers won five consecutive season openers, which made McCarthy the only head coach in franchise history to accomplish that feat.
- ► Green Bay has 52 wins on Kickoff Weekend, second most in NFL history behind only the Chicago Bears (54 victories in Week 1). The Packers and Bears are the only teams in the NFL with 50-plus wins on Kickoff Weekend.
- This will mark just the third time in McCarthy's nine seasons (2006-14) that the Packers have opened their season away from Lambeau Field. The only other instances over that span were in 2013 at San Francisco and 2010 at Philadelphia.

▶ Opening on the road has been a rare occurrence dating back even further. Since the 1970 AFL-NFL merger, the Packers have opened their season at home 32 times while opening on the road just 13 times. Since 1986, 23 of Green Bay's season openers have been at home, making Thursday's game just the sixth time in the past 29 years that the Packers have gone on the road to start their season.

#### WITH THE CALL

NBC will broadcast the game to a national audience. Playby-play man **AI Michaels** joins color commentator **Cris Collinsworth** in the booth with **Michael Tafoya** reporting from the sidelines.



- ▶ Milwaukee's WTMJ (620 AM), airing Green Bay games since November 1929, heads up the Packers Radio Network that is made up of 50 stations in five states. Wayne Larrivee (play-by-play) and two-time Packers Pro Bowler Larry McCarren (color) call the action. McCarren first joined the team's broadcasts in 1995 and enters his 20th season calling Packers' games. After originally being paired together in 1999, McCarren and Larrivee enter their 16th season of broadcasts together.
- ► Westwood One Sports will air the game across the country. Kevin Harlan (play-by-play) and Boomer Esiason (analyst) will call the action, with Mark Malone reporting from the sidelines. Jim Gray hosts pregame and halftime shows.
- ► The broadcast is also available on Sirius Satellite Radio (WTMJ feed) as part of the network's NFL Sunday Drive.

## **REGULAR SEASON**

Date	Opponent	Time (CT)	<u> </u>
Thu., Sept. 4	at Seattle Seahawks	7:30 p.m.	NBC
Sun., Sept. 14	NEW YORK JETS	3:25 p.m.	CBS
Sun., Sept. 21	at Detroit Lions	12 p.m.	FOX
Sun., Sept. 28	at Chicago Bears	12 p.m.	FOX
Thu., Oct. 2	MINNESOTA VIKINGS (Gold Pkg.)	7:25 p.m.	CBS/NFLN
Sun., Oct. 12	at Miami Dolphins	*12 p.m.	FOX
Sun., Oct. 19	CAROLINA PANTHERS	*12 p.m.	FOX
Sun., Oct. 26	at New Orleans Saints	. *7:30 p.m.	NBC
Sun., Nov. 2	Open Date		
Sun., Nov. 9	CHICAGO BEARS	. *7:30 p.m.	NBC
Sun., Nov. 16	PHILADELPHIA EAGLES (Gold Pkg	.) . *12 p.m.	FOX
Sun., Nov. 23	at Minnesota Vikings	*12 p.m.	FOX
Sun., Nov. 30	NEW ENGLAND PATRIOTS	. *3:25 p.m.	CBS
Mon., Dec. 8	ATLANTA FALCONS	7:30 p.m.	ESPN
Sun., Dec. 14	at Buffalo Bills	*12 p.m.	FOX
Sun., Dec. 21	at Tampa Bay Buccaneers	*12 p.m.	FOX
Sun., Dec. 28	DETROIT LIONS	*12 p.m.	FOX

\*—Start time and broadcast may shift due to NFL flexible scheduling

#### **NFL POSTSEASON DATES**

Jan. 3-4	AFC and NFC Wild Card Playoffs
Jan. 10-11	AFC and NFC Divisional Playoffs
Jan. 18	AFC and NFC Championship Games
Jan. 25	University of Phoenix Stadium, Arizona
Feh 1	Super Rowl XLIX University of Phoenix Stadium Arizona





## **SEPTEMBER STARTS**

Under Head Coach **Mike McCarthy**, Green Bay has been one of the most successful teams in the league early in the season.

► Since McCarthy took over in 2006, the Packers have a 17-10 (.630) mark in the month of September. Green Bay's 17 wins are tied for first in the NFC and fourth in the NFL. The Packers' .630 winning percentage is tied for sixth in the league.

<u>Team</u>	Sept. Record (2006-13)	Pct.
1. New England	19-7	.731
2. Baltimore	19-8	.704
3t. Dallas	17-9	.654
3t. Indianapolis	17-9	.654
5. Denver	18-10	.643
6t. Green Bay	17-10	.630
6t. Chicago	17-10	.630
6t. Seattle	17-10	.630

- ▶In the month of September under McCarthy (2006-13), the Packers rank in the top five in the following offensive categories: points per game (3rd, 26.3), touchdowns (2nd, 84), passing touchdowns (2nd, 53), completions (3rd, 652), completion percentage (4th, 65.3), gross passing yards (5th, 7,576), passer rating (2nd, 98.2) and touchdown/interception ratio (2nd, 2.94, 53/18).
- ▶ Dating back to 2008, QB **Aaron Rodgers** is one of three quarterbacks in the NFL with a passer rating of 100-plus in the month of September (min. 100 att.).

<u>Quarterback</u>	Passer Rating in Sept.
1. Peyton Manning, IND/DEN	109.3
2. Drew Brees, NO	103.4
3. Aaron Rodgers, GB	100.1
4. Philip Rivers, SD	97.6

► Since becoming a full-time starter in 2008, Rodgers ranks in the top five in the month of September in: passing yards (5th, 5,472), passing TDs (4th, 38), 25-plus yard pass plays (T-5th, 45) and completion percentage (4th, 66.2).

## **PACKERS ON THURSDAYS**

Under Head Coach **Mike McCarthy**, Green Bay is 6-2 in games played on Thursday, 3-1 in Thursday night matchups and 3-1 in day games played on Thursday.

► According to STATS LLC, Packers QB **Aaron Rodgers** ranks second in the NFL in passer rating in games played on Thursdays (min. 100 att.).

<u>Quarterback</u>	Passer Rating
1. Peyton Manning, IND/DEN	123.6
2. Aaron Rodgers, GB	113.9
3. Philip Rivers, SD	112.4
4. Tony Romo, DAL	108.2
5. Tom Brady, NE	107.0

▶ The last time the Packers played in the NFL's primetime kickoff game was in 2011. Green Bay won the shootout with the New Orleans Saints with a goal-line stand on the game's final play. Rodgers threw for 312 yards, three touchdowns and a passer rating of 132.1 and WR **Randall Cobb** became the second player in NFL history to catch a pass for a touchdown and return a kickoff for a touchdown in his pro debut.

- ▶ The Packers first played a game on a Thursday on Nov. 25, 1920, beating the Stambaugh Miners 14-0 on Thanksgiving. Green Bay's first Thursday night game came on Oct. 17, 1991, losing 10-0 to the Chicago Bears. Although the Packers started off losing the first three Thursday night games they played in, Green Bay has won two of the last three, including a 23-10 win vs. Chicago in 2012.
- ► This will be only the third time Green Bay has played on a Thursday in the month of September.

### **ROLLING ON THE ROAD**

Since taking over as the starter in 2008, QB **Aaron Rodgers** has been one of the most effective signal-callers in the league away from home.

► A look at where Rodgers ranks in several categories on the road in the regular season since '08 (min. 500 attempts):

<u>Quarterback</u>	Passer Rating
1. Peyton Manning, IND/DEN	101.8
2. Aaron Rodgers, GB	101.7
3. Philip Rivers, SD	97.6

<u>Quarterback</u>	Passing TDs
1. Peyton Manning, IND/DEN	97
2. Aaron Rodgers, GB	90
3t. Drew Brees, NO	87
3t. Philip Rivers, SD	87

<u>Quarterback</u>	TD/INT Ratio	
1. Aaron Rodgers, GB	3.10 (90/29)	
2. Tom Brady, NE	2.76 (80/29)	
3. Peyton Manning, IND/DEN	2.46 (96/39)	

<u>Quarterback</u>	Passing Y/A
1. Philip Rivers, SD	8.17
2. Aaron Rodgers, GB	8.16
3. Peyton Manning, IND/DEN	7.78

► A look at where Rodgers' career rating (min. 500 attempts) on the road ranks in NFL history:

<u>Quarterback</u>	Career Passer Rating
1. Aaron Rodgers, GB	101.0
2. Philip Rivers, SD	95.7
3. Joe Montana, SF/KC	95.2

► A look at where Rodgers ranks since 2008 on the road in 100-rating games and three-TD games:

Quarterback 1. Aaron Rodgers, GB	100-Rating Games 25
2. Philip Rivers, SD	23
3t. Tom Brady, NE	22
3t. Peyton Manning, IND/DEN	22

<u>Quarterback</u>	3-TD Games
1. Peyton Manning, IND/DEN	20
2. Aaron Rodgers, GB	15
3t. Tom Brady, NE	13
3t. Philip Rivers, SD	13

# THE DOPE SHEET WITH

## PACKERS AT SEAHAWKS - WEEK 1

## STAT OF THE WEEK

- ►Although this will only be the third time under Head Coach Mike McCarthy (2010 at Philadelphia, 2013 at San Francisco) that the Packers have played away from Lambeau Field in Week 1, they have had success in their first road contest of the season.
- Green Bay has won its first road game in six of eight seasons under McCarthy.
- ►The Packers have an all-time record of 53-38-2 (.582) in road openers, the most wins and fourth-best winning percentage in the NFL.
- ►With a six-game winning streak in the first road game of the season from 2006-11, McCarthy joined Vince Lombardi (eight straight, 1960-67) as the only coaches in team history to win six or more consecutive road openers.

## **BREAKING DOWN THE 53**

The Packers' 53-man roster is composed of 24 offensive players, 26 defensive players and three specialists.

- ► Of the 53 players on Green Bay's roster, 34 of them (64.2 percent) were draft picks of the Packers.
- ► Green Bay has 16 players on the roster that began their careers as non-drafted free agents, with eight of those originally signed by Green Bay.
- ► Almost 50 percent of the players (24 of 53, 45.3%) on Green Bay's roster entered the league as a sixth-round or seventh-round pick or as a non-drafted player.
- ► The Packers have 12 players on the roster that played in the NFL prior to the 2009 season, and six of those players began their pro careers as a sixth-round or seventh-round pick or as a non-drafted player (QB Matt Flynn, K Mason Crosby, CB Tramon Williams, CB Jarrett Bush, FB John Kuhn, LS Brett Goode).
- ► Of the 53 players on the roster, 43 began their pro careers with the Packers (81.1 percent).
- ► Only 17 of the 53 players on the roster (32.1 percent) were selected in the first three rounds of the draft, with 16 being drafted by the Packers.
- ▶ Of the 53 players on the roster, nine of them (81.1 percent) are 28 years old or younger (as of Sept. 4) and 21 players (39.6 percent) are 24 years old or younger.

### GREEN BAY'S ROSTER ...

BY AGE (as of Sept. 4)	
21-24	21 players
25-28	22 players
29-32	9 players
33-plus	1 players
BY EXPERIENCE	
R-1	9 players
2-3	16 players
4-5	13 players
6-9	13 players
10-plus	2 players
BY DRAFT ROUND	
1st	9 players
2nd/3rd	8 players
4th/5th	12 players
6th/7th	8 players
Undrafted	16 players

## PACKERS IN SEASON OPENERS

Below are Packers players' single-game highs in season openers:

#### **QB Aaron Rodgers**

Comp.	*30	SF, 9/9/12
Att.	44	SF, 9/9/12
Com.%	81.8	MIN, 9/8/08
Passing Yds.	**333	at SF, 9/8/13
TD Passes	3	twice, most recently, at SF, 9/8/13
Passer Rtg.	132.1	NO, 9/8/11
Yards/Att.	9.0	at SF, 9/8/13

<sup>\*</sup>most by a Packers' player, dating back to 1960

#### **WR Jordy Nelson**

Rec.	7	at SF, 9/8/13
Rec. Yds.	130	at SF, 9/8/13
Yards/Rec.	18.6	at SF, 9/8/13 (7-130)
Rec. TDs	1	twice, most recently, at SF, 9/8/13

#### **WR Randall Cobb**

Rec.	9	SF, 9/9/12
Rec. Yds.	108	at SF, 9/8/13
Yards/Rec.	17.5	NO, 9/8/11 (2-35)
Rec. TDs	1	twice, most recently, at SF, 9/8/13
KR TDs	1	NO, 9/8/11 (108 yards)
PR TDs	1	SF, 9/9/12 (75 yards)

## LB Clay Matthews

Sacks	3	at PHI, 9/12/10
Tackles	10	at SF, 9/8/13
Solo Tackles	8	twice, most recently, at SF, 9/8/13
Forced Fumble	1	at PHI 9/19/10

<sup>\*</sup>tied Kabeer Gbaja-Biamila for most by a Packers' player since 1982

#### LB Julius Peppers

Sacks

	-	····, ···, ···, ···
Tackles	8	GB, 9/13/04
Solo Tackles	6	GB, 9/13/04
Forced Fumble	1	three times, most recently, DET, 9/12/10
Fumble Recovery	1	three times, most recently, IND, 9/9/12

four times, most recently, ATL, 9/11/11

## **CB Tramon Williams**

INTs	1	CHI, 9/13/09
Tackles	4	twice, most recently, SF, 9/9/12
Solo Tackles	4	SF, 9/9/12
Fumble Recovery	1	twice, most recently, NO, 9/8/11

#### K Mason Crosby

FG Made	3	PHI, 9/9/07
XP Made	6	NO, 9/8/11
Points	10	PHI. 9/9/07

<sup>\*\*</sup>tied with Brett Favre and Lynn Dickey for most by a Packers' player, dating back to 1960



#### WHAT TO LOOK FOR

- ►With a win, Green Bay would be 9-6 against the Seahawks during the regular season. It would be the Packers' first victory at Seattle since 2008 and would make them 3-3 on the road against the Seahawks.
- ► With a victory, the Packers would be one of five teams (Arizona, Atlanta, San Francisco, Washington) to win at least two games at Seattle since 2008.
- ▶The Packers are looking for their third consecutive Thursday night win. It would improve Green Bay's overall record on Thursday nights to 4-4, including 4-1 under Head Coach **Mike McCarthy**. It would also make Green Bay 7-2 overall in games played on Thursdays under McCarthy, which would tie Dallas and Pittsburgh for the second-most wins in the NFL on Thursdays from 2006-13.
- ► A win would improve the Packers to 6-3 in season openers under McCarthy, including 2-1 in season openers on the road.
- ► McCarthy will begin his ninth regular season as Green Bay's head coach, tying Vince Lombardi (1959-67) and Bart Starr (1975-83) for the second-most seasons as head coach in franchise history behind Curly Lambeau's 31 (1919-49).
- ►If Green Bay wins, it will be just the third road team to win the NFL's primetime kickoff game since 2002.
- ► Green Bay looks to become only the second team to beat Seattle at home in the last two seasons (Arizona in 2013).
- ►The Packers can break the Seahawks' streak of five consecutive wins in home openers, the third-longest active streak in the league.

#### **OFFENSE**

- ▶QB **Aaron Rodgers** looks to throw for 300-plus yards for the fourth consecutive season opener. Last year, Rodgers recorded the most yards he has ever thrown for in a season opener, 333 at San Francisco. If Rodgers throws for 300-plus yards, it will be the 33rd 300-yard passing game of his career during the regular season.
- ► Rodgers has thrown for at least two touchdowns in each of the last four season openers. (2, 3, 2, 3)
- ► Rodgers needs 45 pass attempts (2,955) to become the third Packers player with 3,000 career attempts (Brett Favre, 8,754 / Bart Starr, 3,149).
- ► Rodgers needs 522 passing to surpass Bart Starr (24,718) for the second most in franchise history (Brett Favre, 61,655).
- ▶Rodgers is looking to lead the Packers to their fourth consecutive road victory when he is the starting quarterback. If Green Bay wins it will be the second-longest road winning streak when Rodgers starts (10, 2010 postseason 2011 regular season).
- ►WR **Jordy Nelson** (302) is nine receptions shy of passing WR James Jones (310) for the 12th most in franchise history. Nelson needs one receiving touchdown to tie Jones (37) for No. 11 in Packers history.
- ▶Nelson looks to extend his consecutive games, in which he played in, with at least one reception to 24, including the postseason. It is the second-longest streak of his career (27 games, 2010 postseason 2012 regular season).
- ►WR Randall Cobb needs one reception to extend his consecutive games, in which he played in, with a reception to 29, including the postseason.
- ►In the last two season openers, Cobb has recorded 185 yards receiving on 16 receptions (11.6 avg.) with one receiving touchdown.
- ►RB **Eddie Lacy** scored a rushing touchdown in the 2013 season opener while racking up 72 total yards.
- ► Including the postseason, Lacy recorded 20-plus carries in 11 of the final 14 games last season.
- ► Lacy registered a 31-yard reception in Week 1 last season, his second-longest reception of 2013.

#### **DEFENSE**

- ►LB Clay Matthews (50) is four sacks shy of being tied with DE Aaron Kampman (54) for No. 4 on the team's career sacks list.
- ► Matthews has registered a total of 6.5 sacks in five season openers. He set a career high with 10 tackles in the 2013 season opener at San Francisco.
- ► From 2009-11, LB **Julius Peppers** recorded a sack in each season opener.
- ▶ Peppers has registered a sack each of the last two times he has played against Seattle (2011-12), and also forced a fumble against the Seahawks in the 2011 game.
- ►LB **Nick Perry** registered career highs with nine tackles and seven solo tackles in the 2012 season opener against San Francisco, his first NFL regular-season game.
- ►The last time Green Bay beat the Seahawks in Seattle (2008), CB **Tramon Williams** registered an interception.
- ►S Morgan Burnett set a career high with 14 tackles in the 2011 season-opening win over New Orleans.

#### **SPECIAL TEAMS**

- ► Cobb is the only player in NFL history to score on a kick return (kickoff or punt) in Week 1 of each of his first two seasons in the league (108-yard kickoff return vs. New Orleans in 2011 and a 75-yard punt return vs. San Franciso in 2012).
- ►K Mason Crosby has attempted and made a total of 12 extra points in the last three season openers, but has not attempted a field goal in a season opener since 2010.
- ► Crosby looks to extend his consecutive-games-scoring streak to 113 regular-season games. It is the second longest streak in franchise history (Ryan Longwell, 144).

#### PRESEASON HIGHLIGHTS

The Packers finished the 2014 preseason on a three-game winning streak. Green Bay's 3-1 record was its best since 2011 (3-1). It was the third time the Packers finished with three wins in the preseason under Head Coach **Mike McCarthy**.

- ►In the final three games of the preseason, Green Bay outscored its opponents 86-42.
- ►The Packers scored over 30 points (31, 34) in both of the final two preseason games.
- ► Green Bay's offense scored on its opening possession in all four games.
- ►The Packers outscored their opponents a combined 59-27 in the first half.
- ▶RB **Eddie Lacy** played in two drives during the preseason and both resulted in touchdowns. In those two drives, Lacy recorded 61 rushing yards on 11 carries (5.5 avg.) with one touchdown and two receptions for 22 yards (11.0 avg.).
- ▶ QB **Aaron Rodgers** led Green Bay to four touchdowns and one field goal on the eight drives he played in. Rodgers finished the preseason with a passer rating of 116.6, completing 20 of 33 passes for 267 yards and three touchdowns. He registered a 100-plus passer rating in both games he played in this year and in four of the last five preseason games he has participated in.
- ▶ LB Jayrone Elliott led the NFL with five sacks this preseason, including three sacks in a four-play span against St. Louis. Dating back to 2000, it was the most sacks recorded by a Packers' player in the preseason and tied for the second-most sacks in the league in the preseason (Caesar Rayford, IND, 2013 / Nate Bolling, BAL, 2003 / LaDairis Jackson, WAS, 2002 / Adalius Thomas, BAL, 2000) behind Adewale Ogunleye's eight in 2002 for Miami.

## THE DOPE SHEET

## THE DOPE ON THIS WEEK'S OPPONENT:

Packers vs. Seattle Seahawks:

All-time regular season:

8-6-0

All-time, postseason: 2-0 All-time, in Seattle: 2-3-0 Streaks: The Packers have

won six of the last eight, including

two in the playoffs.

Last meeting, regular season:

Sept. 24, 2012, at CenturyLink Field; Seahawks won, 14-12

#### **COACHES CAPSULES**

Mike McCarthy: 88-50-1, .637, (incl. 6-5 postseason); 9th NFL season Pete Carroll: 77-61-0, .558 (incl. 6-4 postseason); 9th NFL season

(5th with Seahawks)

Head to Head: Carroll 1-0

vs. Opponent: McCarthy 3-2 vs. Seahawks; Carroll 1-2 vs. Packers

**MIKE McCarthy**...Is in his ninth year as the Packers' 14th head coach.

- ▶ Joined Vince Lombardi and Mike Holmgren as the only coaches to guide the Packers to a Super Bowl title with a win over Pittsburgh in Super Bowl XLV.
- ► Led the Packers to their fifth consecutive playoff appearance last season, joining New England as the only two NFL teams to do so over that span. Has also led the team to six playoff appearances in the last seven years (2007, 2009-13).
- ► Has guided the Packers to top-10 finishes in scoring each of the past seven seasons (2007-13), joining the Patriots as the only other team to accomplish the feat.
- ► His .637 winning percentage (including playoffs) ranks No. 4 among active NFL coaches (min. 60 games) entering the 2014 season.
- ► Was named Packers head coach on Jan. 12, 2006, his first headcoaching job after 13 years as an NFL assistant.

**PETE CARROLL**...Is in fifth year as the Seahawks' eighth head coach.

- ▶ Led Seattle to the first Super Bowl win in franchise history last season.
- ► Spent nine years as head coach at Southern California (2001-09), where he led the Trojans to seven consecutive Pacific-10 titles and two national championships (2003-04).
- ▶Previously served as a head coach in the NFL with the New York Jets (1994) and New England (1997-99), leading the Patriots to two playoff appearances.
- ▶Began his NFL career as a defensive backs coach for Buffalo (1984). Also served as an assistant coach for Minnesota (1985-89), N.Y. Jets (1990-93) and San Francisco (1995-96).
- ► A former all-conference free safety at Pacific, started his coaching career at his alma mater in 1974.

#### THE PACKERS-SEAHAWKS SERIES

- ► The two clubs have met 16 times, including the regular season and playoffs. The two playoff games (2007 Divisional, 2003 Wild Card) were both at Lambeau and won by the Packers.
- ► For a span of eight head-to-head meetings from 1996-2008, Mike Holmgren was the head coach for one of the teams.
- ► Since Seattle's shift to the NFC in 2002, the two teams have met eight times (including playoffs). They met in six of seven seasons from 2003-09, with 2004 being the lone exception.
- ► Neither team has ever won more than three in a row in the series.

#### **NOTABLE CONNECTIONS**

Packers EVP/GM/Dir. of Football Operations Ted Thompson spent five seasons (2000-04) as the Seahawks' VP of football operations...Packers asst. head coach/linebackers Winston Moss played his final three seasons in Seattle (1995-97) and began his coaching career with the Seahawks as defensive quality control coach in 1998...Packers assistant director of pro personnel Tim Terry played for the Seahawks for three seasons (2000-02)...Packers LBs Clay Matthews and Nick Perry played for Seahawks head coach Pete Carroll at Southern California; Matthews was also tutored by Seahawks linebackers coach Ken Norton Jr. with the Trojans...Packers running backs coach Sam Gash played for New England when Carroll was the head coach (1997)...Packers QB Matt Flynn played for Seattle in 2012...Seahawks P Jon Ryan played for Green Bay in 2006-07...Seahawks DE O'Brien Schofield and QB Russell Wilson played at the University of Wisconsin...Seahawks EVP/GM John Schneider served two different stints in the Packers' personnel dept. (1993-96, 2002-09). concluding as director - football operations...Seahawks wide receivers coach Kippy Brown previously coached the Green Bay running backs (2000) and Seahawks asst. strength and conditioning coach Mondray Gee held the same position in Green Bay in 2008-09... Seahawks offensive coordinator Darrell Bevell played quarterback at the University of Wisconsin and coached on Green Bay's staff from 2000-05...Seahawks defensive assistant Marguand Manuel played for the Packers in 2006... Seahawks assistant offensive line coach Pat Ruel held the same position with the Packers from 2001-02...Seahawks assistant special teams coach Chad Morton worked for the Packers from 2009-13...Packers defensive coordinator Dom Capers and Seahawks quarterbacks coach Carl Smith coached together with the Philadelphia/Baltimore Stars (USFL) and with New Orleans...In 2006, Capers was the special assistant to the HC/defensive coordinator for the Miami Dolphins while Seahawks defensive coordinator Dan Quinn was the defensive line coach...Packers guarterbacks coach Alex Van Pelt worked in the same position for Tampa Bay while Seahawks DE Michael Bennett played (2010-11)...In 1990-91, Packers senior personnel executive Alonzo Highsmith played running back for the Dallas Cowboys while Norton played linebacker...Packers secondarysafeties coach Darren Perry and Seahawks asst. HC/offensive line Tom Cable were on the same Oakland Raiders staff in 2007-08...Former college teammates include Packers QB Aaron Rodgers and Seahawks RB Marshawn Lynch and DT Brandon Mebane (California)...Packers RB Eddie Lacy and S Ha Ha Clinton-Dix and Seahawks WR Kevin Norwood (Alabama)...Lacy and Norwood were also teammates at Alabama with Seahawks G James Carpenter...Matthews and Perry and Seahawks LBs Mike Morgan and Malcolm Smith (Southern California)...Packers DE Datone Jones and Seahawks DE Cassius Marsh (UCLA).

#### LAST MEETING, REGULAR SEASON

Sept. 24, 2012, at CenturyLink Field; Seahawks won, 14-12.

- ►After trailing 7-0 going into the third quarter, the Packers scored 12 unanswered points (two K **Mason Crosby** FGs and a 1-yard TD run by RB Cedric Benson) to take a 12-7 lead in the fourth quarter.
- ▶ On the final play of the game, with the Seahawks at the Green Bay 24-yard line, QB Russell Wilson threw a pass deep left that both S M.D. Jennings and WR Golden Tate got their hands on. The play was ruled simultaneous possession, therefore awarding the TD to Seattle. The call was challenged by the replay assistant but was upheld and Seattle won by two points.





## A HISTORY OF SUCCESS

In 2013, the Packers won the NFC North title to secure their 29th postseason berth in the history of the franchise, third most in league annals:

<u>Team</u>	Postseason Appearances
1. N.Y. Giants	31
2. Dallas	30
3. Green Bay	29

► Last season's Wild Card contest against the 49ers marked Green Bay's 49th postseason game. That moved the Packers into sole possession of the No. 3 spot in NFL history:

<u>Team</u>	Postseason Games
1. Dallas	58
2. Pittsburgh	54
3. Green Bay	49
4. N.Y. Giants	48

►The Packers have a 30-19 all-time record in the postseason, a .612 winning percentage that is currently No. 2 in the NFL:

<u>Team</u>	Postseason Winning Pct.
1. Baltimore	.667 (14-7)
2. Green Bay	.612 (30-19)
3. Pittsburgh	.611 (33-21)
4. San Francisco	.600 (30-20)
5t. New England, Oakland	.595 (25-18)

►Green Bay has made the postseason each of the last five seasons, joining New England as the only team in the league to accomplish that feat each year from 2009-13. The streak of five consecutive postseason appearances ranks No. 2 in team history:

<u>Seasons</u>	Consecutive Playoff Berths
1. 1993-98	6
2. 2009-13	5
3. 2001-04	4

- ► With eight wins last season, the Packers enter the 2014 season just two victories shy of becoming the second NFL franchise to win 700 regular-season games.
- ► A look at the top regular-season win totals in league history:

<u>Team</u>	Regular-Season Wins
1. Chicago	730
2. Green Bay	698
3. N.Y. Giants	661
4. Pittsburgh	569
5. Washington	565

#### **RACKING UP YARDS**

Green Bay posted 580 yards of total offense in Week 2 of the 2013 season against the Redskins, the second-best performance in team history behind only a 628-yard effort at Philadelphia on Nov. 11, 1962.

►The Packers generated 6,404 yards of total offense last season, an average of 400.3 yards per game that ranked No. 3 in the NFL:

<u>Team</u>	Yards Per Game
1. Denver	457.3
2. Philadelphia	417.3
3. Green Bay	400.3
4. New Orleans	399.4
5. San Diego	393.3

►The Packers' 6,404 yards of offense in 2013 were the second most in franchise history, just 78 yards shy of the franchise record. A look at the top single-season yardage totals in team annals, with four of the top six coming under the direction of Head Coach **Mike McCarthy**:


<u>Season</u>	Total Net Yards
1. 2011	6,482
2. 2013	6,404
3. 2004	6,357
4. 1983	6,172
5. 2009	6,065
6. 2007	5,931

► Green Bay averaged 266.8 passing yards per game in 2013, good for No. 6 in the league:

<u>Team</u>	Passing Yards Per Game
1. Denver	340.3
2. New Orleans	307.4
3. Detroit	280.1
4. San Diego	270.5
5. Chicago	267.6
6. Green Bay	266.8

- ► Combined with a ground game that ranked No. 7 in the NFL, the Packers were one of only three teams in the NFL (Philadelphia and New England) that ranked in the top 10 in both passing and rushing offense.
- ► For Green Bay, it marked the first time since 2004 (No. 3 passing/No. 10 rushing) that it finished in the top 10 in the league in both categories.
- ► The Packers have now finished in the top 10 in total offense in seven of the last eight seasons:

<u>Season</u>	Yards Per Game/Ranking
2006	341.1 (9th)
2007	370.7 (2nd)
2008	351.1 (8th)
2009	379.1 (6th)
2010	358.1 (9th)
2011	405.1 (3rd)
2012	359.4 (13th)
2013	400.3 (3rd)



## **GETTING IT DONE ON THE GROUND**

The Packers posted 196 rushing yards vs. Minnesota in Week 12 last year, their fifth 180-yard rushing game this season.

► Five of the Packers' top six rushing performances since 2009 came in the last 13 games of 2013:

<u>Opponent</u>	Rushing Yards
1. at Cleveland, 10/25/09	202
2. vs. Chicago, 11/4/13	199
3. vs. Minnesota, 11/24/13	196
4t. at Cincinnati, 9/22/13	182
4t. at Minnesota, 10/27/13	182
6. vs. Detroit, 10/6/13	180

► Green Bay's five 180-yard rushing games in 2013 were the most by the Packers since they posted eight in 2003. The Packers were **tied for No.**1 in the NFL in 180-yard rushing games last season:

<u>Team</u>	180-Yard Rushing Games
1t. Green Bay	5
1t. Buffalo	5
1t. Philadelphia	5
1t. Washington	5
5t. N.Y. Jets	4
5t. San Francisco	4

► The Packers rushed for 2,136 yards on 459 carries (4.65 avg.) last season, a 133.5-yard average that ranked No. 7 in the NFL:

<u>Team</u>	Rushing Yards (Per Game)
1. Philadelphia	160.4
2. Buffalo	144.2
3. San Francisco	137.6
4. Seattle	136.8
5. Washington	135.3
6. N.Y. Jets	134.9
7. Green Bay	133.5
8. Minnesota	130.1
9. New England	129.1
10. Kansas City	128.5

- ► For Green Bay, it marked its best finish in the league rankings since it checked in at No. 3 in the league in 2003 (159.9 yards per game).
- ► The Packers' average of 133.5 rushing yards per contest was the sixthbest mark posted by the club since the 1970 AFL-NFL merger:

<u>Season</u>	Rushing Yards (Per Game)
1. 2003	159.9
2. 1971	159.2
3. 1972	151.9
4. 1973	140.9
5. 1985	138.0
6. 2013	133.5

► Green Bay ranked **No. 4 in the NFL** in 2013 with an average of 4.65 yards per carry:

<u>Team</u> 1. Philadelphia	Rushing Avg. 5.13
2. Minnesota	4.92
<ol><li>Washington</li><li>Green Bay</li></ol>	4.78 <b>4.65</b>
5. Kansas City	4.65

- ►The last time Green Bay finished in the top five in the league in yards per carry was in 2003, when it ranked No. 2 in the NFL with a 5.05-yard average.
- ►The Packers were tied for No. 9 in the NFL last season in the category of runs of 10-plus yards:

<u>Team</u>	10-Yard Runs
1. Philadelphia	74
2. Seattle	71
3. San Francisco	68
4. Washington	61
5t. Kansas City, Minnesota	59
7. Chicago	58
8. Buffalo	56
9t. <b>Green Bay</b> , Carolina	54

#### 100-YARD CLUB

After not having a 100-yard rusher over a 44-game span in the regular season (Week 6, 2010-Week 1, 2013), the Packers had a running back eclipse the 100-yard mark in six of their last 15 games this season.

► With the six 100-yard rushers on the season, Green Bay was **tied for** No. 2 in the NFL:

<u>Team</u>	100-Yard Rushers (2013)
1. Philadelphia	7
2t. Green Bay, Minneso	ta 6
Oakland, San Diego	
6t. Buffalo, Chicago, St. Lo	ouis 5

- ► For the Packers, it was the most 100-yard rushers in a season since they had six in 2007.
- ► With three different RBs recording 100-yard games during the 2013 season (Johnathan Franklin, Eddie Lacy, James Starks), the Packers tied the single-season franchise mark for the most 100-yard rushers in a season.
- ▶The only other seasons that saw Green Bay feature three different 100-yard rushers were 1961 (Paul Hornung, Tom Moore, Jim Taylor), 1979 (Steve Atkins, Terdell Middleton, Nate Simpson), 1985 (Jessie Clark, Gerry Ellis, Eddie Lee Ivery) and 2006 (Ahman Green, Noah Herron, Vernand Morency).
- ► According to the Elias Sports Bureau, the Packers became the first NFL team since the 1989 Washington Redskins (Gerald Riggs, Jamie Morris, Earnest Byner) to have three different running backs top the 100-yard mark in the first five games of a season.



## **COMEBACK PACK**

In Green Bay's division-clinching win at Chicago in the regular season finale, the Packers overcame a 28-20 fourth-quarter deficit.

- ►For Green Bay, that was familiar territory in the final month of the season, with the comeback win over Chicago marking the third time in December that the Packers had come back to win after trailing by eight or more points in the second half.
- ▶In Green Bay's 22-21 victory vs. Atlanta in Week 15, it trailed 21-10 in the second half before shutting out the Falcons and scoring 12 points to pull out the win. In the Packers' 37-36 win at Dallas the next week, they matched the biggest comeback in franchise history after trailing by 23 points (26-3) in the second half.
- ► According to the Elias Sports Bureau, it marked the **first time in franchise history** that the Packers had won three games in a calendar month when they trailed by eight-plus points in the second half in each of those victories.
- ►According to Elias, the last NFL team to accomplish the feat in a calendar month was the Indianapolis Colts in December 1986.
- ► The Packers scored 83 second-half points in their last four games, No. 2 in the NFL over that span behind only Philadelphia (92).
- ► For the season, Green Bay scored 231 points in the second half, No. 4 in the NFL:

<u>Team</u>	Points (2nd Half)
1. Denver	318
2. New England	263
3. Philadelphia	232
4. Green Bay	231
5. Dallas	223

#### **MAKING GAINS**

Green Bay's offense was one of the best in the league when it came to generating big gains last season, with 76 plays of 20-plus yards (65 passes and 11 runs).

►In 2013, Green Bay ranked No. 3 in the league as far as total plays of 20-plus yards:

<u>Team</u>	Plays of 20-Plus Yards
1. Philadelphia	99
2. Denver	77
3. Green Bay	76
4. New Orleans	74
5t. Detroit, Minnesota	70

► The Packers ranked **No. 4 in the NFL** last season with their 65 pass plays of 20-plus yards:

Pass Plays of 20-Plus Yards
80
68
67
65
62

► The big plays helped the Packers average 5.96 yards per play on the season, which ranked **No. 4** in the NFL:

<u>Team</u>	Yards Per Play (2013)
1. Philadelphia	6.33
2. Denver	6.33
3. Chicago	6.03
4. Green Bay	5.96
5. San Diego	5.94

► The Packers have finished in the top 10 in yards per play in five of eight seasons under Head Coach **Mike McCarthy**:

Season	Yards Per Play/Ranking
2006	5.03 (19th)
2007	6.02 (2nd)
2008	5.55 (11th)
2009	5.82 (9th)
2010	5.73 (6th)
2011	6.56 (2nd)
2012	5.58 (14th)
2013	5.96 (4th)

## FEWER FLAGS ON THE FIELD

After committing 28 penalties over a three-game stretch (Weeks 5-7) in 2013, the Packers were flagged for 45 penalties over their final 10 contests, highlighted by a zero-penalty outing vs. Chicago in Week 9.

- ► The Packers' average of 4.50 penalties per game since Week 8 ranked tied for No. 3 in the NFL over that span behind only New England (4.00) and Indianapolis (4.22).
- ► Green Bay ranked No. 8 in the NFL in penalties last season:

<u>Team</u>	Penalties (2013)
1. Indianapolis	66
2. New England	69
3t. Miami, Minnesota	70
5t. Carolina, Pittsburgh	80
7. Chicago	85
8. Green Bay	86
9t. Atlanta, N.Y. Giants	91

- ► For the Packers, it marked the third time in the last four seasons that they finished in the top 10 in the league in the category (tied for first in 2011, tied for third in 2010).
- ► The Packers set a 16-game franchise record in 2011 with 76 accepted penalties. The top two 16-game marks in team annals have come under Head Coach Mike McCarthy (78 in 2010).
- ► Green Bay ranks No. 5 in the NFL in penalties since 2010:

<u>Team</u>	<u>Penalties</u>
1. Atlanta	297
2. Miami	309
3. Indianapolis	315
4. New England	336
5. Green Bay	343

# THE DOPE SHEET (Y)

## PACKERS AT SEAHAWKS - WEEK 1

#### **YAC FOR THE PACK**

In QB **Aaron Rodgers'** franchise-record-tying 480-yard passing day against the Redskins at Lambeau Field last season, 295 of those yards came after the catch.

- ► According to STATS LLC, it was the most yards after catch registered in a game by an NFL team since STATS began recording the statistic in 1993
- ► A look at the top five single-game performances when it comes to yards after the catch in the NFL since 1993:

<u>Team</u>	Yards After Catch
1. Green Bay, vs. Was. (9/15/13)	295
2. New Orleans, at Dal. (12/23/12)	281
3. Pittsburgh, vs. Den. (11/5/06)	273
4. Minnesota, vs. Ari. (11/7/10)	271
5t. Denver, vs. Bal. (9/15/13)	270
5t. Detroit, at Phi. (9/23/07)	270

► Three of the top five single-game performances by the Packers since 1992 (according to STATS) have come in the last five seasons:

<u>Opponent</u>	Yards After Catch
1. vs. Washington, 9/15/13	295
2. at Minnesota, 10/5/09	262
3. vs. Miami, 9/11/94	228
4t. vs. Tampa Bay, 9/25/94	226
4t. vs. Detroit, 1/1/12	226

► Green Bay ranked No. 4 in the league in yards after the catch last season and is No. 3 in the category since 2008:

<u>Team</u>	Yards After Catch (2013)
1. Denver	2,750
2. New Orleans	2,576
3. Detroit	2,392
4. Green Bay	2,344
5. Atlanta	2,298

<u>Team</u>	Yards After Catch (Since 2008)
1. New Orleans	14,026
2. New England	13,688
3. Green Bay	12,909
4. San Diego	12,776
5. Dallas	12,771

► A look at the Packers' YAC totals each season since 2008 and where that ranked in the NFL. It includes five straight top-six finishes:

<u>Season</u>	Yards (Game) /Ranking
2008	103.5 (14th)
2009	136.9 (6th)
2010	133.3 (5th)
2011	150.6 (3rd)
2012	136.1 (4th)
2013	146.5 (4th)

## **HITTING TRIPLE DIGITS**

In the first weeks of the 2013 season, the Packers had two receivers record at least 100 yards receiving in each game.

- ▶It marked the **first time in franchise history** that the Packers had a pair of 100-yard receivers in back-to-back games.
- ► With 11 100-yard receivers this season, the Packers were tied for No.3 in the league in the category:

<u>Team</u>	100-Yard Receivers (2013)
1t. New England, Denver	13
3t. Green Bay, Chicago	11
5t. Cleveland, New Orleans	10

- ► Since 2008, the Packers have had a 100-yard receiver 54 times, with eight in 2008, nine in 2009, 10 in 2010, nine in 2011 and seven in 2012.
- ►The Packers are tied for No. 2 in the NFL in 100-yard receivers since 2008:

<u>Team</u>	100-Yard Receivers (2008-13)
1. New England	68
2t. Green Bay	54
2t. New Orleans	54
4. Atlanta	51
5t. Dallas, Houston	49

► With WR Jordy Nelson's 161-yard game in Week 17 at Chicago, the Packers tied the franchise record for the most 100-yard games by the team in a season:

<u>Season</u>	100-Yard Receivers	
1t. <b>2013</b> , 1995	11	
3. 2010	10	
4t. Six seasons	9	

- ►In Week 7 vs. Cleveland, WR Jarrett Boykin became the fourth Green Bay wide receiver to post a 100-yard receiving game during the 2013 season.
- ► With four different WRs posting 100-yard games in 2013, the Packers tied the single-season franchise record set in 2012.
- ►The Packers' wide receivers accounted for 3,319 yards, an average of 207.4 yards per game that ranked No. 2 in the NFL as season ago behind only Denver (231.0 yards per game).
- ► A look at where Green Bay's yardage total last season from its widereceiver group ranked in franchise history:

<u>Season</u>	Receiving Yards (WRs)
1. 2011	3,667 (229.2)
2. 2013	3,319 (207.4)
3. 2004	3,215 (200.9)



## **FIRST THINGS FIRST**

Green Bay posted 351 first downs during the 2013 season, which ranked No. 6 in the NFL:

<u>Team</u>	Total First Downs (2013)
1. Denver	435
2. New England	378
3. San Diego	373
4. New Orleans	359
<ol><li>Philadelphia</li></ol>	355
6. Green Bay	351

▶ Of the Packers' 351 first downs last season, 119 came on the ground, which ranked **No. 3 in the NFL**:

<u>Team</u>	Rushing First Downs (2013)
<ol> <li>Philadelphia</li> </ol>	133
2. Carolina	122
3. Green Bay	119

- ► Green Bay has finished in the top 10 in the league in total first downs each of the last three seasons, checking in at No. 5 in the NFL in 2011 with 353 and tied for No. 7 in 2012 with 341.
- ► The Packers' 351 first downs last season were the third most by the team in franchise history. Three of the top five seasons have come under Head Coach Mike McCarthy:

<u>Season</u> 1. 2004	<u>First Downs</u> 354
2. 2011	353
3. 2013	351
4. 1989	342
5. 2012	341

## **BALL CONTROL**

The Packers posted 26 drives of five-plus minutes last season, which was **tied for No. 4 in the NFL**. It was the most by Green Bay since it posted 30 in 2010:

<b>Team</b> 1. San Diego 2. Carolina	5-Minute Drives 31 30
3. New Orleans	28
4t. <b>Green Bay</b> , Chicago, Atlanta	26

► The Packers scored on 19 of those drives, which **tied for No. 4** in the league last season:

<u>Team</u>	5-Minute Scoring Drives
1t. New Orleans, San Diego	24
3. Carolina	22
4t. Green Bay, N.Y. Jets	19

►The Packers posted 32 drives of 10 or more plays, which ranked No. 5 in the league last season:

<u>Team</u>	10-Play Drives
1. San Diego	39
2t. Atlanta, Indianapolis	35
4. Washington	33
5. Green Bay	32

- ► The 32 drives of 10-plus plays in 2013 were the most by Green Bay since it registered 33 drives in 2005.
- ► The Packers had an 18-play TD drive in their Week 14 win over Atlanta, their longest TD drive in terms of plays since a 19-play drive vs. Chicago on Sept. 19, 2004.

## **GOING OVER 50**

In the Week 5 win vs. Detroit, WR **Randall Cobb** recorded a 67-yard run in the third quarter, the longest by a Packer since RB Brandon Jackson's 71-yard run at Washington on Oct. 10, 2010.

- ► For the Packers, it marked the second straight game that they had a run of 50-plus yards. In the Week 3 contest at Cincinnati, RB Johnathan Franklin registered a 51-yard run in the third quarter, which at the time was the longest by a Green Bay rookie since RB Samkon Gado's 64-yard TD run vs. Detroit on Dec. 11, 2005.
- ► With Cobb's 67-yard run in Week 5 against the Lions, it marked the first time since 2001 that the Packers posted a run of 50-plus yards in back-to-back games in the same season.
- ►In 2001, RB Ahman Green registered a 61-yard run at Minnesota in Week 6 and then followed that up with a 63-yard TD run in the Packers' next game vs. Tampa Bay in Week 8.
- ►RB **Eddie Lacy** recorded the team's third run of 50-plus yards with a 56-yard gain vs. Chicago in Week 9 of the 2013 season.
- ► Lacy registered the Packers' fourth 50-yarder of the season with a 60-yard pickup at Dallas in Week 15. It was the longest run by a Green Bay rookie since Gado's 64-yard TD run in 2005.
- ► The Packers were **tied for No. 1 in the NFL** with four runs of 50-plus yards last season:

<u>Team</u>	50-Yard Runs
1t. Green Bay	4
1t. Buffalo	4
1t. Minnesota	4
4t. Chicago	3
4t. Oakland	3
4t. Philadelphia	3
4t. St. Louis	3

► Green Bay's four runs of 50-plus yards in 2013 were the most in a season since the team posted four 50-yarders in 2003. That season, RB Ahman Green posted TD runs of 98, 65 and 60 yards and RB Najeh Davenport added a 76-yard TD run.

## THE DOPE SHEET (

## PACKERS AT SEAHAWKS - WEEK 1

#### **DIVISIONAL DRIVE**

The Packers have a 35-12-1 (.740) overall regular-season record against NFC North opponents under Head Coach **Mike McCarthy**, a divisional mark that ranks **No. 2 in the NFL** since 2006:

<u>Team</u>	Div. W-L Record	Pct.
1. New England	38-10-0	.792
2. Green Bay	35-12-1	.740
3t. Indianapolis	34-14-0	.708
3t. San Diego	34-14-0	.708
5. Pittsburgh	32-16-0	.667

- ▶In the Packers' 48 divisional games under McCarthy, they registered a plus-27 turnover differential and outscored their opponents 1,232 to 918. Green Bay has held NFC North foes to 20 points or less in 27 of those contests and to 10 points or less in 12 of the games.
- ► The Packers have won 19 of 24 NFC North games with one tie at home under McCarthy, which ranks **No. 3 in the NFL** since 2006:

<u>Team</u>	Home Div. Record	Pct.
1. New England	21-3-0	.875
2. Indianapolis	20-4-0	.833
3. Green Bay	19-4-1	.813

- ► Green Bay had won 10 straight home games against divisional foes before losing to Chicago at Lambeau Field last season in Week 9.
- ► Green Bay's 37-34 loss at Minnesota in Week 17 of the 2012 season snapped the Packers' 12-game winning streak in regular-season NFC North games, which was the longest divisional winning streak in team history since the league went to a divisional format in 1967:

<u>Seasons</u>	<b>Divisional Winning Streak</b>
1. 2010-2012	12
2t. 1996-97, 2001-02	8
4. 1997-98	7

►The Packers have won 16 of 24 NFC North games on the road under McCarthy, which is tied for the No. 4 road divisional mark in the NFL since 2006:

Road Div. Record	Pct.
lelphia 17-7	.739
ants 16-8	.667
	lelphia 17-7

- ▶The Packers finished with a 3-2-1 record in NFC North contests last season. Green Bay has posted a winning record in divisional games in every season under McCarthy (2006-13). The only other team in the league to accomplish that feat each of the past eight seasons was the New England Patriots.
- ► The streak of eight straight seasons with a winning record in divisional games is also a franchise record, topping the previous mark of five straight from 2000-04.

#### **SEEING A RETURN**

In the Packers' win at Minnesota in Week 8 of the 2013 season, rookie **Micah Hyde** returned a punt 93 yards for a TD, becoming the eighth player in franchise history to post a punt return of 90-plus yards for a score.

► Hyde's return against the Vikings tied for the fourth-longest punt return in team annals:

<u>Player</u>	Longest Punt Return
1. Steve Odom, 11/10/74	95t
2t. Mark Lee, 11/8/81	94t
2t. Tramon Williams, 11/18/07	94t
4t. Micah Hyde, 10/27/13	93t
4t. Veryl Switzer, 11/7/54	93t

► Hyde had 24 punt returns last season for 296 yards, a 12.3-yard average that ranked No. 5 in the NFL and No. 1 among rookies:

<u>Player</u>	Punt Return Avg.
1. Tandon Doss, BAL	15.6
2. Marcus Sherels, MIN	15.2
3. Dwayne Harris, DAL	12.8
4. Antonio Brown, PIT	12.8
5. Micah Hyde, GB	12.3

► Hyde's 296 yards on punt returns in 2013 are the **second most in franchise history by a Green Bay rookie** behind only Veryl Switzer's 306 in 1954.

## **STARTING FAST**

In the Packers' loss to the Bears in Week 9 last year, the offense drove 68 yards on eight plays on its opening series on the way to a 30-yard field goal from K Mason Crosby.

- ► For the Packers, it marked the fifth straight game that they scored points on their opening possession of the game (three field goals, two TDs). That was the longest streak for Green Bay since it scored on the opening drive in five straight games in 2011 (Weeks 7, 9-12).
- ► The Packers scored 36 points last season on their opening possessions, which tied for No. 8 in the NFL:

<u>Team</u>	Points On First Possession
1. Denver	62
2. Dallas	47
3. Tennessee	44
4. Oakland	41
5t. Atlanta, Cincinnati	38
7. San Diego	37
8t. <b>Green Bay</b> , San Fr	ancisco 36

- ► With their 36 points last season, the Packers easily eclipsed their scoring output on opening drives in 2012. Green Bay was tied for No. 25 in the NFL in 2012 with 21 points on opening possessions.
- ► Green Bay's 18-play TD drive on its opening possession vs. Atlanta was the longest TD drive by an NFL team on its first possession since Houston recorded a 19-play TD drive vs. Pittsburgh on Oct. 2, 2011.



## **PUT IT ON THE BOARD**

The Packers scored 417 points last season, a 26.1-point average that was tied for No. 8 in the NFL:

<u>Team</u>	Points/Game (2013)
1. Denver	37.9 (606)
2. Chicago	27.8 (445)
3. New England	27.8 (444)
4. Philadelphia	27.6 (442)
5. Dallas	27.4 (439)
6t. Cincinnati, Kansas City	26.9 (430)
8t. Green Bay, Seattle	26.1 (417)
10. New Orleans	25.9 (414)

- ► For the Packers, it was their third straight 400-point season and their sixth in the last seven seasons.
- ▶It marked the seventh consecutive campaign (2007-13) that Green Bay finished in the top 10 in the league in scoring. The Packers are joined by New England as the only teams to accomplish that feat over the past seven seasons. Green Bay ranks No. 3 in the league in scoring over that span:

<u>Team</u>	Points/Game (Since 2007)
1. New England	30.9
2. New Orleans	28.2
3. Green Bay	27.8

► A look at Green Bay's scoring average and its league ranking each season since 2006:

<u>Season</u>	Points Per Game/Ranking
2006	18.8 (22nd)
2007	27.2 (4th)
2008	26.2 (5th)
2009	28.8 (3rd)
2010	24.3 (10th)
2011	35.0 (1st)
2012	27.1 (5th)
2013	26.1 (t-8th)
2011 2012	35.0 (1st) 27.1 (5th)

- ►The Packers' scoring average of 31.0 points per game from 2011-12 was the best in franchise history over a two-year span, besting the previous mark of 29.6 from 2010-11 and 28.8 from 1961-62.
- ► Green Bay scored on 76 of 186 offensive drives last season, a 40.9 percent scoring efficiency that ranked **No. 3 in the league:**

<u>Team</u>	Scoring Efficiency (2013)
1. Denver	47.5 (96-202)
2. San Diego	44.9 (75-167)
3. Green Bay	40.9 (76-186)
4. New England	40.8 (82-201)
5. Seattle	40.7 (74-182)

►The Packers scored TDs on 23.1 percent of their possessions (43 of 186) in 2013, which ranked No. 8 in the NFL.

### **PROLIFIC PACKERS**

Over the past four seasons, Green Bay has been one of the most productive offenses in the NFL.

► A glance at where the Packers rank in several offensive categories since 2010:

<u>Team</u>	Points Per Game
1. New England	31.8
2. New Orleans	28.2
3. Green Bay	28.1

Team 1. New England 2. New Orleans	30-Point Games 40 30
3. Denver	29
4. Green Bay	28

<u>Team</u>	40-Point Games
1. New England	12
2. Green Bay	11
3. New Orleans	9

<u>Team</u>	Total Touchdowns
1. New England	240
2. New Orleans	217
3. Green Bay	215

<u>Team</u>	Passing Touchdowns
1. New Orleans	161
2. Green Bay	147
3. Denver	137

<u>Team</u>	Net Yards Per Game
1. New Orleans	412.5
2. New England	401.0
<ol><li>Philadelphia</li></ol>	390.0
4. Detroit	384.0
5. Green Bay	380.7

<u>Team</u>	Net Passing Yards/Game
1. New Orleans	307.9
2. Detroit	281.8
3. New England	276.3
4. Green Bay	271.3
5. Dallas	264.5

► A look at Green Bay's regular-season record **since 2006** by point total:

Points Scored	<b>GB Record Since 2006</b>
30-plus	48-5 (.906)
21-29	25-16-1 (.607)
11-20	6-15 (.286)
10 or less	3-9 (.250)

# THE DOPE SHEET (YET)

## PACKERS AT SEAHAWKS - WEEK 1

#### **NOT IN A GIVING MOOD**

Since 2009, Green Bay has turned the ball over 93 times, which ranks **No. 3 in the NFL** over that span:

<u>Team</u>	Total Giveaways Since 2009
1. New England	85
2. San Francisco	91
3. Green Bay	93
4. Atlanta	109
5. Baltimore	111

- ► Green Bay had 25 giveaways last season, which was tied for No. 15 in the league.
- ► The three best giveaway seasons in franchise history have come under Head Coach Mike McCarthy's direction:

<u>Season</u>	Total Giveaways
1. 2011	14
2t. 2009, 2012	16
4. 1972	19

► Green Bay has registered 26 zero-turnover games since 2009, which ranks **No. 3 in the NFL** over that span:

<u>Team</u>	Zero-Turnover Games Since 2009
1. New England	30
2. San Francisco	29
3. Green Bay	26
4. Baltimore	24
5t. Atlanta, Houston	19

- ► The Packers and 49ers are the only teams in the NFL to post at least four zero-turnover games each of the past five seasons (2009-13).
- ► Green Bay is 57-17-1 (.767) in the regular season under McCarthy when it doesn't have a giveaway or turns it over just once. A look at the Packers' record by the number of giveaways they have in a game since 2006:

Giveaways In Game	GB Record Since 2006
None	30-5-1 (.847)
One	27-12 (.692)
Two	20-15 (.571)
Three-plus	5-13 (.278)

► A look at Green Bay's giveaway totals each season since 2006 and where that ranked in the NFL:

Season	Giveaways/Ranking
2006	33 (26th)
2007	24 (t-7th)
2008	21 (t-8th)
2009	16 (1st)
2010	22 (10th)
2011	14 (2nd)
2012	16 (t-2nd)
2013	25 (t-15th)

## **OUTSIDE THE ZONE**

Since 2011, Green Bay has scored 408 points outside the red zone, **No. 1** in the NFL over that span:

<u>Team</u>	Pts. Outside Red Zone (Since 2011)
1. Green Bay	408
2. New Orleans	406
3. Denver	388
4. Dallas	361
5. San Francisco	332

- ►The Packers scored 99 points outside the red zone last season, which ranked No. 15 in the league. Green Bay fell one point shy of its seventh straight 100-point season.
- ► The Packers were joined by the Dallas Cowboys as the **only two teams in the league** to score 100-plus points outside the red zone each season from 2007-12.
- ▶In 2012, the Packers ranked No. 1 in the league for the second straight season in scoring (155) and total TDs outside the red zone (17).
- ▶ By doing so in 2011 and 2012, the Packers became the **first NFL team** to register back-to-back 150-point seasons outside the red zone since the statistic began to be recorded by STATS LLC in 1995.
- ▶The Packers have finished in the top 10 in the league in scoring outside the red zone in five of the last seven seasons, checking in at No. 2 in 2007 (150 points), tied for No. 10 in 2008 (103 points) and No. 3 in 2009 (134 points). Green Bay was tied for No. 14 in the league in 2010 with 100 points outside the red zone.

## **RARE FEAT**

The Packers took a different path to their third straight NFC North title with four different QBs starting at least one game for the team last season (Aaron Rodgers, Seneca Wallace, Scott Tolzien, Matt Flynn).

- ►According to the Elias Sports Bureau, it marked the first time a division winner had four different QBs start at least one game in that season since the 1987 Chicago Bears. That year, quarterbacks Jim McMahon, Mike Tomczak, Mike Hohensee (replacement games) and Steve Bradley (replacement game) all got the starting nod at least once for the Bears.
- ►The Packers became just the **fourth division winner since the 1970 AFL-NFL merger** to have four or more quarterbacks start a game in that season:

<b>Division Champion</b>	Starting QBs
1. Chicago, 1984	5
2t. Green Bay, 2013	4
2t. Chicago, 1985	4
2t. Chicago, 1987	4

► For Green Bay, it marked the first time since the 1970 merger that it had four different quarterbacks start a game in the same season. The previous high was three quarterbacks (several seasons).

#### **SACKING PACK**

In the win at Minnesota in Week 8 last year, Green Bay's defense recorded three sacks, the team's fifth straight game with at least three sacks.

- ► For the Packers, it marked the first time they had posted three-plus sacks in five consecutive games since the team did so in five straight contests to start the 2010 season.
- ► The Packers finished with 44 sacks in 2013, which was tied for No. 8 in the NFL:

<u>Team</u>	Sacks (2013)
1. Carolina	60
2. Buffalo	57
3. St. Louis	53
4. New Orleans	49
5. New England	48
6t. Arizona, Kansas City	47
8t. Green Bay, Seattle	44

- ► Green Bay has finished in the top 10 in the league in sacks in three of the last four seasons, checking in at No. 4 in 2012 (47 sacks) and tied for No. 2 in 2010 (47 sacks).
- ► The Packers' sack total in 2012 was tied for the fifth best in franchise history since team sacks began to be recorded in 1963:

<u>Season</u>	<u>Sacks</u>
1. 2001	52
2. 1998	50
3t. 1978, 1985	48
5t. 1966, 2010, 2012	47

► Since 2010, Green Bay has registered 167 sacks, which ranks **No. 2 in the NFL** over that span:

<u>Team</u>	Sacks (Since 2010)
1. St. Louis	187
2. Green Bay	167
3t. Cincinnati, Minnesota	166

► The Packers had 14 different players register at least one full sack last season, which was tied for No. 4 in the NFL:

<u>Team</u>	Players With A Full Sack
1t. Carolina Cleveland	16
3. New England	15
4t. Green Bay, Arizona, Oa	kland 14
San Diego	

► Green Bay had 15 different players record a sack in 2012, No. 2 in the NFL behind only Cleveland (16). The Packers' 2012 total tied the single-season franchise record and last season's mark is tied for No. 3:

<u>Season</u>	Packers With A Sack
1t. 1987, 2012	15
3t. 2003, 2009, 2010, 2013	14

#### SACKS FROM THE BACKS

With his 10-yard sack of QB Joe Flacco in Week 6 at Baltimore, CB **Micah Hyde** became the fourth Green Bay defensive back to register a sack during the 2013 season.

- ► With four different defensive backs recording at least one full sack last season, the Packers tied the single-season franchise record (since 1982) set in 1986, 2003, 2009 and 2012.
- ► Green Bay was **tied for No. 2 in the NFL** as far as defensive backs with at least one full sack last season:

<u>Team</u>	DBs/Full Sack
1. Oakland	5
2t. Green Bay, Carolina, San Diego	4
5t. Several teams	3

► Green Bay's defensive backs have generated 23.5 sacks since 2009, which ranks No. 4 in the NFL over that span:

<u>Team</u>	Sacks by DBs
1. N.Y. Jets	26.5
2. Oakland	26.0
3. New Orleans	24.0
4. Green Bay	23.5

## RACKING UP TACKLES

With eight tackles against the Bears in Week 17 last season, LB **A.J. Hawk** moved into the No. 1 spot in franchise history for career tackles (since coaches began recording in 1975).

► Hawk led the team with 153 tackles (112 solo) in 2013, giving him 1,025 tackles (734 solo) for his career:

<u>Player</u> 1. A.J. Hawk, 2006-2013	Career Tackles 1,025
2. John Anderson, 1978-89	1,020
3. Nick Barnett, 2003-10	1,014
4. Johnnie Gray, 1975-83	1,001
5. Mike Douglass, 1978-85	967

- ► Hawk has posted 100-plus tackles in four consecutive seasons (2010-13) and in seven of his eight years in the NFL (2006-08, 2010-13).
- ► Hawk registered a career-high three sacks in the Week 6 win at Baltimore and finished the contest with five tackles for a loss. He posted a career-high five sacks on the season.
- ► Hawk was one of nine linebackers in the league to record three sacks in a game last season.
- ► Even more notable, Hawk became just the second Green Bay inside line-backer to record three sacks in a game since sacks became an official statistic in 1982.
- ► A look at the only two inside linebackers to ever register a three-sack game for the Packers (position based on the official gamebook):

Inside Linebacker	Sacks	
A.J. Hawk, at Bal., 10/13/13	3.0	
Bryce Paup, vs. TB, 9/15/91	3.0	

# THE DOPE SHEET (Y)

## PACKERS AT SEAHAWKS - WEEK 1

#### AT THE HELM

Having led Green Bay to the playoffs in five of his seven seasons as head coach, **Mike McCarthy** is joined by Vince Lombardi and Mike Holmgren as the only coaches to guide the Packers to a Super Bowl win with a victory over Pittsburgh in Super Bowl XLV.

- ► McCarthy joined Pittsburgh's Bill Cowher (2005) as the only Super Bowlwinning coaches to lead their respective teams to three road wins as the No. 6 seed in the postseason en route to a world title.
- ►Including playoffs, McCarthy has an 88-50-1 record since taking over as head coach in 2006, a .637 winning percentage that ranks No. 4 among current NFL head coaches (minimum 60 games):

<u>Coach</u>	Winning Pct.
1. Bill Belichick, CLE/NE	.657 (218-114)
2. John Harbaugh, BAL	.651 (71-38)
3. Sean Payton, NO	.648 (79-43)
4. Mike McCarthy, GB	.637 (88-50-1)
5. Mike Tomlin, PIT	.633 (76-44)

► McCarthy coached in his 134th game in Week 13 at Detroit (including playoffs), moving him past Bart Starr for No. 2 in team history:

Coach	Overall Games
1. Curly Lambeau, 1921-49	339
2. Mike McCarthy, 2006-13	138
3. Bart Starr, 1975-83	133

► With a win at Minnesota in Week 8 last season, McCarthy moved ahead of Holmgren for the No. 3 spot in team history as far as overall victories:

Coach 1. Curly Lambeau, 1921-49 2. Vince Lombardi, 1959-67 3. Mike McCarthy, 2006-13	Overall Wins 212 98 88
4. Mike Holmgren, 1992-98	84
5. Mike Sherman, 2000-05	59

► McCarthy won his 75th career game (including playoffs) at Detroit in Week 11 of 2012, tying Kansas City's Andy Reid and New Orleans' Sean Payton for the fastest to 75 wins among active NFL head coaches. It is the third fastest in team history:

<u>Coach</u>	Games Needed For 75 Wins
1t. Mike McCarthy, GB	114
1t. Sean Payton, NO	114
1t. Andy Reid, PHI/KC	114
4. Mike Shanahan, OAK/DE	N/WAS 119
5. Tom Coughlin, JAX/NYG	140

Coach	Games Needed For 75 Wins
1. Vince Lombardi	102
2. Mike Holmgren	111
3. Mike McCarthy	114
4. Curly Lambeau	117

- ► McCarthy has guided the Packers to four seasons with 11-plus wins (2007, 2009, 2011-12). That is tied with Lombardi (1961-63, 1966) and Holmgren (1995-98) for the most by a coach in franchise history.
- ► Since McCarthy took over in 2006, the Packers rank No. 3 in the NFL in regular-season winning percentage:

Team  1. New England	Winning Pct781 (100-28)
<ul><li>2. Indianapolis</li><li>3. Green Bay</li><li>4t. Baltimore</li></ul>	.664 (85-43) . <b>645 (82-45-1)</b> .625 (80-48)
4t. New Orleans	.625 (80-48)

### **WINNING WAYS**

With a win in Week 15 at Chicago in 2012, Green Bay posted its fourth straight 10-win season, tying a franchise record that was done three other times in club annals (1929-32, 1995-98, 2001-04).

► A victory vs. Tennessee in Week 16 brought the Packers' win total to 47 from 2009-12, which ranks second in franchise history:

Seasons	Regular-Season Wins
1. 1995-98	48
2. 2009-12	47
3. 1994-97	46

- ► Green Bay and New England were the only two teams in the league to win at least 10 regular-season games each season from 2009-12.
- ► A look at the top regular-season win totals in the league since 2009:

<u>Team</u>	Regular-Season Wins (Since 2009)
1. New England	61
2t. Green Bay	55
2t. New Orleans	55
4. Baltimore	51
5. San Francisco	50

- ► The Packers are the only NFC team and one of two teams in the league (New England) to make the playoffs each of the past five seasons (2009-13).
- ► Including playoffs, the Packers have won 60 games since 2009, which is tied for No. 2 in the league over that span:

<u>Team</u>	Total Wins (Since 2009)
1. New England	65
2t. Green Bay	60
2t. New Orleans	60
4. Baltimore	58
5. San Francisco	55

► The Packers have a 36-13-1 record over their last 50 regular-season games, a .730 winning percentage that ranks **No. 3 in the NFL** behind only New England (39-11, .780) and San Francisco (37-12-1, .750).





## **DIFFERENTIAL MAKES A DIFFERENCE**

Green Bay finished in the top 10 in the league in turnover differential in six consecutive seasons (2007-12), the only team in the NFL to accomplish that feat over that span. The Packers had a minus-3 turnover differential last season, which ranked No. 19 in the league.

► A look at where Green Bay ranks in the category since 2009:

<u>Team</u>	Turnover Margin (Since 2009)
1. New England	plus-85
2. Green Bay	plus-62
3. San Francisco	plus-57

- ► Green Bay has won or come out even in the turnover battle in 40 of its last 50 regular-season games.
- ▶Green Bay ranked No. 2 in the league in 2011 with a plus-24 turnover differential, trailing only San Francisco (plus-28). That mark was tied for No. 2 in franchise history. Two of the top five ratios have come under Head Coach Mike McCarthy:

Season	<u>Turnover Margin</u>
1. 1943	plus-26
2t. 1941	plus-24
2t. 1965	plus-24
2t. 2009	plus-24
2t. 2011	plus-24

▶ During McCarthy's tenure, the Packers have a 58-7-1 (.886) regularseason record when they come out ahead in the game in turnover ratio:

Turnover Margin	GB Record Since 2006
minus-3 or worse	0-2 (.000)
minus-2	2-10 (.167)
minus-1	7-15 (.318)
even	15-11 (.577)
plus-1	27-4-1 (.859)
plus-2	14-1 (.933)
plus-3 or better	17-2 (.895)

#### **KEEPING THE CHAINS MOVING**

After struggling on third down over a five-game stretch from Weeks 9-13 in 2013 (15 of 59, 25.4 percent), the Packers improved in that area over the last four contests.

►Green Bay converted 29 of its 60 opportunities (48.3 percent) on third down in its last four games of the 2013 season, which helped the Packers finish in the top 10 in the league in the category again this season:

<u>Team</u>	Third-Down Conversion Rate
1. San Diego	49.0
2. Denver	46.3
3. New Orleans	43.9
4. Carolina	43.8
5. Atlanta	43.0
6. Detroit	43.0
7. Chicago	42.1
8. Tennessee	41.4
9. Green Bay	41.2
10. Cincinnati	40.9

- ▶It was the seventh straight season (2007-13) that Green Bay's offense finished in the top 10 on third down, one of only two teams in the league to do so over that span (New Orleans).
- ► The Packers were at their best last season on third-and-short (less than 4 yards to go), checking in at No. 4 in the NFL:

<u>Team</u>	Third-and-Short (<4 Yards)
1t. Philadelphia, San Dieg	go 66.7
3. Denver	66.1
4. Green Bay	65.7

- ►The Packers converted at a 48.1-percent clip on third down in 2011, good for No. 3 in the NFL behind only New Orleans (56.7) and San Diego (48.8).
- ►Two of the top four seasons in team history since the 1970 AFL-NFL merger have come under Head Coach Mike McCarthy:

Season	Third-Down Conversion Rate	
1. 1995	49.1	
2. 2011	48.1	
3. 2004	47.3	
4. 2009	47.0	

### ADJUSTMENTS TO THE STAFF

In addition to making changes to the roster this past offseason, the Packers also made a few changes to the coaching staff.

- ▶Winston Moss, who is entering his ninth season on Green Bay's staff, served the past five seasons as assistant head coach/inside linebackers and will now coach both the inside and outside linebackers. He began his time in Green Bay as the linebackers coach in 2006 and served as assistant head coach/linebackers in 2007-08.
- ▶Scott McCurley will help Moss with the linebackers as he makes the move to assistant linebackers coach. The former University of Pittsburgh linebacker has been with the Packers since 2007 and served as the defensive quality control coach from 2009-13.
- ▶Alex Van Pelt made the move to quarterbacks coach after spending the last two seasons coaching the Packers' running backs. Prior to joining Green Bay, Van Pelt served as the quarterbacks coach for the Tampa Bay Buccaneers for two seasons (2010-11) and spent the previous four seasons (2006-09) with the Buffalo Bills as an offensive assistant.
- ▶ Former NFL fullback **Sam Gash** was hired as running backs coach. After his 12-year playing career, Gash spent two seasons as an assistant coach with the New York Jets and six seasons as an assistant with the Detroit Lions.
- ▶ After serving as a coaching administrator with the club for the past three years, **Jason Simmons** will be a defensive/special teams assistant. Longtime assistant and head coach **Ron Zook** will also help the special teams units as an assistant.
- ▶ John Rushing, who is entering his sixth season with the Packers, will be the defensive quality control coach, while Luke Getsy will serve as the offensive quality control coach after spending the past five years as a college assistant coach.
- ► Former Packers linebacker **Chris Gizzi** rejoins the organization as a strength and conditioning assistant.

#### **KEEPING THEM OUT**

Since defensive coordinator **Dom Capers** joined the staff in 2009, the Packers rank **No. 7 in the league** in scoring defense and **No. 9 in the NFL** in overall touchdowns allowed:

<u>Team</u>	Points Allowed/Game
1. San Francisco	17.5
2. Pittsburgh	18.3
3. Baltimore	18.7
4. Seattle	19.9
5. New England	20.1
6. Cincinnati	20.4
7. Green Bay	20.8

<u>Team</u>	Overall TDs Allowed
1. San Francisco	147
2. Baltimore	150
3. Pittsburgh	156
4. Seattle	173
5. Miami	176
6. Cincinnati	179
7. N.Y. Jets	186
8. New England	188
9. Green Bay	189

► Green Bay's defense has been stingy when it comes to rushing TDs given up, ranking tied for No. 4 in the NFL in that category since '09:

<u>Team</u>	Rushing TDs Allowed
1. San Francisco	42
2. Baltimore	45
3. Pittsburgh	46
4t. <b>Green Bay</b> , Minnesota	49

- ► The Packers allowed an average of 26.8 points per game last season, which was tied for No. 24 in the NFL.
- ► The Packers allowed 101 touchdowns from 2009-11, the **fewest** allowed by the team over a three-year span since Green Bay gave up 99 touchdowns from 2001-03.
- ► Green Bay ranked No. 11 in 2012 (21.0) and No. 19 in 2011 (22.4). That came on the heels of a 2010 Super Bowl campaign that saw Green Bay finish No. 2 in the NFL at 15.0 points per game, the team's best scoring-defense mark since its Super Bowl team of 1996 (13.1).
- ► It was the second consecutive top-10 finish in scoring defense for the Packers after they ranked No. 7 in the league in 2009 at 18.6 ppg.
- ► Green Bay is 56-9 (.862) under Head Coach **Mike McCarthy** when it allows 20 or fewer points and 74-21-1 (.776) when it allows less than 30 points. A look at the Packers' regular-season record **since 2006** by points allowed:

Points Allowed	GB Record Since 2006
10 or less	21-1 (.955)
11-20	35-8 (.814)
21-29	20-12-1 (.621)
30-plus	6-24 (.200)

#### **HOME COOKING**

The Packers have won 24 of their last 29 with one tie and 30 of their last 36 games with one tie at Lambeau Field in the regular season.

► Green Bay's .847 winning percentage (30-5-1) at home since Week 10 of 2009 ranks **No. 2 in the NFL** over that span:

<u>Team</u>	W-L Record	Pct.
1. New England	32-3-0	.914
2. Green Bay	30-5-1	.847
3. Baltimore	30-6-0	.833

► The Packers have averaged 30.5 points per game at home since 2009, No. 3 in the league over that span. Green Bay has posted 18 games of 30-plus points since '09 and nine 40-point games.

<u>Team</u>	Points Per Game/Home (Since 2009)	
1. New England	32.2	
2. New Orleans	31.8	
3. Green Bay	30.5	

▶ The defense has done its part as well at home since 2009, generating 86 turnovers at Lambeau Field. With Green Bay's offense posting only 41 giveaways over that span, the Packers have a plus-45 turnover ratio at home, which is **tied for No. 2 in the league** since '09.

<u>Team</u>	TO Differential/Home (Since 2009)	
1. San Francisco	plus-47	
2t. Green Bay	plus-45	
2t. New England	plus-45	

► With the 86 takeaways at home since 2009, the Packers are **tied for** No. 3 in the league in that category:

<u>Team</u>	Takeaways/Home (Since 2009)
1. Seattle	89
2. San Francisco	87
3t. <b>Green Bay</b> , Chic	eago, 86
New England	

- ► Green Bay has generated at least two takeaways in 25 of 40 home games since 2009. The Packers have a 23-2 mark (.920) in those games. The Packers have posted four or more takeaways at Lambeau Field in nine of those contests.
- ▶The Packers' win over Tennessee in Week 16 of 2012 gave the team its third straight season with at least seven wins at home. It marked the second-longest streak in franchise history behind only a span of five straight seasons (1994-98) with seven or more victories at home.
- A look at the most home victories over a three-season span in franchise history:

<u>Seasons</u>	Home Wins
1t. 1995-97, 1996-98	23
3t. 1994-96, <b>2010-12</b>	22
5t. 2000-02, 2009-11	21





#### **POUNDING IT OUT**

RB **Eddie Lacy** posted a career-high 150 rushing yards and a TD on 22 carries (6.8 avg.) in the Packers' loss to the Bears in Week 9 at Lambeau Field in 2013.

► Lacy's 150-yard effort was the second-best single-game rushing performance by a Green Bay rookie in franchise history, trailing only RB Samkon Gado's 171-yard game in 2005:

Rookie	Rushing Yards
1. Samkon Gado, vs. Det., 12/11/05	171
2. Eddie Lacy, vs. Chi., 11/4/13	150
3. John Brockington, at Min., 11/14/7	1 149

► Lacy finished with 1,178 rushing yards on the season, despite missing most of the Week 2 game vs. Washington and all of Week 3 at Cincinnati due to a concussion. He ranked No. 1 in the league among rookies and No. 8 among all players in rushing yards last season:

Rookie	Rushing Yards
1. Eddie Lacy, GB	1,178
2. Zac Stacy, STL	973
3. Le'Veon Bell, PIT	860

<u>Player</u>	Rushing Yards
1. LeSean McCoy, PHI	1,607
2. Matt Forté, CHI	1,339
3. Jamaal Charles, KC	1,287
4. Alfred Morris, WAS	1,275
5. Adrian Peterson, MIN	1,266
6. Marshawn Lynch, SEA	1,257
7. Ryan Mathews, SD	1,255
8. Eddie Lacy, GB	1,178
9. Frank Gore, SF	1,128
10. DeMarco Murray, DAL	1,124

► Lacy ranks No. 1 in franchise history for the most rushing yards in a season by a Green Bay rookie, No. 1 in attempts and tied for No. 1 in 100-yard games:

<b>Rushing Yards</b>
1,178
1,105
582

Rookie	Rushing Attempts
1. Eddie Lacy, 2013	284
2. John Brockington, 1971	216
3. Samkon Gado, 2005	143

<u>Rookie</u>	100-Yard Games
1t. Eddie Lacy, 2013	4
1t. John Brockington, 1971	4
3. Samkon Gado, 2005	3

► Lacy was tied for No. 5 in the NFL last season among all players and tied for No. 1 among rookies with the four 100-yard rushing games:

<u>Player</u>	100-Yard Games
1. LeSean McCoy, PHI	7
2. Ryan Mathews, SD	6
3t. Matt Forté, CHI	5
3t. Adrian Peterson, MIN	5
5t. Eddie Lacy, GB	4
5t. Jamaal Charles, KC	4
5t. Zac Stacy, STL	4

- ► With Lacy's five straight 80-yard games (Weeks 5-9) and RB Johnathan Franklin's 103-yard effort at Cincinnati in Week 3, the Packers had a rookie RB post at least 80 yards rushing in six consecutive games for the first time in franchise history. The previous record was three in 1971.
- ► Lacy rushed for 1,127 yards over the last 13 games in 2013, **No. 2 in the NFL** over that span:

<u>Player</u>	Rushing Yards (Weeks 5-17)
<ol> <li>LeSean McCoy, PHI</li> </ol>	1,139
2. Eddie Lacy, GB	1,127
3. Ryan Mathews, SD	1,029
4. Matt Forté, CHI	1,019
5. Jamaal Charles, KC	998

► Lacy had 11 rushing TDs last season, the most in franchise history by a rookie:

Rookie	Rushing TDs
1. Eddie Lacy, 2013	11
2. Samkon Gado, 2005	6
3t. Charles Goldenberg, 1933	5
3t. Gerry Ellis, 1980	5
3t. Brent Fullwood, 1987	5

► Lacy was the first Packer to post 10 or more rushing TDs in a season since RB Ryan Grant posted 11 in 2009. He ranked **No. 3 in the league** among all players last season with the 11 rushing TDs:

<u>Player</u>	Rushing TDs
1t. Jamaal Charles, KC	12
1t. Marshawn Lynch, SEA	12
3. Eddie Lacy, GB	11
4t. Knowshon Moreno, DEN	10
4t. Adrian Peterson, MIN	10

- ► Of Lacy's 11 rushing TDs, 10 came between Weeks 7-17, which ranked No. 1 in the league over that span.
- ▶ Lacy ranks No. 2 in team history for the most overall TDs by a rookie:

Rookie	<u>Touchdowns</u>
1. Billy Howton, 1952	13
2. Eddie Lacy, 2013	11
3. Max McGee, 1954	9

## THE DOPE SHEET O

## PACKERS AT SEAHAWKS - WEEK 1

## **AMONG THE LEADERS**

QB **Aaron Rodgers**, who was sidelined for seven games (Weeks 10-16) in 2013 with a fractured collarbone, returned to action in the regular-season finale at Chicago.

► Rodgers once again finished among the league leaders in several categories last season:

<u>Quarterback</u>	Passer Rating
1. Nick Foles, PHI	119.2
2. Peyton Manning, DEN	115.1
3. Josh McCown, CHI	109.0
4. Philip Rivers, SD	105.5
5. Aaron Rodgers, GB	104.9

<u>Quarterback</u> 1. Nick Foles, PHI	Yards/Attempt 9.12
2. Aaron Rodgers, GB	8.74
3. Peyton Manning, DEN	8.31
4. Russell Wilson, SEA	8.25
5. Philip Rivers, SD	8.23

<u>Quarterback</u>	Completion Pct.
1. Philip Rivers, SD	69.5
2. Drew Brees, NO	68.6
3. Peyton Manning, DEN	68.3
4. Matt Ryan, ATL	67.4
5. Aaron Rodgers, GB	66.6

<u>Quarterback</u>	Yards/Completion
1. Nick Foles, PHI	14.24
2. Colin Kaepernick, SF	13.16
3. Aaron Rodgers, GB	13.14
4. Russell Wilson, SEA	13.06
5. Case Keenum, HOU	12.85

- ▶ Rodgers led the league in passer rating (108.0) for the second consecutive season in 2012, becoming the first QB to do so since Peyton Manning led the NFL in the category in three straight seasons (2004-06).
- ► Rodgers' combined passer rating of 114.9 from 2011-12 was the best two-season passer rating in NFL history (min. 700 att.):

<u>Quarterback</u>	Passer Rating
1. Aaron Rodgers, GB, 2011-12	114.9
2. Peyton Manning, IND, 2004-05	113.0
3. Aaron Rodgers, 2010-11	112.1

► With 39 TD passes on the season in 2012, Rodgers has two of the top three single-season totals in franchise annals:

Quarterback	Passing TDs
1. Aaron Rodgers, 2011	45
2t. Aaron Rodgers, 2012	39
2t. Brett Favre, 1996	39

- ▶ Rodgers threw 25 TD passes in the first nine games in 2012, the second straight year he had thrown 25-plus TDs in the opening nine contests. He was the **first quarterback in NFL history** to post 25-plus TD passes in his team's first nine games in two different seasons (28 TD passes in 2011).
- ► The Packers have averaged 28.21 points per game in Rodgers' 87 career regular-season starts, No. 1 among QBs since 1950 (min. 50 starts):

Quarterback	Points Per Game
1. Aaron Rodgers, GB	28.21
2. Tom Brady, NE	27.99
3. Norm Van Brocklin, LA/PHI	27.14

► A look at where Rodgers ranks in several categories **since 2011** (min. 1,000 attempts):

<u>Quarterback</u>	Passer Rating
1. Aaron Rodgers, GB	112.7
2. Peyton Manning, DEN	110.8
3. Drew Brees, NO	103.8

<u>Quarterback</u>	<b>Touchdowns</b>
1. Drew Brees, NO	128
2. Aaron Rodgers, GB	101
3. Tom Brady, NE	98

Yards/Attempt
8.54
8.16
8.00

<b>Quarterback</b>	Completion Pct.
1. Peyton Manning, DEN	68.4
2. Drew Brees, NO	67.6
3. Aaron Rodgers, GB	67.5

<u>Quarterback</u>	TD/INT Ratio
1. Aaron Rodgers, GB	5.05 (101/20)
2. Peyton Manning, DEN	4.38 (92/21)
3. Tom Brady, NE	3.16 (98/31)

<u>Quarterback</u>	25-Yard Passes
1. Drew Brees, NO	130
2. Matthew Stafford, DET	107
3t. Aaron Rodgers, GB	101
3t. Eli Manning, NYG	101

<u>Quarterback</u>	Yards/Completion
1. Cam Newton, CAR	12.81
2. Eli Manning, NYG	12.74
3. Aaron Rodgers, GB	12.65



#### A RATINGS SUCCESS

Since taking over as the starter in 2008 (87 starts), **QB Aaron Rodgers** ranks **No. 2 in the NFL** in 100-plus passer rating games (min. 15 attempts) over that span:

<u>Quarterback</u>	100-Rating Games (Since '08)
1. Drew Brees, NO	52
2. Aaron Rodgers, GB	51
3. Philip Rivers, SD	46

► Rodgers' 43 games with a 100-plus rating in his first 75 career starts set an NFL record among QBs whose careers started since 1970:

<u>Quarterback</u>	100-Rating Games (First 75 Starts)	
1. Aaron Rodgers,	GB 43	
2. Tony Romo, DAL	40	
3. Philip Rivers, SD	36	

- ▶ Rodgers posted a 100-plus passer rating in 12 consecutive games (Games 1-12) in 2011, a streak that topped the NFL single-season mark of nine set by Colts QB Peyton Manning in 2004.
- ► A look at where Rodgers' ranks in the NFL **since 2011** (min. 15 att.):

<u>Quarterback</u>	100-rating games
1. Drew Brees, NO	28
2. Aaron Rodgers, GB	26
3. Tom Brady, NE	25

<u>Quarterback</u>	130-rating games
1. Aaron Rodgers, GB	11
2. Drew Brees, NO	9
3. Peyton Manning, DEN	8

#### **PICKING UP YARDS**

QB **Aaron Rodgers** once again found himself among the league leaders in yards per attempt, with his 8.74-yard average checking in at **No. 2 in the league last season**.

▶ Rodgers ranks No. 3 in the category in NFL history (min. 1,500 attempts):

Quarterback	Yards/Attempt (Career)
1. Otto Graham, CLE	8.63
2. Sid Luckman, CHI	8.42
3. Aaron Rodgers, GB	8.19

- ▶ Rodgers has finished in the top 10 in the category each season since he became the starter in 2008, the only quarterback in the league to do so over that span. Rodgers finished in the top five in every season but one (9th in 2008).
- ▶ Rodgers posted a career-best average of 9.25 yards per attempt in 2011, the fourth-best single-season mark by an NFL quarterback since the merger behind only Rams QB Kurt Warner (9.88 in 2000), Falcons QB Chris Chandler (9.65 in 1998) and Raiders QB Ken Stabler (9.41 in 1976).
- ► In 87 career starts, Rodgers has posted an average of 8.00 yards per attempt or better in 50 of those games (min. 15 attempts). The Packers have a 41-9 record (.820) in those contests.

#### TAKING HIS PLACE AMONG THE GAME'S BEST

Rodgers surpassed the 1,500-attempt plateau for his career in 2010, the benchmark to qualify for passer rating in the NFL record book.

► Rodgers has completed 1,945 of 2,955 passes (65.8 percent) in his career for 24,197 yards and 188 touchdowns with 52 interceptions for a 104.9 passer rating in the regular season, No. 1 in NFL history:

<u>Quarterback</u> 1. Aaron Rodgers, GB	Career Passer Rating 104.9
2. Peyton Manning, IND/DEN	97.2
3. Steve Young, TB/SF	96.8
4. Philip Rivers, SD	96.0
5. Tom Brady, NE	95.8

- ▶With his 104.9 passer rating this season, Rodgers became the first quarterback in NFL history to register five straight 100-plus passer rating seasons. 49ers QB Steve Young (1991-94) accomplished the feat in four consecutive seasons.
- ►With 4,295 passing yards in 2012, Rodgers brought his total in five seasons as a starter to 21,332. That ranked **No. 1 in NFL history** for the most passing yards by a QB in his first five seasons as a starter, topping the previous mark held by Peyton Manning (20,618, 1998-2002).
- ►In 87 career regular-season starts, Rodgers has eclipsed the century mark in passer rating 51 times and recorded 32 games of 300-plus yards.
- ►Where Rodgers ranks among active NFL quarterbacks since he took over as the starter in 2008 (min. 1,000 attempts):

Quarterback 1. Drew Brees, NO 2. Philip Rivers, SD 3. Eli Manning, NYG 4. Aaron Rodgers, GB	Passing Yards 29,892 25,681 23,960 23,868
Quarterback 1. Drew Brees, NO 2. Aaron Rodgers, GB 3. Peyton Manning, IND/DEN	<u>Passing TDs</u> 229 <b>187</b> 185
Quarterback 1. Aaron Rodgers, GB 2. Peyton Manning, IND/DEN 3. Drew Brees, NO	Passer Rating 105.6 101.7 101.1
Quarterback 1. Aaron Rodgers, GB 2. Philip Rivers, SD 3. Drew Brees, NO	Yards/Attempt 8.24 8.13 7.90
Quarterback 1. Tom Brady, NE 2. Aaron Rodgers, GB 3. Alex Smith, SF/KC	INT Percentage 1.6 1.8 2.1
Quarterback 1. Drew Brees, NO 2. Aaron Rodgers, GB 3. Philip Rivers, SD	25-Yard Passes 234 211 201
Quarterback 1. Cam Newton, CAR 2. Michael Vick, PHI/NYJ 3. Aaron Rodgers, GB	Rushing Yards 2,032 1,998 <b>1,515</b>

# THE DOPE SHEET (Y)

## PACKERS AT SEAHAWKS - WEEK 1

## TAKING CARE OF THE BALL

Since taking over as the starter in 2008, QB **Aaron Rodgers** has been one of the best in the league when it comes to limiting interceptions.

► Rodgers has thrown just 51 interceptions as a starter. His career INT percentage of 1.76 (52 INTs on 2,955 attempts) ranks No. 1 in NFL history (min. 1,500 attempts):

<u>Quarterback</u>	Career INT Pct.
1. Aaron Rodgers, GB	1.76
2. Tom Brady, NE	2.03
3. Neil O'Donnell, PIT/NYJ/CIN/TEN	2.11

▶ Rodgers also ranks **No. 1 in league annals** in career TD/INT ratio:

<u>Quarterback</u>	TD/INT Ratio
1. Aaron Rodgers, GB	3.62 (188/52)
2. Tom Brady, NE	2.68 (359/134)
3. Peyton Manning, IND/DEN	2.24 (491/219)

- ► At the time of Rodgers' 150th career TD pass (Week 7 in 2012), he had thrown just 42 career INTs. That easily bested Dolphins QB Dan Marino's **NFL record** of 69 INTs at the time of his 150th career TD pass.
- ► Rodgers holds two of the three lowest interception-percentage marks (min. 200 attempts) in a season in team history:

<u>Quarterback</u>	Season INT Pct.
1t. Aaron Rodgers, 2011	1.20 (6 INTs, 502 att.)
1t. Bart Starr, 1966	1.20 (3 INTs, 251 att.)
3. Aaron Rodgers, 2009	1.29 (7 INTs, 541 att.)

▶Rodgers leads the NFL with 47 zero-INT games (min. 15 att.) since 2008:

<u>Quarterback</u>	Zero-INT Games
1. Aaron Rodgers, GB	47
2. Tom Brady, NE	45
3. Joe Flacco, BAL	44

- ▶Rodgers saw his streak of 41 straight regular-season starts without a two-INT game come to an end in Week 3 last season, the longest streak by an NFL QB since the 1970 AFL-NFL merger. The previous record was 27 straight games by QB Neil O'Donnell from 1997-99.
- ►In Week 1 at San Francisco, Rodgers' streak of 159 consecutive passing attempts in the regular season without an interception came to an end. It is tied for the fourth-longest streak in team history.

## HITTING HIS MARK

QB **Aaron Rodgers** completed 193 of 290 passes last season, a 66.55 completion percentage that ranked **No. 5 in the league**.

► Rodgers set a single-season franchise record with his 68.33 completion percentage (343-502) in 2011. He now holds the top two and four of the top five single-season marks in team annals:

<u>Quarterback</u>	Completion Pct.
1. Aaron Rodgers, 2011	68.33
2. Aaron Rodgers, 2012	67.21
3. Aaron Rodgers, 2013	66.55
4. Brett Favre, 2007	66.54
5. Aaron Rodgers, 2010	65.68

► Rodgers ranks **No. 3 in NFL history** in career completion percentage (min. 1,500 attempts), connecting on 1,945 of 2,955 attempts:

<u>Quarterback</u>	Career Completion Pct.
1. Chad Pennington, NYJ/MIA	66.05
2. Drew Brees, SD/NO	65.91
3. Aaron Rodgers, GB	65.82

▶ Rodgers finished the 2012 season with 371 completions, one shy of the single-season franchise mark:

<u>Quarterback</u>	<b>Completions</b>
1. Brett Favre, 2005	372
2. Aaron Rodgers, 2012	371
3. Brett Favre, 1994	363

▶ In 2013, at Cincinnati, Rodgers moved past Bart Starr (1,808) for No. 2 on the all-time franchise completions list behind only Brett Favre (5,377).

## THIRD DOWN IS THE CHARM

In the Week 8 win at Minnesota in 2013, QB **Aaron Rodgers** posted a perfect 158.3 passer rating on third down for the third time in his career, connecting on all 10 of his passes for 172 yards and two TDs.

► A glance at where Rodgers ranks on third down in several categories since 2009 (min. 250 attempts):

Quarterback 1. Aaron Rodgers, GB 2. Drew Brees, NO 3. Tom Brady, NE	Passer Rating 110.8 103.8 102.1
Quarterback 1. Tom Brady, NE 2. Aaron Rodgers, GB 3. Ben Roethlisberger, PIT	TD/INT Ratio 5.89 (53/9) <b>4.27 (47/11)</b> 3.08 (40/13)
Quarterback 1. Aaron Rodgers, GB 2. Philip Rivers, SD 3. Drew Brees, NO	<u>Yards/Attempt</u> 9.15 8.44 8.41
<ul><li>Quarterback</li><li>1. Eli Manning, NYG</li><li>2. Aaron Rodgers, GB</li><li>3. Philip Rivers, SD</li></ul>	25-Yard Passes 63 <b>59</b> 58

- ► Rodgers completed 49 of 81 passes for 693 yards and four TDs with three INTs for an 89.2 passer rating on third down last season.
- ▶In 2012, Rodgers threw for 1,298 yards and nine TDs with one INT on 92-of-144 passing (63.9 percent) on third down. He ranked No. 1 in the league in third-down passer rating (110.8), No. 1 in yards per attempt (9.01) on third down and No. 2 in 25-yard passes (15) on third down.
- ▶In '09, Rodgers ranked No. 1 in the NFL with a 133.5 rating. No other quarterback in the league threw for as many yards (1,710) or touchdowns (14) on third down as Rodgers, and his passer rating was the best in the NFL since Kurt Warner's 137.3 rating in 1999 with St. Louis.
- ► In 87 career regular-season starts, Rodgers has posted a 100-plus passer rating on third down in 48 of those contests.





## **COOL UNDER FIRE**

For just the third time as a starter and the first time since Dec. 27, 2009, vs. Seattle, QB **Aaron Rodgers** posted a perfect 158.3 passer rating against the blitz against the Vikings in Week 8 last season.

- ► Rodgers completed all five of his passes for 109 yards and a TD against the blitz (when a defender not lined up on the line of scrimmage rushes the QB, or more than four players rush the QB) for the perfect rating.
- ► A look at where Rodgers ranked in three categories against the blitz in **2012** (min. 60 attempts):

Quarterback 1. Robert Griffin III, WAS 2. Alex Smith, SF 3. Tom Brady, NE 4. Aaron Rodgers, GB	Passer Rating 142.9 127.4 119.5 117.4
Quarterback 1. Tom Brady, NE 2. Aaron Rodgers, GB 3t. Andy Dalton, CIN; Peyton Mannin	Passing TDs 15 14 ag, DEN 11
<ul><li>Quarterback</li><li>1. Robert Griffin III, WAS</li><li>2. Aaron Rodgers, GB</li><li>3. Alex Smith, SF</li></ul>	12.9 11.0 10.3

- ►In 87 career starts, Rodgers has posted a 100-plus passer rating against the blitz 43 times (31-12 record in those games). That includes 23 games with a 125-plus rating.
- ►In nine games last season, Rodgers had a 90.4 rating against the blitz, connecting on 44 of 78 passes for 673 yards and five TDs with two INTs.
- ►A glance at where some of Rodgers' numbers against the blitz rank among active quarterbacks **since 2009** (according to STATS LLC, min. 300 attempts):

Quarterback 1. Aaron Rodgers, GB 2. Tom Brady, NE 3. Drew Brees, NO	Passer Rating 111.5 104.5 102.5
Quarterback 1. Aaron Rodgers, GB 2. Peyton Manning, IND/DEN 3. Tom Brady, NE	<b>TD Percentage 7.5</b> 6.4 6.3
Quarterback  1. Aaron Rodgers, GB  2. Philip Rivers, SD  3. Drew Brees, NO	Yards/Attempt 9.44 8.72 8.46
Quarterback 1t. Aaron Rodgers, GB 1t. Philip Rivers, SD 1t. Eli Manning, NYG	<b>25-Yard Passes 70</b> 70 70

▶In 2011, Rodgers ranked **No. 1 in the NFL** against the blitz with a 131.4 passer rating (85 of 125, 1,500 yards, 11 TDs, two INTs). He also led the league with an average of 12.0 yards per attempt vs. the blitz.

►The top seasons against the blitz in the NFL since 1993 (according to STATS LLC):

Quarterback	Passer Rating
1. Robert Griffin III, WAS, 2012	142.9
2. Peyton Manning, IND, 2004	136.8
3. Aaron Rodgers, GB, 2011	131.4
<u>Quarterback</u>	Yards/Attempt
1. Aaron Rodgers, GB, 2011	12.00
2. Nick Foles, PHI, 2013	10.73
3. Robert Griffin III, WAS, 2012	10.57
<u>Quarterback</u>	25-Yard Passes
1. Aaron Rodgers, GB, 2009	20
2t. Three players	18

### IN THE ZONE

QB **Aaron Rodgers** has been one of the most efficient signal-callers in the league in the red zone since taking over as the starter, and he had another strong season in 2013 in that area, connecting on 29 of 46 passes for 180 yards and 11 TDs with one INT.

► Among QBs with 35-plus attempts, Rodgers ranked No. 7 in the NFL last season in red-zone passer rating:

<u>Quarterback</u>	Red-Zone Rating
1. Nick Foles, PHI	122.4
2. Peyton Manning, DEN	120.7
3. Ryan Fitzpatrick, TEN	110.5
4. Philip Rivers, SD	109.0
5. Drew Brees, NO	103.0
6. Ryan Tannehill, MIA	101.6
7. Aaron Rodgers, GB	101.4

- ► Rodgers ranked No. 2 in the NFL in red-zone rating in 2013 (109.9), No. 2 in 2011 (107.0), No. 3 in 2010 (107.4), No. 4 in 2009 (107.7) and No. 2 in 2008 (106.8).
- ► A look at where Rodgers ranks among active quarterbacks (min. 200 attempts) in three red-zone categories **since 2008**:

<u>Quarterback</u>	Red-Zone Rating
1. Peyton Manning, IND/DEN	107.9
2. Aaron Rodgers, GB	107.0
3. Drew Brees, NO	101.3

Quarterback	Red-Zone TDs
1. Drew Brees, NO	149
2. Peyton Manning, IND/DEN	130
3. Aaron Rodgers, GB	119

<u>Quarterback</u>	TD/INT Ratio (min. 30 TDs)
1. Aaron Rodgers, GB	39.67 (119/3)
2. Russell Wilson, SEA	36.00 (36/1)
3. Peyton Manning, IND/DEN	32.50 (130/4)

►In 87 career starts, Rodgers has posted a 100-plus rating in the red zone in 52 of those games.

## **LEADING THE WAY**

WR **Jordy Nelson** led the team in all three receiving categories last season with a career-high 85 receptions for a career-best 1,314 yards (15.5 avg.) and eight TDs. He ranked No. 10 in the NFL in receiving yards:

<u>Player</u>	Receiving Yards
1. Josh Gordon, CLE	1,646
2. Antonio Brown, PIT	1,499
3. Calvin Johnson, DET	1,492
4. Demaryius Thomas, DEN	1,430
5. A.J. Green, CIN	1,426
6. Alshon Jeffery, CHI	1,421
7. Andre Johnson, HOU	1,407
8. Pierre Garcon, WAS	1,346
9. DeSean Jackson, PHI	1,332
10. Jordy Nelson, GB	1,314

- ▶Nelson became just the fourth Packer in franchise history to register 85-plus catches and 1,300-plus receiving yards in the same season, joining Sterling Sharpe (1989, 1992), Robert Brooks (1995) and Javon Walker (2004).
- ► Nelson **led the league** with 19 catches of 25-plus yards last season, the first Packer to lead the league in the category since STATS LLC began recording it in 1994:

Player 1. Jordy Nelson, GB 2. Demaryius Thomas, DEN 3. DeSean Jackson, PHI	25-Yard Catches 19 17 16
4t. Josh Gordon, CLE	15
4t. Alshon Jeffery, CHI	15

▶The previous high by a Packer since 1994 was 16 by both Nelson in 2011 and Greg Jennings in 2010. A look at the top seasons in the NFL since 1994 (according to STATS):

<u>Player</u>	25-Yard Catches
1t. Calvin Johnson, DET, 2012	21
1t. Jerry Rice, SF, 1995	21
3t. Rob Moore, ARI, 1997	20
3t. Marvin Harrison, IND, 1999	20
5t. Jordy Nelson, GB, 2013	19
5t. Randy Moss, MIN, 1998, 1999,	2000 19
5t. Eric Moulds, BUF, 1998	19
5t. Steve Smith, CAR, 2008	19

▶ Nelson is **tied for No. 3 in the NFL** in 25-yard catches since 2011:

Player 1. Calvin Johnson, DET 2. Demaryius Thomas, DEN 3t. Jordy Nelson, GB 3t. Vincent Jackson, SD/TB	25-Yard Catches 48 42 41
5. A.J. Green, CIN	38

▶ Nelson ranks No. 6 in the NFL in TD catches since 2011:

<u>Player</u>	Receiving TDs
1. Jimmy Graham, NO	36
2. Dez Bryant, DAL	34
3. Calvin Johnson, DET	33
4t. Eric Decker, DEN/NYJ	32
4t. Rob Gronkowski, NE	32
6. Jordy Nelson, GB	30

▶ Nelson is **tied for No. 4 in the NFL** in TD catches at home since 2011:

<u>Player</u>	Receiving TDs (Home)
1. Jimmy Graham, NO	23
2. Dez Bryant, DAL	19
3. Rob Gronkowski, NE	18
4t. Jordy Nelson, GB	17
4t. Marques Colston, NO	17

► Since 2011, Nelson has averaged 16.4 yards per catch, No. 5 in the league among players with 125-plus receptions:

<u>Player</u>	Receiving Avg.
1. Josh Gordon, CLE	17.9
2. Vincent Jackson, SD/TB	17.7
3. Torrey Smith, BAL	17.2
4. Calvin Johnson, DET	17.0
5. Jordy Nelson, GB	16.4

► Among players with 250-plus receptions, Nelson ranks No. 9 in team history with his average of 15.2 yards per catch:

<u>Player</u>	Receiving Avg.
1. Carroll Dale, 1965-72	19.72
2. Billy Howton, 1952-58	18.42
3. Max McGee, 1954, 57-67	18.39
4. James Lofton, 1978-86	18.22
5. Don Hutson, 1935-45	16.38
6. Boyd Dowler, 1959-69	15.44
7. Antonio Freeman, 1995-2001, 03	15.43
8. Greg Jennings, 2006-12	15.38
9. Jordy Nelson, 2008-13	15.20
10. James Jones, 2007-13	13.89

- ▶In Week 6 of 2011 vs. St. Louis, Nelson moved into a tie for the No. 2 spot in team history for the most 80-yard TD catches with the third of his career. WR Greg Jennings holds the career franchise mark with four.
- ► With three TD grabs of 80-plus yards during his career, Nelson is tied for No. 2 among active NFL players:

Player 1. Greg Jennings, GB/MIN 2t. Jordy Nelson, GB 2t. Mike Wallace, PIT/MIA	80-Yard TD Catches 4 3
2t. Mike Wallace, PIT/MIA	3
2t. Julio Jones, ATL	3



## **FLYNN IN THE FOURTH**

In Green Bay's comeback win at Dallas in Week 15 last season, QB **Matt Flynn** had a strong showing in the fourth quarter, connecting on nine of 12 passes for 99 yards and two TDs for a 138.5 passer rating.

- ► After coming on in relief of QB **Scott Tolzien** in the second half of the Week 12 contest, Flynn had had a lot of success in the fourth quarter of games. He posted a 125.5 passer rating in the final quarter, completing 33 of 46 passes for 383 yards and four TDs with no INTs.
- ► Flynn's fourth-quarter passer rating in Weeks 12-17 ranked **No. 1 in the NFL** over that span:

<u>Player</u>	Passer Rating (4th Qtr)
1. Matt Flynn, GB	125.5
2. Andy Dalton, CIN	112.8
3. Andrew Luck, IND	112.6

►In the Week 15 win at Dallas, Flynn became the first QB in franchise history to throw four TD passes in a second half. He was one of four NFL quarterbacks to do so last season:

<u>Player</u> <u>Passii</u>	ng TDs (2nd Half)
1. Peyton Manning, vs. Bal., 9/5/13	5
2t. Matt Flynn, at Dal., 12/15/13	4
2t. Andrew Luck, at Cin., 12/8/13	4
2t. Tony Romo, at Den., 10/6/13	4

#### **JUMPING RIGHT IN**

With veteran WR James Jones sidelined in Weeks 7-8 due to a knee injury sustained at Baltimore in Week 6 last season, second-year WR **Jarrett Boykin** stepped into a starting role and made the most of the opportunity.

- ▶ Boykin got his first NFL start in Week 7 vs. Cleveland and posted thencareer highs for receptions (eight) and receiving yards (103), adding the first TD grab of his career when he hauled in a 20-yard pass in the fourth quarter. He became the first undrafted player to register a 100-yard receiving game for the Packers since WR Ruvell Martin did so in 2006.
- ▶ In Week 17 at Chicago, Boykin recovered an Aaron Rodgers fumble and returned it 15 yards for a TD, the longest offensive fumble recovery for a score by a Packer since Max McGee (Nov. 8, 1964, vs Detroit, 27 yards).
- ► Boykin was No. 2 on the team in receptions, receiving yards and receiving TDs from Week 7 until the end of the season:

<u>Player</u>	Rec. Yards/Weeks 7-17
1. Jordy Nelson	830
2. Jarrett Boykin	638
3. James Jones	468

<u>Player</u>	Receptions/Weeks 7-17
1. Jordy Nelson	58
2. Jarrett Boykin	48
3. James Jones	39

<u>Player</u>	Rec. TDs/Weeks 7-17
1. Jordy Nelson	4
2. Jarrett Boykin	3
3t. Randall Cobb, Andrew Quarle	ss 2

### **MASTERFUL PERFORMANCES**

By clearing the 150-punt mark for his career in 2012, P **Tim Masthay** qualified in the franchise record books for career gross punting average:

<u>Player</u>	Career Punting Avg.
1. Tim Masthay, 2010-13	44.3
2. Craig Hentrich, 1994-97	42.8
3. Dick Deschaine, 1955-57	42.6

► Masthay posted a gross average of 44.6 yards last season, the fourthbest season registered by a Green Bay punter in team history (min. 35 punts). Masthay now holds two of the top four marks in franchise annals:

<u>Player</u>	<b>Gross Punting Avg.</b>
1. Tim Masthay, 2011	45.6
2. Craig Hentrich, 1997	45.0
3. Jerry Norton, 1963	44.7
4. Tim Masthay, 2013	44.6
5. Jon Ryan, 2006	44.5

► With his net punting average of 38.95 yards last season, Masthay once again set the franchise single-season record (since 1976). He now holds the top four marks in team history, topping his previous best in each of his four seasons with the Packers:

Player 1. Tim Masthay, 2013 2. Tim Masthay, 2012 3. Tim Masthay, 2011 4. Tim Masthay, 2010	Net Punting Avg. 38.95 38.93 38.56 37.65
4. Tim Masthay, 2010	37.65
5. Jon Ryan, 2007	37.60

► In 2012, Masthay matched the team record for the most punts inside the 20 in a season (since 1976):

<u>Player</u> 1t. Tim Masthay, 2012	Punts Inside 20 30
1t. Sean Landeta, 1998	30
3. Craig Hentrich, 1996	28

►With four punts inside the 20 vs. Chicago in Week 9, Masthay moved into sole possession of the No. 2 spot in franchise history for the most career punts inside the 20 (since 1976):

Player 1. Craig Hentrich, 1994-97 2. Tim Masthay, 2010-13 3. Josh Bidwell, 2000-03 4. David Beverly, 1975-80	Punts Inside 20 104 100 85 79
4. David Beverly, 1975-80	79
5. Don Bracken, 1985-90	74

# THE DOPE SHEET (1941)

## PACKERS AT SEAHAWKS - WEEK 1

## **RACKING UP POINTS**

K **Mason Crosby** connected on 33 of 37 field goals last season, a career-high 89.2 percentage that ranked No. 2 in franchise history (min. one attempt per game):

<u>Player</u>	Field Goal Pct.
1. Jan Stenerud, 1981	91.7 (22-24)
2. Mason Crosby, 2013	89.2 (33-37)
3. Ryan Longwell, 2003	88.5 (23-26)

► Crosby connected on a 57-yard FG at the Giants in Week 11, the longest field goal outdoors in franchise history and the longest in MetLife Stadium history. With another 57-yarder in Week 15 at Dallas, he has now kicked the five longest field goals in team annals:

<u>Player</u> <u>Lo</u>	ngest FG
1. Mason Crosby, at Min., 10/23/11	58
2t. Mason Crosby, at NYG, 11/17/13	57
2t. Mason Crosby, at Dal., 12/15/13	57
4t. Mason Crosby, at Phi., 9/12/10	56
4t. Mason Crosby, at Atl., 10/9/11	56

► Crosby's 57-yarder in Week 15 was his fifth from 50 yards or more last season, which was the second most in franchise history:

<u>Player</u>	50-Yard FGs
1. Chris Jacke, 1993	6
2. Mason Crosby, 2013	5
3. Ryan Longwell, 2005	4

► Crosby was tied for fifth in the NFL in 50-yard FGs last season:

<u>Player</u>	50-Yard FGs
1t. Dan Bailey, DAL	6
1t. Graham Gano, CAR	6
1t. Matt Prater, DEN	6
1t. Justin Tucker, BAL	6
5t. Mason Crosby, GB	5
5t. Stephen Gostkowski, NE	5

► Crosby holds the career franchise record for the most 50-yard FGs:

Player  1. Mason Crosby, 2007-13	50-Yard FGs 19
2. Chris Jacke, 1989-96	17
3. Ryan Longwell, 1997-2005	13

- ► Crosby tied a single-game franchise record with five made FGs vs. Detroit in Week 5, matching Jacke (two games with five FGs) and Longwell (one game).
- ►With 33 FGs in 2013, Crosby tied the single-season team mark:

<u>Player</u>	Field Goals
1t. Mason Crosby, 2013	33 (37 att.)
1t. Chester Marcol, 1972	33 (48 att.)
1t. Ryan Longwell, 2000	33 (38 att.)

► Crosby had 141 points last season (33 FGs, 42 extra points), which ranked No. 5 in the NFL:

<u>Kicker</u>	Points (2013)
1. Stephen Gostkowski, NE	158
2. Matt Prater, DEN	150
3. Nick Novak, SD	144
4. Steven Hauschka, SEA	143
5. Mason Crosby, GB	141

► Crosby now holds the top three scoring marks with no TDs in franchise history:

<u>Kicker</u>	Points (2013)
1t. Mason Crosby, 2007, 2013	141
3. Mason Crosby, 2011	140

► Crosby is one of just **three players in NFL history** to post three-plus 140-point seasons:

Player 1	140-Point Seasons
1. Stephen Gostkowski, 2008, 2011	l <b>-1</b> 3 4
2t. Mason Crosby, 2007, 2011	, 2013 3
2t. David Akers, 2008, 2010-11	3

► With 14 points against the Vikings in Week 8, Crosby moved past WR Don Hutson for the No. 2 spot on the all-time franchise scoring list:

<u>Player</u>	<b>Career Points</b>
1. Ryan Longwell, 1997-2004	1,054
2. Mason Crosby, 2007-13	903
3. Don Hutson, 1935-45	823

► Crosby reached the 900-point mark for his career at Chicago in Week 17 last season, the **third fastest to 900 points in league history:** 

<u>Player</u>	Games/900 Points
1. Gino Cappelletti, BOS	106
2. Stephen Gostkowski, NE	108
3. Mason Crosby, GB	112

▶ Crosby ranks No. 1 in NFL history for the most points scored by a player in his first seven seasons in the NFL:

<u>Player</u>	Points (First 7 Seasons	)
1. Mason Crosby, GB, 20	07-13 903	
2. Mike Vanderjagt, IND, 1998	3-2004 874	
3. Stephen Gostkowski, NE, 20	006-12 865	

► Crosby has made at least one FG in 15 consecutive regular-season games, which is tied for the longest streak in team history:

<u>Player</u>	Consec. Games/FG
1t. Mason Crosby, 2013	15
1t. Ryan Longwell, 2004-05	15
3. Ryan Longwell, 1997-98	14



#### **BIG-PLAY JAMES**

In Green Bay's loss to Chicago in Week 9 last season, RB **James Starks** scored on a 32-yard TD run, matching his career-long TD run (32 yards vs. Washington this season in Week 2).

- ►For Starks, it marked his second straight game that he posted a TD run of 25-plus yards (25-yard TD at Minnesota in Week 8). He became the first Packer to accomplish that feat since RB Ryan Grant did so in Weeks 16-17 of 2007.
- ▶It was Starks' third scoring run of 25-plus yards over a four-game span. According to the Elias Sports Bureau, Starks is the first player in franchise history to have three TD runs of 25-plus yards over a fourgame span in the same season.
- Starks was **tied for No. 2 in the NFL** last season with three TD runs of 20-plus yards:

<u>Player</u> 1. LeSean McCoy, PHI	20-Yard TD Runs
2t. James Starks, GB	3
2t. LeGarrette Blount, NE	3
2t. Cordarrelle Patterson, MIN	3

- ► Starks rushed for 493 yards and a career-high three TDs on 89 carries (5.5 avg.) last season.
- ► Starks' average of 5.54 yards per carry ranked **No. 1 in the league** last season among running backs with 80-plus carries.

## RARE ROOKIE

By starting against the 49ers in the 2013 season opener at San Francisco, **David Bakhtiari** became just the fourth Green Bay rookie to start at left tackle in Week 1 since the AFL-NFL merger in 1970 and the first to do so since 1985

► A look at the four Green Bay rookies who have started at LT in the season opener since the 1970 merger:

<u>Player</u>	Date/Opponent
Bill Bain	Sept. 21, 1975, vs. Detroit
Mark Koncar	Sept. 12, 1976, vs. San Francisco
Ken Ruettgers	Sept. 8, 1985, at New England
David Bakhtiari	Sept. 8, 2013, at San Francisco

- ▶ Bakhtiari was drafted by the Packers in the fourth round (109th overall) out of the University of Colorado. Of the four rookies to start at LT in Week 1 for the Packers since the merger, he is the only one not to be drafted in the first two rounds. Ruettgers (No. 7 overall) and Koncar (No. 23 overall) were first-round picks and Bain was a second-round selection (No. 47 overall).
- ▶ Bakhtiari was the **only rookie in the league** to start at left tackle in every game for his team last season.
- ► With a start at Chicago in Week 17, Bakhtiari became the first Green Bay rookie to start every game at left tackle since the league went to a 16-game schedule in 1978. The last Packer rookie to start every game at LT was Koncar (14 games) in 1976.

#### **TAKE IT AWAY NOW**

The Packers forced 12 turnovers over their last five games in the 2013 regular season, which was tied for No. 3 in the NFL over that span:

<u>Team</u>	Takeaways (Weeks 13-17)
1t. Atlanta, Seattle	13
3t. Green Bay, Indianapolis	12
Kansas City, Philadelphia	

- ► Green Bay posted two or more takeaways in each of the last five games, the longest single-season streak by the Packers since a nine-game stretch in 2002.
- ► Green Bay has generated 244 takeaways since '06, No. 3 in the league over that span:

<u>Team</u>	Total Takeaways Since 2006
1. Chicago	275
2. New England	258
3. Green Bay	244
4t. Arizona	233
4t. N.Y. Giants	233

► Since **Dom Capers** took over as defensive coordinator in 2009, the Packers have posted at least 32 takeaways in three of five seasons (2009-11). Green Bay had 22 takeaways last season (tied for No. 21):

<u>Team</u>	Total Takeaways Since 2009
1. New England	170
2. Chicago	166
3. N.Y. Giants	158
4. Green Bay	155
5. San Francisco	148

- ► Green Bay's takeaway total of 110 from 2009-11 was the best three-year mark by the club since it generated 116 turnovers from 2001-03.
- ►The Packers have a **58-15 record** (.795) when they record **at least two takeaways** in a game under Head Coach **Mike McCarthy**. A look at the Packers' record by the number of takeaways since 2006:

Takeaways In Game	GB Record Since 2006
None	3-15 (.167)
One	21-15-1 (.581)
Two	27-8 (.771)
Three-plus	31-7 (.816)

- ► Since 2008, the Packers have registered at least 100 takeaway points in four of six seasons. The lone exceptions were in 2012 (53 points) and last season (55 points).
- ► A glance at the top takeaway point totals in the league since 2008:

<u>Team</u>	Takeaway Points (Since 2008)
1. New England	673
2. Green Bay	602
<ol><li>Baltimore</li></ol>	581
4. Chicago	574
5. New Orleans	562

## **CLAY FINDS HIS WAY TO THE QUARTERBACK**

LB **Clay Matthews** has registered 50.0 sacks since entering the NFL in 2009, which ranks **No. 6 in the league** over that span:

<u>Player</u>	Sacks (Since 2009)
1. Jared Allen, MIN/CHI	71.0
2. DeMarcus Ware, DAL/DEN	63.5
3. Robert Mathis, IND	57.5
4. Tamba Hali, KC	55.0
5. Cameron Wake, MIA	51.5
6. Clay Matthews, GB	50.0
7. John Abraham, ATL/ARI	49.5

► Matthews led the team with 7.5 sacks during the 2013 season. He ranked No. 5 in the NFL in 2012 with 13.0 sacks, despite missing four games due to injury:

<u>Player</u>	Sacks (2012)
1. J.J. Watt, HOU	20.5
2. Aldon Smith, SF	19.5
3. Von Miller, DEN	18.5
4. Cameron Wake, MIA	15.0
5. Clay Matthews, GB	13.0

- ► Matthews has finished in the top five in the league in sacks in two of the last four seasons (No. 4 in 2010 with 13.5 sacks).
- ► Matthews ranks No. 3 in team history in 10-sack seasons and is tied for No. 4 in two-sack games:

<u>Player</u>	10-Sack Seasons
1t. Reggie White, 1993, 1995, 1997-98	4
1t. Kabeer Gbaja-Biamila, 2001-04	4
3. Clay Matthews, 2009-10, 2012	3

<u>Player</u>	Two-Sack Games
1. Reggie White, 1993-98	16
2. Kabeer Gbaja-Biamila, 2000-08	15
3. Tim Harris, 1986-90	14
4t. Aaron Kampman, 2002-09	10
4t. Clay Matthews, 2009-13	10

► Matthews ranks No. 5 in team history with 50.0 career sacks (games played in parentheses):

<u>Player</u>	Career Sacks
1. Kabeer Gbaja-Biamila, 2000-08	74.5 (124)
2. Reggie White, 1993-98	68.5 (95)
3. Tim Harris, 1986-90	55.0 (76)
4. Aaron Kampman, 2002-09	54.0 (112)
5. Clay Matthews, 2009-13	50.0 (69)

- ► Matthews was named to his fourth straight Pro Bowl in 2012, becoming the **first Packer** to earn Pro Bowl recognition in each of his first four seasons in the league.
- ► When Matthews intercepted Giants QB Eli Manning at New York in Week 13 of 2011 and returned the pick 38 yards for a score, it marked the third

straight season that he had scored a defensive TD.

► Since entering the NFL in 2009, Matthews has registered 157.0 quarter-back knockdowns/hurries, which ranks No. 6 in the NFL over that span (according to STATS LLC):

<u>Player</u>	QB Knockdowns/Hurries
1. DeMarcus Ware, DAL/DEN	188.5
2. Tamba Hali, KC	185.0
3. Jared Allen, MIN/CHI	184.0
4. Cameron Wake, MIA	177.5
5. Trent Cole, PHI	171.0
6. Clay Matthews, GB	158.0
7. Julius Peppers, CAR/CHI/G	B 155.5

- ► Matthews is the **only player in franchise history** to score a defensive TD in each of his first three seasons in the league (2009-11).
- ► He received first-team All-Pro honors from *The Associated Press* in 2010, the first Packer LB to earn that recognition since Tim Harris in 1989. Matthews finished second to only Pittsburgh S Troy Polamalu in the *AP* Defensive Player of the Year voting in 2010.
- ▶ In 2009, Matthews set a Packers rookie record with 10 sacks on his way to earning Pro Bowl honors, the first Green Bay rookie to be named to the all-star game since Hall of Fame WR James Lofton in 1978.
- ► A look at where Matthews' sack total in his first 20 pro games ranks in NFL history (since 1982):

<u>Player</u>	Sacks
1. Aldon Smith, SF	18.5
2. Clay Matthews, GB	17.0
3t. L. O'Neal, SD; J. Abraham, NYJ; V. Miller DEN	16.5

## **SPREADING AROUND THE SACKS**

With LB/DE **Mike Neal** and LB **Brad Jones** both recording their third sack of the season in Week 12 vs. Minnesota, it brought the Packers' number of players with at least three sacks to seven, which was **tied for No. 2 in the NFL** last season:

<u>Team</u>	Players With 3 Sacks
1. Carolina	8
2t. Green Bay	7
2t. Buffalo	7
2t. Cincinnati	7
2t. Philadelphia	7
6t. Several teams	6

►With the seven players last season, it was the best single-season total by the Packers since they had eight different players post three-plus sacks in 1985. Green Bay finished one player shy of tying the franchise record (since 1982):

<u>Season</u>	Players With 3 Sacks
1t. 1984	8
1t. 1985	8
3. 2013	7
4t. 1996, 1997, 1998, 2001, 2010	6



#### STIFLING SIGNAL-CALLERS

**Since 2009**, opposing quarterbacks have completed 1,625 of 2,811 passes (57.8 percent) for 19,873 yards and 128 touchdowns with 114 interceptions against the Packers. The 78.0 passer rating registered by opposing signal-callers over that span ranks **No. 4** in the **NFL**:

<u>Team</u>	Opp. Passer Rating (Since 2009)
1. N.Y. Jets	74.5
2. Baltimore	76.1
3. Pittsburgh	78.0
4. Green Bay	78.0

► Green Bay has held its opponents to a passer rating of less than 80 in 39 of 80 games since 2009. The Packers have a **37-2 mark (.949)** in those contests:

<u>Team</u>	<80-Rating Games (Since 2009)
1. N.Y. Jets	46 (32-14)
2. Baltimore	43 (35-8)
3. Arizona	42 (28-14)
4. Green Bay	39 (37-2)

► A look at the Packers' record by opponent passer rating since 2009:

Passer Rating	GB Record Since 2009
Less than 70	27-1 (.964)
71-79	10-1 (.909)
80-89	10-5 (.667)
90-99	1-4 (.200)
100-plus	7-12-1 (.375)

#### **SECOND-YEAR SURGE**

After recording two sacks in 14 games as a rookie in 2012, DT **Mike Daniels** saw a noticeable jump in playing time and production in his second season with the Packers.

► Daniels led the defensive line and was No. 2 on the team behind only LB Clay Matthews with 6.5 sacks:

<u>Player</u>	Sacks (2013)
1. Clay Matthews	7.5
2. Mike Daniels	6.5
3t. A.J. Hawk	5.0
3t. Mike Neal	5.0

▶Daniels was tied for No. 6 in the NFL in sacks last season among defensive tackles, according to STATS LLC:

Defensive Tackle	Sacks (2013)
1. Jason Hatcher, DAL	11.0
2t. Jurrell Casey, TEN	10.5
2t. Kyle Williams, BUF	10.5
4. Gerald McCoy, TB	9.0
5. Marcell Dareus, BUF	7.5
6t. Mike Daniels, GB	6.5
6t. Justin Smith, SF	6.5

#### TAKEAWAY TRAMON

After not posting any interceptions in the first nine games last season, CB **Tramon Williams** came on late with three interceptions in the last six games of 2013, including a game-clinching one at Dallas in Week 15.

►Williams was tied for No. 5 in the NFL with three INTs since Week 11:

<u>Player</u>	INTs (Weeks 11-17)
1t. Lavonte David, TB	4
1t. Byron Maxwell, SEA	4
1t. Logan Ryan, NE	4
1t. Richard Sherman, SEA	4
5t. <b>Tramon Williams, GB</b> ; several o	thers 3

- ► Williams led the team in INTs in 2010 with a career-high six picks, and added three more during the postseason.
- ►Including playoffs, Williams ranks No. 3 in the NFL in interceptions and No. 5 in the league in interception return yards since 2010:

<u>Player</u>	<u>Interceptions</u>
1t. Ed Reed, BAL/HOU/NYJ	20
1t. Richard Sherman, SEA	20
3. Tramon Williams, GB	18

<u>Player</u>	INT Return Yards
1. Ed Reed, BAL/HOU/NYJ	341
2. Charles Tillman, CHI	333
3. Brandon Browner, SEA	308
4. Stevie Brown, NYG	307
5. Tramon Williams, GB	306

#### **HEADED NORTH**

This past offseason the Packers signed LB **Julius Peppers**. The former Carolina Panther and Chicago Bear has been selected to eight Pro Bowls and was named to the NFL's All-Decade Team for the 2000s.

▶Peppers is third among active players with 118.5 career sacks during the regular season:

<u>Player</u>	Career Sacks
1. John Abraham (NYJ/ATL/ARI)	133.5
2. Jared Allen (KC/MIN/CHI)	128.5
3. Julius Peppers (CAR/CHI/GB)	118.5
4. DeMarcus Ware (DAL/DEN)	117.0
5. Robert Mathis (IND)	111.0

▶The former No. 2 overall pick has registered nine interceptions in his career. According to STATS LLC, he is tied for the most among players that have recorded at least 100 sacks, since sacks became an official statistic in 1982:

<u>Player</u>	Career INTs	Career Sacks
1t. Julius Peppers	9	118.5
1t. Lawrence Taylor	9	132.5
3t. Richard Dent	8	137.5
3t. Chris Doleman	8	150.5
3t. Rickey Jackson	8	128.0
3t. Jason Taylor	8	139.5

#### ON THE ROAD AGAIN

Green Bay went 7-1 away from Lambeau Field in 2011, with the seven road wins setting a single-season franchise record.

- ►The Packers have been able to stay above the .500 mark on the road during Head Coach **Mike McCarthy's** tenure, a notable achievement in the National Football League.
- ►Since 2006, McCarthy's first season as the head coach in Green Bay, only 10 of 32 NFL teams have regular-season road records above .500.

<u>Team</u>	W-L Record	Pct.
1. New England	45-19-0	.703
2. Philadelphia	37-26-1	.586
3t. Indianapolis	37-27-0	.578
3t. N.Y. Giants	37-27-0	.578
5t. Green Bay	36-28-0	.563
5t. New Orleans	36-28-0	.563
7t. Dallas	34-30-0	.531
7t. San Diego	34-30-0	.531
9t. Denver	33-31-0	.516
9t. Pittsburgh	33-31-0	.516

#### **302 AND COUNTING**

Another packed house at Lambeau Field against the Steelers in Week 16 last season brought the stadium's consecutive-sellouts streak to 302 regular-season games (not including replacement games).

- ►The league's longest-tenured stadium, Lambeau Field hosted its 57th season of football in 2013. A total of 701,102 fans made their way through the turnstiles for the nine games (including playoffs) in 2013.
- ► Across American professional sports, only Boston's Fenway Park (1912) and Chicago's Wrigley Field (1914) have longer tenures.

#### THE LAMBEAU ADVANTAGE

The crown jewel of the National Football League, Lambeau Field has long been known as one of the tougher venues to play in, particularly during the harsh Wisconsin winter.

- ▶Re-establishing home-field advantage after a 4-4 mark in 2008 was one of the goals of 2009, and with the Packers finishing 6-2 at home, they accomplished that goal. Green Bay followed that up with a 7-1 mark at Lambeau Field in 2010, a perfect 8-0 record in 2011, the first undefeated home mark since 2002, and a 7-1 mark in 2012.
- ► Head Coach **Mike McCarthy** stated consistently upon his arrival in Green Bay that one of the team's goals would be to reclaim the mystique of playing at Lambeau Field. Mission accomplished. The team is 46-12-1 (.788) at home over its past 59 regular-season games.
- ► Since Ron Wolf and Mike Holmgren began the revitalization of the franchise in 1992, Green Bay owns the best home record in the NFL. A look at the top regular-season home W-L records since the '92 season:

Team  1. Green Bay	W-L Record 133-42-1 126-49-1	<u>Pct.</u> . <b>759</b> .719
<ol> <li>Pittsburgh</li> <li>New England</li> </ol>	125-49-1	.719
<ul><li>4. Denver</li><li>5. Baltimore (since '96)</li></ul>	123-53-0 100-43-1	.699 .698

#### **HOT AT HOME**

The Packers' win over Dallas at Lambeau in Week 10 of 2009 was the first step to a 7-1 finish and a playoff berth for Green Bay.

Since that win, the Packers have been one of the best teams in the league at home:

<u>Team</u>	W-L Record	Pct.
1. New England	32-3-0	.914
2. Green Bay	30-5-1	.847
3. Baltimore	30-6-0	.833

#### IN THE FREE-AGENCY ERA

Talk of unrestricted free agency in the early '90s led many to forecast tough times for the small-town Green Bay Packers.

- ► However, Green Bay has remained among the most successful teams since the advent of free agency in 1993. The Packers have won 10 or more games 13 times since '93 and captured 10 division crowns.
- ► A look at the most successful teams in the free-agency era:

3. Indianapons 130 100 0 .303 13	Team 1. New England 2. Green Bay 3. Pittsburgh 4. Denver 5. Indianapolis	W-L Since '93 222-114-0 213-122-1 209-126-1 200-136-0	Pct. .661 .635 .624 .595	Playoff Berths 15 16 13 11
	5. Indianapolis	198-138-0	.589	15

## IN THE LEAGUE RANKINGS, 2013







GREEN BAY (Team)		SEATTLE (Team)	
Category NFC	<u>NFL</u>	<u>Category</u> <u>NFC</u>	<u>NFL</u>
Turnover Margin (-3) 11	19	Turnover Margin (+20) 1	1
Points Scored (26.1)4T	8T	Points Scored (26.1) 4T	8T
Points Allowed (26.8) 11	24T	Points Allowed (14.4) 1	1
Total Offense (400.3) 2	3	Total Offense (339.0) 11	18
Rushing (133.5) 5	7	Rushing (136.8)3	4
Passing (266.8) 4	6	Passing (202.3) 12	26
Total Defense (372.3) 11	25	Total Defense (273.6) 1	1
vs. Rush (125.0)13	25	vs. Rush (101.6)5	7T
vs. Pass (247.3)13	24	vs. Pass (172.0)1	1
Third-Down Offense (41.2%) 6	9	Third-Down Offense (37.3%) 9	17
Third-Down Defense (38.2%) 8	17T	Third-Down Defense (35.2%)5	10
Red-Zone Offense (50.8%) 15	26	Red-Zone Offense (56.1%)6T	12T
Red-Zone Defense (61.4%)13	24	Red-Zone Defense (36.1%)1	1
GREEN BAY (Individual)		SEATTLE (Individual)	
Category NFC	<u>NFL</u>	<u>Category</u> <u>NFC</u>	<u>NFL</u>
Passing: Rodgers (104.9)3	5	Passing: R. Wilson (101.2)5	7
Rushing: Lacy (1,178) 6	8	Rushing: Lynch (1,257) 5	6
Receptions: Nelson (85)6T	14T	Receptions: Tate (64) 24T	46T
Rec. Yds.: Nelson (1,314) 5	10	Rec. Yds.: Tate (898) 16	31
Interceptions: Shields (4) 8T	11T	Interceptions: Sherman (8) 1	1
Sacks: Matthews (7.5) 22T	40T	Sacks: Bennett (8.5) 14T	29T



## **2014 SCHEDULE NOTES**

2014 OPP0	DNENTS		
	Record	NFL Ran Offense	-
	at Seattle Seahawks(13-3)	18	1
	New York Jets(8-8)	25	11
	Detroit Lions(7-9)	6	16
	Chicago Bears(8-8)	8	30
	Minnesota Vikings(5-10-1)	) 13	31
	at Miami Dolphins(8-8)	27	21
	Carolina Panthers(12-4)	26	2
	at New Orleans Saints (11-5)	4	4
	Philadelphia Eagles(10-6)	2	29
	New England Patriots(12-4)	7	26
	Atlanta Falcons(4-12)	14	27T
	at Buffalo Bills(6-10)	19	10
	at Tampa Bay Buccaneers. (4-12)	32	17

## A LOOK AT THE SCHEDULE

The Green Bay Packers' 94th NFL regular-season schedule is headlined by five prime-time games (subject to flexible scheduling).

- ► Green Bay's schedule includes five games against 2013 playoff teams, with three of those contests (Carolina, Philadelphia, New England) at Lambeau Field and two on the road (Seattle, New Orleans).
- ► The Packers have three prime-time contests at home (vs. Minnesota on Thursday night in Week 5, vs. Chicago on Sunday night in Week 10 and vs. Atlanta on *Monday Night Football* in Week 14) and two on the road (Thursday night at Seattle in Week 1 and Sunday night at New Orleans in Week 8).
- ► The Packers' bye arrives in Week 9 for the first time since 2004.
- ▶ It is the second time in franchise history (1922) that Green Bay opens with three of their first four games on the road.
- ► Two of Green Bay's first five games are played on Thursday night, with the next seven taking place on Sunday, one on the following Monday, and three more on Sunday to close out the regular season.
- ► For the second year in a row and just the third time in nine seasons under Head Coach **Mike McCarthy** (2010), the Packers will open the season on the road. For the third straight season Green Bay will open against an NFC West team after facing San Francisco each of the last two years.
- ▶ Dating back to 2001, the Packers have always played against an NFC team in Week 1. The last AFC team Green Bay faced in Week 1 was the New York Jets, who will visit the Packers in Week 2 for the home opener.
- ► Following the home opener, the Packers will go on the road to face two division opponents, Detroit and Chicago, before returning home to face Minnesota in a Thursday night divisional matchup. It will be the sixth time in the last seven seasons they have faced off in primetime.
- ► Green Bay will play two of the next three on the road prior to the Week 9 bye. The Packers travel to Miami for the third time in 23 years and first time since 2006, and to New Orleans in a game on Sunday night, marking the third primetime meeting between the two in the last four contests. Between the two road games, Carolina will travel to Lambeau Field for the first time since 2008.
- ► After the bye week, the Packers return to Sunday night to host the Bears, who they have beaten five of the last six times at home.
- ▶ Philadelphia comes to Lambeau for the second straight season, which is only the second time in the series that the two clubs have played at Green Bay in back-to-back seasons (1933-34).
- ► For the second consecutive season, Green Bay will play Minnesota in Week 12, traveling to face the Vikings in the first outdoor game (TCF Bank Stadium) between the two in Minnesota since they played at Metropolitan Stadium on Nov. 29, 1981.
- ► The last game in November brings New England to Lambeau Field for the first time since 2006 and only its third visit ever to the stadium (1979).
- ► December opens with a Monday night matchup at home versus Atlanta. It marks the 22nd straight season the Packers have appeared on *Monday Night Football*.
- ► The next two weeks include road games at Buffalo and Tampa Bay. It will be the Packers' first visit to Buffalo since 2006 and first trip to Tampa Bay in the month of December since 1999.
- ► Green Bay closes the regular season at Lambeau Field against Detroit for the fourth time under McCarthy (2007, 2008, 2011).

## THE DOPE SHEET O

### STREAKS & MILESTONES - REGULAR SEASON

#### **18 RANDALL COBB**

- ► Set a single-season franchise record with a league-high 2,342 combined net yards in 2012, topping the previous team mark of 2,250 yards by RB Ahman Green in 2003.
- ► With 954 receiving yards and 964 kickoff return yards in 2012, became the first person in NFL history to post 900-plus yards in each category in the same season.
- ► Has three kick return scores (two punts, one kickoff) in his career, which ties him for No. 2 in franchise history behind only RB Travis Williams' six return TDs (one punt, five kickoffs).
- ► Is tied for No. 5 in the NFL with the three total kick return TDs since 2011.

#### 2 MASON CROSBY

- ► His 903 points from 2007-13 rank No. 1 in NFL history for the most points scored by a player in his first seven seasons, topping the mark of Indianapolis K Mike Vanderjagt (874, 1998-2004).
- ► Ranks No. 2 in team annals with 903 career points (Ryan Longwell, 1,054), having surpassed Don Hutson (823) at Minnesota in Week 8.
- ► Reached the 900-point mark for his career in his 112th game, third fastest in NFL history (Gino Cappelletti, 106; Stephen Gostkowski, 108).
- ► Ranks No. 2 in team history for the most 100-point seasons with seven, trailing only Longwell (eight).
- ► Made 23 straight field goals from Week 13 of 2010 through Week 10 of 2011, the longest regular-season streak in franchise history as he eclipsed Chris Jacke's mark of 17 (1993).
- ▶ In 2011, set a franchise record with a 58-yard field goal in Week 7 at Minnesota, eclipsing the mark of 56 yards he held (Week 1 at Philadelphia, 2010; Week 5 at Atlanta, 2011).
- ► For his career, has hit 122 of 133 field goals (91.7 percent) from 39 vards and closer.
- ► Has made 44 of 62 field goals (71.0 percent) from 40-49 yards.
- ► Has hit 19 of 40 field goals (47.5 percent) from 50-plus yards.

#### **50 A.J. HAWK**

- ► Is tied for No. 1 in franchise history for the most seasons leading the team in tackles with five (2006, 2008, 2010, 2012-13), matching the mark of five by LB Nick Barnett (2003-05, 2007, 2009).
- ► Has either led the team or finished second in tackles in six of his seven seasons in Green Bay. Has posted 100-plus tackles in six of seven seasons.
- ► Has 1,025 career tackles, which ranks No. 1 in team history (since defensive stats began to be recorded by coaches in 1975). Moved past John Anderson (1,020, 1978-89) for the franchise record with eight tackles at Chicago in Week 17.

#### **27 EDDIE LACY**

► Set franchise rookie records in 2013 for rushing yards (1,178), rushing TDs (11) and rushing attempts (284).

- ► Tied the team rookie mark for 100-yard rushing games with four last season.
- Named NFL Offensive Rookie of the Year by The Associated Press and was selected to the Pro Bowl as an injury replacement for Vikings RB Adrian Peterson.
- ▶ Recorded 20-plus carries 10 times during the 2013 regular season, all coming in the the last 13 games. The Packers were 7-2-1 in those games. Dating back to 1960, he tied Dorsey Levens (1997) for the second-most games of 20-plus carries by a Packers' player in one regular season (Ahman Green, 12 in 2003).

#### **8 TIM MASTHAY**

- ► Ranks No. 1 in franchise history (min. 150 punts) with a 44.3-yard gross punting average.
- ► Set a single-season franchise record with his 45.6-yard gross average in 2011, surpassing Craig Hentrich's 45.0-yard mark in 1997.
- ► Tied Sean Landeta's single-season franchise record (1998) by placing 30 punts inside the 20-yard line in 2012.
- ► Holds the top four single-season marks for net punting average in franchise history (since 1976) with a 38.95 average in 2013, a 38.93 average in 2012, a 38.56 average in 2011 and a 37.65 average in 2010.
- ► Ranks No. 2 in team annals (since 1976) with 100 punts placed inside the 20-yard line in his career. Trails only Craig Hentrich (104) in the franchise record book.

#### **52 CLAY MATTHEWS**

- ▶Only player in franchise history to be named to the Pro Bowl each of his first four seasons in the league (2009-12).
- ▶Only player in team history to score a defensive TD in each of his first three seasons in the league (2009-11).
- ► His 17 sacks in his first 20 games were the most by an NFL player to start his career at the time, eclipsing the mark of 16.5 set by Leslie O'Neal (1986, 1988) and John Abraham (2000-01).
- ▶ Is the first NFL player since sacks became an official stat in 1982 to post a double-digit sack total and a defensive TD in each of his first two seasons in the league.
- First player in franchise annals to post 10-plus sacks in each of his first two years in the NFL.
- ► Ranks No. 5 in team history with 50.0 career sacks.
- ►His 29.5 sacks from 2009-11 were tied for No. 1 in team history with

Tony Bennett for the most sacks by a Packer in his first three seasons in the league.

- ► Ranks No. 6 in the NFL with 50.0 sacks since entering the league 2009.
- ► Set a franchise rookie record with 10 sacks in 2009.



Two years after he co-founded the Packers with Curly Lambeau, George Calhoun began writing a piece called The Dope Sheet, which served as the official press release and game program from 1921-24.

## STREAKS & MILESTONES - REGULAR SEASON

#### **87 JORDY NELSON**

- ► Ranks No. 6 in the NFL with 30 TD catches since 2011 and is tied for No. 4 in the league with 17 TD grabs at home over that span.
- ► His 22 TD grabs from 2011-12 were the most by a Packer over a twoyear span since WR Antonio Freeman posted 26 TDs from 1997-98.
- ► Caught 15 TD passes in 2011, joining WRs Sterling Sharpe (18 in 1994) and Don Hutson (17 in 1942) as the only players in franchise annals to catch 15-plus TD passes in a season.
- ► With three TD grabs of 80-plus yards during his career, Nelson is tied for No. 2 among active NFL players behind only Vikings WR Greg Jennings (four).
- ▶ Ranks No. 11 in franchise history with 4,590 career receiving yards.
- ► Ranks No. 12 in franchise history with 36 career TD catches. Trails No. 11 James Jones (37) by one TD.
- ► Among players with 250-plus catches, ranks No. 9 in franchise history with a 15.2-yard receiving average.

#### **56 JULIUS PEPPERS**

- ► Has been selected to eight Pro Bowls since entering the league in 2002, which ties him with Troy Polamalu and Ray Lewis for the third most among defensive players over that span (Ed Reed, 9 / Champ Bailey, 12).
- ► With eight double-digit sack seasons as a pro, is tied with Jared Allen for the most in the NFL since 2002.
- ► Named first-team All-Pro by *The Associated Press* three times and was selected to the NFL's All-Decade team for the 2000s.

#### **12 AARON RODGERS**

- ▶ Ranks No. 1 in NFL history with a 104.9 career passer rating.
- ►Set an NFL single-season record in 2011 with a 122.5 passer rating and set team marks for TD passes (45), passing yards (4,643), completion percentage (68.3), yards per attempt (9.25), TD/INT ratio (7.50) and 300-yard games (eight).
- ► Posted 21,332 passing yards from 2008-12, the most in NFL history by a quarterback in his first five seasons as a starter.
- ►Threw a TD pass in 35 straight regular-season games at Lambeau Field from 2008-12, a team record (previous mark was 25 by Brett Favre, 1992-96). It was the second-longest home streak in NFL history behind Dan Marino's 39-game streak from 1983-88.
- ► Tied a single-game franchise record with six TD passes at Houston in Week 6 of 2012, matching Matt Flynn's mark (Jan. 1, 2012, vs. Detroit).
- ►In 87 regular-season starts, has 32 career 300-yard games, 35 three-TD games and 47 zero-INT games (min. 15 attempts).
- ► Has posted a 100-plus passer rating 51 times. Set an NFL record for quarterbacks whose careers started since 1970 with 43 games with a 100-plus passer rating in his first 75 starts.
- ▶ Posted a 100-plus passer rating in five straight seasons (2009-13), the only quarterback in league history to accomplish that feat.
- ▶Is the only QB in team history with three 400-yard passing games, including a 480-yard effort vs. Washington in Week 2 last season that tied a franchise record.
- ► When he hit the 150-TD mark for his career, he had thrown just 42 INTs

- to that point, the fewest in NFL history as he bested Dan Marino's mark of 69 INTs at the time of his 150th TD pass.
- ► In 2009, became first QB in NFL history to throw 30 or more TDs, seven or fewer INTs, and rush for five TDs in the same season.
- ► Has registered a passer rating over 110.0 in four or more consecutive games three times in his career (Weeks 3-7, 2009; Week 9, Weeks 11-13, 2010; Weeks 1-7, 9-12, 2011), one of only two quarterbacks in franchise history (Bart Starr, 1966) to accomplish the feat in a single season.
- ► Is the only NFL QB since the 1970 merger to post four straight 110-plus rating games in three straight seasons (2009-11).
- ▶ Posted four or more rushing TDs in three straight seasons (2008-10), becoming only the second Packers QB to accomplish that feat (Tobin Rote, 1954-56), and eclipsed 300 rushing yards in back-to-back seasons (2009-10), the first since Rote in 1954-56.

#### PACKERS IN WEEKLY **2013 TEAM RANKINGS NFL Offense NFL Defense** After **Total Pass** Total **Pass** <u>Week</u> Opp. Rush Rush at SF 26T 20T WAS at Cin (bye) DFT at Bal CLE at Min CHI PHI 12T at NYG MIN at Det ATL at Dal PIT at Chi Packers in 2012 Packers in 2011 Packers in 2010 Packers in 2009 Packers in 2008 Packers in 2007 Packers in 2006 Packers in 2005 Packers in 2004 Packers in 2003 Packers in 2002 Packers in 2001 Packers in 2000 Packers in 1999 Packers in 1998 Packers in 1997 Packers in 1996 Packers in 1995 Packers in 1994 Packers in 1993 Packers in 1992

## THE DOPE SHEET (

## **PACKERS STARTERS - OFFENSE**

### WR Jordy Nelson, 7th Year, Kansas State, D2a-08

- ► Led the team in 2013 with a career-high 85 catches for a career-best 1,314 yards and eight TDs. Ranked No. 10 in the NFL last season in receiving yards.
- ► Ranks No. 6 in the NFL with 30 TD catches since 2011 and is tied for No. 4 in the league with 17 TD grabs at home over that span.
- ► With 15 TD catches in 2011, became only the third player in franchise history to catch 15 or more TDs in a season, joining WRs Sterling Sharpe (18 in 1994) and Don Hutson (17 in 1942).
- ▶ Became the first player since the 1970 AFL-NFL merger to post three 80-yard TD grabs over an eight-game span in the regular season (Week 16, 2010-Week 6, 2011).

#### LT David Bakhtiari, Rookie, Colorado, D4a-13

- ► Started all 16 games at left tackle last season, the only rookie in the NFL to do so in 2013 and the first Packer rookie to do so since the league went to a 16-game schedule in 1978.
- ► Became just the fourth Green Bay rookie to start at LT in the season opener since the 1970 AFL-NFL merger and the first since 1985.
- ► Earned second-team All-Pacific-12 honors from the conference's coaches each of his last two seasons (sophomore and junior) at Colorado.
- ► Was named to the watch lists for both the Outland Trophy and the Lombardi Award in 2012.

#### LG Josh Sitton, 7th Year, Central Florida, D4b-08

- ► Has started 78 games since 2009, the most by an offensive player in a Green Bay uniform over that span.
- ► Was named to his first career Pro Bowl in 2012, becoming the first Green Bay guard to be selected since Marco Rivera in 2004.
- ► Was named 2010 Offensive Lineman of the Year by the NFL Alumni Association.
- ► According to STATS LLC, has allowed only 9.0 sacks in his five seasons as a starter (2009-13).
- ► Was the only Packer on either side of the ball to not miss a snap from 2009-10.

#### C Corey Linsley, Rookie, Ohio State, D5a-14

- ► Named first-team All-Big Ten by both the coaches and the media as a senior.
- ► Was one of five team captains and was part of a line that helped the team set school records for points scored (637), yards per carry (6.8), touchdowns (87) and TD passes (38) in '13.
- ►The Ohio native was part of a Buckeye team that won 24 consecutive games from 2012-13.

#### RG T.J. Lang, 6th Year, Eastern Michigan, D4-09

- ► Has started games at four different positions on the line as a pro (27 at LG, 16 at RG, five at RT, two at LT). Played C in Week 10 last season.
- ► Has started 47 contests since 2011.
- ► Started games at both tackle spots in his first season (2009) and became the first Packers rookie to start consecutive games at left tackle since Chad Clifton in 2000.
- ► Began his college career as a defensive lineman, but converted to the offensive line as a sophomore and started 36 straight games (10 at RT, 26 at LT) over his final three years.

#### RT Bryan Bulaga, 5th Year, Iowa, D1-10

- ► Missed the second part of the 2012 season after suffering a hip injury vs. Arizona on Nov. 4 and missed all of the 2013 season after injuring his knee on Aug. 3.
- ▶ Started 37 games at RT in his first two-plus seasons in the league.
- ➤ Started the final 12 games of 2010 and the entire postseason at right tackle after taking over for veteran Mark Tauscher (shoulder), the most regular-season starts by a Packers rookie tackle since Tauscher's 14 in 2000.
- ▶ Named to the *Pro Football Weekly*/PFWA All-Rookie team in 2010.

► Capped his rookie season by becoming the youngest player, according to STATS LLC, to ever start in the Super Bowl (21 years, 322 days).

#### TE Richard Rodgers, Rookie, California, D3b-14

- Played tight end for his first two seasons before moving to inside receiver in 2013.
- Recorded at least one reception in 19 consecutive games to end his career.
- ▶ Played in 35 games with 11 starts in three seasons at Cal and totaled 59 receptions for 896 yards (15.2 avg.) and two TDs.
- ▶ Is just the fourth Cal tight end to be drafted in the top 100, joining David Lewis (first round, No. 13, Kansas City, 1997), Tony Gonzalez (first round, No. 13, Kansas City, 1997) and Craig Stevens (third round, No. 85, Tennessee, 2008).

#### WR Randall Cobb, 4th Year, Kentucky, D2-11

- ▶ Before suffering a knee injury in Week 6 last season, led the team in receptions with 29 and was No. 2 in receiving yards with 378.
- Set a franchise single-season record with a league-high 2,342 combined net yards in 2012, topping the previous team mark of 2,250 yards by RB Ahman Green in 2003.
- ► With 954 receiving yards and 964 kickoff return yards in 2012, he became the first player in NFL history to post 900-plus yards in each category in the same season.
- ► Led the team in receptions (80) and receiving yards (954) in 2012 and finished second on the squad in TD catches (eight).

#### QB Aaron Rodgers, 10th Year, California, D1-05

- ► His career passer rating of 104.9 ranks No. 1 in NFL history.
- ► Ranked No. 5 in the NFL last season in passer rating (104.9), No. 2 in yards per attempt (8.74) and No. 5 in completion percentage (66.6).
- ▶ Posted 21,332 passing yards from 2008-12, which ranks No. 1 in league history for the most passing yards by a QB in his first five seasons as a starter (previous record was Peyton Manning, 20,618, 1998-2002).
- ► In 87 regular-season starts (58-29 record), has posted 32 games with 300-plus passing yards, 47 without an interception and 51 with a 100plus passer rating (min. 15 attempts).
- ▶ In 2011, set an NFL record with a 122.5 passer rating and set franchise marks for TD passes (45), passing yards (4,643), completion percentage (68.3), yards per attempt (9.25) and 300-yard games (eight) on his way to earning NFL Most Valuable Player honors from *The Associated Press*.

#### RB Eddie Lacy, 2nd Year, Alabama, D2-13

- ▶ Ranked No. 1 in the league among rookies and No. 8 among all players with 1,178 rushing yards last season, despite missing one full game and nearly all of another due to a concussion.
- ► Ranks No. 1 in franchise history for the most rushing yards by a rookie in a single season, No. 1 in attempts (284), and tied for No. 1 for most 100-yard rushing games with four (John Brockington, four in 1971).
- Became the first Green Bay rookie RB to be selected to the Pro Bowl since Brockington in 1971 and was named Rookie of the Year by PFWA.
- ► Finished third in the league with 11 TD runs, with 10 of those scores coming between Weeks 7-17, the most in the league over that span.

#### FB John Kuhn, 9th Year, Shippensburg, W-07 (Pit)

- ► Has played in 107 of 112 games (114 of 119 including playoffs) during his six-plus seasons in Green Bay, appearing in all 16 regular-season contests in four of those seasons.
- ➤ Selected to the Pro Bowl in 2011, becoming the first Green Bay fullback to be honored since William Henderson in 2004.
- ▶ Only player on the team to have a rushing and receiving touchdown each season from 2008-11, and was the first Packer to achieve that feat since RB Ahman Green (2001-04).
- ▶ Led the team with four rushing TDs in 2011 and led the running backs with six total TDs.

## THE DOPE SHEET

## PACKERS STARTERS - DEFENSE

#### LDE Datone Jones, 2nd Year, UCLA, D1-13

- Overcame an ankle injury during the preseason to play in all 16 games in 2013.
- ► Rotated at defensive end and as one of the interior rushers in the team's sub-defenses, recording 3.5 sacks.
- ▶ Blocked an extra point at Cincinnati in Week 3 last year.
- ► Was the first UCLA defensive lineman selected in the first round since DT Manu Tuiasosopo in 1979 (No. 18 overall, Seattle).

#### NT Letroy Guion, 7th Year, Florida State, FA-14

- ► Signed with Green Bay this past offseason after spending his first six NFL seasons with the Minnesota Vikings after being selected in the fifth round of the 2008 NFL Draft.
- ► Started all 28 games he appeared in for Minnesota over the past two seasons, recording72 tackles (32 solo) and three sacks over that span.
- ► Was the only Viking to block a field goal in both 2011 and 2012.

#### RDE Mike Daniels, 3rd Year, Iowa, D4a-12

- ▶ Played in all 16 games with one start last season and ranked No. 2 on the team with a career-high 6.5 sacks. Was tied for No. 6 in the NFL in sacks among defensive tackles.
- ► Appeared in 14 contests as a rookie in 2012 and posted 19 tackles (11 solo), two sacks, a team-high two fumble recoveries and a pass defensed
- ► Returned a fumble 43 yards for a TD vs. Detroit in Week 14 of 2012, the longest fumble return for a TD by a rookie in franchise history.
- ► Starred as an interior pass rusher at lowa, posting a team-high 24.5 tackles for a loss and 13 sacks from 2010-11.

#### LOLB Clay Matthews, 6th Year, Southern California, D1b-09

- ► Ranks No. 6 in the NFL since entering the league in 2009 with 50.0 sacks. His sack total ranks No. 5 in team history (since 1982).
- ▶ Became the first Packer in team history to earn Pro Bowl recognition in each of his first four seasons in the NFL (2009-12).
- ▶ Is the only player in franchise history to score a defensive TD (interception or fumble return) in each of his first three seasons in the NFL (2009-11).
- ▶ Named first-team All-Pro by *The Associated Press* in 2010, the first Green Bay LB to earn that honor since Tim Harris in 1989. Finished second to Pittsburgh safety Troy Polamalu in the *AP's* Defensive Player of the Year voting.

## BLB A.J. Hawk, 9th Year, Ohio State, D1-06

- ► Ranks No. 1 in franchise history (since 1975) with 1,025 tackles.
- ► Led the team with 153 tackles (112 solo) last season and was tied for No. 3 on the club with a career-high five sacks.
- ► Has either led the team or finished second in tackles in six of his seven seasons in Green Bay. Led the team with 142 tackles (105 solo) in 2012.
- ► Has appeared in 126 of a possible 128 regular-season games in his career, starting 123 of them.
- ► Has posted 1,025 tackles (734 solo), 16.5 sacks, nine interceptions, 39 passes defensed, three forced fumbles and five fumble recoveries during his career.

#### MLB Brad Jones, 6th Year, Colorado, D7-09

- ► Ranked No. 3 on the team with 98 tackles (73 solo) last season and added three sacks, a forced fumble and a fumble recovery.
- ► Came on in relief of D.J. Smith, who sustained a season-ending knee injury in 2012 in Week 6 at Houston, and made his first career start on the inside (13 starts at OLB) at St. Louis in Week 7. Registered 99 tackles (69 solo), two sacks and a forced fumble in his 10 starts last season.
- ▶ Became a core member on special teams in 2011, appearing in a career-high 15 games and recording a career-best 11 coverage tackles.
- ► Worked at OLB for his first three seasons, including his rookie campaign of 2009 that saw him start seven games and register a career-high four sacks.

#### ROLB Julius Peppers, 13th Year, North Carolina, FA-14

- ► Signed with Green Bay during the offseason after playing the last four seasons for Chicago and the first eight of his career for Carolina after being selected as the No. 2 overall pick in 2002.
- ► Has been selected to the Pro Bowl eight times (2004-06, 2008-12) and has been named first-team All-Pro by *The Associated Press* three times (2004, 2006, 2010). Was named to the NFL's All-Decade Team for the 2000s.
- ► Enters this week having played in 96 consecutive regular-season games.
- ► Ranks No. 2 in the league in sacks (118.5) and No. 5 in forced fumbles (39) since entering the NFL in 2002. His sack total ranks No. 17 in NFL history (since 1982).
- ► From 2002-13, led all NFL defensive linemen with nine interceptions.
- ► Has blocked 13 kicks (12 field goals, one extra point).

#### LCB Tramon Williams, 8th Year, Louisiana Tech, FA-06

- ► Ranks No. 3 in the league in interceptions (18) and No. 5 in the NFL in INT return yards (306) since 2010 (including playoffs).
- ► Started all 16 games last season and led the secondary with a career-high 91 tackles (68 solo) and a career-best 2.5 sacks. Added three interceptions, two fumble recoveries, two forced fumbles and 14 passes defensed.
- ▶ Despite suffering a shoulder injury in the 2011 season opener, went on to start 15 games that season and post career highs for tackles (65) and passes defensed (24). Also added four interceptions.
- ► With three interceptions during the 2010 playoffs, tied Joe Laws (1944) and Craig Newsome (1996) for the franchise single-postseason record.

#### RCB Sam Shields, 5th Year, Miami, FA-10

- ► Started all 14 games he appeared in last season and led the team with four INTs (tied career high) and a career-best 25 passes defensed.
- ► Was limited to 10 games with eight starts in 2012 due to injury, but registered 38 tackles (28 solo), three interceptions, 15 passes defensed (No. 3 on the team) and a sack.
- ► Made an impact in 2010 after making the team as a non-drafted rookie, earning the nickel CB job despite playing the position only one season in college.
- ► In Green Bay's NFC Championship win over Chicago in the 2010 season, became the first rookie in NFL history to record two INTs and a sack in a postseason contest.

## SS Morgan Burnett, 5th Year, Georgia Tech, D3-10

- ► Ranked No. 2 on the team with 106 tackles (77 solo) in 2013, despite missing the first three games due to injury. Recovered three fumbles, including one for a TD, and added nine passes defensed.
- ▶ Participated in all 1,088 plays for Green Bay's defense in 2012, one of only four non-offensive linemen in the NFL to appear in 100 percent of his team's snaps.
- ► Enjoyed his first full season as a pro in 2011, joining DT B.J. Raji as the only two Green Bay defensive players to start all 16 regular-season games.
- ► Started the first four games of the 2010 season at SS before sustaining a season-ending knee injury vs. Detroit in Week 4.

#### FS Micah Hyde, 2nd Year, Iowa, D5a-13

- Appeared in all 16 games last season, playing in the most defensive plays (428) among the Packers' defensive rookies.
- ➤ Spent most of his rookie season as the dime or nickel cornerback, helping to fill in for CB Casey Hayward, who missed all but three games due to a hamstring injury.
- As the team's primary return man for most of the 2013 season, ranked No. 5 in the NFL in punt return average (12.3) and No. 14 in kickoff return average (24.1). Recorded a 93-yard punt return for a touchdown, which tied for the fourth longest in team history.

## THE DOPE SHEET!

## **2014 PRESEASON STATISTICS**

			21	<b>J</b> 14	PKI	ESEA:	SUN	STATIS	1103						
			Packers	Oppo	nent	RECE	VING				No	Yds	Avg	Long	TD
TOTAL FIRST DOWNS			93		70						7	69	9.9	19	1
Rushing					18						6	85	14.2	22t	
Passing					38						6 6	80 70	13.3 11.7	21	1
Penalty					14 18/54						6	70 64	10.7	35 18	0
3rd Down Pct					33.3	•					5	89	17.8	38	0
4th Down: Made/Att					4/8						5	52	10.4	18	Ő
4th Down Pct					50.0		-				5	50	10.0	31	0
POSSESSION AVG			31:25		28:35						4	67	16.8	32	0
TOTAL NET YARDS					1075	•	-				4	30	7.5	9	0
Avg. Per Game					268.8						3	41	13.7	19	0
Total Plays					240 4.5						3 3	38 34	12.7 11.3	27 22	0 1
Avg. Per Play					367						2	67	33.5	34t	2
Avg. Per Game					91.8						2	33	16.5	24	0
Total Rushes					98	: James	Starks				2	32	16.0	23	0
NET YARDS PASSING					708	: Justin F	Perillo				2	23	11.5	13	0
Avg. Per Game					177.0						2	22	11.0	18	0
Sacked/Yards Lost					4/126	•					2	21	10.5	11t	
Gross Yards					834						2	19	9.5	12t	
Att./Completions					28/71						77 71	986 834	12.8 11.7	38 45	9 5
Completion Pct					55.5 <b>2</b>	: 5550	VENIO.				, ,	004	11.7	40	3
PUNTS/AVERAGE					3/43.5	INITES	CENTI	MC					_		
Net Punting Avg					5/40.2		CEPTIC				No	Yds	Avg	Long	TD
PENALTIES/YARDS					7/347						1 1	8 0	8.0	8 0	0
FUMBLES/BALL LOST					7/3						2	0 <b>8</b>	0.0 <b>4.0</b>	0 <b>8</b>	<b>0</b>
TOUCHDOWNS					9						1	13	13.0	13	0
Rushing					4						-				
Passing					5										
Returns			0		0	PUNT			No	Yds	Avg	Net		In 20 LG	
SCORE BY PERIODS Q1	Q2	Q3	Q4	ОТ	PTS				17	736	43.3	42.2	1	6 56	
PACKERS 29			19	0	102					736	43.3	42.2	1	6 56	
OPPONENTS 13	3 14	14	21	0	62	: OPPO	NENIS.		25	1087	43.5	40.2		11 62	. 0
						DUNT	DETUD	NC		_					
SCORING TD -Ru -F		K-PAT	FG	s	PTS		RETUR			Ret 4	<b>FC</b> 0	Yds 8	<b>Avg</b> 2.0		
	0 0 2 0	6/6	6/7	0	24 12					4	4	35	8.8		
Jeff Janis20Davante Adams10	1 0			0	8					3	2	18	6.0		
Jordy Nelson	1 0			ő	8					1	0	0	0.0		-
James Starks	0 0			0	8	PACK	ERS			12	6	61	5.1	18	0
Randall Cobb	1 0			0	6 6	OPPO	NENTS.			7	3	-1	-0.1	1 7	0
Eddie Lacy	0 0			0	6	:									
Rajion Neal 1 1	0 0			Ö	6	: KICK	OFF RET	<u>URNS</u>			No	Yds	Avg	Long	TD
LaDarius Perkins 1 0	1 0			0	6	: Kevin D	orsey				5	112	22.4	27	0
Andrew Quarless	1 0			0 0	6 6	•					5	133	26.6	40	0
	9 0	6/6	6/7	ŏ	102						1	62	62.0	62	0
OPPONENTS 9 4	5 0	6/7	0/1	0	62						12	22 <b>329</b>	22.0 <b>27.4</b>	22 <b>62</b>	0 <b>0</b>
2-Pt Conversions: D. Adams, J. Nels	on, J. St	arks, Pack	ers 3-6, O	ppone	nts 1-2						14	337	24.1	62 49	0
CACVC. Income Ellion 5 Adding Holds	I O O D		I D le	. 4 11-1	1-	: 0770	NENIS.				14	331	24.1	43	U
SACKS: Jayrone Elliott 5, Adrian Hubbard Clinton-Dix 1, Mike Pennel 1, Julius Pepper	12, Sam B s 1 Nick P	arrington i, errv 1. lum:	Jarrett Busr al Rolle 1 P.	ii, Hair ACKERS	1a : 14		00410								
OPPONENTS 10	0 1, 14101(1	only i, built	21 110110 1, 1 1	TOTALTIO	,		GOALS			1-19	20-2		30-39	40-49	50+
										0/0		/1 /4	2/2	3/3	0/1
RUSHING		V.1.								0/0 0/0	1, 0,		2/2 0/0	3/3 0/0	0/1 0/1
DuJuan Harris	<b>No</b> 31	<b>Yds</b> 126	<b>Avg</b> 4.1	Long 17	<b>TD</b> 0	. 0110	NENTS.		• • •	0/0	O,	U	0/0	0/0	0/1
LaDarius Perkins	31	93	3.0	22	0	: Crosby:	(32G) (3	1G, 49G) (41G,	53N) (29	G. 42G	)				
James Starks	22	84	3.8	20t	1		nts: () (5		/ (		<b>,</b>				
Michael Hill	23	62	2.7	11	0		., .	, , , ,							
Eddie Lacy	11 5	61 39	5.5 7.8	17 15	1 1	:									
Matt Flynn	7	27	3.9	6	Ó	:									
Scott Tolzien	7	24	3.4	13	0	:									
Aaron Rodgers	1	14	14.0	14	0	:									
Ina Liaina	1	2 -1	2.0 -1.0	2 -1	0 0	:									
PACKERS	140	531	3.8	22	3	:									
OPPONENTS	98	367	3.7	40t	4	:									
						:									
PASSING	Att	Cmp	Yds	Cm	o%	Yds/Att	TD	TD%	Int	Int	%	ong	Sack/l	Lost	Rating
Scott Tolzien	56	38	477	67.9		8.52	3	5.4	0	0.0		38	5/3		112.0
Matt Flynn	38	18	232	47.4		6.11	3	7.9	1	2.6		34t	2/		82.3
Aaron Rodgers	00	20	267	60.6		8.09	3	9.1	0	0.0		35	1	/6	116.6
	33						_								
Chase Rettig	3	1	10	33.3		3.33	0	0.0	0	0.0		10	2/	10	43.8
						3.33 <b>7.58</b> <b>6.52</b>	0 9 5	0.0 <b>6.9</b> <b>3.9</b>	0 <b>1</b> <b>2</b>	0.0 <b>0.8</b> <b>1.6</b>		10 <b>38</b> <b>45</b>		10 <b>66</b>	43.8 <b>102.9</b> <b>82.0</b>



### **2014 PRESEASON DEFENSIVE STATISTICS**

Unofficial totals (based on press box statistics), through Aug. 28 vs. Kansas City

Diaman	Total	Cala	A 4	Sacks/	Int/	Fum	For	Pass
Player	Tackles 15	<u>Solo</u> 9	Asst 6	<u>Yards</u> 1.0/7.0	<u>Yards</u> 1/0	<b>Rec</b> 0	<b>Fum</b> 0	<u>Def</u>
Jarrett Bush		<u>9</u>	4	0.0/0.0	1/8	0	0	1
Korey Jones		9	0	1.0/17.0	0/0	0	<u>U</u> 1	1
Jumal Rolle		<u>9</u> 8	1	0.0/0.0	0/0	0	0	0
Brad Jones		<u> </u>	2	0.0/0.0	0/0	0	0	0
			<u></u>		0/0	0	0	0
Ha Ha Clinton-Dix			1	1.0/3.0 5.0/42.0	0/0	0	1	
Jayrone Elliott		6	2	0.0/0.0	0/0	<u>U</u> 1	0	0
Chris Banjo		<u>b</u> 5	3	0.0/0.0	0/0	1	0	0
Jake Doughty		<u> </u>	<u>3</u>	0.01010		0		<u>U</u> 1
Micah Hyde	-			0.0/0.0	0/0	-	0	
Sean Richardson	-	<u>6</u> 5	<u>1</u> 2	0.0/0.0	0/0	0	<u>1</u> 0	0
Carl Bradford				0.0/0.0	0/0	0		0
Davon House	•	5	1	0.0/0.0	0/0		0	4
Josh Boyd		4	2	0.0/0.0	0/0	0	0	0
Khyri Thornton		4	2	0.0/0.0	0/0	0	0	0
Ryan White		<u>5</u> 4	0	0.0/0.0	0/0	0	0	2
Sam Barrington				1.0/7.0	0/0	-	0	0
Andy Mulumba		4		0.0/0/0	0/0	0	0	0
Nick Perry		4		1.0/18.0	0/0	0	0	0
Tramon Williams		4	1	0.0/0.0	0/0	0	0	0
Jamari Lattimore		4	0	0.0/0.0	0/0	0	0	1
Julius Peppers		4	0	1.0/5.0	0/0	0	0	0
A.J. Hawk		3	1	0.0/0.0	0/0	0	0	0
Mike Pennel		3	1_	1.0/9.0	0/0	0	0	0
Casey Hayward		2	2	0.0/0.0	0/0	0	1	1
Carlos Gray		2	1	0.0/0.0	0/0	0	0	0
Charles Clay	. 2	2	0	0.0/0.0	0/0	0	0	0
Mike Daniels		2	0	0.0/0.0	0/0	0	0	0
Demetri Goodson		2	0	0.0/0.0	0/0	0	0	2
Adrian Hubbard		2	0	2.0/18.0	0/0	0	0	
Datone Jones		2	0	0.0/0.0	0/0	0	0	0
Tanner Miller		2	0	0.0/0.0	0/0	0	0	0
Sam Shields		1	1_	0.0/0.0	0/0	0	0	1
Clay Matthews			0	0.0/0.0	0/0	0	0	0
Mike Neal		1	0	0.0/0.0	0/0	1	0	0
B.J. Raji	. 1	1	0	0.0/0.0	0/0	0	0	0
Letroy Guion		0	1	0.0/0.0	0/0	0	0	0
Morgan Burnett		0	0	0.0/0.0	0/0	0	0	1
Totals	. 190	148	42	14.0/126.0	2/8	3	4	19

### **SPECIAL TEAMS**

<u>Player</u>	TT	<u>FR</u>	FF
Jake Doughty	3	0	0
Myles White	3	0	0
Sam Barrington	2	0	0
Morgan Burnett	2	0	0
Andy Mulumba	2	0	0
Gerrard Sheppard		0	0
Davante Adams		0	0
Chris Banjo		0	0
Carl Bradford	1	0	0
Jarrett Bush	1	0	0
Chris Harper		0	0
Davon House		0	0
Adrian Hubbard	1	0	0
Jamari Lattimore	1	0	0
Nate Palmer		0	0
Ryan Taylor		0	0
Joe Thomas	1	0	0
Totals		0	0

### MISCELLANEOUS TACKLES

WIIOGELEMINEGGO IMONEL	<u> </u>
<u>Player</u>	<b>Tackles</b>
Kevin Dorsey	. 1
DuJuan Harris	
Jeremy Vujnovich	. 1
Tetala	2

Seneca Wallace
PACKERS
OPPONENTS

24

570 539

16

366

332

139

4538

4194

66.7

64.2

61.6

### **2013 REGULAR-SEASON STATISTICS**

						AR-SLASON STATE						
			Packers	Оррс	nent	RECEIVING		No	Yds	Avg	Long	TD
TOTAL FIRST DOWNS			351		330	Jordy Nelson		85	1314	15.5	76t	8
Rushing			119		116	James Jones		59	817	13.8	83t	3
Passing			201		190	Jarrett Boykin		49 35	681 257	13.9 7.3	52 34	3 0
Penalty			31		24	Eddie Lacy		32	312	9.8	22	2
3rd Down: Made/Att			89/216 41.2		8/204 38.2	Randall Cobb		31	433	14.0	48t	4
4th Down: Made/Att			9/13		10/17	Jermichael Finley		25	300	12.0	52	3
4th Down Pct			69.2		58.8	John Kuhn		13	81	6.2	20	0
POSSESSION AVG			30:24		29:36	James Starks		10	89	8.9	23	1
TOTAL NET YARDS			6404		5956	: Myles White		9	66	7.3	15	0
Avg. Per Game			400.3		372.3	: Brandon Bostick		7	120	17.1	26	1
Total Plays			1074	1	1015	: Ryan Taylor		6	30	5.0	8	0
Avg. Per Play			6.0	)	5.9	Johnathan Franklin		4	30	7.5	10	0
NET YARDS RUSHING			2136		2000	Jeremy Ross		1 <b>366</b>	8 <b>4538</b>	8.0 <b>12.4</b>	8 <b>83t</b>	0 <b>25</b>
Avg. Per Game			133.5		125.0	OPPONENTS		332	4194	12.4	67	30
Total Rushes			459		432	OI TONENTO		002	7157	12.0	01	00
NET YARDS PASSING			4268		3956	INTEROFRIONE						
Avg. Per Game			266.8		247.3	<u>INTERCEPTIONS</u>		No	Yds	Avg	Long	TD
Sacked/Yards Lost			45/270		4/238	Sam Shields		4	3	0.8	7	0
Gross Yards			4538		4194	Tramon Williams		3 1	10	3.3	10	0
Att./Completions			570/366 64.2		9/332 61.6	Davon House		1	11 7	11.0 7.0	11 7	0
Completion Pct			16		11	: Mike Neal		1	5	5.0	5	0
PUNTS/AVERAGE			64/44.6		/42.8	Jarrett Bush		i	0	0.0	0	0
Net Punting Avg			64/39.0		0/35.6	PACKERS		11	36	3.3	11	ő
PENALTIES/YARDS			86/801		9/883	OPPONENTS		16	279	17.4	76	3
FUMBLES/BALL LOST			19/9		18/11							
TOUCHDOWNS			46		51	<u> </u>						
Rushing			17		16	·		ds Av			In 20 LG	
Passing			25	;	30	Tim Masthay		54 44			22 62	0
Returns			4		5	PACKERS	64 28				22 62	0
						OPPONENTS	70 29	94 42.	8 35.6	8	25 61	1
SCORE BY PERIODS Q1	Q2	Q3	Q4	OT	PTS	:						
PACKERS 78 DPPONENTS 79	105	113 115	118 128	3 3	417 428	: PUNT RETURNS	Re	t FC	Yds	Avg	Long	TD
UPPUNENTS 79	103	110	120	3	420	: Micah Hyde	24	14	296			1
						: Randall Cobb	3	3 5	23	7.7	16	0
SCORING TD -Ru -Pa	- B+	K-PAT	FG	s	PTS	Jeremy Ross	2	2 2	20	10.0	11	0
Mason Crosby 0 0 0		42/42	33/37	0	141	John Kuhn		(	0	0.0	0	0
Eddie Lacy		,		Ō	66	PACKERS	30					1
lordy Nelson				0	48	OPPONENTS	20	) 19	261	13.1	49	0
Jarrett Boykin 4 0 3 Randall Cobb				0	24 24	:						
Randall Cobb				0	24	: KICKOFF RETURNS		No	Yds	Avg	Long	TD
Jermichael Finley				Ö	18	: Micah Hyde		22	531	24.1	70	0
James Jones				0	18	Jeremy Ross		6	75	12.5	21	0
Andrew Quarless				0	12	Johnathan Franklin		4	82	20.5	26	0
Brandon Bostick				0	6 6	John Kuhn		2	40	20.0	21	0
Morgan Burnett				0	6	: Chris Banjo		1	12	12.0	12	0
Micah Hyde				Ö	6	: Kahlil Bell		1	22 10	22.0 10.0	22 10	0 0
W.D. Jennings 1 0 0				0	6	: Michael Hill		1	19	19.0	19	0
John Kuhn				0	6	Michael Hill		1	0	0.0	0	0
Scott Tolzien	-	40/40	00/07	0	6	PACKERS		39	<b>791</b>	20.3	<b>70</b>	0
PACKERS		42/42 48/49	33/37 24/30	0 1	417 428	OPPONENTS		61	1583	26.0	109t	1
2-Pt Conversions: Packers 0-4, Oppor			24/30	•	720			٥.	1000	20.0	1001	•
						FIFE COME						
<b>SACKS</b> : Clay Matthews 7.5, Mike Daniels 6	5.5, A.J. H	awk 5, Mike	Neal 5, Nic	k Perry	4,	FIELD GOALS	1-19			30-39	40-49	50+
Datone Jones 3.5, Brad Jones 3, Tramon Wil	liams 2.5,	Jamari Latt	imore 2, Da	avon Hou	ıse 1,	Mason Crosby			3/13	8/8	6/8	5/7
Micah Hyde 1, M.D. Jennings 1, Johnny Jolly	1, Andy I	Mulumba 1,	PACKERS	44, OPP0	ONENTS	PACKERS			3/13	8/8	6/8	5/7
.5						OPPONENTS	0/	)	9/9	5/7	7/8	3/6
						: Crosby: () (28G) (41G, 19G, 26G) (2	6G 52G	216 /26	45G) (4)	5C 44N	310 500 1	310)
RUSHING	No	Yds	Avg	Long	TD	(26G, 52N) (30G, 20G, 45G) (30G, 2						
Eddie Lacy	284	1178	4.1	60	11	(40G, 33G, 25G) (57G) (22G) (33G,		, 4214, 20	u, 55u) (2	27a, 37a	) (21 a, 200	i) (34u)
lames Starks	89	493	5.5	41	3	: Opponents: (48N, 27G, 33G) (50N) (		G) (23G)	(46G 44G	3) (36G)	(24G 27G)	(39N
Aaron Rodgers	30	120	4.0	18	0	25G, 41G) (40G, 28G) (36G, 47G, 29						
Iohnathan Franklin	19 4	107 78	5.6 19.5	51 67	1 0	: (31G) ()	, ooa)	21 a, 011	4) (0214) (	47 G, 200	i, 40a, 00a,	, 000)
Matt Flynn	17	61	3.6	17	0	: (5.2) ()						
Scott Tolzien	5	55	11.0	19	ĭ	:						
John Kuhn	10	38	3.8	12	1	:						
M.D. Jennings	_ 1	6	6.0	6	. 0	:						
PACKERS	459	2136	4.7	67 41	17							
OPPONENTS	432	2000	4.6	41	16	:						
PASSING	Att	Cmp	Yds	Cmp	o%	Yds/Att TD TD% In	ıt	Int%	Long	Sack/	Lost	Rating
	290	193	2536	66.6		8.74 17 5.9	6	2.1	83t	21/1		104.9
,	166	102	1146	61.4				2.4	56	17/10		86.1
Scott Tolzien	90	55	717	61.1		7.97 1 1.1	5	5.6	52	3/2	26	66.8

5.79 **7.96 7.78** 

0

25 30

0.0

4.4 5.6

56 52 17

83t 67

4/25

45/270

44/238

64.4

91.7

95.9

4.2

2.8

1

16 11



### **2013** REGULAR-SEASON DEFENSIVE STATISTICS

Official totals - based on coaches' film review, through Dec. 29 at Chicago

	Total			Sacks/	Int/	Fum	For	Pass
<u>Player</u>	<b>Tackles</b>	<u>Solo</u>	<u>Asst</u>	<u>Yards</u>	<b>Yards</b>	Rec	<u>Fum</u>	<u>Def</u>
A.J. Hawk	. 153	112	41	5.0/20.0	1/7	1	1	5
Morgan Burnett	. 106	77	29	0.0/0.0	0/0	3	0	9
Brad Jones		73	25	3.0/20.0	0/0	1	1	2
Tramon Williams	. 91	68	23	2.5/16.5	3/10	2	2	14
M.D. Jennings	. 79	60	19	1.0/4.0	0/0	1	0	2
Sam Shields	. 64	57	7	0.0/0.0	4/3	0	0	25
Mike Neal	. 61	39	22	5.0/17.0	1/5	0	1	1
Micah Hyde	. 54	38	16	1.0/10.0	0/0	0	1	4
Clay Matthews	. 50	30	20	7.5/50.5	0/0	0	3	3
Ryan Pickett	. 47	18	29	0.0/0.0	0/0	0	0	3
Nick Perry		22	20	4.0/29.0	0/0	0	3	1
Jamari Lattimore	. 38	31	7	2.0/2.0	0/0	0	1	0
Johnny Jolly	. 38	16	22	1.0/2.0	0/0	1	0	1
Mike Daniels	. 37	22	15	6.5/43.5	0/0	0	0	0
B.J. Raji	. 36	14	22	0.0/0.0	0/0	0	0	0
Andy Mulumba	. 34	17	17	1.0/2.0	0/0	1	0	0
Davon House	. 32	26	6	1.0/6.0	1/11	0	0	13
Datone Jones	. 19	10	9	3.5/15.5	0/0	1	0	0
Nate Palmer	. 18	12	6	0.0/0.0	0/0	0	0	0
<u>Jerron McMillian</u>	. 17	14	3	0.0/0.0	0/0	0	0	1
Chris Banjo	. 15	12	3	0.0/0.0	0/0	0	0	1
Sean Richardson	. 12	10	2	0.0/0.0	0/0	0	0	1
Casey Hayward	. 12	7	5	0.0/0.0	0/0	0	0	1
C.J. Wilson	. 11	5	6	0.0/0.0	0/0	0	0	0
Jarrett Bush	. 10	7	3	0.0/0.0	1/0	0	0	5
Josh Boyd	. 8	4	4	0.0/0.0	0/0	0	0	0
Robert Francois		0	2	0.0/0.0	0/0	0	0	0
Jerel Worthy	. 1	1	0	0.0/0.0	0/0	0	0	0
Totals		802	383	44.0/238.0	11/36	11	13	92

### **SPECIAL TEAMS**

Player	TT	FR	FF
Davon House	12	0	0
Chris Banjo	10	0	0
Micah Hyde		0	0
Brandon Bostick	7	0	0
Jarrett Bush		0	1
Victor Aiyewa		0	0
Jamari Lattimore	5	0	0
Andy Mulumba		0	0
M.D. Jennings		0	0
Ryan Taylor	5	0	0
John Kuhn	4	0	0
Jerron McMillian		0	0
Sean Richardson		0	0
Sam Barrington		0	0
Morgan Burnett	3	0	0
Tim Masthay	3	0	0
Robert Francois	2	0	1
Johnathan Franklin	2	0	0
Kahlil Bell		0	0
Chris Harper		0	0
Jarrett Boykin	1	0	0
Mason Crosby		0	0
Brett Goode	1	0	0
James Nixon		0	0
Nate Palmer		0	0
Jake Stoneburner	1	0	0
	105	0	2

### **DEFENSIVE SCORING**

		Int	Fum	
<u>Player</u>	TD	Ret	Ret	<u>Safeties</u>
Morgan Burnett	1	0	1	0
M.D. Jennings	1	0	1	0
Totals	2	0	2	0

<u>Defensive touchdowns (2):</u>
Burnett — 1-yard fumble return at Detroit (11/28)
Jennings — 24-yard fumble return at Cincinnati (9/22)

### **MISCELLANEOUS TACKLES**

<u>Player</u>	<u>Tackles</u>
T.J. Lang	. 3
Brandon Bostick	
Jarrett Boykin	. 2
Randall Cobb	
Eddie Lacy	
Andrew Quarless	
Jermichael Finley	
Matt Flynn	
John Kuhn	. 1
Jordy Nelson	
Totals	

# THE DOPE SHEET (Y)

No	ALPHABETICAL	ROSTER Pos	Ht	Wt	Birthdat	NFL		School Hometown
17	Adams, Davante			215	12/24/92	R	Fresno State	Palo Alto, Calif.
69	Bakhtiari, David		6-4	310	9/30/91	2	Colorado	San Mateo, Calif.
58	Barrington, Sam	LB	6-1	240	10/5/90	2	South Florida	Jacksonville, Fla.
86	Bostick, Brandon	<u>TE</u>	6-3	250	5/3/89	2	Newberry	Florence, S.C.
93	Boyd, Josh	DT	6-3	310	8/3/89	2	Mississippi State	Philadelphia, Miss.
	Boykin, Jarrett		6-2	218	11/4/89	3	Virginia Tech	Matthews, N.C.
54 75	Bradford, Carl Bulaga, Bryan		6-1 6-5	252 314	8/15/92 3/21/89	<u>R</u> 5	Arizona State Iowa	Norco, Calif. Woodstock, III.
42	Burnett, Morgan	<u> </u>	6-1	209	1/13/89	5	Georgia Tech	College Park, Ga.
24	Bush, Jarrett			200	5/21/84	9	Utah State	Vacaville, Calif.
21	Clinton-Dix, Ha Ha			208	12/21/92	R	Alabama	Orlando, Fla.
18	Cobb, Randall	WR	5-10		8/22/90	4	Kentucky	Alcoa, Tenn.
2	Crosby, Mason	K	6-1	207	9/3/84	8	Colorado	Georgetown, Texas
76	Daniels, Mike	DT	6-0	305	5/5/89	3	Iowa	Blackwood, N.J.
91	Elliott, Jayrone	LB		255	11/11/91	R	Toledo	Cleveland, Ohio
10	Flynn, Matt	QB		225	6/20/85	<u>7</u>	Louisiana State	<u>Tyler, Texas</u>
61	Goode, Brett	LS	6-1	<u>255</u>	11/2/84	/_	Arkansas	Fort Smith, Ark.
39	Goodson, Demetri Guion, Letroy		<u>5-11</u> 6-4		6/11/89 6/21/87	R 7	<u>Baylor</u> Florida State	Spring, Texas
98 26	Harris, DuJuan	RB		315 203	9/3/88	2	Trov	<u>Starke, Fla.</u> Brooksville, Fla.
50	Hawk, A.J			235	1/6/84	9	Ohio State	Centerville, Ohio
29	Hayward, Casey			192	9/9/89	3	Vanderbilt	Perry. Ga.
31	House, Davon	CB	6-0	195	7/10/89	4	New Mexico State	Palmdale, Calif.
33	Hyde, Micah	DB		197	12/31/90	2	lowa	Fostoria, Ohio
83	Janis, Jeff		6-3	219	6/24/91	R	Saginaw Valley State	
59	Jones, Brad	LB	6-3	242	4/1/86	6	Colorado	East Lansing, Mich.
95	Jones, Datone	DE	6-4	285	7/24/90	2	UCLA	Compton, Calif.
30	Kuhn, John	FB	6-0	250	9/9/82	9	Shippensburg	York, Pa.
27	Lacy, Eddie		5-11		6/2/90	2	Alabama	Geismar, La.
<u>70</u>	Lang, T.J	<u></u> G		318	9/20/87	6	Eastern Michigan	Birmingham, Mich.
57 63	Lattimore, Jamari Linsley, Corey		6-2 6-3	229 301	10/6/88 7/27/91	<u>4</u> R	Middle Tennessee Sta	
8	Masthay, Tim	P	6-1	200	3/16/87	<u> </u>	Ohio State Kentucky	Boa <mark>rd</mark> man, Ohio Murray, Ky.
<u> </u>	Matthews, Clay	LB	6-3	255	5/14/86	<u> </u>	Southern California	Agoura Hills, Calif.
55	Mulumba, Andy		6-3	260	1/31/90	2	Eastern Michigan	Montreal, Quebec
96	Neal, Mike	I B/DF		285	6/26/87	5	Purdue	Merrillville, Ind.
87	Nelson, Jordy	WR		217	5/31/85	7	Kansas State	Riley, Kan.
64	Pennel, Mike	DT	6-4	332	5/9/91	R	Colorado State-Puebl	
56	Peppers, Julius	LB		287	1/18/80	13	North Carolina	Bailey, N.C.
53	Perry, Nick	LB		265	4/12/90	3	Southern California	
81	Quarless, Andrew	T <u>E</u>		252	10/6/88	5	Penn State	<u>Uniondale, N.Y.</u>
28	Richardson, Sean	<u>S</u>	6-2	216	1/21/90	3	Vanderbilt	Linden, Ala.
12	Rodgers, Aaron	QB	6-2	225	12/2/83	<u>10</u>	California	Chico, Calif.
<u>89</u> 78	Rodgers, Richard Sherrod, Derek	E	6-4 6-6	257	1/22/92 4/23/89	R 4	California Mississippi State	Shrewsbury, Mass. Columbus, Miss.
37	Shields, Sam	CB	5-11	321 184	12/8/87	5	Miami	Sarasota, Fla.
71	Sitton, Josh			318	6/16/86	7	Central Florida	Pensacola, Fla.
44	Starks, James		6-2	218	2/25/86	5	Buffalo	Niagara Falls, N.Y.
65	Taylor, Lane	G		324	11/22/89	2	Oklahoma State	Arlington, Texas
82	Taylor, Ryan		6-3	254	11/16/87	4		Winston-Salem, N.C.
16	Tolzien, Scott	QB		213	9/4/87	4	Wisconsin	Palatine, III.
73	Tretter, JC			307	2/12/91	2	Cornell	Akron, N.Y.
38	Williams, Tramon	CB	5-11	191	3/16/83	8	Louisiana Tech	Napoleonville, La.
	e Squad	0	F 40	007	0/00/00	0	CMIL	Consuland Taxas
<u>32</u> 6	Banjo, Chris Dorsey, Kevin	S WR	<u>5-10</u> 6-1	0 <u>207</u> 207	2/26/90 2/23/90	<u>2</u> 2	SMU Maryland	Sugar Land, Texas Forestville, Md.
72	Gerhart, Garth	C		310	10/21/88	1	Arizona State	Norco, Calif.
1	Gillett, Alex		6-1	214	5/17/91	1	Eastern Michigan	Clyde, Ohio
22	Hill, Michael		5-10		8/14/89	2	Missouri Western Sta	
49	Hubbard, Adrian		6-6	257	2/27/92	R	Alabama	Norcross, Ga.
80	Perillo, Justin			250	1/5/91	R	Maine	Wilmington, Del.
97	Robinson, Luther	DE	6-3	301	2/24/91	R	Miami	Fort Pierce, Fla.
60	Vujnovich, Jeremy		6-5	300	10/12/90	R	Louisiana College	Belle Chasse, La.
19	White, Myles	WR	6-0	190	3/30/90	2	Louisiana Tech	Livonia, Mich.
	_							
	Reserve		2 /	105	1027700	_	AAR.	147.
84	Abbrederis, Jared	W <u>R</u>		195	12/17/90	R_	Wisconsin	Wautoma, Wis.
<u>77</u> 67	Adams, Aaron		6-5 6-4	303 305	5/16/89 4/18/89	<u>1</u> 3	Eastern Kentucky West Virginia	Greenacres, Fla.
<u>51</u>	Barclay, Don Palmer, Nate			248	9/23/89	<u>3</u> 2	Illinois State	<u>Harmony, Pa.</u> Chicago, III.
90	Raii. B.J		6-2	337	7/11/86	6	Boston College Wasi	nington Townshin N.I
85	Stoneburner, Jake	TE	6-3	249	8/25/89	2	Ohio State	Dublin, Ohio
94	Thornton, Khyri	DT	6-3	304	11/21/89	R	Southern Mississippi	

# THE DOPE SHEET

			-		77.77	NFL	The state of the s	How F	Reg. season
No	NUMERICAL ROSTER	Pos	Ht	Wt	Age	Exp		Acquired G	P/GS/DNP/IA
2	Mason Crosby		6-1	207	30	8		D6c-07	0/0/0/0
8	Tim Masthay	P	6-1	200	27	5		FA-10	0/0/0/0
10	Matt Flynn	QB	6-2	225	29	7		FA-13 (D7a-0	
11	Jarrett Boykin	WR	6-2	218	24	3	Virginia Tech	FA-12	0/0/0/0
12	Aaron Rodgers	QB	6-2	225	30	10	California	D1-05	0/0/0/0
16	Scott Tolzien	QB	6-2	213	27	4	Wisconsin	FA-13	0/0/0/0
17	Davante Adams	WR	6-1	215	21	Ř		D2-14	0/0/0/0
18	Randall Cobb	WR	5-10	192	24	4		D2-11	0/0/0/0
21	Ha Ha Clinton-Dix	S	6-1	208	21	Ř		D1-14	0/0/0/0
24	Jarrett Bush	CB	6-0	200	30	9	Utah State	W-06 (Car)	0/0/0/0
26	DuJuan Harris	RB	5-8	203	26	2		FA-12	0/0/0/0
27	Eddie Lacy	RB	5-11	230	24	2		D2-13	0/0/0/0
28	Sean Richardson		6-2	216	24	3	Vanderbilt	FA-12	0/0/0/0
29	Casey Hayward	CB	5-11	192	24	3		D2b-12	0/0/0/0
30	John Kuhn	FB	6-0	250	31	9		W-07 (Pit)	0/0/0/0
31	Davon House	CB	6-0	195	25	4		D4-11	0/0/0/0
33	Micah Hyde	DB	6-0	197	23	2	Iowa	D5a-13	0/0/0/0
37	Sam Shields	CB	5-11	184	26	5	Miami	FA-10	0/0/0/0
38	Tramon Williams	CB	5-11	191	31	8		FA-06	0/0/0/0
39	Demetri Goodson	CB	5-11	197	25	R		D6-14	0/0/0/0
42	Morgan Burnett	S	6-1	209	25	5		D3-10	0/0/0/0
44	James Starks	RB	6-2	218	28	5	Buffalo	D6-10	0/0/0/0
50	A.J. Hawk	LB	6-1	235	30	9		D1-06	0/0/0/0
52	Clay Matthews	LB	6-3	255	28	6		D1b-09	0/0/0/0
53	Nick Perry	LB	6-3	265	24	3		D1-12	0/0/0/0
54	Carl Bradford	LB	6-1	252	22	Ř		D4-14	0/0/0/0
55	Andy Mulumba	LB	6-3	260	24	2		FA-13	0/0/0/0
56	Julius Peppers	LB	6-7	287	34	13	North Carolina	FA-14	0/0/0/0
57	Jamari Lattim <mark>or</mark> e	LB	6-2	229	25	4	Middle Tennessee State		0/0/0/0
58	Sam Barrington	LB	6-1	240	23	2		D7c-13	0/0/0/0
59	Brad Jones	LB	6-3	242	28	6	Colorado	D7-09	0/0/0/0
61	Brett Goode	LS	6-1	255	29	7		FA-08	0/0/0/0
63	Corey Lins <mark>le</mark> y	C	6-3	301	23	R	Ohio State	D5a-14	0/0/0/0
64	Mike Penn <mark>el</mark>	DT	6-4	332	23	R		FA-14	0/0/0/0
65	Lane Taylor	G	6-3	324	24	2		FA-13	0/0/0/0
69	David Bakh <mark>tia</mark> ri		6-4	310	22	2		D4a-13	0/0/0/0
70	T.J. Lang	G	6-4	318	26	6		D4-09	0/0/0/0
71	Josh Sitton	G	6-3	318	28	7	Central Florida	D4b-08	0/0/0/0
73	JC Tretter	C/G	6-4	307	23	2		D4b-13	0/0/0/0
75	Bryan Bulaga	T	6-5	314	25	5		D1-10	0/0/0/0
76	Mike Daniels	DT	6-0	305	25	3		D4a-12	0/0/0/0
78	Derek Sherrod	T	6-6	321	25	4		D1-11	0/0/0/0
81	Andrew Quarless	TE	6-4	252	25	5	Penn State	D5a-10	0/0/0/0
82	Ryan Taylor	TE	6-3	254	26	4		D7a-11	0/0/0/0
83	Jeff Janis	WR	6-3	219	23	R		D7-14	0/0/0/0
86	Brandon Bostick	TE	6-3	250	25	2		FA-12	0/0/0/0
87	Jordy Nelson	WR	6-3	217	29	7		D2a-08	0/0/0/0
89	Richard Rodgers	TE	6-4	257	22	Ř		D3b-14	0/0/0/0
91	Jayrone Elliott	LB	6-3	255	22	R		FA-14	0/0/0/0
93	Josh Bovd	DT	6-3	310	25	2		D5b-13	0/0/0/0
95	Datone Jones	DE	6-4	285	24	2	UCLA	D1-13	0/0/0/0
96	Mike Neal	LB/DE	6-3	285	27	5	Purdue	D2-10	0/0/0/0
98	Letrov Guion	DT	6-4	315	27	7	Florida State	FA-14	0/0/0/0
	•								
<b>Practice</b>	e Squad								
1	Alex Gillett	WR	6-1	214	23	1	Eastern Michigan	FA-13	0/0/0/0
6	Kevin Dorsey	WR	6-1	207	24	2	Maryland	D7b-13	0/0/0/0
19	Myles White	WR	6-0	190	24	2	Louisiana Tech	FA-13	0/0/0/0
22	Michael Hill	RB	5-10	210	25	2	Missouri Western State	FA-14	0/0/0/0
32	Chris Banjo	S	5-10	207	24	2	SMU	FA-13	0/0/0/0
49	Adrian Hubbard	LB	6-6	257	22	R	Alabama	FA-14	0/0/0/0
60	Jeremy Vujnovich	T	6-5	300	23	R		FA-14	0/0/0/0
72	Garth Gerhart	Č	6-1	310	25	1		FA-13	0/0/0/0
80	Justin Perillo	TE	6-3	250	23	Ř	Maine	FA-14	0/0/0/0
97	Luther Robinson	DE	6-3	301	23	R		FA-14	0/0/0/0
			-		_			<del></del>	
<u>Inj</u> ured	Reserve								
51	Nate Palmer	LB	6-2	248	24	2	Illinois State	D6-13	0/0/0/0
67	Don Barclay	T/G	6-4	305	25	3	West Virginia	FA-12	0/0/0/0
77	Aaron Adams	T	6-5	303	25	1		FA-13	0/0/0/0
84	Jared Abbrederis	WR	6-1	195	23	R	Wisconsin	D5b-14	0/0/0/0
85	Jake Stoneburner	TE	6-3	249	25	2	Ohio State	FA-13	0/0/0/0
90	B.J. Raji	DT	6-2	337	28	6	Boston College	D1a-09	0/0/0/0
94	Khyri Thornton	DT	6-3	304	24	R	Southern Mississippi	D3a-14	0/0/0/0

### ROSTER BY POSITION

### **QUARTERBACK (3)**

Matt Flynn Aaron Rodgers Scott Tolzien

### FULLBACK (1)

John Kuhn

### **RUNNING BACK (3)**

DuJuan Harris Eddie Lacy James Starks

### **WIDE RECEIVER (5)**

Davante Adams
Jarrett Boykin
Randall Cobb
Jeff Janis
Jordy Nelson

### TIGHT END (4)

Brandon Bostick Andrew Quarless <u>Richard Rodgers</u> Ryan Taylor

### **OFFENSIVE LINE (8)**

David Bakhtiari Bryan Bulaga T.J. Lang Corey Linsley Derek Sherrod Josh Sitton Lane Taylor JC Tretter

### **DEFENSIVE LINE (5)**

Josh Boyd Mike Daniels Letroy Guion Datone Jones <u>Mike Pennel</u>

### **LINEBACKER (11)**

Sam Barrington
Carl Bradford
Jayrone Elliott
A.J. Hawk
Brad Jones
Jamari Lattimore
Clay Matthews
Andy Mulumba
Mike Neal (also DE)
Julius Peppers
Nick Perry

### **CORNERBACK (6)**

Jarrett Bush

<u>Demetri Goodson</u>

Casey Hayward

Davon House

Sam Shields

Tramon Williams

### SAFETY (4)

Morgan Burnett

<u>Ha Ha Clinton-Dix</u>

Micah Hyde (also CB)

Sean Richardson

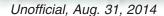
### SPECIALIST (3)

Mason Crosby Brett Goode Tim Masthay

Rookies and first-vear players are underlined

#### PRONUNCIATION GUIDE **PLAYERS** David Bakhtiari . . . . . . . . . bock-tee-R-ee Bryan Bulaga..... buh-LAH-guh Brett Goode......GEWD Tramon Williams..... trah-MAHN COACHES Datone Jones . . . . . DAY-tone John Kuhn. . . . . . . . . . . . . . . . . . KOON James Campen ......KAMP-en Andy Mulumba . . . . . . . . . . . . moo-LOOM-bah Jerry Fontenot ...... FON-tin-oh

Derek Sherrod ...... sher-ROD



### **OFFENSE**

WR:	87	Jordy Nelson	11	Jarrett Boykin	<u>83</u>	<u>Jeff Janis</u>
LT:	69	David Bakhtiari	78	Derek Sherrod		
LG:	71	Josh Sitton	65	Lane Taylor		
C:	<u>63</u>	Corey Linsley	73	JC Tretter		
RG:	70	T.J. Lang	65	Lane Taylor		
RT:	75	Bryan Bulaga	78	Derek Sherrod		
TE:	89	Richard Rodgers	86	Brandon Bostick	81	Andrew Quarless
					82	Ryan Taylor
WR:	18	Randall Cobb	<u>17</u>	<u>Davante Adams</u>		
QB:	12	Aaron Rodgers	10	Matt Flynn	16	Scott Tolzien
RB:	27	Eddie Lacy	44	James Starks	26	DuJuan Harris
FB:	30	John Kuhn				
				DEFENSE		
				<u>DEI LIIOL</u>		
LDE:	95	Datone Jones	93	Josh Boyd		
NT:	98	Letroy Guion	<u>64</u>	Mike Pennel		
RDE:	76	Mike Daniels	93	Josh Boyd		
LOLB:	52	Clay Matthews	96	Mike Neal	<u>91</u>	Jayrone Elliott
BLB:	50	A.J. Hawk	58	Sam Barrington	<u>54</u>	Carl Bradford
MLB:	59	Brad Jones	57	Jamari Lattimore	<u>54</u>	Carl Bradford
ROLB:	56	Julius Peppers	53	Nick Perry	55	Andy Mulumba
				-	<u>54</u>	Carl Bradford
LCB:	38	Tramon Williams	31	Davon House	<u>39</u>	Demetri Goodson
RCB:	37	Sam Shields	29	Casey Hayward	24	Jarrett Bush
SS:	42	Morgan Burnett	28	Sean Richardson		
FS:	33	Micah Hyde	<u>21</u>	<u>Ha Ha Clinton-Dix</u>		
			S	PECIAL TEAMS		
K:	2	Mason Crosby	8	Tim Masthay		
P:	8	Tim Masthay	2	Mason Crosby		
H:	8	Tim Masthay	18	Randall Cobb		
PR:	18	Randall Cobb	33	Micah Hyde	<u>83</u>	<u>Jeff Janis</u>
KR:	26	DuJuan Harris	33	Micah Hyde	<u>83</u>	<u>Jeff Janis</u>
LS:	61	Brett Goode	82	Ryan Taylor		

<sup>##</sup> Rookies and first-year players are underlined ##

### **COACH LOCATIONS**

- ▶ Coaches' Box: Dom Capers (defensive coordinator), Tom Clements (offensive coordinator), Luke Getsy (offensive quality control), Steve Marshall (assistant offensive line), John Rushing (defensive quality control), Jason Simmons (defensive/special teams assistant) and Joe Whitt Jr. (secondary cornerbacks).
- ▶ Sideline: Edgar Bennett (wide receivers), James Campen (offensive line), Mike Eayrs (research and development), Jerry Fontenot (tight ends), Sam Gash (running backs), Scott McCurley (assistant linebackers), Winston Moss (asst. head coach/linebackers), Darren Perry (secondary safeties), Shawn Slocum (special teams coordinator), Mike Trgovac (defensive line), Alex Van Pelt (quarterbacks) and Ron Zook (assistant special teams).



### HOW THE PACKERS WERE BUILT

Year	Record	Draft (34)	Waivers (2)	Free Agents (17)
2005	4-12	QB Aaron Rodgers D1		
2006	8-8	LB A.J. Hawk D1	CB Jarrett Bush (Car)	CB Tramon Williams
2007	13-3	K Mason Crosby D6c	FB John Kuhn (Pit)	
2008	6-10	WR Jordy Nelson D2a		LS Brett Goode
		G Josh Sitton D4b		
2009	11-5	LB Clay Matthews D1b		
		G T.J. Lang D4		
		LB Brad Jones D7		
2010	10-6	T Bryan Bulaga D1		P Tim Masthay
		LB/DE Mike Neal D2		CB Sam Shields
		S Morgan Burnett D3		
		TE Andrew Quarless D5a		
		RB James Starks D6		
2011	15-1	T Derek Sherrod D1		LB Jamari Lattimore
		WR Randall Cobb D2		
		CB Davon House D4		
		TE Ryan Taylor D7a		
2012	11-5	LB Nick Perry D1		TE Brandon Bostick
		CB Casey Hayward D2b		WR Jarrett Boykin
		DT Mike Daniels D4a		RB DuJuan Harris
				S Sean Richardson
2013	8-7-1	DE Datone Jones D1		QB Matt Flynn (D7a-08)
		RB Eddie Lacy D2		LB Andy Mulumba
		T David Bakhtiari D4a		G Lane Taylor
		C/G JC Tretter D4b		QB Scott Tolzien
		DB Micah Hyde D5a		
		DT Josh Boyd D5b		
		LB Sam Barrington D7c		
2014		S Ha Ha Clinton-Dix D1		LB Jayrone Elliott
		WR Davante Adams D2		DT Letroy Guion
		TE Richard Rodgers D3b		DT Mike Pennel
		LB Carl Bradford D4		LB Julius Peppers
		C Corey Linsley D5a		
		CB Demetri Goodson D6		
		WR Jeff Janis D7		

### TEAM STATISTICS/STARTERS

<u>OFFENSE</u>			Downs		Fourth	Total Of		Net Rus		Net Passing		QB	Punts	Punts		Fumbles		_
Date/Opp         1           9/8         at SF 7           9/15         Was 10	7 7	4 OT Tot F 7 0 23 0 0 28	<b>Ru Pa</b> 5 16 10 18	Pe Downs 2 4-10 0 4-10	0-0 1-1	PI Yds 58 385 70 580	6.6 8.3	19 6 24 13	3 1	37-21-1 42-34-0	322 3 441 4	Sacked 2 4	6/46.2 3/40.3	44.8 37.3	No/Yds 5/44 4/40	1-1 1-1	0-0 0-0	13 11
9/22 at Cin 0 10/6 Det 3	16 14		11 12	4 4-13 2 7-16	0-2 0-0	77 399 64 449	5.2 7.0	30 18 33 18	2 1	43-26-2 30-20-0	217 1 269 1	4	3/43.3 3/47.0	43.3 33.7	4/55 10/72	2-2 2-0	0-0 0-0 0-0	12 10
10/13 at Bal 3 10/20 Cle 14	3 10	3 0 15	6 9 7 14	0 6-17 5 7-13	0-0 0-0	65 438 66 357	6.7 5.4	30 14 29 10	0 0	32-17-1 36-25-0	298 1 253 3	3	6/54.8 3/30.0	41.8 30.0	8/55 10/97	3-1 1-0	0-0 0-0	14 10
10/27 at Min 7 11/4 Chi 10	17 7 1		11 13 9 6	2 13-18 2 1-9	2-2 0-0	73 464 55 312	6.4 5.7	42 18 29 19	2 2	29-24-0 21-12-1	282 2 113 0	2 5	0/0.0 6/41.7	0.0 37.8	6/120 0/0	0-0 2-0	0-0 0-0	8 12
11/10 Phi 0 11/17 at NYG 0	3 7	3 0 23 7 0 16	8 13 3 13	2 7-16 0 2-8	1-2 0-1	75 396 54 394	5.3 7.3	30 9 20 5	9 0	44-29-2 34-24-3	297 1 339 0	1 0	2/48.0 4/45.0	48.0 37.0	5/31 5/38	1-0 0-0	0-0 0-0	10 12
11/24 Min 7 11/28 at Det 0	0 0 1		11 16 0 6	3 3-16 1 2-10	2-2 0-0	89 494 42 126	5.6 3.0	34 19 15 2	6 2	53-28-0 20-10-1	298 1 102 0	2 7	8/40.8 6/47.8	40.8 40.2	7/50 3/25	0-0 2-2	0-1 0-0	15 11
12/8 Atl 7 12/15 at Dal 3	3 6	6 0 20 0 0 26	7 12 8 16	1 7-15 2 7-13	0-0 0-0	70 334 68 433	4.8 6.4	33 11: 27 15	2 1	32-24-1 39-26-1	222 1 283 4	5 2	3/47.3 4/49.3	44.7 42.5	2/10 7/59	1-1 0-0	0-1 0-1	12 13
12/22 Pit 7 12/29 at Chi 0			11 12 9 14	3 6-14 2 9-18	0-0 3-3	72 370 76 473	5.1 6.2	30 15 34 16		39-21-1 39-25-2	219 1 313 2	3 3	5/41.6 2/40.0	33.4 15.5	9/90 1/15	1-1 2-0	0-0 0-1	13 10
	<b>105 113 11</b> 10 0 1			31 89-216 0 3-11	<b>9-13</b> 1-1	1074 6404 61 281	<b>6.0</b> 4	<b>459 213</b> 6 31 12		<b>570-366-16 4</b> 26-17-0	1 <b>268 25</b>	<b>45</b>	<b>64/44.6</b> 5/39.4	<b>39.0</b> 35.4	<b>86/80</b> 1 3/20	1 19-9 2-0	<b>0-4</b> 0-0	186 9
DEFENSE Date/Opp 1		4 OT Tot F		Pe Downs	Fourth Downs	Total Offe	Avg	Net Rus	s TD	Net Passing Att-Com-Int	Yds TD				y No/Yds	Fumbles No-Lost	Conv	Poss
9/8 at SF 7 9/15 Was 0 9/22 at Cin 14	0 7 1		6 17 3 15 5 12	0   9-18 0   3-11 2   4-11	1-1 1-2 0-0	75 494 58 422 56 297	6.6 7.3 5.3	34 9 17 10 24 8	8 0	39-27-0 40-26-1 28-20-1	404 3 314 3 215 2	2 1 4	5/47.2 5/36.8 3/43.7	38.2 34.6 43.7	11/85 7/78 5/43	0-0 0-0 5-3	0-0 0-1 0-0	13 11 12
10/6 Det 0 10/13 at Bal 0	3 0	6 0 19	5 12 2 11	2 7-15 2 2-14	0-1 1-2	64 286 61 360	4.5 5.9	19 6- 22 4	4 0	40-25-0 34-20-0	222 1 313 2	5 5	6/51.8 9/41.7	42.8 31.9	7/50 6/40	1-0 2-1	0-1 0-0	10 14
10/20 Cle 0 10/27 at Min 7	3 3	7 0 17	5 9 5 7	3 7-18 3 2-8	2-5 0-0	68 216 43 243	3.2 5.7	23 8 19 11	3 0	42-17-1 21-14-0	133 1 132 0	3	3/44.3 4/46.5	31.7 23.3	12/106 7/46		0-0 0-0	10
11/4 Chi 7 11/10 Phi 7	10 7 3 17	3 0 25	10 15 11 7	0 6-14 1 4-11	1-1 0-0	75 442 58 415	5.9 7.2	33 17 37 20	1 1	41-22-0 18-12-0	271 2 211 3	1	6/35.0 2/38.5	33.0 37.5	4/45 5/65	0-0 1-1	0-0 0-0	11 10
11/17 at NYG 7 11/24 Min 3		7 0 19 3 3 28	8 9 13 13	2 4-14 2 6-16	2-2 0-0	63 334 79 447	5.3 5.7	24 7 43 23		35-25-1 30-21-0	256 1 215 1	4 6	5/53.0 6/42.8	42.2 41.5	3/30 5/53	0-0 2-1	0-0 0-0	10 14
11/28 at Det 0 12/8 Atl 0	21 0	0 0 18	14 16 6 12	0 9-12 0 6-13	0-0 0-1	79 561 59 285	7.1 4.8	43 24 23 8	3 0	35-22-2 35-20-1	320 3 202 2	1 1	1/33.0 4/44.5	33.0 41.5	5/50 3/15	2-2 1-1	0-0 0-0	13 10
12/15 at Dal 13 12/22 Pit 7	3 21	7 0 27 7 0 21	6 17 8 10	4 2-9 3 2-10	0-0 2-2	69 466 59 343	6.8 5.8	18 13 29 15	1 2	48-29-2 29-17-1	332 2 192 2	3	2/51.5 5/35.6	28.5 32.4	7/79 7/58	0-0 2-1	0-0 0-0	12 12
12/29 at Chi 7 <b>SEASON</b> 79 1/5 SF 6	103 115 12		9 8 16 190 9 12	0 5-10 <b>24 78-204</b> 1 6-12	0-0 <b>10-17</b> 1-1	49 345 1015 5956 63 381	7.0 <b>5.9</b> 4	24 12 432 2000 30 16	0 16 5	24-15-1 5 <b>39-332-11 3</b> 30-16-1	224 2 <b>3956 30</b> 214 1	1 44 3	4/34.3 <b>70/42.8</b> 3/36.7	29.3 35.6 30.0	5/40 <b>99/88</b> : 2/10	2-1 3 18-11 1-0	0-0 <b>0-2</b> 0-0	10 180
9/8 at SF 9/15 Was 9/22 at Cin	WR J.Nelson J.Nelson	R.Cobb J J.Jones A	<b>E</b> .Finley .Quarless .Finley	s D.Bakhtia	ri J.Sitt	© on E.Dietricl on E.Dietricl on E.Dietricl	n-Smith n-Smith	T.Lang T.Lang	<b>RT</b> D.Barclay D.Barclay D.Barclay	y	3rd WF J.Jones J.Jones	A.Ro	endgers Endgers Endgers J	Lacy Lacy	<b>FB</b> J.Kuhn	3rd TE	<u>4th '</u>	<u>WR</u>
9/8 at SF 9/15 Was	WR J.Nelson J.Nelson J.Nelson	R.Cobb J J.Jones A R.Cobb J R.Cobb J	.Finley .Quarless	D.Bakhtia s D.Bakhtia D.Bakhtia D.Bakhtia	ri J.Sitto ri J.Sitto ri J.Sitto ri J.Sitto	on E.Dietrich on E.Dietrich	n-Smith n-Smith n-Smith n-Smith n-Smith	T.Lang T.Lang T.Lang T.Lang	D.Barcla D.Barcla	y y y	J.Jones	A.Ro A.Ro A.Ro	odgers E odgers E	Lacy Lacy Starks Lacy		3rd TE	<u>4th '</u>	<u>WR</u>
9/8 at SF 9/15 Was 9/22 at Cin 10/6 Det 10/13 at Bal 10/20 Cle	WR J.Nelson J.Nelson J.Nelson J.Nelson J.Nelson J.Nelson J.Nelson	R.Cobb J.Jones A.Cobb J.R.Cobb J.R.Cobb J.Boykin J.	.Finley .Quarless .Finley .Finley .Finley .Finley	D.Bakhtia D.Bakhtia D.Bakhtia D.Bakhtia D.Bakhtia D.Bakhtia	ri J.Sitto ri J.Sitto ri J.Sitto ri J.Sitto ri J.Sitto ri J.Sitto	on E.Dietrich on E.Dietrich on E.Dietrich on E.Dietrich on E.Dietrich on E.Dietrich	n-Smith n-Smith n-Smith n-Smith n-Smith n-Smith n-Smith	T.Lang T.Lang T.Lang T.Lang T.Lang T.Lang T.Lang	D.Barclay D.Barclay D.Barclay D.Barclay D.Barclay D.Barclay	y y y y y A.Quarless	J.Jones J.Jones J.Jones J.Jones	A.Ro A.Ro A.Ro A.Ro A.Ro	odgers E odgers E odgers J odgers E odgers E	Lacy Lacy Starks Lacy Lacy Lacy	J.Kuhn	3rd TE	<u>4th '</u>	<u>WR</u>
9/8 at SF 9/15 Was 9/22 at Cin 10/6 Det 10/13 at Bal 10/20 Cle 10/27 at Min 11/4 Chi	WR J.Nelson J.Nelson J.Nelson J.Nelson J.Nelson J.Nelson J.Nelson J.Nelson J.Nelson	R.Cobb J.Jones A.Cobb J.R.Cobb J.Boykin J.Jones A.J.Jones A.	.Finley .Quarless .Finley .Finley .Finley .Finley	D.Bakhtia D.Bakhtia D.Bakhtia D.Bakhtia D.Bakhtia D.Bakhtia D.Bakhtia D.Bakhtia S.D.Bakhtia	ri J.Sitto ri J.Sitto ri J.Sitto ri J.Sitto ri J.Sitto ri J.Sitto ri J.Sitto ri J.Sitto	on E.Dietrich	n-Smith n-Smith n-Smith n-Smith n-Smith n-Smith n-Smith n-Smith	T.Lang	D.Barcla D.Barcla D.Barcla D.Barcla D.Barcla D.Barcla D.Barcla D.Barcla	y y y y y A.Quarless y	J.Jones J.Jones J.Jones J.Jones J.Boykir	A.Ro A.Ro A.Ro A.Ro A.Ro A.Ro	odgers E odgers J odgers E	Lacy Lacy Starks Lacy Lacy Lacy Lacy Lacy	J.Kuhn J.Kuhn	3rd TE	<u>4th '</u>	WR
9/8 at SF 9/15 Was 9/22 at Cin 10/6 Det 10/13 at Bal 10/20 Cle 10/27 at Min 11/4 Chi 11/10 Phi 11/17 at NYG	WR J.Nelson	R.Cobb J.Jones A.R.Cobb J.R.Cobb J.Boykin J.Jones A.J.Jones J.Jones J.Jones A.J.Jones	Finley .Quarless .Finley .Finley .Finley .Finley .Quarless .Quarless	D.Bakhtia	ri J.Sitto ri J.Sitto	on E.Dietricl	n-Smith n-Smith n-Smith n-Smith n-Smith n-Smith n-Smith n-Smith n-Smith n-Smith	T.Lang	D.Barclay	y y y y A.Quarless y y y	J.Jones J.Jones J.Jones J.Jones J.Boykir	A.Ro A.Ro A.Ro A.Ro A.Ro A.Ro A.Ro S.W S.To	odgers E	Lacy Lacy Starks Lacy Lacy Lacy Lacy Lacy Lacy Lacy Lacy	J.Kuhn	3rd TE	<u>4th '</u>	<u>WR</u>
9/8 at SF 9/15 Was 9/22 at Cin 10/6 Det 10/13 at Bal 10/20 Cle 10/27 at Min 11/4 Chi 11/10 Phi 11/17 at NYG 11/24 Min 11/28 at Det	WR J.Nelson	R.Cobb J.Jones A.Cobb J.Boykin J.Jones A.J.Jones J.Jones J.Jones J.Jones J.Jones J.Jones A.J.Jones A.J.Jones A.J.Jones J.Jones A.J.Jones A.J.J.Jones A.J.Jones A.J.Jones A.J.Jones A.J.Jones A.J.Jones A.J.Jon	Finley .Quarless .Finley .Finley .Finley .Finley .Cuarless .Quarless .Quarless	D.Bakhtia	ri J.Sitto ri J.Sitto	on E.Dietricl	n-Smith	T.Lang	D. Barcla D. Barcla D. Barcla D. Barcla D. Barcla D. Barcla D. Barcla D. Barcla M. Newhou M. Newhou D. Barcla	y y y A.Quarless y y y sise R.Taylor	J.Jones J.Jones J.Jones J.Jones J.Jones J.Boykir J.Boykir	A.Ro A.Ro A.Ro A.Ro A.Ro A.Ro S.W S.To S.To	odgers E odgers J odgers E olgers E olgers E	Lacy Lacy Starks Lacy Lacy Lacy Lacy Lacy Lacy Lacy Lacy	J.Kuhn J.Kuhn J.Kuhn	3rd TE	<u>4th '</u>	WR
9/8 at SF 9/15 Was 9/22 at Cin 10/6 Det 10/13 at Bal 10/20 Cle 10/27 at Min 11/14 Chi 11/10 Phi 11/17 at NYG 11/24 Min 11/28 at Det 12/8 Atl 12/15 at Dal	WR J.Nelson	R.Cobb J.Jones A.R.Cobb J.Boykin J.Jones A.J.Jones A.J.Jones J.Jones J.Jones J.Jones J.Jones J.Jones J.Jones J.Jones J.Jones J.Jones A.J.Jones J.Jones A.J.Jones J.Jones A.J.Jones J.Jones A.J.Jones	Finley .Quarless .Finley .Finley .Finley .Finley .Quarless .Quarless .Quarless .Quarless	D.Bakhtia D.Bakhtia D.Bakhtia D.Bakhtia D.Bakhtia D.Bakhtia S. D.Bakhtia D.Bakhtia D.Bakhtia D.Bakhtia D.Bakhtia D.Bakhtia D.Bakhtia D.Bakhtia D.Bakhtia	ri J.Sittiri J.S	on E.Dietrici	n-Smith	T.Lang	D. Barcla D. Barcla D. Barcla D. Barcla D. Barcla D. Barcla D. Barcla D. Barcla M. Newhou D. Barcla D. Barcla D. Barcla D. Barcla	y y y y A.Quarless y y sise sise R.Taylor y y y	J.Jones J.Jones J.Jones J.Jones J.Boykir J.Boykir J.Boykir	A.Ro A.Ro A.Ro A.Ro A.Ro A.Ro A.Ro S.To S.To M.Fi M.Fi M.Fi	odgers E odg	Lacy Lacy Starks Lacy Lacy Lacy Lacy Lacy Lacy Lacy Lacy	J.Kuhn J.Kuhn J.Kuhn J.Kuhn	3rd TE	<u>4th '</u>	<u>WR</u>
9/8 at SF 9/15 Was 9/22 at Cin 10/6 Det 10/13 at Bal 10/20 Cle 10/27 at Min 11/14 Chi 11/17 at NYG 11/24 Min 11/28 at Det 12/15 at Dal 12/22 Pit 12/29 at Cin	WR J.Nelson	R.Cobb J.Jones A.R.Cobb J.R.Cobb J.Boykin J.Jones A.J.Jones J.Jones J.Jones J.Jones J.Jones J.Jones J.Jones J.Jones J.Jones J.Jones A.J.Jones A.J.	Finley .Quarless .Finley .Finley .Finley .Finley .Quarless .Quarless .Quarless .Quarless .Quarless .Quarless .Quarless	D.Bakhtia	ri J.Sittri	on E.Dietrici	n-Smith	T.Lang	D. Barcla M. Barcla D. Barcla	y y y A.Quarless y y ise R.Taylor y y y	J.Jones J.Jones J.Jones J.Jones J.Boykir J.Boykir J.Boykir J.Boykir J.Boykir	A.R. A.R. A.R. A.R. A.R. A.R. A.R. A.R.	odgers E odgers J odgers E	Lacy Lacy Lacy Starks Lacy Lacy Lacy Lacy Lacy Lacy Lacy Lacy	J.Kuhn J.Kuhn J.Kuhn J.Kuhn J.Kuhn	3rd TE	<u>4th '</u>	WR
9/8 at SF 9/15 Was 9/22 at Cin 10/6 Det 10/13 at Bal 10/20 Cle 10/27 at Min 11/14 Chi 11/10 Phi 11/17 at NYG 11/24 Min 11/28 at Det 12/8 Atl 12/15 at Dal 12/22 Pit 12/29 at Chi 1/5 SF	WR J.Nelson	R.Cobb J.Jones A.R.Cobb J.R.Cobb J.Boykin J.Jones A.J.Jones J.Jones J.Jones J.Jones J.Jones J.Jones J.Jones J.Jones J.Jones J.Jones A.J.Jones A.J.	Finley .Quarless .Finley .Finley .Finley .Finley .Quarless .Quarless .Quarless .Quarless .Quarless .Quarless .Quarless	D.Bakhtia D.Bakhtia D.Bakhtia D.Bakhtia D.Bakhtia D.Bakhtia S.D.Bakhtia D.Bakhtia S.D.Bakhtia S.D.Bakhtia S.D.Bakhtia S.D.Bakhtia S.D.Bakhtia D.Bakhtia D.Bakhtia D.Bakhtia D.Bakhtia	ri J.Sittri	on E.Dietrici	n-Smith	T.Lang	D. Barcla M. Barcla D. Barcla	y y y A.Quarless y y ise R.Taylor y y y	J.Jones J.Jones J.Jones J.Jones J.Boykir J.Boykir J.Boykir	A.R. A.R. A.R. A.R. A.R. A.R. A.R. A.R.	odgers E odgers J odgers E odg	Lacy Lacy Lacy Starks Lacy Lacy Lacy Lacy Lacy Lacy Lacy Lacy	J.Kuhn J.Kuhn J.Kuhn J.Kuhn J.Kuhn	3rd TE	4th '	WR
9/8 at SF 9/15 Was 9/22 at Cin 10/6 Det 10/13 at Bal 10/20 Cle 10/27 at Min 11/4 Chi 11/17 at NYG 11/24 Min 11/28 at Dat 12/15 at Dal 12/22 Pit 12/29 at Chi 1/5 SF	WR J.Nelson	R.Cobb J.Jones A.R.Cobb J.Boykin J.Jones J.Jones J.Jones A.J.Jones J.Jones A.J.Jones A	Finley .Quarless .Finley .Finley .Finley .Guarless .Quarless	D.Bakhtia	ri J.Sittiri J.S	on E.Dietrici	n-Smith n-Smit	T.Lang	D. Barcla D. Barcla D. Barcla D. Barcla D. Barcla D. Barcla D. Barcla M. Newhou M. Newhou D. Barcla D. Barcla D. Barcla D. Barcla D. Barcla D. Barcla	A.Quarless  A.Quar	J.Jones J.Jones J.Jones J.Jones J.Boykir J.Boykir J.Boykir J.Boykir J.Boykir J.Boykir J.Boykir LCB	A.R. A.R. A.R. A.R. A.R. A.R. A.R. A.R.	odgers E allace E olzien E olzien E olynn E odgers E odgers E	Lacy Lacy Starks Lacy Lacy Lacy Lacy Lacy Lacy Lacy Lacy	J.Kuhn J.Kuhn J.Kuhn J.Kuhn J.Kuhn	FS	3rc	
9/8 at SF 9/15 Was 9/22 at Cin 10/6 Det 10/13 at Bal 10/20 Cle 10/27 at Min 11/14 Chi 11/17 at NYG 11/24 Min 11/28 at Det 12/15 at Dal 12/22 Pit 12/29 at Chi 11/5 SF  DEFENSIVE STA  9/8 at SF 9/15 Was	J.Nelson	R.Cobb J.Jones A.R.Cobb J.Boykin J.Jones A.J.Jones J.Jones J.Jones A.J.Jones	Finley . Quarless . Finley . Finley . Finley . Finley . Quarless	D.Bakhtia	ri J.Sittiri	on E.Dietrici	n-Smith	T.Lang	D. Barcla D. Barcla	A.Quarless	J.Jones J.Jones J.Jones J.Jones J.Boykir J.Boykir J.Boykir J.Boykir J.Boykir J.Boykir J.Boykir T.Willi	A.R.R.A.R.R.A.R.R.A.R.R.A.R.R.R.A.R	odgers E odgers S odgers E S odgers E S odgers E  RCB S.Shield S.Shield	Lacy Lacy Lacy Lacy Lacy Lacy Lacy Lacy	J.Kuhn J.Kuhn J.Kuhn J.Kuhn J.Kuhn J.Kuhn	FS M.Jennin M.Jennin	3rc gs gs	
9/8 at SF 9/15 Was 9/22 at Cin 10/6 Det 10/13 at Bal 10/20 Cle 10/27 at Min 11/14 Chi 11/17 at NYG 11/24 Min 11/28 at Det 12/8 Atl 12/15 at Dal 12/22 Pit 12/29 at Chi 1/5 SF  DEFENSIVE STA  9/8 at SF 9/15 Was 9/22 at Cin 10/6 Det	WR J.Nelson	R.Cobb J.Jones A.R.Cobb J.Boykin J.Boykin A.J.Jones A.J.Jones J.Jones A.J.Jones A.J.Jo	Finley .Quarless .Finley .Finley .Finley .Guarless .Quarless	D.Bakhtia D.Bakhtia D.Bakhtia D.Bakhtia D.Bakhtia D.Bakhtia D.Bakhtia S.D.Bakhtia S.D.Bakhtia S.D.Bakhtia D.Bakhtia D.Bakhtia D.Bakhtia D.Bakhtia D.Bakhtia D.Bakhtia D.Bakhtia S.D.Bakhtia S.D.Bakhtia S.D.Bakhtia S.D.Bakhtia	ri J.Sittiri J.S	on E.Dietrici	n-Smith n-Smit	T.Lang T.	D. Barcla D. Barcla D. Barcla D. Barcla D. Barcla D. Barcla D. Barcla D. Barcla M. Newhou M. Newhou D. Barcla D. Barcla	A.Quarless	J.Jones J.Jones J.Jones J.Jones J.Jones J.Boykir J.Boykir J.Boykir J.Boykir J.Boykir J.Boykir T.Willi T.Willi T.Willi	A.Rr.	odgers E olgers E olg	Lacy Lacy Lacy Lacy Lacy Lacy Lacy Lacy	J.Kuhn J.Kuhn J.Kuhn J.Kuhn J.Kuhn J.Kuhn J.Kuhn	<b>FS</b> M.Jennin	3rc gs gs gs	
9/8 at SF 9/15 Was 9/22 at Cin 10/6 Det 10/13 at Bal 10/20 Cle 10/27 at Min 11/14 Chi 11/17 at NYG 11/24 Min 11/28 at Det 12/28 Atl 12/15 at Dal 12/22 pit 12/29 at Chi 1/5 SF  DEFENSIVE STA  9/8 at SF 9/15 Was 9/22 at Cin	J.Nelson	R.Cobb J.Jones A.R.Cobb J.Boykin J.Jones A.J.Jones A.J.J	Finley .Quarless .Finley .Finley .Finley .Finley .Quarless	D.Bakhtia	ri J.Sittiri J.S	on E.Dietrici	n-Smith n-Smit	T.Lang	D. Barcla D. Barcla D. Barcla D. Barcla D. Barcla D. Barcla D. Barcla D. Barcla M. Newhou M. Newhou D. Barcla D. Barcla	A.Quarless	J.Jones J.Jones J.Jones J.Jones J.Boykir J.Boykir J.Boykir J.Boykir J.Boykir J.Boykir T.Willi T.Willi	A.R. A.R. A.R. A.R. A.R. A.R. A.R. A.R.	odgers E odgers S odgers E Shield S.Shield	Lacy Lacy Lacy Lacy Lacy Lacy Lacy Lacy	J.Kuhn J.Kuhn J.Kuhn J.Kuhn J.Kuhn J.Kuhn	FS M.Jennin M.Jennin M.Jennin	3rc gs gs gs gs gs	
9/8 at SF 9/15 Was 9/22 at Cin 10/6 Det 10/13 at Bal 10/20 Cle 10/27 at Min 11/14 Chi 11/17 at NYG 11/24 Min 11/28 at Det 12/28 Atl 12/15 at Dal 12/22 Pit 12/29 at Chi 1/5 SF  DEFENSIVE STA  9/8 at SF 9/15 Was 9/22 at Cin 10/6 Det 10/13 at Bal 10/20 Cle 10/27 at Min	WR J.Nelson	R.Cobb J.Jones A.R.Cobb J.Boykin J.Jones A.J.Jones J.Jones J.Jones A.J.Jones A.R.Cobb A.R.Pickett R.Pickett R.Picket	Finley .Quarless .Finley .Finley .Finley .Finley .Guarless .Quarless	D.Bakhtia	ri J.Sittiri J.S	on E.Dietrich E.Dietrich on E.	n-Smith n-Smit	T.Lang T.	D. Barclay	A.Quarless	J.Jones J.Jones J.Jones J.Jones J.Jones J.Boykir J.Boykir J.Boykir J.Boykir J.Boykir J.Hoykir	A.R.R.R.A.R.R.A.R.R.A.R.R.A.R.R.A.R.R.A.R.R.A.R.R.R.A.R.R.A.R.R.R.A.R.R.R.R.A.R	odgers E odgers S odgers E odg	Lacy Lacy Lacy Lacy Lacy Lacy Lacy Lacy	J.Kuhn	FS M.Jennin M.Jennin M.Jennin M.Jennin M.Jennin M.Jennin M.Jennin	3rc gs gs gs gs gs gs	
9/8 at SF 9/15 Was 9/22 at Cin 10/6 Det 10/13 at Bal 10/20 Cle 10/27 at Min 11/14 Phi 11/17 at NYG 11/24 Min 11/28 at Det 12/8 Atl 12/15 at Dal 12/22 Pit 12/29 at Chi 1/5 SF  DEFENSIVE STA  9/8 at SF 9/15 Was 9/22 at Cin 10/6 Det 10/13 at Bal 10/20 Cle	WR J.Nelson	R.Cobb J.Jones A.R.Cobb J.Boykin J.Boykin A.J.Jones J.Jones J.Jones A.J.Jones A.J.Jone	Finley .Quarless .Finley .Finley .Finley .Finley .Guarless .Quarless	D.Bakhtia D.Bakhtia D.Bakhtia D.Bakhtia D.Bakhtia D.Bakhtia D.Bakhtia S.D.Bakhtia	ri J.Sittiri J.S	on E.Dietricl	n-Smith n-Smit	T.Lang T.	D. Barclay M. Newhou M. Newhou D. Barclay D.	A. Quarless  B. S. S. S. S. S. M. Hyde  B. D. House  A. D. House  A. D. House  A. C. Hayward	J.Jones J.Jones J.Jones J.Jones J.Jones J.Boykir J.Boykir J.Boykir J.Boykir J.Boykir J.Boykir J.Boykir J.Willi T.Willi	A.R. A.R. A.R. A.R. A.R. A.R. A.R. A.R.	odgers E olgers E olg	Lacy Lacy Lacy Lacy Lacy Lacy Lacy Lacy	J.Kuhn	FS M.Jennin M.Jennin M.Jennin M.Jennin M.Jennin M.Jennin M.Jennin	3rc gs gs gs gs gs gs gs	
9/8 at SF 9/15 Was 9/22 at Cin 10/6 Det 10/13 at Bal 10/20 Cle 10/27 at Min 11/14 Chi 11/17 at NYG 11/24 Min 11/28 at Det 12/8 At Dal 12/22 Pit 12/29 at Chi 17/5 SF  DEFENSIVE STA  9/8 at SF 9/15 Was 9/22 at Cin 10/6 Det 10/13 at Bal 10/20 Cle 10/27 at Min 11/10 Phi 11/17 at NYG 11/24 Min	WR J.Nelson	R.Cobb J.Jones A.R.Cobb J.Boykin J.Boykin J.Jones A.J.Jones A.J.Jo	Finley .Quarless .Finley .Finley .Finley .Finley .Quarless	D.Bakhtia M.Nee M.Nee M.Ne M.Ne M.Ne M.Ne M.Ne M.	ri J.Sittiri J.S	on E.Dietrich E.Dietrich on E.	n-Smith n-Smit	T.Lang T.	D. Barclay M. Newhou D. Barclay D	A.Quarless  A.Quar	J.Jones J.Jones J.Jones J.Jones J.Jones J.Boykir J.Boykir J.Boykir J.Boykir J.Boykir J.Boykir J.Willi T.Willi	A.R.R.A.R.R.A.R.R.A.R.R.A.R.R.A.R.R.R.A.R.R.R.A.R.R.R.A.R.R.R.R.A.R.R.R.A.R.R.R.A.R.R.R.A.R	odgers E Odg	Lacy Lacy Lacy Lacy Lacy Lacy Lacy Lacy	J.Kuhn	FS M.Jennin M.Jennin M.Jennin M.Jennin M.Jennin M.Jennin M.Jennin M.Jennin M.Jennin	3rc 9s 9s 9s 9s 9s 9s 9s 9s 9s	
9/8 at SF 9/15 Was 9/22 at Cin 10/6 Det 10/13 at Bal 10/20 Cle 10/27 at Min 11/4 Chi 11/10 Phi 11/17 at NYG 11/24 Min 11/28 at Det 12/8 Atl 12/15 at Dal 12/22 Pit 12/29 at Chi 11/5 SF  DEFENSIVE STA  9/8 at SF 9/15 Was 9/15 Was 9/15 Was 10/6 Det 10/13 at Bal 10/20 Cle 10/13 at Bal 10/20 Cle 10/14 Atl 11/14 Chi 11/17 atl 11/17 atl 11/17 atl 11/18 atl 10/28 atl 10/28 atl 10/28 atl 10/29 Atl 11/24 Min 11/28 atl 11/28 atl 10/20 Cle 10/13 atl 10/20 Cle 10/27 atl 10/2	WR J.Nelson	R.Cobb J.Jones A.R.Cobb J.Boykin J.Jones J.Jones J.Jones J.Jones A.J.Jones A	Finley .Quarless .Finley .Finley .Finley .Finley .Finley .Quarless	D.Bakhtia	ri J.Sittri	on E.Dietrich E.Dietrich on E.	n-Smith n-Smit	T.Lang T.	D. Barclay	A.Quarless	J.Jones J.Jones J.Jones J.Jones J.Jones J.Boykir J.Boykir J.Boykir J.Boykir J.Boykir J.Boykir J.Willi T.Willi	A.R.R.R.A.R.R.R.A.R.R.A.R.R.A.R.R.R.A.R	odgers E Odg	Lacy Lacy Lacy Lacy Lacy Lacy Lacy Lacy	J.Kuhn	FS M.Jennin M.Jennin M.Jennin M.Jennin M.Jennin M.Jennin M.Jennin M.Jennin M.Jennin M.Jennin	3rc gs gs gs gs gs gs gs gs gs	
9/8 at SF 9/15 Was 9/22 at Cin 10/6 Det 10/13 at Bal 10/20 Cle 10/27 at Min 11/17 at NYG 11/24 Min 11/28 at Det 12/29 at Chi 11/5 SF  DEFENSIVE STA  9/8 at SF 9/15 Was 9/22 at Cin 10/6 at Bal 10/20 Cle 10/27 at Min 11/4 Chi 11/10 Phi 11/17 at NYG 11/24 Min 11/28 at Det 10/27 at Min 11/24 Min 11/27 at Min 11/28 at Det 10/27 at Min 11/24 Min 11/27 at NYG 11/24 Min 11/28 at Det	WR J.Nelson	R.Cobb J.Jones A.R.Cobb J.Boykin J.Jones A.J.Jones J.Jones J.Jones A.J.Jones	Finley .Quarless .Finley .Finley .Finley .Finley .Guarless .Quarless .Quarle	D.Bakhtia	ri J.Sittri	on E.Dietrich E.Dietrich on E.	n-Smith 1-Smith 1-Smit	T.Lang T.	D. Barclay	A.Quarless	J.Jones J.Jones J.Jones J.Jones J.Jones J.Boykir J.Boykir J.Boykir J.Boykir J.Boykir J.Willi T.Willi	A.R. A.R. A.R. A.R. A.R. A.R. A.R. A.R.	odgers E odg	Lacy Lacy Lacy Lacy Lacy Lacy Lacy Lacy	J.Kuhn	FS M.Jennin M.Jennin M.Jennin M.Jennin M.Jennin M.Jennin M.Jennin M.Jennin M.Jennin M.Jennin	3rc gs gs gs gs gs gs gs gs gs	
9/8 at SF 9/15 Was 9/22 at Cin 10/6 Det 10/13 at Bal 10/20 Cle 10/27 at Min 11/4 Chi 11/17 at NYG 11/24 Min 11/28 at Det 12/8 Atl 12/15 at Dal 12/22 Pit 12/29 at Chi 1/5 SF  DEFENSIVE STA  9/8 at SF 9/15 Was 9/22 at Cin 10/6 Det 10/13 at Bal 10/20 Cle 10/27 at Min 11/4 Chi 11/10 Phi 11/17 at NYG 11/24 Min 11/14 Chi 11/10 Phi 11/17 at NYG 11/24 Min 11/17 at NYG 11/24 Min 11/18 at Det 12/8 Atl 12/15 at Dal	WR J.Nelson	R.Cobb J.Jones A.R.Cobb J.Boykin J.Boykin A.J.Jones J.Jones J.Jones J.Jones A.J.Jones	Finley .Quarless .Finley .Finley .Finley .Finley .Guarless .Quarless .Quarle	D.Bakhtia M.Nee M.Nee M.Nee M.Ne M.Ne M.Ne M.Ne M	ri J.Sittiri J.S	on E.Dietricl on	n-Smith n-Smit	T.Lang T.	D. Barclay M. Newhou M. Newhou M. Newhou D. Barclay D.	A.Quarless  A.Quar	J.Jones J.Jones J.Jones J.Jones J.Jones J.Boykir J.Boykir J.Boykir J.Boykir J.Boykir J.Boykir J.Boykir J.Willi T.Willi	A.R.R.A.R.R.A.R.R.A.R.R.A.R.R.A.R.R.R.A.R.R.R.A.R.R.R.A.R.R.R.R.A.R.R.R.A.R.R.R.A.R.R.R.A.R.R.R.A.R.R.R.A.R.R.R.A.R	odgers E olgers E olg	Lacy Lacy Lacy Lacy Lacy Lacy Lacy Lacy	J.Kuhn J.	FS M.Jennin M.Jennin M.Jennin M.Jennin M.Jennin M.Jennin M.Jennin M.Jennin M.Jennin M.Jennin	3rc 9s 9s 9s 9s 9s 9s 9s 9s 9s 9s 9s 9s	

RUSHI	<u>NG</u>	E.Lacy J.Franklin									:	J.S	tarks	;			A.R	odge	ers			J.K	uhn			:	R.C	obb		
		No	Yds	Avg	Lg	TD :	No	<u>Yds</u>	Avg	Lg	<u>TD</u> :	<u>No</u>	<u>Yds</u>	Avg	Lg			<u>Yds</u>	Avg	Lg	TD:	No	<u>Yds</u>	Avg	Lg	<u>TD</u> :	No	Yds /	Avg L	g TD
9/8 at	SF	14	41	2.9	7	1	0	0	0.0	0	0 :	0	0	0.0	0	0 :	2	13	6.5	7	0	1	3	3.0	3	0 :	2	6	3.0	3 0
9/15	Was	: 1	10	10.0	10	0 :	0	0	0.0	0	0:	20	132	6.6	32t	1:	3	-3	-1.0	-1	0	0	0	0.0	0	0:	0	0	0.0	0 0
9/22 at	Cin		(Ir	nactive	:)		13	103	7.9	51	1 :	14	55	3.9	13	0 :	3	24	8.0	18	0		(In	active)		:	0	0	0.0	0 0
10/6	Det	23	99	4.3	13	0	3	1	0.3	3	0 :		(	Inactiv	e)	:	5	8	1.6	6	0	0	0	0.0	0	0:	2	72 3	36.0 6	37 0
10/13 at	Bal	23	120	5.2	37	0	1	-3	-3.0	-3	0:		(	Inactiv	e)	:	5	21	4.2	12	0	1	2	2.0	2	0 :	0	0	0.0	0 0
10/20	Cle	22	82	3.7	13	1	2	6	3.0	4	0 :		(	Inactiv	e)	:	4	12	3.0	5	0	1	4	4.0	4	0 :	(Inju	red Res	serve -	DFR)
10/27 at	Min	29	94	3.2	17	1 :	0	0	0.0	0	0:	7	57	8.1	25t	1 :	6	31	5.2	14	0	0	0	0.0	0	0:	(Inju	red Res	serve -	DFR)
11/4	Chi	22	150	6.8	56	1	0	0	0.0	0	0 :	6	40	6.7	32t	1 :	1	9	9.0	9	0	0	0	0.0	0	0 :	(Inju	red Res	serve -	DFR)
11/10	Phi	24	73	3.0	11	0 :	0	0	0.0	0	0:	4	5	1.3	3	0 :		(	Inactiv	e)		1	2	2.0	2	0:	(Inju	red Res	serve -	DFR)
11/17 at	NYG	i 14	27	1.9	5	1 :	0	0	0.0	0	0:	2	-1	-0.5	0	0 :		(	Inactiv	e)		1	12	12.0	12	0 :	(Inju	red Res	serve -	DFR)
11/24	Min	25	110	4.4	17	1:	0	0	0.0	0	0:	3	37	12.3	34	0:		Ì	Inactiv	e)		0	0	0.0	0	0:	(Inju	red Res	serve -	DFR)
11/28 at	Det	10	16	1.6	4	0		(Injure	d Rese	rve)	:	2	2	1.0	1	0 :		Ì	Inactiv	e)		1	2	2.0	2	0 :	(Inju	red Res	serve -	DFR)
12/8	Atl	20	65	3.3	11	1		(Injure	d Rese	rve)	:	7	19	2.7	5	0:		(	Inactiv	e)		0	0	0.0	0	0:	(Inju	red Res	serve -	DFR)
12/15 at	Dal	21	141	6.7	60	1 :		(Injure	d Rese	rve)	:	3	12	4.0	5	0 :		Ì	Inactiv	e)		0	0	0.0	0	0:	(Inju	red Res	serve -	DFR)
12/22	Pit	15	84	5.6	14t	2		(Injure	d Rese	rve)	:	10	47	4.7	9	0		(	Inactiv	e)		3	12	4.0	9	1 :	(Inju	red Res	serve -	DFR)
12/29 at	Chi	21	66	3.1	17	1 :		(Injure	d Rese	rve)	;	11	88	8.0	41	0 :	1	5	5.0	5	0	1	1	1.0	1	0 :	0	0	0.0	0 0
SEASON		284	1178	4.1	60	11 :	19	107	5.6	51	1:	89	493	5.5	41	3 :	30	120	4.0	18	0	10	38	3.8	12	1 :	4	78 1	19.5 6	7 0
CAREER		284	1178	4.1	60	11	19	107	5.6	51	1 :	322	1427	4.4	41	5	333	1562	4.7	35	18	165	506	3.1	18	12	16	215 1	13.4 6	7 0
1/5	SF	21	81	3.9	8	0		(Injure	d Rese	rve)	:	5	29	5.8	10	0 :	2	11	5.5	9	0	2	2	1.0	1t	1:	1	1	1.0	1 0

ADDITIONAL REGULAR-SEASON RUSHING: S.Tolzien 1-19 vs. Phi (Nov. 10), 2-11 at NYG (Nov. 17), 2-25-1 vs. Min (Nov. 24); M.Jennings 1-6 at NYG (Nov. 17); M.Flynn 4-24 vs. Min (Nov. 24), 2-4 at Det (Nov. 28), 6-28 vs. Atl (Dec. 8), 3--3 at Dal (Dec. 15), 2-8 vs. Pit (Dec. 22)

<b>PASSING</b>	A.R	odgers								ı	S.W	allace							
	<u>Att</u>	Com	<u>Pct</u>	Yds	Sk/Yd	TD	<u>Lg</u>	<u>Int</u>	Rtng	Т	<u>Att</u>	Com	Pct	<u>Yds</u>	Sk/Yd	TD	<u>Lg</u>	<u>Int</u>	Rtng
9/8 at SF	37	21	56.8	333	2/11	3	38	1	102.6	Т				(	(Did Not Play)	)			
9/15 Was	42	34	81.0	480	4/39	4	57	0	146.0	Т				(	(Did Not Play)	)			
9/22 at Cin	43	26	60.5	244	4/27	1	30	2	64.5	Т				(	(Did Not Play)	)			
10/6 Det	30	20	66.7	274	1/5	1	83t	0	106.8	Т				(	(Did Not Play)	)			
10/13 at Bal	32	17	53.1	315	3/17	1	64t	1	84.8	Т				(	(Did Not Play)	)			
10/20 Cle	36	25	69.4	260	1/7	3	39	0	117.8	Т				(	(Did Not Play)	)			
10/27 at Min	29	24	82.8	285	2/3	2	76t	0	130.6	Т					(Did Not Play)	)			
11/4 Chi	2	1	50.0	27	1/3	0	27	0	95.8	Т	19	11	57.9	114	4/25	0	17	1	53.4
11/10 Phi				(1	nactive)					Т	5	5	100.0	25	0/0	0	13	0	87.5
11/17 at NY0	ì			(1	nactive)					Т					njured Reserv				
11/24 Min				(1	nactive)					Т				(lı	njured Reserv	re)			
11/28 at Det				(1	nactive)					Т					njured Reserv				
12/8 Atl				(1	nactive)					Т					njured Reserv				
12/15 at Dal				(1	nactive)					Т					njured Reserv				
12/22 Pit					nactive)					Т					njured Reserv				
12/29 at Chi	39	25	64.1	318	3/5	2	48t	2	85.2					(lı	njured Reserv	re)			
SEASON	290	193	66.6	2536	21/117	17	83t	6	104.9	Г	24	16	66.7	139	4/25	0	17	1	64.4
CAREER	2955	1945	65.8	24197	232/1429	188	93t	52	104.9		788	468	59.4	4947	59/339	31	90t	19	80.8
1/5 SF	26	17	65.4	177	4/20	1	26	0	97.8	Т				(1)	niured Reserv	re)			

<u>PASSING</u>	S.To	Izien								M.FI	lynn							
	<u>Att</u>	<u>Com</u>	Pct	Yds	Sk/Yd	TD	Lg	<u>Int</u>	Rtng	<u>Att</u>	Com	Pct	<u>Yds</u>	Sk/Yd	<u>TD</u>	Lg	<u>Int</u>	Rtng
9/8 at SF				(P	ractice Squ	ad)								(Not With Te	am)			
9/15 Was				(P	ractice Squ	ad)								(Not With Te	am)			
9/22 at Cin				(P	ractice Squ	ad)								Not With Te	am)			
10/6 Det				(P	ractice Squ	ad)								Not With Te	am)			
10/13 at Bal				ÌΡ	ractice Squ	ad)								Not With Te	am)			
10/20 Cle				ÌΡ	ractice Squ	ad)								Not With Te	am)			
10/27 at Min				(P	ractice Squ	ad)								Not With Te	am)			
11/4 Chi				ÌΡ	ractice Squ	ad)								Not With Te	am)			
11/10 Phi	39	24	61.5	280`	1/8	´ 1	36	2	70.5					Not With Te	am)			
11/17 at NYG	34	24	70.6	339	0/0	0	52	3	65.7					(Did Not Pl	ay)			
11/24 Min	17	7	41.2	98	2/18	0	34	0	60.4	36	21	58.3	218	` 0/0	´´ 1	34	0	85.2
11/28 at Det				(	Did Not Play	/)				20	10	50.0	139	7/37	0	56	1	51.9
12/8 Atl				į	Did Not Play	v)				32	24	75.0	258	5/36	1	46	1	95.6
12/15 at Dal				ì	Did Not Play	v)				39	26	66.7	299	2/16	4	39	1	113.1
12/22 Pit				ì	Did Not Play	v)				39	21	53.8	232	3/13	1	31	1	69.6
12/29 at Chi				į (	Did Not Play	<b>/</b> )								(Did Not Pl	ay)			
SEASON	90	55	61.1	717	3/26	1	52	5	66.8	166	102	61.4	1146	17/102	7	56	4	86.1
CAREER	90	55	61.1	717	3/26	1	52	5	66.8	341	211	61.9	2475	37/197	17	80t	10	88.3
1/5 SF					(Inactive)									(Did Not Pl	ay)			

RECEIV	<b>VING</b>	R.Cobb	)		J.Fii	nley		: J.J	ones			: J.N	lelso	n		: J.	Boyki	n		: A.C	uarless		
		No Yds	Avg L	<u>TD</u>	No '	Yds Avg	Lg TD	: <u>No</u>	<u>Yds</u>	Avg I	_g TD	<u> </u>	<u>Yds</u>	Avg	Lg	TD: N	<u>o Ýds</u>	Avg	Lg ]	TD : No	Yds Av	<u>Lg</u>	TD
9/8 at	SF	7 108			5	56 11.2	13 1	: 0	0	0.0	0 0		130	18.6	37		0 0	0.0	0	0 : 0	0 0.0		0
9/15	Was	9 128	14.2 35			65 10.8	27 1	: 11	178		57 0		66	22.0	37	- •	0 0	0.0	0	0:1	7 7.		0
9/22 at	Cin	5 54	10.8 2			0 0.0	0 0	: 4	34		13 1		93	11.6	30	٠.	0 0	0.0	0	0 : 3	21 7.		0
10/6	Det	4 35	8.8 2		6	32 5.3	10 0	: 4	127	31.8 8			82	16.4	31	0 :	0 0	0.0	0	0:0	0 0.		0
10/13 at	Bal	4 53			3	75 25.0	52 0	1	10		10 (		113	28.3	64t	1	1 43	43.0	43	0 : 0	0 0.0		0
10/20	Cle		Reserve -		5	72 14.4	26 1	:		Inactive)		: 5	42	8.4	17		8 103	12.9	39	1: 0	0 0.0		0
10/27 at	Min	( )	Reserve -	, ,		(Inactive		: ,		Inactive)	17 (	. : 7	123	17.6	76t	•	5 89 1 15		27	0 : 2 0 : 5	13 6.		0
11/4 11/10	Chi Phi		Reserve - Reserve -			Inactive) Injured Rese		1 4	17 44		17 ( 13 (		67 56	16.8 9.3	27 30		1 15 8 112	15.0 14.0	15 36	0 : 5 0 : 1	34 6.8 8 8.9		0
11/10 11/17 at	NYG		Reserve -			Injured Rese		: 2	55		45 (			14.6	29		6 91		52	0 : 2	18 9.0		0
11/24	Min		Reserve -		,	Injured Rese	,	: 7	80		28 (		58	14.5	34		5 60		34	1 : 2	22 11.0		0
11/28 at	Det		Reserve -			Injured Rese		: 3	79		56 C		14	7.0	9		0 0	0.0	0	0: 1	7 7.0		0
12/8	Atl		Reserve -			Injured Rese		: 4	19	4.8	8 0		85	21.3	46		2 23	11.5		0: 6	66 11.0		1
12/15 at	Dal		Reserve -			Injured Rese		3	49		39 1		61	12.2	21		6 83		27	0: 6	66 11.0		1
12/22	Pit		Reserve -			Injured Rese		: 9	84		21 (		46	15.3	31		5 54	10.8		1: 1	19 19.0		Ó
12/29 at	Chi	2 55	27.5 48	t 2	. (	Injured Rese	rve)	: 6	41	6.8	12 (	10	161	16.1	34	0 :	2 8	4.0	5	0 : 2	31 15.	5 22	0
SEASON		31 433				300 12.0		<b>∶</b> 59		13.8 8		85	1314	15.5	76t	8 : 4		13.9		3 : 32	312 9.8	3 22	2
CAREER		136 1762				785 12.5							4590			36 : 5		13.1		3:56	586 10.		3
1/5	SF	2 51	25.5 2	6 0	. (	Injured Rese	rve)	: 2	20	10.0	11 (	): /	62	8.9	19	1:	0 0	0.0	0	0 : 1	8 8.0	8 (	0
DE0511								٠				٠				٠.				٠			
RECEI	VING		A	- TD		aylor Valo Avar I	~ TD	•	Bostic		~ TF	•	acy	A	١	•	Frank		۱		Starks	I T	ъ.
9/8 at	SF	No Yds 0 0	Avg Lo	<b>g <u>TD</u> :</b> 0 0	0 <u>NO</u>	Yds Avg 1	0 0	: <u>NO</u>		Avg l	<u>-g 11</u>	<u>ואס: ע</u> 1	<u>¥as</u> 31	31.0	10 31		<b>Yds</b> 0	0.0	<u>Lg</u>	0: 1	Yds Avg 8 8.0		<u>D</u> 0
9/0 at	Was	0 0		0 0	0	0 0.0	0 0	: 0	0	nactive) 0.0	0 0	•	0	0.0	0		0 0	0.0	0	0: 1	36 9.0		0
9/22 at	Cin	1 8		8 0	2	11 5.5	8 0	: 0	0	0.0	0 0			nactive			3 23	7.7	10	0: 0	0 0.0		0
10/6	Det		ith Team)	0 0	0	0 0.0	0 0	: "		nactive)	0 (	' i 1	-2	-2.0	, -2	•	0 0	0.0	0	0:	(Inactiv		U
10/13 at	Bal		ith Team)		Ö	0 0.0	0 0	: 0	0,	0.0	0 0		5	5.0	5		1 7	7.0	7	0:	(Inacti		
10/20	Cle		ith Team)			(Inactive		: 0	Ö	0.0	0 0	•	26	5.2	7	•	0 0	0.0	0	0:	(Inacti	,	
10/27 at	Min		ith Team)			(Inactive	:	: 0	0	0.0	0 0		18	4.5	9	0 :	0 0	0.0	0	0: 0	0.0		0
11/4	Chi	(Not W	ith Team)		0	0.0	0 0	: 0	0	0.0	0 0	) ; 0	0	0.0	0	0 :	0 0	0.0	0	0: 0	0 0.0	0	0
11/10	Phi		ith Team)	;	1	4 4.0	4 0	: 3	42		22t 1		11	5.5	13		0 0	0.0	0	0: 1	9 9.0		0
11/17 at	NYG		ith Team)		0	0 0.0	0 0	: 1	26		26 (		21	10.5	16		0 0	0.0	0	0: 0	0 0.0		0
11/24	Min		ith Team)		0	0 0.0	0 0	: 1	24		24 (		48	8.0	16	• :	00	0.0	0	0: 1	-5 -5.0		0
11/28 at	Det		ith Team)		1 2	8 8.0	8 0 7 0	: ,		nactive)	10 0	: 2 ): 3	23	11.5	20	0 :		ed Rese		: 0	0 0.0		0
12/8 12/15 at	Atl Dal		ith Team) ith Team)		0	7 3.5 0 0.0	0 0	: 2	28 0	14.0 0.0	19 ( 0 (		25 30	8.3 7.5	16 34	0:		ed Rese ed Rese		: 1	0 0.0 11 11.0		0 1
12/13 at	Pit		ith Team)		0	0 0.0	0 0	: "		ed Reser		': <sup>7</sup>	6	3.0	5	0:		ed Rese	,	: 1	23 23.0		0
12/29 at	Chi		ith Team)		Ö	0 0.0	0 0	:		ed Reser		: 2	15	7.5	8	0 :		ed Rese		1	7 7.0		0
SEASON	• • • • • • • • • • • • • • • • • • • •	1 8		В 0	6	30 5.0	8 0	. 7		17.1				7.3	34		4 30	7.5		0 10	89 8.9		1
CAREER		1 8		B 0				: 7	120	17.1	26 1	: 35	257	7.3	34	0	4 30	7.5		0 : 45	351 7.8		1
1/5	SF	(Not W	ith Team)		0	0.0	0 0		(Injure	ed Reser	ve)	: 2	7	3.5	4	0	(Injur	ed Rese	rve)	. 1	13 13.0	13	0
								_															
RECEI\	/ING				M.W				Harpe			:								:			
		No Yds		I TD		Yds Avg I		: <u>No</u>		Avg I		<u>)</u> :				:				:			
9/8 at	SF	0 0		0 0		Practice Squa		:		ith Tean		:				:				:			
9/15 9/22 at	Was Cin	0 0		0 0		Practice Squa Practice Squa				ith Tean						:				•			
10/6	Det	0 0	nactive) 0.0	0 0		Practice Squa		:	•	/ith Tean /ith Tean	,	:				:				:			
10/0 10/13 at	Bal	2 9		3 0		Practice Squa		:		ith Tean		:				:				:			
10/20	Cle	1 8		3 0	1	9 9.0	9 0	: 0		0.0	′ <u>-</u>	o:				÷				÷			
10/27 at	Min	1 7		7 0	5		15 0	: 0		0.0		o :				:				:			
11/4	Chi	0 0	0.0		1	8 8.0	8 0	:	(1	nactive)		:				:				:			
11/10	Phi	2 10	5.0	6 0	1	9 9.0	9 0	:	(Ì	nactive)		:				:				:			
11/17 at	NYG	3 11		3 0		(Did Not Play	y)	:	(I	nactive)		:				:				:			
11/24	Min	2 29			0	0.0	0 0	:		nactive)		÷				:				:			
11/28 at	Det	1 8	8.0		. 0	0 0.0	0 0	:		nactive)		:				:				:			
12/8	Atl	0 0	0.0		1	5 5.0	5 0	: ^		nactive)	0	<u>.</u> :				:				÷			
12/15 at 12/22	Dal Pit	1 -1 0 0	-1.0 - 0.0 (	1 0		(Injured Rese (Injured Rese		: 0	0	0.0 0.0		0 : 0 :				:				:			
12/22 at	Chi	0 0	0.0			(Injured Rese		: "		nactive)	0	<b>`</b> :				:				:			
SEASON	U/11	13 81	6.2 20		9	66 7.3		: 0		0.0	0 (	o :								:			_
CAREER		72 493	6.8 32	2 8	9	66 7.3	15 0		0	0.0		0 :				<u>:</u>				<u>:</u>			
1/5	SF	2 16	8.0	8 0		(Injured Rese	erve)	:	(I	nactive)		:				:				:			

Blic	HING	Elas	,						:	J.Starl	<b>/</b> C					:	Λ :	Rodg	orc					_
nus	<u> </u>	E.Lac <sub>t</sub> First H			Secon	d Ha	If/O	т	:	<b>J.ວ</b> ເສກ First H			Seco	nd H	alf/OT			noug st Ha			Secoi	nd Ha	If/OT	
		No Yds Av	g <u>Lg</u>	TD No	o Yds	<u>Avg</u>	<u>Lg</u>	TD	: <u>No</u> Y	ds Avg	<u>Lg</u>	TD	No Yds	Avg	Lg		<u>Yds</u>	Avg	<u>Lg</u>	TD N	lo Yds	Avg	Lg T	
9/8 9/15	at SF Was	5 4 0. 1 10 10.			9 37 0 0	4.1 0.0	7 0	1 0	: 0 : 8	0 0.0 55 6.9		0	0 0 12 77		0 32t	0: 0 1: 0		0.0	0	0	2 13 3 -3	6.5 -1.0		0
9/22	at Cin		(1	nactive)					14	55 3.9	13	0	0 0		0	0 1	2	2.0	2	0	2 22	11.0	18	0
10/6 10/13	Det at Bal	13 53 4. 8 65 8.		0 1		4.6 3.7	13 17	0	_			Inactiv Inactiv				: 1	1 0		1	0	4 7 5 21	1.8 4.2		0
10/20	Cle	11 50 4.		1 1		2.9	11	0				Inactiv				: 3			5	0	1 -1	-1.0		0
10/27 11/4	at Min Chi	13 31 2. 11 58 5.		0 1		3.9 8.4	11 56	1	7	9 4.5		0 1	5 48 3 8		25t 4	1: 1 0: 1		12.0 9.0	12 9	0	5 19 0 0	3.8 0.0		0
11/10	Phi	14 52 3.		0 1		2.1	5	0	: 4	5 1.3		Ó	0 0		0	0 : '	9	3.0		nactive)	0 0	0.0	U	U
11/17 11/24	at NY0 Min	i 7 14 2. 13 62 4.		0 1	7 13 2 48	1.9 4.0	5 17	1	: 2 : 0	-1 -0.5 0 0.0		0	0 0		0 34	0:				nactive)				
11/28	at Det	7 13 1.	9 4	0 :	3 3	1.0	4	0	: 0	0 0.0	0	0	2 2	2 1.0	1	0				nactive)				
12/8 12/15	Atl at Dal	11 32 2. 8 31 3.		1 !	9 33 3 110	3.7 8.5	8 60		: 2 : 0	7 3.5 0 0.0		0	5 12 3 12		5 5	0 : 0 :				nactive)				
12/22	Pit	9 68 7.	6 14t	1 (	6 16	2.7	7	1	: 1	4 4.0	) 4	0	9 43	3 4.8	9	0:				nactive)				
12/29 SEAS	at Chi	11 34 3. <b>142 577 4.</b>		0 10 <b>3 14</b> 2		3.2 <b>4.2</b>	17 <b>60</b>		: 5 : <b>41 1</b>	28 5.6 <b>94 4.7</b>		0 1	6 60 <b>48 299</b>		41 <b>41</b>	0: 0 2: 7			12	0 2	1 5 2 <b>3 83</b>	5.0 <b>3.6</b>		<u>0</u>
1/5	SF	12 40 3.			9 41	4.6	8		: 0	0 0.0		0	5 29		10	0: 1			9	0	1 2	2.0		0
PAS	SING		dgers																					
		First Att Co		Yds	Sk/Yd	TD	La	Int	Rtng			Att	econd Com	Half/		Sk/Yo	<u>1 TC</u>	<u> </u>	g <u>In</u>	t Rtng	Ī			
9/8	at SF	23	4 60.9	203	1/8	2	31	1	100.5			14	7	50.0	130	1/3	3	1 3	8 (	106.3	3			
9/15 9/22	Was at Cin		26 83.9 7 50.0		3/27 3/21	3 0	57 22	0	144.0 62.8			11 29	8 19	72.7 65.5	145 180	1/12 1/6		1 31 1 31		) 145.1 2 65.3				
10/6	Det		1 64.7	7 88	1/5	0	25	0	77.6			13	9	69.2	186	0/0	) .	1 83	it (	137.5	j			
10/13 10/20	at Bal Cle		0 47.6 2 66.7		3/17 0/0	0 1	34 26	0	64.8 101.9			11 18	7 13	63.6 72.2	199 149	0/0 1/7		1 64 2 39		1 99.6 0 133.8				
10/27	at Min		3 81.3		1/2	2	76t	0	150.3			13	11 0	84.6	116	1/	1 (	0 2		) 103.8 )				
11/4 11/10	Chi Phi	2	1 50.0	) 27 (Inactive	1/3 e)	U	27	U	95.8			0	U		0 (Inactiv	0/( /e)	, ,	0 (	0 (		•			
11/17 11/24	at NYG Min			(Inactive											(Inactiv									
11/24	at Det			(Inactive	,										(Inactiv									
12/8 12/15	Atl at Dal			(Inactive											(Inactiv									
12/22	Pit	00	4 00 (	(Inactive	e)	0	00	0	44.7			47		047	(Inactiv	/e)		. 40	,	107.0				
12/29 SEAS	at Chi	22 1 164 10	4 63.6 8 <b>65.</b> 9	3 145 <b>9 1258</b>	3/5 <b>16/88</b>	0		2	44.7			17	11	64.7 <b>67.5</b>	173 <b>1278</b>	0/0		2 48 <b>9 83</b>		137.6				
				,	10/00	0	76t	3	97.6			126	85		1270	5/29	, ;	9 00		3 114.5	)			_
1/5 DAG	SF		1 73.3		2/7	1	19	0	112.4			11	6	54.5	80	2/13		0 20		3 <b>114.5</b> ) 77.8				_
		M.Fly	1 73.3 <b>nn</b>									11	6	54.5	80									
PAS	SF SING	M.Fly First	1 73.3 nn Half	97 Yds	2/7 <b>Sk/Yd</b>	1	19		112.4			11		54.5 Half/0	80 <b>OT</b> <u>Yds</u>	2/10 <b>Sk/Y</b> d	3 (	0 20	6 (	77.8	3			
<b>PAS</b> 9/8	SF SING at SF	M.Fly First	1 73.3 nn Half n <u>Pct</u>	97 Yds (Not With	2/7 <b>Sk/Yd</b> n Team)	1	19	0	112.4			11 S	6 econd	54.5 Half/( Pct	80 <b>OT</b> <u>Yds</u> (Not Wit	2/13 <b>Sk/Yd</b> h Team)	3 (	0 20	6 (	77.8	3			
9/8 9/15 9/22	SF SING at SF Was at Cin	M.Fly First	1 73.5 nn Half n Pct	Yds (Not With (Not With (Not With	2/7  Sk/Yd n Team) n Team) n Team)	1	19	0	112.4			11 S	6 econd	54.5 Half/( Pct	80 Yds (Not Wit (Not Wit (Not Wit	2/13 Sk/Yd h Team) h Team) h Team)	3 (	0 20	6 (	77.8	3			
9/8 9/15	SF SING at SF Was	M.Fly First	1 73.3 nn Half n Pct	97 Yds (Not With (Not With	2/7  Sk/Yd  n Team) n Team) n Team) n Team)	1	19	0	112.4			11 S	6 econd	54.5 Half/( <u>Pct</u>	80 <b>Yds</b> (Not Wit (Not Wit	2/13 Sk/Yd h Team) h Team) h Team) h Team)	3 (	0 20	6 (	77.8	3			
9/8 9/15 9/22 10/6 10/13 10/20	SF SING at SF Was at Cin Det at Bal Cle	M.Fly First	1 73.3 nn Half <u>n</u> Pct	Yds (Not With (N	Sk/Yd n Team) n Team) n Team) n Team) n Team) n Team)	1	19	0	112.4			11 S	6 econd	54.5 Half/( Pct	80  Yds (Not Wit	Sk/Yd h Team) h Team) h Team) h Team) h Team) h Team)	3 (	0 20	6 (	77.8	3			
9/8 9/15 9/22 10/6 10/13	SF SING at SF Was at Cin Det at Bal	M.Fly First	1 73.3 nn Half n Pct	Yds (Not With (N	Sk/Yd n Team) n Team) n Team) n Team) n Team) n Team) n Team)	1	19	0	112.4			11 S	6 econd	54.5  Half/( Pct	80 Yds (Not Wit (Not Wit (Not Wit (Not Wit (Not Wit (Not Wit	2/13 Sk/Yd h Team) h Team) h Team) h Team) h Team) h Team)	3 (	0 20	6 (	77.8	3			_
9/8 9/15 9/22 10/6 10/13 10/20 10/27 11/4 11/10	SF SING at SF Was at Cin Det at Bal Cle at Min Chi Phi	M.Fly First	1 73.3 nn Half n Pct	Yds ! (Not With	Sk/Yd n Team)	1	19	0	112.4			11 S	6 econd	54.5 Half/( Pct	80 Yds (Not Wit	Sk/Yd h Team) h Team) h Team) h Team) h Team) h Team) h Team) h Team) h Team)	3 (	0 20	6 (	77.8	3			
9/8 9/15 9/22 10/6 10/13 10/20 10/27 11/4 11/10 11/17 11/24	at SF Was at Cin Det at Bal Cle at Min Chi Phi at NYG Min	M.Fly First Att Con	1 73.3 nn Half n Pct	Yds (Not With (Did Not With 0)	Sk/Yd n Team)	1 <b>TD</b>	19 <b>Lg</b> 0	0 <b>Int</b>	112.4 <b>Rtng</b>			11 S <u>Att</u>	6 Second Com	54.5  Half/( Pct	Yds (Not Wit (Not Wit	Sk/Yd h Team)	] TE	0 20 <b>L</b> c	6 (  1 Int	77.8 <b>Rtng</b>				
9/8 9/15 9/22 10/6 10/13 10/20 10/27 11/4 11/10 11/17 11/24 11/28	at SF Was at Cin Det at Min Chi Phi at NYG Min at Det	M.Fly First Att Cor	1 73.3 nn Half n Pct 0 3 37.5	Yds (Not With (Did Not 0 0 45)	Sk/Yd h Team) t Play) 0/0 3/21	1 <b>TD</b>	19 <b>Lg</b> 0 20	0 Int	112.4 <b>Rtng</b>			11 S Att	econd Com	54.5  Half/( Pct  58.3 58.3	Yds (Not Wit (Not Wit (Not Wit (Not Wit (Not Wit (Not Wit (Not Wit (Not Wit (Did No 218 94	2/13  Sk/Yc h Team) t Play) 0/4/16	] TD	D <b>Lg</b> 1 34 0 56	6 ( <b>1 Int</b> 1 (6 1	77.8 <b>Rtng</b> 85.2  48.6				
9/8 9/15 9/22 10/6 10/13 10/20 10/27 11/4 11/10 11/17 11/24 11/28 12/8 12/15	at SF Was at Cle at Min Chi Phi at NYG Min at Det Atl at Dal	M.Fly First Att Cor  0 8 20 1 17 1	1 73.3 nn Half n Pct 0 3 37.5 4 70.0 0 58.8	Yds (Not With (N	2/7  Sk/Yd n Team) 1 T	1 TD	0 20 19 39	0 Int	112.4 Rtng 56.8 66.0 55.3			36 12 12 22	6 econd Com	54.5  Half/C Pct  58.3 58.3 58.3 72.7	Yds (Not Wit (Not Wit (1) (1) (1) (1) (1) (1) (1) (1) (1) (1)	2/13  Sk/Yc h Team) t Play) 0/0 4/16 2/14 0/0	) 1 6 () 1	20 20 20 20 20 20 20 20 20 20 20 20 20 2	1 C C C C C C C C C C C C C C C C C C C	Rtng  85.2 48.6 139.9 136.7				
9/8 9/15 9/22 10/6 10/13 10/20 10/27 11/4 11/10 11/17 11/24 11/28 12/8	at SF Was at Cin Det at Bal Cle at Min Chi Phi at NYG Min at Det Atl	M.Fly First Att Cor  0 8 20 1 17 1	1 73.3 nn Half n Pct 0 3 37.5 4 70.0	Yds (Not With (10 Not With (	2/7  Sk/Yd n Team) 1 Play) 2/16 2/10	1 <b>TD</b>	19 <b>Lg</b> 0 20 19	0 Int 0 0 0 1	112.4 Rtng			36 12 12	6 econd Com	54.5  Half/( Pct  58.3 58.3 83.3	Yds (Not Wit (Not Wit (Not Wit (Not Wit (Not Wit (Not Wit (Not Wit (Not Wit (Not Wit 218 94 131	2/13  Sk/Yc h Team) t Play) 0/0 4/16 2/14 0/0 1/3	) 1 6 () 1	20 20 20 20 20 20 20 20 20 20 20 20 20 2	1 C C C C C C C C C C C C C C C C C C C	Rtng  85.2 48.6 139.9 136.7				
9/8 9/15 9/22 10/6 10/13 10/20 10/27 11/4 11/10 11/17 11/24 11/28 12/8 12/15 12/22 12/29 SEASc	at SF Was at Cle at Bal Cle at Min Phi at NYG Atl at Dal Pit at Chi ON	M.Fly First Att Con  0 8 20 1 17 1 19 1	1 73.3 nn Half n Pct 0 3 37.5 4 70.0 0 58.8	Yds (Not With (Did Not ) 45) 127 137 137 (Did Not 426	2/7  Sk/Yd h Team) d Team) t Play) 0/0 3/21 3/22 2/16 2/10 t Play)	1 TD	0 20 19 39 23	0 Int	112.4 Rtng 56.8 66.0 55.3			36 12 12 22	6 econd Com	54.5  Half/C Pct  58.3 58.3 58.3 72.7	Yds (Not Wit (Not Wit (131) 182 95 (Did Not	2/13  Sk/Yc h Team) color (1/3 t Play) 7/33	1 TC	2 Lc 2 Lc 3 Lc	1 Int	Rtng  85.2 48.6 139.9 136.7 30.2	3			
9/8 9/15 9/22 10/6 10/13 10/20 10/27 11/4 11/10 11/17 11/24 11/28 12/8 12/15 12/22 12/29 SEASc 1/5	at SF Was at Cin Deal Cle at Min At NYG Min at Det Atl at Det Atl at Det Atl Chi Phi at Chi ON SF	M.Fly First Att Con  0 8 20 1 17 1 19 1	1 73.3 nn Half n Pct 0 3 37.5 4 70.0 0 58.8 4 73.7 1 64.1	Yds (Not With (N	2/7  Sk/Yd h Team) d Team) t Play) 0/0 3/21 3/22 2/16 2/10 t Play)	1 TD 0 0 0 0 0 1	0 20 19 39 23	0 0 0 1 1	56.8 66.0 55.3 111.1			36 12 12 22 20	21 7 10 16 7	54.5  Half/( Pct  58.3 58.3 83.3 72.7 35.0	Yds (Not Wit (Not Wit (Not Wit (Not Wit (Not Wit (Not Wit (Not Wit (Not Wit (Did No 218 94 131 182 95 (Did No	2/13  Sk/Yc h Team) color (2/14 0/0 1/3 t Play) 7/33	1 TC	2 Lc 2 Lc 3 Lc	1 Int	Rtng  85.2 48.6 139.9 136.7 30.2	3			
9/8 9/15 9/22 10/6 10/13 10/20 10/27 11/4 11/10 11/17 11/24 11/28 12/8 12/15 12/22 12/29 SEASc 1/5	at SF Was at Cle at Bal Cle at Min Phi at NYG Atl at Dal Pit at Chi ON	0 8 20 1 17 19 64 4 S.Toli	1 73.3 nn Half n Pct 0 3 37.5 4 73.7 1 64.1 zien Half	Yds (Not With (N	2/7  Sk/Yd n Team) t Play) 2/16 2/10 t Play) t Play)	0 0 0 0 0 1	0 20 19 39 23 <b>39</b>	0 0 0 1 1 0	75.4			36 12 12 22 20 102	21 7 10 16 7 61	58.3 58.3 58.3 72.7 35.0 59.8	Yds (Not Wit (Did No 218 94 131 182 95 (Did No 720 (Did No	2/13  Sk/Yc h Team) t Play) 0/0 4/16 2/14 0/0 1/3 tt Play) 7/33 tt Play)	1 TC	2 Lc 2 Lc 3 46 3 56 56 56	1 Int	Rtng  85.2 48.6 139.9 136.7 30.2	3			
9/8 9/15 9/22 10/6 10/13 10/20 10/27 11/4 11/10 11/17 11/24 11/28 12/8 12/15 12/29 SEAS	at SF Was at Cle at Bal Cle at Min Phi At NYG Atl at Dal pit at Chi ON SF	0 8 20 1 17 19 64 4 S.Toli	1 73.3 nn Half n Pct 0 3 37.5 4 70.0 0 58.8 4 73.7 1 64.1 zien Half n Pct	(Not With (Did Not ) 127 137 137 (Did Not 426 (Did Not State (Not Sta	2/7  Sk/Yd n Team) t Play) 0/0 3/21 3/22 2/16 2/10 t Play) 10/69 t Play)	0 0 0 0 0 1	0 20 19 39 23 <b>39</b>	0 0 0 1 1 0	56.8 66.0 55.3 111.1			36 12 12 22 20 102	6 econd Com  21 7 10 16 7 61	54.5  Half/(Pct)  58.3 58.3 72.7 35.0  59.8  Half/(Pct)	Por Yds (Not Wit (Not	2/13  Sk/Yd h Team) t Play) 0/0 4/16 2/14 0/0 1/3 t Play)  Sk/Yd	1 TC	2 Lc 2 Lc 3 46 3 56 56 56	1 Int	Rtng  85.2 48.6 139.9 136.7 30.2	3			
9/8 9/15 9/22 10/6 10/13 10/20 10/27 11/4 11/17 11/24 11/28 12/8 12/15 12/22 12/29 SEASC 1/5 PAS	at SF Was at Cin Det at Bal Cle at Min Chi Phi at NYG Min at Dat pit at Chi ON SF SING	0 8 20 1 17 19 64 4 S.Toli	1 73.3 nn Half n Pct  0 3 37.5 4 70.0 0 58.8 4 73.7 1 64.1 zien Half n Pct	(Not With (Not W	2/7  Sk/Yd n Team) t Play) 0/0 3/21 2/16 2/10 t Play) 10/69 t Play) Sk/Yd Squad)	0 0 0 0 0 1	0 20 19 39 23 <b>39</b>	0 0 0 1 1 0	75.4			36 12 12 22 20 102	21 7 10 16 7 61	54.5  Half/(Pct)  58.3 58.3 72.7 35.0  59.8  Half/C	Practice	2/13  Sk/Yc h Team) t Play)  7/33 t Play)  Sk/Yd  Squad)	1 TC	2 Lc 2 Lc 3 46 3 56 56 56	1 Int	Rtng  85.2 48.6 139.9 136.7 30.2	3			
9/8 9/15 9/22 10/6 10/13 10/20 10/27 11/4 11/17 11/24 11/28 12/15 12/22 12/29 SEAS( 1/5 PAS:	at SF Was at Cle at Bal Cle at Min At Phi at NYG Min at Dal pit at Dal pit at CN SF SING	0 8 20 1 17 19 64 4 S.Toli	1 73.3 nn Half n Pct 3 37.5 4 70.0 0 58.8 4 73.7 1 64.1 zien Half n Pct	Yds (Not With (N	2/7  Sk/Yd n Team) t Play) 0/0 3/21 3/22 2/16 2/10 t Play) 10/69 t Play) Sk/Yd Squad) Squad) Squad)	0 0 0 0 0 1	0 20 19 39 23 <b>39</b>	0 0 0 1 1 0	75.4			36 12 12 22 20 102	21 7 10 16 7 61	54.5  Half/K Pct  58.3 58.3 72.7 35.0  59.8  Half/C ( ( ( ( ( ( ( ( ( ( ( ( ( ( ( ( ( ( (	720 (Did Not Vit (Not Wit (Did Not 218 94 131 182 95 (Did No 720 (Did No  Tyds (Practice	2/13  Sk/Yc h Team) t Play)  0/0 4/16 2/14 0/0 1/3 t Play)  7/33 t Play)  Sk/Yd Squad) Squad)	1 TC	2 Lc 2 Lc 3 46 3 56 56 56	1 Int	Rtng  85.2 48.6 139.9 136.7 30.2	3			
9/8 9/15 9/22 10/6 10/13 10/20 11/17 11/24 11/28 12/8 12/15 12/22 SEAS 1/5 PAS 10/6 10/13 10/13	at SF Was at Cin Det at Bal Cle at Min Phi at NYG Min at Det Atl at Dal Pit at Chi ON SF SING  at SF Was at Cin Det at Bal	0 8 20 1 17 19 64 4 S.Toli	1 73.3 nn Half n Pct 3 37.5 4 70.0 0 58.8 4 73.7 1 64.1 zien Half n Pct	(Not With (Not W	Sk/Yd n Team) t Play) 0/0 3/21 2/16 2/10 2/10 t Play) 10/69 t Play) Sk/Yd Squad) Squad) Squad) Squad) Squad)	0 0 0 0 0 1	0 20 19 39 23 <b>39</b>	0 0 0 1 1 0	75.4			36 12 12 22 20 102	21 7 10 16 7 61	54.5  Half/(Pct  58.3 58.3 72.7 35.0  59.8  Half/(C	720  Tyds (Not Wit (Did No 218 94 131 182 95 (Did No (Did No T20 (Did No Practice Practice Practice Practice	2/13  Sk/Yd h Team) t Play) 0/0 4/16 2/14 0/0 1/3 t Play)  Sk/Yd Squad) Squad) Squad) Squad) Squad)	1 TC	2 Lc 2 Lc 3 46 3 56 56 56	1 Int	Rtng  85.2 48.6 139.9 136.7 30.2	3			
9/8 9/15 9/22 10/6 10/13 10/20 10/27 11/4 11/10 11/17 11/24 11/28 12/8 12/15 12/22 12/29 SEAS(1/5) PAS(9/15 9/22 10/6)	at SF Was at Cin Chi Atl Atl Atl Atl Chi ON SF SING	0 8 20 1 17 19 64 4 S.Toli	1 73.3 nn Half n Pct 0 3 37.5 4 70.0 0 58.8 4 73.7 1 64.1 zien Half n Pct	(Not With (Did Not ) 45 117 137 (Did Not 426 (Did Not Yds (Practice (Practic	Sk/Yd n Team) t Play) 0/0 3/21 2/16 2/10 t Play) t Play) t Play) Sk/Yd Squad) Squad) Squad) Squad) Squad) Squad)	0 0 0 0 0 1	0 20 19 39 23 <b>39</b>	0 0 0 1 1 0	75.4			36 12 12 22 20 102	21 7 10 16 7 61	54.5  Half/( Pct  ( ( ( ( ( ( ( ( ( ( ( ( ( ( ( ( ( (	Yds (Not Wit	2/13  Sk/Yc h Team) t Play)  7/33 t Play)  Sk/Ycd Squad) Squad) Squad) Squad) Squad) Squad) Squad)	1 TC	2 Lc 2 Lc 3 46 3 56 56 56	1 Int	Rtng  85.2 48.6 139.9 136.7 30.2	3			
9/8 9/15 9/22 10/6 10/13 10/20 11/14 11/128 12/8 12/15 12/22 12/29 SEAS(1/5) PAS(10/6) 10/13 10/20 10/27 11/4	at SF Was at Cin Chi At NYG Min at Det At Chi ON SF SING  at SF Was at Chi Chi at Dal at Chi Chi Chi Chi Chi Chi Chi Chi Chi at Man Chi	M.Fly First Att Cor  0 8 20 1 17 19 1 64 4 S.Tol: First Att Cor	1 73.3 nn Half n Pct  3 37.5 4 70.0 0 58.8 4 73.7 1 64.1 zien Half n Pct	Yds (Not With (N	2/7  Sk/Yd n Team) t Play) 2/10 2/10 t Play) 10/69 t Play) Sk/Yd Squad) Squad) Squad) Squad) Squad) Squad) Squad) Squad) Squad)	1 TD 0 0 0 0 0 1 1 TD	0 0 20 19 39 23 <b>39</b>	0 0 0 1 1 1 0	 56.8 66.0 55.3 111.1 <b>75.4</b>			366 12 12 22 20 102 S Att	6 econd Com  21 7 10 16 7 61 econd Com	54.5  Half/C Pct  58.3 58.3 72.7 35.0  59.8  Half/C ( ( ( ( ( ( ( ( ( ( ( ( ( ( ( ( ( ( (	720 (Did Not Vit Yds) (Not Wit (Not Wit (Not Wit (Not Wit (Not Wit (Not Wit (Did Not 218 94 131 182 95 (Did Not Vit (Not Wit (Not	2/13  Sk/Yc h Team) t Play)  0/0 4/16 2/14 0/0 1/3 t Play)  Sk/Yd Squad)	1 TE	2 Lc	4 C Int	85.2 48.6 136.9 136.7 30.2 <b>P2.8</b>				
9/8 9/15 9/22 10/6 10/13 10/20 10/27 11/4 11/10 11/17 11/24 11/28 12/8 12/15 12/22 12/29 SEAS(1/5 PAS(10/13) 10/20 10/27 11/4 11/10 11/17	at SF Was at Cin CN SING  at SF SING  at SF SING  at SF Was at Cin CN	M.Fly First Att Cor  0 8 20 1 17 1 19 1 64 4  S.Tol: First Att Con  23 1:	1 73.3 nn Half n Pct 0 3 37.5 4 70.0 0 58.8 4 73.7 1 64.1 zien Half n Pct	(Not With (Not W	2/7  Sk/Yd n Team) t Play) 0/0 3/21 2/16 2/10 2/16 2/10 t Play)  Sk/Yd Squad) O/0 0/0	1 TD 0 0 0 1 TD 0 0 0 0 0 0 0 0 0 0 0 0 0 0 0 0 0 0	0 0 20 19 39 23 <b>39 Lg</b>	0   Int   0   2   Int   1   0	71.6 104.7			36 12 12 22 20 102 SAtt	21 7 10 16 7 61 Com	54.5  Half/C Pct  58.3 72.7 35.0  59.8  Half/C ( ( ( ( ( ( ( ( ( ( ( ( ( ( ( ( ( ( (	Not Wit (Not	2/13  Sk/Yc h Team) t Play)  7/33 t Play)  Sk/Yc Squad)	1 TD	34 34 35 36 36 36 36 36 48 48 48 48 48 48 48 48 48 48	1 Int	77.8 Rtng  85.2  48.6  139.9  136.7  30.2  92.8  Rtng  68.8  61.8				
9/8 9/15 9/22 10/6 10/13 10/20 10/27 11/4 11/10 11/17 11/24 11/28 12/8 12/15 12/22 12/29 SEAS0 1/5 PAS  9/8 9/15 9/22 10/6 10/13 10/20 10/27 11/4 11/10 11/17 11/24	at SF Was at Cin Det at Bal Cle at Min Chi Phi at NYG Min at Dat at Chi ON SF SING   at SF Was at Cin Det at Bal Cle at Min Chi Phi At NYG Min At Dat At	M.Fly First Att Cor  0 8 20 1 17 1 19 1 64 4  S.Tol: First Att Con  23 1:	1 73.3 nn Half n Pct 3 37.5 4 70.0 0 58.8 4 73.7 1 64.1 zien Half n Pct	(Not With (Not W	2/7  Sk/Yd n Team) n T	1 TD 0 0 1 TD 0	0 20 19 39 23 <b>39 Lg</b>	0   Int   0   0   1   1   0   2   Int   1	112.4  Rtng  56.8 66.0 55.3 111.1  75.4  Rtng			36 12 12 22 20 102 S Att	6 econd Com  21 7 10 16 7 61  econd Com	58.3 58.3 58.3 72.7 35.0 59.8 Half/C	Not Wit (Not	2/13  Sk/Yc h Team) h	1 TD	340 340 340 340 340 341 341 341 341 341 341 341 341	4 C Int	77.8 Rtng  85.2 48.6 139.9 136.7 30.2 92.8 Rtng				
9/8 9/15 9/22 10/6 10/13 10/20 11//4 11//28 12/8 12/15 PAS  9/8 9/15 9/8 9/15 9/22 10/6 10/13 10/20 10/27 11/4 11/10 11/17 11/24 11/10 11/17 11/28 12/8	at SF Was at Cin Chi Phi at Dal Pit at Chi ON SF SING  at SF Was at Cin Min At Det Atl at Dal Pit at Chi ON Chi Chi Chi Chi Chi Chi Chi Chi Chi Atl Atl Cle at Min Chi Chi Phi at NYG Min at Det Atl	M.Fly First Att Cor  0 8 20 1 17 1 19 1 64 4  S.Tol: First Att Con  23 1:	1 73.3 nn Half n Pct 0 3 37.5 4 70.0 0 58.8 4 73.7 1 64.1 zien Half n Pct	(Not With (Not W	2/7  Sk/Yd n Team) t Play) 0/0 3/21 3/22 2/16 2/10 t Play)  To/69 t Play)  Sk/Yd Squad)	1 TD 0 0 0 1 TD 0 0 0 0 0 0 0 0 0 0 0 0 0 0 0 0 0 0	0 0 20 19 39 23 <b>39 Lg</b>	0   Int   0   2   Int   1   0	71.6 104.7			36 12 12 22 20 102 SAtt	21 7 10 16 7 61 Com	54.5  Half/C Pct  58.3 72.7 35.0  59.8  Half/C ( ( ( ( ( ( ( ( ( ( ( ( ( ( ( ( ( ( (	Not Wit (Not	2/13  Sk/Yd h Team) t Play)  7/33 t Play)  Sk/Yd Squad)	1 TD	34 34 35 36 36 36 36 36 48 48 48 48 48 48 48 48 48 48	1 Int	77.8 Rtng  85.2  48.6  139.9  136.7  30.2  92.8  Rtng  68.8  61.8				
9/8 9/15 9/22 10/6 10/13 10/20 10/27 11/4 11/10 11/17 11/24 11/28 12/8 12/15 12/22 12/29 SEAS(1/5) PAS(10/6) 10/13 10/20 10/27 11/4 11/10 11/17 11/24 11/18	at SF Was at Cin Det at Bal Cle at Min Chi at NYG Min at Det At Chi ON SF SING  at SF Was at Cin Det at Bal Cle at Min Chi at Det At Dal Pit at Chi ON SF SING  at SF Was at Cin Det at Min Chi Phi at NYG And	M.Fly First Att Cor  0 8 20 1 17 1 19 1 64 4  S.Tol: First Att Con  23 1:	1 73.3 nn Half n Pct 0 3 37.5 4 70.0 0 58.8 4 73.7 1 64.1 zien Half n Pct	(Not With (Not W	2/7  Sk/Yd n Team) t Play) 0/0 3/21 2/16 2/10 t Play) t Play)  Squad) t Play) t Play) t Play) t Play) t Play)	1 TD 0 0 0 1 TD 0 0 0 0 0 0 0 0 0 0 0 0 0 0 0 0 0 0	0 0 20 19 39 23 <b>39 Lg</b>	0   Int   0   2   Int   1   0	71.6 104.7			36 12 12 22 20 102 SAtt	21 7 10 16 7 61 Com	54.5  Half/C Pct  58.3 72.7 35.0  59.8  Half/C ( ( ( ( ( ( ( ( ( ( ( ( ( ( ( ( ( ( (	Not Wit (Not	2/13  Sk/Yd h Team) t Play)  O/C 4/16 0/C 1/3 t Play)  Sk/Yd Squad) O/O ot Play) ot Play) ot Play)	1 TD	34 34 35 36 36 36 36 36 48 48 48 48 48 48 48 48 48 48	1 Int	77.8 Rtng  85.2  48.6  139.9  136.7  30.2  92.8  Rtng  68.8  61.8				
9/8 9/15 9/22 10/6 10/13 10/20 10/27 11/4 11/10 11/17 11/24 11/28 12/8 SEAS( 1/5 PAS(  9/8 9/15 9/22 10/6 10/13 10/27 11/4 11/10 11/17 11/24 11/28 12/8 12/15 12/22 12/29	at SF Was at Cin Phi At Dal Pit at Chi Con SF SING  at SF Was At Cin Chi At Chi Chi At Chi Chi Chi Chi At Chi Chi At Chi Chi At Chi Chi At Chi Chi At Chi	M.Fly First Att Cor  0 8 20 1 17 19 1 64 4 S.Tol: First Att Con  23 11 15	1 73.3 nn Half n Pct 3 37.5 4 70.0 0 58.8 4 73.7 1 64.1 zien Half n Pct	(Not With (Not W	2/7  Sk/Yd n Team) n T	1 TD 0 0 0 0 0 0 0 0 0 0 0 0 0 0 0 0 0 0	0 0 20 19 39 23 <b>39 Lg</b>	0 0 0 1 1 0 2 Int	71.6 104.7 68.2			36 12 12 22 20 102 S Att	6 econd Com  21 7 10 16 7 61 econd Com  9 17 0	54.5  Half/C Pct  58.3 58.3 72.7 35.0  59.8  Half/C ((((((((((((((((((((((((((((((((((((	Practice Pra	2/13  Sk/Yc h Team) h Team h	1 TD	34 34 35 36 36 36 37 37 37 37 37 37 37 37 37 37	6 (	85.2 48.6 139.9 136.7 30.2 <b>92.8</b> <b>Rtng</b>				
9/8 9/15 9/22 10/6 10/13 10/20 10/27 11/4 11/10 11/17 11/24 11/28 12/8 12/15 12/22 12/29 PAS  9/8 9/15 9/22 10/6 10/13 10/20 10/27 11/4 11/10 11/17 11/24 11/18 12/8 12/8 12/15 12/22	at SF Was at Cin Phi At Dal Pit at Chi Con SF SING  at SF Was At Cin Chi At Chi Chi At Chi Chi Chi Chi At Chi Chi At Chi Chi At Chi Chi At Chi Chi At Chi	M.Fly First Att Cor  0 8 20 1 17 1 19 1 64 4  S.Tol: First Att Con  23 1:	1 73.3 nn Half n Pct 3 37.5 4 70.0 0 58.8 4 73.7 1 64.1 zien Half n Pct	(Not With (Not W	2/7  Sk/Yd n Team) n T	1 TD 0 0 0 0 0 0 0 0 0 0 0 0 0 0 0 0 0 0	0 0 20 19 39 23 <b>39 Lg</b>	0   Int   0   2   Int   1   0	71.6 104.7			36 12 12 22 20 102 SAtt	21 7 10 16 7 61 Com	54.5  Half/C Pct  58.3 72.7 35.0  59.8  Half/C ( ( ( ( ( ( ( ( ( ( ( ( ( ( ( ( ( ( (	Not Wit (Not	2/13  Sk/Yc h Team) h Team	1 TD	34 34 35 36 36 36 37 37 37 37 37 37 37 37 37 37	6 (	85.2 48.6 139.9 136.7 30.2 <b>92.8</b> <b>Rtng</b>				

REC	Έľ	VINC	3 J.1	Velso	on							J.Jc	ones							:	R.	Cobb							
			Fir	st Ha	alf			Se	cond Ha	f/OT	· : F	irs	t Half			Se	con	d Ha	If/O1	г	Fir	st Half			Se	ecor	nd Ha	If/OT	•
			No	Yds	Avq	Lq	TD	No	Yds Avq	Lq	TD : N	οY	ds Avq	Lq	TD	No	Yds	Avq	Lq	TD :N	l٥	Yds Avq	Lg	TD	No	Yds	Avq	Lg	TD
9/8	at	SF	5	85	17.0	31	_0	_2	45 22.5	37	1:	0 -	0.0	0	0	0	0	0.0	0	0:	3	36 12.0	18	1	4	72	18.0	38	0
9/15		Was	1	14	14.0	14t	1	2	52 26.0	37	1:	9 1	152 16.9	57	0	2	26	13.0	14	0 :	7	96 13.7	35t	1	2	32	16.0	18	0
9/22	at	Cin	2	26	13.0	22	0	6 67 11.2 30 0 2 22 11.0 13 0									12	6.0	7t	1:	1	3 3.0	3	0	4	51	12.8	26	0
10/6		Det	3	44	14.7	25	0	6 67 11.2 30 0 2 22 11.0 13 0 2 2 38 19.0 31 0 2 5 2.5 4 0 2										61.0	83t	1:	3	30 10.0	22	0	1	5	5.0	5	0
10/13	at	Bal	2	40	20.0	34	0	2	73 36.5	64t	1 :	1	10 10.0	10	0	0	0	0.0	0	0 :	4	53 13.3	18	0	0	0	0.0	0	0
10/20		Cle	3	24	8.0	13	0	2	18 9.0	17	1:				(Inact	ive)				:		(1	njured	Reser	rve -	DFR)			
10/27	at	Min	3	94	31.3	76t	2	4	29 7.3	11	0 :				(Inact	ive)				÷		(Ì	njured	l Reser	rve -	DFR)			
11/4		Chi	2	35	17.5	27	0	2	32 16.0	17	0 :	0	0.0	0	0	1	17	17.0	17	0:		(i	njured	Reser	rve -	DFR)			
11/10		Phi	5	48	9.6	30	0	1	8 8.0	8	0 :	3	35 11.7	13	0	1	9	9.0	9	0 :		(1	njured	l Reser	rve -	DFR)			
11/17	at	NYG	3	44	14.7	25	0	5	73 14.6	29	0 :	1	45 45.0	45	0	1	10	10.0	10	0 :		(i	njured	l Reser	rve -	DFR)			
11/24		Min	2	36	18.0	34	0	2	22 11.0	15	0:	2	9 4.5	8	0	5	71	14.2	28	0:		(1	njured	l Reser	rve -	DFR)			
11/28	at	Det	1	9	9.0	9	0	1	5 5.0	5	0 :	1	16 16.0	16	0	2	63	31.5	56	0 :		(I	njured	l Reser	rve -	DFR)			
12/8		Atl	2	31	15.5	18	0	2	54 27.0	46	0 :	3	14 4.7	8	0	1	5	5.0	5	0 :		(I	njured	l Reser	rve -	DFR)			
12/15	at	Dal	2	23	11.5	13	0	3	38 12.7	21	1:	1	39 39.0	39	0	2	10	5.0	7	1 :		(1	njured	l Reser	rve -	DFR)			
12/22		Pit	1	8	8.0	8	0	2	38 19.0	31	0 :	7	59 8.4	21	0	2	25	12.5	20	0 :		(1	njured	l Reser	rve -	DFR)			
12/29	at	Chi	6	96	16.0	32	0	4	65 16.3	34	0 :	3	17 5.7	7	0	3	24	8.0	12	0:	0	0 0.0	0	0	2	55	27.5	48t	2
SEAS												24	394	16.4	83t	3 : -	18	218 12.1	35t	2	13	215	16.5	48t	2				
1/5		SF	5	45	9.0	19	1	2	17 8.5	11	0:	2	20 10.0	11	0	0	0	0.0	0	0 :	0	0.0	0	0	2	51	25.5	26	0

REC	Εľ	VINC	<u>3</u> J.I	Finley			Α.	Qua	rless								J.	Stark	s											
			Fir	st Half			Se	cond Ha	If/OT	•	Fir	st H	lalf			Se	con	d Ha	If/OT	Γ	: Fi	rst H	alf			Se	con	d Ha	If/OT	ī
			No	Yds Avq	Lq							Yds	Avq	Lq	TD	No	Yds	Avq	Lq	TD	: <u>No</u>	Yds	Avq	<u>Lg</u>	TD	No '	Yds	Avq	Lq	TD
9/8	at	SF	4	43 10.8	13	1	1	13 13.0	13	0	. 0	0	0.0	Ō	0	0	0	0.0	Ō	0	: 1	8	8.0	8	0	0	0	0.0	Ō	0
9/15		Was	4	30 7.5	14	1	2	35 17.5	27	0	: 1	7	7.0	7	0	0	0	0.0	0	0	: 4	36	9.0	15	0	0	0	0.0	0	0
9/22	at	Cin	0	0.0	0	0	0	0.0	0	0	: 1	10	10.0	10	0	2	11	5.5	7	0	: 0	0	0.0	0	0	0	0	0.0	0	0
10/6		Det	2	11 5.5	10	0	4	21 5.3	7	0	: 0	0	0.0	0	0	0	0	0.0	0	0	:				(Ina	ctive)	)			
10/13	at	Bal	0	0.0	0	0	3	75 25.0	52	0	: 0	0	0.0	0	0	0	0	0.0	0	0	:				(Ina	ctive)	)			
10/20		Cle	3	47 15.7	26	1	2	25 12.5	15	0	. 0	0	0.0	0	0	0	0	0.0	0	0	:				(Ina	ctive)	)			
10/27	at	Min				(In	active	e)			: 2	13	6.5	8	0	0	0	0.0	0	0	: 0	0	0.0	0	Ó	0	0	0.0	0	0
11/4		Chi				(In	active	e)			2	12	6.0	7	0	3	22	7.3	12	0	: 0	0	0.0	0	0	0	0	0.0	0	0
11/10		Phi				(Injure	d Res	serve)			: 1	8	8.0	8	0	0	0	0.0	0	0	: 1	9	9.0	9	0	0	0	0.0	0	0
11/17	at	NYG				(Injure	d Res	serve)			. 0	0	0.0	0	0	2	18	9.0	19	0	: 0	0	0.0	0	0	0	0	0.0	0	0
11/24		Min				(Injure	d Res	serve)			: 0	0	0.0	0	0	2	22	11.0	13	0	: 0	0	0.0	0	0	1	-5	-5.0	-5	0
11/28	at	Det				(Injure	d Res	serve)			: 0	0	0.0	0	0	1	7	7.0	7	0	: 0	0	0.0	0	0	0	0	0.0	0	0
12/8		Atl				(Injure	d Res	serve)			3	30	10.0	15	0	3	36	12.0	21	1	: 0	0	0.0	0	0	0	0	0.0	0	0
12/15	at	Dal				(Injure	d Res	serve)			: 1	4	4.0	4	0	5	62	12.4	22	1	: 0	0	0.0	0	0	1	11	11.0	11t	1
12/22		Pit				(Injure	d Res	serve)			. 0	0	0.0	0	0	1	19	19.0	19	0	: 1	23	23.0	23	0	0	0	0.0	0	0
12/29	at	Chi				(Injure	d Res	serve)			: 1	9	9.0	9	0	1	22	22.0	22	0	: 1	7	7.0	7	0	0	0	0.0	0	0
SEAS	ON		13	131 10.1	26	3	12	169 14.1	52	0	: 12	93	7.8	15	0	20	219	11.0	22	2	: 8	83	10.4	23	0	2	6	3.0	11t	1
1/5		SF				(Injure	d Res	serve)			: 1	8	8.0	8	0	0	0	0.0	0	0	: 1	13	13.0	13	0	0	0	0.0	0	0

REC	ΕI\	/INC	<u>3</u> J.F	ran	klin							Lacy	,								J.	Boyk	in									
			Fire	st H	alf			Se	cond	d Hal	f/OT		Fir	rst H	lalf			Se	con	d Ha	If/OT	Γ	: Fi	rst H	alf			Se	con	d Ha	If/OT	
			No Y	Yds	Avg	Lg	<u>TD</u>	No	<u>Yds</u>	Avg	Lg	<u>TD</u>	No	Yds	Avg	Lg	<u>TD</u>	<u>No</u>	<u>Yds</u>	Avg	Lg	TD	: <u>No</u>	Yds	Avg	Lg	<u>TD</u>	No	Yds	Avg	Lg :	<u>TD</u>
9/8	at	SF	0	0	0.0	Ō	0	0	0	0.0	Ō	0	: 1	31	31.0	31	0	0	0	0.0	Ō	0	: 0	0	0.0	Ō	0	0	0	0.0	Ō	0
9/15		Was	0	0	0.0	0	0	0	0	0.0	0	0	: 0	0	0.0	0	0	0	0	0.0	0	0	: 0	0	0.0	0	0	0	0	0.0	0	0
9/22	at	Cin	0	0	0.0	0	0	3	23	7.7	10	0	:				(In	active	:)				: 0	0	0.0	0	0	0	0	0.0	0	0
10/6		Det	0	0	0.0	0	0	0	0	0.0	0	0	: 1	-2	-2.0	-2	0	0	0	0.0	0	0	; 0	0	0.0	0	0	0	0	0.0	0	0
10/13	at	Bal	1	7	7.0	7	0	0	0	0.0	0	0	: 1	5	5.0	5	0	0	0	0.0	0	0	: 0	0	0.0	0	0	1	43	43.0	43	0
10/20		Cle	0	0	0.0	0	0	0	0	0.0	0	0	; 1	5	5.0	5	0	4	21	5.3	7	0	: 4	26	6.5	15	0	4	77	19.3	39	1
10/27	at	Min	0	0	0.0	0	0	0	0	0.0	0	0	: 3	19	6.3	9	0	1	-1	-1.0	-1	0	: 2	29	14.5	18	0	3	60	20.0	27	0
11/4		Chi	0	0	0.0	0	0	0	0	0.0	0	0	: 0	0	0.0	0	0	0	0	0.0	0	0	: 1	15	15.0	15	0	0	0	0.0	0	0
11/10		Phi	0	0	0.0	0	0	0	0	0.0	0	0	: 1	-2	-2.0	-2	0	1	13	13.0	13	0	: 5	76	15.2	36	0	3	36	12.0	21	0
11/17	at	NYG	0	0	0.0	0	0	0	0	0.0	0	0	: 0	0	0.0	0	0	2	21	10.5	16	0	: 2	16	8.0	9	0	4	75	18.8	52	0
11/24		Min	0	0	0.0	0	0	0	0	0.0	0	0	: 0	0	0.0	0	0	6	48	8.0	16	0	: 0	0	0.0	0	0	5	60	12.0	34	1
11/28	at	Det				(1	Injured	l Res	erve)				: 1	20	20.0	20	0	1	3	3.0	3	0	: 0	0	0.0	0	0	0	0	0.0	0	0
12/8		Atl				(1	Injured	l Res	erve)				: 2	22	11.0	16	0	1	3	3.0	3	0	: 1	4	4.0	4	0	1	19	19.0	19	0
12/15	at	Dal				(1	Injured	l Res	erve)				: 3	33	11.0	34	0	1	-3	-3.0	-3	0	: 2	19	9.5	10	0	4	64	16.0	27	0
12/22		Pit				(1	Injured	l Res	erve)				: 2	6	3.0	5	0	0	0	0.0	0	0	: 3	41	13.7	21	1	2	13	6.5	9	0
12/29	at	Chi				(1	Injured	l Res	erve)				: 1	8	8.0	8	0	1	7	7.0	7	0	: 2	8	4.0	5	0	0	0	0.0	0	0
SEAS	NC		1	7	7.0	7	0	3	23	7.7	10	0	: 17	145	8.5	34	0	18	112	6.2	16	0	: 22	234	10.6	36	1	27	447	16.6	52	2
1/5		SF				(I	Injured	l Res	erve)				: 1	3	3.0	3	0	1	4	4.0	4	0	: 0	0	0.0	0	0	0	0	0.0	0	0

M.Burnett								J.I	Busl	1		:	M.E	Dan	iels			R	.Fr	anco	ois			A.H	awk			:	C.H	ауи	/ard		
9/8	at SF (Inactive)					<u>PD</u>	<u>UT</u> 1	<u><b>A</b></u>	<u><b>Sk</b></u> 0-0	<u>Int</u> 0-0	<u>PD</u> :	<u><b>UT</b></u> 0	<u>A</u>	<u>Sk</u> 0-0	<u>Int</u> 0-0	<b>PD</b> 0	<u>U</u>	<u>T</u>		<u>Sk</u> 0-0	<u>Int</u> 0-0	<b>PD</b> 0	<u>UT</u>	<u><b>A</b></u>	<u>Sk</u> 0-0	<u>Int</u> 0-0	<b>PD</b> :	<u>UT</u>	<b>A</b> (I	<u>Sk</u> nactiv		<u>PD</u>	
9/15		Was		(1	Inactive	:)			(	Inactive	)	:	2	1	0-0	0-0	0		0	0	0-0	0-0	0	3	3	0-0	0-0	0:		(1	nactiv	e)	
9/22	at	Cin		(1	Inactive	<u>;</u> )	:		(	Inactive	)	:	2	0	1-3	0-0	0	-	0	0	0-0	0-0	0	10	3	0-0	0-0	0 :		(1	nactiv	e)	
10/6		Det	4	2	0-0	0-0	2	0	0	0-0	0-0	0:	1	2	0-0	0-0	0	. (	0	2	0-0	0-0	0	9	3	0-0	0-0	0:		(1	nactiv	e)	
10/13	at	Bal	9	2	0-0	0-0	0		(	Inactive	)	:	1	1	0-0	0-0	0		(1	njured	l Res	erve)		9	3	3-18	0-0	1 :		(1	nactiv	e)	
10/20		Cle	4	0	0-0	0-0	1 :		(Di	d Not Pla	ay)	:	1	0	1-10	0-0	0 :		(I	njured	l Res	erve)		: 9	5	0-0	0-0	1:		(1	nactiv	e)	
10/27	at	Min	7	2	0-0	0-0	1	0	0	0-0	0-0	0 :	2	1	2-13	0-0	0		(I	njured	l Res	erve)		6	0	0-0	0-0	0 :	0	1	0-0	0-0	0
11/4		Chi	7	4	0-0	0-0	1	0	1	0-0	0-0	0 :	0	1	0-0	0-0	0		(1	njured	l Res	erve)		8	2	0-0	0-0	0 :	7	2	0-0	0-0	1
11/10		Phi	3	1	0-0	0-0	0	0	0	0-0	0-0	0:	1	3	0.5-4.5	0-0	0			njured				8	2	0-0	0-0	0:	0	2	0-0	0-0	0
11/17	at	NYG	8	5	0-0	0-0	0	0	0	0-0	0-0	1 :	2	0	0-0	0-0	0		(1	njured	l Res	erve)		5	1	1-1	0-0	0 :		(1	nactiv	e)	
11/24		Min	10	2	0-0	0-0	0	2	2	0-0	0-0	0:	3	2	1-2	0-0	0 :		(1	njured	Res	erve)		: 13	2	1-1	0-0	0:		(Inju	red Re	serve)	
11/28	at	Det	7	4	0-0	0-0	0	0	0	0-0	0-0	0 :	1	1	0-0	0-0	0		(I	njured	Res	erve)		9	4	0-0	0-0	0 :		(Inju	red Re	serve)	
12/8		Atl	6	3	0-0	0-0	1	1	0	0-0	1-0	2 :	2	0	0-0	0-0	0		(I	njured	l Res	erve)		4	0	0-0	0-0	1 :		(Inju	red Re	serve)	
12/15	at	Dal	6	0	0-0	0-0	2	2	. 0	0-0	0-0	1:	2	0	1-11	0-0	0		(1	njured	l Res	erve)		5	3	0-0	0-0	1:		(Inju	red Re	serve)	
12/22		Pit	5	2	0-0	0-0	0	0	0	0-0	0-0	0 :	0	1	0-0	0-0	0			njured				5	2	0-0	1-7	1 :				serve)	
12/29	at	Chi	1	2	0-0	0-0	1 :	1	0	0-0	0-0	1:	2	1	0-0	0-0	0 :		(1	njured	l Res	erve)		: 4	4	0-0	0-0	0:		(Inju	red Re	serve)	
SEAS	NC		77	29	0-0	0-0	9	7	3	0-0	1-0	5 :	22	15	6.5-43.5	0-0	0	. (	0	2 (	0-0	0-0	0	112	41	5-20	1-7	5 :	7	5	0-0	0-0	1
CARE	ER	- :	269	96	3-28	6-1	37	76	25	1.5-13	4-42	31	33	23	8.5-54.5	0-0	1	1	5 1	10 (	0-0	2-1	3	734	291 1	8.5-126.5	9-121	39 :	50	17	0-0	6-81	26
1/5		SF	6	1	0-0	0-0	1	2	0	0-0	0-0	0 :	3	1	1-5	0-0	0		(1	njured	Res	erve)		5	1	0-0	0-0	0 :		(Inju	red Re	serve)	

			D.Ho	use				М.	Jenr	ings		:	B.J	one	es		:	J.La	attir	nore			Α.Ν	lulu	mba		÷	C.M	attl	news		
			<u>UT</u>	Α	Sk	<u>Int</u>	<u><b>PD</b></u> ∩	: UT	Α	Sk	Int	PD:	UT	Α	Sk Int	<u><b>PD</b></u>	:	UT	Α	Sk	Int	PD	UT	Α	Sk	Int	PD:	UT	Α	Sk	Int	PD
9/8	at	SF		<u><b>A</b></u>	<u>Sk</u> 0-0	0-0		: 8	<u>A</u>	<u>Sk</u> 0-0	0-0	<del>-</del> 0 :	10	4	Sk Int 0-0 0-0	0	:	0	<u>A</u>	<u>Sk</u> 0-0	<u>Int</u> 0-0	<b>PD</b> 0	: 0	<u><b>A</b></u>	<u>Sk</u> 0-0	<u>Int</u> 0-0		-8	<u>A</u>	1-6	<u>Int</u> 0-0	0
9/15		Was	s 1	0	1-6	0-0	1	: 5	1	0-0	0-0	0 :	5	1	0-0 0-0	0	:	0	0	0-0	0-0	0	: 0	1	0-0	0-0	0:	1	3	0-0	0-0	0
9/22	at	Cin	2	0	0-0	0-0	0	: 4	1	1-4	0-0	0 :	11	2	0-0 0-0	0	:	0	0	0-0	0-0	0	: 0	1	0-0	0-0	0 :	2	0	1-5	0-0	0
10/6		Det	6	0	0-0	0-0	1	: 3	0	0-0	0-0	2:	2	3	1-6 0-0	1	:	1	0	0-0	0-0	0	: 2	1	0-0	0-0	0:	3	3	1-12	0-0	1
10/13	at	Bal	1	0	0-0	0-0	3	: 4	2	0-0	0-0	0 :		(1	Inactive)		:	5	2	0-0	0-0	0	: 1	3	0-0	0-0	0 :		(1	nactive)	)	
10/20		Cle	3	1	0-0	1-11	3	: 2	1	0-0	0-0	0 :		(Ì	Inactive)		:	11	3	1-2	0-0	0	: 0	1	0-0	0-0	0 :		(1	nactive	)	
10/27	at	Min	0	0	0-0	0-0	0	: 2	1	0-0	0-0	0 :		(Ì	Inactive)		:	3	0	1-0	0-0	0	: 1	0	0-0	0-0	0 :		()	nactive	)	
11/4		Chi	2	0	0-0	0-0	0	: 5	0	0-0	0-0	0 :	2	2`	0-0 0-0	0	:	3	0	0-0	0-0	0	: 0	1	0-0	0-0	0 :		()	nactive	)	
11/10		Phi	1	0	0-0	0-0	0	: 5	0	0-0	0-0	0:	6	1	0-0 0-0	0	:	0	0	0-0	0-0	0	:	(lı	nactive)		:	1	2`	0-0	0-0	0
11/17	at	NY(	G 2	0	0-0	0-0	1	: 5	2	0-0	0-0	0 :	11	2	1-9 0-0	0	:	0	0	0-0	0-0	0	:	(lı	nactive)		:	2	2	1-7	0-0	2
11/24		Min	3	4	0-0	0-0	3	: 8	0	0-0	0-0	0 :	10	1	1-5 0-0	0	:	0	0	0-0	0-0	0	: 2	2	0-0	0-0	0 :	4	2	2-9	0-0	0
11/28	at	Det	5	1	0-0	0-0	1	: 5	3	0-0	0-0	0 :	8	4	0-0 0-0	0	:		(1	nactive	:)		: 1	4	0-0	0-0	0 :	3	2	0-0	0-0	0
12/8		Atl	0	0	0-0	0-0	0	: 0	1	0-0	0-0	0 :	4	5	0-0 0-0	0	:	1	0`	0-0	0-0	0	: 0	0	0-0	0-0	0 :	2	2	0-0	0-0	0
12/15	at	Dal	0	0	0-0	0-0	0	: 1	3	0-0	0-0	0:	3	0	0-0 0-0	1	:	0	0	0-0	0-0	0	: 0	1	0-0	0-0	0:	1	2	0.5-6.5	0-0	0
12/22		Pit	0	0	0-0	0-0	0	: (	2	0-0	0-0	0 :	1	0	0-0 0-0	0	÷	3	1	0-0	0-0	0	: 4	1	0-0	0-0	0 :	3	0	1-5	0-0	0
12/29	at	Chi	0	0	0-0	0-0	0	: 3	2	0-0	0-0	0 :		(1	Inactive)		:	4	1	0-0	0-0	0	: 6	1	1-2	0-0	0 :		(1	nactive)	)	
SEAS	NC		26	6	1-6	1-11	13	: 60	19	1-4	0-0	2	73	25	3-20 0-0	2	:	31	7	2-2	0-0	0	: 17	17	1-2	0-0	0 :	30	20	7.5-50.5	0-0	3
CARE	ER		43	7	2-9	1-11	26	: 101	24	1-4	1-72t	8	197	83 1	10-66 0-0	8	:	31	7	2-2	0-0	0	: 17	17	1-2	0-0	0:	221	99 5	50-319.5	1-109	26
1/5		SF	4	0	0-0	0-0	3	: 5	0	0-0	0-0	0 :	4	2	1-0 0-0	0	:	0	0	0-0	0-0	0	: 2	1	0-0	0-0	0 :		(1	nactive)	)	

		J.M	cMilli	an			D.J	one	S		:	J.J	olly				: 1	M.N	leal				N.F	err	у		i	M.H	yde	•			
9/8	at	SF	<u>UT</u> 6	<u><b>A</b></u> 1	<u>Sk</u> 0-0	<u>Int</u> 0-0	<b>PD</b> 0	<b>UT</b> 0	<u><b>A</b></u> 2	<u>Sk</u> 0-0	<u>Int</u> 0-0	<u>PD</u> 0	<u>UT</u> 1	<u><b>A</b></u>	<u>Sk</u> 1-2	<u>Int</u> 0-0	<b>PD</b> 0	١	<b>JT</b> 2	<u><b>A</b></u> 5	<u>Sk</u> 0-0	<u>Int</u> 0-0	<b>PD</b> 0	<u>UT</u>	<u>A</u>	<u><b>Sk</b></u> 0-0	<u>Int</u> 0-0	<b>PD</b> 0	<u>UT</u>	<u><b>A</b></u>	<u>Sk</u> 0-0	<u>Int</u> 0-0	<b>PD</b> 0
9/15		Was	5	0	0-0	0-0	0	: 1	0	0-0	0-0	0 :	2	1	0-0	0-0	0	:	2	1	0-0	1-5	1	2	2	0-0	0-0	1 :	0	0	0-0	0-0	0
9/22	at	Cin	0	1	0-0	0-0	1	: 0	1	0-0	0-0	0 :	0	2	0-0	0-0	0	:	0	2	0-0	0-0	0	: 2	3	0-0	0-0	0 :	3	1	0-0	0-0	0
10/6		Det	2	0	0-0	0-0	0	: 1	0	0-0	0-0	0 :	2	0	0-0	0-0	0	:	5	3	1-4	0-0	0	: 3	2	2-18	0-0	0 :	0	0	0-0	0-0	0
10/13	at	Bal	1	0	0-0	0-0	0	: 0	1	0-0	0-0	0 :	3	2	0-0	0-0	0	:	0	0	0-0	0-0	0	: 5	1	1-1	0-0	0:	5	1	1-10	0-0	0
10/20		Cle	0	0	0-0	0-0	0	: 0	0	0-0	0-0	0 :	2	1	0-0	0-0	0	:	0	0	0-0	0-0	0	:		(Inactiv	e)	:	2	0	0-0	0-0	0
10/27	at	Min	0	0	0-0	0-0	0	: 1	0	0-0	0-0	0 :	1	2	0-0	0-0	0	:	2	0	0-0	0-0	0	:		(Inactiv	e)	:	4	2	0-0	0-0	0
11/4		Chi	0	1	0-0	0-0	0	: 2	0	1-1	0-0	0 :	0	2	0-0	0-0	0	:	3	3	0-0	0-0	0	:		(Inactiv	e)	:	1	0	0-0	0-0	1
11/10		Phi	0	0	0-0	0-0	0	: 3	1	2-8	0-0	0 :	1	1	0-0	0-0	0	:	3	0	0-0	0-0	0	: 1	1	0-0	0-0	0 :	0	0	0-0	0-0	0
11/17	at	NYG	0	0	0-0	0-0	0	: 0	1	0-0	0-0	0:	0	2	0-0	0-0	0	:	2	2	1-6	0-0	0	:		(Inactiv	e)	:	5	1	0-0	0-0	0
11/24		Min	0	0	0-0	0-0	0	: 1	1	0-0	0-0	0 :		(	Inactiv	re)		:	4	1	1-1	0-0	0	:		(Inactiv	e)	:	3	3	0-0	0-0	1
11/28	at	Det	0	0	0-0	0-0	0	: 0	0	0-0	0-0	0 :	2	3	0-0	0-0	0	:	2	2	0-0	0-0	0	: 2	5	1-10	0-0	0 :	1	0	0-0	0-0	0
12/8		Atl		(Not W	ith Tea	am)		: 0	1	0-0	0-0	0 :	2	5	0-0	0-0	1	:	1	2	1-4	0-0	0	: 2	3	0-0	0-0	0 :	5	1	0-0	0-0	0
12/15	at	Dal		(Not W	ith Tea	am)		: 1	1	0.5-6.5	0-0	0 :	0	0		0-0	0	:	2	0	1-2	0-0	0	: 1	0	0-0	0-0	0 :	3	1	0-0	0-0	1
12/22		Pit		(Not W				; 0	0	0-0	0-0	0 :			ed Res			:	6	0	0-0	0-0	0	: 0	2	0-0	0-0	0:	2	6	0-0	0-0	1
12/29	at	Chi		(Not W	ith Tea	am)		<u>: 0</u>	0	0-0	0-0	0 :	(1	njure	ed Res	erve)		<u>:</u>	5	1	0-0	0-0	0	<u>: 1</u>	0	0-0	0-0	0 :	1	0	0-0	0-0	0_
SEAS			14	3	0-0		1	10	9 3	.5-15.5	0-0	0 :	16	22	1-2		1	: :	39	22	5-17	1-5	1	22		4-29	0-0	1 :	38	16	1-10	0-0	4
CARE	ER		35	12	0-0		14	: 10	9 3	.5-15.5		0 :			3-13		23	: !	54	35 10	).5-61.5	1-5	1_	: 40	31	6-56	0-0	1:	38	16	1-10		4
1/5		SF		(Not W	ith Tea	am)		: 0	0	0-0	0-0	0 :	(1	njure	ed Res	erve)		:	1	0	0-0	0-0	0	: 4	2	1-8	0-0	0 :	2	1	0-0	0-0	1

		F	R.Pi	ckett				B.F	Raji				C.E	Ban	ijο			: :	s.s	hiel	ds			T.V	/illi	ams		:	C.V	Vils	on		
		<u>L</u>	JΤ	<u>A</u>	<u>Sk</u>	<u>Int</u>	<u>PD</u>	UT	Α	<u>Sk</u>	<u>Int</u> 0-0	PD :	<u>UT</u>	<u>A</u>	Sk		<u>PD</u>		<u>JT</u>	<u>A</u>	<u>Sk</u> 0-0		PD :	<u>UT</u>	<u>A</u>	<u>Sk</u> 0-0	<u>Int</u>	PD:	<u>UT</u>	A	Sk	<u>Int</u>	<u>PD</u>
9/8	at	SF	2	3	0-0	0-0	0	: 3	1	0-0	0-0	0	0	0	0-0	0-0	0	:	10	1	0-0	0-0	3	2	1	0-0	0-0	1 :	0	2	0-0	0-0	0
9/15		Was	0	0	0-0	0-0	1	: 2	0	0-0	0-0	0 :	2	0	0-0	0-0	0	:	8	1	0-0	0-0	4	6	2	0-0	0-0	2:		(	Inactiv	9)	
9/22	at	Cin	1	2	0-0	0-0	1	: 0	3	0-0	0-0	0	2	1	0-0	0-0	0	:	3	1	0-0	1-1	1	3	0	1-8	0-0	0 :	0	1	0-0	0-0	0
10/6		Det	1	2	0-0	0-0	0	: 0	2	0-0	0-0	0 :	0	0	0-0	0-0	0	:	3	0	0-0	0-0	2	2	6	0-0	0-0	2:		(	Inactiv	e)	
10/13	at	Bal	0	2	0-0	0-0	0	: 1	2	0-0	0-0	0 :	1	1	0-0	0-0	0	÷	1	0	0-0	0-0	0	1	3	0-0	0-0	0 :	2	1	0-0	0-0	0
10/20		Cle	0	2	0-0	0-0	0	: 2	2	0-0	0-0	0:	2	0	0-0	0-0	1	:	0	0	0-0	0-0	2	3	1	1-4	0-0	0:	0	0	0-0	0-0	0
10/27	at	Min	1	3	0-0	0-0	0	: 1	1	0-0	0-0	0 :	0	0	0-0	0-0	0	:	3	0	0-0	0-0	1	3	0	0-0	0-0	1:	0	0	0-0	0-0	0
11/4		Chi	3	1	0-0	0-0	0	3	0	0-0	0-0	0 :	0	0	0-0	0-0	0	:	3	1	0-0	0-0	2	4	2	0-0	0-0	2:		(	Inactiv	e)	
11/10		Phi	0	0	0-0	0-0	0	: 0	0	0-0	0-0	0 :	1	0	0-0	0-0	0	:	7	0	0-0	0-0	0	6	1	0.5-4.5	0-0	0 :		i	Inactiv	e)	
11/17	at	NYG	0	3	0-0	0-0	0	: 0	1	0-0	0-0	0 :	2	0	0-0	0-0	0	:		(1	nactive	9)		8	0	0-0	1-10	1 :	0	1	0-0	0-0	0
11/24		Min	2	4	0-0	0-0	0	: 1	1	0-0	0-0	0	2	1	0-0	0-0	0	:			nactive			4	3	0-0	0-0	0 :	2	1	0-0	0-0	0
11/28	at	Det	1	4	0-0	0-0	0	: 0	0	0-0	0-0	0 :	0	0	0-0	0-0	0	:	7	0`	0-0	1-0	3	4	0	0-0	1-0	1:		(	Inactiv	9)	
12/8		Atl	3	0	0-0	0-0	0	: 0	3	0-0	0-0	0 :	0	0	0-0	0-0	0	:	2	0	0-0	0-0	0	5	2	0-0	0-0	0:		i	Inactiv	e)	
12/15	at	Dal	2	0	0-0	0-0	0	: 1	0	0-0	0-0	0 :	0	0	0-0	0-0	0	:	5	0	0-0	15	3	9	0	0-0	1-0	2 :		,	Inactiv	,	
12/22		Pit	0	2	0-0	0-0	0	: 0	2	0-0	0-0	0:	0	0	0-0	0-0	0	:	4	1	0-0	0-0	2	3	1	0-0	0-0	0:	1	0	0-0	0-0	0
12/29	at	Chi	2	1	0-0	0-0	1	: 0	4	0-0	0-0	0 :	0	0	0-0	0-0	0	÷	1	2	0-0	1-7	2	5	1	0-0	0-0	2:		(	Inactiv	9)	
SEAS	NC		18	29	0-0	0-0	3	: 14	22	0-0	0-0	0 :	12	3	0-0	0-0	1	:	57	7	0-0	4-3	25	68	23	2.5-16.5	3-10	14 :	5	6	0-0	0-0	0
CARE	ER	43	37	483 9	5-45.5	0-0	37	119	108	10.5-65.5	0-0	7	12	3	0-0	0-0	1	∃1	38	27	1-8 1	3-103	64	308	77	4.5-29.5	25-421	125	56	48	3.5-10	0-0	1
1/5		SF	5	2	0-0	0-0	0	: 2	2	0-0	0-0	0 :	0	0	0-0	0-0	0	:	0	0	0-0	0-0	0	2	0	0-0	1-17	3:	0	1	0-0	0-0	0

N.Palmer				S.Barrington				J.Boyd			S.Richardson			J.Worthy			V.Aiyewa													
		ι	JT	Α	Sk	Int	PD	: U1	ГΑ	Sk	Int	PD	UT	Α	Sk	Int	PD:	UT	Α	Sk	Int	PD	UT	A Sk Int	PD :	UT	Α	Sk	Int	PD
9/8	at	SF		_(Ir	nactive)			: -		(Inactiv	e)	_	: —	_(I	nactive)	_	_:		(F	PUP - r				(PUP - knee)	:		(Not	With T	eam)	
9/15		Was		(Ìr	nactive)	)		; (	0 (	0-0	0-0	0	:	(Ì	nactive)		:		(F	PUP - r	neck)		:	(PUP - knee)	:		(Not	With T	eam)	
9/22	at	Cin	0	0`	0-0	0-0	0	: (	0 (	0-0	0-0	0		(Ì	nactive)		:		(F	PUP - r	neck)			(PUP - knee)	:		(Not	With T	eam)	
10/6		Det		(Ir	nactive)	)		: (	0 (	0-0	0-0	0	:	(Ì	nactive)		:		(F	PUP - r	neck)			(PUP - knee)	:		(Not	With T	eam)	
10/13	at	Bal	0	0	0-0	0-0	0	; (	0 (	0-0	0-0	0	:	(Ì	nactive)		:		(F	PUP - r	neck)		:	(PUP - knee)	;		(Not	With T	eam)	
10/20		Cle	3	3	0-0	0-0	0	: (	0 (	0-0	0-0	0	0	0	0-0	0-0	0 :		(F	PUP - r	neck)			(PUP - knee)	:		(Prac	tice So	quad)	
10/27	at	Min	0	1	0-0	0-0	0	: (	0 (	0-0	0-0	0	0	0	0-0	0-0	0 :		(F	PUP - r	neck)			(PUP - knee)	:		(Prac	tice So	quad)	
11/4		Chi	6	1	0-0	0-0	0	: (	0 (	0-0	0-0	0		(1	nactive)		:		(F	PUP - r	neck)			(PUP - knee)	:		(Prac	tice So	quad)	
11/10		Phi	3	0	0-0	0-0	0	:	(Inju	red Re	serve)		:	(1	nactive)		:		(F	PUP - r	neck)			(PUP - knee)	:		(Prac	tice So	quad)	
11/17	at	NYG	0	1	0-0	0-0	0	:	(Inju	red Re	serve)		0	0	0-0	0-0	0 :		(F	PUP - r	neck)			(PUP - knee)	;		(Prac	tice So	quad)	
11/24		Min		(Ir	nactive	)		:	(Inju	red Re	serve)		0	0	0-0	0-0	0 :	0	0	0-0	0-0	0	1	0 0-0 0-0	0 :		(Prac	tice So	juad)	
11/28	at	Det		(Ir	nactive	)		:	(Inju	red Re	serve)		0	0	0-0	0-0	0 :	2	0	0-0	0-0	0		(Inactive)	:	0	0	0-0	0-0	0
12/8		Atl		(Ir	nactive	)		:	(Inju	ired Re	serve)		1	1	0-0	0-0	0:	1	1	0-0	0-0	0		(Inactive)	:	0	0	0-0	0-0	0
12/15	at	Dal		(Ir	nactive	)		:	(Inju	ired Re	serve)		3	0	0-0	0-0	0 :	1	0	0-0	0-0	0		(Inactive)	:	0	0	0-0	0-0	0
12/22		Pit		(Ir	nactive	)		:	(Inju	ired Re	serve)		: 0	2	0-0	0-0	0:	5	1	0-0	0-0	1	;	(Inactive)	:	0	0	0-0	0-0	0
12/29	at	Chi	0	0	0-0	0-0	0	:	(Inju	ired Re	serve)		0	1	0-0	0-0	0 :	1	0	0-0	0-0	0	0	0 0-0 0-0	0 :	0	0	0-0	0-0	0
SEAS	ON		12	6	0-0	0-0	0	: (	0	0-0	0-0	0	4	4	0-0	0-0	0 :	10	2	0-0	0-0	1	1	0 0-0 0-0	0 :	0	0	0-0	0-0	0
CARE	ER		12	6	0-0	0-0	0	: (	0 (	0-0	0-0	0	: 4	4	0-0	0-0	0 :	11	2	0-0	0-0	1	12	12 2.5-18.5 O-O	0 :	0	0	0-0	0-0	0
1/5		SF		(Ir	nactive)	)		:	(Inju	red Re	serve)		. 1	1	0-0	0-0	0 :	2	1	0-0	0-0	0	0	0 0-0 0-0	0 :	0	0	0-0	0-0	0

### **DEFENSIVE FUMBLE STATISTICS**

### **FORCED FUMBLES (13)**

B.Jones — (1) at Cincinnati, Sept. 22 (J.Gresham) C.Matthews — (2) at Cincinnati, Sept. 22 (B.Green-Ellis, A.Dalton)

N.Perry — (1) vs. Detroit, Oct. 6 (M.Stafford) M.Hyde — (1) at Baltimore, Oct. 13 (J.Flacco)

N.Perry — (1) at Baltimore, Oct. 13 (J.Flacco)

T.Williams — (1) vs. Philadelphia, Nov. 10 (N.Foles) A.Hawk — (1) vs. Minnesota, Nov. 24 (A.Peterson)

C.Matthews — (1) at Detroit, Nov. 28 (R.Bush) N.Perry — (1) at Detroit, Nov. 28 (M.Stafford)

M.Neal — (1) vs. Atlanta, Dec. 8 (M.Ryan)

J.Lattimore — (1) vs. Pittsburgh, Dec. 22 (L.Bell) T.Williams — (1) at Chicago, Dec. 29 (A.Jeffery)

### **FUMBLE RECOVERIES (11)**

A.Hawk — (1) at Cincinnati, Sept. 22 (J.Gresham)

M.Jennings — (1) at Cincinnati, Sept. 22 (B.Green-Ellis) B.Jones — (1) at Cincinnati, Sept. 22 (A.Dalton)

D.Jones — (1) at Baltimore, Oct. 13 (J.Flacco)

A.Mulumba — (1) vs. Philadelphia, Nov. 10 (N.Foles)

A.Mulumba — (1) vs. Minnesota, Nov. 24 (A.Peterson)

M.Burnett — (1) at Detroit, Nov. 28 (R.Bush)

M.Burnett — (1) at Detroit, Nov. 28 (M.Stafford)

J.Jolly — (1) vs. Atlanta, Dec. 8 (M.Ryan) T.Williams — (1) vs. Pittsburgh, Dec. 22 (L.Bell)

M.Burnett — (1) at Chicago, Dec. 29 (A.Jeffery)

#### POSTSEASON (1)

M.Hyde — (1) vs. San Francisco, Jan. 5 (M.Crabtree)

### **POSTSEASON (0)**

### **QUARTERBACK SACKS (44-238)**

```
San Francisco:
                                            J.Jolly 1-2, C.Matthews 1-6
9/8
                                  (2-8)
9/15
                 Washington:
                                            D.House 1-6
9/22
                   Cincinnati:
                                 (4-20)
                                            M.Daniels 1-3, M.Jennings 1-4, C.Matthews 1-5, T.Williams 1-8
                                           N.Perry 2-18, B.Jones 1-6, C.Matthews 1-12, M.Neal 1-4
A.Hawk 3-18, M.Hyde 1-10, N.Perry 1-1
10/6
                      Detroit:
                                 (5-40)
                                 (5-29)
10/13
                    Baltimore:
        at
10/20
                    Cleveland:
                                 (3-16)
                                            M.Daniels 1-10, J.Lattimore 1-2, T.Williams 1-4
10/27
                   Minnesota:
                                 (3-13)
                                            M.Daniels 2-13, J.Lattimore 1-0
11/4
                     Chicago:
                                  (1-1)
                                            D.Jones 1-1
11/10
                                 (3-17)
                 Philadelphia:
                                            D.Jones 2-8, M.Daniels 0.5-4.5, T.Williams 0.5-4.5
                                 (4-23)
11/17
                  N.Y. Giants:
                                            A.Hawk 1-1, B.Jones 1-9, C.Matthews 1-7, M.Neal 1-6
        at
11/24
                   Minnesota:
                                 (6-18)
                                            C.Matthews 2-9, M.Daniels 1-2, A.Hawk 1-1, B.Jones 1-5, M.Neal 1-1
11/28
                      Detroit:
                                 (1-10)
                                            M.Neal 1-4
                      Atlanta:
                                  (1-4)
12/8
                                 (3-26)
                      Dallas:
                                            M.Daniels 1-11, M.Neal 1-2, D.Jones 0.5-6.5, C.Matthews 0.5-6.5
12/15
       at
                   Pittsburgh:
                                            C.Matthews 1-5
12/22
                                  (1-5)
12/29
                     Chicago:
                                  (1-2)
                                            A.Mulumba 1-2
SEASON TOTALS: (44-238) C.Matthews 7.5-50.5, M.Daniels 6.5-43.5, A.Hawk 5-20, M.Neal 5-17, N.Perry 4-29, D.Jones 3.5-15.5, B.Jones 3-20,
  T.Williams 2.5-16.5, J.Lattimore 2-2, D.House 1-6, M.Hyde 1-10, M.Jennings 1-4, J.Jolly 1-2, A.Mulumba 1-2
                                            M.Daniels 1-5, B.Jones 1-0, N.Perry 1-8
               San Francisco:
                                (3-13)
```

# QUARTERBACK HITS (108)

```
San Francisco:
                                               (5)
(8)
(8)
                                                          C.Matthews 4, M.Neal 1
9/15
                       Washington:
                                                         M.Daniels 2, C.Matthews 2, J.Jolly 1, B.Jones 1, M.Neal 1, T.Williams 1
9/22
                                                         C.Matthews 2, M.Daniels 1, A.Hawk 1, M.Jennings 1, B.Jones 1, D.Jones 1, T.Williams 1
          at
                         Cincinnati:
                                               (7)
(6)
                                                         N.Perry 3, B.Jones 1, C.Matthews 1, J.McMillian 1, M.Neal 1
A.Hawk 1, M.Hyde 1, D.Jones 1, J.Lattimore 1, M.Neal 1, N.Perry 1
A.Hawk 3, M.Daniels 2, M.Hyde 2, D.Jones 1, M.Neal 1, N.Palmer 1, B.Raji 1
10/6
                             Detroit:
10/13
                          Baltimore:
         at
10/20
                         Cleveland:
                                              (11)
                                                         M.Daniels 2, J.Jolly 1, D.Jones 1, J.Lattimore 1, A.Mulumba 1, M.Neal 1, N.Palmer 1, T.Williams 1
M.Neal 2, M.Daniels 1, J.Jolly, 1 B.Jones 1, D.Jones 1, N.Palmer 1, B.Raji 1, S.Shields 1
                                               (9)
(9)
10/27
          at
                        Minnesota:
11/4
                           Chicago:
11/10
                      Philadelphia:
                                               (4)
                                                         M.Daniels 2, D.Jones 2
                                               (4)
(7)
                                                         M.Daniels 1, D.Jones 1, C.Matthews 1, M.Neal 1
C.Matthews 4, M.Neal 2, M.Daniels 1
11/17
                        N.Y. Giants:
11/24
                        Minnesota:
                                               (5)
                                                         N.Perry 2, M.Daniels 1, C.Matthews 1, R.Pickett 1
11/28
         at
                             Detroit:
                                                         C.Matthews 4, M.Neal 3, N.Perry 2, D.Jones 1, B.Raji 1
C.Matthews 5, M.Neal 2, J.Boyd 1, M.Daniels 1, D.Jones 1
12/8
                             Atlanta:
12/15
                              Dallas:
12/22
                        Pittsburgh:
                                                         M.Daniels 2, C.Matthews 1
                                               (3)
12/29
                                                         A.Mulumba 1
                           Chicago:
                                               (1)
SEASON TOTALS: (108) C.Matthews 25, M.Daniels 16, M.Neal 16, D.Jones 10, N.Perry 8, A.Hawk 5, B.Jones 4, M.Hyde 3, J.Jolly 3,
```

N.Palmer 3, B.Raji 3, T.Williams 3, J.Lattimore 2, A.Mulumba 2, J.Boyd 1, M.Jennings 1, J.McMillian 1, R.Pickett 1, S.Shields 1

M.Daniels 1, D.Jones 1, A.Mulumba 1, N.Perry 1 San Francisco:

### **PASSES DEFENSED (92)**

```
S.Shields 3, T.Williams 1
                 San Francisco:
9/15
                                                S.Shields 4, T.Williams 2, D.House 1, M.Neal 1, N.Perry 1, R.Pickett 1
                   Washington:
                                    (10)
                                                 J.McMillian 1, R.Pickett 1, S.Shields 1
9/22
                     Cincinnati:
        at
10/6
                        Detroit:
                                     (11)
                                                M.Burnett 2, M.Jennings 2, S.Shields 2, T.Williams 2, D.House 1, B.Jones 1, C.Matthews 1
10/13
                     Baltimore:
                                                D.House 3, A.Hawk 1
                                      (8)
(3)
                                                D.House 3, S.Shields 2, C.Banjo 1, M.Burnett 1, A.Hawk 1
M.Burnett 1, S.Shields 1, T.Williams 1
10/20
                     Cleveland:
10/27
        at
                    Minnesota:
                                                S.Shields 2, T.Williams 2, M.Burnett 1, C.Hayward 1, M.Hyde 1
                       Chicago:
11/4
                                      (7)
                   Philadelphia:
11/10
                                      (0)
                                      (5)
11/17
                                                C.Matthews 2, J.Bush 1, D.House 1, T.Williams 1
                    N.Y. Giants:
                                                D.House 3, M.Hyde 1
S.Shields 3, D.House 1, T.Williams 1
11/24
                    Minnesota:
                                      (4)
11/28
                         Detroit:
                                      (5)
        at
                                                J.Bush 2, M.Burnett 1, A.Hawk 1, J.Jolly 1
S.Shields 3, M.Burnett 2, T.Williams 2, J.Bush 1, A.Hawk 1, M.Hyde 1, B.Jones 1
S.Shields 2, A.Hawk 1, M.Hyde 1, S.Richardson 1
                                      (5)
12/8
                         Atlanta:
12/15
                         Dallas:
12/22
                    Pittsburgh:
                                      (5)
                                                S.Shields 2, T.Williams 2, M.Burnett 1, J.Bush 1, R.Pickett 1
12/29
                       Chicago:
SEASON TOTALS: (92) S.Shields 25, T.Williams 14, D.House 13, M.Burnett 9, J.Bush 5, A.Hawk 5, M.Hyde 4, C.Matthews 3, R.Pickett 3,
  M.Jennings 2, B.Jones 2, C.Banjo 1, C.Hayward 1, J.Jolly 1, J.McMillian 1, M.Neal 1, N.Perry 1, S.Richardson 1
                San Francisco:
                                                D.House 3, T.Williams 3, M.Burnett 1, M.Hyde 1,
```

### **INDIVIDUAL STATISTICS, SPECIAL TEAMS**

<b>PUNT</b>	ING	T.Masthay											
		No	<u>Yds</u>	Avg	<u>TB</u>	<u>In20</u>	Lg	Bk Net					
9/8 at	SF	6	277	46.2	0	1	51	0 44.8					
9/15	Was	3	121	40.3	0	1	51	0 37.3					
9/22 at	Cin	3	130	43.3	0	3	55	0 43.3					
10/6	Det	3	141	47.0	2	1	60	0 33.7					
10/13 at	Bal	6	329	54.8	2	0	61	0 41.8					
10/20	Cle	3	90	30.0	0	1	35	0 30.0					
10/27 at	Min	0	0	0.0	0	0	0	0.0					
11/4	Chi	6	250	41.7	0	4	52	0 37.8					
11/10	Phi	2	96	48.0	0	1	51	0 48.0					
11/17 at	NYG	4	180	45.0	0	1	52	0 37.0					
11/24	Min	8	326	40.8	0	3	48	0 40.8					
11/28 at	Det	6	287	47.8	0	2	52	0 40.2					
12/8	Atl	3	142	47.3	0	2	62	0 44.7					
12/15 at	Dal	4	197	49.3	1	1	54	0 42.5					
12/22	Pit	5	208	41.6	0	1	51	0 33.4					
12/29 at	Chi	2	80	40.0	0	0	50	0 15.5					
SEASON	1	64	2854	44.6	5	22	62	0 39.0					
CAREER	₹	260 1	1517	44.3	19	100	71	1 38.5					
1/5	SF	5	197	39.4	0	1	48	0 35.4					

FG
9/8 at SF 0/0 4/4 4
9/8 at SF 0/0 4/4 4 9/15 Was 1/1 5/5 8 9/22 at Cin 3/3 3/3 12 10/6 Det 5/5 1/1 16 10/13 at Bal 4/5 1/1 13
9/15     Was     1/1     5/5     8     -     -     -     -       9/22     at     Cin     3/3     3/3     12     -     -     -     -       10/6     Det     5/5     1/1     16     -     -     -     -       10/13     at     Bal     4/5     1/1     13     -     -     -     -
9/22 at Cin 3/3 3/3 12
10/13 at Bal 4/5 1/1 13
10/00 01- 1/0 1/1 7 0 0 0 0
10/20 Cle 1/2 4/4 7 2 0 0.0 0
10/27 at Min 3/3 5/5 14 5 3 42.9 0
11/4 Chi 2/2 2/2 8 4 0 0.0 0
11/10 Phi 2/4 1/1 7 2 2 50.0 0
11/17 at NYG 2/2 1/1 7 2 1 33.3 0
11/24 Min 2/2 2/2 8 5 0 0.0 1
11/28 at Det 1/1 1/1 4 2 1 33.3 0
12/8 Atl 3/3 1/1 10 6 0 0.0 0
12/15 at Dal 1/1 4/4 7 2 5 71.4 0
12/22 Pit 1/1 4/4 7 5 1 16.7 0
12/29 at Chi 2/2 3/3 9 7 0 0.0 0
SEASON 33/37 42/42 141 42 13 27.7 1
CAREER 185/235 348/350 903 449 144 24.6 12
1/5 SF 2/2 2/2 8 3 1 25.0 0

		Kickoffs						
					No.		TB	
		<u>FG</u>	<u>PAT</u>	<u>Pts</u>	Ret	<u>TB</u>	<u>Pct</u>	<u>OB</u>
9/8 a	t SF	0/0	0/0	0	2	3	60.0	0
9/15	Was	0/0	0/0	0	3	4	57.1	0
9/22 a	t Cin	0/0	0/0	0	4	2	33.3	0
10/6	Det	0/0	0/0	0	2	5	71.4	0
10/13 a	t Bal	0/0	0/0	0	4	1	20.0	0
10/20	Cle	0/0	0/0	0	2	2	40.0	0
10/27 a	t Min	0/0	0/0	0	1	0	0.0	0
11/4	Chi	0/0	0/0	0	-	-	-	-
11/10	Phi	0/0	0/0	0	-	-	-	-
11/17 a	t NYG	0/0	0/0	0	-	-	-	-
11/24	Min	0/0	0/0	0	-	-	-	-
11/28 a	t Det	0/0	0/0	0	1	0	0.0	0
12/8	Atl	0/0	0/0	0	-	-	-	-
12/15 a	t Dal	0/0	0/0	0	-	-	-	-
12/22	Pit	0/0	0/0	0	-	-	-	-
12/29 a	t Chi	0/0	0/0	0	-	-	-	-
SEASO	N	0/0	0/0	0	19	17	47.2	0
CARE	ER	0/0	0/0	0	21	17	44.7	0
1/5	SF	0/0	0/0	0	-	-	-	-

T.Masthay

### **BLOCKED KICKS**

**BLOCKED PUNTS** PACKERS (2)

(1) vs. Chicago, Nov. 4 (J.Lattimore)

KICK	OFF	М.Н	yde			
RETU	<b>RNS</b>	No	<u>Yds</u>	Avg	Lg	<u>TD</u>
9/8 at	SF	0	0	0.0	0	0
9/15	Was	0	0	0.0	0	0
9/22 at	Cin	0	0	0.0	0	0
10/6	Det	0	0	0.0	0	0
10/13 at	Bal	0	0	0.0	0	0
10/20	Cle	0	0	0.0	0	0
10/27 at	Min	0	0	0.0	0	0
11/4	Chi	2	50	25.0	31	0
11/10	Phi	4	69	17.3	27	0
11/17 at	NYG	3	69	23.0	27	0
11/24	Min	2	41	20.5	21	0
11/28 at	Det	2	41	20.5	26	0
12/8	Atl	3	76	25.3	31	0
12/15 at	Dal	0	0	0.0	0	0
12/22	Pit	5	167	33.4	70	0
12/29 at	Chi	1	18	18.0	18	0
SEASO	N	22	531	24.1	70	0
CAREE	7	22	531	24.1	70	0
1/5	SF	0	0	0.0	0	0

ADDITIONAL REGULAR-SEASON KICKOFF RETURNS: J.Ross 3-40 at SF (Sept. 8), 1-14 vs. Was (Sept. 15), 2-21 at Cin (Sept. 22); R.Cobb 1-10 vs. Was (Sept. 15); M.Hill 1-19 at Bal (Oct. 13); J.Franklin 1-26 vs. Cle (Oct. 20), 2-34 at Min (Oct. 27), 1-22 vs. Min (Nov. 24); J.Kuhn 1-19 vs. Cle (Oct. 20), 1-21 vs. Atl (Dec. 8); C.Banjo 1-12 vs. Chi (Nov. 4); J.Stoneburner 1-0 vs. Pit (Dec. 22); K.Bell 1-22 at Chi (Dec. 29)

ADDITIONAL POSTSEASON KICKOFF RETURNS: R.Cobb 4-87 vs. SF (Jan. 5); K.Bell 1-18 vs. SF (Jan. 5)

PUNT	D 0 - 1-1					:					
	R.Cobb						lyde				
<u>RETURNS</u>	No Yo		FC	Lg	<u>TD</u>	<u>No</u>	<u>Yds</u>	<u>Avg</u>	FC	Lg	<u>TD</u>
9/8 at SF	1 '	16 16.0	1	16	0	0	0	0.0	0	0	0
9/15 Was	0	0.0	2	0	0	0	0	0.0	0	0	0
9/22 at Cin	0	0.0	1	0	0	. 0	0	0.0	0	0	0
10/6 Det	2	7 3.5	0	7	0	2	7	3.5	0	5	0
10/13 at Bal	0	0.0	1	0	0	5	68	13.6	0	23	0
10/20 Cle	(Iniure	d Reserve	- DFR)			1	18	18.0	1	18	0
10/27 at Min	(Injure	d Reserve	- DFRÍ			2	93	46.5	0	93t	1
11/4 Chi		d Reserve				2	12	6.0	2	12	0
11/10 Phi		d Reserve				1	2	2.0	0	2	0
11/17 at NYG		d Reserve				3	34	11.3	1	14	Ō
11/24 Min		d Reserve				3	8	2.7	3	8	Õ
11/28 at Det		d Reserve				: 0	0	0.0	1	0	Ô
12/8 Atl		d Reserve				1	12	12.0	3	12	Õ
12/15 at Dal		d Reserve				: 1	26	26.0	0	26	Ô
12/22 Pit		d Reserve				2	16	8.0	2	10	0
12/22 Tit	0	0 0.0	0111)	0	0		0	0.0	1	0	0
						. 04			11		
SEASON		23 7.7	5	16	0	24	296	12.3	14	93t	1
CAREER		10 10.2	44	80t	2_	24	296	12.3	14	93t	1
1/5 SF	0	0.0	0	0	0	0	0	0.0	1	0	0

ADDITIONAL PUNT RETURNS: J.Ross 1-9 at SF (Sept. 8), 1-11 vs. Was (Sept. 15); J.Kuhn 1-0 at Bal (Oct.

### SPECIAL TEAMS FUMBLE STATISTICS

FORCED FUMBLES (1)

POSTSEASON (0)

R.Francois — at Cin, Sept. 22 (B.Tate) **FUMBLE RECOVERIES (0)** 

POSTSEASON (0)

### **ONSIDE KICK RECOVERIES**

OWN KICKS (1/1)

POSTSEASON (0)

Success - J.Lattimore vs. Chi (Nov. 4)

**OPPONENT KICKS (0/4)** 

POSTSEASON (0)

Failed - J.Nelson vs. Det (Oct. 6)

Failed - J.Haden (Illegal Touch) vs. Cle (Oct. 20)

Failed – J.Robinson (Illegal Touch) at Min (Oct. 27)

Failed – J.Nelson at Min (Oct. 27)

**BLOCKED PATs** 

(1) at Cincinnati, Sept. 22 (D.Jones)

**OPPONENTS (0)** 

### **BLOCKED KICKS POSTSEASON**

PACKERS (0)

**BLOCKED PUNTS** 

**BLOCKED FIELD GOALS** 

**BLOCKED FIELD GOALS** 

**BLOCKED PATS** 

### **DRIVE STATISTICS**

PAU	KFR2 2CAL	ting di	tive2	lgam	1 <b>e</b> -Dy-g	<b>Jame</b> J		
	<u>Opponent</u>		<u>Yards</u>				Scoring Play	<b>Quarterback</b>
9/8	at San Francisco	6	80	1:47	TD	1	A.Rodgers 5 pass to R.Cobb	A.Rodgers
9/8	at San Francisco	8	62	1:16	TD	2	A.Rodgers 12 pass to J.Finley	A.Rodgers
9/8	at San Francisco	7	69	2:48	TD	3	A.Rodgers 8 pass to J.Nelson	A.Rodgers
9/8	at San Francisco	8	76	2:30	TD	4	E.Lacy 2 run	A.Rodgers
9/15	Washington	14	70	6:58	FG	1	M.Crosby 28 field goal	A.Rodgers
9/15	Washington	4	42 75	0:41	TD TD	1 2	A.Rodgers 35 pass to R.Cobb	A.Rodgers A.Rodgers
9/15 9/15	Washington	8 6	90	3:13 2:57	TD	2	A.Rodgers 14 pass to J.Nelson	•
9/15	Washington Washington	4	60	1:53	TD	3	A.Rodgers 3 pass to J.Finley A.Rodgers 15 pass to J.Nelson	A.Rodgers A.Rodgers
9/15	Washington	4	80	1:34	TD	3	J.Starks 32 run	A.Rodgers
9/22	at Cincinnati	4	3	0:46	FG	2	M.Crosby 41 field goal	A.Rodgers
9/22	at Cincinnati	7	20	3:11	FG	2	M.Crosby 19 field goal	A.Rodgers
9/22	at Cincinnati	12	70	5:35	FG	2	M.Crosby 26 field goal	A.Rodgers
9/22	at Cincinnati	9	80	3:20	TD	3	J.Franklin 2 run	A.Rodgers
9/22	at Cincinnati	5	92	1:48	TD	3	A.Rodgers 7 pass to J.Jones	A.Rodgers
10/6	Detroit	15	72	7:50	FG	1	M.Crosby 26 field goal	A.Rodgers
10/6	Detroit	12	36	3:55	FG	2	M.Crosby 52 field goal	A.Rodgers
10/6	Detroit	5	76	2:20	FG	3	M.Crosby 31 field goal	A.Rodgers
10/6	Detroit	2	78	0:54	TD	3	A.Rodgers 83 pass to J.Jones	A.Rodgers
10/6	Detroit	9	56	4:35	FG	4	M.Crosby 42 field goal	A.Rodgers
10/6	Detroit	7	43	3:11	FG	4	M.Crosby 45 field goal	A.Rodgers
10/13	at Baltimore	6	53	1:49	FG	1	M.Crosby 45 field goal	A.Rodgers
10/13		1	0	0:02	FG	2	M.Crosby 31 field goal	None
	at Baltimore	6	38	3:04	FG	3	M.Crosby 50 field goal	A.Rodgers
	at Baltimore	4	80	2:22	TD	3	A.Rodgers 64 pass to J.Nelson	A.Rodgers
10/13		12	72	7:35	FG	<u>4</u> 1	M.Crosby 31 field goal	A.Rodgers
10/20	Cleveland Cleveland	4 11	40 56	1:38 5:49	TD TD	1	A.Rodgers 10 pass to J.Finley	A.Rodgers
	Cleveland	14	61	5:08	FG	2	E.Lacy 1 run M.Crosby 26 field goal	A.Rodgers A.Rodgers
	Cleveland	5	69	2:39	TD	4	A.Rodgers 1 pass to J.Nelson	A.Rodgers
	Cleveland	4	54	2:23	TD	4	A.Rodgers 20 pass to J.Boykin	A.Rodgers
10/27		14	90	7:24	TD	1	A.Rodgers 11 pass to J.Nelson	A.Rodgers
10/27	at Minnesota	17	70	8:24	FG	2	M.Crosby 30 field goal	A.Rodgers
10/27		3	80	1:31	TD	2	A.Rodgers 76 pass to J.Nelson	A.Rodgers
10/27	at Minnesota	15	80	8:10	TD	3	E.Lacy 1 run	A.Rodgers
10/27		9	74	5:32	TD	4	J.Starks 25 run	A.Rodgers
10/27	at Minnesota	10	53	6:36	FG	4	M.Crosby 20 field goal	A.Rodgers
10/27	at Minnesota	6	16	1:49	FG	4	M.Crosby 45 field goal	A.Rodgers
11/4	Chicago	8	68	2:36	FG	1	M.Crosby 30 field goal	A.Rodgers
11/4	Chicago	1	32	0:07	TD	1	J.Starks 32 run	S.Wallace
11/4	Chicago	2	57	0:53	TD	3	E.Lacy 1 run	S.Wallace
11/4	Chicago	10	46	4:19	FG	3	M.Crosby 23 field goal	S.Wallace
	Philadelphia	9	72	1:14	FG	2	M.Crosby 26 field goal	S.Tolzien
	Philadelphia	7	86	4:06	TD	3	S.Tolzien 22 pass to B.Bostick	S.Tolzien
	Philadelphia	8	54	2:51	FG	2	M.Crosby 35 field goal	S.Tolzien
11/17 11/17		7	76	3:42	FG FG		M.Crosby 24 field goal	S.Tolzien
	at N.Y. Giants	4 5	24 83	0:43 2:42	TD	2 4	M.Crosby 57 field goal E.Lacy 4 run	S.Tolzien S.Tolzien
11/24		11	87	5:59	TD	1	S.Tolzien 6 run	S.Tolzien
11/24	Minnesota	9	80	2:40	TD	4	E.Lacy 3 run	M.Flynn
11/24		12	76	5:10	TD	4	M.Flynn 6 pass to J.Boykin	M.Flynn
11/24	Minnesota	10	60	1:41	FG	4	M.Crosby 27 field goal	M.Flynn
11/24	Minnesota	10	77	4:35	FG	OT	M.Crosby 20 field goal	M.Flynn
11/28	at Detroit	5	24	2:10	FG	2	M.Crosby 54 field goal	M.Flynn
12/8	Atlanta	18	90	9:07	TD	1	E.Lacy 1 run	M.Flynn
12/8	Atlanta	11	40	5:04	FG	2	M.Crosby 40 field goal	M.Flynn
12/8	Atlanta	6	58	3:12	FG	3	M.Crosby 33 field goal	M.Flynn
12/8	Atlanta	12	68	6:41	FG	3	M.Crosby 25 field goal	M.Flynn
12/8	Atlanta	4	21	1:49	TD	4	M.Flynn 2 pass to A.Quarless	M.Flynn
12/15	at Dallas	6	41	3:16	FG	1	M.Crosby 57 field goal	M.Flynn
12/15		4	80	1:52	TD	3	M.Flynn 13 pass to J.Nelson	M.Flynn
12/15		12	80	5:24	TD	3	M.Flynn 3 pass to A.Quarless	M.Flynn
12/15		5	22	2:14	TD	4	M.Flynn 11 pass to J.Starks	M.Flynn
12/15		10	80	3:38	TD	4	M.Flynn 3 pass to J.Jones	M.Flynn
	at Dallas	7	50	1:15	TD	4	E.Lacy 1 run	M.Flynn
	Pittsburgh	13	87	5:19	TD	1	M.Flynn 5 pass to J.Boykin	M.Flynn
	Pittsburgh	7	71	2:49	TD	2	E.Lacy 14 run	M.Flynn
	Pittsburgh	4	3	1:07	TD	3	E.Lacy 2 run	M.Flynn
	Pittsburgh	6	19	2:56	FG	4	M.Crosby 22 field goal	M.Flynn
12/22 12/29		6 10	58	3:13	TD FG	2	J.Kuhn 1 run M.Crosby 33 field goal	M.Flynn
12/29	at Chicago at Chicago	6	49 41	4:46 2:41	FG TD	2	J.Boykin 15 fumble recovery	A.Rodgers A.Rodgers
12/29	at Chicago	7	19	1:45	FG	2	M.Crosby 27 field goal	A.Rodgers
12/29	at Chicago	7	80	3:19	TD	3	A.Rodgers 7 pass to R.Cobb	A.Rodgers
12/29	at Chicago	6	77	3:17	TD	4	E.Lacy 6 run	A.Rodgers
12/29	at Chicago	15	87	5:46	TD	4	A.Rodgers 48 pass to R.Cobb	A.Rodgers
1/5	San Francisco	14	70	7:18	TD	2	A.Rodgers 5 pass to J.Nelson	A.Rodgers
1/5	San Francisco	9	59	2:48	FG	2	M.Crosby 34 field goal	A.Rodgers
1/5	San Francisco	12	80	6:13	TD	4	J.Kuhn 1 run	A.Rodgers
1/5	San Francisco	11	61	5:25	FG	4	M.Crosby 24 field goal	A.Rodgers
						•	, · · · · · · · · · · · · · · · · ·	

### Scoring-Drive Length, Regular Season

	rac	KCIS	Opponent					
<u>Length</u>	<u>TD</u>	<u>FG</u>	TD	FG				
(minus)	0	0	0	1				
0—9	2	2	1	0				
10—19	0	3	3	0				
20-29	2	4	1	3				
30-39	1	2	2	1				
40-49	3	5	3	3				
50-59	4	5	4	4				
60-69	5	4	8	6				
70—79	7	8	9	2				
80-89	15	0	13	3				
90—99	4	0	2	1				
SEASON	43	33	46	24				

### Scoring-Drive Length, Postseason

_	Pac	kers	Opponent					
Length	<u>TD</u>	FG	TD TD	FG				
(minus)	0	0	0	0				
0—9	0	0	0	0				
10—19	0	0	0	0				
20-29	0	0	0	0				
30-39	0	0	0	0				
40-49	0	0	0	1				
50-59	0	1	0	0				
60-69	0	1	2	2				
70—79	1	0	0	0				
80—89	1	0	0	0				
90—99	0	0	0	0				
SEASON	2	2	2	3				

### Possessions at a glance

		Avg.	*3-Plays	Snaps/
Reg. Season	No.	Snaps	& Out	TD
Packers	186	5.8	38	25.0
Opponent	180	5.6	38	22.1
* loop if turnor	or no fire	t downo or or	oro	

### Possessions at a glance

		Avg.	*3-Plays	Snaps/
<u>Postseason</u>	No.	Snaps	& Out	TD
Packers	9	6.8	4	30.5
Opponent	9	7.0	2	31.5
*—less if turnov	er, no firs	t downs or so	ore	

### **Game-Opening Drives**

			Pac	kers		Opp	Opponent					
Gam	e		<u>Pts</u>	FD	<u>Yds</u>	<u>Pts</u>	FD	Yds				
9/8	at	SF	0	0	2	0	0	8				
9/15		Was	3	4	70	0	1	20				
9/22	at	Cin	0	2	34	7	5	80				
10/6		Det	3	5	72	0	3	35				
10/13	at	Bal	3	2	53	0	0	-10				
10/20		Cle	7	2	40	0	0	1				
10/27	at	Min	7	6	90	0	1	21				
11/4		Chi	3	3	68	7	4	71				
11/10		Phi	0	3	44	0	2	18				
11/17	at	NYG	0	0	2	0	2	21				
11/24		Min	0	0	-6	0	1	3				
11/28	at	Det	0	2	30	0	4	69				
12/8		Atl	7	7	90	0	3	42				
12/15	at	Dal	3	1	41	3	3	52				
12/22		Pit	0	0	1	0	2	24				
12/29	at	Chi	0	5	75	0	0	7				
SEAS	ON		36	42	706	17	31	462				
1/5		SF	0	0	9	3	3	69				

### **Second-Half Opening Drives**

	•		<b>•</b> •	••••	–			
			Pac	kers		Орр	onen	t
<u>Gam</u>	<u>e</u>		<u>Pts</u>	<u>FD</u>	<u>Yds</u>	<u>Pts</u>	FD	<u>Yds</u>
9/8	at	SF	0	0	5	7	5	85
9/15		Was	0	0	-12	0	0	8
9/22	at	Cin	7	6	80	0	2	38
10/6		Det	0	1	20	0	2	19
10/13	at	Bal	0	0	6	0	0	-7
10/20		Cle	0	3	40	0	0	9
10/27	at	Min	7	6	80	0	0	-6
11/4		Chi	7	2	57	0	0	3
11/10		Phi	0	1	15	7	2	84
11/17	at	NYG	0	1	31	3	1	40
11/24		Min	0	0	0	0	0	0
11/28	at	Det	0	0	-1	7	3	63
12/8		Atl	0	0	-5	0	0	3
12/15	at	Dal	7	2	80	3	4	48
12/22		Pit	0	4	44	7	4	75
12/29	at	Chi	0	0	9	7	3	30
SEAS	ON		28	26	449	41	26	492
1/5		SF	0	0	2	0	0	-5

-	-		-	Armed To	O	-
DRIV		24 3	^	7		
	V P,		Н			

VADDE	CAINED	VNVIAGIO	REGULAR SEASON
TANDO	-UAINEU	HANALTƏIƏ.	. NEUULAN ƏLAƏUN

	1st Down		1st Down 2nd Down		3rd Down 4th Down			Season			By Quarter			By Half								
	<u>Att</u>	<u>Yds</u>	Avg	<u>Att</u>	<u>Yds</u>	Avg	<u>Att</u>	<u>Yds</u>	Avg	<u>Att</u>	<u>Yds</u>	Avg	<u>Att</u>	<u>Yds</u>	Avg	<u>1st</u>	2nd	3rd	<u>4th</u>	<u>1st</u>	2nd	<u>OT</u>
Packers	482	2643	5.5	363	2348	6.5	216	1268	5.9	13	145	11.2	1074	6404	6.0	1269	1601	1750	1669	2870	3419	115
Opponents	456	2582	5.7	338	2055	6.1	204	1189	5.8	17	130	7.7	1015	5956	5.9	1353	1496	1518	1505	2849	3023	84

### **YARDS-GAINED ANALYSIS, POSTSEASON**

	1st	1st Down		n 2nd Down		3rd Down 4t		4th E	4th Down		Season		By Quarter			By Half						
	<u>Att</u>	<u>Yds</u>	Avg	<u>Att</u>	<u>Yds</u>	Avg	<u>Att</u>	<u>Yds</u>	Avg	<u>Att</u>	<u>Yds</u>	Avg	Att	<u>Yds</u>	Avg	<u>1st</u>	2nd	3rd	<u>4th</u>	<u>1st</u>	2nd	<u> </u>
Packers	23	100	4.4	22	126	5.7	11	29	2.6	1	26	26.0	61	281	4.6	6	134	42	99	140	141	0
0																						

### **DRIVE ENGINEERING, REGULAR SEASON**

	Drives	Drives e	ended by		<del></del>						Points
QB	Started	<u>TD</u>	FG	MFG	<u>PUNT</u>	BLK	DOWN	TO	SAF	CLK	<u>Yielded</u>
A.Rodgers	88	25	19	2	26	0	1	9	0	6	231
M.Flynn	57	13	8	0	21	0	0	8	1	6	112
S.Tolzien	28	3	4	1	11	0	2	5	0	2	33
S.Wallace	12	2	1	1	6	0	0	1	0	1	17
No QB	1	0	1	0	0	0	0	0	0	0	3
Packers	186	43	33	4	64	0	3	23	1	15	374
Opponents	180	46	24	6	70	1	5	22	0	6	391

### **DRIVE ENGINEERING, POSTSEASON**

	Drives	Drives e	ended by								Points
QB	Started	<u>TD</u>	FG	MFG	<u>PUNT</u>	BLK	DOWN	<u>TO</u>	SAF	CLK	Yielded
A.Rodgers	9	2	2	0	5	0	0	0	0	0	20
Packers	9	2	2	0	5	0	0	0	0	0	20
Opponents	9	2	3	0	3	0	0	1	0	0	23

### **RED-ZONE EFFICIENCY**

_	Regular	r Season	Posts	eason
	Packers	Opponent	<b>Packers</b>	Opponent
Times Penetrated Opponent 20	65	57	4	4
Total Scores	56	50	4	4
Touchdowns	33	35	2	1
Field Goals-Attempts	23-24	15-16	2-2	3-3
Touchdown Percentage		.614	.500	.250
Scoring Percentage		.877	1.000	1.000
Turnovers	4	2	0	0
Downs	1	2	0	0
Missed Field Goals	1	2	0	0
Time Ran Out	1	0	0	0
Ended Not Trying To Score	2	1	0	0
Scores From Outside/At 20	20	19	0	0
Touchdowns	10	10	0	0
Field Goals	10	۵	Λ	Λ

### **AVERAGE FIELD POSITION**

·	Regulai	r Season	Posts	eason
	<b>Packers</b>	Opponent	<b>Packers</b>	<b>Opponent</b>
Drives Started	186	180	9	9
Average Field Position	GB28	OPP29	GB27	OPP33
Drives Started in Plus Territory	20	22	0	1
Scores	13	15	0	1
Touchdowns	7	10	0	0
Field Goals	6	5	0	1
Missed Field Goals	0	2	0	0
Punts	2	2	0	0
Blocked Punt	0	1	0	0
Turnovers	1	1	0	0
Turnover on Downs	1	1	0	0
Time Ran Out	1	0	0	0
Did Not Attempt to Score	2	0	0	0
Drives Started Inside Own 20	40	41	1	2

### **GOAL-TO-GO SITUATIONS, REGULAR SEASON**

	Summary			GIG Plays							
	<u>Total</u>	<u>TD</u>	<u>Pct</u>	FG	MFG	TO	CLK	DOWN	<u>Plays</u>	<u>TD</u>	<u>Pct</u>
Packers	40	24	.600	11	0	2	3	0	99	24	.242
Opponents	30	22	.733	6	0	0	0	2	73	22	.301

### **GOAL-TO-GO SITUATIONS, POSTSEASON**

	Summary							GTG Plays				
	Total	<u>TD</u>	Pct	FG	MFG	TO	CLK	DOWN	<u>Plays</u>	<u>TD</u>	<u>Pct</u>	
Packers	3	2	.667	1	0	0	0	0	9	2	.222	
Opponents	1	0	.000	1	0	0	0	0	4	0	.000	

### **2013 SUPERLATIVES**

### **LONGEST REGULAR-SEASON RETURNS**

Packers			
Type	<b>Yards</b>	Opp, Date	Player
Punt	93t	at Min, Oct. 27	M.Hyde
Kickoff	70	vs. Pit, Dec. 22	M.Hyde
Kickoff	39	vs. Pit, Dec. 22	M.Hyde
Kickoff	33	vs. Pit, Dec. 22	M.Hyde
Kickoff	31	vs. Atl. Dec. 8	M.Hyde
Kickoff	31	vs. Chí, Nov. 4	M.Hýde
Kickoff	30	vs. Atl, Dec. 8	M.Hyde

No. of returns 20-plus yards in length: 24 No. of returns 40-plus yards in length: 2

#### Opponent

Type	Yards	Opp, Date	Player
Kickoff	109t	at Min, Oct. 27	C.Patterson
Kickoff	86	vs. Cle, Oct. 20	T.Benjamin
Interception	76	vs. Phi, Nov. 10	B.Boykin
Interception	71t	vs. Atl, Dec. 8	S.Weatherspoon
Fumble	58t	at Cin, Sept. 22	T.Newman '
Kickoff	57	vs. Min. Nov. 24	C.Patterson

No. of returns 20-plus yards in length: 50 No. of returns 40-plus yards in length: 12

### **LONGEST POSTSEASON RETURNS**

#### **Packers**

Type Kickoff	Yards	Opp, Date	<u>Player</u>
Kickoff	23	vs. SF, Jan. 5	R.Cobb
Kickoff	22	vs. SF, Jan. 5	R.Cobb
Kickoff	22	vs. SF. Jan. 5	R.Cobb
Kickoff	20	vs. SF. Jan. 5	R.Cobb

No. of returns 20-plus yards in length: 4 No. of returns 40-plus yards in length: 0

#### Opponent

Type	Yards	Opp, Date	<u>Player</u>
<b>Type</b> Kickoff	37	Opp, Date vs. SF, Jan. 5	L.Jame
Kickoff	30	vs. SF, Jan. 5	L.Jame

No. of returns 20-plus yards in length: 2 No. of returns 40-plus yards in length: 0

### **LONGEST REGULAR-SEASON PLAYS FROM SCRIMMAGE**

Packe	ers		Opponent				
<b>Yards</b>	Opp.	<u>Play</u>	<u>Yards</u>	Opp.	<u>Play</u>		
83t	vs. Det	A.Rodgers to J.Jones	67	at Chi	J.Cutler to A.Jeffery		
76t	at. Min	A.Rodgers to J.Nelson	63	at Bal	J.Flacco to T.Doss		
67	vs. Det	R.Cobb run	59	at Bal	J.Flacco to M.Brown		
64t	at Bal	A.Rodgers to J.Nelson	55t	vs. Phi	N.Foles to D.Jackson		
60	at Dal	E.Lacy run	45t	vs. Phi	N.Foles to R.Cooper		
Long i	un:		Long r	un:			
Long i	<b>run:</b> vs. Det	R.Cobb	Long r	<b>un:</b> at Dal	D.Murray		
		R.Cobb E.Lacy			D.Murray A.Morris		
67	vs. Det at Dal		41	at Dal			
67 60	vs. Det at Dal	E.Lacy	41 32	at Dal vs. Was	A.Morris		
67 60 56	vs. Det at Dal vs. Chi	E.Lacy E.Lacy	41 32 32	at Dal vs. Was vs. Was	A.Morris A.Morris		
67 60 56 51	vs. Det at Dal vs. Chi at Cin	E.Lacy E.Lacy J.Franklin	41 32 32 30	at Dal vs. Was vs. Was vs. Phi	A.Morris A.Morris L.McCoy		

No. plays 20-plus yards: 76 (65 pass, 11 run)
No. plays 40-plus yards: 16 (11 pass, 5 run)

No. plays 40-plus yards: 9 (8 pass, 1 run)

No. plays 40-plus yards: 9 (8 pass, 1 run)

### **LONGEST POSTSEASON PLAYS FROM SCRIMMAGE**

Yards     Opp.       26     vs. SF       25     vs. SF       19     vs. SF       13     vs. SF	Play A.Rodgers to R.Cobb A.Rodgers to R.Cobb A.Rodgers to J.Nelson A.Rodgers to J.Starks		onent S Opp. vs. SF vs. SF vs. SF vs. SF	Play C.Kaepernick run C.Kaepernick pass to M.Crabtree C.Kaepernick pass to V.Davis C.Kaepernick run
Long run: 10 vs. SF 9 vs. SF	J.Starks A.Rodgers	<b>Long</b> 42 24	run: vs. SF vs. SF	C.Kaepernick C.Kaepernick
No. plays 20-pl No. plays 40-pl	us yards: 2 (2 pass) us yards: 0			s yards: 5 (3 pass, 2 run) s yards: 1 (1 run)

### **MISCELLANEOUS**

#### WEEKLY INACTIVES

9/8	at	San Francisco:	S.Barrington, B.Bostick, J.Boyd, M.Burnett, C.Hayward, N.Paimer, L.Taylor
9/15		Washington:	J.Boyd, M.Burnett, J.Bush, C.Hayward, N.Palmer, L.Taylor, C.Wilson
9/22	at	Cincinnati:	J.Boyd, M.Burnett, J.Bush, C.Hayward, J.Kuhn, E.Lacy, L.Taylor
10/6		Detroit:	B.Bostick, J.Boyd, C.Hayward, N.Palmer, J.Starks, G.Van Roten, C.Wilson
10/13	at	Baltimore:	J.Boyd, J.Bush, C.Hayward, B.Jones, C.Matthews, J.Starks, G.Van Roten
10/20		Cleveland:	C.Hayward, B.Jones, J.Jones, C.Matthews, N.Perry, J.Starks, R.Taylor
10/27	at	Minnesota:	J.Finley, B.Jones, J.Jones, C.Matthews, J.Nixon, N.Perry, R.Taylor
11/4		Chicago:	J.Boyd, J.Finley, C.Harper, C.Matthews, J.Nixon, N.Perry, C.Wilson
11/10		Philadelphia:	J.Boyd, C.Harper, A.Mulumba, J.Nixon, A.Rodgers, D.Sherrod, C.Wilson
11/17	at	N.Y. Giants:	D.Barclay, C.Harper, C.Hayward, A.Mulumba, N.Perry, A.Rodgers, S.Shields
11/24		Minnesota:	D.Barclay, C.Harper, J.Jolly, N.Palmer, N.Perry, A.Rodgers, S.Shields
11/28	at	Detroit:	B.Bostick, C.Harper, J.Lattimore, N.Palmer, A.Rodgers, C.Wilson, J.Worthy
12/8		Atlanta:	K.Bell, C.Harper, M.Newhouse, N.Palmer, A.Rodgers, C.Wilson, J.Worthy
12/15	at	Dallas:	N.Palmer, A.Rodgers, J.Stoneburner, L.Taylor, J.Tretter, C.Wilson, J.Worthy
12/22		Pittsburgh:	N.Palmer, A.Rodgers, L.Taylor, J.Tretter, J.Worthy
12/29	at	Chicago:	C.Harper, B.Jones, C.Matthews, J.Rolle, L.Taylor, J.Tretter, C.Wilson

SEASON TOTALS: N.Palmer (8), C.Wilson (8), J.Boyd (7), C.Harper (7), C.Hayward (7), A.Rodgers (7), L.Taylor (6), C.Matthews (5), N.Perry (5), B.Jones (4), J.Worthy (4), B.Bostick (3), M.Burnett (3), J.Bush (3), J.Nixon (3), J.Starks (3), J.Tretter (3), D.Barclay (2), J.Finley (2), J.Jones (2), A.Mulumba (2), S.Shields (2), R.Taylor (2), G.Van Roten (2), S.Barrington (1), K.Bell (1), J.Jolly (1), J.Kuhn (1), E.Lacy (1), J.Lattimore (1), M.Newhouse (1), J.Rolle (1), D.Sherrod (1), J.Stoneburner (1)

1/5 San Francisco: C.Harper, C.Matthews, N.Palmer, J.Rolle, L.Taylor, S.Tolzien, J.Tretter

### **NON-OFFENSIVE SCORES**

REGULAR SEASON

Packers (3): M.Jennings 24-yard fumble return at Cin, Sept. 22; M.Hyde 93-yard punt return at Min, Oct. 27; M.Burnett 1-yard fumble return at Det, Nov. 28

Opponent (6): T.Newman 58-yard fumble return at Cin, Sept. 22; C.Patterson 109-yard kickoff return at Min, Oct. 27;
J.Pierre-Paul 24-yard interception return at NYG, Nov. 17; N.Suh safety at Det, Nov. 28; S.Weatherspoon 71-yard interception return vs. Atl, Dec. 8; C.Allen 40-yard interception return vs. Pit, Dec. 22

**POSTSEASON** 

Packers (0):

Opponent (0):

### TIME SPENT IN THE LEAD

					-		Packers
		_			_	ı Lead	
9/8	at	SF.				2:39	28:03
9/15		Was				53:02	0:00
9/22	at	Cin				26:13	28:07
10/6		Det				52:10	0:00
11/13	at	Bal.				58:11	0:00
10/20		Cle.				57:22	0:00
10/27	at	Min				38:58	7:24
11/4		Chi				17:52	35:13
11/10		Phi				0:00	50:57
11/17	at	NYG				0:00	50:34
11/24		Min				25:45	33:53
11/28	at	Det				8:00	33:32
12/8		Atl.				16:00	26:42
12/15	at	Dal				1:31	51:37
12/22		Pit.				12:27	17:38
12/29	at	Chi				10:43	36:24
SEAS	108	١			6	:20:53	6:40:04
SEAS	108	I AV	G		.:	23:48	25:00
1/5		SF.	•			4:37	44:17

### **TWO-POINT CONVERSIONS**

REGULAR SEASON Packers (0-4):

Opponent (0-2):

POSTSEASON Packers (0-0):

Opponent (0-0):

### PENALTIES AND REPLAY CHALLENGES

### **PENALTY STATISTICS**

ı		Regular Season		Posts	season
ı		<b>Packers</b>	Opponent	<b>Packers</b>	Opponent
ı	Times Penalized after Offensive Gain	17	15	1	0
ı	Gains Wiped Out, Offensive Penalties	141	128	13	0
ı	Touchdowns Cost	1	0	0	0
ı	Field Goals Cost	0	0	0	0
ı	First Downs Lost	5	4	1	0
ı	Intentional Grounding Penalties	0	0	0	0
ı	Defensive Pass Interference, Times Flagged.	3	8	0	0
ı	Yards Given Up	78	141	0	0
ı	Defensive 3rd/4th Down Flags (kept drive aliv	re)10	16	0	0
ı	Kick/Punt Return Penalties	8	8	0	0
ı	Return Yards Wiped Out	49	64	0	0

Regular-season touchdowns nullified — GREEN BAY (1): A.Rodgers 10-yard pass to J.Nelson vs. Was (Sept. 15) — OPPONENTS (0)

Postseason touchdowns nullified — GREEN BAY (0) — OPPONENTS (0)

### **2013 REGULAR-SEASON REPLAY CHALLENGES**

#### PACKERS (2/5)

Date, Opp.	Initial Ruling Ruling
10/20 vs. Cle	C.Ogbonnaya 1 run, first down Upheld, first down
11/10 vs. Phi	N.Foles sacked, down by contact Reversed, N.Foles fumbles, recovered by GB
11/10 vs. Phi	S.Tolzien incomplete pass to J.Nelson Upheld
12/22 vs. Pit	L.Bell rush, down by contact Reversed, L.Bell fumbles, recovered by GB
12/29 at Chi	A.Rodgers incomplete pass to A.Quarless

#### **OPPONENTS (4/5)**

Date, Opp.	Initial Ruling Ruling
9/15 vs. Was	R.Griffin 5 pass to P.Garcon, short of goal line Reversed, TD
9/15 vs. Was	R.Griffin incomplete pass to S.Moss
9/22 at Cin	A.Rodgers 12 pass to R.Cobb, first down Reversed, short of line to gain
12/15 at Dal	T.Romo pass intercepted by T.Williams Reversed, ball hit ground, incomplete
12/29 at Chi	A.Podlesh punts 35 yards to end zone, touchback

### **REPLAY ASSISTANT (3/5)**

Last two minutes of the half, overtime, turnovers and scoring plays

Date,	Opp.	Initial Ruling Ru	uling
9/15	vs. Was	A.Robinson fumble recovered by B.Jones Reversed, A.Robinson down by co	ontact
10/6	vs. Det	A.Rodgers 27 pass to J.Jones TD Reversed, J.Jones out of bo	ounds
11/24	vs. Min	M.Flynn incomplete passUpheld, no fu	umble
12/15	at Dal	T.Romo incomplete pass	eption
12/29	at Chi	A.Rodgers fumbles, J.Boykin 15 fumble return TDU	pheld

### **2013 POSTSEASON REPLAY CHALLENGES**

#### PACKERS (0/0)

Date, Opp. Initial Ruling Ruling

#### OPPONENTS (0/0)

Date, Opp. Initial Ruling Ruling

#### **REPLAY ASSISTANT (0/0)**

Last two minutes of the half, overtime, turnovers and scoring plays Date, Opp. Initial Ruling

### 2013 REGULAR-SEASON PENALTIES ACCEPTED (86)

### OFFENSE (40)

Holding (19) — J.Sitton (2) at SF (Sept. 8), at Bal (Oct. 13), at Dal (Dec. 15); D.Bakhtiari vs. Was (Sept. 15), at Cin (Sept. 22), vs. Det (Oct. 6), at Bal (Oct. 13), vs. Cle (Oct. 20), vs. Min (Nov. 24); E.Dietrich-Smith vs. Was (Sept. 15), vs. Pit (Dec. 22); J.Boykin vs. Det (Oct. 6), J.Finley at Bal (Oct. 13); D.Barclay vs. Cle (Oct. 20), at Min (Oct. 27); A.Quarless vs. Cle (Oct. 20), vs. Pit (Dec. 22); M.Newhouse vs. Pit (Dec. 22)

False Start (13) — D.Barclay vs. Was (Sept. 15), vs. Det (Oct. 6), vs. Pit (Dec. 22); R.Cobb vs. Det (Oct. 6); T.Lang at Bal (Oct. 13), (2) vs. Min (Nov. 24), vs. Atl (Dec. 8); J.Finley vs. Cle (Oct. 20); M.Newhouse vs. Phi (Nov. 10); J.Boykin vs. Min (Nov. 24); E.Dietrich-Smith vs. Min (Nov. 24); D.Bakhtiari at Dal (Dec. 15)

**12 Men on the Field (2)** — Team at NYG (Nov. 17), vs. Atl (Dec. 8)

Face Mask (2) — D.Bakhtiari at Min (Oct. 27); J.Sitton vs. Pit (Dec. 22)

**Delay Of Game (1)** — A.Rodgers vs. Det (Oct. 6)

Illegal Formation (1) — Team (Nov. 10)

**Illegal Use of Hands (1)** — J.Sitton at SF (Sept. 8)

Personal Foul (1) — T.Lang at Bal (Oct. 13)

### DEFENSE (27)

Unnecessary Roughness (7) — N.Perry at Cin (Sept. 22); T.Williams at Cin (Sept. 22), vs. Cle (Oct. 20); J.McMillian vs. Det (Oct. 6); D.Jones at Min (Oct. 27); M.Burnett vs. Min (Nov. 24); B.Raji vs. Pit (Dec. 22)

Holding (4) — S.Shields at Bal (Oct. 13), at Dal (Dec. 15); T.Williams at Bal (Oct. 13); M.Burnett vs. Min (Nov. 24)

Offside (3) — M.Neal at Bal (Oct. 13); A.Mulumba vs. Cle (Oct. 20); N.Perry vs. Phi (Nov. 10)

Pass Interference (3) — T.Williams (2) at Min (Oct. 27), at NYG (Nov. 17)

**12 Men on the Field (2)** — Team at NYG (Nov. 17), at Det (Nov. 28)

Face Mask (2) — A.Hawk vs. Cle (Oct. 20); B.Jones at Dal (Dec. 15)

**Illegal Contact (2)** — S.Shields vs. Det (Oct. 6); T.Williams at Dal (Dec. 15)

Encroachment (1) — M.Neal at Dal (Dec. 15)

**Neutral-Zone Infraction (1)** — N.Perry at Det (Nov. 28)

**Roughing the Passer (1)** — C.Matthews vs. Phi (Nov. 10)

Unsportsmanlike Conduct (1) — T.Williams at Det (Nov. 28)

#### **SPECIAL TEAMS (19)**

Holding (5) — Team at SF (Sept. 8); D.House vs. Det (Oct. 6); A.Mulumba vs. Det (Oct. 6); J.Lattimore at NYG (Nov. 17); V.Aiyewa vs. Pit (Dec. 22)

**Illegal Block (4)** — M.Daniels at SF (Sept. 8); J.Stoneburner at Min (Oct. 27); J.Bush vs. Phi (Nov. 10); D.House at NYG (Nov. 17)

Unnecessary Roughness (3) — R.Francois vs. Was (Sept. 15); R.Taylor at Cin (Sept. 22); V.Aiyewa at Chi (Dec. 29)

Encroachment (1) — N.Perry vs. Pit (Dec. 22)

Fair Catch Interference (1) — D.House at Dal (Dec. 15)

**Illegal Formation (1)** — M.Jennings vs. Det (Oct. 6)

Ineligible Man Downfield (1) — A.Quarless vs. Cle (Oct. 20)

Roughing the Kicker (1) — J.Stoneburner vs. Cle (Oct. 20)

Roughing the Passer (1) — J.Stoneburner vs. Pit (Dec. 22)

Unsportsmanlike Conduct (1) — J.Jolly vs. Cle (Oct. 20)

### 2013 POSTSEASON PENALTIES ACCEPTED (3)

### OFFENSE (2)

Ruling

False Start (1) — D.Bakhtiari vs. SF (Jan. 5)

**Illegal Use of Hands (1)** — D.Bakhtiari vs. SF (Jan. 5)

### **DEFENSE (1)**

Holding (1) — D.House vs. SF (Jan. 5)

SPECIAL TEAMS (0)

### WEEKLY INDIVIDUAL STATISTICAL LEADERS

### **REGULAR-SEASON PACKERS WEEKLY LEADERS**

									Rush				Receivi	ing				
			Scoring	. :	<b>Passing</b>		Carries		: Yards	:	Reception	ns:	<b>Yards</b>	:	Tackles (S	olo)	Sacks	
9/8	at S	San Francisco:	4 tied with	6:	A.Rodgers	333	E.Lacy	14	E.Lacy	41 :	2 tied with	7:	J.Nelson	130 :	B.Jones	14 (10)	2 tied with	1
9/15		Washington:	J.Nelson	12:	A.Rodgers	480	J.Starks	20	. J.Starks	132 :	J.Jones	11 :	J.Jones	178 :	S.Shields	9 (8)	D.House	1
9/22	at	Cincinnati:	M.Crosby	12 :	A.Rodgers	244	J.Starks	14	. J.Franklin	103 :	J.Nelson	8 :	J.Nelson	93 :	2 tied with	13	4 tied with	1
10/6		Detroit:	M.Crosby	16 :	A.Rodgers	274	E.Lacy	23	E.Lacy	99 :	J.Finley	6 :	J.Jones	127 :	A.Hawk	12 (9)	N.Perry	2
10/13	at	Baltimore:	M.Crosby	13 :	A.Rodgers	315	E.Lacy	23	E.Lacy	120 :	2 tied with	4 :	J.Nelson	113 :	A.Hawk	12 (9)	A.Hawk	3
10/20		Cleveland:	M.Crosby	7 :	A.Rodgers	260	E.Lacy	22	E.Lacy	82 :	J.Boykin	8 :	J.Boykin	103 :	2 tied with	14	3 tied with	1
10/27	at	Minnesota:	M.Crosby	14 :	A.Rodgers	285	E.Lacy	29	E.Lacy	94 :	J.Nelson	7:	J.Nelson	123	M.Burnett	9 (7)	M.Daniels	2
11/4		Chicago:	M.Crosby	8	S.Wallace	114	E.Lacy	22	E.Lacy	150 :	A.Quarless	5 :	J.Nelson	67	M.Burnett	11 (7)	D.Jones	1
11/10		Philadelphia:	M.Crosby	7 :	S.Tolzien	280	E.Lacy	24	: E.Lacy	73 :	J.Boykin	8:	J.Boykin	112:	A.Hawk	10 (8)	D.Jones	2
11/17	at	N.Y. Giants:	M.Crosby	7:	S.Tolzien	339	E.Lacy	14	E.Lacy	27 :	J.Nelson	8:	J.Nelson	117 :	B.Jones	13 (11)	4 tied with	1
11/24		Minnesota:	M.Crosby	8 :	M.Flynn	218	E.Lacy	25	E.Lacy	110:	J.Jones	7:	J.Jones	80 :	A.Hawk	15 (13)	C.Matthews	2
11/28	at	Detroit:	M.Burnett	6:	M.Flynn	139	E.Lacy	10	E.Lacy	16 :	J.Jones	3 :	J.Jones	79 :	A.Hawk	13 (9)	N.Perry	1
12/8		Atlanta:	M.Crosby	10 :	M.Flynn	258	E.Lacy	20	E.Lacy	65 :	A.Quarless	6 :	J.Nelson	85 :	2 tied with	9	M.Neal	1
12/15	at	Dallas:	M.Crosby	7 :	M.Flynn	299	E.Lacy	21	E.Lacy	141 :	2 tied with	6 :	J.Boykin	83 :	T.Williams	9 (9)	2 tied with	1
12/22		Pittsburgh:	E.Lacy	12 :	M.Flynn	232	E.Lacy	15	E.Lacy	84 :	J.Jones	9:	J.Jones	84	M.Hyde	8 (2)	C.Matthews	1
12/29	at	Chicago:	R.Cobb	12:	A.Rodgers	318	E.Lacv	21	. J.Starks	88 :	J.Nelson	10:	J.Nelson	161	A.Hawk	8 (4)	A.Mulumba	1

### **POSTSEASON PACKERS WEEKLY LEADERS**

					Rush					
		Scoring	: Passing	Carries	: <u>Yards</u>	Receptions	<u>Yards</u>	: Tackles (Solo)	Sacks	
1/5	San Francisco:	M.Crosby	8 : A.Rodgers 17	77 E.Lacy	21 E.Lacy	81 J.Nelson 7	J.Nelson 6	2 : 2 tied with 7	3 tied with	1

### **REGULAR-SEASON OPPONENTS WEEKLY LEADERS**

									Rush				Receivin	g			
			Scoring	:	<b>Passing</b>	:	<b>Carries</b>		Yards Yards	:	Reception	ns:	<u>Yards</u>	:	Tackles (S	Solo)	Sacks
9/8	at S	San Francisco:	V.Davis	12:	C.Kaepernick	412	F.Gore		F.Gore	44	A.Boldin	13:	A.Boldin	208:	N.Bowman `	8 (7)	: A.Smith 1.5
9/15		Washington:	3 tied with	6:	R.Griffin	320:	A.Morris	13	: A.Morris	107:	P.Garcon	8 :	P.Garcon	143 :	R.Doughty	9 (5)	: R.Kerrigan 2
9/22	at	Cincinnati:	5 tied with	6:	A.Dalton	235:	2 tied with	10	G.Bernard	50 :	4 tied with	4 :	M.Sanu	68 :	V.Burfict	11 (10)	: M.Johnson 1.5
10/6		Detroit:	K.Durham	6:	M.Stafford	262:	R.Bush	13	R.Bush	44 :	4 tied with	4 :	B.Pettigrew	59 :	D.Levy	14 (11)	2 tied with 0.5
10/13	at	Baltimore:	2 tied with	6 :	J.Flacco	342:	R.Rice	14	R.Rice	34 :	2 tied with	4 :	T.Doss	99 :	3 tied with	10	E.Dumervil 2
10/20		Cleveland:	B.Cundiff	7 :	B.Weeden	149 :	W.McGahee	11	: W.McGahe	e 39 :	J.Cameron	7 :	J.Cameron	55 :	T.Ward	11 (9)	2 tied with 0.5
10/27	at	Minnesota:	B.Walsh	7 :	C.Ponder	145 :	A.Peterson	13	: A.Peterson	60 :	K.Rudolph	4 :	K.Rudolph	51 :	E.Henderson	14 (7)	2 tied with 1
11/4		Chicago:	R.Gould	9 :	J.McCown	272 :	M.Forté	24	M.Forté	125 :	B.Marshall	7 :	B.Marshall	107:	M.Wright	8 (6)	S.McClellin 3
11/10		Philadelphia:	R.Cooper	12:	N.Foles	228 :	L.McCoy	25	: L.McCoy	155 :	D.Jackson	4 :	R.Cooper	102:	D.Ryans	13 (11)	V.Curry 1
11/17	at	N.Y. Giants:	J.Brown	9 :	E.Manning	279 :	A.Brown	18	: A.Brown	66 :	V.Cruz	8 :	V.Cruz	110:	3 tied with	8	None
11/24		Minnesota:	B.Walsh	14:	C.Ponder	233 :	A.Peterson	32	: A.Peterson	146 :	C.Patterson	8 :	2 tied with	54 :	A.Cole	13 (11)	2 tied with 1
11/28	at	Detroit:	D.Akers	8 :	M.Stafford	330 :	R.Bush	20	: R.Bush	117 :	C.Johnson	6:	C.Johnson	101	S.Tulloch	6 (4)	E.Ansah 2
12/8		Atlanta:	3 tied with	6	M.Ryan	206:	S.Jackson	16	S.Jackson	72 :	R.White	8:	R.White	74:	P.Worrilow	12 (7)	J.Massaquoi 2
12/15	at	Dallas:	D.Bailey	18:	T.Romo	358	D.Murray	18	D.Murray	134	D.Bryant	11	D.Bryant	153:	B.Church	11 (8)	2 tied with 1
12/22		Pittsburgh:	S.Suisham	8:	B.Roethlisberger	167	L.Bell	26	L.Bell	124	A.Brown	6:	A.Brown	105:	2 tied with	10	3 tied with 1
12/29	at	Chicago:	M.Forté	18	J.Cutler	226	M.Forté	22	M.Forté	110	B.Marshall	6 :	A.Jeffery	80 :	Ja.Anderson	12 (12)	3 tied with 1

### **POSTSEASON OPPONENTS WEEKLY LEADERS**

			Rush	Receiving	Receiving				
		Scoring Passing Carries	<u>Yards</u>	Receptions Yards 1	Tackles (Solo) Sacks				
1/5	San Francisco:	P.Dawson 11 : C.Kaepernick 227 : F.Gore	20 : C.Kaepernick	98 : M.Crabtree 8 : M.Crabtree 125 : N	I.Bowman 10 (10) : A.Brooks 2				

### **TURNOVER STATISTICS AND NOTES**

<u>TAKEAWAY ANALYSIS</u>											
	Р	acker	s	l P	l						
	_	Take	_	-	Give	-					
	-	Aways	3		Aways	3			NFC	NFL	
		Fum	Tot	Int	Fum	Tot	Diff	Cum	Rank	Rank	
SF	0	0	0	1	1	2	-2	-2	14t	25t	
WAS	1	Ŏ	1	Ó	1	1	Ō	-2	14t	25t	
Cin	1	3	4	2	2	4	0	-2	12t	22t	
BYE	-	-	-	-	-	-	-	-	13t	21t	
DET	0	0	0	0	0	0	0	-2	14t	23t	
Bal	0	1	1	1	1	2	-1	-3	15	25t	
CLE	1	0	1	0	0	0	+1	-2	12t	20t	
Min	0	0	0	0	0	0	0	-2	12t	20t	
CHI	0	0	0	1	0	1	-1	-3	13t	21t	
PHI	0	1	1	2	0	2	-1	-4	13t	23t	
NYG	1	0	1	3	0	3	-2	-6	13	24t	
MIN	0	1	1	0	0	0	+1	-5	12	24	
Det	2	2	4	1	2	3	+1	-4	12	21t	
ATL	1	1	2	1	1	2	0	-4	12	23t	
Dal	2	0	2	1	0	1	+1	-3	11	19t	
PIT	1	1	2	1	1	2	0	-3	11	18t	
<u>Chi</u>	1	1	2	2	0	2	0	-3	11	19	
Total	11	11	22	16	9	25	-3	-3	11	19	
SF	1	0	1	0	0	0	+1	+1	-	-	

**HOME GAMES UPPERCASED IN BOLD** 

Regular-Season Takeaway	Breakdov	<u>/n</u>
1	<b>Packers</b>	Opponent
Total	22	25
Interceptions	11	15
Fumble Rec	11	6
Fumble resulting in t'back	0	1
Muffed Punt Rec	0	2
Points off Turnovers	55	78
Touchdowns	6	10
Field Goals	5	3
Didn't attempt score	3	2

REGULAR-SEASON TOUCHDOWN RETURNS Packers (2): M.Jennings 24-yard fumble return at Cin, Sept. 22; M.Burnett 1-yard fumble return at Det, Nov. 28

Opponent (4): T.Newman 58-yard fumble return at Cin, Sept. 22; J.Pierre-Paul 24-yard interception return at NYG, Nov. 17; S.Weatherspoon 71-yard interception return vs. Atl, Dec. 8; C.Allen 40-yard interception return vs. Pit (Dec. 22)

### 

Interceptions 1	0
Fumble Rec 0	0
Fumble resulting in t'back 0	0
Muffed Punt Rec 0	0
Points off Turnovers 7	0
Touchdowns 1	0
Field Goals0	0
Didn't attempt score 0	0

POSTSEASON TOUCHDOWN RETURNS
Packers (0):

Opponent (0):

### <u>TAKEAWAY SUMMARY (22)</u>

	Washington:	M.Neal (interception)
at	Cincinnati:	A.Hawk (fumble recovery), M.Jennings (fumble recovery), B.Jones (fumble recovery), S.Shields (interception)
	Detroit:	None
at	Baltimore:	D.Jones (fumble recovery)
	Cleveland:	D.House (interception)
at	Minnesota:	None
	Chicago:	None
	Philadelphia:	T.Williams (fumble recovery)
at	N.Y. Giants:	T.Williams (interception)
	Minnesota:	A.Mulumba (fumble recovery)
at	Detroit:	M.Burnett 2 (two fumble recoveries), S.Shields (interception), T.Williams (interception)
	Atlanta:	J.Bush (interception), J.Jolly (fumble recovery)
at	Dallas:	S.Shields (interception), T.Williams (interception)
	Pittsburgh:	A.Hawk (interception), T.Williams (fumble recovery)
	at at at	at Baltimore: Cleveland: at Minnesota: Chicago: Philadelphia: at N.Y. Giants: Minnesota: at Detroit: Atlanta: at Dallas:

12/29 at Chicago: M.Burnett (fumble recovery), S.Shields (interception)

SEASON TOTALS: T.Williams 5 (three interceptions, two fumble recoveries), S.Shields 4 (four interceptions), M.Burnett 3 (three fumble recoveries),

A.Hawk 2 (fumble recovery, interception), J.Bush 1 (interception), D.House 1 (interception), M.Jennings 1 (fumble recovery), J.Jolly 1 (fumble recovery),

B.Jones 1 (fumble recevery), D.Jones 1 (fumble recovery), A.Mulumba 1 (fumble recovery), M.Neal 1 (interception)
1/5 San Francisco: T.Williams (interception)

Note: Only fumbles lost are credited. Fumbles in which the team maintained possession are not included.

### **GIVEAWAY SUMMARY (25)**

9/8	at	San Francisco	: E.Lacy (fumble), A.Rodgers (interception)
9/15		Washington:	J.Jones (fumble)
9/22	at	Cincinnati:	A.Rodgers 2 (two interceptions), J.Franklin (fumble), J.Ross (muffed kickoff)
10/6		Detroit:	None
10/13	at	Baltimore:	J.Kuhn (muffed punt), A.Rodgers (interception)
10/20		Cleveland:	None
10/27	at	Minnesota:	None
11/4		Chicago:	S.Wallace (interception)
11/10		Philadelphia:	S.Tolzien 2 (two interceptions)
11/17	at	N.Y. Giants:	S.Tolzien 3 (three interceptions)
11/24		Minnesota:	None
11/28	at	Detroit:	M.Flynn 3 (two fumbles, interception)
12/8		Atlanta:	M.Flynn 2 (fumble, interception)
12/15	at	Dallas:	M.Flynn (interception)
12/22		Pittsburgh:	M.Flynn 2 (fumble, interception)
12/29	at	Chicago:	A.Rodgers 2 (two interceptions)
CEAC	ON:		Constant for interesting Appendix Constant (Constant Constant Cons

SEASON TOTALS: M.Flynn 8 (four fumbles, four interceptions), A.Rodgers 6 (six interceptions), S.Tolzien 5 (five interceptions), J.Franklin 1 (fumble), J.Jones 1 (fumble), J.Kuhn 1 (muffed punt), E.Lacy 1 (fumble), J.Ross 1 (muffed kickoff), S.Wallace 1 (interception)

/5 San Francisco: None

<u>ZU13 KECUKU</u>	WHEN	<b>1</b>
When	Record	Postseason
+4 turnover margin	0-0	0-0
+3 turnover margin	0-0	0-0
+2 turnover margin	0-0	0-0
+1 turnover margin	2-1-1	0-1
even turnover margin	5-2	0-0
-1 turnover margin		0-0
-2 turnover margin		0-0
-3 turnover margin	0-0	0-0
-4 turnover margin		0-0
recording 0 takeaways	2-2	0-0
recording 1 takeaway		0-1
recording 2 takeaways		0-0
recording 3 takeaways		0-0
recording 4 takeaways	0-2	0-0
recording 5 takeaways	0-0	0-0
recording 0 giveaways	3-0-1	0-1
recording 1 giveaway	2-1	0-0
recording 2 giveaways	3-3	0-0
recording 3 giveaways	0-2	0-0
recording 4 giveaways	0-1	0-0
recording 5 giveaways	0-0	0-0
recording 0 interceptions .	3-3-1	0-0
recording 1 interception	4-3	0-1
recording 2 interceptions .	1-1	0-0
recording 3 interceptions.	0-0	0-0
recording 4 interceptions .	0-0	0-0
surrendering 0 interception	ns. 4-0-1	0-1
surrendering 1 interception	n3-4	0-0
surrendering 2 interception	ns 1-2	0-0
surrendering 3 interception	ns 0-1	0-0
recovering 0 fumbles		0-1
recovering 1 fumble	3-2-1	0-0
recovering 2 fumbles	0-1	0-0
recovering 3 fumbles	0-1	0-0
losing 0 fumbles	5-3-1	0-1
losing 1 fumble		0-0
losing 2 fumbles		0-0
	0-0	0-0

2012 DECODE WILL

### **TAKEAWAY POINTS**

Regular Season (55)												
Date	Opp.	Turnover	Result	<b>Points</b>								
9/22	at Cin	Interception	FG	3								
9/22	at Cin	Fumble	TD	7								
9/22	at Cin	Fumble	FG	3								
10/13	at Bal	Fumble	FG	3								
10/20	vs. Cle	Interception	TD	7								
11/28	at Det	Fumble	TD	7								
12/8	vs. Atl	Fumble	TD	6								
12/15	at Dal	Interception	TD	6								
12/22	vs. Pit	Fumble	TD	7								
12/22	vs. Pit	Interception	FG	3								
12/29	at Chi	Fumble	FG	3								

## Date<br/>1/5Opp.<br/>vs. SFTurnover<br/>InterceptionResult<br/>TDPoints<br/>7

#### Opponent Regular Season (78)

Postseason (7)

<u>Date</u>	Opp.	<u>Turnover</u>	<u>Result</u>	<u>Points</u>
9/8	at SF	Fumble	TD	7
9/22	at Cin	Muffed Kickoff	TD	7
9/22	at Cin	Interception	TD	6
9/22	at Cin	Fumble	TD	7
11/10	vs. Phi	Interception	FG	3
11/17	at NYG	Interception	FG	3
11/17	at NYG	Interception	TD	7
12/8	vs. Atl	Fumble	TD	7
12/8	vs. Atl	Interception	TD	7
12/15	at Dal	Interception	FG	3
12/22	vs. Pit	Interception	TD	7
12/22	vs. Pit	Fumble	TD	7
12/29	at Chi	Interception	TD	7

### Postseason (0) Date Opp. Turnover Result Points

### **REGULAR-SEASON PLAYER PARTICIPATION**

								-									
NFL WEEK	1	2	3	5	6	7	8	9	10	11	12	13	14	15	16	17	— Season Totals —
<u>Player</u>	at SF	WAS	at CIN	<u>DET</u>	at BAL	CLE	at MIN	<u>CHI</u>	PHI	at NYG	MIN	at DET	ATL	at DAL	PIT	at CHI	GP GS DNP INA
Adams, Aaron Aiyewa, Victor	PS -	PS	PS	PS -	PS	PS	PS	PS	PS	PS	PS PS	PS	PS SUB	PS SUB	PS SUB	PS SUB	5 0 0 0
Bakhtiari, David	LT	LT	LT	LT	LT	PS LT	PS LT	PS LT	PS LT	PS LT	LT	SUB LT	LT	LT	LT	LT	16 16 0 0
Banjo, Chris	SUB	SUB	SS	SUB	SUB	SUB	SUB	SUB	SUB	SUB	SUB	SUB	SUB	SUB	SUB	SUB	16 1 0 0
Barclay, Don	RT	RT	RT	RT	RT	RT	RT	RT	RT	INA	INA	RT	RT	RT	RT	RT	14 14 0 2
Barrington, Sam	INA	SUB	SUB	SUB	SUB	SUB	SUB	SUB	IR	IR	IR	IR	IR	IR	IR	IR	7 0 0 1
Bell, Kahlil	-	-	-	-	-	-	-	-	-	-	-	-	INA	SUB	SUB	SUB	3 0 0 1
Bostick, Brandon	INA	SUB	SUB	INA	SUB	SUB	SUB	SUB	SUB	SUB	SUB	INA	SUB	SUB	IR	IR	11 0 0 3
Boyd, Josh	INA	INA	INA	INA	INA	SUB	SUB	INA	INA	SUB	SUB	SUB	SUB	SUB	SUB	SUB	9 0 0 7
Boykin, Jarrett	SUB	SUB	SUB	SUB	SUB	WR	WR	3WR	3WR	SUB	SUB	3WR	3WR	SUB	3WR	3WR	16 8 0 0
Bulaga, Bryan	IR	IR	IR	IR	IR	IR	IR	IR	IR	IR	IR	IR	IR	IR	IR	IR	
Burnett, Morgan	INA	INA	INA	SS	SS	SS	SS	SS	SS	SS	SS	SS	SS	SS	SS	SS	13 13 0 3
Bush, Jarrett	SUB	INA	INA	SUB	INA	DNP	SUB	SUB	SUB	SUB	SUB	SUB	SUB	SUB	SUB	SUB	12 0 1 3 6 4 0 0
Cobb, Randall Collins, Bryan	WR PS	SUB PS	<b>WR</b> PS	WR PS	WR PS	IR-DFR PS	IR-DFR PS	IR-DFR PS	IR-DFR PS	IR-DFR PS	IR-DFR	IR-DFR	IR-DFR	IR-DFR	IR-DFR	SUB	6 4 0 0
Crosby, Mason	SUB	SUB	SUB	SUB	SUB	SUB	SUB	SUB	SUB	SUB	SUB	SUB	SUB	SUB	SUB	SUB	16 0 0 0
Cunningham, Sederi		IR	IR	IR	IR	IR	IR	IR	IR	IR	IR	IR	IR	IR	IR	IR	
Daniels, Mike	SUB	SUB	SUB	SUB	SUB	SUB	SUB	SUB	SUB	SUB	RDE	SUB	SUB	SUB	SUB	SUB	16 1 0 0
Dennard, Antonio	-	-	-	-	-	-	-	-	-	-	-	-	PS	PS	PS	PS	
Dietrich-Smith, Evan	1 <b>C</b>	С	С	С	С	С	С	С	С	С	С	С	С	C	C	C	16 16 0 0
Dorsey, Kevin	IR	IR	IR	IR	IR	IR	IR	IR	IR	IR	IR	IR	IR	IR	IR	IR	
Dunn, Reggie	-	-	-	PS	-	PS	-	-	-	-	-	-	-	-	-	-	
Finley, Jermichael	TE	SUB	TE	TE	TE	TE	INA	INA	IR	IR	IR	IR	IR	IR	IR	IR	6 5 0 2
Flynn, Matt	-	-	-	-	-	-	-	-	-	DNP	SUB	QB	QB	QB	QB	DNP	5 4 2 0
Francois, Robert	SUB	SUB	SUB	SUB	IR	IR	IR	IR	IR	IR	IR	IR	IR	IR	IR	IR	4 0 0 0
Franklin, Johnathan	SUB	SUB	SUB	SUB	SUB	SUB	SUB	SUB	SUB	SUB	SUB	IR	IR	IR	IR	IR	11 0 0 0
Gerhart, Garth	-	-	-	-	PS	PS	PS	PS	PS	PS	PS	PS	PS	PS	PS	PS	
Gillett, Alex	SUB	SUB	SUB	SUB	SUB	SUB	SUB	SUB	PS SUB	PS SUB	PS SUB	PS SUB	PS SUB	PS SUB	PS SUB	PS SUB	16 0 0 0
Goode, Brett Harris, DuJuan	IR	IR	IR	IR	IR	IR	IR	IR	IR	IR	IR	IR	IR	IR	IR	IR	
Harper, Chris	in -	in -	in -	in	in -	SUB	SUB	INA	INA	INA	INA	INA	INA	SUB	SUB	INA	4 0 0 7
Hawk, A.J.	BLB	BLB	BLB	BLB	BLB	BLB	BLB	BLB	BLB	BLB	BLB	BLB	BLB	BLB	BLB	BLB	16 16 0 0
Hayward, Casey	INA	INA	INA	INA	INA	INA	SUB	SUB	3CB	INA	IR	IR	IR	IR	IR	IR	3 1 0 7
Hill, Michael	PS	PS	PS	SUB	SUB	-	PS	PS	PS	-	-	-	-	-	-	-	2 0 0 0
House, Davon	SUB	SUB	SUB	3CB	SUB	SUB	SUB	3CB	SUB	RCB	RCB	3CB	SUB	SUB	SUB	SUB	16 5 0 0
Hyde, Micah	SUB	SUB	3CB	SUB	SUB	SUB	SUB	SUB	SUB	SUB	SUB	SUB	SUB	SUB	3CB	3CB	16 3 0 0
Jennings, M.D.	FS	FS	FS	FS	FS	FS	FS	FS	FS	FS	FS	FS	FS	FS	FS	FS	16 16 0 0
Johnson, Charles	PS	PS	PS	PS	-	-	-	-	-	-	-	-	-	-	-	-	
Jolly, Johnny	RDE	RDE	SUB	SUB	RDE	RDE	RDE	SUB	SUB	RDE	INA	SUB	RDE	RDE	IR	IR	13 8 0 1
Jones, Brad	MLB	MLB	MLB	MLB	INA	INA	INA	MLB	MLB	MLB	MLB	MLB	MLB	MLB	MLB	INA	12 12 0 4
Jones, Datone	SUB	SUB	SUB	SUB	SUB	SUB	SUB	SUB	SUB	SUB	SUB	SUB	SUB	SUB	SUB	SUB	16 0 0 0
Jones, James	3WR SUB	WR FB	3WR INA	3WR SUB	3WR SUB	INA SUB	INA FB	WR SUB	WR FB	WR FB	WR SUB	WR FB	WR SUB	WR FB	WR SUB	WR SUB	14 14 0 2 15 6 0 1
Kuhn, John Lacy, Eddie	RB	RB	INA	<b>RB</b>	RB	<b>RB</b>	RB	<b>RB</b>	RB	RB	<b>RB</b>	RB	RB	RB	<b>RB</b>	<b>RB</b>	15 15 0 1
Lang, T.J.	RG	RG	RG	RG	RG	RG	RG	RG	RG	RG	RG	RG	RG	RG	RG	RG	16 16 0 0
Lattimore, Jamari	SUB	SUB	SUB	SUB	MLB	MLB	MLB	SUB	SUB	SUB	SUB	INA	SUB	SUB	SUB	MLB	15 4 0 1
Masthay, Tim	SUB	SUB	SUB	SUB	SUB	SUB	SUB	SUB	SUB	SUB	SUB	SUB	SUB	SUB	SUB	SUB	16 0 0 0
Matthews, Clay	ROLB	ROLB	ROLB	ROLB	INA	INA	INA	INA	ROLB	ROLB	ROLB	ROLB	ROLB	ROLB	ROLB	INA	11 11 0 5
McMillian, Jerron	SS	SS	SUB	SUB	SUB	SUB	SUB	SUB	SUB	SUB	SUB	SUB	-	-	-	-	12 2 0 0
Mulumba, Andy	SUB	SUB	SUB	SUB	SUB	LOLB	SUB	ROLB	INA	INA	SUB	SUB	SUB	SUB	SUB	ROLB	14 3 0 2
Neal, Mike	SUB	SUB	SUB	LOLB	LOLB	SUB	LOLB	LOLB	LOLB	LOLB	LOLB	LOLB	SUB	SUB	LOLB	LOLB	16 10 0 0
Nelson, Jordy	WR	WR	WR	WR	WR	WR	WR	WR	WR	WR	WR	WR	WR	WR	WR	WR	16 16 0 0
Newhouse, Marshall		SUB	SUB	SUB	SUB	SUB	SUB	SUB	SUB	RT	RT	SUB	INA	SUB	SUB	SUB	15 2 0 1
Nixon, James	PS	PS	PS	PS	SUB	SUB	INA	INA	INA	SUB	IR	IR	IR	IR	IR	IR	3 0 0 3
Palmer, Nate	INA	INA	SUB	INA	SUB	ROLB	ROLB	SUB	SUB	SUB	INA	INA	INA	INA	INA	SUB	8 2 0 8
Perry, Nick Pickett, Ryan	LOLB NT	LOLB NT	LOLB NT	SUB <b>NT</b>	ROLB NT	INA <b>NT</b>	INA <b>NT</b>	INA <b>NT</b>	SUB NT	INA <b>NT</b>	INA <b>NT</b>	SUB <b>NT</b>	LOLB NT	LOLB NT	SUB <b>NT</b>	SUB <b>NT</b>	11 6 0 5 16 16 0 0
Quarless, Andrew	SUB	TE	SUB	SUB	SUB	2TE	TE	TE	SUB	TE	TE	SUB	TE	TE	TE	TE	16 10 0 0
Raji, B.J.	LDE	LDE	LDE	LDE	LDE	LDE	LDE	LDE	LDE	LDE	LDE	LDE	LDE	LDE	LDE	LDE	16 16 0 0
Richardson, Sean	PUP	PUP	PUP	PUP	PUP	PUP	PUP	PUP	PUP	PUP	SUB	SUB	SUB	SUB	SUB	SUB	6 0 0 0
Rodgers, Aaron	QB	QB	QB	QB	QB	QB	QB	QB	INA	INA	INA	INA	INA	INA	INA	QB	9 9 0 7
Rolle, Jumal	-	-	-	-	PS	PS	PS	PS	PS	PS	PS	PS	PS	PS	PS	INA	0 0 0 1
Ross, Jeremy	SUB	SUB	SUB	-	-	-	-	-	-	-	-	-	-	-	-	-	3 0 0 0
Sherrod, Derek	PUP	PUP	PUP	PUP	PUP	PUP	PUP	PUP	INA	SUB	SUB	SUB	SUB	SUB	SUB	SUB	7 0 0 1
Shields, Sam	RCB	RCB	RCB	RCB	RCB	RCB	RCB	RCB	RCB	INA	INA	RCB	RCB	RCB	RCB	RCB	14 14 0 2
Sitton, Josh	LG	LG	LG	LG	LG	LG	LG	LG	LG	LG	LG	LG	LG	LG	LG	LG	16 16 0 0
Smith, Orwin	- CLID	- CLID	-	- INIA	- INIA	-	- CLID	- CLID	- CUD	PS	PS	PS	PS	PS	PS	PS	10 1 0 0
Starks, James	SUB	SUB	RB	INA	INA	INA	SUB	SUB	SUB	SUB	SUB	SUB	SUB	SUB	SUB	SUB	13 1 0 3
Stoneburner, Jake	PS	PS	PS	PS	PS SUB	SUB	SUB	SUB	SUB	SUB	SUB	SUB	SUB	INA	SUB	DNP	9 0 1 1 1 10 0 0 6
Taylor, Lane Taylor, Ryan	INA SUB	INA SUB	INA SUB	SUB SUB	SUB	SUB INA	SUB INA	SUB SUB	SUB	SUB SUB	SUB 2TE	SUB SUB	SUB	INA SUB	INA SUB	INA SUB	10 0 0 6 14 1 0 2
Taylor, Ryan Tiller, Andrew	- 50B	- -	- -	- -	-	INA -	IIVA	- -	- 30B	- -	PS	PS	PS	PS	PS	PS	14 1 U Z
Tolzien, Scott	PS	PS	PS	PS	PS	PS	PS	PS	SUB	QB	QB	DNP	DNP	DNP	DNP	DNP	3 2 5 0
Tretter, JC	PUP	PUP	PUP	PUP	PUP	PUP	PUP	PUP	PUP	PUP	PUP	PUP	PUP	INA	INA	INA	0 0 0 3
Van Roten, Greg	SUB	SUB	SUB	INA	INA	IR	IR	IR	IR	IR	IR	IR	IR	IR	IR	IR	3 0 0 2
Walker, Tyrone	-	-	-	-	-	PS	PS	PS	PS	PS	PS	PS	PS	PS	PS	PS	
Wallace, Seneca	DNP	DNP	DNP	DNP	DNP	DNP	DNP	SUB	QB	IR	IR	IR	IR	IR	IR	IR	2 1 7 0
White, Myles	PS	PS	PS	PS	PS	SUB	SUB	SUB	SUB	DNP	SUB	SUB	SUB	IR	IR	IR	7 0 1 0
Williams, Tramon	LCB	LCB	LCB	LCB	LCB	LCB	LCB	LCB	LCB	LCB	LCB	LCB	LCB	LCB	LCB	LCB	16 16 0 0
Wilson, C.J.	SUB	INA	SUB	INA	SUB	SUB	SUB	INA	INA	SUB	SUB	INA	INA	INA	SUB	INA	8 0 0 8
Worthy, Jerel	PUP	PUP	PUP	PUP	PUP	PUP	PUP	PUP	PUP	PUP	SUB	INA	INA	INA	INA	SUB	2 0 0 4

STARTERS IN BOLD AT POSITION; DNP — Did not play; INA — Inactive; IR — Injured reserve; IR-DFR — Injured Reserve/Designated for return; PUP — Reserve/Physically unable to perform; PS — Practice squad; SUB — Substitute; 2TE — Started as second tight end; 3WR — Started as third wide receiver; 3CB — Started as third cornerback

### **POSTSEASON PLAYER PARTICIPATION**

NEL MEET	1110				
NFL WEEK	wc			ason Tot	
Player	SF DC	<u>GP</u>	<u>GS</u>	<u>DNP</u>	<u>INA</u>
Adams, Aaron Aiyewa, Victor	PS SUB	1	0	0	0
Bakhtiari, David	LT	1	1	0	0
Banjo, Chris	SUB	i	Ó	0	0
Barclay, Don	RT	1	1	0	o l
Barrington, Sam	IR		-	-	-
Bell, Kahlil	SUB	1	0	0	0
Bostick, Brandon	IR	-	-	-	-
Boyd, Josh	SUB	1	0	0	0
Boykin, Jarrett	SUB	1	0	0	0
Bulaga, Bryan	IR			-	-
Burnett, Morgan	SS	1	1	0	0
Bush, Jarrett	SUB	1	0	0	0
Cobb, Randall	3WR PS	1	1	0	0
Coleman, Lanier Crosby, Mason	SUB	1	0	0	0
Cunningham, Seder			-	-	-
Daniels, Mike	RDE	1	1	0	0
Dennard, Antonio	PS	-	-	-	-
Dietrich-Smith, Evai	n <b>C</b>	1	1	0	0
Dorsey, Kevin	IR	-	-	-	-
Finley, Jermichael	IR	-	-	-	-
Flynn, Matt	DNP	0	0	1	0
Francois, Robert	IR	-	-	-	-
Franklin, Johnathan		-	-	-	-
Gerhart, Garth	PS PS	-	-	-	-
Gillett, Alex Goode, Brett	SUB	1	0	0	0
Harris, DuJuan	IR	<u>'</u>	-	-	-
Harper, Chris	INA	0	0	0	1
Hawk, A.J.	BLB	i	Ĩ	Ō	o l
Hayward, Casey	IR	-	-	-	-
House, Davon	SUB	1	0	0	0
Hyde, Micah	SUB	1	0	0	0
Jennings, M.D.	FS	1	1	0	0
Jolly, Johnny	IR			-	-
Jones, Brad	MLB	1	1	0	0
Jones, Datone	SUB	1	0	0	0
Jones, James	WR SUB	1	1 0	0	0
Kuhn, John Lacy, Eddie	RB		1	0	0
Lang, T.J.	RG	i	i	0	0
Lattimore, Jamari	SUB	i	0	0	o l
Masthay, Tim	SUB	1	Ö	0	o l
Matthews, Clay	INA	0	0	0	1
Mulumba, Andy	ROLB	1	1	0	0
Neal, Mike	LOLB	1	1	0	0
Nelson, Jordy	WR	1	1	0	0
Newhouse, Marshal		1	0	0	0
Nixon, James	IR	-	-	-	
Palmer, Nate	INA	0	0	0	1
Perry, Nick Pickett, Ryan	SUB NT		0 1	0	0 0
Quarless, Andrew	TE	1	1	0	0
Raji, B.J.	LDE	i	i	0	0
Richardson, Sean	SUB	i	Ö	0	ő
Rodgers, Aaron	QB	1	i	0	ō
Rolle, Jumal	INA	0	0	0	1
Sherrod, Derek	SUB	1	0	0	0
Shields, Sam	RCB	1	1	0	0
Sitton, Josh	LG	1	1	0	0
Smith, Orwin	PS	-	-	-	-
Starks, James	SUB	1	0	0	0
Stoneburner, Jake	SUB	1	0	0	0
Taylor, Lane	INA SUB	0	0 0	0 0	1 0
Taylor, Ryan Tiller, Andrew	PS	-	-	-	-
Tolzien, Scott	INA	0	0	0	1
Tretter, JC	INA	0	0	0	i
Van Roten, Greg	IR	-	-	-	-
Walker, Tyrone	PS	-	-	-	-
Wallace, Seneca	IR	-	-	-	-
White, Myles	IR	-	-	-	-
Williams, Tramon	LCB	1	1	0	0
Wilson, C.J.	SUB	1	0	0	0
Worthy, Jerel	SUB	1	0	0	0

 $\textbf{STARTERS IN BOLD AT POSITION;} \ \ \mathsf{DNP-Did} \ \ \mathsf{not} \ \ \mathsf{play;} \ \ \mathsf{INA-Inactive;} \ \mathsf{IR-Injured} \ \ \mathsf{reserve;} \ \mathsf{PS-Practice} \ \ \mathsf{squad;} \ \ \mathsf{SUB-Substitute;} \ \ \mathsf{3WR-Started} \ \ \mathsf{as} \ \ \mathsf{third} \ \ \mathsf{wide} \ \ \mathsf{receiver} \ \ \mathsf{reserve;} \ \ \mathsf{PS-Practice} \ \ \mathsf{squad;} \ \ \mathsf{SUB-Substitute;} \ \ \mathsf{3WR-Started} \ \ \mathsf{as} \ \ \mathsf{third} \ \ \mathsf{wide} \ \ \mathsf{receiver} \ \ \mathsf{PS-Practice} \ \ \mathsf{squad;} \ \ \mathsf{SUB-Substitute;} \ \ \mathsf{3WR-Started} \ \ \mathsf{as} \ \ \mathsf{third} \ \ \mathsf{wide} \ \ \mathsf{receiver} \ \ \mathsf{PS-Practice} \ \ \mathsf{squad;} \ \ \mathsf{SUB-Substitute;} \ \ \mathsf{SWR-Started} \ \ \mathsf{as} \ \ \mathsf{third} \ \ \mathsf{wide} \ \ \mathsf{receiver} \ \ \mathsf{pS-Practice} \ \ \mathsf{squad;} \ \ \mathsf{SUB-Substitute;} \ \ \mathsf{SWR-Started} \ \ \mathsf{as} \ \ \mathsf{third} \ \ \mathsf{wide} \ \ \mathsf{receiver} \ \ \mathsf{pS-Practice} \$ 

### SEASON-HIGHS/W-L BREAKDOWN

#### **INDIVIDUAL**

Longest Scoring Run — 32, twice, most recently J.Starks, Nov. 4 vs. Chicago Longest Non-Scoring Run — 67, R.Cobb, Oct. 6 vs. Detroit

Longest Scoring Pass — 83, A.Rodgers to J.Jones, Oct. 6 vs. Detroit Longest Non-Scoring Pass — 57, A. Rodgers to J.Jones, Sept. 15 vs. Washington

Longest Kickoff Return — 70, M.Hyde, Dec. 22 vs. Pittsburgh Longest Punt Return — 93t, M.Hyde, Oct. 27 at Minnesota Longest Interception Return — 11, D.House, Oct. 20 vs. Cleveland Longest Fumble Return — 24t, M.Jennings, Sept. 22 at Cincinnati

Longest Punt — 62, T.Masthay, Dec. 8 vs. Atlanta

Longest Field Goal — 57, twice, most recently M.Crosby, Dec. 15 at Dallas Most Field Goals Attempted — 5, twice, most recently M.Crosby, Oct. 13 at Baltimore Most Field Goals Made — 5, M.Crosby, Oct. 6 vs. Detroit

Most Touchdowns — 2, four times, most recently R.Cobb, Dec. 29 at Chicago

Most Rushing Attempts — 29, E.Lacy, Oct. 27 at Minnesota Most Rushing Yards — 150, E.Lacy, Nov. 4 vs. Chicago

Most Passing Attempts — 43, A.Rodgers, Sept. 22 at Cincinnati
Most Completions — 34, A.Rodgers, Sept. 15 vs. Washington
Most Passing Yards — 480, A.Rodgers, Sept. 15 vs. Washington
Most Touchdown Passes — 4, twice, most recently M.Flynn, Dec. 15 at Dallas

Most Receptions — 11, J.Jones, Sept. 15 vs. Washington Most Receiving Yards — 178, J.Jones, Sept. 15 vs. Washington

Most Total Yards from Scrimmage — 178, J.Jones, Sept. 15 vs. Washington

Most Defensive Interceptions — 1, eleven times, most recently S.Shields, Dec. 29 at Chicago Most Tackles — 15, A.Hawk, Nov. 24 vs. Minnesota Most Solo Tackles — 13, A.Hawk, Nov. 24 vs. Minnesota Most Sacks — 3, A.Hawk, Oct. 13 at Baltimore Most Passes Defensed — 4, S.Shields, Sept. 15 vs. Washington

#### <u>TEAM</u>

Offensive Most...

First Downs — 30, Nov. 24 vs. Minnesota
Rushing Attempts — 42, Oct. 27 at Minnesota
Rushing Yards — 199, Nov. 4 vs. Chicago
Pass Attempts — 53, Nov. 24 vs. Minnesota
Completions — 34, Sept. 15 vs. Washington
TDs Thrown — 4, twice, most recently Dec. 15 at Dallas
Ints. Thrown — 3, Nov. 17 at N.Y. Giants
Net Passing Yards — 441, Sept. 15 vs. Washington
Offensive Plays — 89, Nov. 24 vs. Minnesota
Total Offense — 580, Sept. 15 vs. Washington
Time of Possession — 40:54, Oct. 27 at Minnesota
Turnovers — 4, Sept. 22 at Cincinnati
Fumbles — 2, five times, most recently Dec. 29 at Chicago
Fumbles Lost — 2, twice, most recently Nov. 28 at Detroit

**Longest Scoring Drives** 

Plays — 18, Dec. 8 vs. Atlanta Yards — 92, Sept. 22 at Cincinnati Time — 9:07, Dec. 8 vs. Atlanta Shortest Scoring Drives

Plays — 1, twice, most recently Nov. 4 vs. Chicago

Yards — 0, Oct. 13 at Baltimore Time — 0:02, Oct. 13 at Baltimore

Defensive Fewest...

First Downs Allowed — 15, twice, most recently Oct. 27 at Minnesota Rushing Att. Allowed — 17, Sept. 15 vs. Washington Rushing Yards Allowed — 47, Oct. 13 at Baltimore Pass Att. Allowed — 18, Nov. 10 vs. Philadelphia Pass Comp. Allowed — 12, Nov. 10 vs. Philadelphia Net Passing Yards Allowed — 132, Oct. 27 at Minnesota Total Plays Allowed — 43, Oct. 27 at Minnesota Total Yards Allowed — 216, Oct. 20 vs. Cleveland

Defensive Most...

Takeaways — 4, twice, most recently Nov. 28 at Detroit Interceptions — 2, twice, most recently Dec. 15 at Dallas Fumbles Forced — 3, Sept. 22 at Cincinnati Fumbles Recovered — 3, Sept. 22 at Cincinnati Passes Defensed — 11, three times, most recently Dec. 15 at Dallas Sacks — 6, Nov. 24 vs. Minnesota

2013	regular se	eason	2012	regular se	ason	2011 rd	egular sea	ıson	1992-pr		
Home	Road	Overall	Home	Road	Overall	: Home	Road	Overall	· Home	Road	Overall
Overall4-3-1	4-4	8-7-1	7-1	4-4	11-5	8-0	7-1	15-1	133-42-1	91-87	222-129-1
On Grass4-3-1	1-1	5-4-1	7-1	2-0	9-1	8-0	3-1	11-1	133-42-1	49-33	182-75-1
On Artificial Surfaces	3-3	3-3	0-0	2-4	2-4	0-0	4-0	4-0	0-0	40-54	40-54
In Open-Air Stadiums	2-3	6-6-1	7-1	1-2	8-3	8-0	3-1	10-1	133-42-1	54-54	188-96-1
In Indoor Stadiums0-0	2-1	2-1	0-0	3-2	3-2	0-0	3-0	3-0	0-0	34-32	34-32
vs. Division Opponents1-1-1	2-1	3-2-1	3-0	2-1	5-1	3-0	3-0	6-0	: 60-14-1	41-35	101-49-1
vs. NFC	3-3	6-5-1	5-1	3-3	8-4	: 6-0	6-0	12-0	:103-28-1	68-64	170-92-1
vs. AFC	1-1	2-2	2-0	1-1	3-1	· 2-0	1-1	3-1	: 30-14	21-23	51-37
When scoring first	1-0	5-2-1	5-0	1-1	6-1	6-0	2-0	8-0	92-17-1	53-33	145-50-1
When Opponent scored first0-1	3-4	3-5	2-1	3-3	5-4	2-0	5-1	7-1	40-25	36-54	76-79
In overtime	0-0	0-0-1	0-0	0-0	0-0	: 0-0	0-0	0-0	5-3-1	1-5	6-8-1
When leading after first quarter 4-1-1	1-0	5-1-1	4-0	2-1	6-1	8-0	2-0	10-0	78-12-1	47-21	125-33-1
When leading at halftime	3-1	6-2	5-0	3-1	8-1	8-0	4-0	12-0	103-9	70-26	173-35
When leading after third quarter3-0	2-1	5-1	5-0	3-1	8-1	8-0	7-0	15-0	109-5	80-22	189-27
When trailing after first quarter0-1	2-2	2-3	1-1	1-2	2-3	: 0-0	3-1	3-1	25-22	17-41	42-63
When trailing at halftime1-2-1	1-2	2-4-1	2-1	1-3	3-4	: 0-0	3-1	3-1	: 21-28-1	16-54	37-82-1
When trailing after third quarter	2-2	3-5-1	1-1	1-3	2-4	0-0	0-1	0-1	: 15-34-1	6-64	21-98-1
When tied at halftime	0-1	0-1		0-0	0-0	0-0	0-0	0-0	9-5	3-7	12-12
On Thursday	0-1	0-1	1-0	0-0	1-0	1-0	1-0	2-0	3-0	4-6	7-6
On Friday	0-0	0-0	0-0	0-0	0-0	0-0	0-0	0-0	0-0	1-0	1-0
On Saturday	0-0	0-0	0-0	0-0	0-0	: 0-0	0-0	0-0	: 1-0	2-0	3-0
On Sunday/Early Games	1-1	4-2-1	4-0	3-1	7-1	3-0	1-1	4-1	88-24-1	40-43	128-67-1
On Sunday/Late Afternoon Games	2-2	3-3	1-1	0-1	1-2	2-0	4-0	6-0	21-11	20-20	41-30
On Sunday/Night Games0-0	1-0	1-0	1-0	1-1	2-1	1-0	1-0	2-0	11-2	10-3	21-5
On Monday	0-0	0-1	0-0	0-1	0-1	1-0	0-0	0-0	10-6	11-15	21-21
When Packers had 100-yard rusher 1-1-1	2-1	3-2-1	0-0	0-0	0-0	: 0-0	0-0	0-0	: 34-9-1	27-9	61-18-1
When Packers had 100-yard receiver3-1	3-2	6-3	2-0	3-1	5-1	5-0	4-0	9-0	61-15	38-31	99-46
When Packers had 300-yard passer1-0	2-2	3-2	2-1	2-1	4-2	4-0	5-0	9-0	30-12	29-18	59-30
When Opponent had 100-yard rusher 1-3-1	2-1	3-3-1	1-1	0-1	1-2	3-0	1-0	4-0	123-20-1	18-25	41-45-1
When Opponent had 100-yard receiver1-3	1-3	2-6	3-0	1-1	4-1	4-0	4-0	8-0	40-16	25-32	65-48
When Opponent had 300-yard passer 1-0	2-2	3-2	3-0	0-1	3-1	4-0	4-0	8-0	: 20-7	15-17	35-24
						1			:		

### **2014 TRANSACTIONS BY DATE**

		_
3/13	Re-signed LB/DE Mike Neal and TE Andrew Quarless	7/26
3/14	Re-signed DT B.J. Raji	7/30
3/15 3/17	Signed LB Julius Peppers Signed DT Letroy Guion	8/13
3/19 4/3	Re-signed RB James Starks Re-signed FB John Kuhn	8/20
4/11 4/22	Waived WR Sederrik Cunningham Re-signed QB Matt Flynn	8/25
4/28	Waived RB Orwin Smith	0/23
4/30 5/12	Re-signed LB Jamari Lattimore Signed LB Jake Doughty, LB Jayrone	
0, .2	Elliott, DT Carlos Gray, LB Adrian	0./00
	Hubbard, G Jordan McCray, RB Rajion Neal, DT Mike Pennel, TE	8/26
	Justin Perillo, RB LaDarius Perkins, QB Chase Rettig, LB Joe Thomas	
	and CB Ryan White; Waived LB	
5/13	Chase Thomas	8/30
5/13	Signed T John Fullington Signed WR Jeff Janis; Waived CB	0/30
3/14	James Nixon	
5/15	Signed WR Jared Abbrederis and C Corey Linsley	
5/16	Signed LB Carl Bradford, CB Demetri	
F (4.0	Goodson and S Tanner Miller	
5/19	Signed S Charles Clay, TE Colt Lyerla, DE Luther Robinson and	
	DT Khyri Thornton; Waived TE	
E /00	Raymond Webber	
5/28 5/30	Waived LB Victor Aiyewa Signed S Ha Ha Clinton-Dix	
6/10	Signed LB Shaun Lewis	
6/12	Signed WR Davante Adams and TE	
0/12	Richard Rodgers	8/31
6/20	Waived RB Johnathan Franklin	
7/23	Signed LB Korey Jones; Waived LB	
	Shaun Lewis	

7/26 Signed WR Jordy Nelson to contract extension
7/30 Claimed WR Gerrard Sheppard off waivers from Baltimore Ravens
8/13 Traded DE Jerel Worthy to New England Patriots
8/20 Placed TE Colt Lyerla (knee) on injured reserve
8/25 Waived S Charles Clay, CB Antonio Dennard, WR Chris Harper, LB Korey Jones, FB Ina Liaina, QB Chase Rettig, WR Gerrard Sheppard
8/26 Placed WR Jared Abbrederis (knee), T/G Don Barclay (knee), DT B.J. Raji (biceps), RB Rajion Neal

8/26 Placed WR Jared Abbrederis (knee),
T/G Don Barclay (knee), DT B.J.
Raji (biceps), RB Rajion Neal
(knee), LB Joe Thomas (knee) and
G Andrew Tiller (calf) on injured
reserve
8/30 Waived S Chris Banjo, WR Kevin
Dorsey, LB Jake Doughty, T John

Dorsey, LB Jake Doughty, T John Fullington, C Garth Gerhart, WR Alex Gillett, DT Carlos Gray, RB Michael Hill, LB Adrian Hubbard, G Jordan McCray, S Tanner Miller, TE Justin Perillo, RB LaDarius Perkins, DE Luther Robinson, CB Jumal Rolle, T Jeremy Vujnovich, WR Myles White and CB Ryan White; Placed T Aaron Adams (knee), LB Nate Palmer (knee), TE Jake Stoneburner (ankle) and DT Khyri Thornton (hamstring) on injured reserve

8/31 Signed S Chris Banjo, WR Kevin Dorsey, C Garth Gerhart, WR Alex Gillett, RB Michael Hill, LB Adrian Hubbard, TE Justin Perillo, DE Luther Robinson, T Jeremy Vujnovich and WR Myles White to practice squad

### **2014 TRANSACTIONS BY PLAYER**

Abbrederis, Jared - WR
5/15/14 Signed
8/26/14 Placed on injured reserve (knee)
Adams, Aaron - T
8/30/14 Placed on injured reserve (knee)
Adams, Davante - WR 6/12/14 Signed
Aiyewa, Victor - LB
5/28/14 Waived
Banjo, Chris - S
8/30/14 Waived
8/31/14 Signed to practice squad Barclay, Don - T/G
8/26/14 Placed on injured reserve (knee)
Bradford, Carl - LB
5/16/14 Signed
Clay, Charles - S
5/19/14 Signed 8/25/14 Waived
Clinton-Dix, Ha Ha - S
5/30/14 Signed
Cunningham, Sederrik - WR
4/11/14 Waived
Dennard, Antonio - CB 8/25/14 Waived
Dorsey, Kevin - WR
8/30/14 Waived
8/31/14 Signed to practice squad
Doughty, Jake - LB
5/12/14 Signed 8/30/14 Waived
Elliott, Jayrone - LB
5/12/14 Signed
Flynn, Matt - QB
4/22/14 Re-signed Franklin, Johnathan - RB
6/20/14 Waived
Fullington, John - T
5/13/14 Signed
8/30/14 Waived
Gerhart, Garth - C 8/30/14 Waived
8/31/14 Signed to practice squad
Gillett, Alex - WR
8/30/14 Waived
8/31/14 Signed to practice squad
Goodson, Demetri - CB 5/16/14 Signed
Gray, Carlos - DT
5/12/14 Signed
8/30/14 Waived
Guion, Letroy - DT
3/17/14 Signed Harper, Chris - WR
8/25/14 Waived
Hill, Michael - RB
8/30/14 Waived
8/31/14 Signed to practice squad
Hubbard, Adrian - LB 5/12/14 Signed
8/30/14 Waived
8/31/14 Signed to practice squad

```
Sheppard, Gerrard - WR
7/30/14 Claimed off waivers from the Baltimore
Ravens
8/25/14 Waived
Smith, Orwin - RB
4/28/14 Waived
Starks, James - RB
3/19/14 Re-signed
Stoneburner, Jake - TE
8/30/14 Placed on injured reserve (ankle)
Thomas, Chase - LB
5/12/14 Signed
8/26/14 Placed on injured reserve (knee)
Thornton, Khyri - DT
5/19/14 Signed
8/30/14 Placed on injured reserve (hamstring)
Tiller, Andrew - G
8/26/14 Placed on injured reserve (calf)
Vujnovich, Jeremy - T
8/30/14 Waived
8/31/14 Signed to practice squad
Webber, Raymond - TE
5/19/14 Waived
White, Myles - WR
8/30/14 Waived
White, Myles - WR
8/30/14 Signed to practice squad
White, Ryan - CB
5/12/14 Signed
8/30/14 Waived
White, Ryan - CB
5/12/14 Signed
8/30/14 Waived
Worthy, Jerel - DE
8/13/14 Traded to New England Patriots
```

### THE LAST TIME

Regular-Season Games Only

**RUSHING** 

200 Yards Rushing, Individual

BY PACKERS — Ahman Green, Dec. 28, 2003, vs. Denver (218 yards) BY OPPONENT — Adrian Peterson, Dec. 2, 2012, vs. Minnesota (210 yards)

100 Yards Rushing, Individual
BY PACKERS — Eddie Lacy, Dec. 15, 2013, at Dallas (141 yards)
BY OPPONENT — Matt Forté, Dec. 29, 2013, at Chicago (110 yards)

100 Yards Rushing, Individual, One Half
BY PACKERS — Eddie Lacy, Dec. 15, 2013, at Dallas (110 yards in second half)
BY OPPONENT — LeSean McCoy, Nov. 10, 2013, vs. Philadelphia (114 yards in second half)

100 Yards Rushing and Receiving, Individual
BY PACKERS — Never
BY OPPONENT — Darrin Nelson, Nov. 13, 1983, at Minnesota (119 yards rushing, 137 receiving)

Two 100-Yard Rushers
BY PACKERS — Ryan Grant (106 yards) and DeShawn Wynn (106), Dec. 28, 2008, vs. Detroit
BY OPPONENT — Tony Dorsett (149 yards) and Robert Newhouse (101), Nov. 12, 1978, vs. Dallas at Milw.

Two 100-Yard Rushers and Two 100-Yard Receivers

BY PACKERS — Ryan Grant (106 yards) and DeShawn Wynn (106), Dec. 28, 2008, vs. Detroit, Donald Driver (111 yards) and Greg Jennings (101 yards), Dec. 28, 2008, vs. Detroit\*

BY OPPONENT — Never

\*First time in NFL history

Four Touchdowns Rushing, Individual
BY PACKERS — Dorsey Levens, Jan. 2, 2000, vs. Arizona (8, 1, 5, 1 yards)
BY OPPONENT — DeAngelo Williams, Nov. 30, 2008, vs. Carolina (1, 1, 1, 1 vards)

Three Touchdowns Rushing, Individual
BY PACKERS — Ahman Green, Oct. 20, 2002, vs. Washington (24, 2, 8 yards)
BY OPPONENT — DeAngelo Williams, Nov. 30, 2008, vs. Carolina (1, 1, 1, 1 yards)

<u>Two Touchdowns Rushing, Individual</u>
BY PACKERS — Eddie Lacy, Dec. 22, 2013, vs. Pittsburgh (14, 2 yards)
BY OPPONENT — Matt Forté, Dec. 29, 2013, at Chicago (5, 1 yards)

PASSING

400 Yards Passing, Individual
BY PACKERS — Aaron Rodgers, Sept. 15, 2013, vs. Washington (480 yards)
BY OPPONENT — Colin Kaepernick, Sept. 8, 2013, at San Francisco (412 yards)

300 Yards Passing, Individual
BY PACKERS — Aaron Rodgers, Dec. 29, 2013, at Chicago (318 yards)
BY OPPONENT — Tony Romo, Dec. 15, 2013, at Dallas (358 yards)

Six Touchdown Passes, Individual

BY PACKERS — Aaron Rodgers, Oct. 14, 2012, at Houston (41, 6, 21, 1, 48, 18

yards)
BY OPPONENT — Tommy Kramer, Sept. 28, 1986, at Minnesota (23, 13, 36, 2, 17, 7 yards)

Five Touchdown Passes, Individual

BY PACKERS — Aaron Rodgers, Oct. 14, 2012, at Houston (41, 6, 21, 1, 48, 18

BY OPPONENT — Matthew Stafford, Jan. 1, 2012, vs. Detroit (8, 13, 2, 5, 12 vards)

Four Touchdown Passes, Individual
BY PACKERS — Matt Flynn, Dec. 15, 2013, at Dallas (13, 3, 11, 3 yards)
BY OPPONENT — Matthew Stafford, Jan. 1, 2012, vs. Detroit (8, 13, 2, 5, 12 vards)

Three Touchdown Passes, Individual
BY PACKERS — Matt Flynn, Dec. 15, 2013, at Dallas (13, 3, 11, 3 yards)
BY OPPONENT — Matthew Stafford, Nov. 28, 2013, at Detroit (5, 20, 20 yards)

<u>Six Interceptions Thrown, Individual</u>
BY PACKERS — Tom O'Malley, Sept. 17, 1950, vs. Detroit
BY OPPONENT — Don Horn, Sept. 26, 1971, vs. Denver at Milw.

Five Interceptions Thrown, Individual
BY PACKERS — Brett Favre, Oct. 30, 2005, at Cincinnati
BY OPPONENT — Rich Gannon, Oct. 28, 1990, vs. Minnesota at Milw.

Four Interceptions Thrown, Individual
BY PACKERS — Brett Favre, Dec. 25, 2005, vs. Chicago
BY OPPONENT — Jay Cutler, Sept. 13, 2012, vs. Chicago

**RECEIVING** 

10 or More Receptions, Individual
BY PACKERS — Jordy Nelson, Dec. 29, 2013, at Chicago (10 receptions)
BY OPPONENT — Dez Bryant, Dec. 15, 2013, at Dallas (11 receptions)

200 Yards Receiving, Individual
 BY PACKERS — Javon Walker, Sept. 26, 2004, at Indianapolis (200 yards)
 BY OPPONENT — Anquan Boldin, Sept. 8, 2013, at San Francisco (208 yards)

100 Yards Receiving, Individual
BY PACKERS — Jordy Nelson, Dec. 29, 2013, at Chicago (161 yards)
BY OPPONENT — Antonio Brown, Dec. 22, 2013, vs. Pittsburgh (105 yards)

100 Yards Receiving, One Half, Individual
BY PACKERS — James Jones, Oct. 6, 2013, vs. Detroit (122 yards in second half)

BY OPPONENT — Dez Bryant, Dec. 15, 2013, at Dallas (102 yards in first half)

Two 100-Yard Receivers

BY PACKERS — James Jones (178 yards) and Randall Cobb (128 yards), Sept. 15, 2013, vs. Washington BY OPPONENT — Calvin Johnson (244 yards) and Brandon Pettigrew (116), Jan. 1, 2012, vs. Detroit

Four Touchdown Receptions, Individual

BY PACKERS — Sterling Sharpe, Nov. 24, 1994, at Dallas (1, 36, 30, 5 yards) BY OPPONENT — Never

Three Touchdown Receptions, Individual
BY PACKERS — James Jones, Dec. 16, 2012, at Chicago (29, 8, 6 yards)
BY OPPONENT — Vincent Jackson, Nov. 6, 2011, at San Diego (23, 5, 29 yards)

Two Touchdown Receptions, Individual
BY PACKERS — Randall Cobb, Dec. 29, 2013, at Chicago (7, 48 yards)
BY OPPONENT — Riley Cooper, Nov. 10, 2013, vs. Philadelphia (45, 32 yards)

**INTERCEPTIONS** 

Four Interceptions, Individual BY PACKERS — Willie Buchanon. S

- Willie Buchanon, Sept. 24, 1978, at San Diego BY OPPONENT — Never

Three Interceptions, Individual
BY PACKERS — Tom Flynn, Oct. 28, 1984, vs. Detroit
BY OPPONENT — Vencie Glenn, Dec. 27, 1992, at Minnesota

Two Interceptions, Individual

BY PACKERS — Morgan Burnett, Dec. 2, 2012, vs. Minnesota BY OPPONENT — Jason David, Nov. 24, 2008, at New Orleans

Interception Returned for Touchdown
BY PACKERS — M.D. Jennings, Nov. 18, 2012, at Detroit (72 yards)
BY OPPONENT — Cortez Allen, Dec. 22, 2013, vs. Pittsburgh (40 yards)

**TOUCHDOWNS** 

Five Touchdowns, Individual

BY PACKERS — Paul Hornung, Dec. 12, 1965, at Baltimore (2-, 9-, 3-yard runs; 50-, 65-yard receptions) BY OPPONENT — Never

Four Touchdowns, Individual BY PACKERS — Dorsey Levens, Jan. 2, 2000, vs. Arizona (8-, 1-, 5-, 1-yard runs)

BY OPPONENT — DeAngelo Williams, Nov. 30, 2008, vs. Carolina (1-, 1-, 1-, 1-yard runs)

Three Touchdowns, Individual
BY PACKERS — James Jones, Dec. 16, 2012, at Chicago (29-, 8-, 6-yard receptions)

BY OPPONENT — Matt Forté, Dec. 29, 2013, at Chicago (4-yard reception; 5-, 1-vard runs)

### THE LAST TIME

#### FIELD GOALS/PATs

Five Field Goals Made, Individual
BY PACKERS — Mason Crosby, Oct. 6, 2013, vs. Detroit (26, 52, 31, 42, 45 yards)

BY OPPONENT — Dan Bailey, Dec. 15, 2013, at Dallas (47, 23, 43, 50, 50 yards)

Four Field Goals Made, Individual

BY PACKERS — Mason Crosby, Oct. 13, 2013, at Baltimore (45, 31, 50, 31 yards) BY OPPONENT — Dan Bailey, Dec. 15, 2013, at Dallas (47, 23, 43, 50, 50 yards)

60-Yard Field Goal
 BY PACKERS — Never
 BY OPPONENT — David Akers, Sept. 9, 2012, vs. San Francisco (63 yards)

50-Yard Field Goal BY PACKERS — Mason Crosby, Dec. 15, 2013, at Dallas (57 yards) BY OPPONENT — Dan Bailey, Dec. 15, 2013, at Dallas (50 yards)

**Blocked Field-Goal Attempt** 

BY PACKERS — Johnny Jolly, Sept. 27, 2009, at St. Louis (48-yard Josh Brown attempt)

— Jay Ratliff, Nov. 7, 2010, vs. Dallas (54-yard Mason Crosby attempt)

**Two-Point Conversion** 

BY PACKERS — Jordy Nelson, Sept. 9, 2012, vs. San Francisco (pass from Aaron

BY OPPONENT — Donald Brown, Oct. 7, 2012, at Indianapolis (rush)

Point After Touchdown Missed

BY PACKERS — Mason Crosby, Dec. 11, 2011, vs. Oakland (blocked, fifth attempt)

BY OPPONENT — Mike Nugent, Sept. 22, 2013, at Cincinnati (blocked, fourth attempt)

**Blocked Point After Touchdown** 

BY PACKERS — Datone Jones, Sept. 22, 2013, at Cincinnati (Mike Nugent, fourth

BY OPPONENT — Desmond Bryant, Dec. 11, 2011, vs. Oakland (Mason Crosby, fifth attempt)

#### **PUNTING**

70-Yard Punt

BY PACKERS — Tim Masthay, Dec. 18, 2011, at Kansas City (71 yards) BY OPPONENT — Jon Ryan, Sept. 24, 2012, at Seattle (73 yards)

<u>60-Yard Punt</u>
BY PACKERS — Tim Masthay, Dec. 8, 2013, vs. Atlanta (62 yards)
BY OPPONENT — Steve Weatherford, Nov. 17, 2013, at N.Y. Giants (61 yards)

BY PACKERS -Jamari Lattimore, Nov. 4, 2013, vs. Chicago (Adam Podlesh. nunter)

BY OPPONENT — Bryan Braman, Oct. 14, 2012, at Houston (Tim Masthay, punter)

10 Punts, Individual
BY PACKERS — Jon Ryan, Nov. 19, 2006, vs. New England (10 punts; 459 yards)
BY OPPONENT — Chris Kluwe, Dec. 21, 2006, vs. Minnesota (10 punts; 434 vards)

No Punts
BY PACKERS — Oct. 27, 2013, at Minnesota
BY OPPONENT — Nov. 22, 1981, at Tampa Bay

OTHER SPECIAL TEAMS

Kickoff Returned for Touchdown

BY PACKERS — Randall Cobb, Sept. 8, 2011, vs. New Orleans (108 yards) BY OPPONENT — Cordarrelle Patterson, Oct. 27, 2013, at Minnesota (109 yards)

Punt Returned for Touchdown
BY PACKERS — Micah Hyde, Oct. 27, 2013, at Minnesota (93 yards)
BY OPPONENT — Darren Sproles, Sept. 8, 2011, vs. New Orleans (72 yards)

Blocked (Opponent) Field Goal Returned for Touchdown
BY PACKERS — Willie Buchanon, Dec. 17, 1972, at New Orleans (57 yards)
BY OPPONENT — Shawn Springs, Nov. 1, 1999, vs. Seattle (61 yards)

**Blocked Punt Returned for Touchdown** 

BY PACKERS — Dezman Moses, Oct. 28, 2012, vs. Jacksonville (0 yards; Bryan

Anger, punter)
BY OPPONENT — DeVier Posey, Oct. 14, 2012, at Houston (0 yards; Tim Masthay, punter)

Recovered Own Onside Kick Attempt

BY PACKERS — Jamari Lattimore, Nov. 4, 2013, vs. Chicago (Mason Crosby,

BY OPPONENT — Darrell Stuckey, Nov. 6, 2011, at San Diego (Nick Novak, kicker)

OTHER DEFENSE

Shutout Posted
BY PACKERS — Oct. 31, 2010, at N.Y. Jets (9-0)
BY OPPONENT — Nov. 19, 2006, vs. New England (35-0)

Fumble Returned for Touchdown
BY PACKERS — Morgan Burnett, Nov. 28, 2013, at Detroit (1 yard)
BY OPPONENT — Terence Newman, Sept. 22, 2013, at Cincinnati (58 yards)

Safety Scored BY PACKERS — - Team, Jan. 3, 2010, at Arizona (Reggie Wells penalized for holding in the end zone)

BY OPPONENT — Ndamukong Suh, Nov. 28, 2013, at Detroit (Matt Flynn) sacked)

<u>Five Sacks, Individual</u>
BY PACKERS — Vonnie Holliday, Dec. 22, 2002, vs. Buffalo
BY OPPONENT — Antwan Odom, Sept. 20, 2009, vs. Cincinnati

Four Sacks, Individual
BY PACKERS — Kabeer Gbaja-Biamila, Jan. 2, 2005, at Chicago
BY OPPONENT — Chris Clemons, Sept. 24, 2012, at Seattle

Three Sacks, Individual

BY PACKERS — A.J. Hawk, Oct. 13, 2013, at Baltimore BY OPPONENT — Shea McClellin, Nov. 4, 2013, vs. Chicago

**MISCELLANEOUS** 

No Penalties
BY PACKERS — Nov. 4, 2013, vs. Chicago
BY OPPONENT — Dec. 14, 1997, at Carolina

Game Without Touchdown

BY PACKERS — Dec. 12, 2010, at Detroit BY OPPONENT — Oct. 16, 2011, vs. St. Louis

50 Points, Game

BY PACKERS — 55, Dec. 23, 2012, vs. Tennessee BY OPPONENT — 51, Nov. 24, 2008, at New Orleans

40 Points, Game
BY PACKERS — 44, Oct. 27, 2013, at Minnesota
BY OPPONENT — 40, Nov. 28, 2013, at Detroit

**500 Yards Total Offense**BY PACKERS — 580, Sept. 15, 2013, vs. Washington
BY OPPONENT — 561, Nov. 28, 2013, at Detroit

**Tie Game** 

Green Bay 26, Minnesota 26, Nov. 24, 2013



### 17 Davante Adams, WR, Rookie, Fresno State

- Was tied for second on the team with six receptions for 85 yards (14.2 avg.) and a TD in the preseason.
- Led the nation in receptions (131) and receptions per game (10.1), while ranking second in the country in receiving yards (1,718) and receiving yards per game (132.2) as a sophomore in 2013.
- Caught 24 TD passes in '13, eight more than any player in the country and the most in school and Mountain West Conference history.
- Set Fresno State career records for receptions (233) and TD catches (38), despite playing just two seasons for the Bulldogs.

#### 69 David Bakhtiari, T, 2nd Year, Colorado

- Started every game at left tackle for the Packers in 2013, becoming the first rookie to do so for Green Bay since the league went to a 16-game schedule in 1978.
- By starting at San Francisco last season in Week 1, he became just the fourth Green Bay rookie to start the season opener at LT since the 1970 AFL-NFL merger and the first since Ken Ruettgers in 1985.
- Was the only NFL rookie to start all 16 games at left tackle in 2013.

#### 58 Sam Barrington, LB, 2nd Year, South Florida

- Appeared in seven games as a rookie in 2013, seeing time exclusively on special teams, before sustaining a season-ending hamstring injury vs. Chicago in Week 9.
- Registered three tackles on special teams last season.

### 86 Brandon Bostick, TE, 2nd Year, Newberry

- Appeared in 11 games in 2013 and posted a 17.1-yard receiving average on his seven receptions.
- Was tied for No. 4 on the team last season with seven tackles on special teams.
- Participated in the Packers' rookie orientation camp on a tryout basis in May 2012 before he was signed by the club later that month. Spent the entire '12 season on Green Bay's practice squad.

### 93 Josh Boyd, DT, 2nd Year, Mississippi State

- Appeared in nine games as a rookie in 2013, seeing increased playing time down the stretch as he was active for the final seven contests.
- Posted eight tackles (four solo) on the season, with an additional two tackles (one solo) in the NFC Wild Card game vs. San Francisco.

#### 11 Jarrett Boykin, WR, 3rd Year, Virginia Tech

- Played in all 16 games with eight starts in 2013 and registered career highs in receptions (49), receiving yards (681) and receiving TDs (three).
- Ranked No. 2 on the team in all three receiving categories over the final 11 games in '13 with 48 catches for 638 yards (13.3 avg.) and three TDs.
- Signed by Green Bay on May 14, 2012, after participating in the team's rookie orientation camp on a tryout basis. Had signed with Jacksonville earlier in the month as a non-drafted free agent before being released on May 8.

### 54 Carl Bradford, LB, Rookie, Arizona State

- Earned first-team All-Pacific-12 honors at defensive end as a junior in 2013 after recording 61 tackles (45 solo), including 19 tackles for a loss, 8½ sacks, three forced fumbles, an interception that he returned for a TD and five passes defensed.
- Won the Curley Culp Outstanding Defensive Lineman Award at the Sun Devils' team banquet in 2013.
- Posted 40.5 tackles for a loss over his final two seasons at Arizona State (2012-13), which was tied for fourth in the country over that span.

#### 75 Bryan Bulaga, T, 5th Year, Iowa

- Started 33 contests at right tackle in his first three seasons as a pro (2010-12).
- Was sidelined for the entire 2013 campaign after sustaining a season-

ending knee injury in the team's annual Family Night scrimmage on Aug. 3.

- Opened the final 12 games of 2010 and the entire postseason at RT after taking over for injured veteran Mark Tauscher, the most regular-season starts at the time by a Packers rookie tackle since Tauscher's 14 in 2000.
- Named to the Pro Football Weekly/PFWA All-Rookie team in 2010.

#### 42 Morgan Burnett, S, 5th Year, Georgia Tech

- Started each of the final 13 games in 2013, posting 106 tackles (77 solo), nine passes defensed and a career-high and team-leading three fumble recoveries, one of which he returned for his first career TD.
- Has started 45 games between the two safety positions since the start of 2011.
- In 2010, joined Tom Flynn (1984) and Nick Collins (2005) as the only Green Bay rookies to open the season as a starter at safety since the 1970 AFL-NFL merger.

### 24 Jarrett Bush, CB, 9th Year, Utah State

- Tallied a double-digit tackle total on special teams for seven consecutive seasons (2006-12), becoming the first Packer to accomplish that feat since the statistic began being recorded by the team in 1976.
- Played in all 16 games for five straight seasons (2008-12), and saw a streak of 92 consecutive games played (including playoffs) snapped when he suffered a hamstring injury in Week 2 last season.
- Has been voted by teammates as a playoff captain each of the last four postseasons, earning selection each time as one of the two representatives for the special teams units.

#### 21 Ha Ha Clinton-Dix, S, Rookie, Alabama

- Registered eight tackles (seven solo), a sack and a pass defensed in the preseason.
- Was a consensus All-America selection in 2013 as a junior, earning first-team recognition from *The Associated Press*, the Football Writers Association of America and *Sporting News*.
- Played in 38 games with 20 starts in his three seasons at Alabama and registered 100 tackles (58 solo), including four tackles for a loss, seven interceptions, a forced fumble and 17 passes defensed.
- Led the Southeastern Conference with a career-high five INTs as a sophomore in 2012.

### 18 Randall Cobb, WR, 4th Year, Kentucky

- Was limited to just six games in 2013 due to a knee injury. Through Week 6, led the team in receptions with 29 and ranked No. 2 in receiving yards with 378.
- Set a franchise single-season record with a league-high 2,342 combined net yards in 2012, topping the previous team mark of 2,250 yards by RB Ahman Green in 2003.
- With 954 receiving yards and 964 kickoff return yards in 2012, became the first player in NFL history to post 900-plus yards in each category in the same season.
- Ranked No. 2 in the NFL in kickoff return average (27.7) in 2011, setting a franchise rookie record with 941 kickoff return yards on the season.

### 2 Mason Crosby, K, 8th Year, Colorado

- Set an NFL record with 903 points in his first seven seasons (2007-13), topping the previous league record held by Indianapolis K Mike Vanderjagt (874, 1998-2004).
- With 903 career points, ranks No. 2 on the all-time franchise scoring list behind only K Ryan Longwell (1,054).
- Is one of only three players in NFL history to register three or more 140-point seasons (Stephen Gostkowski, David Akers).
- Has kicked the five longest field goals in franchise history (58-yarder in 2011, two 57-yarders in 2013, 56-yarders in 2010 and 2011).
- Set a franchise record with 23 consecutive field goals made (Week 13, 2010-Week 12, 2011), topping Chris Jacke's mark of 17 straight in 1993.

#### 76 Mike Daniels, DT, 3rd Year, Iowa

- Emerged as a force in his second season in 2013, tying for sixth in the NFL among DTs with 6.5 sacks, the most in a season by a Green Bay defensive lineman since DT B.J. Raji posted the same total in 2010.
- Appeared in 14 games as a rookie in 2012 and finished with 19 tackles (11 solo), two sacks, a team-high two fumble recoveries (one for a TD) and a pass defensed.

#### 91 Jayrone Elliott, LB, Rookie, Toledo

- Led the NFL with five sacks in the preseason, highlighted by a three-sack effort at St. Louis (Aug. 16).
- Earned first-team All-Mid-American Conference honors as a senior in 2013 after recording 70 tackles (43 solo) and team highs in tackles for a loss (14), sacks (nine) and forced fumbles (five).

#### 10 Matt Flynn, QB, 7th Year, Louisiana State

- Played for the Packers and the Raiders in 2013, starting a career-high five games on the season, with four of those starts coming with Green Bay (Weeks 13-16).
- Led the Packers to a 37-36 win last season at Dallas in Week 15 after trailing 26-3 at the half, matching the largest comeback in franchise history (23 points vs. Los Angeles Rams, Sept. 12, 1982).
- Served as the No. 2 quarterback for Green Bay behind Aaron Rodgers from 2008-11.
- Threw for 480 yards and six TDs for Green Bay in the 2011 season finale vs. Detroit, franchise records at the time that were later matched by Rodgers.

### 61 Brett Goode, LS, 7th Year, Arkansas

- One of only two Packers (K Mason Crosby) to appear in all 96 regularseason games from 2008-13.
- Has snapped for all five of the longest field goals in franchise history (all by Crosby).
- Has registered 12 tackles on special teams and a fumble recovery.
- Was originally signed as injury replacement for rookie LS J.J. Jansen following the 2008 preseason finale.

#### 39 Demetri Goodson, CB, Rookie, Baylor

- Earned honorable mention All-Big 12 recognition as a senior in 2013, appearing in 11 games with 10 starts and recording career highs in tackles (26), interceptions (three) and passes defensed (16).
- Played in just eight games during his first two seasons at Baylor (2011-12), sustaining season-ending injuries both of those years.
- Played basketball for three seasons (2008-11) at Gonzaga, starting 68 of 69 games in his final two years for the Zags.

### 98 Letroy Guion, DT, 7th Year, Florida State

- Signed with Green Bay as a free agent in March 2014 after spending his first six seasons in the league with the Minnesota Vikings, where he appeared in 68 games with 31 starts.
- Started all 28 games he appeared in for the Vikings over the past two seasons (2012-13), recording 72 tackles (32 solo) and three sacks over that span.
- Was the only Viking to block a field goal in both 2011 and 2012 (49-yard attempt vs. Oakland, Nov. 20, 2011; 43-yard attempt vs. San Francisco, Sept. 23, 2012).

### 26 DuJuan Harris, RB, 2nd Year, Troy

- Spent the 2013 season on injured reserve after reinjuring his knee in a preseason game vs. Seattle on Aug. 23.
- Played in the final four regular-season games and both playoff contests for Green Bay in 2012 after originally joining the team as a member of the practice squad on Oct. 24.
- In six games in 2012 (including playoffs), rushed for 257 yards and four TDs on 62 carries (4.1 avg.), with nine catches for 81 yards (9.0 avg.). Posted rushing TDs in both of Green Bay's playoff games that season, tying a team record for most consecutive playoff games with a rushing TD.

#### 50 A.J. Hawk, LB, 9th Year, Ohio State

- Ranks No. 1 in franchise history (since 1975) with 1,025 tackles, having surpassed John Anderson (1,020 from 1978-89) for the team mark in the 2013 regular-season finale.
- Has posted 100-plus tackles in four consecutive seasons (2010-13) and in seven of his eight years in the NFL (2006-08, 2010-13).
- Has led the team in tackles five times during his career (2006, 2008, 2010, 2012-13), which ties LB Nick Barnett for the franchise record (since 1975).
- Appeared in 126 of a possible 128 regular-season games in his first eight seasons (2006-13), starting 123 of them.

### 29 Casey Hayward, CB, 3rd Year, Vanderbilt

- Burst onto the scene in 2012, leading all NFL rookies with his team-high six INTs and finishing third in the voting for Defensive Rookie of the Year by *The Associated Press*.
- Became the first Green Bay CB ever to be named to the *Pro Football Weekly*/PFWA All-Rookie team (est. 1974) and was chosen as the league's Defensive Rookie of the Year by ProFootballFocus.com.
- Battled a nagging hamstring injury that limited him to just three games in 2013.

#### 31 Davon House, CB, 4th Year, New Mexico State

- Appeared in all 16 games in 2013 and posted career highs in every statistical category, posting personal bests in tackles (32) and solo tackles (26).
- Recorded his first career INT and tied previous career highs with 13 passes defensed and a sack.
- Also emerged as a more consistent contributor on special teams in 2013, leading the club with a career-high 12 tackles on the coverage units.

### 33 Micah Hyde, DB, 2nd Year, Iowa

- Appeared in all 16 games with three starts as a rookie in 2013 and posted 54 tackles (38 solo), four passes defensed, a sack and a forced fumble.
- Led all of the club's rookies in tackles, solo tackles, passes defensed and forced fumbles.
- Posted a 12.3-yard punt return average in 2013 (No. 5 in the NFL), and a 93-yard TD return at Minnesota in Week 8 that is tied for the fourth-longest in team history.

### 83 Jeff Janis, WR, Rookie, Saginaw Valley State

- Finished his career at Saginaw Valley State as the school's all-time leader in receptions (241), receiving yards (4,274) and receiving TDs (46).
- Was twice named the Great Lakes Intercollegiate Athletic Conference's Offensive Back of the Year, earning the award as a junior and senior.
- As a senior in 2013, caught 83 passes for 1,572 yards (18.9 avg.) and 14 TDs, including a career-high eight 100-yard receiving games.

#### 59 Brad Jones, LB, 6th Year, Colorado

- $\bullet$  Has started 22 games over the past two seasons at ILB after making the transition from OLB prior to the start of the 2012 campaign.
- In 2013, entered the season as a starter for the first time since 2010 and opened a career-high 12 games at "Mack" LB.
- Finished the season third on the team with 98 tackles (73 solo), three sacks, two passes defensed, a forced fumble and the first fumble recovery of his career.

#### 95 Datone Jones, DE, 2nd Year, UCLA

- One of four Packers rookies to appear in all 16 games as a rookie in 2013, joining T David Bakhtiari, S Chris Banjo and CB Micah Hyde.
- Finished with 19 tackles (10 solo), 3½ sacks and a fumble recovery. Also blocked an extra point attempt on special teams.
- His sack total led all Packers rookies and he was one of only two Green Bay rookies to recover a fumble.

#### 30 John Kuhn, FB, 9th Year, Shippensburg

- Has played in 107 games with the Packers (2007-13), the most by an offensive player on the team over that span.
- Selected to the Pro Bowl in 2011, he became the first Green Bay fullback to be honored since William Henderson in 2004.
- Also earned second-team All-Pro recognition from The Associated Press in '11
- Has played in 107 of 112 games (118 of 123 including playoffs) during his seven seasons in Green Bay.
- Has scored a touchdown each of the last five postseasons (2009-13), the only player in the NFL to accomplish the feat over that span.

### 27 Eddie Lacy, RB, 2nd Year, Alabama

- Set franchise rookie records in 2013 for rushing yards (1,178), rushing TDs (11) and rushing attempts (284), and tied the team rookie mark for 100-yard rushing games (four).
- Was named the NFL Offensive Rookie of the Year by *The Associated Press*, joining RB John Brockington (1971) as the only Packers to win the award since its inception in 1957.
- Was selected to the Pro Bowl as an injury replacement for Vikings RB Adrian Peterson, the first Green Bay rookie RB to be named to the all-star game since Brockington in '71.
- Led all NFL rookies in rushing yards in 2013 and finished No. 8 in the league among all players.

### 70 T.J. Lang, G, 6th Year, Eastern Michigan

- Started 47 games over the past three seasons (2011-13), which was tied for No. 1 on the team (CB Tramon Williams).
- In his first three seasons as a starter (2011-13), helped the Packers rank No. 3 in the NFL in scoring (29.4 ppg), No. 6 in total offense (388.2 ypg) and No. 4 in passing offense (275.9 ypg) over that span.
- Has started 50 games in his first five seasons as a pro, opening contests at four different positions (27 at LG, 16 at RG, five at RT, two at LT).
- Saw the first action of his career at center in 2013 and has now played all five positions in a game during his NFL career.

### 57 Jamari Lattimore, LB, 4th Year, Middle Tenn. State

- Has evolved into one of the club's core players on special teams, having played in 29 games over the past two seasons and posted 15 coverage tackles, two onside kick recoveries and a blocked punt over that span.
- Was voted as one of six postseason captains by his teammates on the eve of the 2012 playoffs, joining CB Jarrett Bush as the two representatives for the special-teams units.
- Made the transition from outside linebacker as a rookie in 2011 to the inside in 2012 and continues to provide depth at both positions.

### 63 Corey Linsley, C, Rookie, Ohio State

- Started the preseason finale vs. Kansas City in placed of an injured JC Tretter.
- Was named first-team All-Big Ten by both the coaches and the media as a senior in 2013, helping the Buckeyes rank No. 5 in the nation in rushing (308.6 yards per game).
- One of five team captains, he was part of an Ohio State line that helped the team set school records for points scored (637), yards per carry (6.8), touchdowns (87) and TD passes (38) in '13.

#### 8 Tim Masthay, P, 5th Year, Kentucky

- Ranks No. 1 in team history (min. 150 attempts) in both career gross punting average (44.3) and career net punting average (38.5).
- Set a franchise record (since 1976) with a 38.95-yard net punting average in 2013, and now holds the top four single-season marks (2010-13) in team annals.
- Holds two of the top four single-season gross punting averages in team history (44.6 in 2013).
- Ranks No. 2 in team annals (since 1976) for the most career punts placed inside the 20 with 100, trailing only Hentrich's mark of 104.

### 52 Clay Matthews, LB, 6th Year, Southern California

- Ranks fifth in franchise history with 50.0 career sacks.
- Became the first player in franchise history to earn Pro Bowl recognition in each of his first four seasons in the league (2009-12).
- Is the only player in franchise history to score a defensive TD (interception or fumble return) in each of his first three seasons in the league.
- Named first-team All-Pro by *The Associated Press* in 2010, the first Green Bay LB to earn that honor since Tim Harris in 1989. Finished second to Pittsburgh safety Troy Polamalu in the *AP's* Defensive Player of the Year voting in 2010.

### 55 Andy Mulumba, LB, 2nd Year, Eastern Michigan

- Appeared in 14 games with three starts as a rookie in 2013, recording 34 tackles (17 solo), a sack and a fumble recovery.
- One of three rookie free agents to make the opening-day roster last season, he was tied with CB Micah Hyde for the most starts by a Green Bay rookie on the defensive side of the ball with three.
- Was tied for No. 6 on the team with five tackles on special teams in 2013.

### 96 Mike Neal, LB/DE, 5th Year, Purdue

- Made the move from DE to a hybrid OLB/DE role in 2013 and established personal bests for games played (16), starts (10), tackles (61), solo tackles (39), sacks (five) and INTs (one).
- Appeared in 11 games in 2012, finishing with 18 tackles (10 solo) and ranking second on the team behind LB Clay Matthews with 4½ sacks.

#### 87 Jordy Nelson, WR, 7th Year, Kansas State

- Posted a career-high 85 catches for a career-best 1,314 yards (15.5 avg.) last season, becoming just the fourth player in franchise history to register 85-plus receptions and 1,300-plus receiving yards in the same season.
- Led the NFL with 19 catches of 25-plus yards in 2013, the most by a Green Bay player since STATS LLC began recording the statistic in 1994.
- Ranks No. 6 in the league with 30 TD catches since 2011 and ranks No. 5 in the NFL (min. 125 receptions) over that span with a 16.4-yard receiving average.

### 64 Mike Pennel, DT, Rookie, Colorado State-Pueblo

- Finished his collegiate career at Colorado State-Pueblo after spending a year at Arizona State (2012) and two years at Scottsdale Community College (2010-11).
- Played in all 12 games with 10 starts at CSU-Pueblo as a senior in 2013 and recorded 36 tackles (15 solo), including six for a loss, three sacks, three forced fumbles, two fumble recoveries and four passes defensed.

#### 56 Julius Peppers, LB, 13th Year, North Carolina

- Has been selected to the Pro Bowl eight times during his career (2004-06, 2008-12) and has been named first-team All-Pro by *The Associated Press* three times (2004, 2006, 2010).
- Was named to the NFL's All-Decade Team for the 2000s.
- Since entering the NFL in 2002, ranks No. 2 in the league in sacks (118.5) and No. 5 in forced fumbles (39).
- Has posted eight double-digit sack seasons since 2002, which is tied with Bears DE Jared Allen for No. 1 in the league over that span.

#### 53 Nick Perry, LB, 3rd Year, Southern California

- Has battled injuries in each of his first two seasons, but has been productive when healthy, tallying six sacks and three forced fumbles in 17 professional contests.
- Posted career highs in every statistical category in 2013, including games played (11), starts (six), tackles (42), solo tackles (22), sacks (four), forced fumbles (three) and passes defensed (one).

#### 81 Andrew Quarless, TE, 5th Year, Penn State

- Moved into a starting role in 2013 in Week 8 following TE Jermichael Finley's season-ending neck injury and responded with career highs in every category, catching 32 passes for 312 yards (9.8 avg.) and two TDs.
- Was sidelined for the entire 2012 campaign as he continued his rehabili-

tation from a significant knee injury sustained at the N.Y. Giants in Week 13 of the 2011 season.

• Played in 23 games with five starts in his first two seasons (2010-11).

#### 28 Sean Richardson, S, 3rd Year, Vanderbilt

- Spent the entire 2013 offseason recovering from a neck surgery that followed a late-season injury suffered in November 2012.
- Opened the 2013 campaign on the reserve/physically unable to perform list, but was activated and appeared in the final six games of the regular season and the playoff game.
- Posted 12 tackles (10 solo) and a pass defensed from scrimmage, in addition to four coverage tackles on special teams.

### 12 Aaron Rodgers, QB, 10th Year, California

- His career passer rating of 104.9 ranks No. 1 in NFL history (min. 1,500 attempts), more than seven points ahead of No. 2 Peyton Manning (97.2).
- Ranks No. 1 in league history in career INT percentage (1.76) and TD/INT ratio (3.62, 188/52) and ranks No. 3 in completion percentage (65.8) and yards/attempt (8.19).
- Is the only quarterback in league history to record a 100-plus passer rating in five consecutive seasons (2009-13).
- In 87 career regular-season starts (58-29 record), has posted 32 games with 300-plus passing yards, 47 without an interception (min. 15 attempts) and 51 with a 100-plus passer rating.
- In the franchise record books, holds four of the top five single-season marks for passer rating (2009, 2011-13), two of the top three for passing TDs (2011-12), four of the top five for completion percentage (2010-13) and two of the top three for passing yards (2009, 2011).

### 89 Richard Rodgers, TE, Rookie, California

- Started all four preseason contests and caught four passes for 67 yards (16.8 avg.).
- Played tight end for his first two seasons before moving to inside receiver as a junior in 2013, where he caught a career-high 39 passes for a career-best 608 yards (15.6 avg.) and a TD.
- Led the Golden Bears with 11 receptions of 20-plus yards in 2013.
- Appeared in 35 games with 11 starts during his three seasons at Cal and finished with 59 receptions for 896 yards (15.2 avg.) and two TDs.

### 78 Derek Sherrod, T, 4th Year, Mississippi State

- Appeared in seven regular-season games in 2013 after missing the entire '12 campaign as he continued his rehabilitation from the broken leg he sustained at Kansas City in Week 15 of 2011.
- Played in five games as a rookie in 2011 before seeing his debut campaign cut short by the injury.

#### 37 Sam Shields, CB, 5th Year, Miami

- Had his finest statistical season in 2013, setting new career highs for starts (14), tackles (64), solo tackles (57) and passes defensed (a teamhigh 25), and tied his previous career best with four INTs.
- Entered the NFL as a non-drafted free agent and earned the nickel cornerback job in 2010 as a rookie despite playing defense for just one season in college.
- Has made four INTs in eight career playoff games, a total that ties him with CB Herb Adderley, DB Joe Laws, CB Craig Newsome, S Eugene Robinson and CB Tramon Williams for the most in franchise postseason history.

### 71 Josh Sitton, G, 7th Year, Central Florida

- Was named second-team All-Pro by *The Associated Press* last season, the first Green Bay offensive lineman to be honored by *AP* since G Marco Rivera (second team) in 2003.
- Made the transition to left guard in 2013, starting all 16 games there after spending his first five seasons at right guard for the Packers.
- Started 78 of a possible 80 games over the past five seasons (2009-13), the most by a Packers offensive lineman over that span.

• Was named to his first career Pro Bowl in 2012, becoming the first Green Bay guard to be selected since Rivera in 2004.

#### 44 James Starks, RB, 5th Year, Buffalo

- Rushed for 493 yards and a career-high three TDs on 89 carries in 2013, an average of 5.54 yards per carry that ranked No. 1 in the NFL among players with 80-plus attempts.
- Was tied for No. 2 in the NFL last season with three TD runs of 20-plus yards, trailing only Eagles RB LeSean McCoy (four).
- Has rushed for a team-high 1,326 yards over the past three seasons (2011-13), highlighted by his club-high 578 rushing yards in 2011.
- Posted a league-leading 315 rushing yards in the 2010 postseason, third most ever by a rookie RB in the postseason behind only Washington's Timmy Smith (342 in 1987) and Baltimore's Jamal Lewis (338 in 2000).

### 65 Lane Taylor, G, 2nd Year, Oklahoma State

- One of three non-drafted rookie free agents to make Green Bay's openingday roster in 2013, he went on to appear in 10 games last season.
- Played primarily on special teams but also saw limited action at right quard in his first season.

#### 82 Ryan Taylor, TE, 4th Year, North Carolina

- Has appeared in 45 regular-season games during his three seasons as a pro and has registered 23 tackles on special teams, No. 3 on the team over that span.
- Played in 14 games in 2013 and registered career highs in catches (six) and receiving yards (30).
- Appeared in all 16 contests in 2012 and finished fifth on the team with eight special teams tackles.

#### 16 Scott Tolzien, QB, 4th Year, Wisconsin

- Was on Green Bay's practice squad for the first eight games in 2013 before being signed to the active roster, appearing in three games with two starts on the season.
- Threw for 339 yards in his first career start (at N.Y. Giants, Week 11), the most by a Green Bay QB in his first start with the team in franchise history. Posted 619 passing yards in his first two NFL games, the most in franchise history and the fourth most in NFL history.
- Was on San Francisco's 53-man roster for the 2011-12 seasons, but did not appear in a game for the 49ers.

#### 73 JC Tretter, C/G, 2nd Year, Cornell

- Spent the majority of his rookie campaign on reserve/physically unable to perform after sustaining a significant ankle injury during the first practice of Organized Team Activities in the spring.
- Returned to practice on Nov. 19 and was activated to the 53-man roster on Dec. 10. Was a gameday inactive for the final three regular-season games and the Packers' playoff contest.

### 38 Tramon Williams, CB, 8th Year, Louisiana Tech

- Has 19 interceptions since 2010 (including playoffs), which ranks No. 3 in the NFL over that span.
- Started all 16 games for the second consecutive season in 2013, extending his streak to 50 straight starts, dating back to Week 3 of the 2011 season.
- $\bullet$  Ranked No. 1 in the NFL with a combined nine interceptions in 2010 (six in regular season, three in postseason).
- Posted 63 tackles, six interceptions and 23 passes defensed on his way to being selected to his first Pro Bowl in 2010 as an injury replacement.

.

### **National Football League Game Summary**

NFL Copyright © 2014 by The National Football League. All rights reserved. This summary and play-by-play is for the express purpose of assisting media in their coverage of the game; any other use of this material is prohibited without the written permission of the National Football League. Updated: 8/29/2014

Date: Thursday, 8/28/2014 **Kansas City Chiefs at Green Bay Packers** 

at Lambeau Field, Green Bay, WI

Game Day Weather -

Game Weather: Intermittent rain

Temp: 66° F (18.9° C) Humidity: 70%, Wind: SE 6 mph

Start Time: 6:05 PM CST

Played Outdoor on Turf: DD GrassMaster

Back Judge: Steed, Gregory (12)

K.Schwenke, DT 94 K.Love, LB/DE 95 J.Martin

Officials -

Referee: McAulay, Terry (77) Umpire: Neale, Bryan (92) Line Judge: Stephan, Tom (68) Side Judge: Coleman, James (95)

Head Linesman: Bradley, Greg (98) Field Judge: Prioleau, Dyrol (109)

Replay Official: Frantz, Earnie ()

- Lineups

	Kans	as City Chiefs			Green Bay Packers								
	Offense		Defense			Offense		Defense					
WR	15 A.Jenkins	DE	96 J.Howard	WR	11	J.Boykin	DE	94 K.Thornton					
LT	60 R.Harris	NT	99 V.Walker	LT	78	D.Sherrod	NT	98 L.Guion					
LG	67 M.McGlynn	LOLB	51 F.Zombo	LG	65	L.Taylor	RDE	93 J.Boyd					
С	64 E.Kush	ILB	90 J.Mauga	С	63	C.Linsley	LOLB	96 M.Neal					
RG	65 R.Henry	ILB	52 J.Johnson	RG	72	G.Gerhart	BLB	58 S.Barrington					
RT	79 D.Stephenson	ROLB	55 D.Ford	RT	77	A.Adams	MLB	57 J.Lattimore					
WR	85 F.Hammond	LCB	31 M.Cooper	TE	89	R.Rodgers	ROLB	53 N.Perry					
WR	19 K.Williams	RCB	38 R.Parker	WR	17	D.Adams	LCB	29 C.Hayward					
QB	10 C.Daniel	CB	23 P.Gaines	WR	1	A.Gillett	RCB	31 D.House					
RB	34 K.Davis	FS	41 M.Bronson	QB	10	M.Flynn	SS	21 H.Clinton-Dix					
FB	38 J.Campbell	SS	49 D.Sorensen	RB	44	J.Starks	FS	33 M.Hyde					

RB/ST 1 D.Thomas, P 2 D.Colquitt, K 5 C.Santos, K 6 R.Succop, QB 7 A.Murray, WR 8 A.Wilson, QB 9 T.Bray, WR 22 M.Harrison, S 27 J.Amaya, RB 30 J.McKnight, RB 32 C.Gray, CB 40 D.Van Dyke, LS 43 T.Gafford, CB 44 J.Rogers, LB 45 A.Highsmith, S 46 K.McCray, TE 47 D.Harris, LB 57 N.Johnson, LB 59 D.Walker, T 68 J.Webb, T 74 J.Linkenbach, DL 75 D.Hamilton, OL 76 L.Duvernay-Tardif, TE 81 R.Gordon, WR 83 F.Williams, TE 87 T.Kelce, DL 93

Substitutions

K 2 M.Crosby, WR 6 K.Dorsey, P 8 T.Masthay, QB 16 S.Tolzien, WR 19 M.White, CB 20 J.Rolle, RB 22 M.Hill, CB 24 J.Bush, RB 26 D.Harris, S 28 S.Richardson, S 32 C.Banjo, RB 36 L.Perkins, S 40 T.Miller, CB 43 R.White, LB 45 J.Doughty, LB 49 A.Hubbard, LB 51 N.Palmer, LB 54 C.Bradford, LB 55 A.Mulumba, T 60 J.Vujnovich, LS 61 B.Goode, G 62 J.McCray, DT 64 M.Pennel, DT 74 C.Gray, T 79 J.Fullington, TE 80 J.Perillo, TE 81 A.Quarless, TE 82 R.Taylor, WR 83 J.Janis, TE 85 J.Stoneburner, LB 91 J.Elliott, DE 97 L.Robinson

Did Not Play -

Substitutions -

**Did Not Play** 

FB 30 J.Kuhn

QB 11 A.Smith, WR 17 D.Avery, CB 20 C.Owens, CB 21 S.Smith, RB 25 J.Charles, S 29 E.Berry, RB 35 C.West, S 39 H.Abdullah, FB 42 A.Sherman, LB 50 J.Houston, LB 56 D.Johnson, C 61 R.Hudson, DL 70 M.Devito, G 71 J.Allen, G 73 Z.Fulton, TE 80 A.Fasano, DT 92 D.Poe, DL 97 A.Bailey

Not Active

Not Active

LB 53 J.Mays, T 72 E.Fisher, DE 77 M.Catapano, WR 82 D.Bowe, WR 88 J.Hemingway, LB 91 T.Hali

QB 12 A.Rodgers, WR 18 R.Cobb, RB 27 E.Lacy, CB 37 S.Shields, CB 38 T.Williams, CB 39 D.Goodson, S 42 M.Burnett, LB 50 A.Hawk, LB 52 C.Matthews, LB/DE 56 J.Peppers, LB 59 B.Jones, T 69 D.Bakhtiari, G 70 T.Lang, G 71 J.Sitton, C/G 73 J.Tretter, T 75 B.Bulaga, DT 76 M.Daniels, TE 86 B.Bostick, WR 87 J.Nelson, DE 95 D.Jones

_ Field	Goals	(made (	()	& missed)	)
---------	-------	---------	----	-----------	---

		M.Crosby			(29) (42)		
		1	2	3	4	ОТ	Total
VISITOR:	Kansas City Chiefs	0	7	7	0	0	14
HOME:	Green Bay Packers	7	13	7	7	0	34

#### Scoring Plays

Team	Qtr	Time	Play Description (Extra Point) (Drive Info)	Visitor	Home
Packers	1	5:38	D.Adams 22 yd. pass from M.Flynn (M.Crosby kick) (12-86, 5:42)	0	7
Packers	2	13:26	M.Crosby 29 yd. Field Goal (10-38, 4:38)	0	10
Packers	2	8:13	J.Janis 33 vd. pass from S.Tolzien (M.Crosby kick) (8-59, 3:03)	0	17

### **National Football League Game Summary**

NFL Copyright © 2014 by The National Football League. All rights reserved. This summary and play-by-play is for the express purpose of assisting media in their coverage of the game; any other use of this material is prohibited without the written permission of the National Football League.

Updated: 8/29/2014

Packers	2	5:11	M.Crosby 42 yd. Field Goal (6-17, 2:08)	(	)	20
Chiefs	2	3:21	R.Gordon 2 yd. pass from T.Bray (R.Succop kick) (4-54, 1:50)	7	7	20
Packers	3	6:23	L.Perkins 11 yd. pass from M.Flynn (M.Crosby kick) (3-94, 1:09)	7	7	27
Chiefs	3	0:03	J.McKnight 1 yd. run (C.Santos kick) (13-80, 6:20)	14	1	27
Packers	4	9:43	M.White 6 yd. pass from S.Tolzien (M.Crosby kick) (9-39, 5:20)	14	1	34
Paid Attenda	nce: 74.059	)		Т	ime: í	3:04

### Kansas City Chiefs vs Green Bay Packers 8/28/2014 at Lambeau Field

# **Final Individual Statistics**

March Chight   10   50   5.0   13   11		Kan	sas Ci	ity Ch	iefs							Gre	en Ba	y Pac	kers			
CACIPY	RUSHING			ATT	YDS	AVG	LG	i TD	RUSH	IING				ATT	YDS	AVG	LG	TD
Chaniel 1 3 3 0 3 0 3 0 3 0 3 0 3 0 3 0 3 0 3 0	J.McKnight			10	50	5.0	13	3 1	L.Perk	ins				8	45	5.6	22	0
Alluriary 1 3 3 30 3 0 1 10 10 10 10 10 10 10 10 10 10 10 10	C.Gray			4	27	6.8	18	3 0	M.Hill					13	40	3.1	11	0
Alumay	K.Davis			6	24	4.0	11	. 0	D.Har	ris				5	20	4.0	10	0
PASSING ATI MATE NATIONAL MAT	C.Daniel			1	3	3.0	3	3 0	J.Star	ks				5	17	3.4	9	0
Total   2   2   107   4.9   18   10   10   10   10   10   10   10	A.Murray			1	3	3.0	3	3 0	S.Tolz	ien				5	12	2.4	9	0
PASSING									M.Flyr	nn				2	11	5.5	6	0
The triangle of triangle of the triangle of t	Total			22	107	4.9	18	3 1	Total					38	145	3.8	22	0
Abutray 10 5 3 9 0,0 0 11 0 60.0 M.Fiyor 15 7 102 0,0 2 2 2 0 1029 0 10	PASSING	ATT	СМР	YDS	SK/YD	TD	LG IN	RT	PASS	ING		ATT	СМР	YDS	SK/YD	TD	LG IN	RT
Chanle	T.Bray	15	8	116	1/10	1	45 1	73.2	S.Tolz	ien		18	12	139	1/7	2	<b>33</b> 0	126.9
Total 32 17 189 2/15 1 45 1 684 70 1 1 1 1 1 1 1 1 1 1 1 1 1 1 1 1 1 1	A.Murray	10	5	39	0/0	0	11 0	60.0	M.Flyr	nn		15	7	102	0/0	2	<b>22</b> 0	108.9
PASS RECEIVING  TAN  TAN  TAN  TAN  TAN  TAN  TAN  T	C.Daniel	7	4	34	1/5	0	13 0	69.9										
A.Wilson	Total	32	17	189	2/15	1	45 1	68.4	Total			33	19	241	1/7	4	33 0	120.1
A.Wilson	PASS RECEIVING		TAR	REC	YDS	AVG	LG	i TD	PASS	RECE	IVING		TAR	REC	YDS	AVG	LG	TD
F.Williams																		
Mathemis   1											er							
Algenkins											<b>.</b>							
M.Harriston																		
D.Harris																		
F.Hammond																		
T.Kelce 1 1 1 8 8 8.0 8 0 K.Dorsey 3 1 1 11 11.0 11 1 1.0 1.0																		
March   Mar										_								
D.Thomas										•								
R.Gordon C.Gray 1 1 0 0 0.0 0.0 0 0 0.0 0.0 0 0.0 0.0 0.																		
C.Gray									•									
Total 32 17 189 11.1 45 1 TOTAL S 1 0 0 0 0 0 0 0 0 0 0 0 0 0 0 0 0 0 0										riess								
Total 32 17 189 11.1 45 11 Total 33 19 241 12.7 33 4  INTERCEPTIONS NO YDS AVG LG TD 1.8	C.Gray		1	0	0	0.0	(	) 0										
No   YDS   AVG   LG   TD	Total		32	17	189	11 1	41	5 1		ris								
Total										DCED.	TTONS							
Total 0 0 0 0 0 0 0 0 0 0 0 0 0 0 0 0 0 0 0	INTERCEPTIONS			NO	103	AVG	LG				110113							
D.Colquitt	Total			0	0	0	C	0										0
D.Colquitt	PUNTING	NO	YDS	AVG	NET	ТВ	IN20	LG	PUNT	ING		NO	YDS	AVG	NET	ТВ	IN20	LG
Total 4 180 45.0 38.5 0 2 55 Total 1 45 45.0 45.0 0 1 45    PUNT RETURNS   NO YDS   AVG   FC   LG   TD   PUNT RETURNS   NO YDS   AVG   FC   LG   TD	D Colquitt	4	180	45.0	38 5	0		55				1	45	45 0	45.0	0	1	45
F.Hammond	Total									,								45
Total 1 0 0.0 0 0 0 Total 3 26 8.7 1 10 0  KICKOFF RETURNS NO YDS AVG FC LG TD KICKOFF RETURNS NO YDS AVG FC LG TD AWIISON 3 60 20.0 0 26 0 K.Dorsey 2 46 23.0 0 27 0  J.McKnight 2 38 19.0 0 19 0 J.Janis 1 62 62.0 0 62 0  F.Hammond 1 49 49.0 0 49 0 Total 3 108 36.0 0 62 0  [TOUCHBACK] 1 0 0.0 0 0 0 Total 3 108 36.0 0 62 0  Kansas City Chiefs FUMBLES FUM LOST OWN-REC YDS TD FORCED OPP-REC YDS TD OUT-BDS  D.Van Dyke 0 0 0 0 0 0 0 0 0 0 0 0 0  F.Zombo 0 0 0 0 0 0 0 0 0 0 0 0 0  Green Bay Packers FUMBLES FUM LOST OWN-REC YDS TD FORCED OPP-REC YDS TD OUT-BDS	PUNT RETURNS		NO	YDS	AVG	FC	LG	TD.	PUNT	RETU	JRNS		NO	YDS	AVG	FC	LG	TD
Total 1 0 0.0 0 0 0 Total 3 26 8.7 1 10 0  KICKOFF RETURNS NO YDS AVG FC LG TD KICKOFF RETURNS NO YDS AVG FC LG TD AWIISON 3 60 20.0 0 26 0 K.Dorsey 2 46 23.0 0 27 0  J.McKnight 2 38 19.0 0 19 0 J.Janis 1 62 62.0 0 62 0  F.Hammond 1 49 49.0 0 49 0 Total 3 108 36.0 0 62 0  [TOUCHBACK] 1 0 0.0 0 0 0 Total 3 108 36.0 0 62 0  Kansas City Chiefs FUMBLES FUM LOST OWN-REC YDS TD FORCED OPP-REC YDS TD OUT-BDS  D.Van Dyke 0 0 0 0 0 0 0 0 0 0 0 0 0  F.Zombo 0 0 0 0 0 0 0 0 0 0 0 0 0  Green Bay Packers FUMBLES FUM LOST OWN-REC YDS TD FORCED OPP-REC YDS TD OUT-BDS	F.Hammond		1	0	0.0	0	(	0	1. Janis	5			3	26	8.7	1	10	0
A.Wilson 3 60 20.0 0 26 0 K.Dorsey 2 46 23.0 0 27 0 1 1 62 62.0 0 62 0 1 1 1 62 62.0 0 62 0 1 1 1 62 62.0 0 62 0 1 1 1 62 62.0 0 62 0 1 1 1 62 62.0 0 62 0 1 1 1 1 1 1 1 1 1 1 1 1 1 1 1 1 1 1	Total									•								0
A.Wilson 3 60 20.0 0 26 0 K.Dorsey 2 46 23.0 0 27 0 1 1 62 62.0 0 62 0 1 1 1 62 62.0 0 62 0 1 1 1 62 62.0 0 62 0 1 1 1 62 62.0 0 62 0 1 1 1 62 62.0 0 62 0 1 1 1 1 1 1 1 1 1 1 1 1 1 1 1 1 1 1	KICKOFF RETURNS		NO	YDS	AVG	FC	LG	i TD	KICK	OFF R	ETURNS		NO	YDS	AVG	FC	LG	TD
Substitution   Subs	Δ Wilson		3	60	20.0	0	26	. 0	K Dor	SeV			2	46	23.0	0	27	0
F.Hammond 1 49 49.0 0 49 0    [TOUCHBACK] 1 0 0.0 0 0 0 0    Total 6 147 24.5 0 49 0 Total 3 108 36.0 0 62 0    Kansas City Chiefs										•								
TOUCHBACK   1									J.Janis	•			1	02	02.0	U	02	U
Note   Control   Control																		
Kansas City Chiefs           FUMBLES         FUM         LOST         OWN-REC         YDS         TD         FORCED         OPP-REC         YDS         TD         OUT-BDS           D.Van Dyke         0         0         0         0         1         0         0         0         0           F.Zombo         0         0         0         0         0         1         0         0         0         0           Total         0         0         0         0         0         1         1         0         0         0         0           Green Bay Packers           FUMBLES         FUM         LOST         OWN-REC         YDS         TD         FORCED         OPP-REC         YDS         TD         OUT-BDS	Total								Total				3	108	36.0	0	62	0
FUMBLES         FUM         LOST         OWN-REC         YDS         TD         FORCED         OPP-REC         YDS         TD         OUT-BDS           D.Van Dyke         0         0         0         0         1         0         0         0         0           F.Zombo         0         0         0         0         0         1         0         0         0         0           Total         0         0         0         0         0         1         1         0         0         0           Green Bay Packers           FUMBLES         FUM         LOST         OWN-REC         YDS         TD         FORCED         OPP-REC         YDS         TD         OUT-BDS		Chiefe																
F.Zombo	-	Cilieis			FUM	LOS	т о	WN-REC	YDS	TD	FORCED	OPF	-REC	YDS	TD	OUT-	BDS	
F.Zombo	D.Van Dvke				0	)	0	0	0	0	1		0	0	0		0	
Total         0         0         0         0         1         1         0         0         0           Green Bay Packers         FUMBLES         FUM LOST OWN-REC YDS TD FORCED OPP-REC YDS TD OUT-BDS	•													_				
Green Bay Packers FUMBLES FUM LOST OWN-REC YDS TD FORCED OPP-REC YDS TD OUT-BDS																		
FUMBLES FUM LOST OWN-REC YDS TD FORCED OPP-REC YDS TD OUT-BDS		U.			O	•	5	O	. 0	0	1		1	J	U		U	
M.White 1 1 1 0 0 0 0 0 0 0 0		ackers			FUM	LOS	от о	WN-REC	YDS	TD	FORCED	ОРБ	P-REC	YDS	TD	OUT-	BDS	
	M.White				1		1	0	0	0	0		0	0	0		0	

## **Final Individual Statistics**

Total 1 1 0 0 0 0 0 0 0 0

## **Final Team Statistics**

	Visitor Chiefs	Home Packers
TOTAL FIRST DOWNS	18	28
By Rushing	7	9
By Passing	7	13
By Penalty	4	6
THIRD DOWN EFFICIENCY	5-13-38%	6-13-46%
FOURTH DOWN EFFICIENCY	1-3-33%	1-3-33%
TOTAL NET YARDS	281	379
Total Offensive Plays (inc. times thrown passing)	56	72
Average gain per offensive play	5.0	5.3
NET YARDS RUSHING	107	145
Total Rushing Plays	22	38
Average gain per rushing play	4.9	3.8
Tackles for a loss-number and yards	0-0	5-11
NET YARDS PASSING	174	234
Times thrown - yards lost attempting to pass	2-15	1-7
Gross yards passing	189	241
PASS ATTEMPTS-COMPLETIONS-HAD INTERCEPTED	32-17-1	33-19-0
Avg gain per pass play (inc.# thrown passing)	5.1	6.9
KICKOFFS Number-In End Zone-Touchbacks	3-2-0	7-6-1
PUNTS Number and Average	4-45.0	1-45.0
Had Blocked	0	0
FGs - PATs Had Blocked	0-0	0-0
Net Punting Average	38.5	45.0
TOTAL RETURN YARDAGE (Not Including Kickoffs)	0	26
No. and Yards Punt Returns	1-0	3-26
No. and Yards Kickoff Returns	6-147	3-108
No. and Yards Interception Returns	0-0	1-0
PENALTIES Number and Yards	14-131	9-81
FUMBLES Number and Lost	0-0	1-1
TOUCHDOWNS	2	4
Rushing	1	0
Passing	1	4
EXTRA POINTS Made-Attempts	2-2	4-4
Kicking Made-Attempts	2-2	4-4
FIELD GOALS Made-Attempts	0-0	2-2
RED ZONE EFFICIENCY	2-2-100%	2-3-67%
GOAL TO GO EFFICIENCY	2-2-100%	0-1-0%
SAFETIES	0	0
FINAL SCORE	14	34
TIME OF POSSESSION	25:51	34:09

## **Ball Possession And Drive Chart**

### **Kansas City Chiefs**

#	Time Recd	Time Lost		How Ball Obtained	Drive Began	# Play	Yds Gain	Yds Pen	Net Yds	1st Down	Last Scrm	How Given Up
1	15:00	11:20	3:40	Kickoff	KC 20	9	37	0	37	2	GB 43	Punt
2	5:38	3:04		Kickoff	KC 10	3	1	-8	-7	0	KC 3	Punt
3	13:26	11:16		Kickoff	KC 8	4	12	-5	7	1	KC 15	Punt
4	8:13	7:19	0:54	Kickoff	KC 17	2	18	0	18	1	KC 35	Interception
5	5:11	3:21	1:50	Kickoff	KC 46	4	49	5	54	2	* GB 2	Touchdown
6	1:36	0:35	1:01	Punt	KC 16	7	44	0	44	2	GB 40	Downs
7	11:15	7:32	3:43	Downs	KC 35	6	28	-10	18	1	GB 47	Punt
8	6:23	0:03		Kickoff	KC 20	13	40	40	80	7	* GB 1	Touchdown
9	9:43	6:04		Kickoff	KC 33	8	52	-25	27	2	GB 48	Downs

(205) Average KC 23

#### **Green Bay Packers**

	•											
#	Time Recd	Time Lost		How Ball Obtained	Drive Began	# Play	Yds Gain	Yds Pen	Net Yds	1st Down	Last Scrm	How Given Up
1	11:20	5:38	5:42	Punt	GB 14	12	76	10	86	6	KC 22	Touchdown
2	3:04	13:26	4:38	Punt	KC 49	10	33	5	38	3	* KC 11	Field Goal
3	11:16	8:13	3:03	Punt	GB 41	8	54	5	59	3	KC 33	Touchdown
4	7:19	5:11	2:08	Interception	KC 41	6	17	0	17	1	KC 24	Field Goal
5	3:21	1:36	1:45	Kickoff	GB 22	5	17	0	17	1	GB 39	Punt
6	0:35	0:00	0:35	Downs	GB 40	4	13	0	13	0	GB 42	Fumble
7	15:00	11:15	3:45	Kickoff	GB 20	8	40	5	45	3	KC 35	Downs
8	7:32	6:23	1:09	Punt	GB 6	3	44	50	94	5	* KC 11	Touchdown
9	0:03	9:43	5:20	Kickoff	KC 39	9	49	-10	39	3	* KC 6	Touchdown
10	6:04	0:00	6:04	Downs	GB 40	9	36	0	36	3	KC 23	End of Game
10	6:04	0:00	6:04	Downs	GB 40	9	36	0	36	3	KC 23	End of G

(354) Average GB 35

<sup>\*</sup> inside opponent's 20

Time of	Possession by Quarter	1st	2nd	3rd	4th	ОТ	Total
Visitor	Kansas City Chiefs	6:14	5:55	10:03	3:39		25:51
Home	Green Bay Packers	8:46	9:05	4:57	11:21		34:09

**Kickoff Drive No.-Start Average**Chiefs: 7 - KC 22

Packers: 3 - GB 34

## **Final Defensive Statistics**

Kansas City Chiefs			Re	egular	Defensi	ive Pl	lays	5				9	Special '	Team	ıs			Misc		
	TKL	AST	СОМВ	SK	/ YDS	TFL	Q	IN	PD	FF	FR	TKL	AST	FF	FR	BL	TKL	AST	FF	FR
K.McCray	6	0	6	0	0	0	) (	0 0	1	0	0	1	0	0	0	0	0	0	0	0
F.Zombo	5	1	6	0	0	0	) 1	1 0	0	0	1	1	0	0	0	0	0	0	0	0
N.Johnson	5	1	6	0	0	1	. (	0 0	0	0	0	0	0	0	0	0	0	0	0	0
J.Amaya	5	1	6	0	0	0	) (	0 0	0	0	0	0	0	0	0	0	0	0	0	0
D.Sorensen	3	1	4	0	0	1	. (	0 0	1	0	0	1	0	0	0	0	0	0	0	0
J.Rogers	3	0	3	0	0	0	) (	0 0	1	0	0	0	0	0	0	0	0	0	0	0
M.Bronson	3	0	3	0	0	0	) (	0 0	0	0	0	0	0	0	0	0	0	0	0	0
J.Howard	2	1	3	0	0	1	. 1	1 0	0	0	0	0	0	0	0	0	0	0	0	0
J.Mauga	1	2	3	0	0	0	) (	0 0	0	0	0	0	0	0	0	0	0	0	0	0
D.Hamilton	1	2	3	0	0	0	) (	0 0	0	0	0	0	0	0	0	0	0	0	0	0
K.Love	2	0	2	1	7	1	. 1	1 0	0	0	0	0	0	0	0	0	0	0	0	0
D.Ford	2	0	2	0	0	0	) (	0 0	0	0	0	0	0	0	0	0	0	0	0	0
A.Highsmith	2	0	2	0	0	0	) (	0 0	0	0	0	0	0	0	0	0	0	0	0	0
K.Schwenke	2	0	2	0	0	0	) (	0 0	0	0	0	0	0	0	0	0	0	0	0	0
J.Johnson	1	1	2	0	0	0	) (	0 0	1	0	0	0	0	0	0	0	0	0	0	0
V.Walker	1	0	1	0	0	1	. 1	1 0	0	0	0	0	0	0	0	0	0	0	0	0
D.Van Dyke	1	0	1	0	0	0	) (	0 0	2	1	0	1	0	0	0	0	0	0	0	0
M.Cooper	1	0	1	0	0	0	) (	0 0	0	0	0	0	0	0	0	0	0	0	0	0
R.Parker	1	0	1	0	0	0	) (	0 0	0	0	0	0	0	0	0	0	0	0	0	0
D.Walker	1	0	1	0	0	1	. (	0 0	0	0	0	0	0	0	0	0	0	0	0	0
M.Harrison	0	1	1	0	0	0	) (	0 0	0	0	0	0	0	0	0	0	0	0	0	0
P.Gaines	0	1	1	0	0	0	) (	0 0	0	0	0	0	0	0	0	0	0	0	0	0
A.Jenkins	0	0	0	0	0	0	) (	0 0	0	0	0	1	0	0	0	0	1	0	0	0
F.Williams	0	0	0	0	0	0	) (	0 0	0	0	0	1	0	0	0	0	0	0	0	0
Total	48	12	60	1	7	6	, 4	ŧ 0	6	1	1	6	0	0	0	0	1	0	0	0

TKL = Tackle AST = Assist COMB = Combined QH=QB Hit IN = Interception PD = Pass Defense FF = Forced Fumble FR = Fumble Recovery

<b>Green Bay Packers</b>			R	egular	Defensi	ive Pla	ays					S	pecial '	Team	S			Misc		
	TKL	AST	СОМВ	SK	/ YDS	TFL	QH	IN	PD	FF	FR	TKL	AST	FF	FR	BL	TKL	AST	FF	FR
C.Bradford	4	2	6	0	0	0	0	0	0	0	0	0	1	0	0	0	0	0	0	0
C.Banjo	5	0	5	0	0	0	0	0	0	0	0	1	0	0	0	0	0	0	0	0
J.Bush	4	1	5	0	0	0	0	1	1	0	0	1	0	0	0	0	0	0	0	0
J.Elliott	3	0	3	1	5	1	1	0	0	0	0	0	0	0	0	0	0	0	0	0
N.Palmer	3	0	3	0	0	0	0	0	0	0	0	1	0	0	0	0	0	0	0	0
H.Clinton-Dix	2	1	3	0	0	0	0	0	0	0	0	0	0	0	0	0	0	0	0	0
J.Rolle	2	0	2	0	0	0	0	0	1	0	0	0	0	0	0	0	0	0	0	0
C.Gray	1	1	2	0	0	0	0	0	0	0	0	0	0	0	0	0	0	0	0	0
A.Hubbard	1	0	1	1	10	1	1	0	0	0	0	0	0	0	0	0	0	0	0	0
A.Mulumba	1	0	1	0	0	0	1	0	0	0	0	0	0	0	0	0	0	0	0	0
S.Barrington	1	0	1	0	0	0	0	0	0	0	0	1	0	0	0	0	0	0	0	0
C.Hayward	1	0	1	0	0	0	0	0	0	0	0	0	0	0	0	0	0	0	0	0
N.Perry	1	0	1	0	0	0	0	0	0	0	0	0	0	0	0	0	0	0	0	0
D.House	1	0	1	0	0	0	0	0	0	0	0	0	0	0	0	0	0	0	0	0
S.Richardson	1	0	1	0	0	0	0	0	0	0	0	0	0	0	0	0	0	0	0	0
R.White	1	0	1	0	0	0	0	0	0	0	0	0	0	0	0	0	0	0	0	0
T.Miller	1	0	1	0	0	0	0	0	0	0	0	0	0	0	0	0	0	0	0	0
J.Doughty	0	1	1	0	0	0	0	0	0	0	0	2	0	0	0	0	0	0	0	0
L.Guion	0	1	1	0	0	0	0	0	0	0	0	0	0	0	0	0	0	0	0	0
M.White	0	0	0	0	0	0	0	0	0	0	0	1	0	0	0	0	0	0	0	0
J.Vujnovich	0	0	0	0	0	0	0	0	0	0	0	0	0	0	0	0	1	0	0	0
Total	33	7	40	2	15	2	3	1	2	0	0	7	1	0	0	0	1	0	0	0

17:51

# **First Half Summary**

Packers

	PERIOD SCORES		TIME OF POSSESSION
Chiefs	0 7 = 7	Chiefs	12:09

7 13 = 20

Packers

			Scoring Plays		
Team	Qtr	Time	Play Description (Extra Point) (Drive Info)	Visitor	Home
Packers	1	5:38	D.Adams 22 yd. pass from M.Flynn (M.Crosby kick) (12-86, 5:42)	0	7
Packers	2	13:26	M.Crosby 29 yd. Field Goal (10-38, 4:38)	0	10
Packers	2	8:13	J.Janis 33 yd. pass from S.Tolzien (M.Crosby kick) (8-59, 3:03)	0	17
Packers	2	5:11	M.Crosby 42 yd. Field Goal (6-17, 2:08)	0	20
Chiefs	2	3:21	R.Gordon 2 yd. pass from T.Bray (R.Succop kick) (4-54, 1:50)	7	20

	Kansas City Chiefs	Green Bay Packers
TOTAL FIRST DOWNS	8	14
First Downs Rushing-Passing-by Penalty	2 - 6 - 0	6 - 5 - 3
THIRD DOWN EFFICIENCY	3-7-43%	2-8-25%
TOTAL NET YARDS	161	210
Total Offensive Plays	29	43
NET YARDS RUSHING	31	80
NET YARDS PASSING	130	130
Gross Yards Passing	135	137
Times thrown-yards lost attempting to pass	1-5	1-7
Pass Attempts-Completions-Had Intercepted	21 - 11 - 1	22 - 11 - 0
Punts-Number and Average	3 - 48.3	1 - 45
Penalties-Number and Yards	7 - 41	1 - 5
Fumbles-Number and Lost	0 - 0	1 - 1
Red Zone Efficiency	1-1-100%	0-1-0%
Average Drive Start	KC 20	GB 38

Attorage Direct Glair												.0				05	00
	Ka	nsas C	ity Chi	efs						Gre	en Bay	Packe	ers				
RUSHING			ATT	YDS	AV	G	LG	TD	RUSHING			ATT	YDS	AV	G	LG	TD
C.Gray			3	22	7.	3	18	0	D.Harris			5	20	4.	0	10	0
K.Davis			3	6	2.	0	4	0	J.Starks			5	17	3.	4	9	0
C.Daniel			1	3	3.	0	3	0	L.Perkins			3	17	5.	7	6	0
									M.Hill			4	14	3.	5	5	0
									M.Flynn			2	11	5.	5	6	0
									S.Tolzien			1	1	1.	0	1	0
Total			7	31	4.	4	18	0	Total			20	80	4.	0	10	0
PASSING	ATT	СМР	YDS	SK/YD	TD	LG	IN	RT	PASSING	ATT	СМР	YDS	SK/YD	TD	LG	IN	RT
T.Bray	14	7	101	0/0	1	45	1	67.9	S.Tolzien	13	7	76	1/7	1	33	0	97.0
C.Daniel	7	4	34	1/5	0	13	0	69.9	M.Flynn	9	4	61	0/0	1	22	0	104.4
Total	21	11	135	1/5	1	45	1	68.6	Total	22	11	137	1/7	2	33	0	100.0
PASS RECEIVING		TAR	REC	YDS	AV	G	LG	TD	PASS RECEIVING		TAR	REC	YDS	AV	G	LG	TD
F.Williams		4	2	33	16.	.5	17	0	M.White		4	3	30	10.	0	11	0
K.Davis		2	2	11	5.	5	7	0	D.Adams		3	2	35	17.	5	22	1
A.Jenkins		3	1	45	45.	0	45	0	J.Janis		2	1	33	33.	0	33	1
A.Wilson		1	1	13	13.	0	13	0	R.Rodgers		1	1	17	17.	0	17	0
D.Harris		6	1	10	10.	0	10	0	J.Boykin		3	1	9	9.	0	9	0
F.Hammond		1	1	8	8.	0	8	0	A.Quarless		3	1	6	6.	0	6	0
T.Kelce		1	1	8	8.	0	8	0	M.Hill		1	1	6	6.	0	6	0
D.Thomas		1	1	5	5.	0	5	0	J.Stoneburner		1	1	1	1.	0	1	0
R.Gordon		1	1	2	2.	0	2	1	K.Dorsey		2	0	0	0.	0	0	0
C.Gray		1	0	0	0.	0	0	0	A.Gillett		1	0	0	0.	0	0	0
									D.Harris		1	0	0	0.	0	0	0
Total		21	11	135	12.	.3	45	1	Total		22	11	137	12.	5	33	2

Kansas City Chiefs Regular Defensive Plays Special Teams Misc

# **First Half Summary**

	TKL	AST	COMB	SK	/ YDS	TFL	Q	IN	PD	FF	FR	TKL	AST	FF	FR	BL	TKL	AST	FF	FR
D.Sorensen	3	1	4	0	0	1	0	0	0	0	0	1	0	0	0	0	0	0	0	0
F.Zombo	3	1	4	0	0	0	1	. 0	0	0	1	1	0	0	0	0	0	0	0	0
N.Johnson	3	0	3	0	0	0	0	0	0	0	0	0	0	0	0	0	0	0	0	0
K.McCray	3	0	3	0	0	0	0	0	1	0	0	1	0	0	0	0	0	0	0	0
Total	12	2	14	0	0	1	1	. 0	1	0	1	3	0	0	0	0	0	0	0	0

<b>Green Bay Packers</b>			R	egular	Defens	ive Pla	ays					S	pecial '	Team	ıs			Misc		
	TKL	AST	СОМВ	SK	/ YDS	TFL	QН	IN	PD	FF	FR	TKL	AST	FF	FR	BL	TKL	AST	FF	FR
C.Bradford	2	1	3	0	0	0	0	0	0	0	0	0	0	0	0	0	0	0	0	0
H.Clinton-Dix	2	1	3	0	0	0	0	0	0	0	0	0	0	0	0	0	0	0	0	0
J.Elliott	2	0	2	1	5	1	1	0	0	0	0	0	0	0	0	0	0	0	0	0
S.Barrington	1	0	1	0	0	0	0	0	0	0	0	1	0	0	0	0	0	0	0	0
Total	7	2	9	1	5	1	1	0	0	0	0	1	0	0	0	0	0	0	0	0

First Quarter **Play By Play** 8/28/2014

GB wins the coin toss and elects to defer. KC elects to Receive, and GB elects to defend the north goal.

M.Crosby kicks 65 yards from GB 35 to end zone, Touchback.

Kansas	City	Chiefe	at	15.00

Kansas City Chiefs	at 15:00	
1-10-KC 20	(15:00) C.Daniel pass short right to F.Hammond to KC 28 for 8 yards (C.Hayward).	
2-2-KC 28	(14:28) K.Davis right end to KC 28 for no gain (N.Perry, L.Guion).	
3-2-KC 28	(13:56) (Shotgun) C.Daniel right end pushed ob at KC 31 for 3 yards (H.Clinton-Dix).	R1
1-10-KC 31	(13:23) (Shotgun) C.Daniel pass short middle to T.Kelce to KC 39 for 8 yards (S.Barrington).	
2-2-KC 39	(12:56) (No Huddle, Shotgun) C.Daniel pass incomplete short middle to D.Harris.	
3-2-KC 39	(12:52) (Shotgun) C.Daniel pass short middle to A.Wilson to GB 48 for 13 yards (J.Rolle).	P2
1-10-GB 48	(12:16) (No Huddle, Shotgun) C.Daniel pass incomplete deep right to D.Harris.	
2-10-GB 48	(12:11) (No Huddle, Shotgun) C.Daniel pass short left to D.Thomas pushed ob at GB 43 for 5 yards (D.House).	
3-5-GB 43	(11:33) C.Daniel pass incomplete short right to D.Harris.	
4-5-GB 43	(11:30) D.Colquitt punts 36 yards to GB 7, Center-T.Kelce. J.Janis pushed ob at GB 14 for 7 yards (K.McCray).	
Green Bay Packers	at 11:20	
1-10-GB 14	(11:20) M.Flynn pass incomplete deep right to J.Boykin.	
2-10-GB 14	(11:14) J.Starks right end to GB 13 for -1 yards (D.Sorensen). GB-A.Adams was injured during the play.	
3-11-GB 13	(10:38) (Shotgun) PENALTY on KC-D.Ford, Neutral Zone Infraction, 5 yards, enforced at GB 13 - No Play.	
3-6-GB 18	(10:19) (Shotgun) M.Flynn pass short right to R.Rodgers pushed ob at GB 35 for 17 yards (M.Cooper).	P1
	Penalty on KC-D.Ford, Illegal Use of Hands, declined.	
<u>1-10-GB 35</u>	(9:53) J.Starks right end to GB 44 for 9 yards (F.Zombo).	
2-1-GB 44	(9:15) J.Starks left guard to GB 46 for 2 yards (J.Mauga).	R2
1-10-GB 46	(8:37) (Shotgun) M.Flynn pass short middle to J.Boykin to KC 45 for 9 yards (R.Parker).	

R3

R4

X5

P6

## M.Crosby extra point is GOOD, Center-B.Goode, Holder-T.Masthay. KC 0 GB 7, 12 plays, 86 yards, 2 penalties, 5:42 drive, 9:22 elapsed

M.Crosby kicks 74 yards from GB 35 to KC -9. J.McKnight to KC 10 for 19 yards (S.Barrington).

(8:00) (Shotgun) J.Starks left end to KC 41 for 4 yards (M.Bronson).

(6:33) (Shotgun) M.Flynn left end pushed ob at KC 30 for 6 yards (M.Bronson).

(5:43) M.Flynn pass deep middle to D.Adams for 22 yards, TOUCHDOWN.

PENALTY on KC-P.Gaines, Illegal Contact, 5 yards, enforced at KC 30.

(6:17) J.Starks left tackle to KC 22 for 3 yards (J.Howard, J.Mauga).

(7:23) (Shotgun) M.Flynn pass incomplete deep left to J.Boykin.

(7:17) M.Flynn up the middle to KC 36 for 5 yards (D.Ford).

### Kansas City Chiefs at 5:38, (1st play from scrimmage 5:34)

1-10-KC 10	(5:34) K.Davis up the middle to KC 12 for 2 yards (J.Elliott).
2-8-KC 12	(5:04) K.Davis right guard to KC 16 for 4 yards (H.Clinton-Dix).
3-4-KC 16	(4:28) (Shotgun) C.Daniel right end to KC 21 for 5 yards (K.Thornton).
	PENALTY on KC-D.Stephenson, Offensive Holding, 8 yards, enforced at KC 16 - No Play.
3-12-KC 8	(4:04) (Shotgun) C.Daniel sacked at KC 3 for -5 yards (J.Elliott).
4-17-KC 3	(3:16) D.Colquitt punts 55 yards to GB 42, Center-T.Gafford. J.Janis pushed ob at KC 49 for 9 yards (D.Sorensen).

#### Gre

2-1-KC 45

1-10-KC 41

2-10-KC 41

3-5-KC 36

1-10-KC 25

2-7-KC 22

4-17-KC 3	(3:16) D.Colquitt punts 55 yards to GB 42, Center-T.Gafford. J.Janis pushed ob at KC 49 for 9 yards (D.Sorensen).	
reen Bay Packers a	at 3:04	
1-10-KC 49	(3:04) M.Flynn pass incomplete deep left to D.Adams.	
2-10-KC 49	(2:58) D.Harris left guard to KC 42 for 7 yards (D.Sorensen).	
3-3-KC 42	(2:21) (Shotgun) M.Flynn sacked at 50 for -8 yards (sack split by J.Howard and F.Zombo).	
	PENALTY on KC-D.Sorensen, Illegal Contact, 5 yards, enforced at KC 42 - No Play.	X7
<u>1-10-KC 37</u>	(1:58) (Shotgun) D.Harris left tackle to KC 31 for 6 yards (F.Zombo).	
2-4-KC 31	(1:21) (Shotgun) D.Harris left tackle to KC 21 for 10 yards (F.Zombo).	R8
<u>1-10-KC 21</u>	(:46) D.Harris left tackle to KC 18 for 3 yards (J.Mauga; D.Hamilton).	

END OF QUARTER		Time	First Downs				Efficiencies		
	Score	Poss	R	P	$\mathbf{X}$	T	3 Down	4 Down	
Kansas City Chiefs	0	6:14	1	1	0	2	2/4	0/0	
Green Bay Packers	7	8:46	4	2	2	8	2/2	0/0	

Kansas City Chiefs vs Green Bay Packers at Lambeau Field **Second Quarter** Play By Play 8/28/2014 Green Bay Packers continued. 2-7-KC 18 (15:00) (Shotgun) M.Flynn pass short middle to D.Adams to KC 5 for 13 yards (J.Johnson) [F.Zombo]. **P9** 1-5-KC 5 (14:16) D.Harris left end to KC 11 for -6 yards (V.Walker). 2-11-KC 11 (13:42) (Shotgun) M.Flynn pass incomplete short left to M.White. Timeout #1 by GB at 13:35. 3-11-KC 11 (13:35) (Shotgun) M.Flynn pass incomplete short left to D.Harris. (13:30) M.Crosby 29 yard field goal is GOOD, Center-B.Goode, Holder-T.Masthay. 4-11-KC 11 KC 0 GB 10, 10 plays, 38 yards, 1 penalty, 4:38 drive, 1:34 elapsed M.Crosby kicks 68 yards from GB 35 to KC -3. J.McKnight to KC 17 for 20 yards (N.Palmer). PENALTY on KC-F.Zombo, Offensive Holding, 8 yards, enforced at KC 16. Kansas City Chiefs at 13:26, (1st play from scrimmage 13:19) 1-10-KC 8 (13:19) T.Bray pass short right to D.Harris to KC 18 for 10 yards (C.Bradford; J.Bush). **P**3 1-10-KC 18 (12:38) C.Gray up the middle to KC 20 for 2 yards (C.Bradford). 2-8-KC 20 (11:58) (Shotgun) PENALTY on KC-R.Harris, False Start, 5 yards, enforced at KC 20 - No Play. 2-13-KC 15 (11:38) (Shotgun) T.Bray pass incomplete short middle to A.Jenkins. Timeout #1 by KC at 11:32. 3-13-KC 15 (11:32) (Shotgun) T.Bray pass incomplete short left to C.Gray (J.Rolle). 4-13-KC 15 (11:27) D.Colquitt punts 54 yards to GB 31, Center-T.Gafford. J.Janis ran ob at GB 41 for 10 yards (F.Zombo). Green Bay Packers at 11:16 1-10-GB 41 (11:16) S.Tolzien pass short left to M.White to KC 48 for 11 yards (K.McCray). P10 1-10-KC 48 (10:47) M.Hill left end to KC 46 for 2 yards (F.Zombo; J.Howard). 2-8-KC 46 (10:11) (Shotgun) S.Tolzien pass incomplete short middle to A.Quarless (K.McCray). (10:06) (Shotgun) S.Tolzien left end to KC 45 for 1 yard (N.Johnson). 3-8-KC 46 PENALTY on KC-P. Gaines, Defensive Holding, 5 yards, enforced at KC 45. X11 (9:43) M.Hill right end to KC 36 for 4 yards (D.Hamilton). 1-10-KC 40 (9:05) (Shotgun) M.Hill up the middle to KC 33 for 3 yards (K.Love, D.Hamilton). 2-6-KC 36 3-3-KC 33 (8:25) (Shotgun) S.Tolzien pass incomplete deep left to K.Dorsey (D.Van Dyke). 4-3-KC 33 P12 (8:19) (Shotgun) S.Tolzien pass deep left to J.Janis for 33 yards, TOUCHDOWN. M.Crosby extra point is GOOD, Center-B.Goode, Holder-T.Masthay. KC 0 GB 17, 8 plays, 59 yards, 1 penalty, 3:03 drive, 6:47 elapsed M.Crosby kicks 61 yards from GB 35 to KC 4. A.Wilson pushed ob at KC 17 for 13 yards (C.Banjo). Kansas City Chiefs at 8:13, (1st play from scrimmage 8:07) 1-10-KC 17 R4 (8:07) C.Gray left end to KC 35 for 18 yards (A.Mulumba). 1-10-KC 35 (7:21) T.Bray pass short right intended for A.Jenkins INTERCEPTED by J.Bush at KC 41. J.Bush to KC 3 for 38 yards (E.Kush). The Replay Official challenged the runner was down by contact ruling, and the play was REVERSED. T.Bray pass short right intended for A.Jenkins INTERCEPTED by J.Bush at KC 41. J.Bush to KC 41 for no gain (A.Jenkins). Green Bay Packers at 7:19 1-10-KC 41 (7:19) L.Perkins left end ran ob at KC 35 for 6 yards (K.McCray). 2-4-KC 35 (6:40) (Shotgun) L.Perkins right tackle to KC 30 for 5 yards (K.McCray, M.Harrison). R13 (6:02) (Shotgun) L.Perkins left guard to KC 24 for 6 yards (N.Johnson). 1-10-KC 30 2-4-KC 24 (5:26) (Shotgun) S.Tolzien pass incomplete deep right to K.Dorsey. 3-4-KC 24 (5:20) (Shotgun) S.Tolzien pass incomplete short left to J.Janis (D.Van Dyke). 4-4-KC 24 (5:16) M.Crosby 42 yard field goal is GOOD, Center-B.Goode, Holder-T.Masthay. KC 0 GB 20, 6 plays, 17 yards, 2:08 drive, 9:49 elapsed M.Crosby kicks 68 yards from GB 35 to KC -3. F.Hammond pushed ob at KC 46 for 49 yards (M.White). Kansas City Chiefs at 5:11, (1st play from scrimmage 5:02) 1-10-KC 46 P5 (5:02) T.Bray pass deep right to A.Jenkins ran ob at GB 9 for 45 yards. 1-9-GB 9 (4:30) C.Gray up the middle to GB 9 for no gain (C.Bradford, C.Gray).

PENALTY on GB-M.Pennel, Defensive Offside, 5 yards, enforced at GB 9 - No Play.

(4:11) C.Gray left guard to GB 2 for 2 yards (H.Clinton-Dix; C.Gray).

(3:29) T.Bray pass incomplete short left to D.Harris.

1-4-GB 4

2-2-GB 2

Timeout #2 by GB at 03:25.

3-2-GB 2 (3:25) (Shotgun) T.Bray pass short right to R.Gordon for 2 yards, TOUCHDOWN.

R.Succop extra point is GOOD, Center-T.Gafford, Holder-D.Colquitt.

١	KC 7 GB 20, 4 plays, 54 yards, 1 penalty, 1:50 drive, 11:39 elapsed	

R.Succop kicks 70 yards from KC 35 to GB -5. K.Dorsey to GB 22 for 27 yards (A.Jenkins).

O	D 1	4 2 21	(1.4.1. 6	•	2.15
Green Bay	Packers	at 3:21.	CISE DIAV I	rom scrimn	1896 3:15)

1-10-GB 22	(3:15) (Shotgun	S.Tolzien pass short left to M.Hill to GB 28 for 6	vards (N.Johnson).

2-4-GB 28 (2:38) M.Hill left guard to GB 33 for 5 yards (D.Sorensen; J.Amaya).

R14

#### Two-Minute Warning

1-10-GB 33	(1:59) (Shotgun) S.Tolzien par	ass short left to A.Ouarless t	pushed ob at GB 39 for 6	vards (D.Sorensen).

2-4-GB 39 (1:54) (No Huddle, Shotgun) S.Tolzien pass incomplete short left to A.Gillett.

3-4-GB 39 (1:50) (Shotgun) S.Tolzien pass incomplete short middle to A.Quarless (J.Johnson).

Penalty on GB-A.Quarless, Offensive Pass Interference, declined.

4-4-GB 39 (1:46) T.Masthay punts 45 yards to KC 16, Center-B.Goode. F.Hammond to KC 16 for no gain (J.Doughty).

#### Kansas City Chiefs at 1:36

1-10-KC 16 (	(1:36) (Shotgun) T.Br	ay pass short right to K.Davis to KC 23 for 7	vards (C.Bradford).

2-3-KC 23 (1:36) (No Huddle, Shotgun) T.Bray pass deep left to F.Williams to KC 40 for 17 yards (S.Richardson).

P7

**P8** 

Timeout #2 by KC at 01:03.

<u>1-10-KC 40</u> (1:03) (Shotgun) T.Bray pass deep right to F.Williams ran ob at GB 44 for 16 yards.

1-10-GB 44 (:57) (Shotgun) T.Bray pass short middle to K.Davis to GB 40 for 4 yards (R.White).

Timeout #3 by KC at 00:50.

2-6-GB 40 (:50) (Shotgun) T.Bray pass incomplete deep left to F.Williams.

3-6-GB 40 (:45) (Shotgun) T.Bray pass incomplete short left to F.Williams [A.Mulumba].

4-6-GB 40 (:39) (Shotgun) T.Bray pass incomplete deep middle to D.Harris.

#### Green Bay Packers at 0:35

1-10-GB 40	(:35) (Shotgun) S.Tolzien pass short right to M.White to GB 48 for 8 yards (J.Rogers).

2-2-GB 48 (:14) (No Huddle, Shotgun) S.Tolzien pass short right to J.Stoneburner pushed ob at GB 49 for 1 yard (J.Amaya).

3-1-GB 49 (:10) (Shotgun) S.Tolzien sacked at GB 42 for -7 yards (K.Love).

Timeout #3 by GB at 00:05.

4-8-GB 42 (:05) (Shotgun) S.Tolzien pass short left to M.White to KC 47 for 11 yards (D.Van Dyke). FUMBLES (D.Van Dyke), touched at KC 47,

RECOVERED by KC-F.Zombo at GB 41. F.Zombo to GB 41 for no gain (J.Vujnovich).

END OF QUARTER		First Downs				Efficiencies		
	Score	Poss	R	P	X	T	3 Down	4 Down
Kansas City Chiefs	7	5:55	1	5	0	6	1/3	0/1
Green Bay Packers	20	9:05	2	3	1	6	0/6	1/2

P6

Third Quarter **Play By Play** 8/28/2014 GB elects to Receive, and KC elects to defend the North goal. C.Santos kicks 64 yards from KC 35 to GB 1. K.Dorsey to GB 20 for 19 yards (D.Van Dyke). Green Bay Packers at 15:00, (1st play from scrimmage 14:52) 1-10-GB 20 (14:52) M.Flynn pass incomplete short right to A.Gillett. X15 PENALTY on KC-P.Gaines, Illegal Contact, 5 yards, enforced at GB 20 - No Play. 1-10-GB 25 (14:48) M.Hill right tackle to GB 31 for 6 yards (N.Johnson; J.Johnson). 2-4-GB 31 (14:10) M.Hill left end to GB 29 for -2 yards (N.Johnson). 3-6-GB 29 (13:27) (Shotgun) M.Flynn pass short left to R.Taylor to GB 48 for 19 yards (M.Bronson). P16 1-10-GB 48 (12:43) M.Hill right end to KC 41 for 11 yards (N.Johnson). R17 (12:07) M.Hill left tackle to KC 35 for 6 yards (K.McCray). 1-10-KC 41 2-4-KC 35 (11:31) M.Flynn pass incomplete short right to R.Taylor (D.Sorensen). 3-4-KC 35 (11:25) (Shotgun) M.Flynn pass incomplete short left to D.Adams (J.Rogers) [V.Walker]. 4-4-KC 35 (11:20) (Shotgun) M.Flynn pass incomplete deep left to J.Stoneburner. Kansas City Chiefs at 11:15 1-10-KC 35 (11:15) K.Davis right end to KC 39 for 4 yards (J.Elliott). 2-6-KC 39 (10:40) K.Davis right end to 50 for 11 yards (J.Bush). R9 1-10-50 (10:06) K.Davis right end pushed ob at GB 47 for 3 yards (C.Banjo). PENALTY on KC-D.Stephenson, Illegal Use of Hands, 10 yards, enforced at GB 47. 1-17-KC 43 (9:35) T.Bray sacked at KC 33 for -10 yards (A.Hubbard). 2-27-KC 33 (8:55) (Shotgun) C.Gray left end to KC 38 for 5 yards (C.Banjo). (8:13) (Shotgun) T.Bray pass short middle to M.Harrison to GB 47 for 15 yards (C.Bradford). GB-J.Elliott was injured during the play. 3-22-KC 38 4-7-GB 47 (7:41) D.Colquitt punts 35 yards to GB 12, Center-T.Gafford, fair catch by J.Janis. PENALTY on GB-J.Rolle, Offensive Holding, 6 yards, enforced at GB 12. Green Bay Packers at 7:32 1-10-GB 6 (7:32) M.Flynn pass short left to K.Dorsey ran ob at GB 17 for 11 yards (J.Rogers). P18 1-10-GB 17 (7:06) M.Flynn pass incomplete deep right to J.Janis. PENALTY on KC-P.Gaines, Defensive Pass Interference, 39 yards, enforced at GB 17 - No Play. X19 (6:58) L.Perkins left end pushed ob at KC 22 for 22 yards (K.McCray). R20 1-10-KC 44 PENALTY on KC-K.McCray, Unnecessary Roughness, 11 yards, enforced at KC 22. X21 (6:30) (Shotgun) M.Flynn pass short left to L.Perkins for 11 yards, TOUCHDOWN. P22 1-10-KC 11 M.Crosby extra point is GOOD, Center-B.Goode, Holder-T.Masthay. KC 7 GB 27, 3 plays, 94 yards, 2 penalties, 1:09 drive, 8:37 elapsed M.Crosby kicks 73 yards from GB 35 to KC -8. A.Wilson to KC 14 for 22 yards (A.Hubbard). PENALTY on GB-J.Rolle, Offside on Free Kick, 5 yards, enforced at GB 35 - No Play. M.Crosby kicks 71 yards from GB 30 to KC -1. A.Wilson to KC 20 for 21 yards (J.Doughty). Kansas City Chiefs at 6:23, (1st play from scrimmage 6:12) 1-10-KC 20 (6:12) (Shotgun) A.Murray pass incomplete short right to A.Wilson. PENALTY on GB-A.Hubbard, Roughing the Passer, 15 yards, enforced at KC 20 - No Play. X10 1-10-KC 35 (6:08) J.McKnight right end to KC 37 for 2 yards (J.Bush). 2-8-KC 37 (5:25) A.Murray pass deep left intended for M.Harrison INTERCEPTED by J.Rolle at GB 21. J.Rolle to GB 21 for no gain (M.Harrison). X11 PENALTY on GB-A.Mulumba, Roughing the Passer, 15 yards, enforced at KC 37 - No Play. 1-10-GB 48 (5:18) J.McKnight right end pushed ob at GB 40 for 8 yards (C.Banjo). 2-2-GB 40 (5:18) PENALTY on GB-L.Robinson, Neutral Zone Infraction, 5 yards, enforced at GB 40 - No Play. X12 1-10-GB 35 (4:37) (Shotgun) A.Murray scrambles right end to GB 32 for 3 yards (C.Banjo). 2-7-GB 32 (4:00) J.McKnight right end to GB 26 for 6 yards (J.Bush). 3-1-GB 26 (3:18) A.Murray pass incomplete deep left to D.Harris. 4-1-GB 26 (3:13) J.McKnight left guard to GB 22 for 4 yards (N.Palmer). GB-A.Hubbard was injured during the play. R13 (2:53) (Shotgun) A.Murray pass incomplete short left to F.Williams. 1-10-GB 22

2-10-GB 22

3-5-GB 17

(2:48) (Shotgun) J.McKnight right tackle to GB 17 for 5 yards (N.Palmer).

(2:09) (Shotgun) A.Murray pass incomplete short middle to F.Williams.

	Timeout #1 by KC at 02:04.	
4-5-GB 17	(2:04) (Shotgun) A.Murray pass incomplete short left to M.Harrison (J.Rolle).	
	PENALTY on GB-L.Robinson, Illegal Use of Hands, 5 yards, enforced at GB 17 - No Play.	X14
<u>1-10-GB 12</u>	(2:00) J.McKnight right end to GB 11 for 1 yard (T.Miller).	
2-9-GB 11	(1:24) J.McKnight up the middle to GB 4 for 7 yards (N.Palmer).	
3-2-GB 4	(:49) J.McKnight left guard to GB 1 for 3 yards (C.Gray).	R15
<u>1-1-GB 1</u>	(:16) J.McKnight up the middle for 1 yard, TOUCHDOWN.	R16
	C.Santos extra point is GOOD, Center-T.Gafford, Holder-D.Colquitt.	

## KC 14 GB 27, 13 plays, 80 yards, 4 penalties, 6:20 drive, 14:57 elapsed

C.Santos kicks 66 yards from KC 35 to GB -1. J.Janis pushed ob at KC 39 for 62 yards (F.Williams).

END OF QUARTER		Time	F	irst D	owns		<b>Efficiencies</b>		
	Score	Poss	R	P	$\mathbf{X}$	T	3 Down	4 Down	
Kansas City Chiefs	14	10:03	4	0	4	8	1/4	1/1	
Green Bay Packers	27	4:57	2	3	3	8	1/2	0/1	

**Fourth Quarter Play By Play** 8/28/2014

Green Bay Packers	Green Bay Packers Q3-00:03, (1st play from scrimmage 15:00)								
1-10-KC 39	(15:00) M.Hill right guard to KC 38 for 1 yard (J.Amaya).								
2-9-KC 38	(14:24) M.Hill right guard to KC 36 for 2 yards (A.Highsmith).								
3-7-KC 36	(13:42) (Shotgun) M.Hill left end to KC 28 for 8 yards (D.Ford).								
	PENALTY on GB-G.Gerhart, Offensive Holding, 10 yards, enforced at KC 35.								
3-16-KC 45	(13:07) S.Tolzien pass deep middle to J.Stoneburner to KC 27 for 18 yards (A.Highsmith) [J.Howard].	P23							
1-10-KC 27	(12:26) M.Hill right tackle to KC 28 for -1 yards (J.Howard).								
2-11-KC 28	(11:48) (Shotgun) S.Tolzien pass short right to J.Stoneburner pushed ob at KC 12 for 16 yards (K.McCray).	P24							
1-10-KC 12	(11:10) (Shotgun) M.Hill right guard to KC 10 for 2 yards (F.Zombo).								
2-8-KC 10	(10:33) (Shotgun) S.Tolzien scrambles up the middle to KC 6 for 4 yards (J.Amaya).								
3-4-KC 6	(9:47) (Shotgun) S.Tolzien pass short middle to M.White for 6 yards, TOUCHDOWN.	P25							

### KC 14 GB 34, 9 plays, 39 yards, 5:20 drive, 5:17 elapsed

M.Crosby kicks 73 yards from GB 35 to KC -8. A.Wilson to KC 18 for 26 yards (J.Bush, C.Bradford).

M.Crosby extra point is GOOD, Center-B.Goode, Holder-T.Masthay.

PENALTY on GB-J.Bush, Face Mask (15 Yards), 15 yards, enforced at KC 18.

Kansas City Chiefs	at 9:43, (1st play from scrimmage 9:38)	
1-10-KC 33	(9:38) (Shotgun) A.Murray pass incomplete short left to J.McKnight.	
2-10-KC 33	(9:35) (Shotgun) A.Murray pass short left to J.McKnight to KC 40 for 7 yards (J.Bush).	
3-3-KC 40	(8:59) (No Huddle, Shotgun) J.McKnight left end pushed ob at GB 47 for 13 yards (C.Banjo).	R17
<u>1-10-GB 47</u>	(8:37) (No Huddle, Shotgun) A.Murray pass short right to F.Williams to GB 36 for 11 yards.	P18
<u>1-10-GB 36</u>	(8:22) A.Murray pass deep right to J.McKnight for 36 yards, TOUCHDOWN NULLIFIED by Penalty.	
	PENALTY on KC-J.McKnight, Illegal Touch Pass, 5 yards, enforced at GB 36 - No Play.	
1-15-GB 41	(8:14) (Shotgun) A.Murray pass short right to A.Wilson to GB 35 for 6 yards (C.Bradford; J.Doughty).	
2-9-GB 35	(7:43) (No Huddle, Shotgun) A.Murray pass incomplete short right to M.Harrison.	
3-9-GB 35	(7:39) (Shotgun) A.Murray pass short middle to A.Wilson to GB 28 for 7 yards (C.Bradford).	
4-2-GB 28	(7:04) C.Gray right end to GB 25 for 3 yards (C.Banjo). GB-N.Palmer was injured during the play.	
	PENALTY on KC-E.Kush, Illegal Use of Hands, 10 yards, enforced at GB 28 - No Play.	
4-12-GB 38	(6:47) (Shotgun) A.Murray pass deep middle to D.Harris to GB 17 for 21 yards (R.White; J.Doughty).	
	PENALTY on KC-D.Harris, Offensive Pass Interference, 10 yards, enforced at GB 38 - No Play.	
4-22-GB 48	(6:14) (Shotgun) A.Murray pass short right to A.Wilson to GB 40 for 8 yards (J.Rolle).	
Green Bay Packers	at 6:04	
1-10-GB 40	(6:04) L.Perkins right tackle to GB 44 for 4 yards (F.Zombo).	
2-6-GB 44	(5:22) L.Perkins left end to GB 45 for 1 yard (K.Schwenke).	
3-5-GB 45	(4:41) (Shotgun) S.Tolzien pass short left to A.Gillett to KC 46 for 9 yards (J.Rogers).	P26
<u>1-10-KC 46</u>	(3:58) L.Perkins left end to KC 44 for 2 yards (K.Schwenke).	
2-8-KC 44	(3:17) S.Tolzien right end to KC 35 for 9 yards (J.Amaya).	R27
<u>1-10-KC 35</u>	(2:29) L.Perkins left end to KC 36 for -1 yards (D.Walker).	
Two-Minute Warnin	g g	

## Tv

2-11-KC 36	(1:59) (Shotgun) S.Tolzien pass short right to A.Gillett to KC 22 for 14 yards (J.Amaya, P.Gaines).	P28
1-10-KC 22	(1:15) S.Tolzien kneels to KC 23 for -1 yards.	

2-11-KC 23 (:34) S.Tolzien kneels to KC 24 for -1 yards.

END OF QUARTER		Time	First Downs				Efficiencies		
	Score	Poss	R	P	X	T	3 Down	4 Down	
Kansas City Chiefs	14	3:39	1	1	0	2	1/2	0/1	
Green Bay Packers	34	11:21	1	5	0	6	3/3	0/0	

## **Miscellaneous Statistics Report**

## Kansas City Chiefs vs Green Bay Packers 8/28/2014 at Lambeau Field

Ten I	onaest	Dlave	for	Kansas	City	Chiefe
IEIIL	unuest	PIAVS	101	Nalisas	CILV	Cilleis

Yards	Qtr	Play Start	Play Description
45	2	1-10-KC 46	(5:02) T.Bray pass deep right to A.Jenkins ran ob at GB 9 for 45 yards.
18	2	1-10-KC 17	(8:07) C.Gray left end to KC 35 for 18 yards (A.Mulumba).
17	2	2-3-KC 23	(1:36) (No Huddle, Shotgun) T.Bray pass deep left to F.Williams to KC 40 for 17 yards (S.Richardson).
16	2	1-10-KC 40	(1:03) (Shotgun) T.Bray pass deep right to F.Williams ran ob at GB 44 for 16 yards.
15	3	3-22-KC 38	(8:13) (Shotgun) T.Bray pass short middle to M.Harrison to GB 47 for 15 yards (C.Bradford). GB-J.Elliott was injured during the play.
13	1	3-2-KC 39	(12:52) (Shotgun) C.Daniel pass short middle to A.Wilson to GB 48 for 13 yards (J.Rolle).
13	4	3-3-KC 40	(8:59) (No Huddle, Shotgun) J.McKnight left end pushed ob at GB 47 for 13 yards (C.Banjo).
11	3	2-6-KC 39	(10:40) K.Davis right end to 50 for 11 yards (J.Bush).
11	4	1-10-GB 47	(8:37) (No Huddle, Shotgun) A.Murray pass short right to F.Williams to GB 36 for 11 yards.
10	2	1-10-KC 8	(13:19) T.Bray pass short right to D.Harris to KC 18 for 10 yards (C.Bradford; J.Bush).

### **Ten Longest Plays for Green Bay Packers**

Yards	Qtr	Play Start	Play Description
33	2	4-3-KC 33	(8:19) (Shotgun) S.Tolzien pass deep left to J.Janis for 33 yards, TOUCHDOWN.
33	3	1-10-KC 44	(6:58) L.Perkins left end pushed ob at KC 22 for 22 yards (K.McCray).
22	1	2-7-KC 22	(5:43) M.Flynn pass deep middle to D.Adams for 22 yards, TOUCHDOWN.
19	3	3-6-GB 29	(13:27) (Shotgun) M.Flynn pass short left to R.Taylor to GB 48 for 19 yards (M.Bronson).
18	4	3-16-KC 45	(13:07) S.Tolzien pass deep middle to J.Stoneburner to KC 27 for 18 yards (A.Highsmith) [J.Howard].
17	1	3-6-GB 18	(10:19) (Shotgun) M.Flynn pass short right to R.Rodgers pushed ob at GB 35 for 17 yards (M.Cooper).
16	4	2-11-KC 28	(11:48) (Shotgun) S.Tolzien pass short right to J.Stoneburner pushed ob at KC 12 for 16 yards (K.McCray).
14	4	2-11-KC 36	(1:59) (Shotgun) S.Tolzien pass short right to A.Gillett to KC 22 for 14 yards (J.Amaya, P.Gaines).
13	2	2-7-KC 18	(15:00) (Shotgun) M.Flynn pass short middle to D.Adams to KC 5 for 13 yards (J.Johnson) [F.Zombo].
11	1	3-5-KC 36	(6:33) (Shotgun) M.Flynn left end pushed ob at KC 30 for 6 yards (M.Bronson).

Touchdown So	coring Information	Offense	Defense	Special Teams
VISITOR	Kansas City Chiefs	2	0	0
HOME	Green Bay Packers	4	0	0

## **Player Scoring Information**

Club	Player	TD	Rush TD	Rec Ko	O TD	Punt In TD	t ID	Fum TD	MISC TD	FG	ХP	Rush	2Pt Rec	Sity	Points
KC	J.McKnight	0	1	0	0	0	0	0	0	0	0	0	0	0	6
KC	R.Gordon	0	0	1	0	0	0	0	0	0	0	0	0	0	6
KC	C.Santos	0	0	0	0	0	0	0	0	0	1	0	0	0	1
KC	R.Succop	0	0	0	0	0	0	0	0	0	1	0	0	0	1
GB	M.Crosby	0	0	0	0	0	0	0	0	2	4	0	0	0	10
GB	L.Perkins	0	0	1	0	0	0	0	0	0	0	0	0	0	6
GB	J.Janis	0	0	1	0	0	0	0	0	0	0	0	0	0	6
GB	D.Adams	0	0	1	0	0	0	0	0	0	0	0	0	0	6
GB	M.White	0	0	1	0	0	0	0	0	0	0	0	0	0	6

Possession Detail	First Half		Second I	Half	Game			
	Visitor	Home	Visitor	Home	Visitor	Home		
Largest Lead	0	20	0	20	0	20		
Drives Leading	0	5	0	4	0	9		
Time of Possession Leading	0:00	12:09	0:00	16:18	0:00	28:27		
Largest Deficit	-20	0	-20	0	-20	0		
Drives Trailing	5	0	3	0	8	0		
Time of Possession Trailing	8:29	0:00	13:42	0:00	22:11	0:00		
Times Score Tied Up		0		0		0		
Lead Changes		1		0		1		

# **Playtime Percentage**

Percent of playtime per player on offense, defense and special teams

Percent of playtime per player on offense, defense and special teams  Kansas City Chiefs Green Bay Packers														
		Offense	Defense	nse Special Teams				Offense				Special	ial Teams	
E Kush	С	64 100%		2	8%	D Sherrod	Т	75	100%			6	25%	
D Stephenson	Т	64 100%				G Gerhart	С	75	100%			6	25%	
D Harris	TE	56 88%		16	67%	J Vujnovich	Т	73	97%			6	25%	
R Harris	Т	53 83%		2	8%	J McCray	G	53	71%			7	29%	
F Williams	WR	51 80%		1		J Fullington	Т	53	71%			6	25%	
R Henry	G	44 69%		2		M White	WR	48	64%			9	38%	
A Wilson	WR	38 59%		5		A Gillett	WR	47	63%			3	12%	
M Harrison	WR	37 58%		1		S Tolzien	QB	40	53%					
J Linkenbach	G	34 53%		2		D Adams	WR	35	47%			1	4%	
L Duvernay-Tardif	Т	33 52%		2	8%	M Flynn	QB	35	47%					
A Murray	QB	27 42%				M Hill	RB	31	41%			7	29%	
A Jenkins	WR	25 39%		8	33%	K Dorsey	WR	30	40%			11	46%	
T Bray	QB	24 38%				R Taylor	TE	28	37%			7	29%	
J McKnight	RB	23 36%		4	17%	J Stoneburner	TE	28	37%			3	12%	
C Gray	RB	19 30%		13	54%	A Quarless	TE	24	32%			5	21%	
K Davis	RB	19 30%		1	4%	L Taylor	G	22	29%					
M McGlynn	G	17 27%				C Linsley	С	22	29%					
J Campbell	FB	14 22%		5	21%	L Perkins	RB	21	28%			2	8%	
F Hammond	WR	13 20%		2	8%	J Perillo	TE	19	25%			7	29%	
C Daniel	QB	13 20%				J Janis	WR	19	25%			7	29%	
J Webb	T	11 17%		2	8%	R Rodgers	TE	13	17%					
R Gordon	TE	10 16%		13	54%	J Starks	RB	12	16%					
T Kelce	TE	8 12%		1	4%	D Harris	RB	10	13%					
D Thomas	RB	4 6%				J Boykin	WR	10	13%					
K Williams	WR	3 5%				A Adams	Т	2	3%					
F Zombo	LB		75 100%		75%	J Rolle	DB			61	95%	12	50%	
D Ford	LB		75 100%		33%	C Bradford	LB			51	80%	16	67%	
P Gaines	DB		73 97%		75%	R White	DB			51	80%	5	21%	
J Rogers	CB		59 79%		17%	A Mulumba	LB			44	69%	11	46%	
J Johnson	LB		57 76%		79%	N Palmer	LB			43	67%	12	50%	
D Sorensen	DB		52 69%		92%	J Elliott	LB			43	67%	2	8%	
J Howard	DT		51 68%		17%	J Bush	СВ			40	62%	11	46%	
V Walker	DT		46 61%		21%	L Robinson	DE			40	62%	4	17%	
M Bronson	DB		45 60%		62%	C Banjo	FS			38	59%	12	50%	
K Love	DT		41 55%		12% 67%	C Gray	DT			33	52%	4	17%	
K McCray	FS		39 52%			M Pennel	DT			32	50%	8	33%	
N Johnson	LB		34 45%		42% 12%	T Miller	DB			29	45%	5	21%	
D Van Dyke	CB SS		33 44% 27 36%	3	12% 4%	S Richardson	SS			28	44%	5	21%	
J Amaya D Hamilton	DT				25%	H Clinton-Dix	DB			24	38%	6	25%	
			24 32%			S Barrington	LB			19	30%	13	54%	
J Mauga D Walker	LB LB		22 29% 19 25%		8% 8%	K Thornton	DT			15	23%	2	8%	
A Highsmith	LB		19 25%		21%	A Hubbard	LB			14	22%	5	21%	
R Parker	DB		18 24% 14 19%		12%	D House	СВ			13	20%	4	17%	
M Cooper	СВ		14 19% 12 16%		1270	C Hayward	СВ				20%	2	8%	
1-1 Cooper	CD		12 1070			,	55			-5	_0,0	_	2,0	

K Schwenke	DT	9	12%			M Hyde	СВ	13	20%		
D Colquitt	Р			6	25%	J Boyd	DT	13	20%		
T Gafford	LS			5	21%	J Doughty	LB	11	17%	4	17%
C Santos	K			3	12%	J Lattimore	LB	9	14%		
J Martin	LB			2	8%	N Perry	LB	9	14%		
R Succop	K			2	8%	L Guion	DT	9	14%		
						M Neal	LB	9	14%		
						M Crosby	K			14	58%
						B Goode	LS			7	29%
						T Masthay	Р			7	29%