

PACKERS WEEKLY MEDIA INFORMATION PACKET

GREEN BAY PACKERS VS MINNESOTA VIKINGS
SUNDAY, NOVEMBER 23, 2014 @ 12 NOON CST - TCF BANK STADIUM



Packers Public Relations • Lambeau Field Atrium • 1265 Lombardi Avenue • Green Bay, WI 54304 • 920/569-7500 • 920/569-7201 fax Jason Wahlers, Aaron Popkey, Sarah Quick, Tom Fanning, Nathan LoCascio

VOL. XVI; NO. 18

GREEN BAY, NOV. 18, 2014

REGULAR-SEASON WEEK 12

GREEN BAY (7-3) AT MINNESOTA (4-6) Sunday, Nov. 23 ● TCF Bank Stadium ● 12 p.m. CST

PACKERS RETURN TO THE ROAD TO TAKE ON THE VIKINGS

Sunday will be the first outdoor game (TCF Bank Stadium) between the Packers and Vikings in Minnesota since they played at Metropolitan Stadium on Nov. 29, 1981.

- ►Through 108 meetings, which includes two postseason contests (1-1), the Packers hold a 57-49-2 edge over the Vikings in the all-time series.
- ►The Packers are 8-1-1 in the last 10 games between the teams during the regular and postseason, including 3-1 at Minnesota. The Packers' only loss during that span was by three points in 2012.
- The Packers have scored 30-plus points in six of their last eight regularseason games against Minnesota, averaging 33.7 points per game over that span. That included a 42-point game earlier this season, a 44-point outing at Minnesota last season in Week 8, the most points ever scored by Green Bay at the Metrodome, and a 45-point effort at Lambeau Field in 2011.
- ▶ Under Head Coach Mike McCarthy, the Packers have swept the regular season series against the Vikings four times (2011, 2010, 2007, 2006).
- Since McCarthy took over in 2006, the Packers have a 12-4-1 record (.735) against the Vikings in the regular season.
- Since 2006, the Packers have scored 20-plus points against the Vikings in 15 of 16 regular-season games. The Packers' 495 points scored in the regular-season since 2006 are the most against the Vikings in the NFL, and Green Bay's 29.1 points per game leads the league among teams that have played Minnesota at least four times over that span.
- ►Including the postseason, Green Bay is 9-4 against Minnesota with **Aaron Rodgers** as the starting quarterback and have won eight of the last nine contests.
- ►In 13 games as the starter against the Vikings, Rodgers has completed 289 of 405 passes (71.4) for 3,538 yards, 30 touchdowns and four interceptions with a passer rating of 118.5. His passer rating is the highest of any opposing quarterback vs. Minnesota (min. 100 att.).
- ▶Rodgers has recorded a 100-plus passer rating in nine of the last 11 games against the Vikings, including the postseason. He recorded three passing touchdowns and a passer rating of 138.7 in a Week 5 victory over Minnesota this season. It was his fourth-highest rating against the Vikings in his career.
- ►In 2010-11, Rodgers posted a passer rating of 140.0 or better in three contests against Minnesota (146.5 at MIN in 2011 / 141.3 at MIN in 2010 / 140.3 vs. MIN in 2011), becoming the first NFL quarterback since the 1970 AFL-NFL merger to register a 140-plus passer rating in three consecutive games against the same opponent (according to the Elias Sports Bureau).

WITH THE CALL

FOX Sports, now in its 21st season as an NFL network television partner, will broadcast the game to a regional audience.

- ▶ Play-by-play man **Kenny Albert** joins analyst **Daryl** Johnston with Tony Siragusa providing analysis from the sidelines.
- ► Milwaukee's WTMJ (620 AM), airing Green Bay games since November 1929, heads up the Packers Radio Network that is made up of 50 stations in five states. Wayne Larrivee (play-by-play) and two-time Packers Pro Bowler Larry McCarren (analyst) call the action. McCarren first joined the team's broadcasts in 1995 and enters his 20th season calling Packers' games. McCarren, who is in his 26th year in Green Bay television, has four times been voted Wisconsin Sportscaster of the Year by the National Sportscasters and Sportswriters Association. After originally being paired together in 1999, McCarren and Larrivee enter their 16th season of broadcasts together.
- ► Westwood One Sports will air the game across the country. Dave Sims (play-by-play) and Mark Malone (analyst) will call the action with **Scott Graham** hosting the pre-game and halftime shows.
- ▶ The broadcast is also available on Sirius Satellite Radio (WTMJ feed) as part of the network's NFL Sunday Drive.
- ▶ DIRECTV subscribers can watch the game on channel 711.

REGULAR SEASON Time (CT) Date Opponent at Seattle Seahawks. L, 16-36 68,424 Thu., Sept. 4 Sun., Sept. 14 Sun., Sept. 21 at Detroit Lions L, 7-19 62,418 Sun., Sept. 28 Thu., Oct. 2 MINNESOTA VIKINGS (Gold Pkg.)W, 42-10 78,054 Sun., Oct. 12 Sun., Oct. 19 Sun., Oct. 26 at New Orleans Saints L, 23-44 73,146 Sun., Nov. 2 Open Date Sun., Nov. 9 Sun., Nov. 16 PHILADELPHIA EAGLES (Gold Pkg.) . W, 53-20 78,270 Sun., Nov. 23 at Minnesota Vikings......12 p.m. FOX Sun., Nov. 30 NEW ENGLAND PATRIOTS 3:25 p.m. CBS Mon., Dec. 8 Sun., Dec. 14 at Buffalo Bills *12 p.m. FOX Sun., Dec. 21 at Tampa Bay Buccaneers *12 p.m. FOX Sun., Dec. 28 *-Start time and broadcast may shift due to NFL flexible scheduling

NFL POSTSEASON DATES

Jan. 3-	4 AFC and NFC Wild Card Playoffs
Jan. 10)-11AFC and NFC Divisional Playoffs
Jan. 18	3 AFC and NFC Championship Games
Jan. 25	University of Phoenix Stadium, Arizona
Feb. 1	Super Bowl XLIX, University of Phoenix Stadium, Arizona







DIVISIONAL DRIVE

The Packers have a 38-13-1 (.740) overall regular-season record against NFC North opponents under Head Coach **Mike McCarthy**, a divisional mark that ranks **No. 2 in the NFL** since 2006:

<u>Team</u>	Div. W-L Record	Pct.
1. New England	40-11-0	.784
2. Green Bay	38-13-1	.740
3. Indianapolis	37-14-0	.725
4. San Diego	36-16-0	.692
5. Pittsburgh	34-18-0	.654

▶In the Packers' 52 divisional games under McCarthy, they have registered a plus-33 turnover differential, including plus-eight this season, and outscored their opponents 1,374 to 961. Green Bay's 1,374 points against division opponents ranks **No. 3 in the NFL** since 2006:

<u>Team</u>	Points Scored
1. New England	1,476
2. San Diego	1,411
3. Green Bay	1,374
4. New Orleans	1,326
5. Indianapolis	1,287

► Green Bay has held NFC North foes to 20 points or less in 31 of those contests, including in all four games this season, and to 10 points or less in 13 of the games. The Packers have given up 18.8 points per game in divisional games, ranking No. 6 in the NFL since 2006:

<u>Team</u>	Points Allowed
1. Pittsburgh	16.3
2. Baltimore	17.1
3. Seattle	17.3
4. San Francisco	18.0
5. New England	18.3
6. Green Bay	18.8

► Green Bay ranks in the top five in both points per scored and allowed against division opponents this season:

<u>Team</u>	Points Scored/Game
1. Indianapolis	39.3
2. Green Bay	35.5
3. Atlanta	34.8
4. Denver	33.3
5. New Orleans	33.0

<u>Team</u>	Points Allowed/Game
1. Detroit	5.0
2. Arizona	14.0
3. Green Bay	15.0
4. Cleveland	16.5
5. Philadelphia	17.0

► Green Bay has scored over 30 points in each of the last three divisional games this season (55 vs. CHI / 42 vs. MIN / 38 at CHI). The Packers' three 30-plus point games against division opponents are **tied for No.**1 in the NFL this season:

<u>Team</u>	30-Point Games vs. Division
1t. Green Bay	3
1t. Indianapolis	3
3t. Atlanta	2
3t. Denver	2
3t. New Orleans	2
3t. Pittsburgh	2

►The Packers have won 21 of 26 NFC North games with one tie at home under McCarthy, which ranks No. 3 in the NFL since 2006:


<u>Team</u>	Home Div. Record	Pct.
1. New England	22-3-0	.880
2. Indianapolis	21-4-0	.840
3. Green Bay	21-4-1	.827

- ► Green Bay had won 10 straight home games against divisional foes before losing to Chicago at Lambeau Field last season in Week 9.
- ► Green Bay's 37-34 loss at Minnesota in Week 17 of the 2012 season snapped the Packers' 12-game winning streak in regular-season NFC North games, which was the longest divisional winning streak in team history since the league went to a divisional format in 1967:

<u>Seasons</u>	Divisional Winning Streak
1. 2010-2012	12
2t. 1996-97, 2001-02	8
4. 1997-98	7

- ▶The Packers are currently 3-1 against the NFC North this season. Green Bay has posted a winning record in divisional games in every season under McCarthy (2006-13). The only other team in the league to accomplish that feat each of the past eight seasons was the New England Patriots.
- ►The streak of eight straight seasons with a winning record in divisional games is also a franchise record, topping the previous mark of five straight from 2000-04.
- ▶ Packers QB Aaron Rodgers has completed 68 of 99 passes for 935 yards, 14 touchdowns and zero interceptions for a league-best passer rating of 138.3 against divisional opponents this season (min. 60 pass att.):

<u>Player</u>	Passer Rating vs. Division
1. Aaron Rodgers, GB	138.3
2. Peyton Manning, DEN	124.6
3. Andrew Luck, IND	120.1
4. Matt Ryan, ATL	116.3
5. Colin Kaepernick, SF	108.6



PACKERS AT VIKINGS - WEEK 12

BREAKING DOWN THE ROSTER

The Packers' active roster is composed of 24 offensive players, 26 defensive players and three specialists.

- ► Of the 53 players on Green Bay's roster, 32 of them (60.4 percent) were draft picks of the Packers.
- ► Green Bay has 19 players on the roster that began their careers as non-drafted free agents, with nine of those originally signed by Green Bay.
- ► Almost 50 percent of the players (26 of 53, 49.1%) on Green Bay's roster entered the league as a sixth-round or seventh-round pick or as a non-drafted player.
- ► The Packers have 12 players on the roster that played in the NFL prior to the 2009 season, and six of those players began their pro careers as a sixth-round or seventh-round pick or as a non-drafted player (QB Matt Flynn, K Mason Crosby, CB Tramon Williams, CB Jarrett Bush, FB John Kuhn, LS Brett Goode).
- ► Of the 53 players on the roster, 42 began their pro careers with the Packers (79.2 percent).
- ▶ Only 16 of the 53 players on the roster (30.2 percent) were selected in the first three rounds of the draft, with 15 being drafted by the Packers.
- ▶ Of the 53 players on the roster, 43 of them (81.1 percent) are 28 years old or younger (as of Nov. 23) and 19 players (35.8 percent) are 24 years old or younger.

GREEN BAY'S ROSTER ... BY AGE (as of Nov. 23) 21-24 19 players 25-28 24 players 29-32 9 players 33-plus 1 players **BY EXPERIENCE** R-1 12 players 2-3 16 players 4-5 11 players 6-9 12 players 10-plus 2 players **BY DRAFT ROUND** 8 players 1st 2nd/3rd 8 players 4th/5th 11 players 6th/7th 7 players Undrafted 19 players

QUICK OUT OF THE GATE

Green Bay has performed well in the first half this season and that has been fueled by quick starts.

- ► The Packers have scored on their opening drive in six of the last seven games (five TDs, one FG) and in each of the last five. The Packers lead the NFL with 38 points on the first offensive possession.
- ► Green Bay has produced an NFL-leading 107 points in the first quarter this season:

<u>Team</u> 1. Green Bay	First-Quarter Points 107
2. Philadelphia	71
3. Indianapolis	70

► Green Bay has averaged 19.8 points per game in the first half this season to rank No. 1 in the NFL:

<u>Team</u> 1. Green Bay	Points Per Game/First Half 20.8
2. New England	18.3
3. Indianapolis	16.3
4. Denver	15.5
5. Pittsburgh	15.1

► The Packers have scored 26 touchdowns in the first half of games this season to lead the league:

<u>Team</u>	First-Half Touchdowns
1. Green Bay	26
2. New England	21
3. Denver	20
4. Pittsburgh	18
5. Philadelphia	17

▶ Packers QB Aaron Rodgers ranks among the best in the league in several passing categories in the first half of games this season (min. 100 att.):

<u>Player</u>	Passer Rating
1. Aaron Rodgers, GB	130.3
2. Philip Rivers, SD	112.7
3. Peyton Manning, DEN	112.1
4. Ben Roethlisberger, PIT	108.7
5. Kirk Cousins, WAS	104.2

<u>Player</u>	Passing Touchdowns
1t. Aaron Rodgers, GB	19
1t. Peyton Manning, DEN	19
3t. Tom Brady, NE	13
3t. Philip Rivers, SD	13
3t. Ben Roethlisberger, PIT	13

<u>Player</u>	Yards Per Attempt
1. Aaron Rodgers, GB	9.33
2. Peyton Manning, DEN	8.39
3. Philip Rivers, SD	8.34
4. Colin Kaepernick, SF	8.31
5. Kirk Cousins, WAS	8.19

- ► With 30 points in the first half of the Week 11 victory over Philadephia, Green Bay became the first team in NFL history to score 28-plus points in the first half of four consecutive home games.
- ► In a 55-14, Week 10 victory over the Chicago Bears, the Packers put up a memorable performance in the first half:
 - Green Bay's 42 points scored were the third most in a first half in franchise history and the most since a 49-point performance vs. Tampa Bay on Oct. 2, 1983.
 - The Packers' 42-point lead tied for the second-biggest halftime lead in league history (also Green Bay vs. Tampa Bay on Oct. 2, 1983, 49-7). The NFL record is 45 points by New England vs. Tennessee (45-0) on Oct. 18, 2009.



PACKERS AT VIKINGS - WEEK 12

STAT OF THE WEEK

- ► Green Bay scored a total of 108 points in the last two games, scoring 55 against Chicago in Week 10 and 53 versus Philadelphia in Week 11.
- ►The Packers are only the second team in NFL history to score 53-plus points in back-to-back games, joining the Los Angeles Rams (1950).
- ►It marked the first time in franchise history that the Packers registered back-to-back 50-point games. It was the fifth time in NFL history that a team accomplished the feat.
- ► Green Bay is the only team to score at least 50 points twice this season.
- ▶ Dating back to the AFL-NFL merger of 1970, it was the eighth time a team scored 50 or more points multiple times in one regular season (Denver-three in 2013 / New England-two in 2012 / Seattle-two in 2012 / New England-two in 2007 / Cincinnati-two in 1989 / Dallas-two in 1980 / New England-two in 1979).
- ▶ Dating back to 2006, the Packers are tied for second in the league (Denver, Philadelphia) with three 50-plus point games during the regular season (New England, 7).

WHAT TO LOOK FOR

- ► A win would make McCarthy 90-48-1 during the regular season as the Packers' head coach. He would pass Hall of Fame coach Vince Lombardi (89) for the second most regular-season wins in franchise history (Curly Lambeau-209).
- ► With a win the Packers would extend a franchise record by clinching a winning record in the NFC North for the ninth straight season (3-1 so far this season).
- ► Green Bay has recorded at least four scoring drives in the first half of each of the last four games.
- ▶Below is the halftime score of each of the Packers' last two games:

Green Bay 42 Chicago 0 Green Bay 30 Philadelphia 6

▶ The Packers' defense is looking to hold the opposing starting quarter-back to a passer rating below 85.0 for the ninth game this season (PHI-Mark Sanchez, 80.3 / CHI-Jay Cutler, 68.8 / CAR-Cam Newton, 72.6 / MIA-Ryan Tannehill, 81.5 / MIN-Christian Ponder, 45.8 / CHI-Jay Cutler, 82.5 / DET-Matthew Stafford, 61.6 / NYJ-Geno Smith, 64.1).

OFFENSE

- ▶QB Aaron Rodgers needs one more three-touchdown/zero-interception game to tie NE QB Tom Brady (eight in 2007) for the most in NFL history in a single season.
- ► Rodgers has thrown for three or more touchdowns in six of the last seven games.
- ► Rodgers has recorded a passer rating of at least 120.0 in five of the last seven contests.
- ► Rodgers has thrown for 1,074 yards in the last three games.
- ►WR **Jordy Nelson** (5,588) passed Billy Howton (5,581) for ninth place in franchise history. He trails Max McGee (6,346) for eighth place.
- ► Nelson needs two receiving yards for his second straight 1,000-yard receiving season and his third in the last four years.
- ► Nelson has recorded at least nine receptions in four games this season. If Nelson registers one more game with at least nine receptions, it will be the most in a single season in franchise history.
- ► Nelson has three touchdown receptions of 65 yards or more this season, the most by a Packer since WR Antonio Freeman had four touchdown catches of 65-plus yards in 1998.
- ► Nelson has five touchdown receptions of 40-plus yards this season, no other receiver in the league has more than three in 2014.
- ►WR Randall Cobb has recorded at least one reception in 34 consecutive regular-season games.
- ► Cobb has caught at least one touchdown in eight of 10 games this

- season. He has 12 receiving touchdowns in his last 11 regular-season games, dating back to last season.
- ► Cobb is two touchdown receptions shy of becoming the 18th player in franchise history to reach 25 receiving touchdowns.
- ► Cobb is looking for his fifth game this season with at least 100 yards receiving, which would extend his career high (three-2012).
- ▶ Over the last three games, RB **Eddie Lacy** has 14 receptions for 236 yards (16.9 avg.) and two touchdowns. Although he has only played in three games in the last four weeks due to the bye, Lacy's 236 receiving yards lead all running backs from Weeks 8-11.
- ► Lacy has gone over 100 yards from scrimmage four times this season, including in each of the last three games. Green Bay is 3-1 when Lacy has 100 yards or more from scrimmage.
- ► Lacy averaged 6.9 yards per carry on 10 attempts last week, it was his second-highest average this season (8.1 vs. MIN, 13 att. for 105 yds.).
- ► Lacy has scored at least one touchdown in five of the last seven games. **DEFENSE**
- ►LB Julius Peppers has registered at least one sack in three of the last four games.
- ▶ Peppers returned his second interception for a touchdown this season last week, becoming the first linebacker in franchise history with two interception returns for touchdowns in a single season.
- ▶ Peppers the first player in NFL history with at least 100 career sacks and four interception returns for a touchdown.
- ►LB Clay Matthews has one sack in each of the last three games. It ties (2010) for the third-longest streak of his career during the regular season (2009, four / 2012-13, four).
- ► Last week Matthews (54.5) passed DE Aaron Kampman (54.0) for No. 4 on the team's career sacks list. Matthews needs one sack to pass LB Tim Harris (55.0) for No. 3 in franchise history (since 1982).
- ►CB Casey Hayward is looking to register an interception for the fourth time in the last six games.

SPECIAL TEAMS

- ▶DB **Micah Hyde** returned a punt 75 yards for a touchdown last week, the second of his career. He is tied for No. 3 in franchise history behind only WR Desmond Howard and CB Will Blackmon (three each).
- ► Cobb needs either a punt return for a touchdown or a kickoff return for a touchdown to take sole possession of second place in Packers history for combined returns for touchdowns (Travis Williams, six). Cobb, who has three returns for touchdowns, currently is tied with six other players.

2014 HONOR ROLL

QB Aaron Rodgers

NFC Offensive Player of the Week – Week 4 (at Chicago)

NFC Offensive Player of the Week – Week 7 (vs. Carolina)

NFC Offensive Player of the Week – Week 10 (vs. Chicago)

- -Ranks second in franchise history with 11 Player of the Week Awards (Brett Favre, 12).
- -Leads the league with the most Player of the Week Awards this season (3) and the most since 2010 (11).
- -Named Player of the Week for the fifth consecutive season.

FedEX Air Player of the Week - Week 10 (vs. Chicago)

LB Julius Peppers

NFC Defensive Player of the Week - Week 5 (vs. Minnesota)

- -Sixth career Player of the Week Award and first with Green Bay.
- -Second player to be named NFC Defensive Player of the Week with three different teams (CAR/CHI/GB), joining Pro Football Hall of Famer Chris Doleman (MIN/ATL/SF).

THE DOPE SHEET

THE DOPE ON THIS WEEK'S OPPONENT:

Packers at Vikings:

All-time regular season: 56-48-2

All-time, postseason:

All-time, at Minnesota: 26-26

Streaks: The Packers have won three of the last four at Minnesota.

Last meeting, at Minnesota, regular season:

Oct. 27, 2013, at Mall of America Field at HHH Metrodome; Packers won, 44-31

COACHES CAPSULES

Mike McCarthy: 95-53-1, .641, (incl. 6-5 postseason); 9th NFL season

Mike Zimmer: 4-6, .400; 1st NFL season

Head to Head: McCarthy 1-0

vs. Opponent: McCarthy 13-4-1 vs. Vikings; Zimmer 0-1 vs. Packers

MIKE McCarthy...Is in his ninth year as the Packers' 14th head coach.

- ▶ Joined Vince Lombardi and Mike Holmgren as the only coaches to guide the Packers to a Super Bowl title with a win over Pittsburgh in Super Bowl XLV.
- ► Led the Packers to their fifth consecutive playoff appearance last season, joining New England as the only two NFL teams to do so over that span. Has also led the team to six playoff appearances in the last seven years (2007, 2009-13).
- ► Has guided the Packers to top-10 finishes in scoring each of the past seven seasons (2007-13), joining the Patriots as the only other team to accomplish the feat.
- ► His .649 winning percentage during the regular season (89-48-1) ranks No. 3 among active NFL coaches (min. 50 games).
- ► Was named Packers head coach on Jan. 12, 2006, his first head-coaching job after 13 years as an NFL assistant.

MIKE ZIMMER...Is in his first year as the Vikings' ninth head coach.

- ► Spent 20 seasons as an assistant coach in the NFL, including the last 14 as a defensive coordinator for Cincinnati, Atlanta and Dallas.
- ► Has been a part of 11 playoff teams and seven teams that have won division titles.
- ► From 2008-13, he was the defensive coordinator for a Bengals defense that ranked in the top 10 four times. In the 18 years prior, Cincinnati had only cracked the top 10 once.
- ►Led top-10 defenses for Dallas in both a 4-3 and 3-4 scheme.
- ►Has had eight defensive players selected to the Pro Bowl a total of 23 times.
- ►Was the defensive backs coach for the Cowboys when they won Super Bowl XXX.

THE PACKERS-VIKINGS SERIES

- ► This marks the 109th overall meeting between the border rivals.
- ►The Packers own a 57-49-2 advantage over the Vikings (including playoffs) in the all-time series.
- ► Green Bay's five-game winning streak that was snapped in the 2012 finale was the longest by the club since a five-game streak against Minnesota from 2006-08. Prior to that, the longest streak for either team was Green Bay's five-game winning streak from 1983-85.
- ►The series began when the Vikings entered the league in 1961, and Vince Lombardi's Packers won nine of the first 10.
- ► Over the last 20 seasons (1994-2013), these teams have accounted for 15 NFC Central/North division championships.

NOTABLE CONNECTIONS

Packers DT Letroy Guion played for the Vikings from 2008-13 after originally being selected in the fifth round...Vikings WR Greg Jennings was drafted by Green Bay in the second round in 2006 and played for the Packers for seven seasons (2006-12)...Vikings WR Charles Johnson was drafted by the Packers in the seventh round (216th overall) in 2013 and spent the early part of last season on Green Bay's practice squad... Vikings special teams coordinator Mike Priefer's father, Chuck, was an assistant coach for the Packers from 1984-85...Packers Head Coach Mike McCarthy was the offensive coordinator, tight ends coach Jerry Fontenot played center and secondary-safeties coach Darren Perry played free safety for New Orleans while Vikings head of strength and conditioning Evan Marcus was the assistant strength and conditioning coach from 2000-02...In 2007. Packers secondary-cornerbacks coach Joe Whitt Jr. was the assistant defensive backs coach for Atlanta. Vikings head coach Mike Zimmer was the defensive coordinator and assistant defensive backs/quality control coach Jonathan Gannon was a defensive assistant/quality control coach...From 1991-93. Packers defensive quality control John Rushing played defensive back at Washington State while Zimmer was the defensive coordinator...Packers defensive coordinator Dom Capers and Vikings defensive coordinator George Edwards were on the Dolphins defensive coaching staff together in 2006-07...In 1991, Packers senior personnel executive Alonzo Highsmith played running back for the Cowboys while Vikings offensive coordinator Norv Turner worked in the same position...Highsmith played for Tampa Bay while Vikings wide receivers coach George Stewart coached special teams... Packers defensive line coach Mike Trgovac and Vikings offensive line coach Jeff Davidson coached on the staff together in Carolina...Trgovac coached the defensive line for Washington while Turner was the head coach and Vikings running backs coach Kirby Wilson worked in the same role in 2000...Packers running backs coach Sam Gash played fullback for New England while Davidson, Wilson and defensive line coach Andre Patterson were on the coaching staff in 1997...Gash coached running backs in Detroit while Vikings FB Jerome Felton was with the Lions... Packers QB Scott Tolzien spent training camp with San Diego in 2011 while Turner was the head coach...Packers assistant offensive line coach Steve Marshall was the offensive line coach for Cleveland in 2007-08 while Vikings assistant offensive line coach Hank Fraley played center for the Browns...Packers offensive coordinator Tom Clements (offensive coordinator, 2004-05), Gash (FB, 2003) and guarterbacks coach Alex Van Pelt (QB, 1995-2003, volunteer offensive quality control, 2005) were all with the Bills while Vikings defensive backs coach Jerry Gray was the defensive coordinator (2001-05)...Packers LB Julius Peppers was teammates with Vikings DE Corey Wootton in Chicago from 2010-13... In 2009, Peppers was teammates with Vikings CB Captain Munnerlyn in Carolina...Former college teammates include Packers LB Clay Matthews and LB Nick Perry and Vikings DE Everson Griffen, TE Rhett Ellison and T Matt Kalil (Southern California), Packers DE Datone Jones and Vikings LB Anthony Barr and P Jeff Locke (UCLA), Packers WR Jarrett Boykin and Vikings S Antone Exum Jr. (Virginia Tech), and Packers TE Andrew Quarless and Vikings LBs Gerald Hodges and Michael Mauti (Penn State)...Packers area scout Lee Gissendaner went to training camp with the Vikings in 1996 and spent parts of that season on Minnesota's practice squad...Green Bay director of research and development Mike Eavrs (similar capacity, 1985-99) previously worked for the Vikings, as did Packers VP of football administration/player finance Russ Ball (1999-2000).

LAST MEETING, REGULAR SEASON

Oct. 2, 2014, at Lambeau Field; Packers won, 42-10.

- ► Green Bay scored 42 unanswered points in the first three quarters.
- ►QB Aaron Rodgers threw for three touchdowns and a passer rating of 138.5 while RB Eddie Lacy ran for a season-high 105 yards and two touchdowns.
- ►LB Julius Peppers returned an interception 49 yards for a touch-



PACKERS AT VIKINGS - WEEK 12

A HISTORY OF SUCCESS

In Week 4, the Packers became the second NFL franchise to win 700 regular-season games.

► A look at the top regular-season win totals in league history:

<u>Team</u>	Regular-Season Wins
1. Chicago	734
2. Green Bay	705
3. N.Y. Giants	664
4. Pittsburgh	575
5. Washington	568

MAKING GAINS

Green Bay's offense has been one of the best at generating big plays. Over the past six games, the Packers have registered nine offensive plays of 40-plus yards and 30 plays of at least 20 yards.

► Green Bay has 12 pass plays of 40 or more yards on offense, the second most in the NFL this season:

Pass Plays of 40-Plus Yards
14
12
10
10
9
9
9
9

- ▶ QB **Aaron Rodgers** leads the league with 12 completions of 40 yards or more this year.
- ►The Packers' seven passing touchdowns of 40 or more yards are No. 1 in the league this season.
- ► Since the start of the 2013 regular season, the Packers are **ranked No. 3 in the league** in pass plays of 25-plus yards:

<u>Team</u>	Pass Plays of 25-Plus Yards
1. Denver	74
2. Philadelphia	72
3. Green Bay	63
4. Pittsburgh	61

► Green Bay is currently ranked No. 2 in the NFL in yards per play (6.15) this season. The Packers finished in the top 10 in yards per play in five of the first eight seasons under Head Coach **Mike McCarthy**:

<u>Season</u>	Yards Per Play/Ranking
2006	5.03 (19th)
2007	6.02 (2nd)
2008	5.55 (11th)
2009	5.82 (9th)
2010	5.73 (6th)
2011	6.56 (2nd)
2012	5.58 (14th)
2013	5.96 (4th)
2014	6.15 (2nd)

IN THE ZONE

So far this season the Packers have 41 red-zone drives, **tied for No. 4 in the NFL**. Green Bay has converted 36 of those into points, **No. 5 in the league**:

<u>Team</u>	Red-Zone Scores
1t. New England	39
1t. Seattle	39
2t. Indianapolis	37
2t. Miami	37
5. Green Bay	36

► The Packers' 207 overall points scored in the red zone are tied for No.2 in the NFL this season:

<u>Team</u>	Red-Zone Points
1. New England	220
2t. Green Bay	207
2t. Indianapolis	207
2t. Seattle	207
5. New Orleans	200

►The Packers have scored 25 touchdowns in the red zone, No. 1 in the NFC and No. 2 in the league:

<u>Team</u>	Red-Zone TDs
1. New England	26
2. Green Bay	25
3t. Denver	24
3t. Indianapolis	24
3t. New Orleans	24

►The Packers rank No. 1 in the NFC and No. 4 in the NFL in redzone passing touchdowns:

<u>Team</u>	Red-Zone Passing TDs
1. New England	19
2t. Denver	18
2t. Indianapolis	16
4. Green Bay	17
5t. Miami	16
5t. N.Y. Giants	16

► Green Bay WR **Randall Cobb** has recorded eight touchdown receptions in the red zone, the second most in the NFL. He is the only wide receiver in the top four:

<u>Player</u>	Red-Zone TD Receptions
1. Julius Thomas, DEN	9
2. Randall Cobb, GB	8
3t. Antonio Gates, SD	7
3t. Rob Gronkowski, NE	7

THE DOPE SHEET (1777)

PACKERS AT VIKINGS - WEEK 12

PROLIFIC PACKERS

Over the past five seasons, Green Bay has been one of the most productive offenses in the NFL.

► A glance at where the Packers rank in several offensive categories since 2010:

<u>Team</u>	Points Per Game
1. New England	31.8
2. Green Bay	28.8
3. New Orleans	27.9

<u>Team</u>	30-Point Games
1. New England	46
2. Denver	35
3. Green Bay	34
4. New Orleans	33

<u>Team</u>	40-Point Games
1. New England	16
2. Green Bay	14
3t. Denver	10
3t. New Orleans	10

<u>Team</u>	Total Touchdowns
1. New England	276
2. Green Bay	256
3. New Orleans	248

<u>Team</u>	Passing Touchdowns
1. New Orleans	180
2. Green Bay	175
3. Denver	167

<u>Team</u>	Net Yards Per Game
1. New Orleans	414.1
2. New England	398.2
3. Philadelphia	392.2
4. Denver	384.6
5. Green Bay	379.2

<u>Team</u>	Net Passing Yards/Game
1. New Orleans	306.8
2. Detroit	277.8
3. New England	274.7
4. Green Bay	270.8
5. Denver	265.9

► A look at Green Bay's regular-season record **since 2006** by point total:

Points Scored	GB Record Since 2006
30-plus	54-5 (.915)
21-29	26-17-1 (.602)
11-20	6-16 (.273)
10 or less	3-10 (.300)

NOT IN A GIVING MOOD

The Packers have turned the ball over eight times this season, tying for the fewest in the league. A look at Green Bay's giveaway totals each season since 2006 and where that ranked in the NFL:

<u>Season</u>	Giveaways/Ranking
2006	33 (26th)
2007	24 (t-7th)
2008	21 (t-8th)
2009	16 (1st)
2010	22 (10th)
2011	14 (2nd)
2012	16 (t-2nd)
2013	25 (t-15th)
2014	8 (t-1st)

▶ QB **Aaron Rodgers** has thrown only three interceptions, the fewest he has thrown through the first 10 games of a season as a starter. Green Bay's 101 turnovers since 2009 are **No. 2 in the NFL**:

<u>Team</u>	Total Giveaways Since 2009
1. New England	93
2. Green Bay	101
3. San Francisco	103
4. Atlanta	124
5. Baltimore	125

► The Packers are on pace for the fewest total giveaways in a single season in team history. The three best giveaway seasons in franchise history have come under Head Coach **Mike McCarthy's** direction:

Season	Total Giveaways
1. 2011	14
2t. 2009, 2012	16
4. 1972	19

► Green Bay has not turned the ball over in four games this season, **tied for fifth most in the NFL** this season. The Packers have registered 30 zero-turnover games since 2009, which ranks **No. 3 in the NFL** over that span:

<u>Team</u>	Zero-Turnover Games Since 2009
1. New England	36
2. San Francisco	32
3. Green Bay	30
4. Kansas City	27
5. Baltimore	26

► Green Bay is 64-19-1 (.768) in the regular season under McCarthy when it doesn't have a giveaway or turns it over just once. A look at the Packers' record by the number of giveaways they have in a game since 2006:

Giveaways In Game	GB Record Since 2006
None	34-5-1 (.863)
One	30-14 (.682)
Two	20-15 (.571)
Three-plus	5-14 (.263)





AT THE HELM

Having led Green Bay to the playoffs in five of his seven seasons as head coach, **Mike McCarthy** is joined by Vince Lombardi and Mike Holmgren as the only coaches to guide the Packers to a Super Bowl win with a victory over Pittsburgh in Super Bowl XLV.

- ► McCarthy joined Pittsburgh's Bill Cowher (2005) as the only Super Bowlwinning coaches to lead their respective teams to three road wins as the No. 6 seed in the postseason en route to a world title.
- ►Including playoffs, McCarthy has a 95-53-1 record since taking over as head coach in 2006, a .641 winning percentage that ranks No. 4 among current NFL head coaches (minimum 60 games):

Coach 1. Jim Harbaugh, SF	Winning Pct720 (47-18-1)
2. Bill Belichick, CLE/NE	.663 (226-115)
3. John Harbaugh, BAL	.647 (77-42)
4. Mike McCarthy, GB	.641 (95-53-1)
5. Sean Payton, NO	.629 (83-49)

►McCarthy coached in his 134th game in Week 13 at Detroit last season (including playoffs), moving him past Bart Starr for No. 2 in team history:

Coach	Overall Games
1. Curly Lambeau, 1921-49	339
2. Mike McCarthy, 2006-14	149
3. Bart Starr, 1975-83	133

► With a win at Minnesota in Week 8 last season, McCarthy moved ahead of Holmgren for the No. 3 spot in team history as far as overall victories:

Coach	Overall Wins
1. Curly Lambeau, 1921-49	212
2. Vince Lombardi, 1959-67	98
3. Mike McCarthy, 2006-14	95
4. Mike Holmgren, 1992-98	84
5. Mike Sherman, 2000-05	59

► McCarthy won his 75th career game (including playoffs) at Detroit in Week 11 of 2012, tying Kansas City's Andy Reid and New Orleans' Sean Payton for the fastest to 75 wins among active NFL head coaches. It is the third fastest in team history:

<u>Coach</u>	Games Needed For 75 Wins
1t. Mike McCarthy, GB	114
1t. Sean Payton, NO	114
1t. Andy Reid, PHI/KC	114
4. Tom Coughlin, JAX/NYG	140

<u>Coach</u>	Games Needed For 75 Wins
1. Vince Lombardi	102
2. Mike Holmgren	111
3. Mike McCarthy	114
4. Curly Lambeau	117

- ► McCarthy has guided the Packers to four seasons with 11-plus wins (2007, 2009, 2011-12). That is tied with Lombardi (1961-63, 1966) and Holmgren (1995-98) for the **most by a coach in franchise history**.
- ► Since McCarthy took over in 2006, the Packers rank No. 3 in the NFL in regular-season winning percentage:

<u>Team</u>	Winning Pct.
1. New England	.783 (108-30)
2. Indianapolis	.659 (91-47)
3. Green Bay	.649 (89-48-1)
4. Baltimore	.623 (86-52)
5. Pittsburgh	.619 (86-53)
6. San Diego	.616 (85-53)
7. New Orleans	.609 (84-54)

WINNING WAYS

With a win in Week 15 at Chicago in 2012, Green Bay posted its fourth straight 10-win season, tying a franchise record that was done three other times in club annals (1929-32, 1995-98, 2001-04).

► A victory vs. Tennessee in Week 16 brought the Packers' win total to 47 from 2009-12, which ranks second in franchise history:


<u>Seasons</u>	Regular-Season Wins
1. 1995-98	48
2. 2009-12	47
3. 1994-97	46

- ► Green Bay and New England were the only two teams in the league to win at least 10 regular-season games each season from 2009-12.
- ► A look at the top regular-season win totals in the league since 2009:

<u>Team</u>	Regular-Season Wins (Since 2009)
1. New England	69
2. Green Bay	62
3. New Orleans	59
4. Baltimore	57
5t. Pittsburgh	56
5t. San Francisco	56
7. Indianapolis	54
8. Denver	53

- ►The Packers are the only NFC team and one of two teams in the league (New England) to make the playoffs each of the past five seasons (2009-13).
- ► Including playoffs, the Packers have won 67 games since 2009, which ranks **No. 2 in the league** over that span:

<u>Team</u>	Total Wins (Since 2009)
1. New England	73
2. Green Bay	67
3t. New Orleans	64
3t. Baltimore	64
5. San Francisco	61



PACKERS AT VIKINGS - WEEK 12

DIFFERENTIAL MAKES A DIFFERENCE

Green Bay finished in the top 10 in the league in turnover differential in six consecutive seasons (2007-12), the only team in the NFL to accomplish that feat over that span. The Packers are plus-14 in turnover differential this season, the **best in the NFL**:

<u>Team</u> 1. Green Bay	Turnover Margin +14
2t. Arizona	+11
2t. New England	+11
4. San Francisco	+10
5t. Cleveland/Houston	+8

► A look at where Green Bay ranks in the category since 2009:

<u>Team</u>	Turnover Margin (Since 2009)
1. New England	plus-96
2. Green Bay	plus-76
3. San Francisco	plus-66

- ► Green Bay has won or come out even in the turnover battle in 49 of its last 60 regular-season games.
- ► Green Bay ranked **No. 2 in the league** in 2011 with a plus-24 turnover differential, trailing only San Francisco (plus-28). That mark was tied for No. 2 in franchise history. Two of the top five ratios have come under Head Coach **Mike McCarthy**:

<u>Season</u>	Turnover Margin
1. 1943	plus-26
2t. 1941	plus-24
2t. 1965	plus-24
2t. 2009	plus-24
2t. 2011	plus-24

▶ During McCarthy's tenure, the Packers have a 64-8-1 (.884) regularseason record when they come out ahead in the game in turnover ratio:

Turnover Margin minus-3 or worse minus-2 minus-1	GB Record Since 2006 0-2 (.000) 2-11 (.154) 7-15 (.318)
even	16-12 (.571)
plus-1	28-4-1 (.864)
plus-2	17-2 (.895)
plus-3 or better	19-2 (.905)

KEEPING THE CHAINS MOVING

The Packers have a 44.4 percent conversion rate on third down this season, which ${\bf ranks\ No.\ 6}$ in ${\bf the\ NFL}$:

<u>Team</u>	Third-Down Conversion Rate
1. New Orleans	51.6
2. Dallas	50.8
3. Kansas City	48.0
4. San Diego	46.0
5. Arizona	45.9
5. Green Bay	44.4
6. Chicago	44.1
7. New England	44.0

►The Packers have been among the best in the NFL on third-and-long (more than 6 yards to go), checking in at No. 2 in the NFL this season:

<u>Team</u>	Third-and-Long (>6 Yards)
1. New Orleans	41.9
2. Green Bay	41.8
3. Kansas City	40.7
4. Philadelphia	37.8
5. Dallas	36.2
6. San Diego	35.7

►The Packers are tied for No. 1 in the league in third-and-10+ conversions:

<u>Team</u>	Third-and-10-Plus Yards
1t. Green Bay	37.1
1t. New Orleans	37.1
3. San Diego	36.1
4. Philadelphia	34.8
5. Kansas City	34.4
6. Dallas	33.3

- ► From 2007-13, Green Bay's offense finished in the top 10 on third down, one of only two teams in the league to do so over that span (New Orleans).
- ►Two of the top four seasons in team history since the 1970 AFL-NFL merger have come under Head Coach Mike McCarthy:

<u>Season</u>	Third-Down Conversion Rate
1. 1995	49.1
2. 2011	48.1
3. 2004	47.3
4. 2009	47.0

RACKING UP TACKLES

Last season, LB **A.J. Hawk** moved into the No. 1 spot in franchise history for career tackles (since coaches began recording in 1975).

► Hawk led the team with 153 tackles (112 solo) in 2013. With 72 tackles this season, Hawk is second on the team and now has 1,097 tackles for his career:

<u>Player</u>	Career Tackles
1. A.J. Hawk, 2006-2014	1,097
2. John Anderson, 1978-89	1,020
3. Nick Barnett, 2003-10	1,014
4. Johnnie Gray, 1975-83	1,001
5. Mike Douglass, 1978-85	967

- ► Hawk has posted 100-plus tackles in four consecutive seasons (2010-13) and in seven of his eight years in the NFL (2006-08, 2010-13).
- ► Hawk registered a half-sack that forced a fourth-and-five in the Week 5 victory over the Vikings this season. He posted a career-high five sacks in 2013.



SACKING PACK

With **Dom Capers** as defensive coordinator (2009-14), the Packers have recorded 229 sacks, which **ranks No. 5 in the NFL** over that span.

<u>Team</u>	Sacks (2009-14)
1. Minnesota	244
2. Miami	238
Philadelphia	233
4. St. Louis	231
5. Green Bay	229

- ► Green Bay's 25 sacks on the season are only a partial representation to how much pressure they are putting on opposing quarterbacks. The Packers have registered at least nine quarterback hits in three games this season (Miami-nine / N.Y. Jets-12 / Minnesota-15).
- ► According to STATS LLC, Green Bay ranks No. 4 in the NFC and is tied for No. 10 in the NFL in hurries this season:

<u>Team</u>	Quarterback Hurries
1. Arizona	50
2. Philadelphia	49
3. New Orleans	48
4. Cleveland	46
5t. Houston	42
5t. Kansas City	42
5t. Miami	42
8t. Buffalo	40
8t. San Diego	40
10t. Green Bay	39
10t. Denver	39

SPREADING AROUND THE SACKS

Through the first 10 games of the season, six different Packers players have registered at least two sacks (LB Clay Matthews, DT Mike Daniels, LB Julius Peppers, LB/DE Mike Neal, LB Nick Perry and DT Letroy Guion. Green Bay is tied for No. 6 in the league for the most players to register at least two sacks this season:

<u>Team</u>	Players With Two Sacks
1. Tennessee	9
2. N.Y. Jets	8
3t. Detroit	7
3t. Indianapolis	7
3t. Jacksonville	7
6t. Green Bay	6
6t. Miami	6
6t. Minnesota	6
6t. Pittsburgh	6
6t. Washington	6
i e	

- ► Green Bay has multiple players from all three levels of the defense (defensive line, linebackers, defensive backs) with one or more sacks this season.
- ► Last season, the Packers had seven players record at least three sacks, which was **tied for No. 2 in the NFL**.

TAKE IT AWAY NOW

The Packers are No. 2 in the NFL with 22 takeaways this season:

- A fumble recovery by S Ha Ha Clinton-Dix on a muffed punt by Seahawks S Earl Thomas in Week 1
- An interception by CB **Tramon Williams** in Week 2
- Interceptions by Clinton-Dix and CB Davon House in Week 3
- A forced fumble and recovery by LB Julius Peppers on a sack of QB Matthew Stafford in Week 3
- Interceptions on consecutive possessions by LB Clay Matthews and CB Sam Shields at Chicago in Week 4
- Three consecutive possessions with a turnover in Week 5: interceptions returned for a touchdown by Peppers, interception by LB
 Jamari Lattimore (first of his career) and a forced fumble by S
 Morgan Burnett that was recovered by CB Casey Hayward (the first of his career)
- Two interceptions in three possessions in the first half at Miami in Week 6 (Hayward and Shields) and a forced fumble by Matthews that was recovered by Peppers on the final play of the game.
- In Week 7, Hayward recorded an interception for the second consecutive game, returning it 21 yards to the Carolina 49-yard line.
- DT Letroy Guion forced a fumble by Saints FB Erik Lorig that was recovered by Williams in Week 8.
- In Week 10, DB Micah Hyde recorded an interception in Bears' territory that set up a touchdown and Hayward returned an interception 82 yards for a touchdown. Peppers forced and recovered a fumble on a sack of Bears QB Jay Cutler at the Chicago 32-yard line that led to a touchdown.
- Against Philadelphia, Peppers returned an interception 52 yards for a touchdown and Hayward returned a fumble recovery 49 yards for a touchdown. Williams registered an interception and LB Nick Perry recovered a fumble.
- ► The Packers have converted 14 turnovers into touchdowns. Green Bay ranks No. 1 in the league for points off of takeaways this season:

<u>Team</u>	Points Off Of Takeaways
1. Green Bay	89
2. New England	81
3. Houston	75
4. Miami	74
5. Philadelphia	69

► The Packers **are tied for No. 3** in the NFL with 14 interceptions this season:

<u>Team</u>	Interceptions
1. San Francisco	16
2. Arizona	15
3t. Green Bay, Cleveland	14

- ► Green Bay ranks No. 1 in the NFL with 346 interception return yards this season (Detroit, 314). The Packers are tied for the league lead with three interceptions returned for touchdowns (Tampa Bay).
- ►The Packers have a **63-16 record** (.797) when they record **at least two takeaways** in a game under Head Coach **Mike McCarthy**. A look at the Packers' record by the number of takeaways since 2006:

Takeaways In Game	GB Record Since 2006
None	3-15 (.167)
One	23-17-1 (.573)
Two	28-9 (.757)
Three-plus	35-7 (.833)

THE DOPE SHEET (1941)

PACKERS AT VIKINGS - WEEK 12

AMONG THE LEADERS

Once again, QB **Aaron Rodgers** has put together some masterful performances this season. He has thrown for three-plus touchdowns seven times, has recorded a passer rating over 135.0 four times, and has totaled over 300 yards passing five times, including the second-highest singlegame total of his career with 418 yards in Week 8 at New Orleans.

- ► He has seven three touchdown/zero interception games this season, which is tied for second in NFL history with DEN QB Peyton Manning (2013) and trails only NE QB Tom Brady's eight (2007).
- ►In Week 10, he joined Raiders QB Daryle Lamonica (vs. BUF, Oct. 19, 1969) as the only players in NFL history to throw for six touchdowns in a first half
- ► This season he became the first quarterback in NFL history to throw for 18-plus touchdowns with one or fewer INTs in the first seven games of a season
- ► Rodgers is once again among the league leaders in several categories this season:

<u>Quarterback</u> 1. Aaron Rodgers, GB	Passer Rating 120.1
2. Tony Romo, DAL	107.2
3. Peyton Manning, DEN	107.1
4. Ben Roethlisberger, PIT	105.3

<u>Quarterback</u> 1. Peyton Manning, DEN	Passing Touchdowns
2t. Aaron Rodgers, GB	28
2t. Andrew Luck, IND 4. Tom Brady, NE	28 24

<u>Quarterback</u> 1. Aaron Rodgers, GB	TD/INT Ratio (min. 100 att.) 9.3
2. Tom Brady, NE	4.8
3. Ben Roethlisberger, PIT 4. Carson Palmer, ARI	4.0 3.7

► Rodgers is responsible for two of the four highest single-game passer ratings in the NFL this season. He is also the only player with three of the top 10 passer ratings this year (min. 20 att.):

Quarterback	Single-Gam	e Passer Rating
1. Peyton Manning, 10/19 v	s. SF	157.2
2. Matt Ryan, ATL, 9/18 vs.	TB	155.9
3. Aaron Rodgers, 10/19	vs. CAR	154.5
4. Aaron Rodgers, GB,	9/28 at CHI	151.2
5. Ben Roethlisberger, PIT,	10/26 vs. IND	150.6
6. Tom Brady, NE, 10/26 vs.	CHI	148.4
7. Joe Flacco, BAL, 10/12 at	TB	146.0
8. Aaron Rodgers, GB, 1	1/9 vs. CHI	145.8
9. Alex Smith, KC, 9/29 vs. I	ΝE	144.4
10. Peyton Manning, DEN, v	s. KC	143.9

► His 154.5 rating in a Week 7 win over Carolina was the second best of his career and ranks No. 3 in team history (min. 20 att.).

Quarterback	Single-Game Passer Rating
1. Aaron Rodgers, 10/25	5/09 at CLE 155.4
2. Brett Favre, 12/22/03 at 0.	AK 154.9
3. Aaron Rodgers, 10/19	vs. CAR 154.5

► Rodgers has recorded five games with a passer rating of 120.0 or more this season. It is tied for the most in the NFL this season:

<u>Player</u>	120-Plus Pa	asser Rating Gam	nes (2014)
1t. Aaron Ro	dgers, GB	5	
1t. Philip Rivers	s, SD	5	
3t. Peyton Man	ning, DEN	3	
3t. Ben Roethlis	sberger, PIT	3	
3t. Tony Romo,	DAL	3	

▶ Dating back to 1960, Rodgers owns the top three passing-touchdown totals among Packers' players in the first 10 games of a season (min. 100 pass att.):

<u>Player</u>	TD Passes In First 10 Games
1. Aaron Rodgers, 20	11 31
2. Aaron Rodgers	, 2014 28
3t. Aaron Rodgers, 20)12 27
3t. Brett Favre, 1996	27
5t. Brett Favre, 1995	22
5t. Lynn Dickey, 1983	22

► A look at where Rodgers ranks in several categories **since 2011** (min. 500 attempts):

<u>Quarterback</u> 1. Aaron Rodgers, GB	Passer Rating 114.1
2. Peyton Manning, IND/DEN	109.9
3. Drew Brees, NO	102.4

<u>Quarterback</u>	Touchdowns
1. Drew Brees, NO	147
2. Aaron Rodgers, GB	129
3t. Peyton Manning, IND/DEN	122
3t. Tom Brady, NE	122

<u>Quarterback</u>	Yards/Attempt
1. Aaron Rodgers, GB	8.58
2. Peyton Manning, IND/DEN	8.15
3. Drew Brees, NO	7.89

<u>Quarterback</u>	Completion Pct.
1. Peyton Manning, IND/DEN	68.1
2. Drew Brees, NO	67.9
3. Aaron Rodgers, GB	67.4

TD/INT Ratio	
5.61 (129/23)	
4.07 (122/30)	
3.39 (122/36)	

<u>Quarterback</u>	Yards/Completion
1. Colin Kaepernick, SF	12.86
2. Aaron Rodgers, GB	12.74
3. Cam Newton, CAR	12.71



A RATINGS SUCCESS

QB Aaron Rodgers has recorded a 100-plus passer rating six times this season. Since taking over as the starter in 2008 (97 starts), Rodgers is **No. 1 in the NFL** in 100-plus passer rating games (min. 15 attempts) over that span:

Quarterback	100-Rating Games (Since '08)
1. Aaron Rodgers, GB	57
2. Drew Brees, NO	56
3. Philip Rivers, SD	52

► A look at where Rodgers' ranks in the NFL since 2011 (min. 15 att.):

<u>Quarterback</u>	100-Rating Games
1t. Aaron Rodgers, GB	32
1t. Drew Brees, NO	32
3. Tom Brady, NE	30

► Rodgers is **No. 1 in the NFL** this season (min. 15 att.) with four games with a passer rating over 130.0:

<u>Quarterback</u>	130-Rating Games
1. Aaron Rodgers, GB	4
2. Tony Romo, DAL	3

- ► Rodgers is the only quarterback in the NFL to have two 150-plus rating games this season.
- ►Since 2011, Rodgers **leads the NFL** in games with a passer rating of at least 130.0 (min. 15 att.):

<u>Quarterback</u>	130-Rating Games
1. Aaron Rodgers, GB	15
2t. Drew Brees, NO	10
2t. Peyton Manning, DEN	10

PUTTING UP THE POINTS

QB **Aaron Rodgers** is tied for **No. 3 in the league** this season with 28 touchdown passes and **No. 1 in the NFL** with a touchdown percentage of 8.9.

► Rodgers has recorded at least three touchdown passes in seven games this season, tied for No. 1 in the NFL:

<u>Player</u>	Games With 3+ Passing TDs	
1t. Aaron Rodgers,	, GB 7	
1t. Peyton Manning, D	EN 7	
3. Andrew Luck, IND	6	
4. Philip Rivers, SD	5	

➤ Since becoming the starter in 2008, he has 42 games with at least three touchdown passes during the regular season, the **third most in the league** over that time span:

<u>Player</u>	Games	With	3+	Passing	TDs
1. Drew Brees, NO		4	15		
2. Peyton Manning, IND	/DEN	4	13		
3. Aaron Rodgers, GB		4	12		
4. Philip Rivers, SD		3	33		

COOL UNDER FIRE

According to STATS LLC, QB **Aaron Rodgers** has completed 57 of 86 passes (66.3%) for 824 yards, 13 touchdowns, one interception and a league-high passer rating of 132.0 against the blitz this season.

► A look at where Rodgers ranks against the blitz **this season** (min. 30 att.):

Quarterback 1. Aaron Rodgers, GB 2. Philip Rivers, SD 3. Tony Romo, DAL 4. Ben Roethlisberger, PIT	Passer Rating 132.0 123.5 119.2 118.1
Quarterback 1. Aaron Rodgers, GB 2t. Tony Romo, DAL 2t. Peyton Manning, DEN 2t. Andrew Luck, IND 2t. Philip Rivers, SD	Passing TDs 13 9 9 9 9
Quarterback 1. Aaron Rodgers, GB 2. Tony Romo, DAL 3. Philip Rivers, SD 4. Tom Brady, NE	TD Percentage 15.1 11.1 9.8 9.2

- ▶In 97 career starts, Rodgers has posted a 100-plus passer rating against the blitz 48 times (36-12 record in those games). That includes 27 games with a 125-plus rating, including a rating of 154.4 in Week 2, a 145.8 rating in Week 5, a 132.8 rating in Week 10 and a 125.1 rating in Week 11 this season.
- ►A glance at where some of Rodgers' numbers against the blitz rank among active quarterbacks **since 2008** (according to STATS LLC, min. 400 attempts):

Jattempts):	
Quarterback 1. Aaron Rodgers, GB 2. Tom Brady, NE 3. Drew Brees, NO	Passer Rating 111.0 105.0 102.5
Quarterback 1. Aaron Rodgers, GB 2. Peyton Manning, IND/DEN 3. Philip Rivers, SD	TD Percentage 8.1 6.6 6.5
Quarterback 1. Aaron Rodgers, GB 2. Philip Rivers, SD 3. Drew Brees, NO	Yards/Attempt 8.98 8.76 8.38
Quarterback 1. Philip Rivers, SD 2. Eli Manning, NYG 3. Aaron Rodgers, GB	25-Yard Passes 87 83 82
Quarterback 1. Tom Brady, NE 2. Aaron Rodgers, GB 3. Drew Brees, NO	TD/INT Ratio 7.22 3.79 3.56

THE DOPE SHEET (1941)

PACKERS AT VIKINGS - WEEK 12

CLIMBING FAST

QB Aaron Rodgers has continued to reach marks in record time.

► Rodgers played in his 100th regular-season game in Week 6 at Miami, guiding Green Bay to a last-second 27-24 win. Below is where Rodgers ranks among players in their first 100 games:

<u>Player</u>	Passing TDs/First 100 Games
1. Dan Marino, MIA	217
2. Aaron Rodgers, 0	GB 203
3. Brett Favre, ATL/GB	187
4. Peyton Manning, IND	178

<u>Player</u> Pas	sing Yards/First 100 Games
1. Dan Marino, MIA	27,064
2. Kurt Warner, STL/NYG/A	.RI 26,097
3. Peyton Manning, IND	26,008
4. Aaron Rodgers, GB	25,616

- ▶In Week 5 against Minnesota, Rodgers threw the 200th touchdown of his career during the regular season. According to the Elias Sports Bureau, Rodgers set an NFL record for the fewest interceptions at the time of his 200th career touchdown pass with 53. It topped New England QB Tom Brady's (88) record by 35 interceptions.
- ► Rodgers reached 200 career touchdown passes in his 99th career game, the second fastest in NFL history behind only Dolphins QB Dan Marino (89 games).

<u>Player</u>	# Games To 200 TD Passes
1. Dan Marino, MIA	89
2. Aaron Rodgers, GE	99
3. Peyton Manning, IND	106
4. Brett Favre, GB	107
5. Tom Brady, NE	116

- ► He posted his 3,000th career passing attempt in the Week 2 win over the Jets, becoming just the third player in franchise history to register 3,000 career passing attempts (Brett Favre, 8,754; Bart Starr, 3,149).
- ►At the time of his 3,000th career passing attempt, Rodgers had 53 career interceptions, an NFL record by a quarterback for the fewest INTs at the time of his 3,000th career attempt (Neil O'Donnell, 59 INTs).
- ►Also in Week 2, Rodgers (25,871) moved past Bart Starr (24,718) for No. 2 on the all-time franchise list for passing yards.
- ► According to the Elias Sports Bureau, Rodgers reached the 25,000-yard mark in the fewest attempts in NFL history:

<u>Player</u>	Pass Attempts To 25,000 Yards
1. Aaron Rodgers, 0	GB 3,065
2. Kurt Warner, STL/NY	G/AZ 3,076
3. Ben Roethlisberger, I	PIT 3,109

►He reached 25,000 yards in his 98th regular-season game, making Rodgers the fourth fastest to get to the mark in league history in terms of games.

TAKING HIS PLACE AMONG THE GAME'S BEST

Rodgers surpassed the 1,500-attempt plateau for his career in 2010, the benchmark to qualify for passer rating in the NFL record book.

► Rodgers has completed 2,154 of 3,268 passes (65.9 percent) in his career for 26,945 yards and 216 touchdowns with 55 interceptions for a 106.4 passer rating in the regular season, **No. 1 in NFL history**:

Quarterback	Career Passer Rating
1. Aaron Rodgers, GB	106.4
2. Peyton Manning, IND/DEN	97.7
3. Steve Young, TB/SF	96.8
4. Tony Romo, DAL	96.5
5. Philip Rivers, SD	96.4

- ► With his 104.9 passer rating last season, Rodgers became the **first quarterback in NFL history** to register five straight 100-plus passer rating seasons. 49ers QB Steve Young (1991-94) accomplished the feat in four consecutive seasons.
- With 4,295 passing yards in 2012, Rodgers brought his total in five seasons as a starter to 21,332. That ranked No. 1 in NFL history for the most passing yards by a QB in his first five seasons as a starter, topping the previous mark held by Peyton Manning (20,618, 1998-2002).
- ►In 97 career regular-season starts, Rodgers has eclipsed the century mark in passer rating 57 times and recorded 37 games of 300-plus yards. He has thrown for over 300 yards five times this season and recorded a passer rating over 100.0 six times.
- ►Where Rodgers ranks among active NFL quarterbacks since he took over as the starter in 2008 (min. 1,000 attempts):

or as the starter in 2000 (min. 1,000 attempts).		
Quarterback 1. Drew Brees, NO 2. Philip Rivers, SD 3. Peyton Manning, DEN 4. Aaron Rodgers, GB	Passing Yards 32,963 28,225 26,639 26,616	
Quarterback 1. Drew Brees, NO 2t. Aaron Rodgers, GB 2t. Peyton Manning, IND/DEN	Passing TDs 248 215 215	
Quarterback 1. Aaron Rodgers, GB 2. Peyton Manning, IND/DEN 3. Drew Brees, NO	Passer Rating 107.0 102.3 100.6	
Quarterback 1. Aaron Rodgers, GB 2. Philip Rivers, SD 3. Drew Brees, NO	<u>Yards/Attempt</u> 8.29 8.10 7.85	
Quarterback 1. Tom Brady, NE 2. Aaron Rodgers, GB 3. Alex Smith, KC	INT Percentage 1.6 1.7 2.0	
Quarterback 1. Drew Brees, NO 2. Aaron Rodgers, GB 3. Philip Rivers, SD	25-Yard Passes 249 230 219	
Quarterback 1. Cam Newton, CAR 2. Michael Vick, PHI/NYJ 3. Aaron Rodgers, GB	Rushing Yards 2,325 2,147 1,659	



TAKING CARE OF THE BALL

Since taking over as the starter in 2008, QB **Aaron Rodgers** has been one of the best in the league when it comes to limiting interceptions. He is **tied for No. 1 in the NFL** (ARI Carson Palmer, BUF Kyle Orton) this season with three interceptions (min. 200 att.).

► Rodgers' three interceptions this season are the fewest he has thrown in the first 10 games of a season since becoming the starter in 2008:

<u>Year</u>	INTs In First 10 Games
1. 2014	3
2t. 2013	4
2t. 2011	4

- ► Rodgers set NFL records by throwing 322 passes at home without an interception and 29 consecutive touchdown passes at home without an interception.
- ► Rodgers posted seven consecutive zero-interception games this season (Weeks 2-7), passing Bart Starr's franchise record of six (min. 15 attempts a game) set in 1964.
- ► Rodgers joined Patriots QB Tom Brady (2007) as the only players in NFL history to register four straight three-touchdown/zero-interception games in a single season (Weeks 4-7).
- ► Rodgers has thrown just 55 interceptions as a starter. His career INT percentage of 1.7 (55 INTs on 3,268 attempts) ranks No. 1 in NFL history (min. 1,500 attempts):

<u>Quarterback</u>	Career INT Pct.
1. Aaron Rodgers, GB	1.7
2. Tom Brady, NE	2.0
3. Neil O'Donnell, PIT/NYJ/CIN/TEN	2.1

▶ Rodgers also ranks **No. 1 in league annals** in career TD/INT ratio:

<u>Quarterback</u>	TD/INT Ratio
1. Aaron Rodgers, GB	3.93 (216/55)
2. Tom Brady, NE	2.76 (383/139)
3. Peyton Manning, IND/DEN	2.29 (521/228)

► Rodgers holds two of the three lowest interception-percentage marks (min. 200 attempts) in a season in team history:

Quarterback	Season INT Pct.
1t. Aaron Rodgers, 2011	1.20 (6 INTs, 502 att.)
1t. Bart Starr, 1966	1.20 (3 INTs, 251 att.)
3. Aaron Rodgers, 2009	1.29 (7 INTs, 541 att.)

▶Rodgers leads the NFL with 55 zero-INT games (min. 15 att.) since 2008:

Quarterback	Zero-INT Games
1. Aaron Rodgers, GB	55
2. Tom Brady, NE	52
3. Joe Flacco, BAL	49

▶Rodgers recorded 212 pass attempts without an interception this season (Weeks 1-8). It was the longest streak of his career and the second-longest streak in franchise history:

<u>Quarterback</u>	Cons. Att. W/O An INT
1. Bart Starr, 1964-65	294
2. Aaron Rodgers, 2014	212
3. Aaron Rodgers, 2010	181

HITTING HIS MARK

QB **Aaron Rodgers** completed at least 70 percent of his passes in four of the past seven games, including connecting on a career-best (min. 20 att.) 86.36 percent (19-22) of his throws in Week 7 vs. Carolina, which was also the third-highest single-game mark in franchise history.

► Rodgers ranks **No. 3 in NFL history** in career completion percentage (min. 1,500 attempts):

<u>Quarterback</u>	Career Completion Pct.
1. Drew Brees, SD/NO	66.12
2. Chad Pennington, NYJ/MIA	66.06
3. Aaron Rodgers, GB	65.91

► Rodgers holds the top three and four of the top five single-season marks in team annals:

Quarterback	Completion Pct.
1. Aaron Rodgers, 2011	68.33
2. Aaron Rodgers, 2012	67.21
3. Aaron Rodgers, 2013	66.55
4. Brett Favre, 2007	66.54
5. Aaron Rodgers, 2010	65.68

THIRD DOWN IS THE CHARM

QB **Aaron Rodgers** has recorded a passer rating of 100-plus on third downs in seven games this season:

- Week 2: passer rating of 134.0 6 of 9 85 yards one TD
- Week 3 passer rating of 100.6 3 of 7 39 yards and one TD
- Week 4: passer rating of 153.3 7 of 7 79 yards two TDs
- Week 5: passer rating of 120.8 3 of 5 35 yards one TD
- Week 6: passer rating of 104.0 6 of 11 69 yards one TD
- Week 10: passer rating of 153.3 5 of 7 108 yards three TDs
- Week 11: passer rating of 133.5 7 of 11 127 yards one TD
- ► So far this season, Rodgers has completed 47 of 77 passes for 732 yards, 11 touchdowns, one interception and a passer rating of 126.7 on third down, the highest in the NFL (min. 3.12 att/game):

<u>Quarterback</u> 1. Aaron Rodgers, GB	Passer Rating 126.7
2. Tony Romo, DAL	121.1
3. Andrew Luck, IND	119.8
4. Peyton Manning, DEN	119.8

► A glance at where Rodgers ranks on third down in several categories since 2009 (min. 250 attempts):

Quarterback 1. Aaron Rodgers, GB 2. Tom Brady, NE 3. Drew Brees, NO	Passer Rating 113.4 101.5 101.3
Quarterback 1. Tom Brady, NE 2. Aaron Rodgers, GB 3. Ben Roethlisberger, PIT	TD/INT Ratio 5.00 (60/12) 4.83 (58/12) 3.54 (46/13)
Quarterback 1. Aaron Rodgers, GB 2. Philip Rivers, SD 3. Colin Kaepernick, SF	<u>Yards/Attempt</u> 9.19 8.49 8.39

PACKERS AT VIKINGS - WEEK 12

LONG-DISTANCE DEDICATION

QB Aaron Rodgers connected with WR Jordy Nelson on a 73-yard touchdown in Week 10, giving him 16 touchdown passes of 70-plus yards in his career.

- ▶ Rodgers ranks No. 1 in NFL history with 16 70-yard TD passes (Brett Favre and Peyton Manning-15).
- ▶ With the 16 TD passes of 70-plus yards since 2008, Rodgers has six more than any NFL quarterback in the category over that span:

Quarterback 1. Aaron Rodgers, GB	70-Yard TDs (Since 2008) 16 10
 Eli Manning, NYG Drew Brees, NO 	8
3t. Matt Ryan, ATL 5. Tony Romo, DAL	8 7

- ▶ Rodgers is the **only quarterback in the league** to have at least one 70-yard TD pass each of the last seven seasons (2008-14).
- ►Since 2008, Rodgers leads the league with 23 touchdown passes of 60-plus yards (NYG-Eli Manning, 16).
- ▶ Dating back to 2008, Rodgers ranks No. 1 among NFL quarterbacks with 48 completions of at least 50 yards.

Quarterback	50-Yard Comp. (Since 2008)
1. Aaron Rodgers, GB	48
2t. Drew Brees, NO	41
2t. Tony Romo, DAL	41

GOOD COMBO

The Packers' top two receivers, Jordy Nelson and Randall Cobb, have both had strong individual seasons to form one of the best receiving tandems in the league this year.

- ▶ The two have combined to record 114 of the team's 216 receptions (52.8 percent) and tally 1,777 of the Packers' 2,808 receiving yards (63.3 percent).
- ▶ Of QB Aaron Rodgers' 28 touchdown passes this season, 19 have gone to Cobb or Nelson (67.9 percent). The 19 touchdown receptions are tied for the most by two players on the same team this season (Denver Broncos, WR Emmanuel Sanders / TE Julius Thomas). The Packers are the only team to have two players in the top five in receiving touchdowns this season (Cobb, second / Nelson, tied for third).
- ▶ The Packers are the only team in the NFL to have two wide recievers ranked in the top 20 in receptions (Nelson, seventh / Cobb, 19th).
- ► Green Bay is joined by the Broncos as the only teams with two wide receivers in the top 15 in receiving yards this year (Nelson, third / Cobb, 12th).
- ► In the Week 4 victory at Chicago, Nelson (10 rec. / 108 yds. / two TDs) and Cobb (seven rec. / 113 yds. / two TDs) became the first Packers teammates to each have at least 100 receiving yards and two touchdowns in the same game since December 21, 1969 (Carroll Dale and Boyd Dowler).
- ▶ They have combined for 27 receptions of 20-plus yards this season:
- ney have combined for 27 receptions of 20
 Nelson: 80-yard touchdown reception vs. NYJ

 Nelson: 73-yard touchdown reception vs. CHI

 Cobb: 70-yard touchdown reception at NO

 Nelson: 66-yard touchdown reception vs. MIN

 Nelson: 59-yard touchdown reception vs. CAR

 Nelson: 59-yard touchdown reception vs. CAR

 Cobb: 47-yard reception vs. CAR

 Cobb: 43-yard reception at CHI

 Nelson: 40-yard touchdown reception vs. CHI

 Cobb: 33-yard reception vs. CAR

 Nelson: 33-yard reception vs. CHI

 Cobb: 29-yard reception vs. CHI

 Cobb: 28-yard reception at MIA

 Nelson: 27-yard touchdown reception vs. PHI

 Cobb: 27-yard reception at NO

 Nelson: 23-yard reception at CHI

 - Nelson: 23-yard reception at CHI

- Nelson: 23-yard reception vs. NYJ
 Cobb: 23-yard reception at SEA
 Cobb: 22-yard reception vs. PHI
 Cobb: 22-yard reception vs. PHI
 Nelson: 22-yard receptions at MIA
 Cobb: 22-yard reception at CHI
 Cobb: 22-yard reception at CHI
 Cobb: 21-yard reception vs. CHI
 Cobb: 20-yard reception vs. PHI
 Cobb: 20-yard reception vs. MIN
 Cobb: 20-yard reception vs. MIN

HISTORIC START

So far this season, WRs Randall Cobb and Jordy Nelson have led the way for the Packers offense, putting up numbers of historical significance.

▶ Dating back to 1960, Cobb's 10 receiving touchdowns are the most by a Packers receiver in the first 10 games of a season, while Nelson's nine are tied for the second most:

Player Rec. 1	ΓDs In First 10 Games
1. Randall Cobb, 2014	10
2t. Jordy Nelson, 2014	9
2t. Jordy Nelson, 2011	9
2t. Robert Brooks, 1995	9

- ► Cobb set a career high with six consecutive games with a receiving touchdown (Games 4-9). It tied for the third-longest streak by a Packers' player, and the longest since Sterling Sharpe (six) in 1994.
- ► Nelson's 998 receiving yards this season are the most by a Packer through 10 games since WR Sterling Sharpe's 1,022 yards in 1992.
- ▶ Nelson has three touchdown receptions of 65-plus yards this season, the most by a Packer since Freeman had four in 1998.
- ► Nelson has registered at least nine receptions in four games this season:
 - Week 1 nine receptions for 83 yards
 - Week 2 nine receptions for 209 yards and one touchdown
 - Week 4 10 receptions for 108 yards and two touchdowns
- Week 6 nine receptions for 107 yards and one touchdown
- ► Green Bay is 3-1 this season when Nelson records at least nine recep-
- ►In franchise history, Nelson's four games with nine-plus receptions are tied for the most a player has registered in an entire regular season:

<u>Player</u>	Games With Nine-Plus Rec.
Jordy Nelson, 2014	4
Donald Driver, 2006	4
Donald Driver, 2004	4
Robert Brooks, 1995	4
Sterling Sharpe, 1994	4
Sterling Sharpe, 1992	4
Don Hutson, 1942	4

- ▶ Nelson has five 100-yard receiving games this season while Cobb has four. Dating back to 1960, they both rank in the top five for the most 100-yard games by a Packers player through the first 10 games of a season (Nelson, tied for first / Cobb tied for fourth).
- ► After setting a career high with 10 receptions in Soldier Field last season, Nelson matched it at Chicago in Week 4. He became the first player since Lions WR Calvin Johnson (Jan. 1, 2012 and Dec. 9, 2012, at Lambeau Field) to post 10-plus catches in back-to-back games at a visiting sta-
- ▶ In the Week 2 win over the Jets, Nelson finished with a career-high 209 yards receiving, which tied for the fourth most in a game in franchise history, and were the most by a Packer since Don Beebe registered 220 yards receiving vs. San Francisco on Oct. 14, 1996.



LEADING THE WAY

WR **Jordy Nelson** is off to the best start of his career and has emerged as one of the top receivers in the NFL. He ranks in the top 10 of the NFL in both receiving yards and receptions this season:

<u>Player</u>	Receiving Yards
1. Antonio Brown, PIT	1,161
2. Demaryius Thomas, DEN	1,105
3. Jordy Nelson, GB	998
4. T.Y. Hilton, IND	961
5. Emmanuel Sanders, DEN	954

<u>Player</u>	Receptions
1. Antonio Brown, PIT	88
2. Demaryius Thomas, DEN	72
3. Golden Tate, DET	68
4t. Julio Jones, ATL	67
4t. Matt Forte, CHI	67
4t. Emmanuel Sanders, DEN	67
7. Jordy Nelson, GB	60

► Nelson is **No. 1 in the NFL** with four touchdown receptions of 50-plus yards this season:

<u>Player</u>	50-Yard TD Rec.
1t. Jordy Nelson, GB	4
2t. DeSean Jackson, WAS	3
2t. Jeremy Maclin, PHI	3
2t. Steve Smith Sr., BAL	3

▶ Dating back to 2010, Nelson leads the NFL with 13 touchdown receptions of 50 or more yards:

<u>Player</u>	50-Yard TD Rec. (Since 2010)
1. Jordy Nelson, GB	13
2. DeSean Jackson, PHI/W	/AS 10
3t. Victor Cruz, NYG	9
3t. Calvin Johnson, DET	9

▶ Nelson leads the league in receptions of 60 yards or more this season:

<u>Player</u>	60-Yard Catches
1. Jordy Nelson, GB	4
2t. DeSean Jackson, WAS	3
2t. Steve Smith Sr., BAL	3

► Since the start of the 2013 season, Nelson is tied for No. 1 in the league with 27 catches of 25-plus yards during the regular season:

Player 1t. Jordy Nelson, GB 1t. Demaryius Thomas, DEN 3. DeSean Jackson, PHI/WAS 4. Alshon Jeffery, CHI	25-Yard Catches 27 27 26 24
5. Antonio Brown, PIT	23

▶ Nelson ranks No. 3 in the NFL in 25-yard catches since 2011:

<u>Player</u>	25-Yard Catches
1t. Demaryius Thomas, DEN	52
1t. Calvin Johnson, DET	52
3. Jordy Nelson, GB	49
4. DeSean Jackson, PHI/WAS	46

▶ Nelson is No. 4 in the NFL in TD catches since 2011:

<u>Player</u>	Receiving TDs
1. Jimmy Graham, NO	43
2. Dez Bryant, DAL	42
3. Rob Gronkowski, NE	41
4. Jordy Nelson, GB	39
5. Brandon Marshall, CHI	37

▶ Nelson is tied for **No. 3 in the NFL** in TD catches at home since 2011:

<u>Player</u>	Receiving TDs (Home)
1. Jimmy Graham, NO	26
2. Rob Gronkowski, NE	24
3t. Jordy Nelson, GB	23
3t. Dez Bryant, DAL	23
5. Demaryius Thomas, DEN	19

► Among players with 250-plus receptions, Nelson ranks No. 7 in team history with his average of 15.44 yards per catch:

<u>Player</u>	Receiving Avg.
1. Carroll Dale, 1965-72	19.72
2. Billy Howton, 1952-58	18.42
3. Max McGee, 1954, 57-67	18.39
4. James Lofton, 1978-86	18.22
5. Don Hutson, 1935-45	16.38
6. Boyd Dowler, 1959-69	15.44
7. Jordy Nelson, 2008-14	15.44
8. Antonio Freeman, 1995-2001, 03	15.43
9. Greg Jennings, 2006-12	15.38
10. James Jones, 2007-13	13.89

- ►In Week 2 of 2014 vs. the New York Jets, Nelson moved into a tie (WR Greg Jennings) for the **No. 1 spot in team history** for the most 80-yard TD catches with the fourth of his career.
- ► With four TD grabs of 80-plus yards during his career, Nelson is **tied for No. 1** among active NFL players:

<u>Player</u>	80-Yard TD Catches
1t. Jordy Nelson, GB	4
1t. Greg Jennings, GB/MIN	4
3t. Julio Jones, ATL	3
3t. DeSean Jackson, PHI/WAS	3
3t. Mike Wallace, PIT/MIA	3

THE DOPE SHEET (1941)

PACKERS AT VIKINGS - WEEK 12

USING THE BACKS

Over the course of the season, Green Bay has shown more commitment to getting the running backs involved.

- ►The Packers recorded over 25 carries and 100 yards five times since Oct. 2 (Weeks 5-8, 10-11), averaging at least 4 yards a carry in Weeks 7 (4.1), 8 (4.7), 10 (4.1) and 11 (4.4).
- ▶ Dating back to the 2013 regular season, Green Bay is 8-1 in the last nine games they ran the ball at least 25 times, including 5-0 this season. The Packers are 68-14-1 under Head Coach **Mike McCarthy** when running the ball 25-plus times.
- ► Green Bay's run game had a breakout performance in the victory over the Vikings in Week 5, recording 156 yards on 28 carries (5.6 avg.) with two touchdowns.
- ►The Packers ran the ball a season-high 34 times for 121 yards (3.6 avg.) in a Week 6 win at Miami.
- ►In a Week 7 victory over Carolina, RBs Eddie Lacy and James Starks each averaged over 5 yards a carry and both recorded a rushing touchdown.
- ►In Week 8 at New Orleans, Green Bay ran the ball for 89 yards on 19 attempts. The 4.7 average was the second highest in a single game this season for Green Bay.
- ► Green Bay has utilized the running-back position in the pass game over the last few games as well:
 - Lacy recorded 123 yards on eight receptions at New Orleans, the second most by a Green Bay running back since the 1970 AFL-NFL merger, trailing only Eddie Lee Ivery's 128 yards at Tampa Bay on Oct. 12, 1980.
 - He became the first Green Bay running back to post a 100-yard receiving game since Edgar Bennett (101 yards) on Dec. 18, 1994 (vs. Atlanta).
 - Lacy registered a 67-yard reception against the Saints and a 56-yard touchdown reception versus Chicago to become the first Packers' running back to record 55-yard receptions in consecutive games.
 - Lacy registered 32-yard touchdown reception in a Week 11 victory over Philadelphia.
 - Lacy was the first Packers back to record touchdown receptions in consecutive games since FB John Kuhn in 2010 (Dec. 19-26).
- ► Lacy's 182 yards from scrimmage in Week 8 at New Orleans were the most by a Green Bay running back since Najeh Davenport posted 186 vs. St. Louis on Nov. 29, 2004.
- ▶ The Packers recorded six runs of 10-plus yards in two games this season (Minnesota, Carolina), which is tied for the 11th most in a single game this season. Green Bay's 89 runs of 10-plus yards since the start of the 2013 regular season ranks No. 7 in the NFL.
- ▶In Week 5, Lacy rushed for 105 yards on 13 carries (8.1 avg.) and recorded his second career game with two rushing touchdowns (vs. Pittsburgh, Week 16 in 2013).
- ▶It was the fifth 100-yard rushing game of his career, his lowest attempt total in a 100-yard rushing game and his best per-carry average in a game (min. 10 att.). Lacy's five 100-yard rushing games since the start of 2013 are **tied for sixth in the NFL**.

RACKING UP POINTS

Including 2013, K **Mason Crosby** made 19 consecutive field goals in the regular season, until his final kick against the Bears was blocked in Week 4. He now owns the two longest consecutive field-goal streaks in franchise history (23 straight from 2010-11). The blocked field goal was Crosby's only miss this season (13-14).

▶ Dating back to the 2013 regular season, Crosby made at least one FG in 17 consecutive regular-season games before not getting an attempt in Week 3 at Detroit this year. It is the longest streak in team history.

<u>Player</u>	Consec. Games/FG
1. Mason Crosby, 2013-14	17
2. Ryan Longwell, 2004-05	15
3. Ryan Longwell, 1997-98	14

► Crosby connected on a 52-yard field goal in Week 10 extending his career franchise record for the most 50-yard FGs.

<u>Player</u>	50-Yard FGs
1. Mason Crosby, 2007-14	22
2. Chris Jacke, 1989-96	17
3. Ryan Longwell, 1997-2005	13

►After connecting on the longest field goal by a Packer player in Lambeau Field in Week 2 (55) this season, he has now kicked the six longest field goals in team annals:

<u>Player</u> <u>Lo</u>	ngest FG
1. Mason Crosby, at Min., 10/23/11	58
2t. Mason Crosby, at NYG, 11/17/13	57
2t. Mason Crosby, at Dal., 12/15/13	57
4t. Mason Crosby, at Phi., 9/12/10	56
4t. Mason Crosby, at Atl., 10/9/11	56
6. Mason Crosby, vs. NYJ, 9/14/14	55

► Crosby is one of just **three players in NFL history** to post threeplus 140-point seasons:

Player 1	40-Point Seasons
1. Stephen Gostkowski, 2008, 2011	-13 4
2t. Mason Crosby, 2007, 2011,	2013 3
2t. David Akers, 2008, 2010-11	3

► With 14 points against the Vikings in Week 8 last season, Crosby moved past WR Don Hutson for the No. 2 spot on the all-time franchise scoring list:

<u>Player</u>	Career Points
1. Ryan Longwell, 1997-2004	1,054
2. Mason Crosby, 2007-14	983
3. Don Hutson, 1935-45	823

PLAYING SMART

The Packers have been flagged 64 times this season, with 56 of those penalties being accepted:

<u>Team</u>	Penalties Accepted
1. Jacksonville	42
2. Kansas City	45
3. Miami	49
4. New Orleans	52
5. N.Y. Giants	54
6. Green Bay	56

► Green Bay is tied for the fourth fewest penalties in the league since 2010 (399).



CLAY FINDS HIS WAY TO THE QUARTERBACK

LB **Clay Matthews** leads the team with nine quarterback hits this season. His 4.5 sacks on the season to give him 54.5 sacks since entering the NFL in 2009, which **ranks No. 8 in the league** over that span:

<u>Player</u>	Sacks (Since 2009)
1. Jared Allen, MIN/CHI	73.5
2. DeMarcus Ware, DAL/DEN	72.5
3. Cameron Wake, MIA	60.0
4. Tamba Hali, KC	60.0
5t. Elvis Dumervil, DEN/BAL	57.5
5t. Robert Mathis, IND	57.5
7. Mario Williams, HOU/BUF	56.0
8. Clay Matthews, GB 54.5	
9t. Julius Peppers, CAR/CHI/0	GB 53.0
9t. Charles Johnson, CAR	53.0

► Matthews led the team with 7.5 sacks during the 2013 season. He ranked No. 5 in the NFL in 2012 with 13.0 sacks, despite missing four games due to injury:

<u>Player</u>	Sacks (2012)
1. J.J. Watt, HOU	20.5
2. Aldon Smith, SF	19.5
3. Von Miller, DEN	18.5
4. Cameron Wake, MIA	15.0
5. Clay Matthews, GB	13.0

- ► Matthews has finished in the top five in the league in sacks in two of the last four seasons (No. 4 in 2010 with 13.5 sacks).
- ► Matthews ranks No. 3 in team history in 10-sack seasons and is tied for No. 4 in two-sack games:

<u>Player</u>	10-Sack Seasons
1t. Reggie White, 1993, 1995, 1997-9	8 4
1t. Kabeer Gbaja-Biamila, 2001-04	4
3. Clay Matthews, 2009-10, 2012	2 3

<u>Player</u>	Two-Sack Games
1. Reggie White, 1993-98	16
2. Kabeer Gbaja-Biamila, 2000-08	15
3. Tim Harris, 1986-90	14
4t. Aaron Kampman, 2002-09	10
4t. Clay Matthews, 2009-14	10

► Matthews ranks No. 4 in team history with 54.5 career sacks (games played in parentheses):

<u>Player</u>	Career Sacks
1. Kabeer Gbaja-Biamila, 2000-08	74.5 (124)
2. Reggie White, 1993-98	68.5 (95)
3. Tim Harris, 1986-90	55.0 (76)
4. Clay Matthews, 2009-14	54.5 (79)
5. Aaron Kampman, 2002-09	54.0 (112)

HEADED NORTH

This past offseason the Packers signed LB **Julius Peppers**. The former Carolina Panther and Chicago Bear has shown throughout his career the ablity to do a little bit of everything on defense, and this year is no different.

- ▶ Peppers and Houston Texans DE J.J. Watt are the only players in the NFL this season to have at least one sack (five), a forced fumble (two), a fumble recovery (three), an interception (two) and a defensive touchdown (two).
- ▶ For the fifth time in his career, Peppers has recorded a sack, an interception, a forced fumble and a fumble recovery in a season (2004 / 2007 / 2009 / 2013 / 2014). Dating back to 2002 when he entered the league, that is **tied for the second-most seasons in the NFL** to record a stat in all four categories:

<u>Player</u>	Seasons with	Sack/INT/FF/FR
1. Charles Woodson, OA	K/GB	7
2t. Julius Peppers (C	AR/CHI/GB)	5
2t. Keith Bulluck (TEN)		5
2t. Michael Lewis (PHI/S	F)	5
2t. Ray Lewis (BAL)		5

- ▶In his first NFC North game for the Packers, Peppers forced a fumble that he recovered on a sack of Lions QB Matthew Stafford in Week 3. Against Chicago in Week 10, he did the same thing to QB Jay Cutler.
- ▶ Peppers has 2.5 sacks in four division games this season. Since joining the NFC North in 2010, Peppers has **the fifth-most sacks** against division opponents:

<u>Player</u>	Sacks vs. Own Division
1. Jared Allen (MIN/CHI)	26.0
2. J.J. Watt (HOU)	22.5
3. Robert Quinn (STL)	21.5
4. DeMarcus Ware (DAL/DEN)	20.0
5. Julius Peppers (CHI/GB	3) 19.0

▶Peppers is No. 4 among active players with 123.5 career sacks during the regular season:

<u>Player</u>	Career Sacks
1. John Abraham (NYJ/ATL/ARI)	133.5
2. Jared Allen (KC/MIN/CHI)	131.0
3. DeMarcus Ware (DAL/DEN)	126.0
4. Julius Peppers (CAR/CHI/GB)	123.5

- ► Peppers returned an interception 49 yards for a touchdown in the Week 5 win over Minnesota.
- ▶In Week 11 against the Eagles, Peppers recorded his 11th career interception, returning it 52 yards for touchdown to become the first player in NFL history with 100 career sacks and four interception returns for touchdowns. He also became the first linebacker in Packers' history to post two interception returns for touchdowns in the same season.
- ► He is the only player in NFL history to register at least 10 interceptions and 100.0 sacks (since 1982):

<u>Player</u> 1. Julius Peppers	Career INTs 11	Career Sacks 123.5
2. Lawrence Taylor	9	132.5
3t. Richard Dent	8	137.5
3t. Chris Doleman	8	150.5
3t. Rickey Jackson	8	128.0
3t. Jason Taylor	8	139.5

PACKERS AT VIKINGS - WEEK 12

CONTINUAL IMPACT

In his young career, DT **Mike Daniels** has seen his playing time steadily increase as well as his production. After playing in 14 games as a rookie in 2012, he played in all 16 last season and has started all 10 this season. He is tied for the lead (DT Letroy Guion) on Green Bay's defensive line with 2.5 sacks and is tied for second on the team with nine guarterback hits.

▶Daniels is second on the Packers with nine sacks since the start of the 2013 season (LB Clay Matthews-12). His nine sacks are tied for No. 8 among NFL defensive tackles over that span, according to STATS LLC:

<u>Player</u>	Sacks 2013-14
1. Marcell Dareus, BUF	17.5
2. Gerald McCoy, TB	16.0
3. Jurrell Casey, TEN	14.5
4. Kyle Williams, BUF	13.0
5. Ndamukong Suh, DET	10.0
6t. Dontari Poe, KC	9.5
6t. Justin Smith, SF	9.5
8t. Mike Daniels, GB	9.0
8t. SenDerrick Marks, JAX	9.0

STIFLING SIGNAL-CALLERS

Since 2009, opposing quarterbacks have completed 1,845 of 3,170 passes (58.2 percent) for 20,951 yards and 143 touchdowns with 128 interceptions against the Packers. The 78.2 passer rating registered by opposing signal-callers over that span ranks No. 2 in the NFC and No. 3 in the NFL:

<u>Team</u>	Opp. Passer Rating (Since 2009)
1. Baltimore	78.0
2. San Francisco	78.2
3. Green Bay	78.2
4. N.Y. Jets	78.3

- ► Green Bay has held opposing starting quarterbacks to a passer rating of less than 80 in 44 of 90 games since 2009, including five of 10 this season. The Packers have a **41-3 mark (.932)** in those contests.
- ►The Packers rank No. 6 in the NFL this season in opponent passer rating:

<u>Team</u>	Opp. Passer Rating
1. Cleveland	74.1
2. San Francisco	74.3
3. Miami	77.9
4. Cincinnati	79.2
5. Arizona	79.9
6. Green Bay	80.2

► A look at the Packers' record by opponent passer rating since 2009:

Passer Rating	GB Record Since 2009
Less than 70	30-2 (.938)
70-79	10-1 (.909)
80-89	14-5 (.737)
90-99	1-5 (.167)
100-plus	7-14-1 (.341)

THE TAKEAWAY TANDEM

The Packers' secondary is led by veteran corners **Tramon Williams** and **Sam Shields**, both of whom have a knack for interceptions.

► Including playoffs, Williams is **tied for No. 1 in the NFL** among active players in interceptions and Shields is **No. 3** since 2010:

<u>Player</u>	<u>Interceptions</u>
1t. Tramon Williams, GB	21
1t. Richard Sherman, SEA	21
3. Sam Shields, GB	19

► Williams ranks **No. 3 in the NFL** in interception return yards among active players over the time period:

<u>Player</u>	INT Return Yards		
1. Brandon Browner, SEA/NE	338		
2. Charles Tillman, CHI	333		
3. Tramon Williams, GB 325			
4. Tashaun Gipson, CLE	324		
5. Antonio Cromartie, NYJ/ARI	318		

GOOD START

Third-year CB **Casey Hayward** has found a way to get his hands on the football in his young career. He leads the team with three interceptions this season, including one returned 82 yards for a touchdown in Week 10.

- ▶In Week 11, Hayward returned a fumble 49 yards for a touchdown against the Eagles. He became the first Green Bay defensive player to score a touchdown in back-to-back games since LB Keith McKenzie in 1999 (Weeks 13-14).
- ► Hayward, who also has two fumble recoveries, is tied for **No. 4 in the NFL** this season in total takeaways with five.
- ► Although he has only played in 29 games, and is only a little over halfway through his third season, Hayward's nine interceptions are tied for the sixth-most by a Packers' player in their first three NFL seasons, dating back to 1970:

<u>Player</u>	INTs In First	Three NFL	Seasons
1. Tim Lewis (1983-8	5)	16	
2. Ken Ellis (1970-72)	13	
3. Tom Flynn (1984-8	36)	11	
4t. Terrell Buckley (1	992-94)	10	
4t. Tramon Williar	ns (2007-09)	10	
6t. Casey Haywar	d (2012-14)	9	
6t. Mike McKenzie (1	999-2001)	9	
6t. Sam Shields (2	2010-12)	9	

► Hayward's six interceptions in 2012 led all NFL rookies and were tied for the second most by a Packers' rookie since 1970:

<u>Player</u>	INTs In Rookie Season
1. Tom Flynn (1984)	9
2t. Casey Hayward (2012	2) 6
2t. Mike McKenzie (1999)	6
4t. John Anderson (1978)	5
4t. Tim Lewis (1983)	5



ON THE ROAD AGAIN

Green Bay went 7-1 away from Lambeau Field in 2011, with the seven road wins setting a single-season franchise record.

- ►The Packers have been able to stay above the .500 mark on the road during Head Coach **Mike McCarthy's** tenure, a notable achievement in the National Football League.
- ► Since 2006, McCarthy's first season as the head coach in Green Bay, only 10 of 32 NFL teams have regular-season road records above .500.

<u>Team</u>	W-L Record	Pct.
1. New England	48-21-0	.696
2. Indianapolis	40-29-0	.580
3. Philadelphia	39-29-1	.572
4. Dallas	38-30-0	.559
5t. Green Bay	38-31-0	.551
5t. N.Y. Giants	38-31-0	.551
7. New Orleans	37-32-0	.536
8. San Diego	36-33-0	.522
9. Pittsburgh	36-34-0	.514
10. Denver	35-34-0	.507

306 AND COUNTING

Another packed house at Lambeau Field against the Eagles in Week 11 this season brought the stadium's consecutive-sellouts streak to 306 regular-season games (not including replacement games).

- ▶The league's longest-tenured stadium, Lambeau Field is hosting its 58th season of football in 2014. A total of 701,102 fans made their way through the turnstiles for the nine games (including playoffs) in 2013.
- ► Across American professional sports, only Boston's Fenway Park (1912) and Chicago's Wrigley Field (1914) have longer tenures.

THE LAMBEAU ADVANTAGE

The crown jewel of the National Football League, Lambeau Field has long been known as one of the tougher venues to play in, particularly during the harsh Wisconsin winter.

- ▶Re-establishing home-field advantage after a 4-4 mark in 2008 was one of the goals of 2009, and with the Packers finishing 6-2 at home, they accomplished that goal. Green Bay followed that up with a 7-1 mark at Lambeau Field in 2010, a perfect 8-0 record in 2011, the first undefeated home mark since 2002, and a 7-1 mark in 2012.
- ► Head Coach **Mike McCarthy** stated consistently upon his arrival in Green Bay that one of the team's goals would be to reclaim the mystique of playing at Lambeau Field. Mission accomplished. The team is 50-17-1 (.743) at home in the regular-season since 2006.
- ► Since Ron Wolf and Mike Holmgren began the revitalization of the franchise in 1992, Green Bay owns the best home record in the NFL. A look at the top regular-season home W-L records since the '92 season:

<u>Team</u> 1. Green Bay	W-L Record 138-42-1	<u>Pct.</u> .765
 Pittsburgh New England 	130-50-1 130-51-0	.721 .718
 Denver Baltimore (since '96) 	128-53-0 104-44-1	.707 .701

HOT AT HOME

The Packers' win over Dallas at Lambeau in Week 10 of 2009 was the first step to a 7-1 finish and a playoff berth for Green Bay.

Since that win, the Packers have been one of the best teams in the league at home:

<u>Team</u>	<u>W-L Record</u>	<u>Pct.</u>
1. New England	37-3-0	.925
2. Green Bay 3. Baltimore	35-5-1 34-7-0	.866

IN THE FREE-AGENCY ERA

Talk of unrestricted free agency in the early '90s led many to forecast tough times for the small-town Green Bay Packers.

- ► However, Green Bay has remained among the most successful teams since the advent of free agency in 1993. The Packers have won 10 or more games 13 times since '93 and captured 10 division crowns.
- ► A look at the most successful teams in the free-agency era:

Team 1. New England	W-L Since '93 230-116-0	<u>Pct.</u> .665	Playoff Berths
2. Green Bay	220-125-1	.637	16
3. Pittsburgh 4. Denver	216-130-1 207-139-0	.624 .598	13 11
5. Indianapolis	204-142-0	.590	15

IN THE LEAGUE RANKINGS, 2014







GREEN BAY (Team)		MINNESOTA (Team)	
Category NFC	<u>NFL</u>	<u>Category</u> <u>NFC</u>	<u>NFL</u>
Turnover Margin (+14) 1	1	Turnover Margin (+1) 7	13t
Points Scored (33.0) 1	1	Points Scored (18.1) 16	28
Points Allowed (22.5) 7	17	Points Allowed (22.0) 6	14
Total Offense (369.5) 5	9	Total Offense (309.1) 16	30
Rushing (102.2)8	18	Rushing (117.0)5	12
Passing (267.3) 5	8	Passing (192.1) 15	29
Total Defense (377.4) 12	25	Total Defense (340.5) 5	12
vs. Rush (139.2)15	29	vs. Rush (115.3)11	21
vs. Pass (238.2)6	13	vs. Pass (225.2)4	8
Third-Down Offense (44.4%) 4	7	Third-Down Offense (35.0%) . 15	28
Third-Down Defense (43.5%)11	24	Third-Down Defense (40.3%)5	14
Red-Zone Offense (61.0%)5	9	Red-Zone Offense (52.0%)10t	21t
Red-Zone Defense (45.7%)1	4	Red-Zone Defense (63.0%)12	26
GREEN BAY (Individual)		MINNESOTA (Individual)	
<u>Category</u> <u>NFC</u>	<u>NFL</u>	<u>Category</u> <u>NFC</u>	<u>NFL</u>
Passing: Rodgers (120.1)1	1	Passing: Bridgewater (75.0) 16	29
Rushing: Lacy (547) 10	17	Rushing: McKinnon (484) 11	18
Receptions: Nelson (60) 4	7	Receptions: Jennings (36) 29t	62t
Rec. Yds.: Nelson (998) 1	3	Rec. Yds.: Jennings (463)29t	58t
Interceptions: Hayward (3)3t	8t	Interceptions: Smith (4) 1t	3t
Sacks: Peppers (5.0)11t	22t	Sacks: Griffen (9.0)2	8t

THE DOPE SHEET (1941)

PACKERS AT VIKINGS - WEEK 12

2014 OPP0	DNENTS		. (2244)
	Record	NFL Ran Offense	
	at Seattle Seahawks(6-4)	11	3
	New York Jets(2-8)	26	7
	Detroit Lions(7-3)	21	1
	Chicago Bears(4-6)	13	19
	Minnesota Vikings(4-6)	30	12
	at Miami Dolphins(6-4)	16	2
	Carolina Panthers(3-7-1)	24	23
	at New Orleans Saints (4-6)	2	20
	Philadelphia Eagles(7-3)	4	26
	New England Patriots(8-2)	7t	16
	Atlanta Falcons(4-6)	10	32
	at Buffalo Bills(5-5)	25	6
	at Tampa Bay Buccaneers. (2-8)	28	27

A LOOK AT THE SCHEDULE

The Green Bay Packers' 94th NFL regular-season schedule is headlined by five prime-time games (subject to flexible scheduling).

- ► Green Bay's schedule includes five games against 2013 playoff teams, with three of those contests (Carolina, Philadelphia, New England) at Lambeau Field and two on the road (Seattle, New Orleans).
- ► The Packers have three prime-time contests at home (vs. Minnesota on Thursday night in Week 5, vs. Chicago on Sunday night in Week 10 and vs. Atlanta on *Monday Night Football* in Week 14) and two on the road (Thursday night at Seattle in Week 1 and Sunday night at New Orleans in Week 8).
- ► The Packers' bye arrives in Week 9 for the first time since 2004.
- ▶ It is the second time in franchise history (1922) that Green Bay opens with three of their first four games on the road.
- ► Two of Green Bay's first five games are played on Thursday night, with the next seven taking place on Sunday, one on the following Monday, and three more on Sunday to close out the regular season.
- ▶ For the second year in a row and just the third time in nine seasons under Head Coach **Mike McCarthy** (2010), the Packers opened the season on the road. For the third straight season Green Bay opened against an NFC West team after facing San Francisco each of the last two years.
- ▶ Dating back to 2001, the Packers have always played against an NFC team in Week 1. The last AFC team Green Bay faced in Week 1 was the New York Jets, who visited the Packers in Week 2 for the home opener.
- ► Following the home opener, the Packers went on the road to face two division opponents, Detroit and Chicago, before returning home to face Minnesota in a Thursday night divisional matchup. It was the sixth time in the last seven seasons they have faced off in primetime.
- ► The Packers traveled to Miami for the third time in 23 years and first time since 2006. The following week Green Bay hosted Carolina for teh first time since 2008.
- ► Before the bye week, the Packers traveled to New Orleans for a primetime matchup against the Saints.
- ► Following the bye week, the Packers returned to Sunday night to host the Bears, recording a win for the fifth time in the last six games at home.
- ▶ Philadelphia came to Lambeau for the second straight season. It was only the second time in the series that the two clubs have played at Green Bay in back-to-back seasons (1933-34).
- ► For the second consecutive season, Green Bay will play Minnesota in Week 12, traveling to face the Vikings in the first outdoor game (TCF Bank Stadium) between the two in Minnesota since they played at Metropolitan Stadium on Nov. 29, 1981.
- ► The last game in November brings New England to Lambeau Field for the first time since 2006 and only its third visit ever to the stadium (1979).
- ► December opens with a Monday night matchup at home versus Atlanta. It marks the 22nd straight season the Packers have appeared on *Monday Night Football*.
- ► The next two weeks include road games at Buffalo and Tampa Bay. It will be the Packers' first visit to Buffalo since 2006 and first trip to Tampa Bay in the month of December since 1999.
- ► Green Bay closes the regular season at Lambeau Field against Detroit for the fourth time under McCarthy (2007, 2008, 2011).

THE DOPE SHEET

STREAKS & MILESTONES - REGULAR SEASON

18 RANDALL COBB

- ▶ Dating back to 1960, his 10 receiving touchdowns are the most by a Packers receiver in the first 10 games of a season.
- ► Registered a touchdown reception in a career best six consecutive games (Games 4-9). It was the longest by a Packer since WR Sterling Sharpe (six) in 1994.
- ▶ In Week 4 at Chicago, joined WR **Jordy Nelson** as the first Packers teammates to each have at least 100 receiving yards and two touchdowns in the same game since December 21, 1969 (Carroll Dale and Boyd Dowler).
- ► Set a single-season franchise record with a league-high 2,342 combined net yards in 2012, topping the previous team mark of 2,250 yards by RB Ahman Green in 2003.
- ► With 954 receiving yards and 964 kickoff return yards in 2012, became the first person in NFL history to post 900-plus yards in each category in the same season.
- ► Has three kick return scores (two punts, one kickoff) in his career, which ties him for No. 2 in franchise history behind only RB Travis Williams' six return TDs (one punt, five kickoffs).

2 MASON CROSBY

- ► His 903 points from 2007-13 rank No. 1 in NFL history for the most points scored by a player in his first seven seasons, topping the mark of Indianapolis K Mike Vanderjagt (874, 1998-2004).
- ► Ranks No. 2 in team annals with 987 career points (Ryan Longwell, 1.054).
- ► Made six consecutive field goals from 50-plus yards earlier this season, a franchise record.
- ► Ranks No. 2 in team history for the most 100-point seasons with seven, trailing only Longwell (eight).
- ► Made 23 straight field goals from Week 13 of 2010 through Week 10 of 2011, the longest regular-season streak in franchise history.
- ► In 2011, set a franchise record with a 58-yard field goal in Week 7 at Minnesota, eclipsing the mark of 56 yards he held (Week 1 at Philadelphia, 2010; Week 5 at Atlanta, 2011).
- For his career, has hit 131 of 143 field goals (91.6 percent) from 39 yards and closer.
- ► Has made 46 of 64 field goals (71.9 percent) from 40-49 yards.
- ► Has hit 22 of 44 field goals (50.0 percent) from 50-plus yards.

50 A.J. HAWK

- ► Is tied for No. 1 in franchise history for the most seasons leading the team in tackles with five (2006, 2008, 2010, 2012-13), matching the mark of five by LB Nick Barnett (2003-05, 2007, 2009).
- ► Has either led the team or finished second in tackles in six of his seven seasons in Green Bay. Has posted 100-plus tackles in six of seven seasons.
- ► Has 1,097 career tackles, which ranks No. 1 in team history (since defensive stats began to be recorded by coaches in 1975). Moved past John Anderson (1,020, 1978-89) for the franchise record with eight tackles at Chicago in Week 17 last season.

27 EDDIE LACY

▶ Became first Green Bay running back to register receptions of 55 yards or more in consecutive games (2014: at NO and vs. CHI).

- ► His 123 receiving yards at New Orleans in Week 8 this season, were the second most by a Green Bay running back since the 1970 AFL-NFL merger, trailing only Eddie Lee Ivery's 128 yards at Tampa Bay on Oct. 12, 1980.
- ► Set franchise rookie records in 2013 for rushing yards (1,178), rushing TDs (11) and rushing attempts (284).
- ► Tied the team rookie mark for 100-yard rushing games with four last season.
- Named NFL Offensive Rookie of the Year by The Associated Press and was selected to the Pro Bowl as an injury replacement for Vikings RB Adrian Peterson.
- ▶ Recorded 20-plus carries 10 times during the 2013 regular season, all coming in the the last 13 games. The Packers were 7-2-1 in those games. Dating back to 1960, he tied Dorsey Levens (1997) for the second-most games of 20-plus carries by a Packers' player in one regular season (Ahman Green, 12 in 2003).

8 TIM MASTHAY

- ► Ranks No. 1 in franchise history (min. 150 punts) with a 44.5-yard gross punting average.
- ► Ranks No. 1 in team annals (since 1976) with 110 punts placed inside the 20-yard line in his career, passing Craig Hentrich (104) in the franchise record book.
- ► Set a single-season franchise record with his 45.6-yard gross average in 2011, surpassing Craig Hentrich's 45.0-yard mark in 1997.
- ► Tied Sean Landeta's single-season franchise record (1998) by placing 30 punts inside the 20-yard line in 2012.
- ► Holds the top four single-season marks for net punting average in franchise history (since 1976) with a 38.95 average in 2013, a 38.93 average in 2012, a 38.56 average in 2011 and a 37.65 average in 2010.

52 CLAY MATTHEWS

- ► Ranks No. 4 in team history with 54.5 career sacks.
- ► Ranks No. 8 in the NFL with 54.5 sacks since entering the league in 2009
- ▶Only player in franchise history to be named to the Pro Bowl each of his first four seasons in the league (2009-12).
- ▶Only player in team history to score a defensive TD in each of his first three seasons in the league (2009-11).
- ► His 17 sacks in his first 20 games were the most by an NFL player to start his career at the time, eclipsing the mark of 16.5 set by Leslie O'Neal (1986, 1988) and John Abraham (2000-01).
- ▶Is the first NFL player since sacks became an official stat in 1982 to post a double-digit sack total and a defensive TD in each of his first two seasons in the league.
- ▶ First player in franchise annals to post 10-plus sacks in each of his first two years in the NFL.
- ►His 29.5 sacks from 2009-11 were tied for No. 1 in team history with Tony Bennett for the most sacks by a Packer in his first three seasons in the league.
- ► Set a franchise rookie record with 10 sacks in 2009.



Two years after he co-founded the Packers with Curly Lambeau, George Calhoun began writing a piece called The Dope Sheet, which served as the official press release and game program from 1921-24.

STREAKS & MILESTONES - REGULAR SEASON

87 JORDY NELSON

- ► Nelson's 998 receiving yards this season are the most by a Packer through 10 games since WR Sterling Sharpe's 1,022 yards in 1992.
- ► His 22 TD grabs from 2011-12 were the most by a Packer over a twoyear span since WR Antonio Freeman posted 26 TDs from 1997-98.
- ► Caught 15 TD passes in 2011, joining WRs Sterling Sharpe (18 in 1994) and Don Hutson (17 in 1942) as the only players in franchise annals to catch 15-plus TD passes in a season.
- ► With four TD grabs of 80-plus yards during his career, Nelson is tied for the most in team history and No. 1 among active NFL players (Vikings WR Greg Jennings).
- ► Is the 11th player in franchise history to surpass 5,000 career receiving yards.

56 JULIUS PEPPERS

- ► Is the first player in NFL history with 100 career sacks and four interception returns for touchdowns.
- ▶ Became the first linebacker in Packers' history to post two interception returns for touchdowns in the same season.
- ▶Only player in NFL history with at least 10 interceptions and 100 sacks.
- ► Has been selected to eight Pro Bowls since entering the league in 2002, which ties him with Troy Polamalu and Ray Lewis for the third most among defensive players over that span (Ed Reed, 9 / Champ Bailey, 12).
- ► With eight double-digit sack seasons as a pro, is tied with Jared Allen for the most in the NFL since 2002.
- ► Named first-team All-Pro by *The Associated Press* three times and was selected to the NFL's All-Decade team for the 2000s.

12 AARON RODGERS

- ▶ Ranks No. 1 in NFL history with a 106.4 career passer rating.
- ▶Threw six touchdown passes in the first half against the Bears in Week 10 this season, tying Raiders QB Daryle Lamonica (vs. Buffalo, Oct. 19, 1969) for the NFL record for most touchdown passes in a half. It was the second time Rogers threw for a franchise-best six touchdowns in a game.
- ▶Posted six consecutive zero-interception games this season (Weeks 2-7), tying Bart Starr's franchise record (min. 15 attempts a game) set in 1964.
- ► Joined Patriots QB Tom Brady (2007) as the only players in NFL history to register four straight three-touchdown/zero-interception games in a single season (Weeks 4-7, 2014).
- ► When he hit the 200-TD mark for his career, he had thrown just 53 INTs to that point, the fewest in NFL history as he bested Tom Brady's mark of 88 INTs at the time of his 200th TD pass.
- ►This season he became the first NFL quarterback to throw for 18-plus touchdowns with one or fewer interceptions in the first seven games of a season.
- ► Ranks No. 2 in NFL history for the most touchdown passes in a player's first 100 games with 203 (MIA QB Dan Marino, 217).
- ►Set an NFL single-season record in 2011 with a 122.5 passer rating and set team marks for TD passes (45), passing yards (4,643), completion percentage (68.3), yards per attempt (9.25), TD/INT ratio (7.50) and 300-yard games (eight).
- ► Posted 21,332 passing yards from 2008-12, the most in NFL history by a guarterback in his first five seasons as a starter.

- ►Threw a TD pass in 35 straight regular-season games at Lambeau Field from 2008-12, a team record (previous mark was 25 by Brett Favre, 1992-96). It was the second-longest home streak in NFL history behind Dan Marino's 39-game streak from 1983-88.
- ► Tied a single-game franchise record with six TD passes at Houston in Week 6 of 2012, matching Matt Flynn's mark (Jan. 1, 2012, vs. Detroit).
- ►In 97 regular-season starts, has 37 career 300-yard games, 42 three-TD games and 55 zero-INT games (min. 15 attempts).
- ► Has posted a 100-plus passer rating 56 times. Set an NFL record for quarterbacks whose careers started since 1970 with 43 games with a 100-plus passer rating in his first 75 starts.
- ▶Posted a 100-plus passer rating in five straight seasons (2009-13), the only quarterback in league history to accomplish that feat.
- ►Is the only QB in team history with four 400-yard passing games, including a 480-yard effort vs. Washington in Week 2 last season that tied a franchise record. No one else has more than one 400-yard game.

2014 TEAM RANKINGS							
After		NF	L Offens	se	NF	L Defens	se
Week	. Opp.	Total	Rush	Pass	Total	Rush	Pass
1	at SEA	29	23	26	21	31	10
2	NYJ	24	26	13	19	31	6
3	at DET	28	27	21	20	30	6
4	at CHI	28	28	15	26	32	5
5	MIN	28	25	18	22	32	6
6	at MIA	26	24	20	19	32	5
7	CAR	25	22	20	19	31	6
8	at NO	19	24	12	22	32	9
9	(bye)	17	24	13	25	32	9
10	CHI	12	18	10	23	30	9t
11	PHI	9	18	8	25	29	13
12	at MIN						
13	NE						
14	ATL						
15	at BUF						
16	at TB						
17	DET						
Packers	s in 2013	3	7	6	25	25	24
Packers	in 2012	13	20	9	11	17	11
Packers	s in 2011	3	27	3	32	14	32
Packers	s in 2010	9	24	5	5	18	5
Packers	s in 2009	6	14	7	2	1	5
Packers	s in 2008	8	17	8	20	26	12
Packers	s in 2007	2	21	2	11	14	12
Packers	in 2006	9	23	8	12	13	17
Packers	s in 2005	18	30	7	7	23	1
Packers	in 2004	3	10	3	25	14	25
Packers	in 2003	4	3	16	17	10	23
Packers	in 2002	12	12	10	12	21	3
Packers	in 2001	6	21	3	12	16	15
Packers	in 2000	15	23	8	15	8	19
Packers	in 1999	9	21	7	19	22	18
Packers	in 1998	5	25	3	4	4	10
Packers	in 1997	4	12	3	7	20	8
	in 1996	5	11	5	1	4	1
	in 1995	7	26	3	14	7	21
	s in 1994	9	19	9	6	3	15
	in 1993	19	22	18	2	8	7
	s in 1992	15	21	9	23	16	23

THE DOPE SHEET

PACKERS STARTERS - OFFENSE

WR Jordy Nelson, 7th Year, Kansas State, D2a-08

- ► Ranks third in the league in receiving yards (998), seventh in receptions (60) and is tied for third in receiving touchdowns (nine) this season.
- Led the team in 2013 with a career-high 85 catches for a career-best 1,314 yards and eight TDs. Ranked No. 10 in the NFL last season in receiving yards.
- ► With 15 TD catches in 2011, became only the third player in franchise history to catch 15 or more TDs in a season, joining WRs Sterling Sharpe (18 in 1994) and Don Hutson (17 in 1942).
- ► Became the first player since the 1970 AFL-NFL merger to post three 80-yard TD grabs over an eight-game span in the regular season (Week 16, 2010-Week 6, 2011).

LT David Bakhtiari, 2nd Year, Colorado, D4a-13

- ▶ Has started every game at LT since the start of the 2013 regular season.
- ➤ Started all 16 games at left tackle last season, the only rookie in the NFL to do so in 2013 and the first Packer rookie to do so since the league went to a 16-game schedule in 1978.
- ▶ Became just the fourth Green Bay rookie to start at LT in the season opener since the 1970 AFL-NFL merger and the first since 1985.
- ► Earned second-team All-Pacific-12 honors from the conference's coaches each of his last two seasons (sophomore and junior) at Colorado.

LG Josh Sitton, 7th Year, Central Florida, D4b-08

- ► Has started 88 games since 2009, the most by an offensive player in a Green Bay uniform over that span.
- ► Was named to his first career Pro Bowl in 2012, becoming the first Green Bay guard to be selected since Marco Rivera in 2004.
- ► Was named 2010 Offensive Lineman of the Year by the NFL Alumni Association.
- ▶ According to STATS LLC, allowed only nine sacks in his first five seasons as a starter (2009-13).
- ► Was the only Packer on either side of the ball to not miss a snap from 2009-10.

C Corey Linsley, Rookie, Ohio State, D5a-14

- ► First rookie center to start for Green Bay in Week 1 since the merger.
- ► Was one of five team captains and was part of a line that helped the team set school records for points scored (637), yards per carry (6.8), touchdowns (87) and TD passes (38) in '13.
- ►The Ohio native was part of a Buckeye team that won 24 consecutive games from 2012-13.

RG T.J. Lang, 6th Year, Eastern Michigan, D4-09

- ► Has started games at four different positions on the line as a pro (27 at LG, 26 at RG, five at RT, two at LT). Played C in Week 10 last season.
- ► Has started 57 contests since 2011.
- ▶ Started games at both tackle spots in his first season (2009) and became the first Packers rookie to start consecutive games at left tackle since Chad Clifton in 2000.
- ► Began his college career as a defensive lineman, but converted to the offensive line as a sophomore and started 36 straight games (10 at RT, 26 at LT) over his final three years.

RT Bryan Bulaga, 5th Year, Iowa, D1-10

- ► Missed the second part of the 2012 season after suffering a hip injury vs. Arizona on Nov. 4 and missed all of the 2013 season after injuring his knee on Aug. 3. Has started all but one game this season.
- ► Started 37 games at RT in his first three seasons in the league.
- ► Started the final 12 games of 2010 and the entire postseason at right tackle after taking over for veteran Mark Tauscher (shoulder), the most regularseason starts by a Packers rookie tackle since Tauscher's 14 in 2000.
- ▶ Named to the *Pro Football Weekly*/PFWA All-Rookie team in 2010.
- ► Capped his rookie season by becoming the youngest player, according to STATS LLC, to ever start in the Super Bowl (21 years, 322 days).

TE Andrew Quarless, Fifth Year, Penn State, D5a-10

- ► With Green Bay trailing by four, hauled in the game-winning touchdown with three seconds left at Miami in Week 6.
- ► Has started each of the last seven games and has set a single-season career high with three touchdown receptions this season.
- ▶ Recorded at least one reception in nine of 10 games this season.
- ► In 2013, moved into the starting role in Week 8 following TE Jermichael Finley's season-ending neck injury.
- Set career highs in receptions (32), receiving yards (312), games started (10) and games played (16) in 2013.
- ▶ At the end of his career at Penn State, held school records for receptions by a tight end in a career (87) and single season (41 in 2009). Finished his career ranked second in school history for receiving yards by a tight end with 1,146.

WR Randall Cobb, 4th Year, Kentucky, D2-11

- ▶ Ranks second in the NFL with 10 touchdown receptions this season.
- ▶ Before suffering a knee injury in Week 6 last season, led the team in receptions with 29 and was No. 2 in receiving yards with 378.
- Set a franchise single-season record with a league-high 2,342 combined net yards in 2012, topping the previous team mark of 2,250 yards by RB Ahman Green in 2003.
- ► With 954 receiving yards and 964 kickoff return yards in 2012, he became the first player in NFL history to post 900-plus yards in each category in the same season.
- ► Led the team in receptions (80) and receiving yards (954) in 2012 and finished second on the squad in TD catches (eight).

QB Aaron Rodgers, 10th Year, California, D1-05

- ► His career passer rating of 106.4 ranks No. 1 in NFL history.
- ► Ranks No. 1 in the NFL this season in passer rating (120.1), touchdown percentage (8.9), touchdown/interception ratio (9.33), passing yards/attempt (8.78) and is tied for No. 2 in touchdown passes (28).
- ► Posted 21,332 passing yards from 2008-12, which ranks No. 1 in league history for the most passing yards by a QB in his first five seasons as a starter (previous record was Peyton Manning, 20,618, 1998-2002).
- ► In 97 regular-season starts (65-32 record), has posted 37 games with 300-plus passing yards, 55 without an interception and 57 with a 100-plus passer rating (min. 15 attempts).
- ▶ In 2011, set an NFL record with a 122.5 passer rating and set franchise marks for TD passes (45), passing yards (4,643), completion percentage (68.3), yards per attempt (9.25) and 300-yard games (eight) on his way to earning NFL Most Valuable Player honors from *The Associated Press*.

RB Eddie Lacy, 2nd Year, Alabama, D2-13

- ▶ Ranked No. 1 in the league among rookies and No. 8 among all players with 1,178 rushing yards last season, despite missing one full game and nearly all of another due to a concussion.
- ► Ranks No. 1 in franchise history for the most rushing yards by a rookie in a single season, No. 1 in attempts (284), and tied for No. 1 for most 100-yard rushing games with four (John Brockington, four in 1971).
- ▶ Became the first Green Bay rookie RB to be selected to the Pro Bowl since Brockington in 1971 and was named Rookie of the Year by PFWA.
- ► Finished third in the league with 11 TD runs, with 10 of those scores coming between Weeks 7-17, the most in the league over that span.

FB John Kuhn, 9th Year, Shippensburg, W-07 (Pit)

- ► Has played in 117 of 122 games (128 of 133 including playoffs) during his six-plus seasons in Green Bay, appearing in all 16 regular-season contests in four of those seasons.
- ➤ Selected to the Pro Bowl in 2011, becoming the first Green Bay fullback to be honored since William Henderson in 2004.
- Only player on the team to have a rushing and receiving touchdown each season from 2008-11, and was the first Packer to achieve that feat since RB Ahman Green (2001-04).
- ► Led the team with four rushing TDs in 2011 and led the running backs with six total TDs.

THE DOPE SHEET

PACKERS STARTERS - DEFENSE

LDE Datone Jones, 2nd Year, UCLA, D1-13

- Overcame an ankle injury during the preseason to play in all 16 games in 2013.
- ▶ Rotated at defensive end and as one of the interior rushers in the team's sub-defenses, recording 3.5 sacks.
- ▶ Blocked an extra point at Cincinnati in Week 3 last year.
- ► Was the first UCLA defensive lineman selected in the first round since DT Manu Tuiasosopo in 1979 (No. 18 overall, Seattle).

NT Letroy Guion, 7th Year, Florida State, FA-14

- ► Signed with Green Bay this past offseason after spending his first six NFL seasons with the Minnesota Vikings after being selected in the fifth round of the 2008 NFL Draft.
- ► Started all 28 games he appeared in for Minnesota over the past two seasons, recording 72 tackles (32 solo) and three sacks over that span.
- ► Was the only Viking to block a field goal in both 2011 and 2012.

RDE Mike Daniels, 3rd Year, Iowa, D4a-12

- ► Ranks second on the team with nine sacks since the start of the 2013 regular season (LB Clay Matthews-12).
- ▶ Played in all 16 games with one start last season and ranked No. 2 on the team with a career-high 6.5 sacks. Was tied for No. 6 in the NFL in sacks among defensive tackles.
- ► Returned a fumble 43 yards for a TD vs. Detroit in Week 14 of 2012, the longest fumble return for a TD by a rookie in franchise history.
- ► Starred as an interior pass rusher at lowa, posting a team-high 24.5 tackles for a loss and 13 sacks from 2010-11.

LOLB Clay Matthews, 6th Year, Southern California, D1b-09

- ► Ranks No. 8 in the NFL since entering the league in 2009 with 54.5 sacks. His sack total ranks No. 4 in team history (since 1982).
- ▶ Became the first Packer in team history to earn Pro Bowl recognition in each of his first four seasons in the NFL (2009-12).
- ▶ Is the only player in franchise history to score a defensive TD (interception or fumble return) in each of his first three seasons in the NFL (2009-11).
- ▶ Named first-team All-Pro by *The Associated Press* in 2010, the first Green Bay LB to earn that honor since Tim Harris in 1989. Finished second to Pittsburgh safety Troy Polamalu in the *AP's* Defensive Player of the Year voting.

BLB A.J. Hawk, 9th Year, Ohio State, D1-06

- ▶ Ranks No. 1 in franchise history (since 1975) with 1,097 tackles.
- ► His 71 tackles this season rank No. 2 on the team. Led the team with 153 tackles (112 solo) last season and was tied for No. 3 on the club with a career-high five sacks.
- ► Has either led the team or finished second in tackles in six of his seven seasons in Green Bay. Led the team with 142 tackles (105 solo) in 2012.
- ► Has appeared in 136 of a possible 138 regular-season games in his career, starting 133 of 136.
- ► Has posted 1,096 tackles (786 solo), 17.0 sacks, nine interceptions, 39 passes defensed, three forced fumbles and five fumble recoveries during his career.

MLB Sam Barrington, 2nd Year, South Florida, D7c-13

- ► Has provided depth at inside linebacker this season, starting two games and registering 23 tackles and one sack.
- Appeared in seven games as a rookie in 2013, seeing time exclusively on special teams.
- ► Sustained a season-ending hamstring injury vs. Chicago in Week 9 last year.
- Earned second-team All-Big East recognition as a senior in 2012 after posting a career-high 80 tackles (49 solo), including 6.5 tackles for loss, 3.5 sacks sacks, two forced fumbles and three passes defensed.

ROLB Julius Peppers, 13th Year, North Carolina, FA-14

- ► Signed with Green Bay during the offseason after playing the last four seasons for Chicago and the first eight of his career for Carolina after being selected as the No. 2 overall pick in 2002.
- ► First player in NFL history with 10 interceptions and at least 100 sacks.
- ► Has been selected to the Pro Bowl eight times (2004-06, 2008-12) and has been named first-team All-Pro by *The Associated Press* three times (2004, 2006, 2010). Was named to the NFL's All-Decade Team for the 2000s.
- ► Has played in 106 consecutive regular-season games.
- ► Ranks No. 3 in the league in sacks (123.5) and tied for No. 3 in forced fumbles (41) since entering the NFL in 2002. His sack total ranks No. 16 in NFL history (since 1982).
- ► Has blocked 13 kicks (12 field goals, one extra point) during his career.

LCB Tramon Williams, 8th Year, Louisiana Tech, FA-06

- ► Tied for No. 1 in the league in interceptions (21) and ranks No. 3 in the NFL in INT return yards (325) since 2010 (including playoffs).
- ► Started all 16 games last season and led the secondary with a career-high 91 tackles (68 solo) and a career-best 2.5 sacks. Added three interceptions, two fumble recoveries, two forced fumbles and 14 passes defensed.
- ▶ Despite suffering a shoulder injury in the 2011 season opener, went on to start 15 games that season and post career highs for tackles (65) and passes defensed (24). Also added four interceptions.
- ► With three interceptions during the 2010 playoffs, tied Joe Laws (1944) and Craig Newsome (1996) for the franchise single-postseason record.

RCB Sam Shields, 5th Year, Miami, FA-10

- ► Started all 14 games he appeared in last season and led the team with four INTs (tied career high) and a career-best 25 passes defensed.
- ► Was limited to 10 games with eight starts in 2012 due to injury, but registered 38 tackles (28 solo), three interceptions, 15 passes defensed (No. 3 on the team) and a sack.
- ► Made an impact in 2010 after making the team as a non-drafted rookie, earning the nickel CB job despite playing the position only one season in college.
- ► In Green Bay's NFC Championship win over Chicago in the 2010 season, became the first rookie in NFL history to record two INTs and a sack in a postseason contest.

SS Morgan Burnett, 5th Year, Georgia Tech, D3-10

- ▶ Leads the team with 74 tackles this season. Ranked No. 2 on the team with 106 tackles (77 solo) in 2013, despite missing the first three games due to injury. Recovered three fumbles, including one for a TD, and added nine passes defensed.
- ▶ Participated in all 1,088 plays for Green Bay's defense in 2012, one of only four non-offensive linemen in the NFL to appear in 100 percent of his team's snaps.
- ► Enjoyed his first full season as a pro in 2011, joining DT B.J. Raji as the only two Green Bay defensive players to start all 16 regular-season games.
- ► Started the first four games of the 2010 season at SS before sustaining a season-ending knee injury vs. Detroit in Week 4.

FS Micah Hyde, 2nd Year, Iowa, D5a-13

- ▶ Registered his first career interception this season (Week 10 vs. CHI).
- ► Appeared in all 16 games last season, playing in the most defensive plays (428) among the Packers' defensive rookies.
- ➤ Spent most of his rookie season as the dime or nickel cornerback, helping to fill in for CB Casey Hayward, who missed all but three games due to a hamstring injury.
- ▶ After returning a punt 75 yards for a touchdown in Week 11 this season, is tied for third in team history with two punt return touchdowns.

THE DOPE SHEET TYTT

		- mayor		-		NFL	Contract of the last	-
No	ALPHABETICAL ROSTER		Ht	Wt	Birthdate I			chool Hometown
17	Adams, Davante	WR	6-1	215	12/24/92	R	Fresno State	Palo Alto, Calif.
69	Bakhtiari, David	<u></u>	6-4	310	9/30/91	2	Colorado	San Mateo, Calif.
58	Barrington, Sam	<u>LB</u>	6-1	240	10/5/90	2	South Florida	Jacksonville, Fla.
86	Bostick, Brandon		6-3	250	5/3/89	2	Newberry	Florence, S.C.
93	Boyd, Josh	DT	6-3	310	8/3/89	2	Mississippi State	Philadelphia, Miss.
<u>11</u> 54	Boykin, Jarrett	WR	6-2 6-1	218 252	11/4/89 8/15/92	3	Virginia Tech	Matthews, N.C.
<u>54</u> 	Bulaga, Bryan	<u>LB</u>	6-5	<u>252</u> 314	3/21/89	<u>R</u> 5	Arizona State	Norco, Calif. Woodstock, III.
42	Burnett, Morgan	l	6-1	209	1/13/89	5	<u>Iowa</u> Georgia Tech	College Park, Ga.
24	Bush, Jarrett	CB	6-0	200	5/21/84	9	Utah State	Vacaville, Calif.
21	Clinton-Dix, Ha Ha	S	6-1	208	12/21/92	R	Alabama	Orlando, Fla.
18	Cobb, Randall	WR	5-10	192	8/22/90	4	Kentucky	Alcoa, Tenn.
2	Crosby, Mason	K	6-1	207	9/3/84	8	Colorado	Georgetown, Texas
76	Daniels, Mike	DT	6-0	305	5/5/89	3	Iowa	Blackwood, N.J.
91	Elliott, Jayrone		6-3	255	11/11/91	Ř	Toledo	Cleveland, Ohio
10	Flynn, Matt	QB	6-2	225	6/20/85	7	Louisiana State	Tyler, Texas
72	Gerhart, Garth	C	6-1	310	10/21/88	1	Arizona State	Norco, Calif.
61	Goode, Brett	LS	6-1	255	11/2/84	7	Arkansas	Fort Smith, Ark.
39	Goodson, Demetri	CB	5-11	197	6/11/89	R	Baylor	Spring, Texas
98	Guion, Letroy	DT	6-4	315	6/21/87	7	Florida State	Starke, Fla.
26	Harris, DuJuan	RB	5-8	203	9/3/88	2	Troy	Brooksville, Fla.
50	Hawk, A.J	LB	6-1	235	1/6/84	9	Ohio State	Centerville, Ohio
29	Hayward, Casey	CB	5-11	192	9/9/89	3	Vanderbilt	Perry, Ga.
31	House, Davon	CB	6-0	195	7/10/89	4	New Mexico State	Palmdale, Calif.
33	Hyde, Micah	DB	6-0	197	12/31/90	2	lowa	Fostoria, Ohio
83	Janis, Jeff	WR	6-3	219	6/24/91	R	Saginaw Valley State	Tawas City, Mich.
<u>59</u>	Jones, Brad	LB	6-3	242	4/1/86	6	Colorado	East Lansing, Mich.
95 30	Jones, Datone	DE	6-4 6-0	285 250	7/24/90	2	UCLA Shippensburg	Compton, Calif.
<u> 30</u> 27	Kuhn, John	FB RB	5-11	230	9/9/82 6/2/90	9	Alabama	York, Pa. Geismar, La.
70	Lang, T.J	G	6-4	318	9/20/87	6	Eastern Michigan	Birmingham, Mich.
57	Lattimore, Jamari	LB	6-2	229	10/6/88	4	Middle Tennessee Sta	ate Hialeah, Fla.
63	Linsley, Corey	C	6-3	301	7/27/91	R	Ohio State	Boardman, Ohio
8	Masthay, Tim	P	6-1	200	3/16/87	5	Kentucky	Murray, Ky.
52	Matthews, Clay	LB	6-3	255	5/14/86	6	Southern California	Agoura Hills, Calif.
96	Neal, Mike		6-3	285	6/26/87	5	Purdue	Merrillville, Ind.
87	Nelson, Jordy	WR	6-3	217	5/31/85	7	Kansas State	Riley, Kan.
64	Pennel, Mike	DT `	6-4	332	5/9/91	R	Colorado State-Puebl	
56	Peppers, Julius	LB	6-7	287	1/18/80	13	North Carolina	Bailey, N.C.
80	Perillo, Justin	TE	6-3	250	1/5/91	R	Maine	Wilmington, Del.
53	Perry, Nick	LB	6-3	265	4/12/90	3	Southern California	Detroit, Mich.
	Torry, relock		C 1	252	10/6/88	5	Penn State	Uniondale, N.Y.
81	Quarless, Andrew		6-4					
81 28	Quarless, Andrew	S	6-2	216	1/21/90	3	Vanderbilt	Linden, Ala.
81 28 97	Quarless, Andrew Richardson, Sean Robinson, Luther	S DT	6-2 6-3	301	1/21/90 2/24/91	3 R	Miami	Linden, Ala. Fort Pierce, Fla.
81 28 97 12	Quarless, Andrew Richardson, Sean Robinson, Luther Rodgers, Aaron.	S DT QB	6-2 6-3 6-2	301 225	1/21/90 2/24/91 12/2/83	3 R 10	Miami California	Linden, Ala. Fort Pierce, Fla. Chico, Calif.
81 28 97 12 89	Quarless, Andrew Richardson, Sean Robinson, Luther Rodgers, Aaron. Rodgers, Richard	S DT QB TE	6-2 6-3 6-2 6-4	301 225 257	1/21/90 2/24/91 12/2/83 1/22/92	3 R 10 R	Miami California California	Linden, Ala. Fort Pierce, Fla. Chico, Calif. Shrewsbury, Mass.
81 28 97 12 89 37	Quarless, Andrew Richardson, Sean Robinson, Luther Rodgers, Aaron. Rodgers, Richard Shields, Sam.	S DT QB TE CB	6-2 6-3 6-2 6-4 5-11	301 225 257 184	1/21/90 2/24/91 12/2/83 1/22/92 12/8/87	3 R 10 R 5	Miami California California Miami	Linden, Ala. Fort Pierce, Fla. Chico, Calif. Shrewsbury, Mass. Sarasota, Fla.
81 28 97 12 89 37 71	Quarless, Andrew Richardson, Sean Robinson, Luther Rodgers, Aaron. Rodgers, Richard Shields, Sam. Sitton, Josh.	S DT QB TE CB	6-2 6-3 6-2 6-4 5-11 6-3	301 225 257 184 318	1/21/90 2/24/91 12/2/83 1/22/92 12/8/87 6/16/86	3 R 10 R 5 7	Miami California California Miami Central Florida	Linden, Ala. Fort Pierce, Fla. Chico, Calif. Shrewsbury, Mass. Sarasota, Fla. Pensacola, Fla.
81 28 97 12 89 37 71 44	Quarless, Andrew Richardson, Sean Robinson, Luther Rodgers, Aaron. Rodgers, Richard Shields, Sam. Sitton, Josh. Starks, James	S DT QB TE CB G	6-2 6-3 6-2 6-4 5-11 6-3 6-2	301 225 257 184 318 218	1/21/90 2/24/91 12/2/83 1/22/92 12/8/87 6/16/86 2/25/86	3 R 10 R 5 7 5	Miami California California Miami Central Florida Buffalo	Linden, Ala. Fort Pierce, Fla. Chico, Calif. Shrewsbury, Mass. Sarasota, Fla. Pensacola, Fla. Niagara Falls, N.Y.
81 28 97 12 89 37 71 44 65	Quarless, Andrew Richardson, Sean Robinson, Luther Rodgers, Aaron. Rodgers, Richard Shields, Sam. Sitton, Josh. Starks, James Taylor, Lane	S DT QB TE G G RB	6-2 6-3 6-2 6-4 5-11 6-3 6-2 6-3	301 225 257 184 318 218 324	1/21/90 2/24/91 12/2/83 1/22/92 12/8/87 6/16/86 2/25/86 11/22/89	3 R 10 R 5 7 5 2	Miami California California Miami Central Florida Buffalo Oklahoma State	Linden, Ala. Fort Pierce, Fla. Chico, Calif. Shrewsbury, Mass. Sarasota, Fla. Pensacola, Fla. Niagara Falls, N.Y. Arlington, Texas
81 28 97 12 89 37 71 44 65 16	Quarless, Andrew Richardson, Sean Robinson, Luther Rodgers, Aaron, Rodgers, Richard Shields, Sam Sitton, Josh Starks, James Taylor, Lane Tolzien, Scott	S DT QB TE CB G RB G	6-2 6-3 6-2 6-4 5-11 6-3 6-2 6-3 6-2	301 225 257 184 318 218 324 213	1/21/90 2/24/91 12/2/83 1/22/92 12/8/87 6/16/86 2/25/86 11/22/89 9/4/87	3 R 10 R 5 7 5 2	Miami California California Miami Central Florida Buffalo Oklahoma State Wisconsin	Linden, Ala. Fort Pierce, Fla. Chico, Calif. Shrewsbury, Mass. Sarasota, Fla. Pensacola, Fla. Niagara Falls, N.Y. Arlington, Texas Palatine, Ill.
81 28 97 12 89 37 71 44 65 16	Quarless, Andrew Richardson, Sean Robinson, Luther Rodgers, Aaron, Rodgers, Richard Shields, Sam Sitton, Josh Starks, James Taylor, Lane Tolzien, Scott Tretter, JC	S DT QB TE G G G G QB C/G	6-2 6-3 6-2 6-4 5-11 6-3 6-2 6-3 6-2 6-4	301 225 257 184 318 218 324 213 307	1/21/90 2/24/91 12/2/83 1/22/92 12/8/87 6/16/86 2/25/86 11/22/89 9/4/87 2/12/91	3 R 10 R 5 7 5 2 4 2	Miami California California Miami Central Florida Buffalo Oklahoma State Wisconsin Cornell	Linden, Ala. Fort Pierce, Fla. Chico, Calif. Shrewsbury, Mass. Sarasota, Fla. Pensacola, Fla. Niagara Falls, N.Y. Arlington, Texas Palatine, Ill. Akron, N.Y.
81 28 97 12 89 37 71 44 65 16	Quarless, Andrew Richardson, Sean Robinson, Luther Rodgers, Aaron, Rodgers, Richard Shields, Sam Sitton, Josh Starks, James Taylor, Lane Tolzien, Scott	S DT QB TE CB G RB G	6-2 6-3 6-2 6-4 5-11 6-3 6-2 6-3 6-2	301 225 257 184 318 218 324 213	1/21/90 2/24/91 12/2/83 1/22/92 12/8/87 6/16/86 2/25/86 11/22/89 9/4/87	3 R 10 R 5 7 5 2	Miami California California Miami Central Florida Buffalo Oklahoma State Wisconsin	Linden, Ala. Fort Pierce, Fla. Chico, Calif. Shrewsbury, Mass. Sarasota, Fla. Pensacola, Fla. Niagara Falls, N.Y. Arlington, Texas Palatine, Ill.
81 28 97 12 89 37 71 44 65 16 73 38	Quarless, Andrew Richardson, Sean Robinson, Luther Rodgers, Aaron Rodgers, Richard Shields, Sam Sitton, Josh Starks, James Taylor, Lane Tolzien, Scott Tretter, JC Williams, Tramon	S DT QB TE G G G G QB C/G	6-2 6-3 6-2 6-4 5-11 6-3 6-2 6-3 6-2 6-4	301 225 257 184 318 218 324 213 307	1/21/90 2/24/91 12/2/83 1/22/92 12/8/87 6/16/86 2/25/86 11/22/89 9/4/87 2/12/91	3 R 10 R 5 7 5 2 4 2	Miami California California Miami Central Florida Buffalo Oklahoma State Wisconsin Cornell	Linden, Ala. Fort Pierce, Fla. Chico, Calif. Shrewsbury, Mass. Sarasota, Fla. Pensacola, Fla. Niagara Falls, N.Y. Arlington, Texas Palatine, Ill. Akron, N.Y.
81 28 97 12 89 37 71 44 65 16 73 38	Quarless, Andrew Richardson, Sean Robinson, Luther Rodgers, Aaron Rodgers, Richard Shields, Sam Sitton, Josh Starks, James Taylor, Lane Tolzien, Scott Tretter, JC Williams, Tramon	S DT QB TE G RB G QB QB C/G CB	6-2 6-3 6-2 6-4 5-11 6-3 6-2 6-3 6-2 6-4 5-11	301 225 257 184 318 218 324 213 307 191	1/21/90 2/24/91 12/2/83 1/22/92 12/8/87 6/16/86 2/25/86 11/22/89 9/4/87 2/12/91 3/16/83	3 R 10 R 5 7 5 2 4 2 8	Miami California California Miami Central Florida Buffalo Oklahoma State Wisconsin Cornell Louisiana Tech	Linden, Ala. Fort Pierce, Fla. Chico, Calif. Shrewsbury, Mass. Sarasota, Fla. Pensacola, Fla. Niagara Falls, N.Y. Arlington, Texas Palatine, Ill. Akron, N.Y. Napoleonville, La.
81 28 97 12 89 37 71 44 65 16 73 38	Quarless, Andrew Richardson, Sean Robinson, Luther Rodgers, Aaron Rodgers, Richard Shields, Sam Sitton, Josh Starks, James Taylor, Lane Tolzien, Scott Tretter, JC Williams, Tramon se Squad Banjo, Chris	S DT QB TE G RB G QB C/G CB	6-2 6-3 6-2 6-4 5-11 6-3 6-2 6-3 6-2 6-4	301 225 257 184 318 218 324 213 307 191	1/21/90 2/24/91 12/2/83 1/22/92 12/8/87 6/16/86 2/25/86 11/22/89 9/4/87 2/12/91 3/16/83	3 R 10 R 5 7 5 2 4 2	Miami California California Miami Central Florida Buffalo Oklahoma State Wisconsin Cornell Louisiana Tech	Linden, Ala. Fort Pierce, Fla. Chico, Calif. Shrewsbury, Mass. Sarasota, Fla. Pensacola, Fla. Niagara Falls, N.Y. Arlington, Texas Palatine, Ill. Akron, N.Y. Napoleonville, La. Sugar Land, Texas
81 28 97 12 89 37 71 44 65 16 73 38	Quarless, Andrew Richardson, Sean Robinson, Luther Rodgers, Aaron Rodgers, Richard Shields, Sam Sitton, Josh Starks, James Taylor, Lane Tolzien, Scott Tretter, JC Williams, Tramon Se Squad Banjo, Chris Gillett, Alex	S DT QB TE CB G RB G QB C/G CB	6-2 6-3 6-2 6-4 5-11 6-3 6-2 6-3 6-2 6-4 5-11	301 225 257 184 318 218 324 213 307 191	1/21/90 2/24/91 12/2/83 1/22/92 12/8/87 6/16/86 2/25/86 11/22/89 9/4/87 2/12/91 3/16/83	3 R 10 R 5 7 5 2 4 2 8	Miami California California Miami Central Florida Buffalo Oklahoma State Wisconsin Cornell Louisiana Tech	Linden, Ala. Fort Pierce, Fla. Chico, Calif. Shrewsbury, Mass. Sarasota, Fla. Pensacola, Fla. Niagara Falls, N.Y. Arlington, Texas Palatine, Ill. Akron, N.Y. Napoleonville, La. Sugar Land, Texas Fremont, Ohio
81 28 97 12 89 37 71 44 65 16 73 38 Practice 32 1	Quarless, Andrew Richardson, Sean Robinson, Luther Rodgers, Aaron Rodgers, Richard Shields, Sam Sitton, Josh Starks, James Taylor, Lane Tolzien, Scott Tretter, JC Williams, Tramon se Squad Banjo, Chris	S DT QB TE CB G RB G QB C/G CB	6-2 6-3 6-2 6-4 5-11 6-3 6-2 6-3 6-2 6-4 5-11	301 225 257 184 318 218 324 213 307 191	1/21/90 2/24/91 12/2/83 1/22/92 12/8/87 6/16/86 2/25/86 11/22/89 9/4/87 2/12/91 3/16/83	3 R 10 R 5 7 5 2 4 2 8	Miami California California Miami Central Florida Buffalo Oklahoma State Wisconsin Cornell Louisiana Tech SMU Eastern Michigan	Linden, Ala. Fort Pierce, Fla. Chico, Calif. Shrewsbury, Mass. Sarasota, Fla. Pensacola, Fla. Niagara Falls, N.Y. Arlington, Texas Palatine, Ill. Akron, N.Y. Napoleonville, La. Sugar Land, Texas
81 28 97 12 89 37 71 44 65 16 73 38 Practice 32 1 40	Quarless, Andrew Richardson, Sean Robinson, Luther Rodgers, Aaron Rodgers, Richard Shields, Sam Sitton, Josh Starks, James Taylor, Lane Tolzien, Scott Tretter, JC Williams, Tramon se Squad Banjo, Chris Gillett, Alex Glover-Wright, Tay	S DT QB TE G RB G QB C/G CB	6-2 6-3 6-2 6-4 5-11 6-3 6-2 6-3 6-2 6-4 5-11	301 225 257 184 318 218 324 213 307 191 207 214 175	1/21/90 2/24/91 12/2/83 1/22/92 12/8/87 6/16/86 2/25/86 11/22/89 9/4/87 2/12/91 3/16/83 2/26/90 5/17/91 6/28/92	3 R 10 R 5 7 5 2 4 2 8	Miami Galifornia California Miami Central Florida Buffalo Oklahoma State Wisconsin Cornell Louisiana Tech SMU Eastern Michigan Utah State Alabama Tennessee	Linden, Ala. Fort Pierce, Fla. Chico, Calif. Shrewsbury, Mass. Sarasota, Fla. Pensacola, Fla. Niagara Falls, N.Y. Arlington, Texas Palatine, Ill. Akron, N.Y. Napoleonville, La. Sugar Land, Texas Fremont, Ohio Smyrna, Ga. Norcross, Ga. Tyrone, Ga.
81 28 97 12 89 37 71 44 65 16 73 38 Practic 32 1 40 49 34 48	Quarless, Andrew Richardson, Sean Robinson, Luther Rodgers, Aaron Rodgers, Richard Shields, Sam Sitton, Josh Starks, James Taylor, Lane Tolzien, Scott Tretter, JC Williams, Tramon Se Squad Banjo, Chris Gillett, Alex Glover-Wright, Tay Hubbard, Adrian	S DT QB TE G G QB C/G C/G CB	6-2 6-3 6-2 6-4 5-11 6-3 6-2 6-3 6-2 6-4 5-11 5-10 6-1 6-0 6-6 5-11 6-1	301 225 257 184 318 218 324 213 307 191 207 214 175 257 220 227	1/21/90 2/24/91 12/2/83 1/22/92 12/8/87 6/16/86 2/25/86 11/22/89 9/4/87 2/12/91 3/16/83 2/26/90 5/17/91 6/28/92 2/27/92 3/28/92 5/6/91	3 R 10 R 5 7 5 2 4 2 8	Miami California California Miami Central Florida Buffalo Oklahoma State Wisconsin Cornell Louisiana Tech SMU Eastern Michigan Utah State Alabama	Linden, Ala. Fort Pierce, Fla. Chico, Calif. Shrewsbury, Mass. Sarasota, Fla. Pensacola, Fla. Niagara Falls, N.Y. Arlington, Texas Palatine, Ill. Akron, N.Y. Napoleonville, La. Sugar Land, Texas Fremont, Ohio Smyrna, Ga. Norcross, Ga.
81 28 97 12 89 37 71 44 65 16 73 38 Practice 1 40 49 34 48 60	Quarless, Andrew Richardson, Sean Robinson, Luther Rodgers, Aaron. Rodgers, Richard Shields, Sam Sitton, Josh Starks, James Taylor, Lane Tolzien, Scott Tretter, JC Williams, Tramon Se Squad Banjo, Chris Gillett, Alex Glover-Wright, Tay Hubbard, Adrian Neal, Rajion. Thomas, Joe Vujnovich, Jeremy	S DT QB TE G RB QB C/G CB CB CB CB	6-2 6-3 6-2 6-4 5-11 6-3 6-2 6-3 6-2 6-4 5-11 5-10 6-1 6-0 6-6 5-11 6-1 6-5	301 225 257 184 318 218 324 213 307 191 207 214 175 257 220 227 300	1/21/90 2/24/91 12/2/83 1/22/92 12/8/87 6/16/86 2/25/86 11/22/89 9/4/87 2/12/91 3/16/83 2/26/90 5/17/91 6/28/92 2/27/92 3/28/92 5/6/91 10/12/90	3 R 10 R 5 7 5 2 4 2 8	Miami Galifornia California Miami Central Florida Buffalo Oklahoma State Wisconsin Cornell Louisiana Tech SMU Eastern Michigan Utah State Alabama Tennessee South Carolina State Louisiana College	Linden, Ala. Fort Pierce, Fla. Chico, Calif. Shrewsbury, Mass. Sarasota, Fla. Pensacola, Fla. Niagara Falls, N.Y. Arlington, Texas Palatine, Ill. Akron, N.Y. Napoleonville, La. Sugar Land, Texas Fremont, Ohio Smyrna, Ga. Norcross, Ga. Tyrone, Ga. Blackville, S.C. Belle Chasse, La.
81 28 97 12 89 37 71 44 65 16 73 38 Practice 32 1 40 49 34 48 60 79	Quarless, Andrew Richardson, Sean Robinson, Luther Rodgers, Aaron. Rodgers, Richard Shields, Sam Sitton, Josh Starks, James Taylor, Lane Tolzien, Scott Tretter, JC Williams, Tramon Se Squad Banjo, Chris Gillett, Alex Glover-Wright, Tay Hubbard, Adrian Neal, Rajion Thomas, Joe Vujnovich, Jeremy Walker, Josh	S DT QB TE G RB QB C/G CB CB CB CB CB	6-2 6-3 6-2 6-4 5-11 6-3 6-2 6-3 6-2 6-4 5-11 5-10 6-1 6-0 6-6 5-11 6-1 6-5 6-5	301 225 257 184 318 218 324 213 307 191 207 214 175 257 220 227 300 328	1/21/90 2/24/91 12/2/83 1/22/92 12/8/87 6/16/86 2/25/86 11/22/89 9/4/87 2/12/91 3/16/83 2/26/90 5/17/91 6/28/92 2/27/92 3/28/92 5/6/91 10/12/90 6/2/91	3 R 10 R 5 7 5 2 4 2 8 8 2 1 R R R R	Miami Galifornia California Miami Central Florida Buffalo Oklahoma State Wisconsin Cornell Louisiana Tech SMU Eastern Michigan Utah State Alabama Tennessee South Carolina State Louisiana College Middle Tennessee Sta	Linden, Ala. Fort Pierce, Fla. Chico, Calif. Shrewsbury, Mass. Sarasota, Fla. Pensacola, Fla. Niagara Falls, N.Y. Arlington, Texas Palatine, Ill. Akron, N.Y. Napoleonville, La. Sugar Land, Texas Fremont, Ohio Smyrna, Ga. Norcross, Ga. Tyrone, Ga. Blackville, S.C. Belle Chasse, La. te Spring City, Tenn.
81 28 97 12 89 37 71 44 65 16 73 38 Practice 32 1 40 49 34 48 60 79 19	Quarless, Andrew Richardson, Sean Robinson, Luther Rodgers, Aaron. Rodgers, Richard Shields, Sam Sitton, Josh Starks, James Taylor, Lane Tolzien, Scott Tretter, JC Williams, Tramon Se Squad Banjo, Chris Gillett, Alex Glover-Wright, Tay Hubbard, Adrian Neal, Rajion Thomas, Joe Vujnovich, Jeremy Walker, Josh White, Myles	S DT QB TE G RB QB C/G CB CB CB CB	6-2 6-3 6-2 6-4 5-11 6-3 6-2 6-3 6-2 6-4 5-11 5-10 6-1 6-0 6-6 5-11 6-1 6-5	301 225 257 184 318 218 324 213 307 191 207 214 175 257 220 227 300	1/21/90 2/24/91 12/2/83 1/22/92 12/8/87 6/16/86 2/25/86 11/22/89 9/4/87 2/12/91 3/16/83 2/26/90 5/17/91 6/28/92 2/27/92 3/28/92 5/6/91 10/12/90	3 R 10 R 5 7 5 2 4 2 8	Miami Galifornia California Miami Central Florida Buffalo Oklahoma State Wisconsin Cornell Louisiana Tech SMU Eastern Michigan Utah State Alabama Tennessee South Carolina State Louisiana College	Linden, Ala. Fort Pierce, Fla. Chico, Calif. Shrewsbury, Mass. Sarasota, Fla. Pensacola, Fla. Niagara Falls, N.Y. Arlington, Texas Palatine, Ill. Akron, N.Y. Napoleonville, La. Sugar Land, Texas Fremont, Ohio Smyrna, Ga. Norcross, Ga. Tyrone, Ga. Blackville, S.C. Belle Chasse, La.
81 28 97 12 89 37 71 44 65 16 73 38 Practice 32 1 40 49 34 48 60 79 19 Injured	Quarless, Andrew Richardson, Sean Robinson, Luther Rodgers, Aaron. Rodgers, Richard Shields, Sam Sitton, Josh Starks, James Taylor, Lane Tolzien, Scott Tretter, JC Williams, Tramon e Squad Banjo, Chris Gillett, Alex Glover-Wright, Tay Hubbard, Adrian Neal, Rajion. Thomas, Joe Vujnovich, Jeremy Walker, Josh White, Myles Reserve	S DT QB TE G RB QB QB C/G CB WR CB WR LB LB LB	6-2 6-3 6-2 6-4 5-11 6-3 6-2 6-3 6-2 6-4 5-11 5-10 6-1 6-0 6-6 5-11 6-1 6-5 6-5 6-0	301 225 257 184 318 218 324 213 307 191 207 214 175 257 220 227 300 328 190	1/21/90 2/24/91 12/2/83 1/22/92 12/8/87 6/16/86 2/25/86 11/22/89 9/4/87 2/12/91 3/16/83 2/26/90 5/17/91 6/28/92 2/27/92 3/28/92 5/6/91 10/12/90 6/2/91 3/30/90	3 R 10 R 5 7 5 2 4 2 8 2 1 R R R R R R	Miami California California Miami Central Florida Buffalo Oklahoma State Wisconsin Cornell Louisiana Tech SMU Eastern Michigan Utah State Alabama Tennessee South Carolina State Louisiana College Middle Tennessee Sta	Linden, Ala. Fort Pierce, Fla. Chico, Calif. Shrewsbury, Mass. Sarasota, Fla. Pensacola, Fla. Niagara Falls, N.Y. Arlington, Texas Palatine, Ill. Akron, N.Y. Napoleonville, La. Sugar Land, Texas Fremont, Ohio Smyrna, Ga. Norcross, Ga. Tyrone, Ga. Blackville, S.C. Belle Chasse, La. te Spring City, Tenn. Livonia, Mich.
81 28 97 12 89 37 71 44 65 16 73 38 Practice 32 1 40 49 34 48 60 79 19 Injured	Quarless, Andrew Richardson, Sean Robinson, Luther Rodgers, Aaron. Rodgers, Richard Shields, Sam Sitton, Josh Starks, James Taylor, Lane Tolzien, Scott Tretter, JC Williams, Tramon e Squad Banjo, Chris Gillett, Alex Glover-Wright, Tay Hubbard, Adrian Neal, Rajion. Thomas, Joe Vujnovich, Jeremy Walker, Josh White, Myles Reserve Abbrederis, Jared	S DT QB TE G RB QB QB C/G CB CB LB LB LB LB LB LB	6-2 6-3 6-2 6-4 5-11 6-3 6-2 6-3 6-2 6-4 5-11 5-10 6-1 6-0 6-6 5-11 6-5 6-5 6-5 6-0	301 225 257 184 318 218 324 213 307 191 207 214 175 257 220 227 300 328 190 195	1/21/90 2/24/91 12/2/83 1/22/92 12/8/87 6/16/86 2/25/86 11/22/89 9/4/87 2/12/91 3/16/83 2/26/90 5/17/91 6/28/92 2/27/92 3/28/92 5/6/91 10/12/90 6/2/91 3/30/90	3 R 10 R 5 7 5 2 4 2 8 8 2 1 R R R R R R	Miami California California Miami Central Florida Buffalo Oklahoma State Wisconsin Cornell Louisiana Tech SMU Eastern Michigan Utah State Alabama Tennessee South Carolina State Louisiana College Middle Tennessee Sta Louisiana Tech Wisconsin	Linden, Ala. Fort Pierce, Fla. Chico, Calif. Shrewsbury, Mass. Sarasota, Fla. Pensacola, Fla. Niagara Falls, N.Y. Arlington, Texas Palatine, Ill. Akron, N.Y. Napoleonville, La. Sugar Land, Texas Fremont, Ohio Smyrna, Ga. Norcross, Ga. Tyrone, Ga. Blackville, S.C. Belle Chasse, La. te Spring City, Tenn. Livonia, Mich.
81 28 97 12 89 37 71 44 65 16 73 38 Practice 32 1 40 49 34 48 60 79 19 Injured 84 77	Quarless, Andrew Richardson, Sean Robinson, Luther Rodgers, Aaron Rodgers, Richard Shields, Sam Sitton, Josh Starks, James Taylor, Lane Tolzien, Scott Tretter, JC Williams, Tramon Se Squad Banjo, Chris Gillett, Alex Glover-Wright, Tay Hubbard, Adrian Neal, Rajion Thomas, Joe Vujnovich, Jeremy Walker, Josh White, Myles Reserve Abbrederis, Jared Adams, Aaron	S DT QB TE G RB QB C/G CB WR CB WR LB LB LB LB T	6-2 6-3 6-2 6-4 5-11 6-3 6-2 6-3 6-2 6-3 6-2 6-4 5-11 5-10 6-1 6-0 6-6 5-11 6-1 6-5 6-5 6-0	301 225 257 184 318 218 324 213 307 191 207 214 175 257 220 227 300 328 190 195 303	1/21/90 2/24/91 12/2/83 1/22/92 12/8/87 6/16/86 2/25/86 11/22/89 9/4/87 2/12/91 3/16/83 2/26/90 5/17/91 6/28/92 2/27/92 3/28/92 5/6/91 10/12/90 6/2/91 3/30/90 12/17/90 5/16/89	3 R 10 R 5 7 5 2 4 2 8 2 1 R R R R R R R	Miami California California Miami Central Florida Buffalo Oklahoma State Wisconsin Cornell Louisiana Tech SMU Eastern Michigan Utah State Alabama Tennessee South Carolina State Louisiana College Middle Tennessee Sta Louisiana Tech Wisconsin Eastern Kentucky	Linden, Ala. Fort Pierce, Fla. Chico, Calif. Shrewsbury, Mass. Sarasota, Fla. Pensacola, Fla. Niagara Falls, N.Y. Arlington, Texas Palatine, Ill. Akron, N.Y. Napoleonville, La. Sugar Land, Texas Fremont, Ohio Smyrna, Ga. Norcross, Ga. Tyrone, Ga. Blackville, S.C. Belle Chasse, La. te Spring City, Tenn. Livonia, Mich. Wautoma, Wis. Greenacres, Fla.
81 28 97 12 89 37 71 44 65 16 73 38 Practic 32 1 40 49 34 48 60 79 19 Injured 84 77 67	Quarless, Andrew Richardson, Sean Robinson, Luther Rodgers, Aaron Rodgers, Richard Shields, Sam Sitton, Josh Starks, James Taylor, Lane Tolzien, Scott Tretter, JC Williams, Tramon e Squad Banjo, Chris Gillett, Alex Glover-Wright, Tay Hubbard, Adrian Neal, Rajion Thomas, Joe Vujnovich, Jeremy Walker, Josh White, Myles Reserve Abbrederis, Jared Adams, Aaron Barclay, Don	S DT QB TE G RB G QB C/G CB WR WR B WR LB LB T G	6-2 6-3 6-2 6-4 5-11 6-3 6-2 6-3 6-2 6-4 5-11 5-10 6-1 6-0 6-6 5-11 6-5 6-5 6-0	301 225 257 184 318 218 324 213 307 191 207 214 175 257 220 227 300 328 190 195 303 305	1/21/90 2/24/91 12/2/83 1/22/92 12/8/87 6/16/86 2/25/86 11/22/89 9/4/87 2/12/91 3/16/83 2/26/90 5/17/91 6/28/92 2/27/92 3/28/92 5/6/91 10/12/90 6/2/91 3/30/90 12/17/90 5/16/89 4/18/89	3 R 10 R 5 7 5 2 4 2 8 8 2 1 R R R R R R R	Miami California California Miami Central Florida Buffalo Oklahoma State Wisconsin Cornell Louisiana Tech SMU Eastern Michigan Utah State Alabama Tennessee South Carolina State Louisiana College Middle Tennessee Sta Louisiana Tech Wisconsin Eastern Kentucky West Virginia	Linden, Ala. Fort Pierce, Fla. Chico, Calif. Shrewsbury, Mass. Sarasota, Fla. Pensacola, Fla. Niagara Falls, N.Y. Arlington, Texas Palatine, Ill. Akron, N.Y. Napoleonville, La. Sugar Land, Texas Fremont, Ohio Smyrna, Ga. Norcross, Ga. Tyrone, Ga. Blackville, S.C. Belle Chasse, La. te Spring City, Tenn. Livonia, Mich. Wautoma, Wis. Greenacres, Fla. Harmony, Pa.
81 28 97 12 89 37 71 44 65 16 73 38 Practice 32 1 40 49 34 48 60 79 19 Injured 84 77 67 13	Quarless, Andrew Richardson, Sean Robinson, Luther Rodgers, Aaron Rodgers, Richard Shields, Sam Sitton, Josh Starks, James Taylor, Lane Tolzien, Scott Tretter, JC Williams, Tramon ee Squad Banjo, Chris Gillett, Alex Glover-Wright, Tay Hubbard, Adrian Neal, Rajion Thomas, Joe Vujnovich, Jeremy Walker, Josh White, Myles IReserve Addams, Aaron Barclay, Don Dorsey, Kevin	S DT QB TE G RB G QB C/G CB WR WR WR WR T WR	6-2 6-3 6-2 6-4 5-11 6-3 6-2 6-3 6-2 6-4 5-11 5-10 6-1 6-0 6-6 5-11 6-5 6-5 6-6 6-1 6-5 6-4 6-1	301 225 257 184 318 218 324 213 307 191 207 214 175 257 220 227 300 328 190 195 303 305 207	1/21/90 2/24/91 12/2/83 1/22/92 12/8/87 6/16/86 2/25/86 11/22/89 9/4/87 2/12/91 3/16/83 2/26/90 5/17/91 6/28/92 2/27/92 3/28/92 5/6/91 10/12/90 6/2/91 3/30/90 12/17/90 5/16/89 4/18/89 2/23/90	3 R 10 R 5 7 5 2 4 2 8 8 2 1 R R R R R R R R	Miami California California Miami Central Florida Buffalo Oklahoma State Wisconsin Cornell Louisiana Tech SMU Eastern Michigan Utah State Alabama Tennessee South Carolina State Louisiana College Middle Tennessee Sta Louisiana Tech Wisconsin Eastern Kentucky West Virginia Maryland	Linden, Ala. Fort Pierce, Fla. Chico, Calif. Shrewsbury, Mass. Sarasota, Fla. Pensacola, Fla. Niagara Falls, N.Y. Arlington, Texas Palatine, Ill. Akron, N.Y. Napoleonville, La. Sugar Land, Texas Fremont, Ohio Smyrna, Ga. Norcross, Ga. Tyrone, Ga. Blackville, S.C. Belle Chasse, La. te Spring City, Tenn. Livonia, Mich. Wautoma, Wis. Greenacres, Fla. Harmony, Pa. Forestville, Md.
81 28 97 12 89 37 71 44 65 16 73 38 Practice 32 1 40 49 34 48 60 79 19 Injured 84 77 67 13 55	Quarless, Andrew Richardson, Sean Robinson, Luther Rodgers, Aaron Rodgers, Richard Shields, Sam Sitton, Josh Starks, James Taylor, Lane Tolzien, Scott Tretter, JC Williams, Tramon E Squad Banjo, Chris Gillett, Alex Glover-Wright, Tay Hubbard, Adrian Neal, Rajion Thomas, Joe Vujnovich, Jeremy Walker, Josh White, Myles IReserve Abbrederis, Jared Adams, Aaron Barclay, Don Dorsey, Kevin Mulumba, Andy.	S DT QB TE G RB G QB C/G CB WR WR LB T G WR T WR	6-2 6-3 6-2 6-4 5-11 6-3 6-2 6-3 6-2 6-4 5-11 5-10 6-1 6-0 6-6 5-11 6-5 6-5 6-5 6-6	301 225 257 184 318 218 324 213 307 191 207 214 175 257 220 227 300 328 190 195 303 305 207 260	1/21/90 2/24/91 12/2/83 1/22/92 12/8/87 6/16/86 2/25/86 11/22/89 9/4/87 2/12/91 3/16/83 2/26/90 5/17/91 6/28/92 2/27/92 3/28/92 5/6/91 10/12/90 6/2/91 3/30/90 12/17/90 5/16/89 4/18/89 2/23/90 1/31/90	3 R 10 R 5 7 5 2 4 2 8 2 1 R R R R R R R 2 2	Miami California California Miami Central Florida Buffalo Oklahoma State Wisconsin Cornell Louisiana Tech SMU Eastern Michigan Utah State Alabama Tennessee South Carolina State Louisiana College Middle Tennessee Sta Louisiana Tech Wisconsin Eastern Kentucky West Virginia Maryland Eastern Michigan	Linden, Ala. Fort Pierce, Fla. Chico, Calif. Shrewsbury, Mass. Sarasota, Fla. Pensacola, Fla. Niagara Falls, N.Y. Arlington, Texas Palatine, Ill. Akron, N.Y. Napoleonville, La. Sugar Land, Texas Fremont, Ohio Smyrna, Ga. Norcross, Ga. Tyrone, Ga. Blackville, S.C. Belle Chasse, La. te Spring City, Tenn. Livonia, Mich. Wautoma, Wis. Greenacres, Fla. Harmony, Pa. Forestville, Md. Montreal, Quebec
81 28 97 12 89 37 71 44 65 16 73 38 Practice 32 1 40 49 34 48 60 79 19 Injured 84 77 67 13 55 51	Quarless, Andrew Richardson, Sean Robinson, Luther Rodgers, Aaron Rodgers, Richard Shields, Sam Sitton, Josh Starks, James Taylor, Lane Tolzien, Scott Tretter, JC Williams, Tramon E Squad Banjo, Chris Gillett, Alex Glover-Wright, Tay Hubbard, Adrian Neal, Rajion Thomas, Joe Vujnovich, Jeremy Walker, Josh White, Myles Reserve Abbrederis, Jared Adams, Aaron Barclay, Don Dorsey, Kevin Mulumba, Andy, Palmer, Nate	S DT QB TE G RB QB C/G CB WR CB WR LB LB LB LB WR	6-2 6-3 6-2 6-4 5-11 6-3 6-2 6-3 6-2 6-4 5-11 5-10 6-1 6-0 6-6 5-11 6-5 6-5 6-0 6-1 6-5 6-4 6-1 6-3 6-2	301 225 257 184 318 218 324 213 307 191 207 214 175 257 220 227 300 328 190 195 303 305 207 260 248	1/21/90 2/24/91 12/2/83 1/22/92 12/8/87 6/16/86 2/25/86 11/22/89 9/4/87 2/12/91 3/16/83 2/26/90 5/17/91 6/28/92 2/27/92 3/28/92 5/6/91 10/12/90 6/2/91 3/30/90 12/17/90 5/16/89 4/18/89 2/23/90 1/31/90 9/23/89	3 R 10 R 5 7 5 2 4 2 8 2 1 R R R R R R 2 R	Miami California California Miami Central Florida Buffalo Oklahoma State Wisconsin Cornell Louisiana Tech SMU Eastern Michigan Utah State Alabama Tennessee South Carolina State Louisiana College Middle Tennessee Sta Louisiana Tech Wisconsin Eastern Kentucky West Virginia Maryland Eastern Michigan Illinois State	Linden, Ala. Fort Pierce, Fla. Chico, Calif. Shrewsbury, Mass. Sarasota, Fla. Pensacola, Fla. Niagara Falls, N.Y. Arlington, Texas Palatine, Ill. Akron, N.Y. Napoleonville, La. Sugar Land, Texas Fremont, Ohio Smyrna, Ga. Norcross, Ga. Tyrone, Ga. Blackville, S.C. Belle Chasse, La. te Spring City, Tenn. Livonia, Mich. Wautoma, Wis. Greenacres, Fla. Harmony, Pa. Forestville, Md. Montreal, Quebec Chicago, Ill.
81 28 97 12 89 37 71 44 65 16 73 38 Practice 32 1 40 49 34 48 60 79 19 Injured 84 77 67 13 55	Quarless, Andrew Richardson, Sean Robinson, Luther Rodgers, Aaron Rodgers, Richard Shields, Sam Sitton, Josh Starks, James Taylor, Lane Tolzien, Scott Tretter, JC Williams, Tramon E Squad Banjo, Chris Gillett, Alex Glover-Wright, Tay Hubbard, Adrian Neal, Rajion Thomas, Joe Vujnovich, Jeremy Walker, Josh White, Myles IReserve Abbrederis, Jared Adams, Aaron Barclay, Don Dorsey, Kevin Mulumba, Andy.	S DT QB TE G RB G QB C/G CB WR WR LB T G WR T WR	6-2 6-3 6-2 6-4 5-11 6-3 6-2 6-3 6-2 6-4 5-11 5-10 6-1 6-0 6-6 5-11 6-5 6-5 6-5 6-6	301 225 257 184 318 218 324 213 307 191 207 214 175 257 220 227 300 328 190 195 303 305 207 260	1/21/90 2/24/91 12/2/83 1/22/92 12/8/87 6/16/86 2/25/86 11/22/89 9/4/87 2/12/91 3/16/83 2/26/90 5/17/91 6/28/92 2/27/92 3/28/92 5/6/91 10/12/90 6/2/91 3/30/90 12/17/90 5/16/89 4/18/89 2/23/90 1/31/90	3 R 10 R 5 7 5 2 4 2 8 2 1 R R R R R R R 2 2	Miami California California Miami Central Florida Buffalo Oklahoma State Wisconsin Cornell Louisiana Tech SMU Eastern Michigan Utah State Alabama Tennessee South Carolina State Louisiana College Middle Tennessee Sta Louisiana Tech Wisconsin Eastern Kentucky West Virginia Maryland Eastern Michigan	Linden, Ala. Fort Pierce, Fla. Chico, Calif. Shrewsbury, Mass. Sarasota, Fla. Pensacola, Fla. Niagara Falls, N.Y. Arlington, Texas Palatine, Ill. Akron, N.Y. Napoleonville, La. Sugar Land, Texas Fremont, Ohio Smyrna, Ga. Norcross, Ga. Tyrone, Ga. Blackville, S.C. Belle Chasse, La. te Spring City, Tenn. Livonia, Mich. Wautoma, Wis. Greenacres, Fla. Harmony, Pa. Forestville, Md. Montreal, Quebec Chicago, Ill. nington Township, N.J.

THE DOPE SHEET

			-		70.77	NFL	A STATE OF THE PARTY OF THE PAR	How Red	g. season
No	NUMERICAL ROSTER	Pos	Ht	Wt	Age	Exp	College	Acquired GP/	GS/DNP/IA
2	Mason Crosby	K	6-1	207	30	8	Colorado	D6c-07	10/0/0/0
8	Tim Masthay	<u> P</u>	6-1	200	27	5	Kentucky	FA-10	10/0/0/0
10	Matt Flynn	QB	6-2	225	29	7	Louisiana State	FA-13 (D7a-08)	5/0/5/0
11	Jarrett Boykin	WR	6-2	218	25	3	Virginia Tech	FA-12	10/3/0/3
12 16	Aaron Rodgers	QB	6-2 6-2	225	30 27	10	California Wisconsin	D1-05 FA-13	10/10/0/0 0/0/0/10
17	Scott Tolzien	<u>QB</u> WR	6-2 6-1	213 215	21	<u>4</u> R		D2-14	10/5/0/0
18	Randall Cobb	WR WR	5-10	192	24	R	Fresno State Kentucky	D2-14 D2-11	10/5/0/0
21	Ha Ha Clinton-Dix	VVD S	6-1	208	21	4 R	Alabama	D1-14	10/4/0/0
24	Jarrett Bush	CB	6-0	200	30	9	Utah State	W-06 (Car)	10/0/0/0
26	DuJuan Harris	RB	5-8	203	26	2	Trov	FA-12	10/0/0/0
27	Eddie Lacy	RB	5-11	230	24	2	Alabama	D2-13	10/10/0/0
28	Sean Richardson	S	6-2	216	24	3	Vanderbilt	FA-12	10/0/0/0
29	Casey Hayward	CB	5-11	192	25	3	Vanderbilt	D2b-12	10/1/0/0
30	John Kuhn	FB	6-0	250	32	9	Shippensburg	W-07 (Pit)	10/0/0/0
31	Davon House	CB	6-0	195	25	4	New Mexico State	D4-11`´	10/4/0/0
33	Micah Hyde	<u>DB</u>	6-0	197	23	2	lowa	D5a-13	10/9/0/0
<u>37</u>	Sam Shields	<u>CB</u>	5-11	184	26	5	<u>Miami</u>	FA-10	8/8/0/2
38	Tramon Williams	CB	5-11	191	31	8	Louisiana Tech	FA-06	10/10/0/0
39 42	Demetri Goodson		5-11 6-1	197 209	25 25	R 5	Baylor Georgia Tech	D6-14 D3-10	1/0/0/9 9/9/0/1
<u>42</u> 44	James Starks	RB	6-2	218	25 28	<u> </u>	Buffalo	D6-10	10/0/0/0
50	A.J. Hawk	LB	6-1	235	30	9	Ohio State	D1-06	10/10/0/0
52	Clay Matthews	LB	6-3	255	28	6	Southern California	D1b-09	10/10/0/0
53	Nick Perry	LB	6-3	265	24	3	Southern California	D1-12	10/2/0/0
54	Carl Bradford	LB	6-1	252	22	Ř	Arizona State	D4-14	0/0/0/10
56	Julius Peppers	LB	6-7	287	34	13	North Carolina	FA-14	10/10/0/0
57	Jamari Lattimore	LB	6-2	229	26	4	Middle Tennessee State		9/5/0/1
58	Sam Barrington	LB	6-1	240	24	2	South Florida	D7c-13	8/2/0/2
59	Brad Jones	LB	6-3	242	28	6	Colorado	D7-09	7/1/0/3
61	Brett Goode.	LS	6-1	255	30	7	Arkansas	FA-08	10/0/0/0
63	Corey Lins <mark>le</mark> y	<u>C</u>	6-3	301	23	<u>R</u>	Ohio State	D5a-14	10/10/0/0
64	Mike Penn <mark>el</mark>	DT	6-4	332	23	R	Colorado State-Pueblo	FA-14	7/0/1/2
65	Lane Taylor		6-3	324	25	2	Oklahoma State	FA-13	10/0/0/0
69 70	David Bakh <mark>ti</mark> ari		6-4 6-4	310 318	23 27	<u>2</u>	Colorado Eastern Michigan	D4a-13 D4-09	10/10/0/0 10/10/0/0
<u>70</u> 71	Josh Sitton	G G	6-3	318	28	<u> </u>	Central Florida	D4b-08	10/10/0/0
72	Garth Gerhart	C	6-1	310	26	1	Arizona State	FA-13	2/0/3/5
73	JC Tretter	C/G	6-4	307	23	2	Cornell	D4b-13	2/0/0/0
75	Bryan Bulaga		6-5	314	25	5	lowa	D1-10	9/9/0/1
76	Mike Daniels	DT	6-0	305	25	3	Iowa	D4a-12	10/10/0/0
80	Justin Perillo	TE	6-3	250	23	R	Maine	FA-14	1/0/0/0
81	Andrew Quarless	TE	6-4	252	26	5	Penn State	D5a-10	10/7/0/0
83	Jeff Janis		6-3	219	23	R	Saginaw Valley State	D7-14	3/0/0/7
86	Brandon Bostick		6-3	250	25	2	Newberry	FA-12	8/0/0/2
87	Jordy Nelson	WR	6-3	217	29	<u>7</u>	Kansas Štate	D2a-08	10/10/0/0
89	Richard Rodgers	<u>TE</u>	6-4	257	22	R	California	D3b-14	10/5/0/0
91	Jayrone Elliott	<u>LB</u>	6-3	255	23	R 2	Toledo Mississippi State	FA-14 D5b-13	7/0/0/3
93	Josh Boyd	DT DE	6-3	310	25 24	2	Mississippi State UCLA	D1-13	9/1/0/1 7/3/0/3
95 96	Mike Neal	DE LB/DE	6-4 6-3	285 285	27	5	Purdue	D2-10	10/1/0/0
97	Luther Robinson	DT	6-3	301	23	R	Miami	FA-14	4/0/0/1
98	Letrov Guion	DT	6-4	315	27	7	Florida State	FA-14	10/10/0/0
	Lotroy duron			010			Tionaa Otato	1// 11	10/10/0/0
Practic	e Squad								
1	Alex Gillett	WR	6-1	214	23	1	Eastern Michigan	FA-13	0/0/0/0
19	Myles White	WR	6-0	190	24	2	Louisiana Tech	FA-13	0/0/0/0
32	Chris Banjo	S	5-10	207	24	2	SMU	FA-13	0/0/0/0
34	Rajion Neal	RB	5-11	220	22	R	Tennessee	FA-14	0/0/0/0
40	Tay Glover-Wright	<u>CB</u>	6-0	175	22	<u>R</u>	Utah State	FA-14	0/0/0/0
48	Joe Thomas	<u>LB</u>	6-1	227	23	<u>R</u>	South Carolina State	FA-14	0/0/0/0
49	Adrian Hubbard	L <u>B</u>	6-6	257	22	<u>R</u>	Alabama	FA-14	0/0/0/0
<u>60</u> 79	Jeremy Vujnovich	T G	6-5 6-5	300 328	24 23	R R	Louisiana College Middle Tennessee State	FA-14	0/0/0/0 0/0/0/0
	L Reserve	u	บ-บ	JZÖ	۷۵	n	what remiessee state	1A-14	0/0/0/0
<u>injured</u> 13	Kevin Dorsey	WR	6-1	207	24	2	Maryland	D7b-13	3/0/0/0
51	Nate Palmer	LB	6-2	248	25	2	Illinois State	D6-13	0/0/0/0
55	Andy Mulumba	LB	6-3	260	24	2	Eastern Michigan	FA-13	2/0/0/0
67	Don Barclay	T/G	6-4	305	25	3	West Virginia	FA-12	0/0/0/0
77	Aaron Adams		6-5	303	25	<u>1</u>	Eastern Kentucky	FA-13	0/0/0/0
84	Jared Abbrederis	WR	6-1	195	23	Ř	Wisconsin	D5b-14	0/0/0/0
90	B.J. Raji	DT	6-2	337	28	6	Boston College	D1a-09	0/0/0/0
94	Khyri Thornton	DT	6-3	304	25	R	Southern Mississippi	D3a-14	0/0/0/0

2014 REGULAR-SEASON STATISTICS

	Packers	Opponent
TOTAL FIRST DOWNS	212	231
Rushing	56	80
Passing	136	129
Penalty	20	22
3rd Down: Made/Att	52/117	57/131
3rd Down Pct	44.4	43.5
4th Down: Made/Att	4/7	8/19
4th Down Pct	57.1	42.1
POSSESSION AVG	28:44	31:17
TOTAL NET YARDS	3695	3774
Avg. Per Game	369.5	377.4
Total Plays	601	696
Avg. Per Play	6.1	5.4
NET YARDS RUSHING	1022	1392
Avg. Per Game	102.2	139.2
Total Rushes	251	312
NET YARDS PASSING	2673	2382
Avg. Per Game	267.3	238.2
Sacked/Yards Lost	22/135	25/150
Gross Yards	2808	2532
Att./Completions	328/216	359/220
Completion Pct	65.9	61.3
HAD INTERCEPTED	4	14
PUNTS/AVERAGE	34/43.5	34/45.3
Net Punting Avg	38.9	36.3
PENALTIES/YARDS	56/488	67/674
FUMBLES/BALL LOST	11/4	16/8
TOUCHDOWNS	41	26
Rushing	8	9
Passing	28	15
Returns	5	2

SCORE BY PERIODS	Q1	Q2	Q3	Q4	ОТ	PTS
PACKERS	107	101	71	51	0	330
OPPONENTS	44	51	43	87	0	225

SCORING	TD -	Ru	-Pa	-Rt	K-PAT	FG	s	PTS
Mason Crosby	0	0	0	0	37/38	15/17	0	82
Randall Cobb	10	0	10	0			0	62
Jordy Nelson	9	0	9	0			0	54
Eddie Lacy	7	5	2	0			0	42
Davante Adams	3	0	3	0			0	18
Andrew Quarless	3	0	3	0			0	18
Casey Hayward	2	0	0	2			0	12
Julius Peppers	2	0	0	2			0	12
Brandon Bostick	1	0	1	0			0	6
Micah Hyde	1	0	0	1			0	6
John Kuhn	1	1	0	0			0	6
Aaron Rodgers	1	1	0	0			0	6
James Starks	1	1	0	0			0	6
PACKERS	41	8	25	5	37/38	15/17	0	330
OPPONENTS	26	9	15	2	26/26	13/14	2	225
2-Pt Conversions: Cobb, I	Packe	ers	1-3,	Орро	onents 0-0		_	

SACKS: Julius Peppers 5, Clay Matthews 4.5, Mike Neal 3, Nick Perry 3, Mike Daniels 2.5, Letroy Guion 2.5, Sam Barrington 1, Morgan Burnett 1, Ha Ha Clinton-Dix 1, Datone Jones 1, A.J. Hawk 0.5, PACKERS 25, OPPONENTS 22

AR-SEASON STATIST	ICS)				
: RUSHING Eddie Lacy James Starks Aaron Rodgers DuJuan Harris John Kuhn Randall Cobb Matt Flynn PACKERS OPPONENTS		No 129 57 22 16 16 4 7 251 312	Yds 547 212 144 64 53 9 -7 1022 1392	4.2 3.7 6.5 4.0 3.3 2.3 -1.0 4.1 4.5	Long 37 17 16 12 7 4 -1 37	TD 5 1 1 0 0 0 8 9
RECEIVING Jordy Nelson. Randall Cobb Eddie Lacy Davante Adams. Andrew Quarless. Richard Rodgers. James Starks Jarrett Boykin Jeff Janis John Kuhn Brandon Bostick. DuJuan Harris. Kevin Dorsey. PACKERS OPPONENTS.		No 60 54 27 27 19 10 9 2 2 2 2 2 1 1 216 220	Yds 998 779 322 286 180 136 48 17 16 8 3 11 4 2808 2532	Avg 16.6 14.4 11.9 10.6 9.5 13.6 5.3 8.5 8.0 4.0 1.5 11.0 4.0 13.0	80t 70t 67 24 24 43 14 11 9 5 2 11 4 80t	TD 9 10 2 3 3 0 0 0 0 1 0 0 28 15
INTERCEPTIONS Casey Hayward Julius Peppers Sam Shields Tramon Williams. Clay Matthews Jamari Lattimore. Ha Ha Clinton-Dix Micah Hyde Davon House PACKERS OPPONENTS		No 3 2 2 2 1 1 1 1 1 4 4	Yds 113 101 62 2 40 10 9 0 346 36	Avg 37.7 50.5 31.0 1.0 40.0 10.0 9.0 9.0 0.0 24.7 9.0	82t 52t 62 2 40 10 9 0 82t 21	1 2 0 0 0 0 0 0 0 0 0 0 0 0 0 0 0 0 0 0
PUNTING No Tim Masthay 32 PACKERS 34 OPPONENTS 34	Yds 1478 1478 1541	Avg 46.2 43.5 45.3	38.9	TB I 3 3 4	n 20 LG 10 58 10 58 8 67	Blk 2 2 0
PUNT RETURNS Randall Cobb Micah Hyde Ha Ha Clinton-Dix PACKERS OPPONENTS	Ret 10 6 1 17 16	FC 5 0 5 5 8	Yds 102 124 0 226 94	Avg 10.2 20.7 0.0 13.3 5.9	24 75t 0 75t 13	TD 0 1 0 1 0 1
KICKOFF RETURNS DuJuan Harris Micah Hyde PACKERS OPPONENTS		No 13 4 17 33	Yds 273 96 369 845	Avg 21.0 24.0 21.7 25.6	41 28 41 101t	TD 0 0 0 1
FIELD GOALS Mason Crosby. PACKERS. OPPONENTS.	1-19 0/0 0/0 0/0	5	29 3 /5 /5 /4	0-39 5/6 5/6 7/7	40-49 2/2 2/2 2/2 1/2	50+ 3/4 3/4 1/1

Crosby: (23G) (31G, 20G, 55G) () (53G, 38B) () (43G, 30G) (34G) (31G, 49G, 27G) (20G, 52G) (27G, 33G, 50N)
Opponents: (35G, 20G) (52G) (30G, 41N) (23G) (26G) (48G) (33G), (31G, 29G, 37G) (33G, 33G)

<u>PASSING</u>	Att	Cmp	Yds	Cmp%	Yds/Att	TD	TD%	Int	Int%	Long	Sack/Lost	Rating
Aaron Rodgers	313	209	2748	66.8	8.78	28	8.9	3	1.0	80t	21/130	120.1
Matt Flynn	15	7	60	46.7	4.00	0	0.0	1	6.7	9	1/5	29.8
PACKERS	328	216	2808	65.9	8.56	28	8.5	4	1.2	80t	22/135	116.0
OPPONENTS	359	220	2532	61.3	7 05	15	4.2	14	39	52	25/150	80.2



2014 REGULAR-SEASON DEFENSIVE STATISTICS

Official totals - based on coaches' film review, through Nov. 16 vs. Philadelphia

	Total			Sacks/	Int/	Fum	For	Pass
<u>Player</u>	Tackles	Solo	<u>Asst</u>	<u>Yards</u>	Yards	Rec	<u>Fum</u>	<u>Def</u>
Morgan Burnett	. 74	61	13	1.0/8.0	0/0	0	1	2
A.J. Hawk		52	19	0.5/0.0	0/0	0	0	3
Ha Ha Clinton-Dix	. 59	45	14	1.0/0.0	1/9	0	0	5
Tramon Williams	. 54	40	14	0.0/0.0	2/2	1	0	10
Mike Daniels	. 45	28	17	2.5/20.0	0/0	0	0	0
Micah Hyde		35	8	0.0/0.0	1/9	0	0	9
Jamari Lattimore	. 43	26	17	0.0/0.0	1/10	0	0	2
Clay Matthews		31	11	4.5/26.5	1/40	0	2	5
Letroy Guion	. 41	22	19	2.5/18.0	0/0	0	1	0
Sam Shields	. 32	26	6	0.0/0.0	2/62	0	0	9
Julius Peppers	. 30	22	8	5.0/24.5	2/101	3	2	6
Mike Neal		19	10	3.0/18.0	0/0	0	0	0
Casey Hayward	. 23	20	3	0.0/0.0	3/113	2	0	5
Davon House		17	6	0.0/0.0	1/0	0	1	9
Sam Barrington	. 23	15	8	1.0/9.0	0/0	0	0	0
Josh Boyd		11	11	0.0/0.0	0/0	0	0	0
Nick Perry	. 18	15	3	3.0/22.0	0/0	1	0	1
Datone Jones	. 18	11	7	1.0/4.0	0/0	0	0	0
Mike Pennel		6	9	0.0/0.0	0/0	0	0	0
Sean Richardson	. 12	10	2	0.0/0.0	0/0	0	0	1
Jarrett Bush	. 7	6	1	0.0/0.0	0/0	0	0	1
Brad Jones	. 7	5	2	0.0/0.0	0/0	0	0	1
Luther Robinson		0	4	0.0/0.0	0/0	0	0	1
Jayrone Elliott	. 2	2	0	0.0/0.0	0/0	0	0	0
Totals		525	212	25.0/150.0	14/346	7	7	70

SPECIAL TEAMS

<u>Player</u>	TT	FR	FF
Sean Richardson	12	0	0
Jarrett Bush	10	0	0
Brad Jones	7	0	0
Jayrone Elliott	5	0	0
Morgan Burnett	4	0	0
Jarrett Boykin	3	0	2
Ha Ha Clinton-Dix	3	1	0
Casey Hayward	3	0	0
Davon House		0	0
Jamari Lattimore	3	0	0
DuJuan Harris	2	0	0
Kevin Dorsey		0	0
Micah Hyde	2	0	0
Sam Barrington	1	0	0
Brandon Bostick	1	0	0
Mason Crosby		0	0
John Kuhn		0	0
Andy Mulumba	1	0	0
Nick Perry	1	0	0
Ryan Taylor	1	0	0
Totals	66	1	2

DEFENSIVE SCORING

	int Fum					
<u>Player</u>	TD	Ret	Ret	<u>Safeties</u>		
Casey Hayward	2	1	1	0		
Julius Peppers	2	2	0	0		
Totals	4	3	1	0		

Defensive touchdowns (2):
Peppers — 49-yard INT return vs. Minnesota (10/2);
52-yard INT return vs. Philadelphia (11/16)
Hayward — 82-yard INT return vs. Chicago (11/9); 49-yard fumble return vs. Philadelphia (11/16)

MISCELLANEOUS TACKLES

<u>Player</u>	Tackles
Davante Adams	. 1
Matt Flynn	
Eddie Lacy	
Corey Linsley	
Aaron Rodgers	
James Starks	
Totals	

ROSTER BY POSITION

QUARTERBACK (3)

Matt Flynn Aaron Rodgers Scott Tolzien

FULLBACK (1)

John Kuhn

RUNNING BACK (3)

DuJuan Harris Eddie Lacy James Starks

WIDE RECEIVER (5)

Davante Adams
Jarrett Boykin
Randall Cobb
Jeff Janis
Jordy Nelson

TIGHT END (4)

Brandon Bostick

<u>Justin Perillo</u>

Andrew Quarless
Richard Rodgers

OFFENSIVE LINE (8)

David Bakhtiari Bryan Bulaga Garth Gerhart T.J. Lang Corey Linsley Josh Sitton Lane Taylor JC Tretter

DEFENSIVE LINE (6)

Josh Boyd
Mike Daniels
Letroy Guion
Datone Jones
Mike Pennel
Luther Robinson

LINEBACKER (10)

Sam Barrington
Carl Bradford
Jayrone Elliott
A.J. Hawk
Brad Jones
Jamari Lattimore
Clay Matthews
Mike Neal (also DE)
Julius Peppers
Nick Perry

CORNERBACK (6)

Jarrett Bush

<u>Demetri Goodson</u>

Casey Hayward

Davon House

Sam Shields

Tramon Williams

SAFETY (4)

Morgan Burnett

<u>Ha Ha Clinton-Dix</u>

Micah Hyde (also CB)

Sean Richardson

SPECIALIST (3)

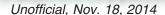
Mason Crosby Brett Goode Tim Masthay

Rookies and first-year players are underlined

PRONUNCIATION GUIDE

PLAYERSDavid Bakhtiaribock-tee-R-eeBryan Bulagabuh-LAH-guhGarth GerhartGARE-hartBrett GoodeGEWDLetroy GuionGUY-onDatone JonesDAY-toneJohn KuhnKOONTim MasthayMASS-tayMike Pennelpuh-NELLAndrew QuarlessQUAR-liss

Scott Tolzien	toll-ZEEN
Tramon Williams	trah-MAHN
COACHES	
James Campen	KAMP-en
Tom Clements K	LEMM-ints
Jerry Fontenot	FON-tin-oh
Mark Lovat	luh-VOTT
Shawn Slocum	OW-kumm
Mike Trgovac	ER-guh-vac



OFFENSE

WR:	87	Jordy Nelson	11	Jarrett Boykin	<u>83</u>	<u>Jeff Janis</u>
LT:	69	David Bakhtiari	73	JC Tretter	00	och oams
LG:	71	Josh Sitton	<u>72</u>	Garth Gerhart		
C:	63	Corey Linsley	73	JC Tretter		
RG:	70	T.J. Lang	65	Lane Taylor		
RT:	75	Bryan Bulaga	70	T.J. Lang		
TE:	81	Andrew Quarless	89	Richard Rodgers	86	Brandon Bostick
	01	Androw Quarioss	00	Thonara Hougors	80	Justin Perillo
WR:	18	Randall Cobb	<u>17</u>	Davante Adams	13	Kevin Dorsey
QB:	12	Aaron Rodgers	10	Matt Flynn	16	Scott Tolzien
RB:	27	Eddie Lacy	44	James Starks	26	DuJuan Harris
FB:	30	John Kuhn	77	dames otarks	20	Duoudii Hairis
10.	50	John Kulli				
				DEFENSE		
						
LDE:	95	Datone Jones	93	Josh Boyd	<u>97</u>	<u>Luther Robinson</u>
NT:	98	Letroy Guion	<u>64</u>	Mike Pennel		
RDE:	76	Mike Daniels	93	Josh Boyd	<u>97</u>	Luther Robinson
LOLB:	52	Clay Matthews	96	Mike Neal	<u>91</u>	Jayrone Elliott
BLB:	50	A.J. Hawk	59	Brad Jones	<u>54</u>	Carl Bradford
MLB:	58	Sam Barrington	57	Jamari Lattimore	<u>54</u>	Carl Bradford
ROLB:	56	Julius Peppers	53	Nick Perry	<u>54</u>	Carl Bradford
LCB:	38	Tramon Williams	31	Davon House	<u>39</u>	<u>Demetri Goodson</u>
RCB:	37	Sam Shields	29	Casey Hayward	24	Jarrett Bush
SS:	42	Morgan Burnett	28	Sean Richardson		
FS:	33	Micah Hyde	<u>21</u>	<u>Ha Ha Clinton-Dix</u>		
			S	PECIAL TEAMS		
			<u> </u>	I LOIAL I LAINO		
K:	2	Mason Crosby	8	Tim Masthay		
P:	8	Tim Masthay	2	Mason Crosby		
H:	8	Tim Masthay	18	Randall Cobb		
PR:	18	Randall Cobb	33	Micah Hyde	<u>83</u>	<u>Jeff Janis</u>
KR:	26	DuJuan Harris	33	Micah Hyde	<u>83</u>	<u>Jeff Janis</u>

Rookies and first-year players are underlined


Brett Goode

COACH LOCATIONS

61

LS:

- ► Coaches' Box: Dom Capers (defensive coordinator), Tom Clements (offensive coordinator), Luke Getsy (offensive quality control), Steve Marshall (assistant offensive line), Scott McCurley (assistant linebackers), Jason Simmons (defensive/special teams assistant) and Joe Whitt Jr. (secondary cornerbacks).
- ▶ Sideline: Edgar Bennett (wide receivers), James Campen (offensive line), Mike Eayrs (research and development), Jerry Fontenot (tight ends), Sam Gash (running backs), Winston Moss (asst. head coach/linebackers), Darren Perry (secondary safeties), John Rushing (defensive quality control), Shawn Slocum (special teams coordinator), Mike Trgovac (defensive line), Alex Van Pelt (quarterbacks) and Ron Zook (assistant special teams).



HOW THE PACKERS WERE BUILT

Year	Record	Draft (32)	Waivers (2)	Free Agents (19)
2005	4-12	QB Aaron Rodgers D1		
2006	8-8	LB A.J. Hawk D1	CB Jarrett Bush (Car)	CB Tramon Williams
2007	13-3	K Mason Crosby D6c	FB John Kuhn (Pit)	
2008	6-10	WR Jordy Nelson D2a		LS Brett Goode
		G Josh Sitton D4b		
2009	11-5	LB Clay Matthews D1b		
		G T.J. Lang D4		
		LB Brad Jones D7		
2010	10-6	T Bryan Bulaga D1		P Tim Masthay
		LB/DE Mike Neal D2		CB Sam Shields
		S Morgan Burnett D3		
		TE Andrew Quarless D5a		
		RB James Starks D6		
2011	15-1	WR Randall Cobb D2		LB Jamari Lattimore
		CB Davon House D4		
2012	11-5	LB Nick Perry D1		TE Brandon Bostick
		CB Casey Hayward D2b		WR Jarrett Boykin
		DT Mike Daniels D4a		RB DuJuan Harris
				S Sean Richardson
2013	8-7-1	DE Datone Jones D1		QB Matt Flynn (D7a-08)
		RB Eddie Lacy D2		C Garth Gerhart
		T David Bakhtiari D4a		G Lane Taylor
		C/G JC Tretter D4b		QB Scott Tolzien
		DB Micah Hyde D5a		
		DT Josh Boyd D5b		
		LB Sam Barrington D7c		
2014	7-3	S Ha Ha Clinton-Dix D1		LB Jayrone Elliott
		WR Davante Adams D2		DT Letroy Guion
		TE Richard Rodgers D3b		DT Mike Pennel
		LB Carl Bradford D4		LB Julius Peppers
		C Corey Linsley D5a		TE Justin Perillo
		CB Demetri Goodson D6		DT Luther Robinson
		WR Jeff Janis D7		

TEAM STATISTICS/STARTERS

OF	ŦΕΙ	NSE	Ξ					Fi	rst D	own	s	Third	Fourth	To	tal Off	ense	Net	Rushi	na	Net Passing			QB	Punts	Punts	Pen	Fumbles	2-pt	
Date/0	Opp		_ 1	2	3	4	ОТ	Tot	Ru	Pa	Pe	Downs	Downs	PI	Yds	Avg	Att	Yds	ΤĎ	Att-Com-Int	Yds	TD	Sacked	No/Avg	NetAvg	No/Yds	No-Lost	Conv	Poss
9/4	at	Sea	7	3	0	6	0	19	4	13	2	6-12	0-1	57	255	4.5	21	80	1	33-23-1	175	1	3	4/38.3	37.5	8/65	1-0	0-1	10
9/14		NYJ	3	13	15	0	0	25	5	17	3	7-14	0-0	68	390	5.7	22	80	0	42-25-0	310	3	4	4/49.3	46.5	3/34	3-1	1-1	12
9/21	at	Det	7	0	0	0	0	14	3	9	2	4-10	0-1	51	223	4.4	22	76	0	27-16-0	147	- 1	2	5/43.0	39.8	5/30	1-1	0-0	9
9/28	at	Chi	7	14	10	7	0	21	3	16	2	4-8	0-0	47	358	7.6	18	56	1	28-22-0	302	4	1	0/0.0	0.0	9/70	0-0	0-0	7
10/2		Min	14	14	14	0	0	15	6	8	1	4-11	0-0	52	320	6.2	28	156	2	22-15-1	164	3	2	6/50.7	45.8	5/30	0-0	0-0	13
10/12	at	Mia	7	3	7	10	0	27	8	17	2	8-17	1-1	79	369	4.7	34	121	0	42-24-0	248	3	3	5/34.4	30.4	4/44	1-0	0-0	11
10/19		Car	21	7	10	0	0	22	10	9	3	4-11	0-0	56	363	6.5	30	122	2	24-19-0	241	3	2	5/55.2	44.0	5/29	1-0	0-0	12
10/26	at	NO	10	6	0	7	0	23	5	16	2	1-7	1-2	63	491	7.8	19	89	1	40-29-2	402	- 1	4	0/0.0	0.0	8/84	1-1	0-0	10
11/9		Chi	14	28	6	7	0	21	6	13	2	6-13	2-2	64	451	7.0	32	132	0	32-19-0	319	6	0	3/40.3	36.0	5/50	1-1	0-0	13
11/16		Phi	17	13	9	14	0	25	6	18	1	8-14	0-0	64	475	7.4	25	110	1	38-24-0	365	3	1	2/20.0	17.0	4/52	2-0	0-1	10
11/23	at	Min																											
11/30		NE																											
12/8		Atl																											
12/14	at	Buf																											
12/21	at	TB																											
12/28		Det																											
SEAS	SON		107	101	71	51	0	212	56	136	20	52-117	4-7	601	3695	6.1	251	1022	8	328-216-4	2673	28	22	34/43.5	36.8	56/488	11-4	1-3	107

DEFENSE First Downs	Third Fourth	Total Offense	Net Rushing	Net Passing QB	Punts Punts Pen Fumbles 2-pt
Date/Opp 1 2 3 4 OT Tot Ru Pa Pe	Downs Downs	PI Yds Avg	Att Yds TD	Att-Com-Int Yds TD Sacked	No/Avg NetAvg No/Yds No-Lost Conv Poss
9/4 at Sea 3 14 5 14 0 25 13 8 4	4-11 1-1	66 398 6.0	37 207 2	28-19-0 191 2 1	2/33.0 33.0 4/69 2-1 0-0 10
9/14 NYJ 14 7 3 0 0 19 7 11 1	8-17 2-3	71 313 4.4	37 147 2	32-16-1 166 1 2	5/46.6 43.6 7/82 1-0 0-0 12
9/21 at Det 7 5 0 7 0 21 6 13 2	11-18 0-0	74 353 4.8	38 115 1	34-22-2 238 0 2	2/52.0 40.5 6/40 1-1 0-0 9
9/28 at Chi 7 10 0 0 0 33 16 14 3	7-11 2-3	77 496 6.4	41 235 0	35-23-2 261 2 1	0/0.0 0.0 6/46 3-0 0-0 8
10/2 Min 0 0 0 10 0 20 6 13 1	5-15 1-2	75 299 4.0	25 111 1	44-22-2 188 0 6	7/43.4 40.9 9/91 1-1 0-0 14
10/12 at Mia 3 0 7 14 0 19 5 12 2	4-10 0-1	55 349 6.3	23 112 1	31-20-2 237 2 1	3/42.3 22.0 5/25 1-1 0-0 11
10/19 Car 0 3 0 14 0 23 6 14 3	4-12 0-1	67 331 4.9	25 108 0	39-22-1 223 2 3	7/53.9 42.7 9/70 0-0 0-0 12
10/26 at NO 10 6 14 14 0 28 11 15 2	6-10 0-1	65 495 7.6	31 193 2	32-27-0 302 3 2	0/0.0 0.0 4/35 1-1 0-0 10
11/9 Chi 0 0 7 7 0 21 5 12 4	3-12 0-4	68 311 4.6	24 55 0	40-23-2 256 1 4	4/42.8 38.8 11/163 2-1 0-0 13
11/16 Phi 0 6 7 7 0 22 5 17 0	5-15 2-3	78 429 5.5	31 109 0	44-26-2 320 2 3	4/39.8 16.0 6/53 4-2 0-0 13
11/23 at Min					
11/30 NE					
12/8 Atl					
12/14 at Buf					
12/21 at TB					
12/28 Det					
SEASON 44 51 43 87 0 231 80 129 22	57-131 8-19	696 3774 5.4	312 1392 9	359-220-14 2382 15 25	34/45.3 36.3 67/674 16-8 0-0 112

OFFE	NSI	IVE STA	ARTERS															
0/4	-	Caa	WR Nelson	WR D. Cab	L I		<u>LT</u> D. Dalebtiani	LG LCitton	<u>C</u>	RG			3rd WR		RB	<u>FB</u> 3	rd TE	4th WR
9/4 9/14	al	Sea NYJ	J.Nelson J.Nelson	R.Cob R.Cob			D.Bakhtiari D.Bakhtiari	J.Sitton J.Sitton	C.Linsley C.Linsley		B.Bulaga D.Sherrod			A.Rodgers A.Rodgers				
9/21	at	Det	J.Nelson	R.Cob			D.Bakhtiari	J.Sitton	C.Linsle		B.Bulaga			A.Rodgers				
9/28		Chi	J.Nelson	R.Cob			D.Bakhtiari	J.Sitton	C.Linsle		B.Bulaga A.0		J.Doynin	A.Rodgers				
10/2		Min	J.Nelson	R.Cob			D.Bakhtiari	J.Sitton	C.Linsley		B.Bulaga		D.Adams	A.Rodgers				
10/12	at	Mia	J.Nelson	R.Cob	b A.	.Quarless	D.Bakhtiari	J.Sitton	C.Linsley	/ T.Lang	B.Bulaga	[D.Adams	A.Rodgers	E.Lacy			
10/19		Car	J.Nelson	R.Cob			D.Bakhtiari	J.Sitton	C.Linsley		B.Bulaga			A.Rodgers				
10/26	at	NO	J.Nelson	R.Cob			D.Bakhtiari	J.Sitton	C.Linsley		B.Bulaga			A.Rodgers				
11/9		Chi	J.Nelson	R.Cob			D.Bakhtiari	J.Sitton	C.Linsley		B.Bulaga R.I			A.Rodgers				
11/16 11/23	at	Phi Min	J.Nelson	R.Cob	D A.	.Quariess	D.Bakhtiari	J.Sitton	C.Linsley	/ T.Lang	B.Bulaga	L	J.Auams	A.Rodgers	E.Lacy			
11/23	aı	NE																
12/8		Atl																
12/14	at																	
12/21	at	TB																
12/28		Det																
DEFE	NICI																	
<u> </u>	IN DI	IVE STA	ARTERS															
			LDE	<u>DT</u>	DT	NT	RDE	LOLB	BLB	MLB	ROLB	LCB		RCB	SS	FS	3rd CB	3rd S
9/4		Sea	LDE D.Jones			L.Guion	M.Daniels	C.Matthews	<u>BLB</u> A.Hawk	B.Jones	J.Peppers	T.Willian	ns S	S.Shields	M.Burnett	M.Hyde	3rd CB	3rd S
9/4 9/14	at	Sea NYJ	LDE D.Jones J.Peppers	<u>DT</u> L.Guion		L.Guion iels	M.Daniels M.Neal	C.Matthews J.Lattimore	A.Hawk	B.Jones A.Hawk	J.Peppers C.Matthews	T.Willian T.Willian	ns S	S.Shields S.Shields	M.Burnett M.Burnett	M.Hyde M.Hyde	3rd CB	3rd S
9/4 9/14 9/21	at at	Sea NYJ Det	LDE D.Jones			L.Guion iels L.Guion	M.Daniels M.Neal M.Daniels	C.Matthews J.Lattimore C.Matthews	A.Hawk	B.Jones A.Hawk J.Lattimore	J.Peppers C.Matthews J.Peppers	T.Willian T.Willian T.Willian	ns 5 ns 5 ns 5	S.Shields S.Shields S.Shields	M.Burnett M.Burnett M.Burnett	M.Hyde M.Hyde M.Hyde		3rd S
9/4 9/14 9/21 9/28	at at	Sea NYJ Det Chi	LDE D.Jones J.Peppers D.Jones			L.Guion iels L.Guion L.Guion	M.Daniels M.Neal M.Daniels M.Daniels	C.Matthews J.Lattimore C.Matthews J.Peppers	A.Hawk A.Hawk A.Hawk	B.Jones A.Hawk J.Lattimore J.Lattimore	J.Peppers C.Matthews J.Peppers C.Matthews	T.Willian T.Willian T.Willian T.Willian	ns S ns S ns S	S.Shields S.Shields S.Shields S.Shields	M.Burnett M.Burnett M.Burnett M.Burnett	M.Hyde M.Hyde M.Hyde M.Hyde	3rd CB	<u>3rd S</u>
9/4 9/14 9/21	at at at	Sea NYJ Det	LDE D.Jones J.Peppers			L.Guion iels L.Guion L.Guion	M.Daniels M.Neal M.Daniels M.Daniels M.Daniels	C.Matthews J.Lattimore C.Matthews J.Peppers	A.Hawk	B.Jones A.Hawk J.Lattimore	J.Peppers C.Matthews J.Peppers	T.Willian T.Willian T.Willian	ns 5 ns 5 ns 5 ns 5	S.Shields S.Shields S.Shields	M.Burnett M.Burnett M.Burnett	M.Hyde M.Hyde M.Hyde		<u>3rd S</u>
9/4 9/14 9/21 9/28 10/2	at at at	Sea NYJ Det Chi Min	LDE D.Jones J.Peppers D.Jones			L.Guion iels L.Guion L.Guion L.Guion L.Guion	M.Daniels M.Neal M.Daniels M.Daniels M.Daniels	C.Matthews J.Lattimore C.Matthews J.Peppers C.Matthews J.Peppers	A.Hawk A.Hawk A.Hawk A.Hawk	B.Jones A.Hawk J.Lattimore J.Lattimore J.Lattimore	J.Peppers C.Matthews J.Peppers C.Matthews J.Peppers	T.Willian T.Willian T.Willian T.Willian T.Willian	ns 5 ns 5 ns 5 ns 5 ns 5	S.Shields S.Shields S.Shields S.Shields S.Shields	M.Burnett M.Burnett M.Burnett M.Burnett M.Burnett	M.Hyde M.Hyde M.Hyde M.Hyde M.Hyde	D.House	<u>3rd S</u>
9/4 9/14 9/21 9/28 10/2 10/12 10/19	at at at	Sea NYJ Det Chi Min Mia Car NO	D.Jones J.Peppers D.Jones D.Jones			L.Guion iels L.Guion L.Guion L.Guion L.Guion L.Guion L.Guion	M.Daniels M.Neal M.Daniels M.Daniels M.Daniels M.Daniels M.Daniels M.Daniels M.Daniels	C.Matthews J.Lattimore C.Matthews J.Peppers C.Matthews J.Peppers	A.Hawk A.Hawk A.Hawk A.Hawk A.Hawk A.Hawk A.Hawk A.Hawk	B.Jones A.Hawk J.Lattimore J.Lattimore J.Lattimore J.Lattimore S.Barrington S.Barrington	J.Peppers C.Matthews J.Peppers C.Matthews J.Peppers C.Matthews J.Peppers C.Matthews J.Peppers C.Matthews	T.Willian T.Willian T.Willian T.Willian T.Willian T.Willian T.Willian	ns	S.Shields S.Shields S.Shields S.Shields S.Shields S.Shields D.House D.House	M.Burnett M.Burnett M.Burnett M.Burnett M.Burnett M.Burnett	M.Hyde M.Hyde M.Hyde M.Hyde M.Hyde M.Hyde H.Clinton-Dix	D.House D.House C.Hayward	<u>3rd S</u>
9/4 9/14 9/21 9/28 10/2 10/12 10/19 10/26 11/9	at at at	Sea NYJ Det Chi Min Mia Car NO Chi	D.Jones J.Peppers D.Jones D.Jones			L.Guion iels L.Guion L.Guion L.Guion L.Guion L.Guion L.Guion L.Guion L.Guion	M.Daniels M.Neal M.Daniels M.Daniels M.Daniels M.Daniels M.Daniels M.Daniels M.Daniels	C.Matthews J.Lattimore C.Matthews J.Peppers C.Matthews J.Peppers C.Matthews J.Peppers J.Peppers	A.Hawk A.Hawk A.Hawk A.Hawk A.Hawk A.Hawk A.Hawk	B.Jones A.Hawk J.Lattimore J.Lattimore J.Lattimore J.Lattimore S.Barrington S.Barrington C.Matthews	J.Peppers C.Matthews J.Peppers C.Matthews J.Peppers C.Matthews J.Peppers C.Matthews J.Peppers C.Matthews N.Perry	T.Willian T.Willian T.Willian T.Willian T.Willian T.Willian T.Willian T.Willian	ns	S.Shields S.Shields S.Shields S.Shields S.Shields S.Shields D.House D.House S.Shields	M.Burnett M.Burnett M.Burnett M.Burnett M.Burnett M.Burnett M.Burnett H.Clinton-Dix M.Burnett	M.Hyde M.Hyde M.Hyde M.Hyde M.Hyde H.Clinton-Dix M.Hyde H.Clinton-Dix	D.House D.House C.Hayward M.Hyde	<u>3rd S</u>
9/4 9/14 9/21 9/28 10/2 10/12 10/19 10/26 11/9 11/16	at at at at	Sea NYJ Det Chi Min Mia Car NO Chi Phi	D.Jones J.Peppers D.Jones D.Jones			L.Guion iels L.Guion L.Guion L.Guion L.Guion L.Guion L.Guion L.Guion L.Guion	M.Daniels M.Neal M.Daniels M.Daniels M.Daniels M.Daniels M.Daniels M.Daniels M.Daniels	C.Matthews J.Lattimore C.Matthews J.Peppers C.Matthews J.Peppers C.Matthews J.Peppers	A.Hawk A.Hawk A.Hawk A.Hawk A.Hawk A.Hawk A.Hawk A.Hawk	B.Jones A.Hawk J.Lattimore J.Lattimore J.Lattimore J.Lattimore S.Barrington S.Barrington	J.Peppers C.Matthews J.Peppers C.Matthews J.Peppers C.Matthews J.Peppers C.Matthews J.Peppers C.Matthews	T.Willian T.Willian T.Willian T.Willian T.Willian T.Willian T.Willian	ns	S.Shields S.Shields S.Shields S.Shields S.Shields S.Shields D.House D.House	M.Burnett M.Burnett M.Burnett M.Burnett M.Burnett M.Burnett M.Burnett H.Clinton-Dix	M.Hyde M.Hyde M.Hyde M.Hyde M.Hyde M.Hyde H.Clinton-Dix	D.House D.House C.Hayward M.Hyde	<u>3rd S</u>
9/4 9/14 9/21 9/28 10/2 10/12 10/19 11/26 11/9 11/16 11/23	at at at at	Sea NYJ Det Chi Min Mia Car NO Chi Phi Min	D.Jones J.Peppers D.Jones D.Jones			L.Guion iels L.Guion L.Guion L.Guion L.Guion L.Guion L.Guion L.Guion L.Guion	M.Daniels M.Neal M.Daniels M.Daniels M.Daniels M.Daniels M.Daniels M.Daniels M.Daniels	C.Matthews J.Lattimore C.Matthews J.Peppers C.Matthews J.Peppers C.Matthews J.Peppers J.Peppers	A.Hawk A.Hawk A.Hawk A.Hawk A.Hawk A.Hawk A.Hawk	B.Jones A.Hawk J.Lattimore J.Lattimore J.Lattimore J.Lattimore S.Barrington S.Barrington C.Matthews	J.Peppers C.Matthews J.Peppers C.Matthews J.Peppers C.Matthews J.Peppers C.Matthews J.Peppers C.Matthews N.Perry	T.Willian T.Willian T.Willian T.Willian T.Willian T.Willian T.Willian T.Willian	ns	S.Shields S.Shields S.Shields S.Shields S.Shields S.Shields D.House D.House S.Shields	M.Burnett M.Burnett M.Burnett M.Burnett M.Burnett M.Burnett M.Burnett H.Clinton-Dix M.Burnett	M.Hyde M.Hyde M.Hyde M.Hyde M.Hyde H.Clinton-Dix M.Hyde H.Clinton-Dix	D.House D.House C.Hayward M.Hyde	3rd S
9/4 9/14 9/21 9/28 10/2 10/12 10/19 10/26 11/9 11/16 11/23 11/30	at at at at	Sea NYJ Det Chi Min Mia Car NO Chi Phi Min NE	D.Jones J.Peppers D.Jones D.Jones			L.Guion iels L.Guion L.Guion L.Guion L.Guion L.Guion L.Guion L.Guion L.Guion	M.Daniels M.Neal M.Daniels M.Daniels M.Daniels M.Daniels M.Daniels M.Daniels M.Daniels	C.Matthews J.Lattimore C.Matthews J.Peppers C.Matthews J.Peppers C.Matthews J.Peppers J.Peppers	A.Hawk A.Hawk A.Hawk A.Hawk A.Hawk A.Hawk A.Hawk	B.Jones A.Hawk J.Lattimore J.Lattimore J.Lattimore J.Lattimore S.Barrington S.Barrington C.Matthews	J.Peppers C.Matthews J.Peppers C.Matthews J.Peppers C.Matthews J.Peppers C.Matthews J.Peppers C.Matthews N.Perry	T.Willian T.Willian T.Willian T.Willian T.Willian T.Willian T.Willian T.Willian	ns	S.Shields S.Shields S.Shields S.Shields S.Shields S.Shields D.House D.House S.Shields	M.Burnett M.Burnett M.Burnett M.Burnett M.Burnett M.Burnett M.Burnett H.Clinton-Dix M.Burnett	M.Hyde M.Hyde M.Hyde M.Hyde M.Hyde H.Clinton-Dix M.Hyde H.Clinton-Dix	D.House D.House C.Hayward M.Hyde	3rd S
9/4 9/14 9/21 9/28 10/2 10/12 10/19 11/19 11/16 11/23 11/30 12/8	at at at at at	Sea NYJ Det Chi Min Mia Car NO Chi Phi Min NE Atl	D.Jones J.Peppers D.Jones D.Jones			L.Guion iels L.Guion L.Guion L.Guion L.Guion L.Guion L.Guion L.Guion L.Guion	M.Daniels M.Neal M.Daniels M.Daniels M.Daniels M.Daniels M.Daniels M.Daniels M.Daniels	C.Matthews J.Lattimore C.Matthews J.Peppers C.Matthews J.Peppers C.Matthews J.Peppers J.Peppers	A.Hawk A.Hawk A.Hawk A.Hawk A.Hawk A.Hawk A.Hawk	B.Jones A.Hawk J.Lattimore J.Lattimore J.Lattimore J.Lattimore S.Barrington S.Barrington C.Matthews	J.Peppers C.Matthews J.Peppers C.Matthews J.Peppers C.Matthews J.Peppers C.Matthews J.Peppers C.Matthews N.Perry	T.Willian T.Willian T.Willian T.Willian T.Willian T.Willian T.Willian T.Willian	ns	S.Shields S.Shields S.Shields S.Shields S.Shields S.Shields D.House D.House S.Shields	M.Burnett M.Burnett M.Burnett M.Burnett M.Burnett M.Burnett M.Burnett H.Clinton-Dix M.Burnett	M.Hyde M.Hyde M.Hyde M.Hyde M.Hyde H.Clinton-Dix M.Hyde H.Clinton-Dix	D.House D.House C.Hayward M.Hyde	3rd S
9/4 9/14 9/21 9/28 10/2 10/12 10/19 11/19 11/16 11/23 11/30 12/8 12/14	at at at at at at	Sea NYJ Det Chi Min Car NO Chi Phi Min NE Atl Buf	D.Jones J.Peppers D.Jones D.Jones			L.Guion iels L.Guion L.Guion L.Guion L.Guion L.Guion L.Guion L.Guion L.Guion	M.Daniels M.Neal M.Daniels M.Daniels M.Daniels M.Daniels M.Daniels M.Daniels M.Daniels	C.Matthews J.Lattimore C.Matthews J.Peppers C.Matthews J.Peppers C.Matthews J.Peppers J.Peppers	A.Hawk A.Hawk A.Hawk A.Hawk A.Hawk A.Hawk A.Hawk	B.Jones A.Hawk J.Lattimore J.Lattimore J.Lattimore J.Lattimore S.Barrington S.Barrington C.Matthews	J.Peppers C.Matthews J.Peppers C.Matthews J.Peppers C.Matthews J.Peppers C.Matthews J.Peppers C.Matthews N.Perry	T.Willian T.Willian T.Willian T.Willian T.Willian T.Willian T.Willian T.Willian	ns	S.Shields S.Shields S.Shields S.Shields S.Shields S.Shields D.House D.House S.Shields	M.Burnett M.Burnett M.Burnett M.Burnett M.Burnett M.Burnett M.Burnett H.Clinton-Dix M.Burnett	M.Hyde M.Hyde M.Hyde M.Hyde M.Hyde H.Clinton-Dix M.Hyde H.Clinton-Dix	D.House D.House C.Hayward M.Hyde	3rd S
9/4 9/14 9/21 9/28 10/2 10/12 10/19 11/19 11/16 11/23 11/30 12/8	at at at at at at	Sea NYJ Det Chi Min Mia Car NO Chi Phi Min NE Atl	D.Jones J.Peppers D.Jones D.Jones			L.Guion iels L.Guion L.Guion L.Guion L.Guion L.Guion L.Guion L.Guion L.Guion	M.Daniels M.Neal M.Daniels M.Daniels M.Daniels M.Daniels M.Daniels M.Daniels M.Daniels	C.Matthews J.Lattimore C.Matthews J.Peppers C.Matthews J.Peppers C.Matthews J.Peppers J.Peppers	A.Hawk A.Hawk A.Hawk A.Hawk A.Hawk A.Hawk A.Hawk	B.Jones A.Hawk J.Lattimore J.Lattimore J.Lattimore J.Lattimore S.Barrington S.Barrington C.Matthews	J.Peppers C.Matthews J.Peppers C.Matthews J.Peppers C.Matthews J.Peppers C.Matthews J.Peppers C.Matthews N.Perry	T.Willian T.Willian T.Willian T.Willian T.Willian T.Willian T.Willian T.Willian	ns	S.Shields S.Shields S.Shields S.Shields S.Shields S.Shields D.House D.House S.Shields	M.Burnett M.Burnett M.Burnett M.Burnett M.Burnett M.Burnett M.Burnett H.Clinton-Dix M.Burnett	M.Hyde M.Hyde M.Hyde M.Hyde M.Hyde H.Clinton-Dix M.Hyde H.Clinton-Dix	D.House D.House C.Hayward M.Hyde	<u>3rd S</u>

INDIVIDUAL STATISTICS, OFFENSE

RUS	HII	NG	E.L	acy			:	J.S	tarks			:	D.H	larris	;		:	A.F	lodge	ers		:	J.K	uhn			:	R.C	obb			
			No	<u>Yds</u>	Avg	Lg	<u>TD</u> :	No	Yds	Avg	Lg	<u>TD</u> :	No	Yds	Avg	Lg	TD:	No	Yds	Avg	Lg	<u>TD</u> :	No	<u>Yds</u>	Avg	Lg	<u>TD</u> :	No	Yds	Avg	Lg]	ΓD
9/4	at	Sea	12	34	2.8	15	0 :	7	37	5.3	12	0 :	1	7	7.0	7	0 :	0	0	0.0	0	0 :	1	2	2.0	2t	1 :	0	0	0.0	Ō	0
9/14		NYJ	13	43	3.3	10	0:	0	0	0.0	0	0:	0	0	0.0	0	0:	6	28	4.7	11	0:	1	3	3.0	3	0:	2	6	3.0	4	0
9/21	at	Det	11	36	3.3	17	0 :	8	38	4.8	15	0 :	3	2	0.7	4	0 :	0	0	0.0	0	0 :	0	0	0.0	0	0 :	0	0	0.0	0	0
9/28	at	Chi	17	48	2.8	10	1 :	0	0	0.0	0	0 :	0	0	0.0	0	0 :	1	8	8.0	8	0 :	0	0	0.0	0	0 :	0	0	0.0	0	0
10/2		Min	13	105	8.1	29	2:	12	46	3.8	17	0:	0	0	0.0	0	0 :	0	0	0.0	0	0 :	2	6	3.0	3	0:	0	0	0.0	0	0
10/12	at	Mia	14	40	2.9	10	0 :	8	31	3.9	12	0 :	0	0	0.0	0	0 :	7	34	4.9	9	0 :	4	15	3.8	5	0 :	1	1	1.0	1	0
10/19		Car	12	63	5.3	11	1:	7	36	5.1	14	1:	2	-1	-0.5	7	0 :	3	21	7.0	16	0 :	2	4	2.0	5	0:	1	2	2.0	2	0
10/26	at	NO	13	59	4.5	19	0 :	2	5	2.5	3	0 :	2	4	2.0	4	0 :	2	21	10.5	14t	1 :	0	0	0.0	0	0 :	0	0	0.0	0	0
11/9		Chi	14	50	3.6	16	0:	5	10	2.0	6	0:	8	52	6.5	12	0:	0	0	0.0	0	0 :	5	20	4.0	7	0:	0	0	0.0	0	0
11/16		Phi	10	69	6.9	37	1:	8	9	1.1	7	0:	0	0	0.0	0	0 :	3	32	10.7	16	0 :	1	3	3.0	3	0 :	0	0	0.0	0	0
11/23	at	Min					:					:					;					:					:					
11/30		NE					:					:					:					:					:					
12/8		Atl					:					:					:					:					:					
12/14	at	Buf					:					:					:					:					:					
12/21	at	TB					:					:					:					:					:					
12/28		Det					:					:					:					:					:					
SEASO	NC		129	547	4.2	37	5 :	57	212	3.7	17	1:	16	64	4.0	12	0 :	22	144	6.5	16	1:	16	53	3.3	7	1:	4	9	2.3	4	0
CARE	ER		413	1725	4.2	60	16	379	1639	4.3	41	6:	59	263	4.5	24	2:	355	1706	4.8	35	19	181	559	3.1	18	13	20	224	11.2	67	0

PASSING	A.R	odgers								M.I	lynn							
	Att	Com	Pct	Yds	Sk/Yd	TD	Lg	<u>Int</u>	Rtng	Att	Com	Pct	Yds	Sk/Yd	TD	<u>Lg</u>	<u>Int</u>	Rtng
9/4 at Sea	33	23	69.7	189	3/14	1	23	1	81.5	1				(Did Not Play				
9/14 NYJ	42	25	59.5	346	4/36	3	80t	0	109.8	1				(Did Not Play	r)			
9/21 at Det	27	16	59.3	162	2/15	1	18	0	88.8	1				(Did Not Play	r)			
9/28 at Chi	28	22	78.6	302	1/0	4	46	0	151.2	1				(Did Not Play	r)			
10/2 Min	17	12	70.6	156	2/14	3	66t	0	138.7	5	3	60.0	22	0/0	0	9	1	30.8
10/12 at Mia	42	24	57.1	264	3/16	3	28	0	99.7	1				(Did Not Play	r)			
10/19 Car	22	19	86.4	255	2/14	3	59t	0	154.5	2	0	0.0	0	0/0	0	0	0	39.6
10/26 at NO	39	28	71.8	418	3/19	1	70t	2	93.8	1	1	100.0	8	1/5	0	8	0	100.0
11/9 Chi	27	18	66.7	315	0/0	6	73t	0	145.8	5	1	20.0	4	0/0	0	4	0	39.6
11/16 Phi	36	22	61.1	341	1/2	3	64	0	120.3	2	2	100.0	26	0/0	0	14	0	118.8
11/23 at Min										1								
11/30 NE										1								
12/8 Atl										1								
12/14 at Buf										1								
12/21 at TB										1								
12/28 Det										1								
SEASON	313	209	66.8	2748	21/130	28	80t	3	120.1	15	7	46.7	60	1/5	0	14	1	29.9
CAREER	3268	2154	65.9	26945	253/1559	216	93t	55	106.4	356	218	61.2	2535	38/202	17	80t	11	85.8

PASS	<u> </u>	<u>IG</u>		Izien	Det	Vala	CI-W-I	TD		lt	D4
0/4	- 1	0	Att	Com	Pct	<u>Yds</u>	Sk/Yd	TD	Lg	<u>Int</u>	Rtng
	at	Sea					nactive)				
9/14		NYJ					nactive)				
9/21	at	Det				(Ir	nactive)				
9/28	at	Chi				(Ir	nactive)				
10/2		Min				(Ir	nactive)				
10/12	at	Mia					nactive)				
10/19		Car				(Ir	nactive)				
10/26	at	NO				(Ir	nactive)				
11/9		Chi				(Ìr	nactive)				
11/16		Phi				(Ir	nactive)				
11/23	at	Min				,	,				
11/30		NE									
12/8		Atl									
12/14	at	Buf									
12/21	at	TB									
12/28		Det									
SEASC	NC		0	0		0	0/0	0		0	
CAREE	ΞR		90	55	61.1	717	3/26	1	52	5	66.8

INDIVIDUAL STATISTICS, OFFENSE

RECEIVING D.Adams	:	B.Bostick	J.Boykin R.Cobb	J.Janis J.Nelson
9/4 at Sea 0 0 9/14 NYJ 5 50 9/21 at Det 2 11 9/28 at Chi 2 18 10/2 Min 1 11 10/12 at Mia 6 77 10/19 Car 1 21 10/26 at NO 7 75	Avg Lg TD 1 1 1 1 1 1 1 1 1	No Yds Avg Lg TD 0 0 0.0 0 0 0 0 0.0 0 0 0 0 0 0 0 0 0 0 0 0 0 0 0 1 2 2.0 2 0 0 0 1 1 1 1 1 1.0 1 1 1 1 1	0 0 0.0 0 0 0 6 58 1 6 6.0 6 0 5 39 1 11 11.0 11 0 3 29 (Inactive) 7 113 (Inactive) 5 58 0 0 0.0 0 0 6 121 0 0 0 0.0 0 0 5 126 0 0 0.0 0 0 4 72	Avg Lg TD No Yds Avg Lg TD No Yds Avg Lg TD 9.7 23 1 (Inactive) 9 9 83 9.2 16 0 7.8 14 2 (Inactive) 5 59 11.8 18 0 16.1 46 2 0 0 0.0 0 10 108 10.8 23 2 11.3 20 1 2 16 8.0 9 0 1 66 66.0 66t 1 11.6 28 1 0 0 0 0 9 107 11.9 22 1 20.2 47 1 (Inactive) 4 80 20.0 59t 1 25.2 70t 1 (Inactive) 3 25 8.3 9 18.0 29 1 (Inactive) 6 152
11/23 at Min 11/30 NE 12/8 Atl 12/14 at Buf 12/21 at TB 12/28 Det		. ,		
	0.6 24 3:	2 3 1.5 2 1 9 123 13.7 26 2		14.4 70t 10 : 2 16 8.0 9 0 : 60 998 16.6 80t 9 13.4 70t 23 : 2 16 8.0 9 0 362 5588 15.4 93t 45
RECEIVING A.Quarles		R.Rodgers	R.Taylor D.Harris	
				Avg Lg TD :No Yds Avg Lg TD :No Yds Avg Lg TD
9/4 at Sea 3 26 9/14 NYJ 1 8	8.7 18 0 : 8.0 8 0 : 10.8 18 1 : 0.0 0 0 : 9.5 10 0 : 5.5 7 1 :	0 0 0.0 0 0 0 0 0.0 0 0 0 0 0.0 0 0 2 52 26.0 43 0 0 0 0.0 0 0 0 0 0.0 0	0 0 0.0 0 0 0 0	0.0 0 0:0 0 0.0 0 0:3 11 3.7 12 0 11.0 11 0:1 5 5.0 5 0:2 18 9.0 11 0 0.0 0 0:0 0 0.0 0 0:1 11.0 11 0 0.0 0 0:0 0 0.0 0 0:1 9 9.0 9 0 0.0 0 0:0 0 0.0 0 0:1 11 11.0 11 0 0.0 0 0:1 3 3.0 3 0:3 27 9.0 21 0 0.0 0 0:0 0 0.0 0 0:0 0 0.0 0 0:0 0 0.0 0
11/23 at Min	9.0 9 0 9.5 13 0 5.0 6 1 17.5 24 0	1 1 1.0 1 0 4 58 14.5 22 0 2 6 3.0 4 0 1 19 19.0 19 0	(Not With Team) 0 0	0.0 0 0 0 0 0 0 0 0 0 0 0 3 10 3.3 5 0 0.0 0 0 0 0 0 0 8 123 15.4 67 0 0.0 0 0 0 0 0 0 0 0 0 0 0 0 0 0 0 0
11/30 NE 12/8 Atl 12/14 at Buf 12/21 at TB 12/28 Det				
	9.5 24 3 0.2 24 6			11.0 11 0 2 8 5.0 5 0 27 322 11.9 67 2 8.0 11 0 74 501 6.8 32 8 62 579 9.3 67 2
RECEIVING J.Starks	· [1	K.Dorsey No Yds Avg Lg TD	J.Perillo No Yds Avg Lg TD	i i i i i i i i i i i i i i i i i i i
9/4 at Sea 2 11	5.5 11 0	(Practice Squad)	(Practice Squad)	
	0.0 0 0:	(Practice Squad) (Practice Squad)	: (Practice Squad) : (Practice Squad)	
	0.0 0 0:	(Practice Squad) (Practice Squad)	: (Practice Squad) : (Practice Squad)	
10/12 at Mia 2 11 10/19 Car 1 7	5.5 0 0 7.0 11 0	0 0 0 0 0 1 4 4.0 4 0	(Practice Squad) (Practice Squad)	
10/26 at NO 0 0	0.0 0 0:	0 0 0 0 0	(Practice Squad)	
	0.0 0 0: 8.5 14 0:	(Injured Reserve) (Injured Reserve)	: (Practice Squad) : 0 0 0.0 0 0 : : : : : : : : : : : : :	
12/8 Atl 12/14 at Buf 12/21 at TB				
	5.3 14 0	1 4 4.0 4 0		
CAREER 54 399	7.4 23 1	1 4 4.0 4 0	0 0 0.0 0 0	i i

INDIVIDUAL STATISTICS, OFFENSE

RUS	НІ	<u>NG</u>		E.L	асу									J.S	tark	s						:		A.F	Rodg	ers						
				Firs	st Ha	lf		;	Seco	nd H	alf			Fire	st Ha	alf			Sec	ond I	Half	:		Firs	st Ha	alf		,	Sec	ond I	Half	
			No	Yds	Avg	Lg	TD	No	<u>Yds</u>	Avg	Lg	TD:	No	<u>Yds</u>	Avg	Lg	TD	No	<u>Yds</u>	Avg	Lg	TD:	No	<u>Yds</u>	Avg	Lg	TD	No	Yds	Avg	Lg	TD
9/4	at	Sea	8	29	3.6	15	0	4	5	1.3	3	0 :	4	14	3.5	6	0	3	23	7.7	12	0 :	0	0	0.0	Ō	0	0	0	0.0	Ō	0
9/14		NYJ	3	5	1.7	3	0	10	38	3.8	10	0	0	0	0.0	0	0	0	0	0.0	0	0 :	4	30	7.5	11	0	2	-2	-1.0	-1	0
9/21	at	Det	7	22	3.1	7	0	4	14	3.5	17	0 :	8	38	4.8	15	0	0	0	0.0	0	0:	0	0	0.0	0	0	0	0	0.0	0	0
9/28	at	Chi	6	21	3.5	9	1	11	27	2.5	10	0	0	0	0.0	0	0	0	0	0.0	0	0 :	0	0	0.0	0	0	1	8	8.0	8	0
10/2		Min	6	59	9.8	29	0	7	46	6.6	11t	2	4	10	2.5	5	0	8	36	4.5	17	0 :	0	0	0.0	0	0	0	0	0.0	0	0
10/12	at	Mia	8	19	2.4	9	0	6	21	3.5	10	0	3	-2	-0.7	1	0	5	33	6.6	12	0 :	5	18	3.6	8	0	2	16	8.0	9	0
10/19		Car	9	46	5.1	11	1	3	17	5.7	11	0	5	20	4.0	13t	1	2	16	8.0	14	0 :	2	19	9.5	16	0	1	2	2.0	2	0
10/26	at	NO	6	19	3.2	10	0	7	40	5.7	19	0 :	2	5	2.5	3	0	0	0	0.0	0	0:	0	0	0.0	0	0	2	21	10.5	14t	1
11/9		Chi	9	36	4.0	16	0	5	14	2.8	6	0	2	1	0.5	4	0	3	9	3.0	6	0 :	0	0	0.0	0	0	0	0	0.0	0	0
11/16		Phi	7	21	3.0	10	1	3	48	16.0	37	0	0	0	0.0	0	0	8	9	1.1	7	0 :	2	16	8.0	16	0	1	16	16.0	16	0
11/23	at	Min																				:										
11/30		NE																				:										
12/8		Atl										:										:										
12/14	at	Buf																				:										
12/21	at	TB										:										:										
12/28		Det																				:										
SEAS	ON		69	277	4.0	29	3	60	270	4.5	37	2	28	86	3.1	15	1	29	126	4.3	17	0	13	83	6.4	16	0	9	61	6.8	16	1

PAS	SII	NG	Α	.Rodg	jers															
			F	irst Ha	alf							9	Second	Half						
			<u>Att</u>	Com	<u>Pct</u>	<u>Yds</u>	Sk/Yd	TD	Lg	<u>Int</u>	Rtng	Att	Com	Pct	<u>Yds</u>	Sk/Yd	<u>TD</u>	Lg	<u>Int</u>	Rtng
9/4	at	Sea	18	14	77.8	86	1/0	0	18	0	86.6	15	9	60.0	103	2/14	1	23	1	75.1
9/14		NYJ	30	16	53.3	183	2/14	1	24	0	83.1	12	9	75.0	163	2/22	2	80t	0	156.3
9/21	at	Det	12	6	50.0	66	2/15	1	16	0	94.4	15	10	66.7	96	0/0	0	18	0	84.3
9/28	at	Chi	17	13	76.5	184	0/0	2	43	0	150.1	11	9	81.8	118	1/0	2	46	0	150.9
10/2		Min	14	9	64.3	112	2/14	3	66t	0	128.6	3	3	100.0	44	0/0	0	21	0	118.8
10/12	at	Mia	21	12	57.1	132	2/15	1	28	0	91.8	21	12	57.1	132	1/1	2	24	0	107.6
10/19		Car	17	15	88.2	194	1/10	2	59t	0	153.4	5	4	80.0	61	1/4	1	33	0	157.1
10/26	at	NO	18	13	72.2	278	1/10	1	70t	0	132.9	21	15	71.4	140	2/9	0	20	2	49.8
11/9		Chi	24	18	75.0	315	0/0	6	73t	0	156.3	3	0	0.0	0	0/0	0	0	0	39.6
11/16		Phi	25	18	72.0	279	1/2	2	64	0	135.3	11	4	36.4	62	0/0	1	32t	0	86.2
11/23	at	Min																		
11/30		NE																		
12/8		Atl																		
12/14	at																			
12/21	at	TB																		
12/28		Det																		
SEAS	ON		196	134	68.4	1829	12/80	19	73t	0	130.3	117	75	64.1	919	9/50	9	80t	3	103.2

<u>PASSING</u>	M	.Flynr	1															
	Fi	rst Ha	alf								Secon	d Half						
	Att	Com			Sk/Yd	<u>TD</u>	Lg	<u>Int</u>	Rtng	Att	Com	Pct	<u>Yds</u>	Sk/Yd	TD	Lg	<u>Int</u>	Rtng
9/4 at Sea			(D	id Not	Play)								(Did Not	Play)				
9/14 NYJ				id Not									(Did Not					
9/21 at Det				id Not									(Did Not					
9/28 at Chi				id Not									(Did Not	Play)				
10/2 Min	0	0	0.0	0	0/0	0	0	0	0.00	5	3			0/0	0	9	1	30.8
10/12 at Mia				id Not									(Did Not					
10/19 Car	0	0	0.0	0	0/0	0	0	0	0.00	2	0		0	0/0	0	0	0	39.6
10/26 at NO	0	0	0.0	0	0/0	0	0	0	0.00	1	1	100.0	8	1/5	0	8	0	100.0
11/9 Chi	0	0	0.0	0	0/0	0	0	0	0.00	5	1	20.0	4	0/0	0	4	0	39.6
11/16 Phi	0	0	0.0	0	0/0	0	0	0	0.00	2	2	100.0	26	0/0	0	14	0	118.8
11/23 at Min																		
11/30 NE																		
12/8 Atl																		
12/14 at Buf																		
12/21 at TB																		
12/28 Det																		
SEASON	0	0		0	0/0	0		0		15	7	46.7	60	1/5	0	14	1	29.9

INDIVIDUAL STATISTICS, OFFENSE

REC	EI'	VIN	<u>G</u> D.	Adams							;	B.I	3ost	ick								. J.	Boyk	in							
			Fir	st Half			Se	con	d Hal	f		Fir	st H	alf			Se	con	d Ha	lf		Fi	rst H	alf			Se	cor	nd Ha	ılf	
			No	Yds Avg	Lg	TD	No	Yds	<u>Avg</u>	Lg	TD	No	Yds	Avg	Lg	TD	No 1	Yds	Avg	Lg	TD	No	Yds	Avg	Lg	TD	No	Yds	Avg	Lg	TD
9/4	at	Sea	0	0 0.0	Ō	0	0	0	0.0	Ō	0			_	-(I	Inactiv	e)		_	_		: 0	0	0.0	Ō	0	0	0	0.0	Ō	0
9/14		NYJ	3	36 12.0	24	0	2	14	7.0	9	0	0	0	0.0	0	0	0	0	0.0	0	0	: 1	6	6.0	6	0	0	0	0.0	0	0
9/21	at	Det	0	0 0.0	0	0	2	11	5.5	9	0	0	0	0.0	0	0	0	0	0.0	0	0	: 0	0	0.0	0	0	1	11	11.0	11	0
9/28	at	Chi	1	15 15.0	15	0	1	3	3.0	3	0	0	0	0.0	0	0	0	0	0.0	0	0	:			(Inactive	9)				
10/2		Min	1	11 11.0	11	1	0	0	0.0	0	0	0	0	0.0	0	0	0	0	0.0	0	0	:			(Inactive	e)				
10/12	at	Mia	4	41 10.3	18	0	2	36	18.0	24	0	0	0	0.0	0	0	0	0	0.0	0	0	:			(Inactive	e)				
10/19		Car	0	0 0.0	0	0	1	21	21.0	21t	1 :	0	0	0.0	0	0	1	2	2.0	2	0	: 0	0	0.0	0	0	0	0	0.0	0	0
10/26	at	NO	2	30 15.0	16	0	5	45	9.0	13	0	0	0	0.0	0	0	0	0	0.0	0	0	: 0	0	0.0	0	0	0	0	0.0	0	0
11/9		Chi	1	10 10.0	10	0	0	0	0.0	0	0	1	1	1.0	1t	1	0	0	0.0	0	0	: 0	0	0.0	0	0	0	0	0.0	0	0
11/16		Phi	1	6 6.0	6t	1	1	7	7.0	7	0				(1	Inactiv	e)					: 0	0	0.0	0	0	0	0	0.0	0	0
11/23	at	Min																				:									
11/30		NE																				:									
12/8		Atl																				:									
12/14	at	Buf										:										:									
12/21	at	TB																				:									
12/28		Det																				:									
SEAS	ON		13	149 11.5	24	2	14	137	9.8	24	1	1	1	1.0	1	1	1	2	2.0	2	0	: 1	6	6.0	6	0	1	11	11.0	11	0

REC	Εľ	VINC	<u>3</u> R.	Cob	b								J.,	Janis	S								J .l	Nelson							
			Fir	st H	alf			Se	cond	l Hal	f		Fi	rst F	lalf			Se	con	d Ha	lf		Fi	rst Half			Se	ecor	nd Ha	ılf	
			No	Yds	Avq	Lq	TD	No	Yds	Avg	Lg	TD	: <u>No</u>	Yds	Avg	Lq	TD	No	Yds	Avg	Lq	TD	: <u>No</u>	Yds Avg	Lg	TD	No	Yds	Avq	Lq	TD
9/4	at	Sea	3	19	6.3	11	0	3	39	13.0	23	1	:		_	(Inactiv	/e)			_		: 4	31 7.8	16	0	5	52	10.4	15	0
9/14		NYJ	4	38	9.5	14	1	1	1	1.0	1t	1	:			(Inactiv	/e)					: 4	66 16.5	23	0	5	143	28.6	80t	1
9/21	at	Det	2	22	11.0	13	0	1	7	7.0	7	0	:			(Inactiv	re)					: 3	34 11.3	16	0	2	25	12.5	18	0
9/28	at	Chi	3	37	12.3	22t	1	4	76	19.0	46	1	: 0	0	0.0	0	0	0	0	0.0	0	0	: 6	69 11.5	23	1	4	39	9.8	15	1
10/2		Min	1	8	8.0	8t	1	2	26	13.0	20	0	: 0	0	0.0	0	0	2	16	8.0	9	0	: 1	66 66.0	66t	1	0	0	0.0	0	0
10/12	at	Mia	2	42	21.0	28	0	3	16	5.3	7	1	. 0	0	0.0	0	0	0	0	0.0	0	0	: 5	42 8.4	14	1	4	65	16.3	22	0
10/19		Car	5	88	17.6	47	1	1	33	33.0	33	0	:			((Inactiv	/e)					: 4	80 20.0	59t	1	0	0	0.0	0	0
10/26	at	NO	4	106	26.5	70t	1	1	20	20.0	20	0	:			(Inactiv	/e)					: 1	8 8.0	8	0	2	17	8.5	9	0
11/9		Chi	4	72	18.0	29	1	0	0	0.0	0	0	:			(Inactiv	/e)					: 6	152 25.3	73t	2	0	0	0.0	0	0
11/16		Phi	8	97	12.1	22	0	2	32	16.0	20	0	:			(Inactiv	/e)					: 4	109 27.3	64	1	0	0	0.0	0	0
11/23	at	Min											:										:								
11/30		NE											:										:								
12/8		Atl											:										:								
12/14	at	Buf											:										:								
12/21	at	TB											:										:								
12/28		Det											:										:								
SEAS	ON		36	529	14.7	70t	6	18	250 1	13.9	46	4	. 0	0	0.0	0	0	2	16	8.0	9	0	: 38	657 17.3	73t	7	22	341	15.5	80t	2

REC	Eľ	VINC	<u>3</u> A.	Qua	rless	;							R.I	Rod	gers							:	E.L	_acy							
			Fir	st H	alf			Se	cond	d Hal	f		Fir	st F	lalf			Se	con	d Ha	lf	:	Fir	st Half			Se	con	d Ha	lf	
			No	Yds	Avg	Lg	TD	No	Yds	Avg	Lg	TD:	No	Yds	Avg	Lg	TD	No	<u>Yds</u>	<u>Avg</u>	Lg	<u>TD : N</u>	lo	Yds Avg	Lg	TD	No	Yds	<u>Avg</u>	Lg	TD
9/4	at	Sea	3	26	8.7	18	0	0	0	0.0	Ō	0	0	0	0.0	Ō	0	0	0	0.0	Ō	0 :	2	-1 -0.5	4	0	1	12	12.0	12	0
9/14		NYJ	1	8	8.0	8	0	0	0	0.0	0	0 :	0	0	0.0	0	0	0	0	0.0	0	0 :	2	18 9.0	11	0	0	0	0.0	0	0
9/21	at	Det	1	10	10.0	10	1	3	33	11.0	18	0	0	0	0.0	0	0	0	0	0.0	0	0 :	0	0.0	0	0	1	9	9.0	9	0
9/28	at	Chi	0	0	0.0	0	0	0	0	0.0	0	0 :	2	52	26.0	43	0	0	0	0.0	0	0 :	1	11 11.0	11	0	0	0	0.0	0	0
10/2		Min	2	19	9.5	10	0	0	0	0.0	0	0 :	0	0	0.0	0	0	0	0	0.0	0	0 :	2	6 3.0	3	0	1	21	21.0	21	0
10/12	at	Mia	1	7	7.0	7	0	1	4	4.0	4t	1	0	0	0.0	0	0	0	0	0.0	0	0 :	0	0.0	0	0	0	0	0.0	0	0
10/19		Car	1	9	9.0	9	0	0	0	0.0	0	0	1	1	1.0	1	0	0	0	0.0	0	0 :	2	5 2.5	5	0	1	5	5.0	5	0
10/26	at	NO	1	13	13.0	13	0	1	6	6.0	6	0	2	36	18.0	22	0	2	22	11.0	17	0 :	3	85 28.3	67	0	5	38	7.6	12	0
11/9		Chi	2	10	5.0	6	1	0	0	0.0	0	0 :	1	2	2.0	2	0	1	4	4.0	4	0 ;	3	68 22.7	56t	1	0	0	0.0	0	0
11/16		Phi	2	35	17.5	24	0	0	0	0.0	0	0 :	1	19	19.0	19	0	0	0	0.0	0	0 :	2	13 6.5	8	0	1	32	32.0	32t	1
11/23	at	Min										:										:									
11/30		NE																				:									
12/8		Atl																				:									
12/14	at	Buf										:										:									
12/21	at	TB																				:									
12/28		Det										:										:									
SEAS	ON		14	137	9.8	24	2	5	43	8.6	18	1 :	7	110	15.7	43	0	3	26	8.7	17	0:	17	205 12.1	67	1	10	117	11.7	32t	1

INDIVIDUAL STATISTICS, DEFENSE

			S.B	arrir	ngtor	ı		J.E	Boyd			:	C.E	Bradford			M.E	Burr	nett		:	J.B	ush			:	H.C	lint	on-D	ix	
9/4	at	Sea	UT 0	<u>A</u>	<u>Sk</u> 0-0	<u>Int</u> 0-0	PD 0	<u>UT</u>	<u>A</u>	<u>Sk</u> 0-0	<u>Int</u> 0-0	PD 0	UT	A Sk (Inactiv	<u>Int</u> e)	PD	<u>UT</u>	<u>A</u> 2	<u>Sk</u> 0-0	<u>Int</u> 0-0	PD :	<u>UT</u>	<u>A</u>	Sk 0-0	<u>Int</u> 0-0	<u>PD</u> :	<u>UT</u> 4	<u>A</u> 2	<u>Sk</u> 1-0	<u>Int</u> 0-0	<u>PD</u> 1
9/14		NYJ	0	0	0-0	0-0	0	2	2	0-0	0-0	0:		(Inactiv	e)		8	2	0-0	0-0	1 :	0	0	0-0	0-0	0 :	0	1	0-0	0-0	0
9/21	at	Det	3	1	0-0	0-0	0	2	4	0-0	0-0	0 :		(Inactiv	e)		3	1	0-0	0-0	0 :	0	0	0-0	0-0	0 :	1	1	0-0	1-9	2
9/28	at	Chi	0	0	0-0	0-0	0	0	2	0-0	0-0	0:		(Inactiv	e)		: 12	2	0-0	0-0	0 :	2	0	0-0	0-0	0:	6	0	0-0	0-0	0
10/2		Min		(Ir	nactive	:)			(1	nactive)	:		(Inactiv	e)		10	1	0-0	0-0	0 :	0	0	0-0	0-0	0 :	5	1	0-0	0-0	0
10/12	at	Mia		(Ir	nactive	:)		0	1	0-0	0-0	0:		(Inactiv	e)		: 4	1	0-0	0-0	0:	2	0	0-0	0-0	0:	8	1	0-0	0-0	1
10/19		Car	3	2	0-0	0-0	0	0	1	0-0	0-0	0 :		(Inactiv	e)		6	1	0-0	0-0	0 :	2	1	0-0	0-0	1 :	8	1	0-0	0-0	0
10/26	at	NO	6	4	0-0	0-0	0	0	0	0-0	0-0	0:		(Inactiv	e)		:	(Inactive	e)	:	0	0	0-0	0-0	0:	4	4	0-0	0-0	0
11/9		Chi	2	1	1-9	0-0	0	4	0	0-0	0-0	0 :		(Inactiv	e)		: 4	2	1-8	0-0	1 :	0	0	0-0	0-0	0:	2	2	0-0	0-0	1
11/16		Phi	1	0	0-0	0-0	0	3	0	0-0	0-0	0 :		(Inactiv	e)		. 8	1	0-0	0-0	0 :	0	0	0-0	0-0	0 :	7	1	0-0	0-0	0
11/23	at	Min										:					:				:					:					
11/30		NE										:					:				:					:					
12/8		Atl						:				:					:				:					:					
12/14	at	Buf										:					:				:					:					
12/21	at	TB										:					:				:					:					
12/28		Det										:					:				:					:					
SEAS	ON		15	8	1-9	0-0	0	11	11	0-0	0-0	0 :	0	0 0-0	0-0	0	: 61	13	1-8	0-0	2 :	6	1	0-0	0-0	1:	45	14	1-0	1-9	5
CARE	ER		15	8	1-9	0-0	0	15	15	0-0	0-0	0 :	0	0 0-0	0-0	0	330 1	09	4-36	6-1	39 :	82	26	1.5-13	4-42	32	45	14	1-0	1-9	5

			M.D	ani	els			J	.EII	liott			:	D.C	ЭOС	odson		:	L.G	uio	n			A.H	awk	(:	С.Н	ayw	/ard	
			<u>UT</u>	Α	Sk	Int	PD	: ບ	Т	Α	Sk	Int I	: סכ	UT	Α	Sk Int	PD	: 1	UT	Α	Sk	<u>Int</u>	PD	UT	Α	Sk	<u>Int</u>	PD:	UT	Α	Sk Int	PD
9/4	at	Sea	5	<u>A</u> 3	0-0	0-0	0	: -		_(In	active)		— :	_	((Inactive)		: '	1	<u>A</u>	0-0	0-0	0	5	2	0-0	0-0	0 :	2	0	0-0 $0-0$	
9/14		NYJ	5	1	1-7	0-0	0	:		(In	active)		:		((Inactive)		:	2	3	0-0	0-0	0 :	4	5	0-0	0-0	0:	0	0	0-0 0-0	0
9/21	at	Det	2	3	0-0	0-0	0	:	0	0	0-0	0-0	0 :		((Inactive)		:	3	2	0-0	0-0	0	6	0	0-0	0-0	0 :	1	0	0-0 0-0	0
9/28	at	Chi	1	2	0-0	0-0	0	:	1	0	0-0	0-0	0 :		((Inactive)		:	0	2	0-0	0-0	0	12	3	0-0	0-0	0 :	3	0	0-0 0-0	0
10/2		Min	3	1	1.5-13	0-0	0	:	0	0	0-0	0-0	0 :		((Inactive)		:	4	2	1.5-11	0-0	0	6	2	0-0	0-0	1:	1	2	0-0 0-0	2
10/12	at	Mia	2	2	0-0	0-0	0	:	0	0	0-0	0-0	0:		((Inactive)		:	4	3	0-0	0-0	0 :	2	1	0-0	0-0	0:	2	0	0-0 1-10	1
10/19		Car	1	1	0-0	0-0	0	:	0	0	0-0	0-0	0 :		((Inactive)		:	1	1	0-0	0-0	0	5	1	0-0	0-0	1:	2	1	0-0 1-21	1
10/26	at	NO	8	0	0-0	0-0	0	:	0	0	0-0	0-0	0 :	0	0	0-0 0-0	0	:	4	1	0-0	0-0	0	4	2	0-0	0-0	0 :	5	0	0-0 0-0	0
11/9		Chi	0	2	0-0	0-0	0	:	1	0	0-0	0-0	0 :		((Inactive)		:	0	1	0-0	0-0	0	3	2	0-0	0-0	1:	2	0	0-0 1-82t	1
11/16		Phi	1	2	0-0	0-0	0	:		(In	active)		:		((Inactive)		:	3	2	1-7	0-0	0	5	1	0-0	0-0	0 :	2	0	0-0 0-0	0
11/23	at	Min						:		,	,		:			,		:										:				
11/30		NE						:					:					:										:				
12/8		Atl						:					:					:					:					:				
12/14	at	Buf						:					:					:										:				
12/21	at	TB						;					:					:										:				
12/28		Det						:					:					:					:					:				
SEAS	NC		28	17	2.5-20	0-0	0	:	2	0	0-0	0-0	0 :	0	0	0-0 0-0	0	:	22	19	2.5-18	0-0	0	52	19	0-0	0-0	3 :	20	3	0-0 3-113	5
CARE	ER		61	40	11-74.5	0-0	1	:	2	0	0-0	0-0	0 :	0	0	0-0 0-0	0	:	87	83	7.5-39	0-0	3	786	310 18	3.5-126.5	9-121	42	70	20	0-0 9-194	31

			D.H	ouse	•			· M	.Ну	de				В.,	lon	es			:	D.J	one	s			J.La	attin	ore		:	C.M	att	news		
			UT	<u>A</u>	Sk	<u>Int</u>	PD	<u>U</u>	Γ.	A	Sk	<u>Int</u>	PD	UT	<u>A</u>	<u>Sk</u> 0-0	<u>Int</u>	PD 0	:	UT	Α	<u>Sk</u> 0-0	<u>Int</u> 0-0	PD 0	UT 0	<u>A</u>	<u>Sk</u> 0-0	<u>Int</u> 0-0	PD:	<u>UT</u>	<u>A</u>	Sk	<u>Int</u>	PD
9/4	at	Sea	0	0	0-0	0-0	0	:	2	2	0-0	0-0	0	4	2	0-0	0-0	0	:	4	1	0-0	0-0	0	: 0	0	0-0	0-0	0 :	3	2	0-0	0-0	0
9/14		NYJ	2	1	0-0	0-0	2	:	3	0	0-0	0-0	0	:	(Inactiv	re)		:	2	1	0-0	0-0	0	: 5	4	0-0	0-0	0:	4	1	1-3	0-0	1
9/21	at	Det	3	0	0-0	1-0	1	:	5	1	0-0	0-0	1		(Inactiv	re)		:	1	1	0-0	0-0	0	: 8	3	0-0	0-0	0 :	3	1	0-0	0-0	1
9/28	at	Chi	0	1	0-0	0-0	0	:	4	0	0-0	0-0	2	:	(Inactiv	re)		:	1	1	1-4	0-0	0	: 5	4	0-0	0-0	1:	1	1	0-0	1-40	1
10/2		Min	1	1	0-0	0-0	0	:	3	1	0-0	0-0	1	0	0	0-0	0-0	0	:	0	2	0-0	0-0	0	: 4	3	0-0	1-10	1:	1	1	0-0	0-0	0
10/12	at	Mia	2	0	0-0	0-0	1	:	6	0	0-0	0-0	0	1	0	0-0	0-0	1	:		(1	nactive	e)		: 0	2	0-0	0-0	0:	0	0	0-0	0-0	1
10/19		Car	1	1	0-0	0-0	1	:	3	2	0-0	0-0	0	0	0	0-0	0-0	0	:		(Ì	nactive	e)		: 3	0	0-0	0-0	0 :	3	1	0.5-3.5	0-0	0
10/26	at	NO	5	0	0-0	0-0	2	:	5	1	0-0	0-0	- 1	. 0	0	0-0	0-0	0	:		Ì	nactive	e)		: 1	1	0-0	0-0	0 :	3	2	1-5	0-0	0
11/9		Chi	2	1	0-0	0-0	2	:	1	0	0-0	1-9	2	0	0	0-0	0-0	0	:	1	0`	0-0	0-0	0	:	(Inactiv	re)		9	1	1-5	0-0	0
11/16		Phi	1	1	0-0		0	:	3	1	0-0	0-0	2	. 0	0	0-0	0-0	Ō	:	2	1	0-0	0-0	Ō	. 0	0`	0-0	0-0	0 :	4	1	1-10	0-0	Ĭ
11/23	at	Min						:						:					:						:				:					
11/30		NE						:											:						:				:					
12/8		Atl						:											:						:				:					
12/14	at	Buf						:											:						:				:					
12/21	at	TB						:						:					:						:				•					
12/28		Det						:											:										:					
SEAS	NC		17	6	0-0	1-0	9	: з	5	8	0-0	1-9	9	5	2	0-0	0-0	1	:	11	7	1-4	0-0	0	: 26	17	0-0	1-10	2:	31	11	4.5-26.5	1-40	5
CARE	ER		60	13	2-9	2-11	35	. 7	3 2	24	1-10	1-9	13	202	85	10-66	0-0	9	:	21	16	1.5-19.5	0-0	0	54	24	2-2	1-10	2	252 1	10	54.5-346	5-149	31

INDIVIDUAL STATISTICS, DEFENSE

		A	.Mulı	ımba				: м.	Nea	ı			M.F	en	nel			: ,	J.Pe	epp	ers		:	N.P	erry	,		:	S.R	ich	ardso	n	
		ι	IT A	\ S	<u>k</u>	Int	PD	UT	Α	Sk	Int	PD	UT	Α	Sk	Int	PD		UT	Α	Sk	Int	PD:	UT	Α	Sk	Int	PD:	UT	Α	Sk	Int	PD
9/4	at	Sea	0 0		-0	0-0	0	: 3	2	0-0	0-0	0		_(Inactiv			: '	4	0	0-0	0-0	0 :	2	0	0-0	0-0	1 :	0	0	0-0	0-0	0
9/14		NYJ	0 () 0-	-0	0-0	0	: 2	1	0-0	0-0	0		(Di	d Not	Play)		:	2	1	0-0	0-0	2 :	2	0	0-0	0-0	0 :	0	0	0-0	0-0	0
9/21	at	Det	(Injur	ed Res	serv	e)		: 3	2	1-2	0-0	0		(Inactiv	/e)		:	2	0	1-6	0-0	0 :	2	2	0-0	0-0	0 :	0	0	0-0	0-0	0
9/28	at	Chi	(Injur	ed Res	serv	e)		: 2	0	0-0	0-0	0	1	1	0-0	0-0	0	:	2	0	0-0	0-0	0 :	1	0	0-0	0-0	0:	1	0	0-0	0-0	0
10/2		Min	(Injur	ed Res	serv	e)		: 2	0	0-0	0-0	0	2	1	0-0	0-0	0	:	1	1	0.5-0 1	-49t	1 :	3	0	2-10	0-0	0 :	0	0	0-0	0-0	1
10/12	at	Mia	(Injur	ed Res	serv	e)		: 1	0	1-7	0-0	0	0	1	0-0	0-0	0	:	3	2	0-0	0-0	0 :	2	0	0-0	0-0	0 :	0	0	0-0	0-0	0
10/19		Car	(Injur	ed Res	serv	e)		: 0	- 1	0-0	0-0	0	3	0	0-0	0-0	0	:	1	4	1.5-9.5	0-0	0 :	1	0	1-12	0-0	0 :	4	0	0-0	0-0	0
10/26	at	NO	(Injur	ed Res	serv	e)		: 0	2	0-0	0-0	0	0	3	0-0	0-0	0	:	1	0	1-4	0-0	0 :	0	0	0-0	0-0	0 :	1	2	0-0	0-0	0
11/9		Chi	(Iniur	ed Res	serv	e)		: 3	1	0-0	0-0	0	0	2	0-0	0-0	0	:	4	0	1-5	0-0	2 :	1	1	0-0	0-0	0 :	1	0	0-0	0-0	0
11/16		Phi	(Iniur	ed Res	serv	e)		: 3	1	1-9	0-0	0	0	1	0-0	0-0	0	:	2	0	0-0 1	-52t	1 :	1	0	0-0	0-0	0 :	3	0	0-0	0-0	0
11/23	at	Min	, ,			- /		:										:					:					:					
11/30		NE						:										:					- :					:					
12/8		Atl						:										:					:					:					
12/14	at	Buf						:										:					:					:					
12/21	at	TB						:				:						:					:					:					
12/28		Det						:										:					:					:					
SEAS	ON		0 () 0-	-0	0-0	0	: 19	10	3-18	0-0	0	6	9	0-0	0-0	0	:	22	8	5-24.5	2-10	1 6:	15	3	3-22	0-0	1:	10	2	0-0	0-0	1
CARE		-	7 1			0-0	0	73	45	13.5-79.5	1-5	1	6	9	0-0		0	: ;	536 2		123.5-751.5					9-78	0-0		21	4	0-0	0-0	2

		S.S	Shiel	ds				: T.\	Villi	ams		
		UT		<u>s</u>	<u>k</u>	Int	PD	UŢ		Sk	Int	PD
9/4	at	Sea 1	2	-		0-0	2	: 3	0	0-0	0-0	1
9/14		NYJ 1	0	0-	0 (0-0	1	: 4	2	0-0	1-0	2
9/21	at	Det 6	0	0-	0 (0-0	0	: 7	- 1	0-0	0-0	1
9/28	at	Chi 3	2	0-	0 1-	-62	4	: 4	4	0-0	0-0	2
10/2		Min 1	0	0-	0 (0-0	0	: 8	- 1	0-0	0-0	2
10/12	at	Mia 1	1	0-	0 1	1-0	1	: 3	- 1	0-0	0-0	0
10/19		Car		(Inac	tive)			: 1	- 1	0-0	0-0	1
10/26	at	NO		(Inac	tive)			: 4	2	0-0	0-0	0
11/9		Chi 6	1	0-	0 (0-0	1	: 2	0	0-0	0-0	0
11/16		Phi 7	0	0-	0 (0-0	0	: 4	2	0-0	1-2	1
11/23	at	Min						:				
11/30		NE						:				
12/8		Atl						:				
12/14	at	Buf						:				
12/21		TB						;				
12/28		Det						:				
SEAS	ON	26	6	0-	0 2-	62	9	: 40	14	0-0	2-2	10
CARE	ER	164	33	1-	8 15-1	165	73	349	91	4.5-29.5	27-423	135

DEFENSIVE FUMBLE STATISTICS

FORCED FUMBLES (7)

C.Matthews — (1) at Seattle, Sept. 4 (P.Harvin) J.Peppers — (1) at Detroit, Sept. 21 (M.Stafford) D.House — (1) at Chicago, Sept. 28 (A.Jeffery)
M.Burnett — (1) vs. Minnesota, Oct. 2 (M.Asiata)
C.Matthews — (1) vs. Miami, Oct. 12 (L.Miller) L.Guion — (1) at New Orleans, Oct. 26 (E.Lorig) J.Peppers — (1) vs. Chicago, Nov. 9 (J.Cutler)

FUMBLE RECOVERIES (7)

J.Peppers — (1) at Detroit, Sept. 21 (M.Stafford)
C.Hayward — (1) vs. Minnesota, Oct. 2 (M.Asiata)
J.Peppers — (1) at Miami, Oct. 12 (L.Miller)
T.Williams — (1) at New Orleans, Oct. 26 (E.Lorig)
J.Peppers — (1) vs. Chicago, Nov. 9 (J.Cutler)
N.Perry — (1) vs. Philadelphia, Nov. 16 (M.Sanchez)
C. Hayward — (1) vs. Philadelphia, Nov. 16 (M.Sanchez) C.Hayward — (1) vs. Philadelphia, Nov. 16 (M.Sanchez)

INDIVIDUAL STATISTICS, DEFENSE

QUARTERBACK SACKS (25-150)

```
Seattle:
9/4
                                            H.Clinton-Dix 1-0
                                  (1-0)
9/14
                                 (2-10)
                    N.Y. Jets:
                                            M.Daniels 1-7, C.Matthews 1-3
9/21
                       Detroit:
                                  (2-8)
                                            M.Neal 1-2, J.Peppers 1-6
9/28
                     Chicago:
                                  (1-4)
                                            D.Jones 1-4
        at
                                            N.Perry 2-10, M.Daniels 1.5-13, L.Guion 1.5-11, A.Hawk 0.5-0, J.Peppers 0.5-0
                                 (6-34)
10/2
                   Minnesota:
10/12
       at
                       Miami:
                                  (1-7)
                                            M.Neal 1-7
10/19
                     Carolina:
                                 (3-25)
                                            J.Peppers 1.5-9.5, N.Perry 1-12, C.Matthews 0.5-3.5
                                  (2-9)
10/26
       at
                 New Orleans:
                                            C.Matthews 1-5. Peppers 1-4
                                 (4-27)
                                            S.Barrington 1-9, M.Burnett 1-8, C.Matthews 1-5, J.Peppers 1-5
11/9
                     Chicago:
                 Philadelphia:
11/16
                                 (3-26)
                                            L.Guion 1-7, C.Matthews 1-10, M.Neal 1-9
11/23
                   Minnesota:
11/30
                New England:
12/8
                      Atlanta:
12/14
                      Buffalo:
       at
12/21
       at
                  Tampa Bay:
12/28
                       .
Detroit:
```

SEASON TOTALS: (25-150) J.Peppers 5-24.5, C.Matthews 4.5-26.5, M.Neal 3-18, N.Perry 3-22, M.Daniels 2.5-20, L.Guion 2.5-18, S.Barrington 1-9, M.Burnett 1-8, H.Clinton-Dix 1-0, D.Jones 1-4, A.Hawk 0.5-0

QUARTERBACK HITS (65)

```
(4)
(12)
                       Seattle:
                                             Ĵ.Boyd 1, H.Clinton-Dix 1, A.Hawk 1, J.Peppers 1
                    N.Y. Jets:
                                            M.Daniels 3, M.Neal 2, J.Peppers 2, T.Williams 2, A.Hawk 1, D.Jones 1, C.Matthews 1
9/14
9/21
        at
                       Detroit:
                                     (6)
                                            J.Peppers 3, J.Boyd 1, D.Jones 1, C.Matthews 1
                                   (2)
(15)
9/28
        at
                     Chicago:
                                            D. Jones 1, M.Neal 1
10/2
                                            M.Daniels 4, L.Guion 3, C.Matthews 3, M.Neal 2, H.Clinton-Dix 1, D.Jones 1, L.Robinson 1
                   Minnesota:
10/12
                                     (9)
                                            J.Boyd 1, M.Daniels 1, L.Guion 1, A.Hawk 1, D.House 1, B.Jones 1, C.Matthews 1, M.Pennel 1, J.Peppers 1
       at
                       Miami:
                                     (6)
(4)
                                            C.Matthews 2, J.Boyd 1, L.Guion 1, M.Pennel 1, N.Perry 1
10/19
                     Carolina:
10/26
        at
                 New Orleans:
                                            S.Barrington 1, M.Daniels 1, L.Guion 1, J.Peppers 1
11/9
                     Chicago:
                                     (3)
                                            C.Matthews 1, M.Pennel 1, J.Peppers 1
11/16
                 Philadelphia:
                                            L.Guion 1, A.Hawk 1, D.Jones 1, C.Matthews 1
11/23
        at
                   Minnesota:
11/30
                New England:
12/8
                       Atlanta:
12/14
                      Buffalo:
       at
12/21
       at
                  Tampa Bay:
12/28
```

SEASON TOTALS: (65) C.Matthews 10, M.Daniels 9, J.Peppers 9, L.Guion 6, D.Jones 5, M.Neal 5, J.Boyd 4, A.Hawk 4, M.Pennel 3, H.Clinton-Dix 2, T.Williams 2, S.Barrington 1, L.Guion 1, D.House 1, B.Jones 1, N.Perry 1, L.Robinson 1

PASSES DEFENSED (70)

Detroit:

9/4	at	Seattle:	(5) °	S.Shields 2, H.Clinton-Dix 1, N.Perry 1, T.Williams 1
9/14		N.Y. Jets:	(9)	D.House 2, J.Peppers 2, T.Williams 2, M.Burnett 1, C.Matthews 1, S.Shields 1
9/21	at	Detroit:	(6)	H.Clinton-Dix 2, D.House 1, M.Hyde 1, C.Matthews 1, T.Williams 1
9/28	at	Chicago:	(10)	S.Shields 4, M.Hyde 2, T.Williams 2, J.Lattimore 1, C.Matthews 1
10/2		Minnesota:	(10)	C.Hayward 2, T.Williams 2, A.Hawk 1, M.Hyde 1, J.Lattimore 1, J.Peppers 1, S.Richardson 1, L.Robinson 1
10/12	at	Miami:	(6)	H.Clinton-Dix 1, C.Hayward 1, D.House 1, B.Jones 1, C.Matthews 1, S.Shields 1
10/19		Carolina:	(5)	J.Bush 1, A.Hawk 1, C.Hayward 1, D.House 1, T.Williams 1
10/26	at	New Orleans:	(3)	D.House 2, M.Hyde 1
11/9		Chicago:	(Ì1)	D.House 2, M.Hyde 2, J.Peppers 2, M.Burnett 1, H.Clinton-Dix 1, A.Hawk 1, C.Hayward 1, S.Shields 1
11/16		Philadelphia:	(5)	M.Hyde 2, C.Matthews 1, J.Peppers 1, T.Williams 1
11/23	at	Minnesota:	. ,	
11/30		New England:		
12/8		Atlanta:		
12/14	at	Buffalo:		
12/21	at	Tampa Bay:		
12/28		Detroit:		

SEASON TOTALS: (70) T.Williams 10, D.House 9, M.Hyde 9, S.Shields 9, J.Peppers 6, H.Clinton-Dix 5, C.Hayward 5, C.Matthews 5, A.Hawk 3, M.Burnett 2, J.Lattimore 2, J.Bush 1, B.Jones 1, N.Perry 1, S.Richardson 1, L.Robinson 1

INDIVIDUAL STATISTICS, SPECIAL TEAMS

D.Harris

40

58 29.0

25.5

20.0

No

2

M.Hyde

<u>No</u>

0

47

0

<u>TD</u>

0_

0

Lg 0 <u>TD</u>

24 0

0 0

0

0

75t

0 75t 0

0

0.0

0.0 0.0 0.0

Avg <u>FC</u>

0.0 8.0 0.0

0.0

20.5

0.0

0.0

0.0

75.0

20.7

0: 6 124

30

0 0

0 0

0 0

28

70

KICKOFF

RETURNS

9/21 at Det

9/28 at Chi

9/14

11/16 11/23 at Min 11/30

12/8

SEASON

CAREER

NE

Atl 12/14 at Buf 12/21 at TB 12/28

Det

at Sea

NYJ

<u>PUNTI</u>	NG	T.I	Mastha	ıy					
		No	Yds	Avq	TB	In20	Lq	Bk	Net
9/4 at	Sea	4	153	38.3	0	1	57	0	37.5
9/14	NYJ	4	197	49.3	0	0	56	0	46.5
9/21 at	Det	5	215	43.0	0	2	48	0	39.8
9/28 at	Chi	0	0	0.0	0	0	0	0	0.0
10/2	Min	6	304	50.7	1	5	58	0	45.8
10/12 at	Mia	4	172	43.0	1	1	53	1	30.4
10/19	Car	5	276	55.2	1	0	58	0	44.0
10/26 at	NO	0	0	0.0	0	0	0	0	0.0
11/9	Chi	3	121	40.3	0	1	47	0	36.0
11/16	Phi	1	40	40.0	0	0	40	1	17.0
11/23 at	Min								
11/30	NE								
12/8	Atl								
12/14 at	Buf								
12/21 at	TB								
12/28	Det								
SEASON		32	1478	46.2	3	10	58	2	38.9
CAREER		292	12995	44.5	22	110	71	3	38.6

M.Crosby

VICVI	NG		W.Cros	Dy				
						Kicko		
					No.		ТВ	
		FG	<u>PAT</u>	<u>Pts</u>	Ret	TB	<u>Pct</u>	OB
9/4 at	Sea	1/1	1/1	4	2	2	50.0	0
9/14	NYJ	3/3	2/2	11	3	4	57.1	0
9/21 at	Det	0/0	1/1	1	1	1	33.3	0
9/28 at	Chi	1/2	5/5	8	2	5	71.4	0
10/2	Min	0/0	6/6	6	5	2	28.6	0
10/12 at	Mia	2/2	3/3	9	3	3	50.0	0
10/19	Car	1/1	5/5	8	2	5	71.4	0
10/26 at	NO	3/3	2/2	11	0	4	100.0	1
11/9	Chi	2/2	7/7	13	10	0	0.0	Ó
11/16	Phi	2/3	5/6	11	4	6	60.0	Õ
11/23 at	Min	_, _	-,-		-	-		-
11/30	New							
12/8	Atl							
12/14 at	Buf							
12/21 at	TB							
12/28	Det							
SEASON		15/17	37/38	82	32	32	50.0	1
CAREER	20	00/252	385/388	985	480	176	26.4	13
CAREER	20	00/252			480	176	26.4	13
CAREER	20	00/252	385/388 T.Mast					13
CAREER	1 20	00/252				176 Kicko	offs	13
CAREER	1 20		T.Mast	hay	I No.	Kicko	offs TB	
		<u>FG</u>	T.Mast	hay <u>Pts</u>	No. Ret	Kicko <u>TB</u>	offs TB Pct	<u>ОВ</u>
9/4 at	Sea	FG -	T.Mast	hay Pts	No. Ret	Kicko	offs TB Pct 0.0	<u>ОВ</u>
9/4 at 9/14	Sea NYJ	<u>FG</u>	T.Mast	hay <u>Pts</u>	No. <u>Ret</u> 1	Kicko TB 0 0	offs TB Pct 0.0 0.0	<u>ОВ</u> 0
9/4 at 9/14 9/21 at	Sea NYJ Det	FG -	T.Mast	hay Pts	No. <u>Ret</u> 1 0	TB 0 0 0	offs TB Pct 0.0 0.0 0.0	<u>ОВ</u> 0 0
9/4 at 9/14 9/21 at 9/28 at	Sea NYJ Det Chi	FG -	T.Mast	hay Pts	No. Ret 1 0 1	TB 0 0 0	0.0 0.0 0.0 0.0	OB 0 0 0 0
9/4 at 9/14 9/21 at 9/28 at 10/2	Sea NYJ Det Chi Min	FG - - - -	T.Mast	hay Pts	No. Ret 1 0 1 0 0	TB 0 0 0 0 0	offs TB Pct 0.0 0.0 0.0 0.0 0.0	OB 0 0 0 0
9/4 at 9/14 9/21 at 9/28 at 10/2 10/12 at	Sea NYJ Det Chi Min Mia	FG -	T.Mast	hay Pts	No. Ret 1 0 1 0 0 0	TB 0 0 0 0	offs TB Pct 0.0 0.0 0.0 0.0 0.0 0.0	OB 0 0 0 0 0 0 0 0 0 0 0 0 0 0 0 0 0 0 0
9/4 at 9/14 9/21 at 9/28 at 10/2 10/12 at 10/19	Sea NYJ Det Chi Min Mia Car	FG - - - -	T.Mast	hay Pts	No. Ret 1 0 1 0 0 0 0 0	TB 0 0 0 0 0 0 0 0 0 0 0 0 0 0 0 0 0 0 0	Diffs TB Pct 0.0 0.0 0.0 0.0 0.0 0.0 0.0 0.0	OB 0 0 0 0 0 0 0 0 0 0 0 0 0 0 0 0 0 0 0
9/4 at 9/14 9/21 at 9/28 at 10/2 10/12 at 10/19 10/26 at	Sea NYJ Det Chi Min Mia Car NO	FG - - - -	T.Mast	hay Pts	No. Ret 1 0 1 0 0 0 0 0 0 0 0	TB 0 0 0 0 0 0 0 0 0 0 0 0 0 0 0 0 0 0 0	Diffs TB Pct 0.0 0.0 0.0 0.0 0.0 0.0 0.0 0.0 0.0 0.	OB 0 0 0 0 0 0 0 0 0 0 0 0 0 0 0 0 0 0 0
9/4 at 9/14 9/21 at 9/28 at 10/2 10/12 at 10/19 10/26 at 11/9	Sea NYJ Det Chi Min Mia Car NO Chi	FG - - - -	T.Mast	hay Pts	No. Ret 1 0 1 0 0 0 0 0 0 0 0 0 0 0 0	TB 0 0 0 0 0 0 0 0 0 0 0 0 0 0 0 0 0 0 0	Dffs TB Pct 0.0 0.0 0.0 0.0 0.0 0.0 0.0 0.0 0.0 0.	OB 0 0 0 0 0 0 0 0 0 0 0 0 0 0 0 0 0 0 0
9/4 at 9/14 9/21 at 9/28 at 10/2 10/12 at 10/19 10/26 at 11/9 11/16	Sea NYJ Det Chi Min Mia Car NO Chi Phi	FG - - - -	T.Mast	hay Pts	No. Ret 1 0 1 0 0 0 0 0 0 0 0	TB 0 0 0 0 0 0 0 0 0 0 0 0 0 0 0 0 0 0 0	Diffs TB Pct 0.0 0.0 0.0 0.0 0.0 0.0 0.0 0.0 0.0 0.	OB 0 0 0 0 0 0 0 0 0 0 0 0 0 0 0 0 0 0 0
9/4 at 9/14 9/21 at 9/28 at 10/2 10/12 at 10/19 10/26 at 11/9 11/23 at	Sea NYJ Det Chi Min Mia Car NO Chi Phi Min	FG - - - -	T.Mast	hay Pts	No. Ret 1 0 1 0 0 0 0 0 0 0 0 0 0 0 0	TB 0 0 0 0 0 0 0 0 0 0 0 0 0 0 0 0 0 0 0	Dffs TB Pct 0.0 0.0 0.0 0.0 0.0 0.0 0.0 0.0 0.0 0.	OB 0 0 0 0 0 0 0 0 0 0 0 0 0 0 0 0 0 0 0
9/4 at 9/14 9/21 at 9/28 at 10/22 10/12 at 10/26 at 11/9 11/16 11/23 at 11/30	Sea NYJ Det Chi Min Mia Car NO Chi Phi Min New	FG - - - -	T.Mast	hay Pts	No. Ret 1 0 1 0 0 0 0 0 0 0 0 0 0 0 0	TB 0 0 0 0 0 0 0 0 0 0 0 0 0 0 0 0 0 0 0	Dffs TB Pct 0.0 0.0 0.0 0.0 0.0 0.0 0.0 0.0 0.0 0.	OB 0 0 0 0 0 0 0 0 0 0 0 0 0 0 0 0 0 0 0
9/4 at 9/14 9/21 at 9/28 at 10/2 10/12 at 10/19 10/26 at 11/9 11/16 11/23 at 11/30 12/8	Sea NYJ Det Chi Min Mia Car NO Chi Phi Min New Atl	FG - - - -	T.Mast	hay Pts	No. Ret 1 0 1 0 0 0 0 0 0 0 0 0 0 0 0	TB 0 0 0 0 0 0 0 0 0 0 0 0 0 0 0 0 0 0 0	Dffs TB Pct 0.0 0.0 0.0 0.0 0.0 0.0 0.0 0.0 0.0 0.	OB 0 0 0 0 0 0 0 0 0 0 0 0 0 0 0 0 0 0 0
9/4 at 9/14 9/21 at 9/28 at 10/2 10/12 at 10/19 11/16 11/23 at 11/30 12/8 12/14 at	Sea NYJ Det Chi Min Mia Car NO Chi Phi Min New Atl Buf	FG - - - -	T.Mast	hay Pts	No. Ret 1 0 1 0 0 0 0 0 0 0 0 0 0 0 0	TB 0 0 0 0 0 0 0 0 0 0 0 0 0 0 0 0 0 0 0	offs TB Pct 0.0 0.0 0.0 0.0 0.0 0.0 0.0 0.0 0.0 0.	OB 0 0 0 0 0 0 0 0 0 0 0 0 0 0 0 0 0 0 0
9/4 at 9/14 9/21 at 9/28 at 10/2 10/12 at 10/19 10/26 at 11/9 11/16 11/23 at 11/30 12/8	Sea NYJ Det Chi Min Mia Car NO Chi Phi Min New Atl	FG - - - -	T.Mast	hay Pts	No. Ret 1 0 1 0 0 0 0 0 0 0 0 0 0 0 0	TB 0 0 0 0 0 0 0 0 0 0 0 0 0 0 0 0 0 0 0	offs TB Pct 0.0 0.0 0.0 0.0 0.0 0.0 0.0 0.0 0.0 0.	OB 0 0 0 0 0 0 0 0 0 0 0 0 0 0 0 0 0 0 0

10/2 Min 10/12 at Mia 10/19 Car 10/26 at NO 11/9 Chi	0 1 1 0 1	0 33 9 0 20	0.0 33.0 9.0 0.0 20.0	0 33 9 0 20	0 0 0 0		0 0 0 0	0 0 0 0	0.0 0.0 0.0 0.0
11/16 Phi 11/23 at Min 11/30 NE 12/8 Atl 12/14 at Buf 12/21 at TB 12/28 Det	3	42	14.0	18	0		0	0	0.0
SEASON CAREER	13 27	273 581	21.0	41 41	0	•	4	96 627	24.0 24.1
ADDITIONAL KI	ontor i		<u> </u>	1110	ugers	1-0 VS	. 0111 (1401. 0)	
					<u></u>	1-0 vs	•	. ,	
PUNT	R.C	obb					M.F	lyde	
PUNT RETURNS	R.C No		<u>Avg</u> 0.0	<u>FC</u>	<u>Lg</u>	<u>TD</u>	M.F <u>No</u>	. ,	Avç
PUNT RETURNS 9/4 at Sea	R.C	obb <u>Yds</u>	Avg		<u>Lg</u>	TD	M.F	lyde Yds	
PUNT RETURNS 9/4 at Sea 9/14 NYJ	R.C <u>No</u> 0	obb Yds 0	Avg 0.0	<u>FC</u> 2	<u>Lg</u> 0	<u>TD</u> 0	M.H No	Hyde Yds 0	<u>Avc</u> 0.0
PUNT RETURNS 9/4 at Sea 9/14 NYJ 9/21 at Det	R.C <u>No</u> 0 1 2 0	obb <u>Yds</u> 0 7	Avg 0.0 7.0	FC 2 1	<u>Lg</u> 0 7	<u>TD</u> 0 0	M.h No 0 1 0 0	Hyde <u>Yds</u> 0 8	<u>Ave</u> 0.0
PUNT RETURNS 9/4 at Sea 9/14 NYJ 9/21 at Det 9/28 at Chi 10/2 Min	R.C No 0 1 2 0 3	obb <u>Yds</u> 0 7 23 0 18	Avg 0.0 7.0 11.5 0.0 6.0	FC 2 1 0 0 1	<u>Lg</u> 0 7 22 0 11	<u>TD</u> 0 0 0 0 0	M.h No 0 1 0 0	Hyde <u>Yds</u> 0 8 0 0	Avg 0.0 8.0 0.0 0.0
PUNT RETURNS 9/4 at Sea 9/14 NYJ 9/21 at Det 9/28 at Chi 10/2 Min 10/12 at Mia	R.C No 0 1 2 0 3 0	obb <u>Yds</u> 0 7 23 0 18 0	Avg 0.0 7.0 11.5 0.0 6.0 0.0	FC 2 1 0 0 1 0	<u>Lg</u> 0 7 22 0 11 0	TD 0 0 0 0 0 0 0 0 0	M.H No 0 1 0 0 1 2	Hyde <u>Yds</u> 0 8 0 0 0 0 41	0.0 8.0 0.0 0.0 20.8
PETURNS 9/4 at Sea 9/14 NYJ 9/21 at Det 9/28 at Chi 10/2 Min 10/12 at Mia 10/19 Car	R.C No 0 1 2 0 3 0 2	obb Yds 0 7 23 0 18 0 38	Avg 0.0 7.0 11.5 0.0 6.0 0.0 19.0	FC 2 1 0 0 1 0 0 0	Lg 0 7 22 0 11 0 24	TD 0 0 0 0 0 0 0 0 0 0 0 0 0 0 0 0 0 0 0	M.F No 0 1 0 0 1 2	Hyde Yds 0 8 0 0 0 41 0	Avg 0.0 8.0 0.0 0.0 20.8
PUNT RETURNS 9/4 at Sea 9/14 NYJ 9/21 at Det 9/28 at Chi 10/2 Min 10/12 at Mia 10/19 Car 10/26 at NO	R.C No 0 1 2 0 3 0 2 0	obb Yds 0 7 23 0 18 0 38 0	Avg 0.0 7.0 11.5 0.0 6.0 0.0 19.0 0.0	FC 2 1 0 0 1 0 0 0 0 0	Lg 0 7 22 0 11 0 24 0	TD 0 0 0 0 0	M.F No 0 1 0 0 1 2 1	Hyde Yds 0 8 0 0 0 41 0 0	Avg 0.0 8.0 0.0 0.0 20.5 0.0
PUNT RETURNS 9/4 at Sea 9/14 NYJ 9/21 at Det 9/28 at Chi 10/2 Min 10/12 at Mia 10/19 Car	R.C No 0 1 2 0 3 0 2	obb Yds 0 7 23 0 18 0 38	Avg 0.0 7.0 11.5 0.0 6.0 0.0 19.0	FC 2 1 0 0 1 0 0 0	Lg 0 7 22 0 11 0 24	TD 0 0 0 0 0 0 0 0 0 0 0 0 0 0 0 0 0 0 0	M.F No 0 1 0 0 1 2	Hyde Yds 0 8 0 0 0 41 0	Avg 0.0 8.0 0.0 0.0 20.8

ADDITIONAL PUNT RETURNS: H.Clinton-Dix 1-0 vs. NYJ (Sept. 14)

102 10.2

712 10.2

5

80t

SPECIAL TEAMS FUMBLE STATISTICS

FORCED FUMBLES (2)

J.Boykin — vs. Chi, Nov. 9 (P.O'Donnell) J.Boykin — vs. Phi, Nov. 16 (C.Polk)

FUMBLE RECOVERIES (1)

H.Clinton-Dix — at Sea, Sept. 4 (E.Thomas)

ONSIDE KICK RECOVERIES

OWN KICKS (0/3)

SEASON

KICKING

Failed - G.Salas vs. NYJ (Sept. 14) Failed - Out of bounds at NO (Sept. 26)

Failed - B.Watson at NO (Sept. 26) **OPPONENT KICKS (0/1)**

Failed - S.Richardson vs. Chi (Sept. 28)

BLOCKED KICKS

BLOCKED PUNTS PACKERS (0)

BLOCKED FIELD GOALS

BLOCKED PATs

OPPONENTS (3)

(1) at Miami, Oct. 12 (J.Freeny)

(1) vs. Philadelphia, Nov. 16 (B.Braman)

0.0

17 42.5

(1) at Chicago, Sept. 28 (W.Young)

DRIVE STATISTICS

PACKERS SCORING DRIVES (game-by-game)

PAC	PACKERS SCORING DRIVES (game-by-game)								
Date	Opponent	<u>Plays</u>	Yards	Time	Result	Qtr	Scoring Play	Quarterback	
9/4	at Seattle	6	34	3:07	TD	1	J.Kuhn 2 run	A.Rodgers	
9/4	at Seattle	12	79	6:08	FG	2	M.Crosby 23 field goal	A.Rodgers	
9/4	at Seattle	10	82	5:24	TD	4	A.Rodgers 3 pass to R.Cobb	A.Rodgers	
9/14	vs. N.Y. Jets	11	67	4:18	FG	1	M.Crosby 31 field goal	A.Rodgers	
9/14	vs. N.Y. Jets	13	62	4:55	FG	2	M.Crosby 20 field goal	A.Rodgers	
9/14	vs. N.Y. Jets	5	17	1:12	FG	2	M.Crosby 55 field goal	A.Rodgers	
9/14	vs. N.Y. Jets	10	97	1:44	TD	2	A.Rodgers 6 pass to R.Cobb	A.Rodgers	
9/14	vs. N.Y. Jets	8	67	3:40	TD	3	A.Rodgers 1 pass to R.Cobb	A.Rodgers	
9/14	vs. N.Y. Jets	1	80	0:13	TD	3	A.Rodgers 80 pass to J.Nelson	A.Rodgers	
9/21	at Detroit	9	59	3:07	TD	1	A.Rodgers 10 pass to A.Quarless	A.Rodgers	
9/28	at Chicago	6	81	2:22	TD	1	E.Lacy 2 run	A.Rodgers	
9/28	at Chicago	10	78	3:47	TD	2	A.Rodgers 3 pass to J.Nelson	A.Rodgers	
9/28	at Chicago	7	61	2:47	TD	2	A.Rodgers 22 pass to R.Cobb	A.Rodgers	
9/28	at Chicago	8	35	4:03	FG	3	M.Crosby 53 field goal	A.Rodgers	
9/28	at Chicago	6	35	3:01	TD	3	A.Rodgers 11 pass to J.Nelson	A.Rodgers	
9/28	at Chicago	4	11	1:41	TD	4	A.Rodgers 3 pass to R.Cobb	A.Rodgers	
10/2	vs. Minnesota	4	61	2:04	TD	1	A.Rodgers 8 pass to R.Cobb	A.Rodgers	
10/2	vs. Minnesota	4	81	1:32	TD	1			
10/2	vs. Minnesota	3	20		TD	2	A.Rodgers 66 pass to J.Nelson	A.Rodgers	
				1:15 2:59			A.Rodgers 11 pass to D.Adams	A.Rodgers	
10/2	vs. Minnesota	6	70		TD	3	E.Lacy 11 run	A.Rodgers	
10/2	vs. Minnesota	7	52	4:49	TD	3	E.Lacy 10 run	A.Rodgers	
10/12	at Miami	9	80	4:51	TD	1	A.Rodgers 9 pass to J.Nelson	A.Rodgers	
10/12	at Miami	6	11	3:49	FG	2	M.Crosby 43 field goal	A.Rodgers	
10/12	at Miami	13	80	8:04	TD	3	A.Rodgers 5 pass to R.Cobb	A.Rodgers	
10/12	at Miami	11	68	5:04	FG	4	M.Crosby 30 field goal	A.Rodgers	
10/12		11	60	2:01	TD	4	A.Rodgers 4 pass to A.Quarless	A.Rodgers	
10/19	vs. Carolina	6	80	3:09	TD	1	A.Rodgers 59 pass to J.Nelson	A.Rodgers	
10/19	vs. Carolina	9	56	4:10	TD	1	E.Lacy 5 run	A.Rodgers	
10/19	vs. Carolina	5	62	2:08	TD	1	J.Starks 13 run	A.Rodgers	
10/19	vs. Carolina	9	94	5:57	TD	2	A.Rodgers 3 pass to R.Cobb	A.Rodgers	
10/19	vs. Carolina	4	58	1:54	TD	3	A.Rodgers 21 pass to D.Adams	A.Rodgers	
10/19	vs. Carolina	5	33	2:10	FG	3	M.Crosby 34 field goal	A.Rodgers	
10/26	at New Orleans	5	80	2:03	TD	1	A.Rodgers 70 pass to R.Cobb	A.Rodgers	
10/26	at New Orleans	7	67	3:12	FG	1	M.Crosby 31 field goal	A.Rodgers	
10/26	at New Orleans	9	49	3:34	FG	2	M.Crosby 49 field goal	A.Rodgers	
10/26	at New Orleans	9	71	4:01	FG	2	M.Crosby 27 field goal	A.Rodgers	
10/26	at New Orleans	11	80	4:44	TD	4	A.Rodgers 14 run	A.Rodgers	
11/9	vs. Chicago	12	71	5:44	TD	1	A.Rodgers 1 pass to B.Bostick	A.Rodgers	
11/9	vs. Chicago	4	23	2:01	TD	1	A.Roders 4 pass to A. Quarless	A.Rodgers	
11/9	vs. Chicago	3	72	0:34	TD	2	A.Rodgers 73 pass to J.Nelson	A.Rodgers	
11/9	vs. Chicago	4	54	1:30	TD	2	A.Rodgers 40 pass to J.Nelson	A.Rodgers	
11/9	vs. Chicago	5	95	3:10	TD	2	A.Rodgers 56 pass to E.Lacy	A.Rodgers	
11/9	vs. Chicago	6	32	0:48	TD	2	A.Rodgers 18 pass to R.Cobb	A.Rodgers	
11/9	vs. Chicago	4	6	1:01	FG	3	M.Crosby 20 field goal	A.Rodgers	
11/9	vs. Chicago	6	46	2:17	FG	3	M.Crosby 52 field goal	M.Flynn	
11/16	vs. Philadelphia	7	75	2:02	FG	1	M.Crosby 27 field goal	A.Rodgers	
11/16	vs. Philadelphia	13	88	6:47	TD	1	A.Rodgers 6 pass to D.Adams	A.Rodgers	
11/16	vs. Philadelphia	6	80	2:29	TD	2	A.Roders 27 pass to J.Nelson	A.Rodgers	
11/16	vs. Philadelphia	10	80	5:43	TD	2	E.Lacy 1 run	A.Rodgers	
11/16	vs. Philadelphia	9	48	4:21	FG	3	M.Crosby 33 field goal	A.Rodgers	
	vs. Philadelphia	6	80	2:41	TD	4	A.Rodgers 32 pass to E.Lacy	A.Rodgers	
		-					J	<u></u>	

Scoring-Drive Length										
Ū		kers	Oppo	onent						
<u>Length</u>	<u>TD</u>	FG	<u>TD</u>	FG						
(minus)	0	0	0	0						
0—9	0	1	1	1						
10—19	1	2	0	2						
20-29	2	0	0	0						
30-39	3	2	1	1						
40-49	0	4	2	4						
50-59	5	0	1	0						
60-69	5	3	1	4						
70—79	4	3	5	1						
80—89	14	0	13	0						
90—99	2	0	0	0						
SEASON	36	15	24	13						

Possessions at a glance

Reg. Season	No.	Avg. Snaps	*3-Plays & Out	Snaps/ TD
Packers	107	5.6	15	16.7
Opponent	112	6.2	16	29.0
*—less if turnove	er no fire	t downs or sco	re	

Game-Opening Drives

-		O P O	9					
			Pac	kers	Opp	onen	t	
Game	9		<u>Pts</u>	<u>FD</u>	<u>Yds</u>	<u>Pts</u>	FD	Yds
9/4	at	Sea	0	2	26	3	3	48
9/14		NYJ	0	0	-2	7	2	16
9/21	at	Det	0	0	3	0	1	13
9/28	at	Chi	7	4	81	7	7	80
10/2		Min	0	0	8	0	0	-4
10/12	at	Mia	7	5	80	3	1	20
10/19		Car	7	3	80	0	0	3
10/26	at	NO	7	2	80	7	4	80
11/9		Chi	7	5	71	0	2	28
11/16		Phi	3	2	75	0	2	31
11/23	at	Min						
11/30		NE						
12/8		Atl						
12/14	at	Buf						
12/21	at	TB						
12/28		Det						
SEAS	ON		38	23	502	27	22	315

Second-Half Opening Drives

			Pac	kers		Opp	onen	t
Gam	<u>e</u>		<u>Pts</u>	FD	<u>Yds</u>	<u>Pts</u>	FD	Yds
9/4	at	Sea	0	0	0	0	2	33
9/14		NYJ	0	0	7	0	1	16
9/21	at	Det	0	1	20	0	5	80
9/28	at	Chi	3	2	35	0	3	61
10/2		Min	7	4	70	0	0	5
10/12	at	Mia	7	6	80	7	3	80
10/19		Car	7	2	58	0	2	38
10/26	at	NO	0	3	53	0	1	38
11/9		Chi	0	0	0	0	0	-7
11/16		Phi	0	0	-12	0	1	35
11/23	at	Min						
11/30		NE						
12/8		Atl						
12/14	at	Buf						
12/21	at	TB						
12/28		Det						
SEAS	ON		24	18	311	7	18	379

DRIVE STATISTICS

YARDS-GAINED ANALYSIS

	1st Down		2nd	Down.		3rd E	own		4th E	own		Seas	on		By Q	uarter			Ву Н	alf		
	<u>Att</u>	Yds	Avg	Att	<u>Yds</u>	Avg	<u>Att</u>	<u>Yds</u>	Avg	<u>Att</u>	Yds	Avg	<u>Att</u>	Yds	Avg	<u>1st</u>	2nd	3rd	<u>4th</u>	1st	2nd	OT
Packers	278	1631	5.9	199	1247	6.3	117	789	6.7	7	28	4.0	601	3695	6.2	1157	1067	838	633	2224	1471	0
Opponents	310	1581	5.1	236	1359	5.8	131	772	5.9	19	62	3.3	696	3774	5.4	704	1097	1067	906	1801	1973	0

DRIVE ENGINEERING

	Drives	Drives ended by										
QB	Started	TD	FG	MFG	<u>PUNT</u>	BLK	DOWN	TO	SAF	CLK	<u>Yielded</u>	
A.Rodgers	93	36	14	2	27	1	3	6	2	2	306	
M.Flynn	14	0	1	0	5	1	0	2	0	5	3	
Packers	107	36	15	2	32	2	3	8	2	7	309	
Opponents	112	24	13	1	34	0	11	21	0	8	207	

RED-ZONE EFFICIENCY

	Regular	Season
	<u>Packers</u>	Opponent
Times Penetrated Opponent 20	41	35
Total Scores	36	27
Touchdowns	25	16
Field Goals-Attempts	. 11-12	11-11
Touchdown Percentage	610	.457
Scoring Percentage	878	.771
Turnovers	2	3
Downs	1	4
Missed Field Goals	1	0
Time Ran Out	1	1
Ended Not Trying To Score	0	0
Scores From Outside/At 20	15	10
Touchdowns	11	8
Field Goals	4	2

AVERAGE FIELD POSITION

	Regular	Season
	Packers	Opponent
Drives Started	107	112
Average Field Position	. GB29	OPP27
Drives Started in Plus Territory	10	11
Scores	9	8
Touchdowns	6	4
Field Goals	3	4
Missed Field Goals	1	0
Punts	0	0
Turnovers	0	1
Turnover on Downs	0	2
Ran Out Clock	0	0
Did Not Attempt to Score	0	0
Drives Started Inside Own 20	25	27

GOAL-TO-GO SITUATIONS

	Summary				GTG Plays						
	<u>Total</u>	TD	Pct	FG	MFG	TO	CLK	DOWN	<u>Plays</u>	<u>TD</u>	Pct
Packers	23	15	.652	5	1	2	0	0	56	15	.268
Opponents	20	10	.500	4	0	1	1	4	52	10	.192

2014 SUPERLATIVES

LONGEST RETURNS

Packers

Type	Yards	Opp, Date	Player
Interception	82t	vs. Chi, Nov. 9	C.Hayward
Punt .	75t	vs. Phi, Nov. 16	M.Hyde
Interception	62	at Chi, Sept. 28	S.Shields
Interception	52t	vs. Phi, Nov. 16	J.Peppers
Fumble	49t	vs. Phi, Nov. 16	C.Hayward
Interception	49t	vs. Min, Oct. 2	J.Peppers

No. of returns 20-plus yards in length: 19 No. of returns 40-plus yards in length: 7

Opponent

Type Kickoff	Yards	Opp, Date	Player
Kickoff	101t	vs. Chi, Nov. 9	C.Williams
Kickoff	54	at Mia, Oct. 12	J.Landry
Kickoff	37	at Mia, Oct. 12	J.Landrý
Kickoff	31	at Sea, Sept. 4	P.Harviń
Kickoff	31	vs. Car. Oct. 19	P.Brown

No. of returns 20-plus yards in length: 20 No. of returns 40-plus yards in length: 3

LONGEST PLAYS FROM SCRIMMAGE

Packe	ers		Oppo	Opponent		
Yards Yards	Opp.	Play	<u>Yards</u>	Opp.		
80t	vs. NYJ	A.Rodgers to J.Nelson	52	at Det		
73t	vs. Chi	A.Rodgers to J.Nelson	50t	at NO		
70t	at NO	A.Rodgers to R.Cobb	45t	vs. Chi		
67	at NO	A.Rodgers to E.Lacy	45	at NO		
66t	vs. Min	A.Rodgers to J.Nelson	40	vs. Phi		

Long run:

37	vs. Phi	E.Lacy
29	vs. Min	E.Lacy
19	at NO	E.Lacy
18	vs. Min	E.Lacy
17	at Det	E.Lacy
17	vs. Min	J.Starks

No. plays 20-plus yards: 40 No. plays 40-plus yards: 12

Long run:		
40	at Mia	R.Tannehill
39	vs. NYJ	G.Smith (2), lateral to J.Kerley (37)
28	at NO	M.Ingram
26t	at Det	R.Bush
23	vs. Chi	A.Jeffery

<u>Play</u>

M.Stafford to C.Fuller D.Brees to B.Cooks J.Cutler to B.Marshall D.Brees to K.Stills M.Sanchez to J.Matthews

No. plays 20-plus yards: 38 No. plays 40-plus yards: 6

MISCELLANEOUS

WEEKLY INACTIVES

9/4	at	Seattle:	B.Bostick, C.Bradford, J.Elliott, D.Goodson, J.Janis, M.Pennel, S.Tolzien
9/14		N.Y. Jets:	C.Bradford, B.Bulaga, J.Elliott, D.Goodson, J.Janis, B.Jones, S.Tolzien
9/21	at	Detroit:	C.Bradford, D.Goodson, J.Janis, B.Jones, M.Pennel, S.Tolzien
9/28	at	Chicago:	J.Boykin, C.Bradford, G.Gerhart, D.Goodson, B.Jones, S.Tolzien
10/2		Minnesota:	J.Boykin, S.Barrington, J.Boyd, C.Bradford, G.Gerhart, D.Goodson, S.Tolzien
10/12	at	Miami:	J.Boykin, S.Barrington, C.Bradford, G.Gerhart, D.Goodson, D.Jones, S.Tolzien
10/19		Carolina:	C.Bradford, G.Gerhart, D.Goodson, J.Janis, D.Jones, S.Shields, S.Tolzien
10/26	at	New Orleans:	C.Bradford, M.Burnett, G.Gerhart, J.Janis, D.Jones, S.Shields, S.Tolzien
11/9		Chicago:	C.Bradford, D.Goodson, J.Janis, J.Lattimore, J.Meredith, L.Robinson, S.Tolzien
11/16		Philadelphia:	B.Bostick, C.Bradford, J.Elliott, D.Goodson, J.Janis, L.Robinson, S.Tolzien
11/23	at	Minnesota:	
11/30		New England:	
12/8		Atlanta:	
12/14	at	Buffalo:	
12/21	at	Tampa Bay:	
12/28		Detroit:	

SEASON TOTALS: C.Bradford (10), S.Tolzien (10), D.Goodson (9), J.Janis (7), G.Gerhart (5), J.Boykin (3), J.Elliott (3), B. Jones (3), D.Jones (3), S.Barrington (2), B.Bostick (2), M.Pennel (2), L.Robinson (2), S.Shields (2), J.Boyd (1), B.Bulaga (1), M.Burnett (1), J.Lattimore (1), J.Meredith (1)

TIME SPENT IN THE LEAD

Onno	nei	nt	-	Packers	Packers Trailing
9/4	at	_	_	3:25	53:54
9/14				20:32	37:16
9/21	at	Det		. 0:00	54:11
9/28	at	Chi		37:24	8:56
10/2		Min		.54:39	0:00
10/12	at	Mia		. 28:24	14:12
10/19		Car		. 56:51	0:00
10/26	at	NO		17:10	24:25
11/9		Chi		. 53:47	0:00
11/16		Phi		. 57:58	0:00
11/23	at	Min			
11/30		NE			
12/8		Atl			
12/14	at	Buf			
12/21	at	TB			
12/28		Det			
SEAS				5:45:10	3:12:54
SEAS	108	I AVG		34:50	19:25

NON-OFFENSIVE SCORES

Packers (4): J.Peppers 49-yard interception return vs. Min, Oct. 2; C.Hayward 82-yard interception return vs. Chi, Nov. 9; J.Peppers 52-yard interception return vs. Phi, Nov. 16; C.Hayward 49-yard fumble return vs. Phi, Nov. 16

Opponent (3): D.Sherrod tackled in end zone by T.McDaniel for a safety at Sea, Sept. 4; D.Carey 40-yard fumble return at Det, Sept. 21; E.Lacy tackled in end zone by D.Levy for a safety at Det, Sept. 21

TWO-POINT CONVERSIONS

Packers (1-3): A.Rodgers-R.Cobb pass vs. NYJ (Sept. 14) Opponent (0-0):

PENALTIES AND REPLAY CHALLENGES

PENALTY STATISTICS

Packers	Opponent
Times Penalized after Offensive Gain	6
Gains Wiped Out, Offensive Penalties117	41
Touchdowns Cost	0
Field Goals Cost	0
First Downs Lost4	2
Intentional-Grounding Penalties 2	0
Defensive Pass Interference, Times Flagged 5	5
Yards Given Up65	176
Defensive 3rd/4th Down Flags (kept drive alive) 6	9
Kick/Punt Return Penalties	5
Return Yards Wiped Out16	80

Regular-season touchdowns nullified — GREEN BAY (3): A.Rodgers 34-yard pass to D.Adams at Chi (Sept. 28); E.Lacy 1-yard run at Chi (Sept. 28), C.Matthews 22-yard interception return

OPPONENTS (0):

2014 REPLAY CHALLENGES

PACKERS (0/3)

Date, Opp.	Initial Ruling	Ruling
9/14 vs. NYJ	G.Smith 14 pass to E.Decker, first down	Upheld
10/19 vs. Car	P.Brown down by contact, no fumble	Upheld
11/9 vs. Chi	J.Cutler 3 pass to B.Marshall	Upheld

OPPONENTS (2/3)

Date, Opp.	Initial Ruling	Ruling
9/14 vs. NYJ	A.Rodgers 12 pass to J.Nelson, first down Reversed, ball hit ground, inc	omplete
10/19 vs. Car	C.Newton for no gain, short of first down	Upheld
10/26 at NO	A.Rodgers 7 pass to D.Adams, first down Reversed, short of first	st down

REPLAY ASSISTANT (1/5)

Last two minutes of the half, overtime, turnovers and scoring plays						
Date	, Opp.	Initial Ruling	Ruling			
9/14	vs. NYJ	C.Ivory 4 run, touchdown	. Upheld			
9/14	vs. NYJ	G.Smith fumble recovered by D.Jones Reversed, incomp	lete pass			
9/21	at Det	D.House interception, touchback Reversed, D.House down at 1-	yard line			
9/28	at Chi	M.Bennett down by contact at Green Bay 1-yard line	. Upheld			
9/28	at Chi	T.Williams interception Reversed, incomp	lete pass			

2014 PENALTIES ACCEPTED (56)

OFFENSE (23)

Delay of Game (1) — A.Rodgers at NO (Oct. 26)

False Start (6) — J.Sitton at Det (Sept. 21), B.Bulaga vs. Min (Oct. 2), J.Starks vs. Car (Oct. 19), D.Sherrod vs. Car (Oct. 19), D.Bakhtiari at NO (Oct. 26), D.Adams at NO (Oct. 26)

Holding (10) — D.Bakhtiari at Sea (Sept. 4), T.Lang at Sea (Sept. 4), C.Linsley (2) at Chi (Sept. 28), A.Quarless at Chi (Sept. 28), D.Bakhtiari at Chi (Sept. 28), J.Kuhn vs. Min (Oct. 2), D.Bakhtiari at NO (Oct. 26), B.Bulaga vs. Chi (Nov. 9), L.Taylor vs. Phi (Nov. 16)

Illegal Use of Hands (1) — J.Sitton at NO (Oct. 26)

Intentional Grounding (2) — A.Rodgers at Mia (Oct. 12), A.Rodgers vs. Phi (Nov.

Pass Interference (1) — D.Adams at NO (Oct. 26)

Personal Foul (1) — J.Tretter vs. Phi (Nov. 16)

Unsportsmanlike Conduct (1) -D.Bakhtiari at Sea (Sept. 4)

DEFENSE (25)

Face Mask (1) — C. Hayward at Sea (Sept. 4)

Holding (3) — B.Jones at Sea (Sept. 4), T. Williams at Det (Sept. 21), D.House vs. Chi (Nov. 9)

Illegal Contact (3) — B.Jones at Sea (Sept. 4), D.House vs. Car (Oct. 19), M.Hyde at NO (Oct. 26)

Illegal Substitution (1) — Team at Chi (Sept. 28)

Illegal Use of Hands (5) — M.Daniels vs. NYJ (Sept. 14), J.Peppers at Chi (Sept. 28), M.Daniels vs. Min (Oct. 2), B.Jones at Mia (Oct. 12), N.Perry vs. Chi (Nov. 9)

Offside (3) — J.Peppers at Sea (Sept. 4), L.Guion vs. Min (Oct. 2), L.Robinson vs. Min (Oct. 2)

Pass Interference (5) — T.Williams at Det (Sept. 21), H.Clinton-Dix at Chi (Sept. 28), D.House at Mia (Oct. 12), T.Williams vs. Car (Oct. 19), D.House at NO (Oct. 26)

Unnecessary Roughness (3) — S.Shields at Chi (Sept. 28), H.Clinton-Dix vs. Chi (Nov. 9), C.Matthews vs. Chi (Nov. 9)

Unsportsmanlike Conduct (1) -C.Matthews vs. Car (Oct. 19)

SPECIAL TEAMS (7)

False Start (2) — B.Bostick at Det (Sept. 21), J.Peppers at Mia (Oct. 12)

Holding (2) — B.Bostick at Det (Sept. 21), D.Jones at Chi (Sept. 28)

Running Into the Kicker (1) -M.Daniels at Sea (Sept. 4)

Taunting (1) — J.Bush vs. NYJ (Sept. 14)

Unsportsmanlike Conduct (1) -M.Hyde and C.Hayward vs. Phi (Nov. 16)

MISCELLANEOUS (1)

Unsportsmanlike Conduct (1) —

Bench vs. NYJ (Sept. 14)

WEEKLY INDIVIDUAL STATISTICAL LEADERS

PACKERS WEEKLY LEADERS

								Rush				Receiving					
			Scoring	Passing		Carries		: Yards		Reception	ons:	Yards	:	Tackles (S	olo)	Sacks	
9/4	at	Seattle:	2 tied with 6	: A.Rodgers	189	: E.Lacy	12	: J.Starks	37	J.Nelson	9 :	J.Nelson	83 :	2 tied with	8 :	H.Clinton-Dix	< 1
9/14		N.Y. Jets:	R.Cobb 14	: A.Rodgers	346	E.Lacy	13	E.Lacy	43	J.Nelson	9 :	J.Nelson	209 :	M.Burnett	10 (8):	2 tied with	1
9/21	at	Detroit:	A.Quarless 6	: A.Rodgers	162	E.Lacy	11	J.Starks	38	J.Nelson	5 :	J.Nelson	59 :	J.Lattimore	11 (8):	2 tied with	1
9/28	at	Chicago:	2 tied with 12	: A.Rodgers	302	E.Lacy	17	E.Lacy	48	J.Nelson	10	R.Cobb	113	2 tied with	13	D.Jones	1
10/2		Minnesota:	E.Lacy 12	: A.Rodgers	156	E.Lacy	13	E.Lacy	105	2 tied with	3	J.Nelson	66	M.Burnett	11 (10)	N.Perry	2
10/12	at	Miami:	M.Crosby 9	: A.Rodgers	264	E.Lacy	14	E.Lacy	40	J.Nelson	9 :	J.Nelson	107	H.Clinton-Dix	9 (8)	M.Neal	1
10/19		Carolina:	M.Crosby 8	: A.Rodgers	255	E.Lacy	12	E.Lacy	63	R.Cobb	6	R.Cobb	121	H.Clinton-Dix	9 (8)	J.Peppers	1.5
10/26	at	New Orleans:	M.Crosby 11	: A.Rodgers	418	E.Lacy	13	: E.Lacy	59	E.Lacy	8 :	R.Cobb	126 :	S.Barrington	10 (6)	2 tied with	1
11/9		Chicago:	M.Crosby 13	: A.Rodgers	315	: E.Lacy	14	D.Harris	52	J.Nelson	6	J.Nelson	152 :	C.Matthews	10 (9):	4 tied with	1
11/16		Philadelphia:	E.Lacy 12	: A.Rodgers	341	E.Lacy	10	: E.Lacy	69	R.Cobb	10 :	R.Cobb	129 :	M.Burnett	9 (8):	3 tied with	1
11/23	at	Minnesota:		:		:		:			:		:		:		
11/30		New England:		:		:		:					:		:		
12/8		Atlanta:		:		:		:			:		:		:		
12/14	at	Buffalo:		:		:		:			:		:		:		
12/21	at	Tampa Bay:		:		:		:			:		:		:		
12/28		Detroit:		:		:		:					:				

OPPONENTS WEEKLY LEADERS

								Rush					Receivin	ıg				
			Scoring	:	Passing	ι :	Carries		Yards	:	Reception	ns:	Yards	:	Tackles (Solo)	Sacks	
9/4	at	Seattle:	M.Lynch	12	R.Wilson	191	M.Lynch	20	: M.Lynch	110	P.Harvin	7:	P.Harvin	59:	B.Wagner `	14 (6)	3 tied with	1 1
9/14		N.Y. Jets:	4 tied with	6:	G.Smith	176	C.Ivory	13	: C.Ivory	43 :	E.Decker	4:	E.Decker	63:	D.Harris	7 (4)	D.Davis	2
9/21	at	Detroit:	2 tied with	6:	M.Stafford	246:	J.Bell	15	R.Bush	61:	2 tied with	6:	C.Johnson	82 :	D.Levy	10 (9)	2 tied with	1 1
9/28	at	Chicago:	2 tied with	6:	J.Cutler	256 :	M.Forte	23	: M.Forte	122 :	M.Bennett	9 :	M.Bennett	134 :	R.Mundy	8	E.Ferguso	n 1
10/2		Minnesota:	C.Ponder	6 :	C.Ponder	222 :	M.Asiata	15	: M.Asiata	72 :	A.Thielen	4 :	A.Thielen	57 :	R.Blanton	8 (3)	2 tied with	1 1
10/12	at	Miami:	4 tied with	6 :	R.Tannehil	1244 :	L.Miller	14	L.Miller	53 :	J.Landry	6 :	J.Landry	75 :	R.Jones	9 (9)	2 tied with	า 1.5
10/19		Carolina:	2 tied with	6	C.Newton	205 :	J.Stewart	13	: J.Stewart	50 :	G.Olsen	8 :	G.Olsen	105 :	L.Kuechly	8 (7)	2 tied with	1 1
10/26	at	New Orleans:	B.Cooks	12 :	D.Brees	311 :	M.Ingram	24	: M.Ingram	172 :	B.Cooks	6 :	B.Cooks	94 :	K.Vaccaro	10 (8)	2 tied with	1 2
11/9		Chicago:	2 tied with	6 :	J.Cutler	272 :	M.Forte	17	: M.Forte	54 :	B.Marshall	8 :	B.Marshall	112:	R.Mundy	11 (9)	None	
11/16		Philadelphia:	C.Parkey	8 :	M.Sanchez	346 :	L.McCoy	23	: L.McCoy	88 :	J.Maclin	9:	J.Matthews	107:	C.Williams	7 (7)	V.Curry	1
11/23	at	Minnesota:		:		:				:		:		:				
11/30		New England:																
12/8		Atlanta:							:			:		:				
12/14	at	Buffalo:		:					:			:		:				
12/21	at	Tampa Bay:		:		:			:	:		:		:				
12/28		Detroit:		:		:			:	:		:		:			•	

TURNOVER STATISTICS AND NOTES

TAKEAWAY ANALYSIS

	-	acker Take Aways	_	-	acker Give Aways	_			NFC	NFL
	<u>Int</u>	Fum	<u>Tot</u>	Int	Fum	<u>Tot</u>	Diff	Cum	Rank	Rank
Sea	0	1	1	1	0	1	0	0	6t	16t
NYJ	1	0	1	0	1	1	0	0	4t	14t
Det	2	1	3	0	1	1	2	2	3t	8t
Chi	2	0	2	0	0	0	2	4	1t	5t
MIN	2	1	3	1	0	1	2	6	1	1t
Mia	2	1	3	0	0	0	3	9	1	1t
CAR	1	0	1	0	0	0	1	10	1	1
NO	0	1	1	2	1	3	-2	8	2	3
BYE	-	-	-	-	-	-	-	8	2	3
CHI	2	1	3	0	1	1	2	10	2	3
PHI	2	2	4	0	0	0	4	14	1	1
Min	0	0	0	0	0	0	0	0	0	0
NE	0	0	0	0	0	0	0	0	0	0
ATL	0	0	0	0	0	0	0	0	0	0
Buf	0	0	0	0	0	0	0	0	0	0
TB	0	0	0	0	0	0	0	0	0	0
DET	0	0	0	0	0	0	0	0	0	0
Total	14	8	22	4	4	8	14	14		

HOME GAMES UPPERCASED IN BOLD

Takeaway	Breakdown

	<u>Packers</u>	Opponent
Total	22	8
Interceptions	14	4
Fumble Rec	8	4
Muffed Punt Rec	1	0
Points off Turnovers	89	34
Touchdowns	12	4
Field Goals	2	2
Didn't attempt score	0	0

TOUCHDOWN RETURNS

Packers (4): J.Peppers 49-yard interception return vs.

Min, Oct. 2; C.Hayward 82-yard interception return vs.

Chi, Nov. 9; J.Peppers 52-yard interception return vs.

Phi, Nov. 16; C.Hayward 49-yard fumble return vs. Phi,

Nov. 16

Opponent (1): D.Carey 40-yard fumble return at Det.

2014 RECORD WHEN...

LOTTICEOUND WITEIN	
When Record	
+4 turnover margin1-0	
+3 turnover margin1-0	
+2 turnover margin3-1	
+1 turnover margin1-0	
even turnover margin 1-1	
-1 turnover margin 0-0	
-2 turnover margin 0-1	
-3 turnover margin 0-0	
-4 turnover margin 0-0	
recording 0 takeaways 0-0	
recording 1 takeaway 2-2	
recording 2 takeaways 1-0	
recording 3 takeaways 3-1	
recording 4 takeaways 1-0	
recording 5 takeaways 0-0	
recording 0 giveaways 4-0	
recording 1 giveaway 3-2	
recording 2 giveaways 0-0	
recording 3 giveaways 0-1	
recording 4 giveaways 0-0	
recording 5 giveaways 0-0	
recording 0 interceptions 0-2	
recording 1 interception 2-0	
recording 2 interceptions 5-1	
recording 3 interceptions 0-0	
recording 4 interceptions 0-0	
surrendering 0 interceptions 6-1	
surrendering 1 interception1-1	
surrendering 2 interceptions 0-1	
surrendering 3 interceptions 0-0	
recovering 0 fumbles 3-0	
recovering 1 fumble 3-3	
recovering 2 fumbles 1-0	
recovering 3 fumbles 0-0	
losing 0 fumbles5-1	
losing 1 fumble2-2	
losing 2 fumbles0-0	
losing 3 fumbles0-0	

TAKEAWAY SUMMARY (22)

9/4	at	Seattle:	H.Clinton-Dix (muffed punt)
9/14		N.Y. Jets:	T.Williams (interception)
9/21	at	Detroit:	H.Clinton-Dix (interception), D.House (interception), J.Peppers (fumble)
9/28	at	Chicago:	C.Matthews (interception), S.Shields (interception)
10/2		Minnesota:	C.Hayward (fumble), J.Lattimore (interception), J.Peppers (interception)
10/12	at	Miami:	C.Hayward (interception), J.Peppers (fumble), S.Shields (interception)
10/19		Carolina:	C.Hayward (interception)
10/26	at	New Orleans:	T.Williams (fumble)
11/9		Chicago:	M.Hyde (interception), J.Peppers (fumble), C.Hayward (interception)
11/16		Philadelphia:	C.Hayward (fumble), J.Peppers (interception), N.Perry (fumble), T.Williams (interception)
11/23	at	Minnesota:	
11/30		New England:	
12/8		Atlanta:	
12/14	at	Buffalo:	
12/21	at	Tampa Bay:	
12/28		Detroit:	
SEAS	ON	TOTALS: C.Ha	vward 5 (three interceptions, two fumble recoveries), J.Peppers 5 (three fumble recoveries, two interceptions), T.Willia

3 (two interceptions, fumble recovery), H.Clinton-Dix 2 (muffed punt, interception), S.Shields 2 (two interceptions), D.House 1 (interception), M.Hyde 1 (interception), J.Lattimore 1 (interception), C.Matthews 1 (interception), N.Perry 1 (fumble recovery)

Note: Only fumbles lost are credited. Fumbles in which the team maintained possession are not included.

GIVEAWAY SUMMARY (8)

9/4	at	Seattle:	A.Rodgers (interception)
9/14		N.Y. Jets:	A.Rodgers (fumble)
9/21	at	Detroit:	E.Lacy (fumble)
9/28	at	Chicago:	None
10/2		Minnesota:	M.Flynn (interception)
10/12	at	Miami:	None
10/19		Carolina:	None
10/26	at	New Orleans:	A.Rodgers (two interceptions), M.Flynn (fumble)
11/9		Chicago:	R.Cobb (fumble)
11/16		Philadelphia:	None
11/23	at	Minnesota:	
11/30		New England:	
12/8		Atlanta:	
12/14	at	Buffalo:	
12/21	at	Tampa Bay:	
12/28		Detroit:	

SEASON TOTALS: A.Rodgers 4 (three interceptions, fumble), M.Flynn 2 (interception, fumble), R.Cobb 1 (fumble) E.Lacy 1 (fumble)

TAKEAWAY POINTS

rack	rackers (03)												
Date	Opp.	Turnover	Result	Points									
9/4	at Sea	Muffed Punt	TD	7									
9/14	vs. NYJ	Interception	TD	7									
9/21	at Det	Interception	TD	7									
9/28	at Chi	Interception	TD	7									
9/28	at Chi	Interception	TD	7									
9/28	at Chi	Interception	TD	7									
10/2	vs. Min	Interception	TD	7									
10/2	vs. Min	Interception	TD	7									
10/12	at Mia	Interception	FG	3									
10/19	vs. Car	Interception	FG	3									
11/9	vs. Chi	Interception	TD	7									
11/9	vs. Chi	Fumble	TD	7									
11/9	vs. Chi	Interception	TD	7									
11/16	vs. Phi	Interception	TD	6									
11/16	vs. Phi	Fumble	TD	7									

Opponent (34)												
Date	Opp.	Turnover	Result	Points								
9/4	at Sea	Interception	FG	3								
9/14	vs. NYJ	Fumble	TD	7								
9/21	at Det	Fumble	TD	7								
10/2	vs. Min	Interception	FG	3								
10/26	at NO	Interception	TD	7								
10/26	at NO	Intercention	TD	7								

REGULAR-SEASON PLAYER PARTICIPATION

NFL WEEK	1	2	3	4	5	6	7	8	10	11	12	13	14	15	16	17	— Season Totals —
Player	at SEA	NYJ	at DET	at CHI	MIN	at MIA	CAR	at NO	CHI	PHI	at MIN	NE	ATL	at BUF	at TB	DET	GP GS DNP INA
Abbrederis, Jared	IR	IR	IR	IR	IR	IR	IR	IR	IR	IR	<u></u>			<u></u>	<u></u>		0 0 0 0
Adams, Aaron	IR	IR	IR	IR	IR	IR	IR	IR	IR	IR							0 0 0 0
Adams, Davante	SUB	SUB	SUB	SUB	3WR	3WR	3WR	3WR	SUB	3WR							10 6 0 0
Allen, Josh	PS	PS	PS	-	-	-	-	-	-	-							0 0 0 0
Ariguzo, Ike							PS	PS									0 0 0 0
Bakhtiari, David Banjo, Chris	LT PS	LT PS							10 10 0 0 0 0 0 0								
Barclay, Don	IR	IR	IR	IR	IR	IR	IR	IR	IR	IR							0 0 0 0
Barrington, Sam	SUB	SUB	SUB	SUB	INA	INA	MLB	MLB	SUB	SUB							8 2 0 2
Bostick, Brandon	INA	SUB	INA							8 0 0 2							
Boyd, Josh	SUB	SUB	SUB	SUB	INA	SUB	LDE	SUB	SUB	SUB							9 1 0 1
Boykin, Jarrett	3WR	3WR	3WR	INA	INA	INA	SUB	SUB	SUB	SUB							7 3 0 3
Bradford, Carl	INA	INA	INA	INA	INA	INA	INA	INA	INA	INA							0 0 0 10 9 9 0 1
Bulaga, Bryan Burnett, Morgan	RT SS	INA SS	RT SS	RT SS	RT SS	RT SS	RT SS	RT INA	RT SS	RT SS							9 9 0 1 9 9 0 1
Bush, Jarrett	SUB	SUB	SUB	SUB	SUB	SUB	SUB	SUB	SUB	SUB							10 0 0 0
Clinton-Dix, Ha Ha	SUB	SUB	SUB	SUB	SUB	SUB	FS	SS	FS	FS							10 4 0 0
Cobb, Randall	WR	WR	WR	WR	WR	WR	WR	WR	WR	WR							10 10 0 0
Crosby, Mason	SUB	SUB	SUB	SUB	SUB	SUB	SUB	SUB	SUB	SUB							10 0 0 0
Daniels, Mike	RDE	DT	RDE							10 10 0 0							
Dorsey, Kevin Elliott, Jayrone	PS INA	PS INA	PS SUB	PS SUB	PS SUB	SUB SUB	SUB SUB	SUB SUB	IR SUB	IR INA							$\begin{array}{cccccccccccccccccccccccccccccccccccc$
Flynn, Matt	DNP	DNP	DNP	DNP	SUB	DNP	SUB	SUB	SUB	SUB							5 0 5 0
Gerhart, Garth	DNP	DNP	DNP	INA	INA	INA	INA	INA	SUB	SUB							2 0 3 5
Glover-Wright, Tay	-	-	-	-	-	PS	PS	PS	PS	PS							0 0 0 0
Goode, Brett	SUB	SUB	SUB	SUB	SUB	SUB	SUB	SUB	SUB	SUB							10 0 0 0
Goodson, Demetri	INA	INA	INA	INA	INA	INA	INA	SUB	INA	INA							1 0 0 9
Guion, Letroy	NT	DT	NT	NT	NT SUB	NT	NT SUB	NT	NT	NT SUB							10 10 0 0 10 0 0 0
Harris, DuJuan Hawk, A.J.	SUB BLB	SUB MLB	SUB BLB	SUB BLB	BLB	SUB BLB	BLB	SUB BLB	SUB BLB	BLB							10 0 0 0 10 10 0 0
Hayward, Casey	SUB	SUB	SUB	SUB	SUB	SUB	SUB	3CB	SUB	SUB							10 10 0 0
Hill, Michael	PS	PS	PS	PS	PS	PS	PS	PS	-	-							0 0 0 0
House, Davon	SUB	SUB	SUB	3CB	SUB	3CB	RCB	RCB	SUB	SUB							10 4 0 0
Hubbard, Adrian	PS	PS	PS	PS	PS	PS	PS	PS	PS	PS							0 0 0 0
Hyde, Micah	FS	FS	FS	FS	FS	FS	SUB	FS	3CB	3CB							10 9 0 0
Janis, Jeff Jones, Brad	INA MLB	INA INA	INA INA	SUB INA	SUB SUB	SUB SUB	INA SUB	INA SUB	INA SUB	INA SUB							3 0 0 7 7 1 0 3
Jones, Datone	LDE	SUB	LDE	SUB	SUB	INA	INA	INA	SUB	SUB							7 2 0 3
Kruger, Joe	-	-		-	-	PS	PS	PS	-	-							0 0 0 0
Kuhn, John	SUB	SUB	SUB	SUB	SUB	SUB	SUB	SUB	SUB	SUB							10 0 0 0
Lacy, Eddie	RB	RB	RB	RB	RB	RB	RB	RB	RB	RB							10 10 0 0
Lang, T.J.	RG	RG	RG	RG	RG	RG	RG	RG	RG	RG							10 10 0 0 9 5 0 1
Lattimore, Jamari Linsley, Corey	SUB C	LOLB C	MLB C	MLB C	MLB C	MLB C	SUB C	SUB C	INA C	SUB C							9 5 0 1 10 10 0 0
Masthay, Tim	SUB	SUB	SUB	SUB	SUB	SUB	SUB	SUB	SUB	SUB							10 0 0 0
Matthews, Clay	LOLB	ROLB	LOLB	ROLB	LOLB	ROLB	LOLB	ROLB	MLB	MLB							10 10 0 0
McCray, Jordan	-	-	-	-	-	PS	-	-	PS	-							0 0 0 0
Meredith, Jamon	-	-	-	-	-	-	-	-	INA	-							0 0 0 1
Mulumba, Andy	SUB SUB	SUB RDE	IR SUB							2 0 0 0 10 1 0 0							
Neal, Mike Nelson, Jordy	WR	WR	WR	WR	WR	WR	WR	WR	WR	WR							10 10 0 0
Palmer, Nate	IR	IR	IR	IR	IR	IR	IR	IR	IR	IR							0 0 0 0
Pennel, Mike	INA	DNP	INA	SUB							7 0 1 2						
Peppers, Julius	ROLB	LDE	ROLB	LOLB	ROLB	LOLB	ROLB	LOLB	LOLB	LOLB							10 10 0 0
Perillo, Justin	PS	PS	PS	PS	PS	PS	PS	PS	PS	SUB							1 0 0 0
Perry, Nick Quarless, Andrew	SUB SUB	SUB SUB	SUB SUB	SUB 2TE	SUB TE	SUB TE	SUB TE	SUB TE	ROLB TE	ROLB TE							10 2 0 0 10 7 0 0
Raji, B.J.	IR	IR	IR	IR	IR	IR	IR	IR	IR	IR							0 0 0 0
Rajion, Neal	-	-	-	-	-	-	-	-	PS	PS							0 0 0 0
Richardson, Sean	SUB	SUB	SUB	SUB	SUB	SUB	SUB	SUB	SUB	SUB							10 0 0 0
Robinson, Luther	PS	PS	PS	PS	SUB	SUB	SUB	SUB	INA	INA							4 0 0 2
Rodgers, Aaron	QB	QB	QB	QB	QB	QB	QB	QB	QB	QB							10 10 0 0
Rodgers, Richard	TE	TE	TE	TE	SUB	SUB	SUB	SUB	2TE	SUB							10 5 0 0
Rolle, Jumal Sherrod, Derek	PS SUB	PS RT	PS SUB	PS SUB	PS SUB	PS SUB	PS SUB	PS SUB	PS -	PS -							0 0 0 0 8 1 0 0
Shields, Sam	RCB	RCB	RCB	RCB	RCB	RCB	INA	INA	RCB	RCB							8 8 0 2
Sitton, Josh	LG	LG	LG	LG	LG	LG	LG	LG	LG	LG							10 10 0 0
Starks, James	SUB	SUB	SUB	SUB	SUB	SUB	SUB	SUB	SUB	SUB							10 0 0 0
Taylor, Lane	SUB	SUB	SUB	SUB	SUB	SUB	SUB	SUB	SUB	SUB							10 0 0 0
Taylor, Ryan	SUB	SUB	SUB	SUB	SUB	-	-	-	-	-							5 0 0 0
Thomas, Joe	- IR	- IR	- IR	- IR	- IR	- IR	- IR	- IR	PS	PS IR							$egin{pmatrix} 0 & 0 & 0 & 0 \\ 0 & 0 & 0 & 0 \\ \end{matrix}$
Thornton, Khyri Tolzien, Scott	IR INA	INA	INA	IR INA	INA	INA	INA	IR INA	IR INA	INA							0 0 0 0
Tretter, JC	IR-DFR	IR-DFR	IR-DFR	IR-DFR	IR-DFR	IR-DFR	IR-DFR	IR-DFR	SUB	SUB							2 0 0 0
Vujnovich, Jeremy	PS	PS	PS	PS	PS	PS	PS	PS	PS	PS							0 0 0 0
Walker, Josh	-	-	-	PS							0 0 0 0						
White, Myles	PS	PS	PS	PS	PS	PS	PS	PS	PS	PS							0 0 0 0
Williams, Tramon	LCB	LCB	LCB	LCB	LCB	LCB	LCB	LCB	LCB	LCB							10 10 0 0

STARTERS IN BOLD AT POSITION; DNP — Did not play; INA — Inactive; IR — Injured reserve; IR-DFR — Injured Reserve/Designated for return; PS — Practice squad; SUB — Substitute; 3WR — Started as third wide receiver; 2TE — Started as second tight end; 3CB — Started as third cornerback.

SEASON-HIGHS/W-L BREAKDOWN

INDIVIDUAL

Longest Scoring Run — 14, A.Rodgers, Oct. 26 at New Orleans Longest Non-Scoring Run — 37, E.Lacy, Nov. 16 vs. Philadelphia

Longest Scoring Pass — 80, A.Rodgers to J.Nelson, Sept. 14 vs. N.Y. Jets Longest Non-Scoring Pass — 67, A.Rodgers to E.Lacy, Oct. 26 at New Orleans

Longest Kickoff Return — 41, D.Harris, Sept. 14 vs. N.Y. Jets Longest Punt Return — 75, Micah Hyde, Nov. 16 vs. Philadelphia Longest Interception Return — 82, C.Hayward, Nov. 9 vs. Chicago Longest Fumble Return — 49, C.Hayward, Nov. 16 vs. Philadelphia

Longest Punt — 58, twice, most recently T.Masthay, Oct. 19 vs. Carolina

Longest Field Goal — 55, M.Crosby, Sept. 14 vs. N.Y. Jets Most Field Goals Attempted — 3, three times, most recently M.Crosby, Nov. 16 vs. Philadelphia Most Field Goals Made — 3, twice, most recently M.Crosby, Oct. 26 at New Orleans

Most Touchdowns — 2, four times, most recently E.Lacy, Nov. 16 vs. Philadelphia Most Rushing Attempts — 17, E.Lacy, Sept. 28 at Chicago Most Rushing Yards — 105, E.Lacy, Oct. 2 vs. Minnesota

Most Passing Attempts — 42, twice, most recently A.Rodgers, Oct. 12 at Miami Most Completions — 28, A.Rodgers, Oct. 26 at New Orleans Most Passing Yards — 418, A.Rodgers, Oct. 26 at New Orleans Most Touchdown Passes — 6, A.Rodgers, Nov. 9 vs. Chicago

Most Receptions - 10, twice, most recently R.Cobb, Nov.16 vs. Philadelphia Most Receiving Yards — 209, J.Nelson, Sept. 14 vs. N.Y. Jets

Most Total Yards from Scrimmage — 209, J.Nelson, Sept. 14 vs. N.Y. Jets

Most Defensive Interceptions - 1, 14 times, most recently J.Peppers and T.Williams, Nov. 16 vs. Most Tackles — 15, A.Hawk, Sept. 28 at Chicago Most Solo Tackles — 12, A.Hawk and M.Burnett, Sept. 28 at Chicago

Most Sacks — 2, N.Perry, Oct. 2 vs Minnesota

Most Passes Defensed — 4, S.Shields, Sept. 28 at Chicago

<u>TEAM</u>

Offensive Most..

First Downs - 27, Oct. 12 at Miami Rushing Attempts — 34, Oct. 12 at Miami

Rushing Yards — 156, Oct. 2 vs. Minnesota
Pass Attempts — 42, twice, most recently Oct. 12 at Miami

Completions - 29, Oct. 26 at New Orleans TDs Thrown — 6, Nov. 9 vs. Chicago Ints. Thrown — 2, Oct. 26 at New Orleans Net Passing Yards — 402, Oct. 26 at New Orleans Offensive Plays — 79, Oct. 12 at Miami Total Offense — 491, Oct. 26 at New Orleans Time of Possession — 37:12, Oct. 12 at Miami

Turnovers — 3, Oct. 26 at New Orleans Fumbles - 3, Sept. 14 vs. N.Y. Jets

Fumbles Lost — 1, four times, most recently Nov. 9 vs. Chicago

Longest Scoring Drives

Plays — 13, three times, most recently Nov. 16 vs. Philadelphia Yards - 97, Sept. 14 vs. N.Y. Jets

Time — 8:04, Oct. 12 at Miami

Shortest Scoring Drives

Plays — 1, Sept. 14 vs. N.Y. Jets Yards — 6, Nov. 9 vs. Chicago Time — 0:13, Sept. 14 vs. N.Y. Jets

Defensive Fewest...

First Downs Allowed — 19, twice, most recently Oct. 12 at Miami Rushing Att. Allowed — 23, Oct. 12 at Miami Rushing Yards Allowed — 55, Nov. 9 vs. Chicago Pass Att. Allowed — 28, Sept. 4 at Seattle Pass Comp. Allowed — 16, Sept. 14 vs. N.Y. Jets Net Passing Yards Allowed — 166, Sept. 14 vs. N.Y. Jets Total Plays Allowed — 55, Oct. 12 at Miami Total Yards Allowed — 299, Oct. 2 vs. Minnesota

Defensive Most...

Takeaways — 4, Nov. 16 vs. Philadelphia Interceptions — 2, six times, most recently Nov. 16 vs. Philadelphia Fumbles Forced — 1, seven times, most recently Nov. 9 vs. Chicago Fumbles Recovered — 2, Nov. 16 vs. Philadelphia Passes Defensed — 10, twice, most recently Oct. 2 vs. Minnesota Sacks — 6, Oct. 2 vs. Minnesota

2014	regular se	ason	2013	regular se	ason	2012 r	egular sea	son	1992-рі		
<u>Home</u>	Road	Overall:	<u>Home</u>	Road	Overall	: Home	Road	Overall	: Home	Road	Overall
Overall5-0	2-3	7-3	4-3-1	4-4	8-7-1	7-1	4-4	11-5	134-42-1	91-88	223-130-1
On Grass5-0	2-0	7-0	4-3-1	1-1	5-4-1	7-1	2-0	9-1	134-42-1	49-33	183-75-1
On Artificial Surfaces	0-3	0-3	0-0	3-3	3-3	0-0	2-4	2-4	0-0	40-55	40-55
In Open-Air Stadiums	2-1	7-1	4-3-1	2-3	6-6-1	7-1	1-2	8-3	:134-42-1	54-55	189-97-1
In Indoor Stadiums0-0	0-2	0-2	0-0	2-1	2-1	0-0	3-2	3-2	0-0	34-32	34-32
vs. Division Opponents	1-1	3-1	1-1-1	2-1	3-2-1	3-0	2-1	5-1	60-14-1	41-35	101-49-1
vs. NFC	1-3	5-3	3-2-1	3-3	6-5-1	5-1	3-3	8-4	:103-28-1	68-65	170-93-1
vs. AFC	1-0	2-0	1-1	1-1	2-2	2-0	1-1	3-1	31-14	21-23	52-37
When scoring first	1-1	5-1	4-2-1	1-0	5-2-1	5-0	1-1	6-1	92-17-1	53-33	145-50-1
When Opponent scored first1-0	1-2	2-2	0-1	3-4	3-5	2-1	3-3	5-4	41-25	36-55	77-80
In overtime	0-0	0-0	0-0-1	0-0	0-0-1	: 0-0	0-0	0-0	5-3-1	1-5	6-8-1
When leading after first quarter	1-1	5-1	4-1-1	1-0	5-1-1	4-0	2-1	6-1	78-12-1	47-22	125-34-1
When leading at halftime	2-0	6-0	3-1	3-1	6-2	5-0	3-1	8-1	103-9	70-26	173-35
When leading after third quarter5-0	2-0	7-0	3-0	2-1	5-1	5-0	3-1	8-1	110-5	80-22	190-27
When trailing after first quarter	0-0	1-0	0-1	2-2	2-3	1-1	1-2	2-3	26-22	17-41	43-63
When trailing at halftime1-0	0-1	1-1	1-2-1	1-2	2-4-1	2-1	1-3	3-4	22-28-1	16-55	38-83-1
When trailing after third quarter	0-3	0-3	1-3-1	2-2	3-5-1	1-1	1-3	2-4	: 15-34-1	6-65	21-99-1
When tied at halftime	0-1	0-1	0-0	0-1	0-1	0-0	0-0	0-0	9-5	3-7	12-12
On Thursday	0-1	1-1	0-0	0-1	0-1	1-0	0-0	1-0	3-0	4-7	7-7
On Friday	0-0	0-0	0-0	0-0	0-0	: 0-0	0-0	0-0	: 0-0	1-0	1-0
On Saturday	0-0	0-0	0-0	0-0	0-0	: 0-0	0-0	0-0	: 1-0	2-0	3-0
On Sunday/Early Games	2-1	3-1	3-1-1	1-1	4-2-1	4-0	3-1	7-1	88-24-1	40-43	128-67-1
On Sunday/Late Afternoon Games	0-0	2-0	1-1	2-2	3-3	1-1	0-1	1-2	22-11	20-20	42-30
On Sunday/Night Games1-0	0-1	1-1	0-0	1-0	1-0	1-0	1-1	2-1	11-2	10-3	21-5
On Monday	0-0	0-0	0-1	0-0	0-1	0-0	0-1	0-1	10-6	11-15	21-21
When Packers had 100-yard rusher	0-0	1-0	1-1-1	2-1	3-2-1	: 0-0	0-0	0-0	34-9-1	27-9	61-18-1
When Packers had 100-yard receiver	2-1	6-1	3-1	3-2	6-3	2-0	3-1	5-1	62-15	38-31	100-46
When Packers had 300-yard passer	1-1	4-1	1-0	2-2	3-2	2-1	2-1	4-2	31-12	29-18	60-30
When Opponent had 100-yard rusher0-0	1-2	1-2	1-3-1	2-1	3-3-1	1-1	0-1	1-2	123-20-1	18-26	41-46-1
When Opponent had 100-yard receiver	1-0	4-0	1-3	1-3	2-6	3-0	1-1	4-1	: 40-16	25-32	65-48
When Opponent had 300-yard passer 1-0	0-1	1-1	1-0	2-2	3-2	3-0	0-1	3-1	: 20-7	15-17	35-24
		:				:			:		

TRANSACTIONS BY DATE

Placed T Aaron Adams (knee),

LB Nate Palmer (knee), TE Jake

Stoneburner (ankle) and DT Khyri

Thornton (hamstring) on injured

3/13	Re-signed LB/DE Mike Neal and TE Andrew Quarless	7/23	Signed LB Korey Jones; Waived LB Shaun Lewis
3/14	Re-signed DT B.J. Raji	7/26	Signed WR Jordy Nelson to contract
3/15	Signed LB Julius Peppers		extension
3/17	Signed DT Letroy Guion	7/30	Claimed WR Gerrard Sheppard off
3/19	Re-signed RB James Starks		waivers from Baltimore Ravens
4/3	Re-signed FB John Kuhn	8/13	Traded DE Jerel Worthy to New
4/11	Waived WR Sederrik Cunningham		England Patriots
4/22	Re-signed QB Matt Flynn	8/20	Placed TE Colt Lyerla (knee) on
4/28	Waived RB Orwin Smith		injured reserve
4/30	Re-signed LB Jamari Lattimore	8/25	Waived S Charles Clay, CB Antonio
5/12	Signed LB Jake Doughty, LB Jayrone		Dennard, WR Chris Harper,
	Elliott, DT Carlos Gray, LB Adrian		LB Korey Jones, FB Ina Liaina,
	Hubbard, G Jordan McCray, RB		QB Chase Rettig, WR Gerrard
	Rajion Neal, DT Mike Pennel, TE		Sheppard
	Justin Perillo, RB LaDarius Perkins,	8/26	Placed WR Jared Abbrederis (knee),
	QB Chase Rettig, LB Joe Thomas		T/G Don Barclay (knee), DT B.J.
	and CB Ryan White; Waived LB		Raji (biceps), RB Rajion Neal
F (4.0	Chase Thomas		(knee), LB Joe Thomas (knee) and
5/13	Signed T John Fullington		G Andrew Tiller (calf) on injured
5/14	Signed WR Jeff Janis; Waived CB	0/00	reserve
F/4 F	James Nixon	8/30	Waived S Chris Banjo, WR Kevin
5/15	Signed WR Jared Abbrederis and C Corey Linsley		Dorsey, LB Jake Doughty, T John Fullington, C Garth Gerhart, WR
5/16	Signed LB Carl Bradford, CB Demetri		Alex Gillett, DT Carlos Gray, RB
3/10	Goodson and S Tanner Miller		Michael Hill. LB Adrian Hubbard. G
5/19	Signed S Charles Clay, TE Colt		Jordan McCray, S Tanner Miller, TE
3/13	Lyerla, DE Luther Robinson and		Justin Perillo, RB LaDarius Perkins,
	DT Khyri Thornton; Waived TE		DE Luther Robinson, CB Jumal
	Raymond Webber		Rolle, T Jeremy Vujnovich, WR
5/28	Waived LB Victor Aiyewa		Myles White and CB Ryan White;
5/20	or and a second of the second		Triyioo vviiito and Ob Hydri vviiito,

- Waived LB Signed S Chris Banjo, WR Kevin Dorsey, C Garth Gerhart, WR Alex Gillett, RB Michael Hill, LB to contract Adrian Hubbard, TE Justin Perillo, ppard off DE Luther Robinson, T Jeremy Vujnovich and WR Myles White to Ravens to New practice squad
 - Signed CB Jumal Rolle to practice squad; Released WR Alex Gillett from practice squad
 - Signed C Garth Gerhart to active ros-9/3 ter; Signed C Josh Allen to practice squad; Placed C/G JC Tretter on injured reserve (knee) - designated for return
 - 9/19 Placed LB Andy Mulumba (knee) on injured reserve
 - Signed Josh Walker to practice 9/23 squad: Released Josh Allen from practice quad
 - Signed DT Luther Robinson to active 10/2 roster
 - Signed WR Kevin Dorsey to active 10/6 roster; Signed CB Tay Glover-Wright to practice squad; Released TE Ryan Taylor
 - 10/7 Signed DE Joe Kruger to practice squad.
 - 10/8 Signed G Jordan McCray to practice squad
 - 10/14 Signed TE Ike Ariguzo to practice squad; Released G Jordan McCray from practice squad

- 11/3 Activated C/G JC Tretter from injured reserve-designated for return; Signed RB Rajion Neal and LB Joe Thomas to practice sqaud; Released T Derek Sherrod; Released TE Ike Ariguzo and DE Joe Kruger from practice squad
- Signed G Jordan McCray to practice squad; Released RB Michael Hill from practice squad
- Signed T Jamon Meredith; Placed WR Kevin Dorsey (foot) on injured reserve
- 11/11 Signed WR Alex Gillett to practice squad; Released G Jordan McCray from practice squad
- 11/15 Signed TE Justin Perillo to active roster: Released T Jamon Meredith

TRANSACTIONS BY PLAYER

Abbrederis, J	ared - WR
5/15/14	Signed
8/26/14	Placed on injured reserve (knee)
Adams, Aaror	
8/30/14	Placed on injured reserve (knee)
Adams, Dava	
6/12/14	Signed
Aiyewa, Victo	r - LB
5/28/14	Waived
Allen, Josh -	
9/3/14	Signed to practice squad
9/23/14 Ariguzo, Ike -	Waived
10/14/14	
	Signed to practice squad
11/3/14	Waived
Banjo, Chris - 8/30/14	Waived
9/1/14	
	Signed to practice squad
Barclay, Don 8/26/14	Placed on injured recents (Irace)
Bradford, Car	Placed on injured reserve (knee)
	Signed
Clay, Charles	
5/19/14	Signed
8/25/14	Waived
Clinton-Dix, H	
5/30/14	Signed
	Sederrik - WR
4/11/14	Waived
Dennard, Anto	
8/25/14	Waived
Dorsey, Kevin	
8/30/14	Waived
9/1/14	Signed to practice squad
10/6/14	Signed to active roster
11/8/14	Placed on injured reserve
Doughty, Jake	
5/12/14	Signed
8/30/14	Waived
Elliott, Jayron	e - LB
Elliott, Jayron 5/12/14	Signed
Flynn, Matt -	
4/22/14	Re-signed
Franklin, John	nathan - RB
6/20/14	Waived
Fullington, Jo	hn - T
5/13/14	Signed
8/30/14	Waived
Gerhart, Gartl	
8/30/14	Waived
9/1/14	Signed to practice squad
9/3/14	Signed to active roster
Gillett, Alex -	
8/30/14	Waived
9/1/14	Signed to practice squad

Released from practice squad Signed to practice squad

Signed to practice squad

9/2/14 11/11/14

Glover-Wright, Tay - CB

Signed S Ha Ha Clinton-Dix

Signed WR Davante Adams and TE

Waived RB Johnathan Franklin

Signed LB Shaun Lewis

Richard Rodgers

5/30

6/10

6/20

```
Goodson, Demetri - CB
5/16/14 Signed
5/16/14 Signed
Gray, Carlos - DT
5/12/14 Signed
8/30/14 Waived
Guion 1 ct
Guion, Letroy - DT
3/17/14 Signe
Harper, Chris - WR
       8/25/14
                         Waived
 Hill, Michael - RB
8/30/14 Waix
9/1/14 Sign
                         Waived
                         Signed to practice squad
Released from practice squad
 Hubbard, Adrian - LB
      5/12/14
8/30/14
9/1/14
                         Signed
Waived
                         Signed to practice squad
 Janis, Jeff - WR
      5/14/14
                         Signed
 Jones, Korey - LB
7/23/14 Sigr
8/25/14 Wai
                         Signed
Waived
 Kruger, Joe - DE
10/7/14 Sig
11/3/14 Wa
                         Signed to practice squad Waived
 Kuhn, John - FB
4/3/14 Re-signed
Lattimore, Jamari - LB
4/30/14 Re-signed
 Lewis. Shaun - LB
      6/10/14
7/23/14
                         Signed
Waived
Liaina, Ina - RB
8/25/14 W
                         Waived
Linsley, Corey - C
5/15/14 Signed
Lyerla, Colt - TE
      5/19/14
8/20/14
                         Signed
Placed on injured reserve (knee)
 McCray, Jordan - G
5/12/14 Signed
8/30/14 Waived
                         Signed to practice squad
Released from practice squad
11/5/14 Signed to practice squad
11/11/14 Released from practice squad
11/11/14 Released from practice squad
Meredith, Jamon - T
11/15/14 Signed
       10/8/14
                        Signed
Released
 11/15/14 Rele
Miller, Tanner - S
      5/16/14
8/30/14
                        Signed
Waived
 Mulumba, Andy - LB
9/19/14 Placed on injured reserve (knee)
Neal, Mike - LB/DE
       3/13/14
                         Re-signed
```

Neal, Raiion - RB 5/12/14 8/26/14 Signed Placed on injured reserve (knee) 11/3/14 Signed to practice squad 11/3/14 Signed to practice squad
Nelson, Jordy - WR
7/26/14 Signed contact extension
Nixon, James - CB
5/14/14 Waived
Palmer, Nate - LB
8/30/14 Placed on injured reserve (knee)
Pennel, Mike - DT
5/12/14 Signed 5/12/14 Signed Peppers, Julius - LB 3/15/14 Signed
Perillo, Justin - TE
5/12/14 Signed
8/30/14 Waived Signed Waived 9/1/14 Signed to practice squad 11/15/14 Signed to active roster Perkins, LaDarius - RB 5/12/14 Signed 8/30/14 Waived Quarless, Andrew - TE 3/13/14 Re-sign Re-signed Raji, B.J. - DT 3/14/14 Re-signed 8/26/14 Placed on injured reserve (biceps) Rettig, Chase - QB 5/12/14 Sign Signed Waived 8/25/14 Robinson, Luther - DT 5/19/14 Signed Waived Signed to practice squad 8/30/14 10/2/14 Signed to active roster Rodgers, Richard - TE 6/12/14 Signed Rolle, Jumal - CB 8/30/14 9/2/14 Waived Signed to practice squad Sheppard, Gerrard - WR
7/30/14 Claimed off waivers from the Baltimore Ravens 8/25/14 Sherrod, Derek Stoneburner, Jake - TE 8/30/14 Placed on injured reserve (ankle) Taylor, Ryan 10/6/14 Waived Thomas, Chase - LB 5/12/14 Waived

Thomas, Joe - LB Signed Placed on injured reserve (knee) 8/26/14 11/3/14 Signed to practice squad

Thornton, Khyri - DT
5/19/14 Signed
8/30/14 Placed on injured reserve (hamstring) Tiller, Andrew - G
8/26/14 Placed on injured reserve (calf) Tretter, JC - C/G Placed on injured reserve (knee) -9/3/14 designated for return
Activated from injured reserve (knee) designated for return Vujnovich, Jeremy - T 8/30/14 9/1/14 Waived Signed to practice squad Walker, Josh - G 9/23/14 Signed to practice squad
Webber, Raymond - TE
5/19/14 Waived
White, Myles - WR 8/30/14 9/1/14 Waived Signed to practice squad White, Ryan - CB 5/12/14 Sig 8/30/14 Wa Signed Waived Worthy, Jerel - DE 8/13/14 Trade Traded to New England Patriots

THE LAST TIME

Regular-Season Games Only

RUSHING

200 Yards Rushing, Individual

BY PACKERS — Ahman Green, Dec. 28, 2003, vs. Denver (218 yards) BY OPPONENT — Adrian Peterson, Dec. 2, 2012, vs. Minnesota (210 yards)

100 Yards Rushing, Individual
BY PACKERS — Eddie Lacy, Oct. 2, 2014, vs. Minnesota (105 yards)
BY OPPONENT — Mark Ingram, Oct. 26, 2014, at New Orleans (172 yards)

100 Yards Rushing, Individual, One Half
BY PACKERS — Eddie Lacy, Dec. 15, 2013, at Dallas (110 yards in second half)
BY OPPONENT — LeSean McCoy, Nov. 10, 2013, vs. Philadelphia (114 yards in second half)

100 Yards Rushing and Receiving, Individual

BY PACKERS — Never BY OPPONENT — Darrin Nelson, Nov. 13, 1983, at Minnesota (119 yards rushing, 137 receiving)

Two 100-Yard Rushers
BY PACKERS — Ryan Grant (106 yards) and DeShawn Wynn (106 yards), Dec. 28, 2008, vs. Detroit

BY OPPONENT — Tony Dorsett (149 yards) and Robert Newhouse (101 yards), Nov. 12, 1978, vs. Dallas at Milw.

Two 100-Yard Rushers and Two 100-Yard Receivers

BY PACKERS — Ryan Grant (106 yards) and DeShawn Wynn (106), Dec. 28, 2008, vs. Detroit, Donald Driver (111 yards) and Greg Jennings (101 yards), Dec. 28, 2008, vs. Detroit*

BY OPPONENT — Never

*First time in NFL history

Four Touchdowns Rushing, Individual
BY PACKERS — Dorsey Levens, Jan. 2, 2000, vs. Arizona (8, 1, 5, 1 yards)
BY OPPONENT — DeAngelo Williams, Nov. 30, 2008, vs. Carolina (1, 1, 1, 1 vards)

Three Touchdowns Rushing, Individual
BY PACKERS — Ahman Green, Oct. 20, 2002, vs. Washington (24, 2, 8 yards)
BY OPPONENT — DeAngelo Williams, Nov. 30, 2008, vs. Carolina (1, 1, 1, 1 yards)

Two Touchdowns Rushing, Individual
BY PACKERS — Eddie Lacy, Oct. 2, 2014, vs. Minnesota (11, 10 yards)
BY OPPONENT — Marshawn Lynch, Sept. 4, 2014, at Seattle (9, 3 yards)

PASSING

400 Yards Passing, Individual
BY PACKERS — Aaron Rodgers, Oct. 26, 2014, at New Orleans (418 yards)
BY OPPONENT — Colin Kaepernick, Sept. 8, 2013, at San Francisco (412 yards)

300 Yards Passing, Individual
BY PACKERS — Aaron Rodgers, Nov. 16, 2014, vs. Philadelphia (341 yards)
BY OPPONENT — Mark Sanchez, Nov. 16, 2014, vs. Philadelphia (346 yards)

Six Touchdown Passes, Individual

BY PACKERS — Aaron Rodgers, Nov. 9, 2014, vs. Chicago (1, 4, 73, 40, 56, 18

yards)
BY OPPONENT — Tommy Kramer, Sept. 28, 1986, at Minnesota (23, 13, 36, 2, 17, 7 yards)

Five Touchdown Passes, Individual

BY PACKERS — Aaron Rodgers, Nov. 9, 2014, vs. Chicago (1, 4, 73, 40, 56, 18

BY OPPONENT — Matthew Stafford, Jan. 1, 2012, vs. Detroit (8, 13, 2, 5, 12 vards)

Four Touchdown Passes, Individual

BY PACKERS — Aaron Rodgers, Nov. 9, 2014, vs. Chicago (1, 4, 73, 40, 56, 18 yards)

BY OPPONENT — Matthew Stafford, Jan. 1, 2012, vs. Detroit (8, 13, 2, 5, 12 yards)

Three Touchdown Passes, Individual
BY PACKERS — Aaron Rodgers, Nov. 16, 2014, vs. Philadelphia (6, 27, 32 yards)
BY OPPONENT — Drew Brees, Oct. 26, 2014, at New Orleans (50, 22, 2 yards)

Six Interceptions Thrown, Individual
BY PACKERS — Tom O'Malley, Sept. 17, 1950, vs. Detroit
BY OPPONENT — Don Horn, Sept. 26, 1971, vs. Denver at Milw.

Five Interceptions Thrown, Individual
BY PACKERS — Brett Favre, Oct. 30, 2005, at Cincinnati
BY OPPONENT — Rich Gannon, Oct. 28, 1990, vs. Minnesota at Milw.

Four Interceptions Thrown, Individual
BY PACKERS — Brett Favre, Dec. 25, 2005, vs. Chicago
BY OPPONENT — Jay Cutler, Sept. 13, 2012, vs. Chicago

RECEIVING

10 or More Receptions, Individual
BY PACKERS — Randall Cobb, Nov. 16, 2014, vs. Philadelphia (10 receptions)
BY OPPONENT — Dez Bryant, Dec. 15, 2013, at Dallas (11 receptions)

200 Yards Receiving, IndividualBY PACKERS — Jordy Nelson, Sept. 14, 2014, vs. N.Y. Jets (209 yards)
BY OPPONENT — Anquan Boldin, Sept. 8, 2013, at San Francisco (208 yards)

100 Yards Receiving, Individual
BY PACKERS — Randall Cobb (129 yards) and Jordy Nelson (109 yards), Nov. 16, 2014, vs. Philadelphia

BY OPPONENT — Jordan Matthews, Nov. 16, 2014, vs. Philadelphia (107 yards)

100 Yards Receiving, One Half, Individual
BY PACKERS — Jordy Nelson, Nov. 16, 2014, vs. Philadelphia (109 yards in

BY OPPONENT — Dez Bryant, Dec. 15, 2013, at Dallas (102 yards in first half)

Two 100-Yard Receivers
BY PACKERS — Randall Cobb (129 yards) and Jordy Nelson (109 yards), Nov. 16, 2014, vs. Philadelphia

BY OPPONENT — Calvin Johnson (244 yards) and Brandon Pettigrew (116 yards), Jan. 1, 2012, vs. Detroit

Four Touchdown Receptions, Individual
BY PACKERS — Sterling Sharpe, Nov. 24, 1994, at Dallas (1, 36, 30, 5 yards)
BY OPPONENT — Never

Three Touchdown Receptions, Individual
BY PACKERS — James Jones, Dec. 16, 2012, at Chicago (29, 8, 6 yards)
BY OPPONENT — Vincent Jackson, Nov. 6, 2011, at San Diego (23, 5, 29 yards)

Two Touchdown Receptions, Individual

BY PACKERS — Jordy Nelson, Nov. 9, 2014, vs. Chicago (73, 40 yards) BY OPPONENT — Riley Cooper, Nov. 10, 2013, vs. Philadelphia (45, 32 yards)

INTERCEPTIONS

Four Interceptions, Individual
BY PACKERS — Willie Buchanon, Sept. 24, 1978, at San Diego
BY OPPONENT — Never

Three Interceptions, Individual

BY PACKERS — Tom Flynn, Oct. 28, 1984, vs. Detroit BY OPPONENT — Vencíe Glenn, Dec. 27, 1992, at Minnesota

Two Interceptions, Individual
BY PACKERS — Morgan Burnett, Dec. 2, 2012, vs. Minnesota
BY OPPONENT — Jason David, Nov. 24, 2008, at New Orleans

Interception Returned for Touchdown
BY PACKERS — Julius Peppers, Nov. 16, 2014, vs. Philadelphia (52 yards)
BY OPPONENT — Cortez Allen, Dec. 22, 2013, vs. Pittsburgh (40 yards)

TOUCHDOWNS

Five Touchdowns, Individual
BY PACKERS — Paul Hornung, Dec. 12, 1965, at Baltimore (2-, 9-, 3-yard runs; 50-, 65-yard receptions) BY OPPONENT — Never

Four Touchdowns, Individual

BY PACKERS — Dorsey Levens, Jan. 2, 2000, vs. Arizona (8-, 1-, 5-, 1-yard

BY OPPONENT — DeAngelo Williams, Nov. 30, 2008, vs. Carolina (1-, 1-, 1-, 1-yard runs)

Three Touchdowns, Individual

BY PACKERS — James Jones, Dec. 16, 2012, at Chicago (29-, 8-, 6-yard receptions)

BY OPPONENT — Matt Forte, Dec. 29, 2013, at Chicago (4-yard reception; 5-, 1-yard runs)

THE LAST TIME

FIELD GOALS/PATs

Five Field Goals Made, Individual
BY PACKERS — Mason Crosby, Oct. 6, 2013, vs. Detroit (26, 52, 31, 42, 45

BY OPPONENT — Dan Bailey, Dec. 15, 2013, at Dallas (47, 23, 43, 50, 50 yards)

Four Field Goals Made, Individual

BY PACKERS — Mason Crosby, Oct. 13, 2013, at Baltimore (45, 31, 50, 31 yards) BY OPPONENT — Dan Bailey, Dec. 15, 2013, at Dallas (47, 23, 43, 50, 50 yards)

60-Yard Field GoalBY PACKERS — Never
BY OPPONENT — David Akers, Sept. 9, 2012, vs. San Francisco (63 yards)

<u>50-Yard Field Goal</u>
BY PACKERS — Mason Crosby, Nov. 9, 2014, vs. Chicago (52 yards)
BY OPPONENT — Nick Folk, Sept. 14, 2014, vs. N.Y. Jets (52 yards)

Blocked Field-Goal Attempt

BY PACKERS — Johnny Jolly, Sept. 27, 2009, at St. Louis (48-yard Josh Brown

BY OPPONENT — Willie Young, Sept. 28, 2014, at Chicago (38-yard Mason Crosby attempt)

Two-Point Conversion

BY PACKERS — Randall Cobb, Sept. 14, 2014, vs. N.Y. Jets (pass from Aaron Rodgers) BY OPPONENT — Donald Brown, Oct. 7, 2012, at Indianapolis (rush)

<u>Point After Touchdown Missed</u> BY PACKERS — Mason Crosby, Nov. 16, 2014, vs. Philadelphia (aborted, third attempt)

BY OPPONENT — Mike Nugent, Sept. 22, 2013, at Cincinnati (blocked, fourth attempt)

BY PACKERS — Datone Jones, Sept. 22, 2013, at Cincinnati (Mike Nugent, fourth attempt)

BY OPPONENT — Brandon Bair, Nov. 16, 2014, vs. Philadelphia (Mason Crosby, fifth attempt)

PUNTING

70-Yard Punt

BY PACKERS — Tim Masthay, Dec. 18, 2011, at Kansas City (71 yards) BY OPPONENT — Jon Ryan, Sept. 24, 2012, at Seattle (73 yards)

<u>60-Yard Punt</u>
BY PACKERS — Tim Masthay, Dec. 8, 2013, vs. Atlanta (62 yards)
BY OPPONENT — Brad Nortman, Oct. 19, 2014, vs. Carolina (67 yards)

BY PACKERS — Jamari Lattimore, Nov. 4, 2013, vs. Chicago (Adam Podlesh, nunter)

BY OPPONENT — Bryan Braman, Nov. 16, 2014, vs. Philadelphia (Tim Masthay, punter)

10 Punts, Individual
BY PACKERS — Jon Ryan, Nov. 19, 2006, vs. New England (10 punts; 459 yards)
BY OPPONENT — Chris Kluwe, Dec. 21, 2006, vs. Minnesota (10 punts; 434 yards)

No Punts
BY PACKERS — Oct. 26, 2014, at New Orleans
BY OPPONENT — Oct. 26, 2014, at New Orleans

OTHER SPECIAL TEAMS

Kickoff Returned for Touchdown
BY PACKERS — Randall Cobb, Sept. 8, 2011, vs. New Orleans (108 yards)
BY OPPONENT — Chris Williams, Nov. 9, 2014, vs. Chicago (101 yards)

Punt Returned for Touchdown
BY PACKERS — Micah Hyde, Nov. 16, 2014, vs. Philadelphia (75 yards)
BY OPPONENT — Darren Sproles, Sept. 8, 2011, vs. New Orleans (72 yards)

Blocked (Opponent) Field Goal Returned for Touchdown
BY PACKERS — Willie Buchanon, Dec. 17, 1972, at New Orleans (57 yards)
BY OPPONENT — Shawn Springs, Nov. 1, 1999, vs. Seattle (61 yards)

Blocked Punt Returned for Touchdown

BY PACKERS — Dezman Moses, Oct. 28, 2012, vs. Jacksonville (0 vards: Bryan Anger, punter)
BY OPPONENT — DeVier Posey, Oct. 14, 2012, at Houston (0 yards; Tim

Masthay, punter)

Recovered Own Onside Kick Attempt

BY PACKERS — Jamari Lattimore, Nov. 4, 2013, vs. Chicago (Mason Crosby,

BY OPPONENT — Darrell Stuckey, Nov. 6, 2011, at San Diego (Nick Novak, kicker)

OTHER DEFENSE

Shutout Posted
BY PACKERS — Oct. 31, 2010, at N.Y. Jets (9-0)
BY OPPONENT — Nov. 19, 2006, vs. New England (35-0)

Fumble Returned for Touchdown BY PACKERS — Casey Hayward, Nov. 16, 2014, vs. Philadelphia (49 yards) BY OPPONENT — Don Carey, Sept. 21, 2014, at Detroit (40 yards)

<u>Safety Scored</u> BY PACKERS — Team, Jan. 3, 2010, at Arizona (Reggie Wells penalized for

holding in the end zone)
BY OPPONENT — DeAndre Levy, Sept. 21, 2014, at Detroit (Eddie Lacy tackled in end zone)

Five Sacks, Individual

BY PACKERS — Vonnie Holliday, Dec. 22, 2002, vs. Buffalo BY OPPONENT — Antwan Odom, Sept. 20, 2009, vs. Cincinnati

Four Sacks, Individual
BY PACKERS — Kabeer Gbaja-Biamila, Jan. 2, 2005, at Chicago
BY OPPONENT — Chris Clemons, Sept. 24, 2012, at Seattle

Three Sacks, Individual
BY PACKERS — A.J. Hawk, Oct. 13, 2013, at Baltimore
BY OPPONENT — Shea McClellin, Nov. 4, 2013, vs. Chicago

MISCELLANEOUS

No Penalties
BY PACKERS — Nov. 4, 2013, vs. Chicago
BY OPPONENT — Dec. 14, 1997, at Carolina

Game Without Touchdown
BY PACKERS — Dec. 12, 2010, at Detroit
BY OPPONENT — Oct. 16, 2011, vs. St. Louis

50 Points, GameBY PACKERS — 53, Nov. 16, 2014, vs. Philadelphia
BY OPPONENT — 51, Nov. 24, 2008, at New Orleans

40 Points, Game
BY PACKERS — 42, Oct. 2, 2014, vs. Minnesota
BY OPPONENT — 44, Oct. 26, 2014 at New Orleans

500 Yards Total OffenseBY PACKERS — 580, Sept. 15, 2013, vs. Washington
BY OPPONENT — 561, Nov. 28, 2013, at Detroit

Tie Game

Green Bay 26, Minnesota 26, Nov. 24, 2013

SEATTLE - The Super Bowl champion Seattle Seahawks started 2014 the same way they finished last season, with a convincing win.

Marshawn Lynch rushed for 110 yards and a pair of touchdowns, Percy Harvin had 100 combined yards rushing and receiving, and the Seahawks stymed Aaron Rodgers' up-tempo offense in a 36-16 win over the Green Bay Packers to kick off the regular season.

The Seahawks unveiled the first Super Bowl banner in franchise history during a brief pregame ceremony and then began the process of trying to be the first team in a decade to repeat.

Their effort against the Packers - a popular pick to contend in the NFC - will only reinforce the belief Seattle is still the favorite.

Russell Wilson was outstanding in the first half, including a 33-yard touchdown pass to Ricardo Lockette. Harvin got touches as a receiver, running back and returner. He was used all over the field in different formations after never being fully healthy in his first season with Seattle.

Wilson finished 19 of 28 for 191 yards passing and Lynch was at his best. Pete Carroll said earlier this week that Lynch appeared in the best shape of his carrear, and it showed. Lynch averaged 5.5 yards per carry and topped 100 yards for the 20th time in the regular season since joining the Seahawks in 2010.

Lynch, who rail for 1,257 yards and 12 touchdowns last season, barreled through a trio of Packers for the TD with 3:41 left before halftime to give the Seahawks a 17-10 lead and added a second TD run on the first play of the fourth quarter.

Seattle had 207 yards ushing as a team and won for the 18th time in its last 20 regular-season home games. Harvin finished with 11 offensive touches, including four rushes for 41 yards.

Rodges finished 23 of 33 for 189 yards and was isolated to one side of the field. He looked almost exclusively for lordy Nelson matched up against Byron Maxwell and never threw in Richard Sherman's direction. Nelson finished with nine receptions, but Maxwell came up with a third-quarter interception on a past that deflected off Nelson's Nards.

The most action for Sherman came in the first half when he accidently blocked Davon House into Earl Thomas on a punt return causing a fumble recovered by the Packers.

But Seattles deflense did its part. They sacked Rodgers three times, taking advantage of a knee injury suffered by right tackle Bryan Bulaga in the second quarter. His replacement, Derek Sherrod, gave up a fourth-down sack to Oliff Avril to end one drive inside Seattle territory. Following a Seattle punt. Sherrod was beaten by Michael Bennett on Green Bay's next offensive snap. Rodgers was stripped and Sherrod tell on the fumble in the end zone for a safety and a 22-10 lead.

Nine plays later, Lynch walked in from the 3-yard line for a 29-10 Seahawks lead. Rodgers threw a 3-yard TD pass to Randall Cobb in the fourth quarter but Wilson closed out the victory with a 13-payed virte that are up seven minutes and was capped by a 15-yard TD pass to Derick Coleman for fulfiel Larv was norstly a non-factor with 34 varits rushing on 12 parties and left in the fourth number to be evaluated for a concrusion. Seattle

Eddie Lacy was mostly a non-factor with 34 yards rushing on 12 carries and left in the fourth quarter to be evaluated for a concussion. Seattle linebacker Bobby Wagner tied a career high with 14 tackles.

OFFICIALS — Referee: John Parry (132); Umpire: Mark Pellis (131); Head Linesman: Derick Bowers (74); Line Judge: Julian Mapp (10); Side Judge: Joe Larrew (73); Field Judge: Jon Lucivansky (89); Back Judge: Perry Paganelli (46); Replay Official: Bob McGrath

		S	STARTING LINEUPS				PUNT RE
Green Bay Packers	/ Packers			Seattle	Seahawks	ŝ	R.Cobb
Offense	_	Defense		Offense		Defense	
87 J.Nelson	E	95 D.Jones	WR 8	89 D.Baldwin	E	72 M.Bennett	1
69 D.Bakhtiari	N	98 L.Guion	다 .	76 R.Okung		94 K.Williams	Returns
71 J.Sitton	RDE	76 M.Daniels	LG .	77 J.Carpenter	RDT	92 B.Mebane	KICK RE
63 C.Linsley	LOLB	52 C.Matthews	c	60 M.Unger	RDE	56 C.Avril	MHVde
70 T.Lang	BLB	50 A.Hawk	RG (64 J.Sweezy	MLB	54 B.Wagner	D Harris
75 B.Bulaga	MLB	59 B.Jones	RT (58 J.Britt	0LB	50 K.Wright	(+'hack)
89 R.Rodgers	ROLB	56 J.Peppers	TE &	86 Z.Miller	LCB	25 R.Sherman	Returns
18 R.Cobb	LCB	38 T.Williams	WR	11 P.Harvin	RCB	41 B.Maxwell	110101110
11 J.Boykin	RCB	37 S.Shields	QB	3 R.Wilson	SS	31 K.Chancellor	
12 A.Rodgers	SS	42 M.Burnett	TE &	82 L.Willson	FS	29 E.Thomas	FUMBLE
27 E.Lacy	FS	33 M.Hyde	RB	24 M.Lynch	CB	20 J.Lane	A.Rodgers
EEN BAY SUBSTITUT	- SNOI	K 2 M.Crosby, P 8 T.M	EEN BAY SUBSTITUTIONS — K 2 M.Crosby, P 8 T.Masthay, WR 17 D.Adams, S 21 H.Clinton-Dix, CB 24 J.Bush, RB 26 D.Harris, S	1.Clinton-Dix, CB 24 J.	.Bush, RB	26 D.Harris, S	D.Sherrod
Richardson, CB 29 C.Hay	/ward, FB	30 J.Kuhn, CB 31 D.Ho	3. Richardson, CB 29 C.Hayward, FB 30 J.Kuhn, CB 31 D.House, RB 44 J.Starks, LB 53 N.Perry, LB 55 A.Mulumba, LB 57 J.Lattimore, LB 58	erry, LB 55 A.Mulumb	a, LB 57 J.	Lattimore, LB 58	C.Matthew
arrington, LS 61 B.Goode,	G 65 L.Ta	ylor, T 78 D.Sherrod, T	arrington, LS 61 B.Goode, G 65 L.Taylor, T 78 D.Sherrod, TE 81 A.Quarless, TE 82 R.Taylor, DT 93 J.Boyd, LB/DE 96 M.Neal. DID NOT PLAY	, DT 93 J.Boyd, LB/DE	≡ 96 M.Nea	ii DID NOT PLAY	H.Clinton-I

WR LG C RG RR RT TE WR WR WR OB RB RB S.Bar — QB 10 M.Fynn, C 72 G.Gerhart. INACTIVES — QB 16 S.Tolzien, CB 39 D.Goodson, LB 54 C.Bradford, DT 64 M.Pennel, WR 83 J.Janis, TE 86 B.Bostick, LB 91 J.Elliott.

Case Case	J.Peppers	M.Neal	C.Matthews	D.Jones	B.Jones	H.Clinton-Dix	A.Hawk	M.Daniels	M.Burnett			VISITOR: HOME: HOME: Team Sea hawks Packers Rackers Seahawks Seahawks Seahawks Seahawks Seahawks Seahawks Seahawks Seahawks	NA Orosha
Statuschia	4 0	3 2	3 2	4 1	4 2	4 2	2	ω	2	Þ		Green Bay Seattle Sea Qtr Time 1 6:03 2 11:25 2 16:52 3 3:41 3 10:28 3 14:42 4 9:31 4 9:31	
Statuschia	0	0	_	0	0	_	0		0	댇		Packer hawks Play S.Hau J.Kuh R.Loo M.Cr. M.Ly S.Hau D.Shu D.Shu	3
Stauschka 3.5 201 Tol	- 9	오	2	오	5	5	7 0-0	2	유	Sck	D	Desc Desc Ischka In 2 yd In 2 yd Ischka Ischka Ischka Ischka Ischka Ischka Ischka	
Stauschka 3.5 201 Tol	_	0	0	0	0	_	_	0	0	SB BB	REE	riptio 35 yd. 37	
S. Hauschka (35) (20) S. Hauschka (35) (20) 1 2 3 4 0 0 1 3 14 5 14 0 7 schhakick) (6-80, 3:25) 10 10 10 10 10 10 10 10-82, 5:24) 10 10 10-82, 5:24) 10 10 10 10 10 0 0 0 STATISTICS (official) UI A TEL II Sck OBH FF FR Int F STATISTICS (0 3 0 0 0 0 0 0 Williams 1 2 0 3 0-0 0 0 0 0-0 Williams 1 2 0 3 0-0 0 0 0-0 Shelds 1 2 0 3 0-0 0 0 0 0-0 Shelds 1 2 0 3 0-0 0 0 0-0 Shelds 1 2 0 3 0-0 0 0 0-0 Shelds 1 2 0 0 2 0-0 0 0 0-0 Boyd 0 1 0 1 0 0 1 0 0-0 Boyd 0 2 3 3 72 1-0 4 1 0 0-0	0	0	_	0	0	0	0	0	0	富	B,	n (E Field M.Cr pass ield (S.H (S.H Field in en in en from pass	⊐
S. Hauschka (35) (20) S. Hauschka (35) (20) 1 2 3 4 0 0 1 3 14 5 14 0 7 schhakick) (6-80, 3:25) 10 10 10 10 10 10 10 10-82, 5:24) 10 10 10-82, 5:24) 10 10 10 10 10 0 0 0 STATISTICS (official) UI A TEL II Sck OBH FF FR Int F STATISTICS (0 3 0 0 0 0 0 0 Williams 1 2 0 3 0-0 0 0 0 0-0 Williams 1 2 0 3 0-0 0 0 0-0 Shelds 1 2 0 3 0-0 0 0 0 0-0 Shelds 1 2 0 3 0-0 0 0 0-0 Shelds 1 2 0 3 0-0 0 0 0-0 Shelds 1 2 0 0 2 0-0 0 0 0-0 Boyd 0 1 0 1 0 0 1 0 0-0 Boyd 0 2 3 3 72 1-0 4 1 0 0-0	0	0	0	0	0	0	0	0	0	FR	4	xtra Goa Sby From Goal Goal Goal Goal A.R. From	E
S. Hauschka (35) (20) S. Hauschka (35) (20) 1 2 3 4 0 0 1 3 14 5 14 0 7 schhakick) (6-80, 3:25) 10 10 10 10 10 10 10 10-82, 5:24) 10 10 10-82, 5:24) 10 10 10 10 10 0 0 0 STATISTICS (official) UI A TEL II Sck OBH FF FR Int F STATISTICS (0 3 0 0 0 0 0 0 Williams 1 2 0 3 0-0 0 0 0 0-0 Williams 1 2 0 3 0-0 0 0 0-0 Shelds 1 2 0 3 0-0 0 0 0 0-0 Shelds 1 2 0 3 0-0 0 0 0-0 Shelds 1 2 0 3 0-0 0 0 0-0 Shelds 1 2 0 0 2 0-0 0 0 0-0 Boyd 0 1 0 1 0 0 1 0 0-0 Boyd 0 2 3 3 72 1-0 4 1 0 0-0	9	9-0	0-0	0-0	0-0	0-0	0-0	0-0	0-0	Ħ	Ħ	Point I (11-1 R.Wil R.Wil I (4-6 I (4-6 I (4-6 R.Wil R.Wil	GOA
S. Hauschka (35) (20) S. Hauschka (35) (20) 1 2 3 4 0 0 1 3 14 5 14 0 7 schhakick) (6-80, 3:25) 10 10 10 10 10 10 10 10-82, 5:24) 10 10 10-82, 5:24) 10 10 10 10 10 0 0 0 STATISTICS (official) UI A TEL II Sck OBH FF FR Int F STATISTICS (0 3 0 0 0 0 0 0 Williams 1 2 0 3 0-0 0 0 0 0-0 Williams 1 2 0 3 0-0 0 0 0-0 Shelds 1 2 0 3 0-0 0 0 0 0-0 Shelds 1 2 0 3 0-0 0 0 0-0 Shelds 1 2 0 3 0-0 0 0 0-0 Shelds 1 2 0 0 2 0-0 0 0 0-0 Boyd 0 1 0 1 0 0 1 0 0-0 Boyd 0 2 3 3 72 1-0 4 1 0 0-0	0	0	0	0	0						ENS	(6-34 (6-34 (8-34	ST
A IFL II Sck OBH FF FR Int F 2 0 3 0-0 0 0 0 0 0 0 0 0 0 0 0 0 0 0 0 0		Totals	J.Boyd	N.Perry	C.Hayward	S.Shields	L.Guion	T.Williams	M.Hyde		IVE STATISTICS	3. Arty Into Into Into Into Into Into Into Into	80
A IFL II Sck OBH FF FR Int F 2 0 3 0-0 0 0 0 0 0 0 0 0 0 0 0 0 0 0 0 0		49	0	2	2	_	_	ω	2	L	S (offi	1100 114 100, 3:255	
33 4 0T Tol 3 4 0T Tol 5 14 0T Tol 7 7 7 10 11 10 11 11 11 11 11 11 11 11 11 11		23	_	0	0	2	2	0	2	⊳	cial		
To.		ω	0	0	0	0	0	0	0	Į			
To.		72	_	2	2	ω	ω	ω	4	Ħ			
To.		5	0-0	9	9	9	0-0	0-0	9	Sck		::::::::::::::::::::::::::::::::::::::	à
To.		4	_	0	0	0	0	0	0	QBH		4 6 4	Ď.
To.		_	0	0	0	0	0	0				<u> </u>	2
To.		0								,		55555555555555555555555555555555555555	
55 0 1 0 2 0 1 0 1 0 1 0 1 0 1 0 1 0 1 0 1		음	0-0	9	9	9	0-0	0-0					
		51	0	_	0	2	0	_	0	ŏ		36 36 110 36 36 110 36 36 36 36	

0 0	0	0	_	0	1 0		2		Total	0 0	0		0 0	0 (1 1		;	Total
00	0 0	0	<u> </u>	0 0	0.0	0 -	-	_	M.Bennett	000	000	- 0 0	0 0 0	000	00-		×	C.Matthews
00			00	00		- 0			P.Harvin F Thomas	00	00	00	0	00	0 0	o -		A.Rodgers
Out TD Bds	Yds TI	Rec	∏ R O	4	ر Yds	Own Fum Lost Rec	1Los	Fun	FUMBLES	Out DBds	Yds T	Opp Rec	D T	rds T	Own ost Rec	ımLos	2	FUMBLES
0	3	0		20.0	0	60	ω		Returns	00	28	00	ώ ċ	22.3	89	4		Returns
0	0	0		0.0	0		20		(t'back)	000	21	000	000	20.0	40	υNι		D.Harris
₀ ਰ	ਤ ਹ	⊃ ೧	ο <mark>F</mark>	AVG		YDS	ي ا		KICK RETURNS	₀ T	ខ្លួ	o Ö	ם ת	AVG	YDS	∘ <mark>N</mark>	URNS	KICK RETURNS
00	ω 0	-0	_ 0	0.0	w 0	ω 0	2 1		(downed) Returns	0	0	2	0	0.0	0	0		Returns
6 o o	۵ س <mark>ـ</mark>	()	FC	AVG 1.5		ΥDS	0 2 0	RNS	PUNT RETURNS E.Thomas B.Walters	0 T	₀	FC 2		AVG	YDS	0 0	URNS	PUNT RETURNS NO R.Cobb 0
აფ აფ	1 N20 2 2	0 0 8	33.0 33.0		AVG 33.0 33.0	66 66		2 2 N	PUNTING J.Ryan Total	LG 57 57	N20	0 0 8	NET 37.5 37.5	AVG 38.3 38.3	YDS A 153 S	0 4 4 14 1 1 1 1 1 1 1 1 1 1 1 1 1 1 1 1	z	PUNTING T.Masthay Total
00	21		21.0	21					B.Maxwell Total	0	0	.0	0.0	0	0			Total
₽.	្តិ		AVG	YDS	≺	S		FIONS	INTERCEPTIONS	₽	LG	Ω	AVG	YDS	Ö		SNOIT	INTERCEPTIONS
N000	331 - 8 +		1.0 1.0 15.1	9-8	_	19 1 1 -			J.Kearse L.Willson Total	<u> </u>	23	2	8 .2	189	23			Total
oo	33 24 33 15 15		8.4 14.0 19.0 15.0	59 42 138 148	≤	\		EVING	PASS RECEIVING P. Harvin Z. Miller D. Baldwin R. Lockette D. Coleman	000-0	11882366 118823	2/1/1/10 0	9.7 5.5 5.5	7 DS 583 111 111	<u>N</u>		EV.N	J.Nelson R.Cobb A.Quarless E.Lacy J.Starks
110.9 110.9	0 0 Z	33t 33t	2 Z	1/0 1/0	191 191		7 CMP	28 28	PASSING R.Wilson Total	81.5 81.5	Z	23 23	d	9 3/14 9 3/14	23 189 23 189 23 189	Ω	33 33	PASSING A.Rodgers Total
200	13 7 21		4.1 4.5 5.6	29 27 207	N	6 37			R.Wilson R.Turbin Total	0	7 2t	∞ ·o ·o	7.0 2.0 3.8	7 2 80	21 _ 1			D.Harris J.Kuhn Total
0 2	16		10.3	41		4			P.Harvin	00	15	ა დ	2.8	34	12			E.Lacy
d	LG			Seattle Seahawks	Sea YI	Seattle	_ s		RUSHING	. ₽	โด	Ω .	kers AVG	Bay Packers	Green Ba	, G		RUSHING

Visitor	Home	Visitor	Home
Packers	Packers Seahawks	Packers Seahawks	seahawks
TOTAL FIRST DOWNS	25	: FGs - PATs had blocked	0-0
By Rushing	13	Net Punting Average37.5	33.0
By Passing	00	TOTAL RETURN YARDS (not inc. kickoffs) 0	24
By Penalty	4	: No. and Yards Punt Returns	2-3
THIRD-DOWN EFFICIENCY 6-12-50% 4-11-36%	4-11-36%	No. and Yards Kickoff Returns	3-60
FOURTH-DOWN EFFICIENCY0-1-0% 1-1-100%	1-1-100%	No. and Yards Interception Returns	1-21
TOTAL NET YARDS	398	PENALTIES Number and Yards 8-65	4-69
Total Offensive Plays57	66	FUMBLES Number and Lost1-0	2-1
Average gain per offensive play 4.5	6.0	: TOUCHDOWNS 2	4
NET YARDS RUSHING80	207	Rushing1	2
Total Rushing Plays	37	: Passing	2
Average gain per rushing play3.8	5.6	EXTRA POINTS Made-Attempts	4-4
Tackles for a loss-number and yards	0-0	Kicking Made-Attempts	4-4
NET YARDS PASSING 175	191	: Passing Made-Attempts	0-0
Times thrown - yards lost att. to pass	1-0	FIELD GOALS Made-Attempts1-1	2-2
Gross yards passing 189		RED-ZONE EFFICIENCY 2-3-67%	3-5-60%
1	28-19-0	GOAL-TO-GO EFFICIENCY2-3-67%	2-3-67%
Average gain per pass play		SAFETIES 0	
KICKOFFS Number-In EZ-Touchbacks 5-4-2	7-7-3	: FINAL SCORE	36
PUNTS Number and Average 4-38.3	2-33.0	TIME OF POSSESSION	33:20
Had Blocked 0	0	•	

GREEN BAY, Wis. — Aaron Rodgers threw for three scores, including an 80-yard strike to Jordy Nelson in the third quarter, and the Packers roared Back from an 18-point deficit to win their home opener 31-24 over the New York Jets.

After blowing a 21-21 lead early in the second quarter, cache Rex Pyan's team had a chance to tie late. It looked as though that had happened with 5 minutes left on a 37-yard touchdown catch by Jeremy Kerley on fourth down — but the score was negated because the Jets (1-1) called a timeout from the sideline just before the snap.

Ryan's team had a chance to tie late. It looked as though that had happened with 5 minutes left on a 37-yard touchdown catch by Jeremy Kerley on fourth down — but the score was negated because the Jets (1-1) called a timeout from the sideline just before the snap.

Ryan's team had a chance to tie late. It looked as though that had happened with the score was negated because the Jets (1-1) called a timeout from the sideline just before the snap on the first of the score was negated because the Jets (1-1) called a timeout from the safety compiler and the packers held the ball from there.

Smith first of 32 for 17 with 346 yards. Nelson had nine catches and Cobb finished with five catches for 39 yards. Cobb caught two short scoring frist a couple of hours earlier, it looked as if the home crowd was going to withess a surprising loss.

The Jackers' complex with 13 carries and 43 yards.

The Jackers' complex with 346 yards.

The Jackers' complex with 346 yards.

The Jackers' complex with 347 yards with one touchdown and one interception. Deker had for catches for 83 yards by Masson Crosby. J. Quint in the Packers got the defense with 31-2-point flurry in the final 5-43 of the first half, including field goals from 20 and 55 yards by Masson Crosby. J. Quint in the Packers got the defense with 31-3-point flurry in the final 5-43 of the first half, including field goals from 20 and 55 yards by Masson Crosby. J. Quint in the packers record at home.

The Jackers' compl

OFFICIALS — Referee: Walt Anderson (66); Umpire: Jeff RIce (44); Head Linesman: Steve Stelljes (22); Line Judge: Byron Boston (18); Side Judge: Greg Meyer (78); Field Judge: Eugene Hall (103); Back Judge: Terrence Miles (111); Replay Official: Billy Smith

				STARTI	TARTING LINEUPS					
	New York Jets	k Jets					Gree	Green Bay Packers	ers	
	Offense	_	Defense	nse			Offense		Ď	Defense
	11 J.Kerley	DE	96	96 M.Wilkerson	WR	87	J.Nelson		56	J.Peppers
	60 D.Ferguson	Z	94	D.Harrison		69	D.Bakhtiari		98	L.Guion
	67 B.Winters	-	9	S.Richardson	LG	71	J.Sitton		76	M.Daniels
	74 N.Mangold		98	Q.Coples	C	63	C.Linsley		96	M.Neal
	66 W.Colon		56	D.Davis	RG	_	T.Lang		57	J.Lattimore
	68 B.Giacomini		52	D.Harris	RT	78	D.Sherrod		50	A.Hawk
	85 J.Cumberland		97	C.Pace	표	_	R.Rodgers		52	C.Matthews
	87 E.Decker		39	A.Allen	WR		R.Cobb		38	T.Williams
₩R	86 D.Nelson	СВ	30	D.Walls	WR	⇉	J.Boykin	RCB	37	S.Shields
	7 G.Smith	S	25	C.Pryor	QB	12	A.Rodgers		42	M.Burnett
	21 C.Johnson	S	26	D.Landry	RB	27	E.Lacy		ဒ္ဌ	33 M.Hyde
200	N BAY SHBSTITHT	ON O	5	COSEN BAY SIDSTITUTIONS - K 2 M Crosely D 8 T Masshay MB 17 D Adams S 21 H Climton-Div CB 24 I Blish DB 26 D Harris S 28	WB 17 D Adams & 21	2	inton-Div CB 3	A I Buich DE	36	Harric C 98

GREEN BAY SUBSTITUTIONS — K 2 M.Crosby, P 8 T.Masthay, WR 17 D.Adams, S 21 H.Clinton-Dix, CB 24 J.Bush, RB 26 D.Harris, S 28 S.Richardson, CB 29 C.Hayward, FB 30 J.Kuhn, CB 31 D.House, RB 44 J.Starks, LB 53 N.Perry, LB 55 A.Mulumba, LB 58 S.Barrington, LS 61 B.Goode, G 65 L.Taylor, TE 81 A.Quarless, TE 82 R.Taylor, TE 86 B.Bostick, DT 93 J.Boyd, DE 95 D.Jones, **DID MOT PLAY** — QB 10 M.Fynn, DT 64 M.Fennel, C 72 G.Gerhart. **INACTIVES** — QB 16 S.Totzien, CB 39 D.Goodson, LB 54 C.Bradford, LB 59 B.Jones, T 75 B.Bulaga, WR 83 J.Janis, LB 91 J.Elliott.

_												0	9	0	0	0	<u></u>	ω	0	0	ω	M.Hyde
PU	00	-0	0	0	12	2-10	73	4	25	48	Totals	0	9	0	0	0	0-0	4	0	2	2	J.Boyd
2	0		0	0	0	9	_	0	_	0	H.Clinton-Dix	0	9	0	0	0	0-0	S	0	ω	2	L.Guion
5	_		0	0	0	9		0	0	_	S.Shields	_	0-0	0	0	_	ا	G	_	_	4	C.Matthews
> :	0		0	0	0	9		0	0	2	N.Perry	_	-	0	0	2	0-0	6	0	2	4	T.Williams
PAS	2		0	0	2	0-0		0	_	2	J.Peppers	0	0-0	0	0	ω	1-7	6	2	_	5	M.Daniels
	0	0-0	0	0	2	0-0	ω	_	_	2	M.Neal	0	0-0	0	0	_	0-0	9	0	σı	4	A.Hawk
_	0		0	0	_	9		0	_	2	D.Jones	0	9	0	0	0	0-0	9	0	4	5	J.Lattimore
N	2		0	0	0	9		0	_	2	D.House	_	9	0	0	0	0-0	10	0	2	00	M.Burnett
_	B		H	Ħ	QBH		Ħ	Ħ	Þ	S		В		H	H	QBH		Ħ	뒫	Þ	Ľ	
. 70								-	cial)	(offic	GREEN BAY DEFENSIVE STATISTICS (official	NSIVE	H	D	BA	EEN	GR					
_ N	==:	w	24							13) :	M.Crosby kick) (1-80, 0:13)		J.Nelson 80 yd. pass from A.Rodgers	n A.R	s from	d. pas	1 80 y	Velso	<u>⊆</u> ≥	2:08	30 22.1	Packers
Þ	44	0 N	22	-	:	:	:		3:40).	3-67,	jers-R.Cobb pass) (8-67, 3:40)	A.Rodge	lgers (Rod	ass from A.Ro	pass 1	R.Cobb 1 yd. pass from A.R	Cobb	2.70	3.5	့ မ	Packers
_	О (_	27			21				4 :	ov kick) (10-97, 1:44)	M.Crost	(5-17, 1: odaers (.Rod	yd. Held Goal pass from A.I	/a. Fie	M.Crosby 55 yd. Heid Goal (5 R.Cobb 6 vd. pass from A.Roo	M.Crosby 55 R.Cobb 6 vd.	₽≥	87	2 Z	Packers
707	0		22		-	-	:		-	:		1:55)	3-62, 4	_	eld Go		ν 20	.Crosby 20	:=:	\$	101	Packers
FO	ωc		27									0, 8:28)	(17-8	<u>S</u>	V.Folk kic		Clyory 4 vd. run (.lvorv 4 vd	Ω౾	င္တင္တင္တ	2 - 10	Jets
로	ω C		14		-	:	:	1	1	1	tick) (6-84, 2:33)	N.Folk kic	mith (n G.S	ass from G.Sm	d. pas	r 29 y	Decke	z m	24		Jets
В	0		. 7			:	:					5, 1:49).) (5-16	S.	N.Fol	III (G.Smith 1 yd. run (N.Folk kick	Smith	9	9	긔	Jets
В	Ф	Home	ġ	Visitor							Info)	(Drive Info	oint)	a P	(E x	ption	lay Description (Extra Point	av D	₽	me	요 -	Team
в 7	222	(2.02)	00		00			σω		137	34							kers	New York Jets Green Bay Packers	York en Ba	New Gree	VISITOR: HOME:
	<u>a</u>	Tot	ĭ	_	-	_		ω		N	_											
				(55)	(20)	(31)					M.Crosby							(52)	_			N.Folk
٦											FIELD GOALS (made () & missed)	S (mad	Ä	<u>-</u>	표							
Total		;	3	1											;						1 J.Elliott.	J.Janis, LB 91 J.Elliott.
J.Sau		Wnn,	70 M	B. 1	.; < - 	nes T	R O	R 50	ones.	5 D.J.	B.Goode, G 65 L. Iaylor, Te 81 A.Quarless, Te 82 R.Taylor, TE 86 B.Bostick, DT 93 J.Boyd, DE 95 D.Jones. DID NOT PLAY — QB 10 M.Fyrm, DT 64 M.Pennel C 72 G.Gerhart INACTIVES — QB 16 S.To <i>l</i> rien CB 39 D.Goodson TB 54 C.Bradford TB 59 B.Jones T.75 B.Bulana WR 83	Sostick, I CB 39 D	86 B.E	S To	Tayloi DR 16	2 82 R.	¥S, F		1 A.O	Gerh	5 L. laylor, nel. C. 72 G	B.Goode, G 6 DT 64 M.Pen
FUM		61	n, LS	ingto	3.Barr	B 58 S	ba, L	ulumi	ā A.M	LB 55	S.Richardson, CB 29 C.Hayward, FB 30 J.Kuhn, CB 31 D.House, RB 44 J.Starks, LB 53 N.Perry, LB 55 A.Mulumba, LB 58 S.Barrington, LS 61	44 J.Sta	e, RB	Snot	34 D.	1, CB	J.Kuh	B 30	ard, F	layw	, CB 29 C.F	S.Richardson

S d	Packers	Jets	5						ackers :	-	Jets						
ă D	5		≥) A		Visitor						
0		0	0	0			ω	Total	0 0			0 0	0	1	1 0		Total
0	0 0	0	0	0	0	0 0	_	C.Linsley	0	0	_	0 0	0	0	0 0	on	S.Richardson
0		0	0	0			2	A.Rodgers	0		0	0 0	0		1 0		J.Saunders
			FF R	ď	: Yds	FumLost Rec Yds	mLo	S				Ŧ	/ds TI	t Rec \	FumLost Rec Yds		FUMBLES
Out		Opp	0		_	Own			o t		Opp			Own			
0	41	0		29.0	õ	58	2	Returns	0	21	0	7	9.	29	ω		Returns
									0	0	0	0	0.	0	4		(ťback)
0	0	0		0.0	0		ω	(t'back)	0	œ	0	0	8.0	∞	_		G.Salas
0	41	0		29.0	œί	C)1	2	D.Harris	0	21	0	5	10.5	21	2		S.Hakim
7	LG	O	FC	AVG		YDS	ö	KICK RETURNS	₽	LG	FC		AVG	YDS	ŏ	TURNS	KICK RETURNS
О	00	_		5.0	G	_	c	Returns	c	10	С	. /	c	=	c		Returns
0	0	0		0.0	0			(downed)	,	;	,		,	:	,		
0	0	0		0.0	0		_	H.Clinton-Dix									
0	`	. –		2.0			_	R.Cobb	0	C	С		0	0	_	unds)	(out of bounds)
0	1 00	0		0.0	1 00		_	M.Hyde		10	0		, ω	, =	· co		J.Saunders
₽.	LG	()	ا	AVG		YDS	S	PUNT RETURNS NO	4	เล	FC		AVG	YDS	NO	ETURNS	PUNT RETURNS NO
56	0	0	6.5		49.3	197		Total	56	_		43.6	46.6				lotal
56	0	0	6.5		49.3	197		T.Masthay	56	_	0	43.6	46.6	233	1 (5)		R. Quigley
LG	IN20		NET		AVG	YDS	8	,	ا ا	N20	_	NET	AVG			,42	PUNTING
0	0		0.0	0		_		Total	0	0	0.0	0	0	0			Total
0	0		0.0	0		_		T.Williams									
Ā	LG LG		AVG	YDS	≾	ŏ		INTERCEPTIONS	₽	LG	ດັ	AVG	YDS	Ö	S	PTION	INTERCEPTIONS
ω	80t		13.8	346	ω	25		Total	_	29t	.0	=	176	16			Total
c	c			c		-		0.1701111	0	00	0	0 (00			_	C.Johnson
00	лσ		л о	лσ		<u>.</u>		J.BOYKIN	-	သဝ	o c	ωg	ಎರ				C Ivory
0	000		0.0	000				A.Quarless	0	၈၈	Ö	. 6	ာတ				J.Amaro
0	⇉		11.0	=		_		D.Harris	0	14	0	14	14	_		and	J.Cumberland
01	= :		9.0	180		20		E.Lacv	0	16	0	15	30	21		_	T.Bohanon
v c	14		7.0	300		ט נט		D.Adams B.Cohh	00	20 -	16.3 16.0	16 /	38	<i>ى</i> د			B Powell
· 	801		23.2	209	2	19		J.Nelson	o <u> </u>	29t	000	12	863	4.0			E.Decker
₫			AVG	ഗ്	~	S O	7)	SRECEIVIN	7		ß	_	~	O	ฉิ	CEIVIN	PASS RECEIVING
0 109.8	0 1	80	ယ	4/36	346	25	42	Total	64.1	<u> </u>	29t			16 176	32 (Total
	•	9	c	9			ř		0 -	o -	0 25	~ o -		0 0			M Vick
109.8	o :	2 C	۰ 5	4/36			5 6	,	64:				6 017			,	G Smith
Ψ,	z Z	ე _	d 5	SK/YD	YDS S	CMP Y	٦ ٥	PASSING A	Ξ,		Č	_	'n.		TT CMP		PASSING
0	=		3. 6	80		22		Total	2	37	ω <u>.</u>	ω i	147	37			Total
									0	ω :	30	ω.	ယ	<u>.</u>		_	T.Bohanon
									0	=	4.0	4	16	4			B.Powell
0	ω		3.0	ω		_		J.Kuhn	0	œ	<u>1</u> .8	_	21	12		_	C.Johnson
0	4		3.0	၈ ်		2		R.Cobb	_	9	3.7	ω	26	7			G.Smith
0 0	≐ ;		4.7	2 .		ກ ເ		A Rodgers	o .	37	1 6		37	0 :			J.Kerlev
- i	<u> </u>		ر د د د د			: :		Flacy	_ ;	ا ه	ۇ دى		4.6			9	Clyory
3	อ	_	۵ ۵	YDS	ي د ۲	ATT I	9	RIISHING	-	<u>.</u>	D.	٥	YDS			3)	RUSHING
			ő	Ray Packers	700	500	ລ					õ	7 LD	Now Y			

Visitor	Home	: Visitor	Home
<u>Jets</u>	Packers	<u>Jets</u>	Packers
TOTAL FIRST DOWNS19	25	: FGs - PATs had blocked0-0	0-0
By Rushing	S)	Net Punting Average	46.5
By Passing11	17	TOTAL RETURN YARDS (not inc. kickoffs) 11	15
By Penalty1	ω	No. and Yards Punt Returns	3-15
THIRD-DOWN EFFICIENCY 8-17-47% 7-14-50%	7-14-50%	No. and Yards Kickoff Returns	2-58
FOURTH-DOWN EFFICIENCY2-3-67%	0-0-0%	No. and Yards Interception Returns	1-0
TOTAL NET YARDS	390	PENALTIES Number and Yards	3-36
Total Offensive Plays71	68	: FUMBLES Number and Lost	3-1
Average gain per offensive play4.4	5.7	TOUCHDOWNS 3	ω
NET YARDS RUSHING146	80	Rushing	0
Total Rushing Plays	22	Passing	ω
Average gain per rushing play3.9	3.6	EXTRA POINTS Made-Attempts	3-3
Tackles for a loss-number and yards	1	Kicking Made-Attempts	2-2
NET YARDS PASSING 166	310	: Passing Made-Attempts	<u> </u>
Times thrown - yards lost att. to pass 2-10	4-36	FIELD GOALS Made-Attempts1-1	3-3
Gross yards passing	346	RED-ZONE EFFICIENCY 2-2-100%	2-4-50%
PASS ATT-COMP-INT32-16-1	42-25-0	GOAL-TO-GO EFFICIENCY2-2-100%	2-3-67%
Average gain per pass play	6.7	SAFETIES 0	0
KICKOFFS Number-In EZ-Touchbacks 5-4-3	7-4-4	FINAL SCORE	31
PUNTS Number and Average 5-46.6	4-49.3	: TIME OF POSSESSION	29:34
Had Blocked	0		

Green Bay Packers

15 17

。。。**甘**

T.Riddick
M.Stafford
J.Collins
J.Ross

61 33 16 8 8 2 2 115

5.1 2.2 5.3 1.3 2.0 -5.0 3.0

26t 26t 5 5 5 5 5 26t 26t

Total

Detroit Lions ATT YDS



DETROIT -- Even one of Matthew Stafford's interceptions quickly turned into two points for Detroit

That was just part of a strong performance from the Lions' defensive front in a 19-7 victory over the Green Bay Packers.

Ndamukong Suh and the Lions pressured Aaron Rodgers throughout, and Detroit's injury-plagued secondary was never a problem Sunday. Don

E.Lacy D.Harris

RUSHING J.Starks

Carey returned a fumble 40 yards for a touchdown, and the Lions held Green Bay to 223 yards of offense.

Detroit (2-1) came in with a secondary decimated by injuries, but Rodgers couldn't take advantage. He was sacked twice and threw for only 162 yards, and Green Bay (1-2) wasn't any better when running the ball.

was initially ruled a touchback, a review gave Green Bay the ball at its own 1-yard line. actually worked out in his team's favor. His deep pass for Calvin Johnson was picked off near the goal line by Davon House, and although the play Stafford was 22 of 34 for 246 yards with two interceptions. The Detroit quarterback's second interception - on third-and-long in the second quarter

The Packers tried a run with Eddie Lacy, and linebacker DeAndre Levy caught him in the end zone for a safety that put Detroit ahead 9-7.

Detroit's offense finally scored a touchdown in the fourth quarter on a 26-yard run by Reggie Bush.

Safety James Ihedigbo (neck) and cornerback Cassius Vaughn (ankle) were inactive for Detroit, which has also lost defensive backs Bill Bentley.

of Rodgers. and Nevin Lawson to season-ending injuries. Linebacker Stephen Tulloch left in the first quarter after hurting his left knee while celebrating a sack

The Packers lost despite forcing three turnovers. They tried to establish the run a bit early, and that backfired when Lacy's fumble was scooped

PASS RECEIVING
J.Nelson
A.Quarless
R.Cobb
D.Adams
J.Boykin
E.Lacy
Total

YDS 59 43 29 11 11 11 162

11.8 10.8 9.7 5.5 11.0 10.1

ವ_ಿದ್ದವಪ್ಪದ್ಧ

-0000-0**T**

PASS RECEIVING
C.Johnson
R.Bush
G.Tate
J.Ross
C.Fuller
J.Fauria
Total

22 22 22 3 5 5 6 8

YDS 82 38 51 20 52 52 34 246

52 52 52 52 52

A.Rodgers Total

ATT27
27
27

162 162

~ ~ I

o o **Z**

PASSING M.Stafford Total

¥ 34 34

T CMP YDS SK/YD TD 4 22 246 2/8 0 4 22 246 2/8 0

CMP

PASSING

up by Carey. The defensive back went all the way to the end zone for a 7-0 lead.

Carey hadn't played in Detroit's first two games this season because of a hamstring problem, and he left this game after aggravating that same

Injury.

Green Bay had won 15 of the past 17 meetings with Detroit, and the Packers were 9-1 with Rodgers playing. The one loss he took part in came in 2010, when he left the game in the first half with a concussion. Green Bay lost that game 7-3 - until Sunday, that was the only time since Rodgers became the starting quarterback in 2008 that the Packers were held to seven points or fewer.

Last season, Rodgers was out with a fractured collerbone when Green Bay lost to the Lions 40-10 on Thanksgiving. Rodgers threw a 10-yard touchdown pass to Andrew Quarless in the first quarter Sunday to tie it at 7, but the Packers never scored again.

OFFICIALS — Referee: Carl Cheffers (51); Umpire: Undrey Wash (96); Head Linesman: Kent Payne (79); Line Judge: Jeff Seeman (45); Side Judge: Laird Hayes (125); Field Judge: Brad Freeman (88); Back Judge: Todd Prukop (30); Replay Official: Charles Stewart STARTING LINEUPS

PUNTING T.Masthay

5 5 **8**

39.8 39.8

。。**届 IN20**2
2
2

PUNTING S.Martin Total

2 2 **8**

104 104

AVG 52.0 52.0

40.5 40.5

1N20

2 0 PC

12 0 12

55 55 0 0

آ ٥٥٥٥

34 34 34

。。。**甘**

ون 0 0 18 48 48

Total

INTERCEPTIONS

Total

D.House H.Clinton-Dix INTERCEPTIONS

מס וס סווסנוסוו, סי בי מיסיוומור וואסטוועדט אס וס סווסנוסוו, סי סי סימסטיסיוו,	T 78 D.Sherrod, TE 81 A.Quarless, TE 82 R.Taylor, TE 86 B.Bostick, LB 91 J.Elliott, DT 93 J.Boyd, LB/DE 96 M.Neal DID NOT PLAY — QB 10 M.Fran C 79 G.Gerbert INACTIVES — OR 16 T.Taylor CR 39 D.Geodson B.F./J C.Bradford B.F.O.B. December 1 J. A. December 1 J. December 1 J. A. December 1 J. Decembe	S.Richardson, CB 29 C.Hayward, FB 30 J.Kuhn, CB 31 D.House, RB 44 J.Starks, LB 53 N.Perry, LB 58 S.Barrington, LS 61 B.Goode, G 65 L.Taylor	GREEN BAY SUBSTITUTIONS — K 2 M.Crosby, P 8 T.Masthay, WR 17 D.Adams, S 21 H.Clinton-Dix, CB 24 J.Bush, RB 26 D.Harris, S 28		RB 27 E.Lacy SS 42 M.Burnett	12 A.Rodgers	18 R.Cobb	89 R.Rodgers ROLB 56	75 B.Bulaga	RG 70 T.Lang BLB 50 A.Hawk	63 C.Linsley	71 J.Sitton RDE 76	LT 69 D.Bakhtiari NT 98 L.Guion	87 J.Nelson LDE 95	Offense Defense	Green Bay Packers
בם כד כים ממוסומ, בם כפ מימסומים, טו סד אונו פווופו, או	iott, DT 93 J.Boyd, LB/DE 96 M.Neal DID NOT PLAY	s, LB 53 N.Perry, LB 58 S.Barrington, LS 61 B.Goode, G	D.Adams, S 21 H.Clinton-Dix, CB 24 J.Bush, RB 26 D.H	FB 45 J.Collins S 26 D.Carey	FS	9 M.Stafford SS 42	81 C.Johnson CB 23	87 B.Pettigrew CB	70 G.Reynolds OLB	RG 75 L.Warford MLB 55 S.Tulloch	51 D.Raiola DE	67 R.Sims DT 90	71 R.Reiff DT 98	t 15 G.Tate DE 94	se De	Detroit Lions
1000.001113	— QB 10	3 65 L.Tavlor	arris, S 28	.Carey	.Quin	I.Abdul-Quddu	D.Slay	.Mathis	.Levy	.Tulloch	Jones	.Suh	N.Fairley	E.Ansah	nse	
IOIAI	H ::	. J Penners	E.Lacy	FUMBLES		S	Returns	(t'back)	D.Harris	KICK RETUR		Returns		R.Cobb	PUNT RETUR	
_	. (. I Penners 0 0				8	2	2	2	KICK RETURNS NO YD		2		2	PUNT RETURNS NO YD:	
_	. (0 0 0 0	1 1 0 0 0	Fum Lost Rec Yds TD	Own	8	2 51	2 0	2	NO YDS		Returns 2 23 11.5		R.Cobb 2 23 11.5	NO YDS	
10121	. (0 0 0 0 0 1 1	1 1 0 0 0 0 0	FumLost Rec Yds TD FF Rec		8	2 51 25.5	2 0 0.0	2 51	NO YDS AVG		2 23		2 23	NO YDS AVG	
_	. (0 0 0 0 0 1 1 0	1 1 0 0 0 0 0 0	FumLost Rec Yds TD FF Rec Yds	Own Opp	8	2 51 25.5 0 26	2 0 0.0 0 0	2 51 25.5 0 26	NO YDS AVG FC LG		2 23		2 23 11.5	NO YDS AVG FC	
			1 1 0 0 0 0 0 0 0 0	FumLost Rec Yds TD FF Rec Yds TDBds	Own	8	2 51 25.5 0 26 0	2 0 0.0 0 0 0	2 51 25.5 0 26 0	NO YDS AVG FC LG TD		2 23 11.5 0 22 0		2 23 11.5 0 22 0	NO YDS AVG FC LG TD	
	. (1 1 0 0 0 0 0 0 0 0 M.Stafford	FumLost Rec Yds TD FF Rec Yds TDBds FUMBLES	Own Opp	8	2 51 25.5 0 26 0	2 0 0.0 0 0 0	2 51 25.5 0 26 0 J.Ross	NO YDS AVG FC LG TD KICK RETURNS		2 23 11.5 0		2 23 11.5 0 22 0 J.Ross	NO YDS AVG FC LG TD PUNT RETURNS	
			1 1 0 0 0 0 0 0 0 0 M.Stafford 1 1	FumLost Rec Yds TD FF Rec Yds TDBds FUMBLES FumLos	Own Opp Out	5	2 51 25.5 0 26 0 Returns 2	2 0 0.0 0 0 0 (t'back) 1	2 51 25.5 0 26 0 J.Ross 2	NO YDS AVG FC LG TD KICK RETURNS NO		2 23 11.5 0 22 0 Returns 2	(out of bounds)	2 23 11.5 0 22 0 J.Ross 2	NO YDS AVG FC LG TD PUNT RETURNS NO	
			1 1 0 0 0 0 0 0 0 0 M.Stafford 1 1	FumLost Rec Yds TD FF Rec Yds TDBds FUMBLES FumLost	Own Opp	5	2 51 25.5 0 26 0 Returns 2 56	2 0 0.0 0 0 0 (t'back) 1 0	2 51 25.5 0 26 0 J.Ross	NO YDS AVG FC LG TD KICK RETURNS NO YDS		2 23 11.5 0 22 0	(out of bounds) 1 0	2 23 11.5 0 22 0 J.Ross 2 16	NO YDS AVG FC LG TD PUNT RETURNS NO YDS	

2-56 0-0-0 6-40 1-1 2 2 1 1 1 1 1 2-2 2-2 2-2 2-2 1-2 0-2-0% 1 1 1 1 1 1 1 1 1 1 1 1 1 1 1 1 1 1 1	No. and Yards Nokom Hetums. 2-5 No. and Yards Interception Returns. 2-5 No. and Yards Interception Returns. 5-30 FUMBLES Number and Yards. 1-1 TOUCHDOWNS. 1-1 Rushing. 0 Passing. 1-1 Fumbles. 0 EXTRA POINTS Made-Attempts. 1-1 Kicking Made-Attempts. 1-1 FIELD GOALS Made-Attempts. 1-7 FIELD GOALS MADE-Attempts. 0-0-0% SAFETIES. 0-0-0% SAFETIES. 0-0-0% FINAL SCORE. 7 TIME OF POSSESSION. 21:47	0.0-01% 0.0-00% 0.353 353 115 115 115 38 3.10 3.10 3.20 2.38 2.48 2.48 2.46 6.6 6.6 6.6	ITHIN-DOWN EFFICIENCY	D TFL TI Sck QBH FE FR Int PD 0 4 0-0 0 0 0-0 0 1 4 0-0 0 0 0 0-0 0 1 4 0-0 0 0 0 0-0 0 1 2 0-0 0 0 1-0 1 1 2 1-6 3 1 1 0-0 0 1 2 0-0 1 0 0 0-0 0 1 4 84 2-8 6 1 1 2-9 6	STATISTICS (officia STATISTICS (officia UT A M.Burnett 3 1 C. Matthews 3 1 N.Perry 2 2 D.House 3 0 H.Clindon-Dix 1 1 D.Jones 1 1 C.Hayward 1 0 Totals 61 23	ELacytackled in end zone by D.Lewy for a Safety. R.Busin 26 yd. run (N.Freese kick) (10-75, 5:53) GREEN BAY DEFENSIVE STATISTICS (official) FIFLIT Sck QBH FF FR Int PD 0 11 00 0 0 0 0 0 0 0 0 0 0 0 0 0 0 0 0
2-16 2-16	No. and Yards Punt Returns	13		Visitor Home 7 7 7	Info)) Crosby kick) (9-59, 3:07)	Play Description (Extra Point) (Drive Info) D.Carey 40 yd. fumble return (N.Freese kick)
Home Lions 0-0 40.5	Visitor Packers FGs - PATs had blocked0-0 Net Punting Average	Home Lions 21 6	Visitor Packers TOTAL FIRST DOWNS	(30) 41WL 3	de() & missed) N.Freese 1 7 0 5	FIELD GOALS (made () & missed) N.Freese ay Packers 7 7 7 7

J.Lattimore T.Williams A.Hawk S.Shields M.Hyde J.Boyd L.Guion M.Neal M.Daniels

Otr Time 1 1 12:02 1 1 0:39 / 2 13:21 1 2 6:16 1 4 10:40 1

Green Bay Packers Detroit Lions

- Aaron Rodgers urged Packers fans to relax. Maybe they will after this one.

w for 302 yards and four touchdowns, and Green Bay shook off one of its worst offensive performances in years with a 38-17 victory over the Chicago

Bears on Sunday aftermoon.

The Packers (2-2) scored on their first six possessions to build a 38-17 lead. They racked up 358 yards after being held to 223, their lowest total since 2008, a week earlier in a 19-7 loss at Defroit.

They intercapted Jay Cutler twice in the third quarter to pull away from the Bears (2-2). That gave Green Bay five straight wins at Soldier Field, including the NFC title game four years ago and a playoffs-or-bust finale for both teams last season.

Roogers capted of Packers faints to take a deep breath during the week, and he gave them reason to exhale with this performance.

He Intal all the answers in this one.

Roogers posted a 151.2 rating for the game, completing 22 of 28 passes, and had all the time he needed with five-time Pro Bowl defensive end Jared Allen sitting out because of an illness.

He Inter two touchdown passes each to Randall Cobb and Jordy Nelson, and a fifth got called back by a penalty. That happened early in the third when a scrambling Roogers got hit by at least one defender while unleashing an awward, wobbly 34-yard pass that somebow connected with Davante Adams in the end zone.

Cobb had seven catches for 113 yards. Nelson had 10 receptions for 108 yards, and the Packers came away with the win despite allowing 496 yards.

years ago.

The Bears basically matched Green Bay score for score before Cutler threw those interceptions. He wound up passing for 256 yards and two TDs but fell to 1-10 lifetime

against Green Bay, counting the postseason.

Matt Forte ran' for 122 yards on 23 carries. Martellus Bennett had nine catches for a career-high 134 yards, but Chicago came up short after back-to-back wins at San Francisco and the New York Jest.

Mason Crosby kicked a 63-yard field goal on the opening possession of the second half to extend the Packers' lead to 24-17, and things unraweled for the Bears after that. Chicago had the ball on the Green Bay 24 when Outler hit cornerback Tramon Williams in the cheet with a pass. The ball ricocheted to Clay Matthews, who returned it 45 yards. That led to an 11-yard scoring pass from Rodgers to Nelson, making it 31-17.

Another interception set up another 10 for the Packers. This time, Brandon Marshall went long when Cutler expected him to cut back toward the quarterback. The pass went right to San Shelds, who crossed the field on a 62-yard return to put the ball at the 1.1 Chicago's Jonathan Bostic got called for a hold, negating a field goal by Coasty to start the fourth quarter, and Rodgers the Coab from the 31 to make it 38-17.

The Packers took a 21-17 lead to the locker room after the two teams combined for 508 yards. Chicago missed a touchdown by inches when Bennett got stopped just short of the end zone on an 8-yard end catch. Cutler thought Bennett reached across the goal line before getting taken down, but the call was upheld after a review.

Then, in the third quarter, Green Bay created some breathing room.

OFFICIALS **<u>ll S</u> —** Referee: Terry McAulay (77); Umpire: Bryan Neale (92); Head Linesman: Greg Bradley (98); Line Judge: Tom Stephar Judge: James Coleman (95); Field Judge: Dyrol Prioleau (109); Back Judge: Gregory Steed (12); Replay Official: Earnie Frantz Tom Stephan (68); Side

STARTING LINEUPS

						•					
	Green Bay	Bay Packers	G)					Chica	hicago Bears	•	
			Defe	nse				Offense		De	Defense
₩R	87 J.Nelson		98	L.Guion	_	Æ	5	B.Marshall	유	99	L.Houston
5	69 D.Bakhtiari		76	M.Daniels	_	Ή.	74	J.Bushrod	밐	93	W.Sutton
LG	71 J.Sitton		56	J.Peppers	_	G.	70	M.Ola	믜	92	S.Paea
С	63 C.Linsley		50	A.Hawk	0			B.de la Puente	유	97	W.Young
RG	70 T.Lang		57	J.Lattimore	-		75	K.Long	Б	55	L.Briggs
RT	75 B.Bulaga		52	C.Matthews	-	~	67	J.Mills	Б	57	J.Bostic
H	89 R.Rodgers		38	T.Williams	_	mi	æ	M.Bennett	Б	58	D.Williams
¥R	18 R.Cobb		37	S.Shields	~	YR .	17	A.Jeffery	RCB	23	K.Fuller
QB	12 A.Rodgers		42	M.Burnett	0	æ	6	J.Cutler	LCB	26	T.Jennings
RB	27 E.Lacy		ဒ္ဌ	M.Hyde	T.	æ	22	M.Forte	S	21	R.Mundy
Ħ	81 A.Quarless	NB	<u> </u>	31 D.House	<	WR	19	J.Morgan	S	47	47 C.Conte
										,	-

GREEU BAY SUBSTITUTIONS — K 2 M.Crosby, P 8 T.Masthay, WR 17 D.Adanns, S 21 H.Climon-Dix, CB 24 J.Bush, RB 26 D.Harris, S 28 S.Richardson, CB 29 C.Hayward, FB 30 J.Kuhin, RB 44 J.Starks, LB 53 N.Perry, LB 58 S.Barrington, LS 61 B.Goode, DT 64 M.Pennel, G 65 L.Taylor, T 78 D.Sherrod, TH 82 R.Taylor, WR 83 J.Janis, TE 68 B.Bostick, LB 91 J.Elliott, DT 93 J.Boyd, D 95 D.Jones, LBDE 96 M.Neal, DID NOT PLAY — QB 10 M.Flynn. INACTIVES — WR 11 J.Boykin, QB 16 S.Tokien, CB 39 D.Goodson, LB 54 C.Bradford, LB 59 B.Jones, C 72 G.Gerhart.

Team
Bears
Packers
Bears
Packers
Packers
Packers
Packers
Packers
Packers
Packers VISITOR: M.Crosby Ott Time
1 6:30
1 4:08
2 13:58
2 10:11
2 3:50
2 1:03
3 10:57
3 4:28
4 14:52 Green Bay Packers Chicago Bears
 Play Description (Extra Point) (Drive Info)
 Visit

 B. Marshall 6 vit. pass from J. Cuttler (R. Gould kick)
 (15-80, 8:30)

 B. Lacy 2 vit. run (M.Crosby kick) (6:91 2:2)
 (15-80, 8:30)

 B. Gould 23 yd. Field Goal (13-75, 5:10)
 (10-78, 3:47)

 J. Neison 3 yd. pass from A. Rodgers (M.Crosby kick) (10-80, 6:21)
 (10-78, 3:47)

 A. Jeffery 8 yd. pass from A. Florigers (M.Crosby kick) (7-61, 2:47)
 (10-80, 6:21)

 M.Crosby 53 yd. Field Goal (8-35, 4/03)
 (10-80, 6:21)

 J. Neison 11 yd. pass from A. Rodgers (M.Crosby kick) (6-35, 3:01)
 J. Neison 11 yd. pass from A. Rodgers (M.Crosby kick) (4-11, 1:41)
 (53) 38B FIELD GOALS (made () & missed)
R.Gould **4**45 0 7 4 337274

Home 7

111111007

Had Blocked .	2 4	N	0	_			68	2	1 14	54	Totals	0	0-0	0	0	_	0-0	2	0	2	
PUNTS Numbe	_		0	0				1	ی	_	C.Matthews	0	0-0	0	0	_	1-4	2	0	2	
NICKOTTO NU	0	0-0	0	0		P	_	0	_		S.Richardson	0	0-0	0	0		0-0	ω	0	2	
Average gam k	0	9	0	0		P	_	0	_		N.Perry	ω	1-62	0		0	0-0	ω	0	ω	
Average gain r	0		0	_			_	0	_		D.House	0	0-0	0			0-0	51	2 0	ω	
PASS ATT-CO	0		0	0			_	0	_	_	L.Guion		0-0	0	0		0-0	51	0	5	
Gross vards pa	0		0	0		o		0	_		J.Elliott	0	0-0	0	0		0-0	σı	0	5	
Times thrown	0		0	0		P	_	0	_		J.Bush	0	0-0	0	0		0-0	6	4 0	2	
NET YARDS P.	0	0-0	0	0	0	0-0	2	1 (_		J.Peppers	0	0-0	0	0	0	0-0	13	3	0	10
Tackles for a lo	0		0	0			2	1 0	_		M.Pennel	0			0		0-0	13	_	2	_
Average gain p	PD							₽ ∏	_	<u> </u>		В		3	_	QB P	Sck		Ħ	_	<u>_</u>
I Olai Kusiilig								X	55	Co (pres	E SIA IISIIC	ú			GUEEN DA		GDE				

M.Hyde S.Shields C.Hayward D.Jones M.Neal

A.Hawk
J.Lattimore
H.Clinton-Dix
T.Williams

M.Burnett

0 C	00	00	00	00			A.Jeffery Total	0	0	1 0	0 0	0 0	0	Total
Out TDBds	Yds T	FF Rec		yds 0	Own St Rec	Own Fum Lost Rec	ES	Out TDBds	Yds 0	Opp FF Rec	Yds TD	Own st Rec \	Own FumLost Rec	FUMBLES D.House
0 0 0 0 0 0 0 0 0 0 0 0 0 0 0 0 0 0 0	22 0 22 22	000 7	AVG 21.5 0.0 21.5		YDS 43 0 43	N 51 N O	KICK RETURNS R.Ross (t'back) Returns	6 0 0 d	LG 25 20 25	000 7	AVG 23.5 20.0 22.3	YDS 47 20 67	RNS NO 2 1 3 3	KICK RETURNS M.Hyde D.Harris Returns
0 T D	٥ و	0 FC	AVG 0.0	Þ	YDS 0	o 0	PUNT RETURNS Returns	٥ ط	0 دو	0 0	AVG 0.0	YDS 0	RNS NO	PUNT RETURNS Returns
LG 0	N20	т тв	NET	AVG		NO YDS	PUNTING Total	္ မ	IN20	NET TB	AVG N	YDS A	0 NO	PUNTING Total
0 T	٥ ل	AVG 0.0		YDS	o 8	เร	INTERCEPTIONS Total	I	62 62 62	AVG 62.0 40.0 51.0	YDS 62 40 102	2 N	SNOI	INTERCEPTIONS S.Shields C.Matthews Total
7D	27 27 25 13 9 13 27	14.9 9.8 9.8 11.5		YDS 134 49 39 24 19 265	0 0 0 0 0 0 0 0	NG.	PASS RECEIVING M. Bennett M. Forte A. Jeffery J. Morgan B. Marshall Total	T 00022 D	23 46 47 47 48 48	AVG 10.8 16.1 26.0 9.0 11.0 13.7	YDS 108 113 52 18 11 302	NO 10 7 2 2 1	IVING	PASS RECEIVING LINelson R.Cobb R.Rodgers D.Adams E.Lacy Total
83.6		2 27	1/4	265	1 23 2	35	J.Clausen Total	151.2	0	4 46	1/0	22 302	28	Total
RT	2 Z	_	Ď		_	ATT CMP 34 22	മ	RT 151.2	o Z	TD LG 4 46	SK/YD	CMP YDS 22 302	ATT C 1 28	PASSING A.Rodgers
0 0	12 19	12.0		12 235	4 _		A.Jeffery Total	_	10	3.1	56	18		Total
G 000	19 13	AVG 5.3 5.1 9.7	_ "	go Bea YDS 122 72 29	Chicago Bears ATT YDS 23 122 14 72 3 29		RUSHING M.Forte K.Carey J.Cutler	0 1 T	၂၀ 8	2.8 8.0	y Packe YDS 48 8	Green Bay Packers ATT YDS A 17 48 1 8	ດ	RUSHING E.Lacy A.Rodgers

		•	
Visitor	Home	: Visitor	Home
Packers	Bears	Packers	Bears
TOTAL FIRST DOWNS 21	33	FGs - PATs had blocked1-0	0-0
By Rushing	16	Net Punting Average	0.0
By Passing	14	TOTAL RETURN YARDS (not inc. kickoffs). 102	0
By Penalty	ω	No. and Yards Punt Returns	0-0
THIRD-DOWN EFFICIENCY 4-8-50%	7-11-64%	No. and Yards Kickoff Returns	2-43
FOURTH-DOWN EFFICIENCY 0-0-0-0%	2-3-67%	No. and Yards Interception Returns	0-0
TOTAL NET YARDS	496	PENALTIES Number and Yards9-70	6-46
Total Offensive Plays47	77	FUMBLES Number and Lost0-0	3-0
Average gain per offensive play7.6	6.4	TOUCHDOWNS 5	2
NET YARDS RUSHING 56	235	Rushing1	0
Total Rushing Plays18	41	Passing	2
Average gain per rushing play3.1	5.7	EXTRA POINTS Made-Attempts5-5	2-2
Tackles for a loss-number and yards	1-3	Kicking Made-Attempts5-5	2-2
NET YARDS PASSING 302	261	FIELD GOALS Made-Attempts1-2	<u>;</u>
Times thrown - yards lost att. to pass1-0	1-4	RED-ZONE EFFICIENCY 4-5-80%	2-4-50%
Gross yards passing	265	GOAL-TO-GO EFFICIENCY3-4-75%	1-3-33%
PASS ATT-COMP-INT 28-22-0	35-23-2	SAFETIES	0
Average gain per pass play	7.3	FINAL SCORE 38	17
KICKOFFS Number-In EZ-Touchbacks7-7-5	4-1-0	TIME OF POSSESSION23:38	36:22
PUNTS Number and Average0-0.0	0-0.0	•••	
	0		

GRERU BAY, Wis. — Julius Peppers crossed the goal line and caught his breath.
But his work wasn't done after returning an interception 49 yards for a touchdown. Teammate Morgan Burnett pointed to the stands - time for Peppers'.

One of many for the Packers on Thursday night. Aaron Rodgers thew for three scores, and Edule Lacy ran for a season-high 105 yards and two touchdowns in the 42-10 rout of the Minnesota Vikings, Jordy Meison hauled in a 66-yard douchdown catch. Things were going so well in Green Bay that even Peppers found his way to the end zone through the

The Vikings had it much worse.

The Packers led 25-0 after the first half played in a light rain.

The Vikings had it much worse.

The Packers led 25-0 after the first half played in a light rain.

The Vikings had the highlight-reel play in the second quarter after picking off a pass over the middle from Christian Ponder, who was hit by tackle Luther Packers led 25-0 after the first half played in the Second quarter.

Packers led 25-0 after the first player in MFL history with 100 sacks and 10 interceptions.

Ponder struggled in getting the start at quarterback with rooke Teddy Bridgewater out with a sprained left ankle.

Jamari Lattimore intercepted Ponder's pass over the middle on Minesota's drive after the Pappers' touchdown, setting up Rodgers' 11-yard scoring pass.

Packers the player in MFL history with 100 sacks and 10 interceptions.

Ponder struggled in getting the start at quarterback with rooke Teddy Bridgewater out with a sprained left ankle.

Jamari Lattimore intercepted Ponder's pass over the middle on Minesota's drive after the Pappers' touchdown, setting up Rodgers' 11-yard scoring pass.

Packers truggled in getting the start at quarterback with rooke Teddy Bridgewater out with a sprained left ankle.

Jennings finished with two catches for 31 yards. Rodgers was 12 of 17 or 156 yards.

The Packers struggled pumping garne also got back on track, with Lazy running for touchdowns on back-to-back drives in the third quarter. He barreled over safety Robert Barton into the end zone on its second score; from 10 yards out.

In contrast, Minnesota rarely advanced past middled List sonly venture across the 50 in the first half ended with Burnett forcing Matt Asiata to furmble after Jean's the pressure much of the night, Minnesota could rarely get anything going through the air until late with the game well in hand. Ponder was 22 of 44 (272 yards) in the Minnesota had the most notable injury when receiver Cordarelle Patherson left with a hip injury early in the third quarter after making a 6-yard catch. For PASS A.Thiele

OFFICIALS — Referee: Brad Allen (122); Umpire: Butch Hannah (40); Head Linesman: Jim Mello (48); Line Judge: Thomas Symonette (100); Side Judge: Tom Hill (97); Field Judge: Doug Rosenbaum (67); Back Judge: Perry Paganelli (46); Replay Official: Jim Lapetina

STARTING LINEUPS

	Minnesota	Vikings	0,				Green B	Green Bay Packers	STE	
	Offense		Defense	nse			Offense		D	fense
	84 C.Patterson	H	96	B.Robison	WR	87	J.Nelson		95	D.Jones
	75 M.Kalil	믜	73	S.Floyd	디	69	D.Bakhtiari		98	L.Guion
	74 Charlie.Johnson	4	98	L.Joseph	LG	71	J.Sitton		76	M.Daniels
	65 J.Sullivan	쮸	97	E.Griffen	C	63	C.Linsley		52	C.Matthews
	62 V.Ducasse	WLB	50	G.Hodges	RG	70	T.Lang		50	A.Hawk
	71 P.Loadholt	SLB	55	A.Barr	RT	75	B.Bulaga		57	J.Lattimore
	85 R.Ellison	LCB	24	C.Munnerlyn	Ή	8	A.Quarless	-	56	J.Peppers
	15 G.Jennings	RCB	29	X.Rhodes	WR	18	R.Cobb		38	T.Williams
VR	17 J.Wright	СВ	2	J.Robinson	WR	17	D.Adams	RCB	37	S.Shields
	7 C.Ponder	SS	36	R.Blanton	QB	12	A.Rodgers		42	M.Burnett
	44 M.Asiata	FS	22	22 H.Smith	RB	27	E.Lacy		33	33 M.Hyde

GREEN BAY SUBSTITUTIONS — K 2 M.Crosby, P 8 T.Masthay, OB 10 M.Flynn, S 21 H.Clinton-Dix, CB 24 J.Bush, RB 26 D.Harris, S 28 S.Richardson, CB 29 C.Hayward, FB 0.J.Kulin, CB 31 D.House, RB 44 J.Starks, LB 53 N.Perry, LB 59 B.Jones, LS 61 B.Goode, DT 64 M.Pennel, G 65 L.Taylor, T 7.8 D.Sherod, TE 82 R.Taylor, WR 83 J.Janis, TE 88 B.Bostok, TE 89 R.Rodgers, LB 91 J.Elliott, LB/DE 96 M.Naal, DT 97 L.Robinson, INACTIVES — WR 11 J.Boykin, OB 16 S.Tolzien, CB 39 D.Goodson, LB 54 C.Bradford, LB 58 S.Barrington, C 72 G.Gerhart, DT 93 J.Boyd.

FIELD GOALS (made () & missed)

B.Walsh

(26)

Team Otr Time Packers 1 939 Packers 1 5.18 Packers 6.51 Packers 2 6.51 Packers 2 4.51 Packers 3 10:33 Packers 3 3.42 Vikings 4 10:07	VISITOR: Minnesot HOME: Green Ba
Play Description (Extra Point) (Drive Info) R.Cobb 8 yd. pass from A.Rodgers (M.Crosby kid. J.Nelson 65 yd. pass from A.Rodgers (M.Crosby kid. J.Nelson 65 yd. pass from A.Rodgers (M.Crosby kid. J.Peppers 49 yd. interception return (M.Crosby kid. D.Adams 11 yd. pass from A.Rodgers (M.Crosby kid. D.Adams 11 yd. pass from A.Rodgers (M.Crosby kid. D.Adams 11 yd. pass from A.Rodgers (M.Crosby kid. E.Laey 11 yd. run (M.Crosby kid.) (7-52, 449) E.Laey 10 yd. run (B.Walsh kid.) (7-52, 3-13) B. Walsh 26 yd. Field Goal (7-22, 3-13)	Minnesota Vikings Green Bay Packers
k) (4-61, 2 (ick) (4-81, 2 ck) (3-20 kick) (3-20	1 ₀ 0
Info) Visitor	1 0 №
<u>Visito</u>	ω 0 4
	0 1 4
Visitor 0 0 0 0 0 10	00 2
Home 7 14 21 28 35 42 42 42	Total 10 42

GREEN BAY DEFENSIVE STATISTICS (official)

NET YARDS RUSHING

.4.0 25

320 52 6.2 156 28

TOUCHDOWNS

FUMBLES Number and Lost1-1 PENALTIES Number and Yards9-91

. 75

Average gain per offensive play.....

NET YARDS PASSING

Tackles for a loss-number and yards Average gain per rushing play. Total Rushing Plays... FOURTH-DOWN EFFICIENCY

.... 1-2-50% 5-15-33%

0-0-0%

No. and Yards Interception Returns No. and Yards Kickoff Returns No. and Yards Punt Returns

.5-134

45.8 77 4-18 0-0 2-59 5-30 0-0 6 2

4-11-36%

299

By Penalty By Passing..... By Rushing

TOTAL NET YARDS. THIRD-DOWN EFFICIENCY

Total Offensive Plays

TOTAL FIRST DOWNS

Vikings

Packers

. 20

FGs - PATs had blocked

Net Punting Average

.40.9

TOTAL RETURN YARDS (not inc. kickoffs).. 14

PUNTS Number and Average

KICKOFFS Number-In EZ-Touchbacks ... PASS ATT-COMP-INT

Average gain per pass play

44-22-2 .6-34

22-15-1 6.8

SAFETIES

FINAL SCORE

TIME OF POSSESSION

. 32:09

10 0 **GOAL-TO-GO EFFICIENCY** RED-ZONE EFFICIENCY FIELD GOALS Made-Attempts **EXTRA POINTS Made-Attempts**

1-3-33% 1-3-33% 4-4-100%

0-0-0%

222

188

164 5.6

Kicking Made-Attempts.

6-6 0-0

Interceptions Passing . . . Rushing....

Times thrown - yards lost att. to pass.

M.H.C. A.H.

Ф	Home	Visitor							Home	H	Visitor	≤					
0	0 0	<u>-</u>	0	0	0 0		0	Total	0 0	0	0	0	0	0		_	Total
0	0 0	0 .	0	0	0		0	C.Hayward	,								
0	0	_ 0	0	0	0	_	0	M.Burnett	0	0	0	0	0	0	_	_	M.Asiata
D Bds	ds TDE	FF Rec Y	₹	Yds	Own umLost Rec	Log	Fum	FUMBLES	Out	ds TI	Rec ≺	두 Opp	7	n CYds	Own st Rec	Own FumLost Rec	FUMBLES
. 0	0	0	0.0	٥		0		Returns	. 0	46	0)	26.8	134	۰ _	5	Returns
									0	0	0		0.0	0		2	(t'back)
									0	46	0		37.5	75		2	M.Sherels
0	0	0	0.0	ی		ω		(t'back)	0	27	0		19.7	59		ω	C.Patterson
₽	LG	ਨ	AVG		ž	ō	RNS	KICK RETURNS	ď	ဌ	0	FC	AVG	Ö	YDS	NO SI	KICK RETURNS
0	⇉	_	4.5	w		4		Returns	0	7	2		4.5	9		2	Returns
0	0	0	0.0	J	0	_	ت	(out of bounds)									
0	0	0	0.0	٦	_	_		(downed)	0	0	0		0.0	0		_	(t'back)
0	0	0	0.0	٦	_	_		M.Hyde	0	0	0		0.0	0		_	(downed)
0	⇉	_	6.0		18	ω		R.Cobb	0	7	2		4.5			2	M.Sherels
ā	LG	Ъ	AVG		YDS	ō	RNS N	PUNT RETURNS NO	ď	LG	ဂ	IJ	AVG		YDS	ON SN	PUNT RETURNS
58	5	5.8		50.7	304		6	Total	56	_	0	40.9		43.4	304	7	Total
58	5	45.8 1		50.7			6	T.Masthay	56	_	0	40.9		43.4	304	7	J.Locke
G	IN20	В		AVG	YDS		NO	PUNTING	LG	IN20	IB	NET		AVG	YDS	S	PUNTING
_	49t	.51	59		10			Total									
0	10	10.0	10		_			J.Lattimore	0	G		5.0	Ŋ		_		Total
_	49t				_			J.Peppers	0	5		5.0	Ŋ		_		H.Smith
ď	LG			≾	Ö		SNOL	ÿ	₽	LG		AVG	YDS	~	S	SNC	INTERCEPTIONS
ω	66t			_	15				0	18		10.1	222		22		Total
•	2		1		1				0	7		7.0	7		: _		Charles.Johnson
•	•		•						0	12		12.0	12		_		R.Ellison
0-	ယ -		ω-					J.Kuhn	00	6		16.0	<u></u>		<u> </u>		M.Grav
	111		166					J.Welson	00	n =		∆ 0.5	_∞ =		0 N		J.Banyard
0	နိယ		82		- 12			J.Starks	00	17		15.5	<u> </u>) N		G.Jennings
0	9		16		2			J.Janis	0	i∞		7.3	22		ယ		J.McKinnon
00	10		19		N 0			A.Quarless	00	₫ ⊼		9.0	27		ယပ		J.Wright
- - -	228	-1 2 2 3 3 3 3 3 3 3 3 3 3 3 3 3 3 3 3 3	2 2 4 1 1	:	. ω ζ			R.Cobb	00	; ; ; ; ;	_	14.3	575		340	Š	A.Thielen
3 8		6	1	۔ ک	5 3	r		PASS BECEIVING	3 8	ָ ה	_ =	۵ ر م	מ	≤	5) (1)	PASS RECEIVING
ມ ດ	1 112 2	ى د 6 9	27.6		, .	J 0	ນ ນັບ	Total	A 20	s	2	0	6/2/	333	3	44	Total
0.0	0 13		2/14	156		. `	, -	A. Rodgers	45.8	2	8	C	6/34	222	22	44	C.Ponder
곡	Ξ	٠	D		CMP YDS	. □	Ā	PASSING	RT	₹	LG LG	_	SK/YD		-	ATT 0	PASSING
2	29	5.6	156	_	28			lotal	_	Ξ		4.4	111		25		lotal
0	: <u>-</u>		¦		-			M.Flynn)		!
0	ω		6		2			J.Kuhn	_	00		5.0	5		ω		C.Ponder
0	17		46		12			J.Starks	0	10		3.4	24		7		J.McKinnon
2	29		05	_	13			E.Lacy	0	⇉		4.8	72		15		M.Asiata
ď	LG	Ğ	DS /	լ,	Ŧ			RUSHING	₽	ច		ΑVG	YDS	~	Ä		RUSHING
		σ	Bay Packers	ã∨P	ત્રેreen E	ਹ						S	linnesota Vikings	sota	Vlinne	_	

MIAMI GARDENS, Fla. -- Aaron Rodgers stood facemask to facemask with a teammate, screaming in jubilation at the end of a hot, harrowing

Rodgers had the last word Sunday, throwing a 4-yard touchdown pass to Andrew Quarless with three seconds left to help the Green Bay Packers rally past the Miami Dolphins 27-24.

Green Bay twice gave up leads and trailed 24-17 before Rodgers directed consecutive drives of 68 and 60 yards for the victory. He overcame a fumble and a fourth-and-10 on the Packers' final possession, and taked an intentional spike before throwing a completion that set up the touchdown. Rodgers finished with three touchdown passes and 264 yards while committing no turnovers. The Packers (4-2) earned their third consecutive victory, won in Miami for only the second time ever and remained tied with the Detroit Lions atop the NFC North.

The Dolphins (2-3) lost despite the return of six starters who had missed playing time. They overcame deficits of 10-3 and 17-10 to take a 24-17 lead with nine minutes left when Ryan Tannehill hit Mike Wallace for a 5-yard score.

At that point the Packers appeared to be wilting on a typical fall day in the subtropics -- sunny, humid and 85 degrees.

The Packers kicked a field goal with 4:09 to go, making it 24-20, then forced a punt to start at their 40 with 2:04 left.

Rodgers fumbled when sacked, and teammate T.J. Lang recovered. That set up a fourth-and-10, but Rodgers threw to Jordy Nelson for 18 yards, then hit James Starks on third-and-10 for 10 yards.

With the clock running following another completion, Rodgers taked a spike before throwing to Davante Adams, who gained 12 yards before going

out of bounds with six seconds remaining.

Following a Dolphins timeout, Quarless easily outmaneuvered linebacker Philip Wheeler for the winning catch. Wheeler wasn't thrilled with the defensive scheme, which left him alone on the flank. Playing in his 100th regular-season game, Rodgers also threw for scores of 9 yards to Nelson and 5 yards to Randall Cobb. He has 15 touchdowns

passes and only one interception this season.

With the Packers' secondary depleted, Tannehill threw for two scores and 143 yards in the second half, but he was unable to run out the clock with a 24-20 lead. The Dolphins tried forupasses and ran only three times on their final possession.

Green Bay made a goal-line stand in the first quarter, stopping Miami three consecutive times at the 1, including on fourth down when Morgan Burnett tackled Knowshon Moreno for a loss. Casey Hayward intercepted Tannehill to set up a field goal.

The Packers enjoyed a 14-and-a-half-minute advantage in time of possession, a big change from other games this season. Their run defense was

ranked as the NFL's worst, but Miami's running backs totaled only 63 yards on 20 carries

OFFICIALS 2 — Referee: Bill Vinovich (52); Umpire: Paul King (121); Head Linesman: Phil McKinnely (10); Line Judge: Rusty Baynes (59); Side Judge: Jimmy DeBell (58); Field Judge: John Jenkins (117); Back Judge: Jim Quirk (63); Replay Official: Dale Hamer

STARTING LINEUPS

FIELD GOALS (made () & missed)	PLAY — QB 10 M.Flynn. INACTIVES — WR 11 J.Boykin, QB 16 S.Tolzien, CB 39 D.Goodson, LB 54 C.Bradford, LB 58 S.Barrington, C 72 G.Gerhart, DE 95 D.Jones.	78 D.Sherrod, WR 83 J.Janis, TE 86 B.Bostick, TE 89 R.Rodgers, LB 91 J.Elliott, DT 93 J.Boyd, LB/DE 96 M.Neal, DT 97 L.Robinson. DID NOT	S.Richardson, CB 29 C.Hayward, FB 30 J.Kuhn, RB 44 J.Starks, LB 53 N.Perry, LB 59 B.	GREEN BAY SUBSTITUTIONS — K 2 M.Crosby, P 8 T.Masthay, WR 13 K.Dorsey, S 21 H.Clinton-Dix, CB 24 J.Bush, RB 26 D.Harris, S 28	WR 18 R.Cobb FS 33 M.Hyde WF	27 E.Lacy SS 42 M.Burnett	12 A.Rodgers CB 31 D.House	17 D.Adams RCB 37 S.Shields	TE 81 A.Quarless LCB 38 T.Williams TE	75 B.Bulaga ROLB 52 C.Matthews	70 T.Lang MLB 57 J.Lattimore	63 C.Linsley BLB 50 A.Hawk	71 J.Sitton LOLB 56 J.Peppers	LT 69 D.Bakhtiari RDE 76 M.Daniels LT	WR 87 J.Nelson NT 98 L.Guion WF	Offense Defense	Green Bay Fackers
issed)	Goodson, LB 54 C.Bradford, LB 58 S.Barrington, C 72	J.Boyd, LB/DE 96 M.Neal, DT 97 L.Robinson. DID NOT	l.Jones, LS 61 B.Goode, DT 64 M.Pennel, G 65 L.Taylor, T	, S 21 H.Clinton-Dix, CB 24 J.Bush, RB 26 D.Harris, S 28	R 14 J.Landry S 27 J.Wilson	B 26 L.Miller S 20 R.Jones	17 R.Tannehill S 25	11 M.Wallace CB	E 42 C.Clay CB 21 B.Grimes	70 J.James	51 M.Pouncey	64 S.Satele	67 D.Colledge	71	R 82 B.Hartline LE 91 C.Wake	Offense Defense	Miami Dolphins
	Total 1	J.Peppers 0			FUMBLES FumL		Returns 1		(t'backs) 4	D.Harris 1	KICK RETURNS NO	netulio	D 0+	(L Dave)	(thack)		PUNT RETURNS NO
	0 1	0	0	1 0 0	ost Rec	Own	33		0	33	YDS	1	_		-		Ϊ.
			0	0 0	g								20				
۷is	_	_	_	0 0	IJ				0				>				
/isitor	2	2	0	0	Sp		33		0	33	LG	42	2	c	1 0	94	LG
Home	0 0	0	0	0 0	DBds	Out t	0		0	0	đ	_	>	c	> 0	0	₹
┄┨	_	_	_	_	_		_	_	_	_	_	_	-	_			_

			l
Visitor	Home	: Visitor	Home
Packers	Dolphins	Packers Dolphins	Olphin
TOTAL FIRST DOWNS	19	: FGs - PATs had blocked	o o
By Rushing	ഗ	Net Punting Average	22.
By Passing	12	TOTAL RETURN YARDS (not inc. kickoffs) . 51	
By Penalty	2	No. and Yards Punt Returns	0-0
THIRD-DOWN EFFICIENCY 8-17-47% 4-10-40%	4-10-40%	No. and Yards Kickoff Returns	
FOURTH-DOWN EFFICIENCY 1-1-100%	0-1-0%	No. and Yards Interception Returns	
TOTAL NET YARDS	349	PENALTIES Number and Yards	
Total Offensive Plays79	55	FUMBLES Number and Lost1-0	
Average gain per offensive play4.7	6.3	: TOUCHDOWNS 3	ω
NET YARDS RUSHING 121	112	Rushing0	
Total Rushing Plays34	23	: Passing 3	
Average gain per rushing play3.6	4.9	EXTRA POINTS Made-Attempts	3-3
Tackles for a loss-number and yards	3-12	Kicking Made-Attempts3-3	3-3
-		FIELD GOALS Made-Attempts2-2	<u>-</u>
		. 111 10:11 111:0:1	0

VISITOR: HOME:

Green Bay Packers Miami Dolphins

ω√|-C.Sturgis

~ ~ I**ω**

4104

M.Crosby

(43) (30)

			+3 10	-	Cilaywaid
••	0	Had Blocked	0 0 1 3-10	0 0 0 1-10 1	C Hawward
••	0-42.0	er and Average	1 0 0 0-0	0 0 0 0-0 0	J.Bush
	٥ م م		1 0 0 0-0	1 0 0 0-0 0	A.Hawk
TIME OF POSSESSION	5-5-4	KICKOFFS Number-In EZ-Touchbacks 6-5-3	1 0-0 1 0 0 0-0	1 0 0 0-0 0	M.Daniels
: FINAL SCORE	7.4	Average gain per pass play	0 0 0 0-0	1 0 4 0-0 0 0 0 0-0 0	T.Williams
SAFETIES	31-20-2	_	1 0-0 1 0 0 0-0	2 0 5 0-0 1 0 1 0-0 0	J.Peppers
GOAL-TO-GO EFFICIENCY	244	Gross yards passing 264	0 0 0 0-0	1 1 5 0-0 0 0 0 0-0 0	M.Burnett
RED-ZONE EFFICIENCY	1-7	Times thrown - yards lost att. to pass	0 0 0 1-0	0 0 6 0-0 0 0 0	M.Hyde
: FIELD GOALS Made-Attempts	237	NET YARDS PASSING 248	0 0 2 0-0 0 0 0 0-0	3 0 7 0-0 1 0 0 0-0 0	L.Guion
Kicking Made-Attempts	3-12	4	2 0 0 2 0-0 1 0 0 0-0 1	0 0 0 0-0 1	H.Clinton-Dix
: EXTRA POINTS Made-Attempts	4.9	р	A TFLTT Sck QBH FF FR Int	A TELTT SCK QBH FF FR	
Passing	23	- 1	(official)	GREEN BAY DEFENSIVE STATISTICS	
Rushing	112	NET YARDS RUSHING 121	11-60, 2:01)	A.Quarless 4 yd. pass from A.Rodgers (M.Crosby kick) (Packers 4
: TOUCHDOWNS	6.3	Average gain per offensive play4.7	20 24	M.Crosby 30 yd. Field Goal (11-68, 5:04)	Packers 4
FUMBLES Number and Lost	55	Total Offensive Plays79	3:21) 17 24		
: PENALTIES Number and Yards .	349	TOTAL NET YARDS	.04)	3:44 R.Cobb 5 yd. pass from A.Rodgers	
No. and Yards Interception Returns	0-1-0%	FOURTH-DOWN EFFICIENCY1-1-100%	3:12)	11:48 J.Landry 11 yd. pass from R.Tai	
No. and Yards Kickoff Returns	4-10-40%		ω ω		
No. and Yards Punt Returns	2	By Penalty	.51)	1 10:09 J.Nelson 9 yd. pass from A.Rodgers (M.Crosby kick) (9-80, 4:51)	Packers
TOTAL RETURN YARDS (not inc	12	By Passing	Visitor Home	_	

NCY....

3-3-100% 3-5-60%

.37:12

27

3-4-75% 1-2-50% 0 24 22:48

0	1 0	0	0 0	_	_	Total	00	2 2	0 0	0 0	10	- 0	J.Peppers Total
	100	00	00	0 1	0 1	C.Willer O.Vernon	000	000				0 -	A.Rodgers T.Lang
≾ .	Opp FF Rec	4	n c Yds	Own	Own FumLost Rec	FUMBLES	Out	Yds 1	FF Rec	ds TD	₽₽	FumLos	FUMBLES
54	<u> </u>	45.5	91		Ν ω	(Tback) Returns	0	33	0	33.0	33	_	Returns
	, <u> </u>	0.0	0		0	D.Williams	0	0	0	0.0	0	4	(t'backs)
54	0	45.5	91	.		J.Landry	0	33	0	33.0	33		D.Harris
LG	FC	ΑVG	S	YDS	NS NO	KICK RETURNS	7	LG	FC	AVG	YDS	NS NO	KICK RETURNS
	2	0.0	0		0	Returns	0	24	0	20.5	41	2	Returns
	0	0.0	0			(t'back)							
	0 1	0.0	0 0		<u> </u>	(out of bounds)	0 0	0	0 0	0.0	0 -	→ r	(t'back)
ุด	್ಪನ	AVG		YDS	NS NO	PUNT RETURNS NO	⋼₫	ខ្ម	- FC	۵ ۸۷	YDS	NS NO	PUNT RETURNS
	22.0 1		42.3	127	ω	Total	53		30.4	34.4		Δ 1 ·	Total
0 0 0	2.0	22.0	42.3	127	ω ζ	B.Fields	53 0		30.4 1 0.0 0	43.0	172 A	A C	T.Masthay (blocked)
		0				lotal) c			0	K		lotal
))			•		1	000	000	0.0	0 5	o <u> </u>		S.Shields
LG	AVG	YDS	∠	N O	SNC	INTERCEPTIONS	∍ T	ភ្នំ ភ្ន	AVG	YDS	- O	SNC	INTERCEPTIONS
2	5.0 12.2	5 244	N2	20		D.Sims Total	ω	28	11.0	264	24		Total
	14.0 8.0	± 4 €		<u> </u>		Da.Williams K.Moreno		7	5.5	=======================================	21		A.Quarless
- N N	135	348		ມເມເ		L.Miller	o c	10 28 10	51.6 5.6	58 11	ათი		R.Cobb
្ត 21 ៤	AVG	33 6	≾	, o o	VING	PASS RECEIVING J.Landry	∃	22 6	11.9 11.9	107 107	ο <mark>δ</mark>	VING	PASS RECEIVING J.Nelson
25	22 1	1/7	244	20	<u>م</u> م	Total	99.7	28 0	ω ω	3/16	24 264	42	Total
ص ت	∘ ⊒	SK/YD				PASSING		_	⋼∄	m	_		PASSING
40	4.9	112	_	23		Total	0	12	3.6	121	34		Total
							00	<u>ب</u> در	- 3. ○ 8	15	4 4		J.Kuhn B.Cohh
51	1.7			6		K.Moreno	0	12	3.9	31	00		J.Starks
Δ.	16.3			ω:		R.Tannehill	0	9 :	4.9	34	7		A.Rodgers
14	ω :			14		LMiller	0	10	2.9	40	14		E.Lacv
_	AVG	VDS VDS	ATT YDS	ATT		RUSHING	5	<u>-</u>	AVG	ATT YDS A	YTT	<u> </u>	RUSHING

)% 2-2-100% . 0 0 17 38 11 29:49	EFFICIENCY	GOAL-TO-GO SAFETIES FINAL SCORE TIME OF POSS	255 24-19-0 9.3 7-7-5 5-55.2		Gross yards passing	Gross yards passing	PASS Avera	0 0-0 0 0-0 0 0-0 0 0-0 0 0-0 0 0-0 0 0 0-0 0 0 0 0 0 0 0 0 0 0 0 0 0 0 0 0 0 0 0	5 00000	2 0-0 0 2 0-0 0 1 1-12 0 1 0-0 1 0-0 1 3-25	48 23 4	D.House D.House T.Williams N.Perry J.Boyd M.Neal	000000		3 4 5 5 5 5 6 6 6 6 6 6 6 6 6 6 6 6 6 6 6	0 0 4 0 0 0 0 0 0 0 0 0 0 0 0 0 0 0 0 0	= E0 0 0 0 0 0 0 0 0 0 0 0 0 0 0 0 0 0 0	J.Peppers J.Peppers S.Richardson C.Matthews J.Lattimore M.Pennel	3
.2-2 .2-2 .2-2 .2-2 .2-2 .2-2 .2-2 .2-2	2 2 EXTRA POINTS Made-Attempts 2-2 Kloking Made-Attempts 2-2 FIELD GOALS Made-Attempts 1-1 RED-ZONE EFFICIENCY 2-3-67%	Passing EXTRA PC Kicking I FIELD GO RED-ZONI	30 4.1 4-10 241 2-14		Total Rushing Plays	Total Rushing Plays Average gain per rushing play Tackles for a loss-number and ya TT YARDS PASSING Times thrown - yards lost att. to p	Z	1-21 0-0	QBH FF	. N w w H	H	GREEN BAY DEFENSIVE STATISTICS (official) bisk OBH FF FR Int PD UT A 0-0 0-0 0-0 0. Habbinson 0 0-0 0 0-0 0. LRobinson 0 3 0-0 0 0 0 1 1 1 0-0 0 0 0 1 1 1 1	EFENSIVE ST Int PD 0-0 0 C.H. 0-0 1 M.C.	HEF FR III	Ico		*	H.Clinton-Dix M.Burnett A.Hawk	7 P P T
0 2 0	FUMBLES Number and Lost	FUMBLES TOUCHDO	56 6.5 122		Total Offensive Plays Average gain per offensive play. TYARDS RUSHING	Total Offensive Plays Average gain per offensive play NET YARDS RUSHING	Total Avera				54)	/ kick) (4-58, 1: kick) (11-80, 5: ck) (7-44, 2:57)	lgers (M.Crosby, 2:10) ewton (G.Gano)rson (G.Gano ki	iss from A.Roc leld Goal (5-33 pass from C.N s from D.Ande	ams 21 yd. pa osby 34 yd. F ojamin 13 yd. sin 1 yd. pas	08 M.Crd 08 M.Crd 39 K.Ber 24 B.Ber	4 4 3 3 10 10 10 10 10 10 10 10 10 10 10 10 10	Packers Packers Panthers Panthers	
55 6	S	No. and No. and	4-11-36% 0-0-0%		ICIENCY	THIRD-DOWN EFFICIENCY FOURTH-DOWN EFFICIENCY TOTAL NET YARDS	THIRD	0 14 0 21 0 28 3 28				E.Lacy 5 yd. run (M.Crosby kick) [9-56, 4-10) J.Starks 13 yd. run (M.Crosby kick) (5-62, 2-08) R.Cobb 3vd. pass from A. Rodgers (M.Crosby kick) (9-94, 5:57) G.Gano 33 yd. Field Goal (8-65, 1:51)	(9-56, 4:10)	M.Crosby kick)	y 5 yd. run (I ks 13 yd. run b 3 yd. pass no 33 yd. Fiel	5:53 E.Lac 2:07 J.Star 4:07 R.Cot 0:00 G.Gar		Packers Packers Packers Panthers	
36	ot inc. kick	Net Puntir	10 9			By Rushing By Passing	By P	0 38 or Home 7	: : ≤		7	21 kick) (6-80, 3:0	nt) (Drive Info gers (M.Crosby	n (Extra Poi ss from A.Rod	s Descriptio son 59 vd. pa	in Bay Packer me Play 51 J.Nels	Gree	HOME: Team Packers	
୍ଜା	Visitor Gs - PATs had blocked	FGs - PAT	Home Packers 22	Visitor Panthers 23	WNS	TOTAL FIRST DOW	ТОТАL	Ιο	(34) OI	ω	ယ N	M.Crosby				(33) Carolina Panthers	Caro	G.Gano VISITOR:	
l	Own Opp FumLost Rec Vds TD FF Rec 1 0 0 0 0 0 0 0 0 1 0 0 0 0 1 0 1 0 0 0 0	FUMBLES E.Lacy B.Bulaga Total	Out Out	Opp ID FF Rec Yo	Own ost Rec Yds 0 0 0	S FumL	FUMBLES C.Johnson Total	n, KB 26) B.Jones,)T 97)E 95	CB 24 J.Bush timore, LB 59 96 M.Neal, I 83 J.Janis, I	3 K.Dorsey, , LB 57 J.Lat Elliott, LB/DE .Gerhart, WF	BOYKIN, WH T B 53 N.Perry Iers, LB 91 J. dford, C 72 G	GREEN BAY SUBSTITUTIONS — K. z. M.Crosty, P. 8.1. Mastriay, U.B.10 M.Frynn, WK. 11.3 L.Botsen, U.B.24. J.Busn, HB.26 D.Harris, S.28. Shichardson, C.B.20. C.Hayward, FB.30. J.Kuhn, D.B.33 M.Hyde, RB.44. J.Barks, L.B.53 N.Perry, L.B.57 J.Lattimore, L.B.59 B.Jones, L.S. 61 B.Goode, D.T.64 M.Pennel, G.65. L.Taylor, T.78 D.Sherrod, TE.86 B.Bostlok, TE.89 R.Rodgers, L.B.91 J.Elliott, L.B./DE.96 M.Meal, D.T.97 L.Robinson, INACTIVES — Q.B.16 S.Tolzien, C.B.37 S.Shields, C.B.39 D.Goodson, L.B.54 C.Bradford, C.72 G.Gerhart, WR.83 J.Janis, DE.95 D.Jones. FIFI D.GOALS (made () 8. misseed)	THELD GOALS (made () & missed)	SDY, P 8 1.Mas 30 J.Kuhn, DI 78 D.Sherrod, 37 S.Shields, I	— K Z M.Cro .Hayward, FE 5 L.Taylor, T S.Tolzien, CB	son, CB 29 C 1.Pennel, G 68 9 — QB 16 8	28 S.Richard 28 S.Richard 30de, DT 64 W	D.Harris, S LS 61 B.Go L.Robinson D.Jones.	
	3 38 12.7 NO YDS AVG 1 9 9.0 2 0 0.0 1 9 9.0	Returns KICK RETURNS D.Harris (t'back) Returns	12 0 10 TD 31 0 31 0 31 0	9.0 0 /G FC 1 7.5 0 0.0 0	4 36 9.0 YDS AVG 5 57.5 0 0.0 5 57.5 2 55 27.5	Returns NO KICK RETURNS NO C.Brown 2 (t'back) 5 Returns 2	Returns KICK RE C.Brown (t'back) Returns	J.Peppers T.Williams D.House M.Burnett H.Clinton-Dix	B 31 D.H B 31 D.H B 21 H.C	ROLB LCB RCB SS FS	B.Bulaga A.Quarless R.Cobb A.Rodgers E.Lacy	RT 75 TE 81 WR 18 QB 12 RB 27		son nite rper Coud dfrey	20 A.Cason 23 M.White 23 M.Harper 41 R.Harper 21 T.DeCoud 30 C.Godfrey	FS CB	88 G.Olsen 13 K.Benjamin 1 C.Newton 84 E.Dickson 28 J.Stewart	WR 13 0B 1 TE 84 RB 28	
	2 38 19.0 0 2 38 19.0 0 2 0 0.0 0 2 0 0.0 0	R.Cobb M.Hyde (downed) (t'back)	0 11 0 0 0	9.5 S	19 2 19 2 17 0	B.Bersin 2 C.Brown 2 (t'back) 1	B.Bersin C.Brown (t'back)	M.Daniels C.Matthews A.Hawk S.Barrington	50 58 58	RDE BLB MLB		LT 69 LG 71 RG 70		S.Lotulelei W.Horton W.Kuechly T.Davis		RDT RDE MLB	F.Velasco R.Kalil T.Turner N.Chandler		
1 IN 20	10 YDS AVG NET 5 276 55.2 44.0 5 276 55.2 44.0	PUNTING T.Masthay Total	IN20 LG 2 67 2 67	, 22 IB	YDS AVG 377 53.9 377 53.9		PUNTING B.Nortman Total	s fense J.Boyd J.Guion	e.	Green Bay Packers LDE 93	GI Offense J.Nelson	WR 87		son)efer 95	Carolina Panthers Chery LDE	Carol offense J.Cotchery R. B. Ball		
21 21 21	NO YDS	INTERCEPTIONS C.Hayward Total	0 TD	AVG	0 0 0 0 0 0 0 0 0 0 0 0 0 0 0 0 0 0 0	INTERCEPTIONS Total		an (32); Side	e: Jeff Bergm ike Wimmer	i); Line Judg ay Official: M	ın McGrath (5 n (133); Repli	S — Referee: Jeff Triplette (42); Umpire: Butch Hannah (40); Head Linesman: John McGrath (5); Line Judge: Jeff Bergman (32); Side Judge: Boris Cheek (41); Field Judge: Alex Kemp (55); Back Judge: Steve Freeman (133); Replay Official: Mike Wimmer STARTING LINEUPS	ch Hannah (40); Head Linesmmp (55); Back Judge: Steve STARTING LINEUPS	pire: Butch Ha :: Alex Kemp () STA	ette (42); Um); Field Judgı	ree: Jeff Tripl ris Cheek (41	VLS — Refer Judge: Bor	OFFICIALS — Judg	
	9 9.0 1 7 7.0 1 4 4.0 2.0 2.1 1 1.0	A. Quarless J. Starks K. Dorsey B. Bostick R. Rodgers	000	11.0 3.0 12.0	2 22 2 1 1 12	8		o the end zone. ted as he was	all the way into puarter. seemed agita	d him and jog ft in the first of his arms and	sidestep arour ad with 5:53 le le Year swung Packers.	watched Nelson wn and a 14-0 leansive Player of the recovered by the	ty Roman Harpen 15-yard touchdont 15-yard touchd	nen slipped. Safe ng his way for a lird quarter. Las sllowing a scram	cason, who to cason, who to cason, who to cason, who to cason, which is deficit grew. It is the to cason for the top cason for the cason, who to cason for the cason for the cason for the cason, who to cason, caso	erback Antoine ended with La ended with La nounted as the hily was ejected back judge Ste	ot behind com ay's next drive is frustration n ker Luke Kuech om behind by	Nelson g Green B Carolina Linebacl restrained fr	_
47 59t 21t	6 75 121 3 4 80 21	R.Cobb R.Cobb J.Nelson E.Lacy D.Adams	-0-0 [13.1 20.3 7.0	3 3 3 6 1 105 3 2 2 1 2 2 1	G.Olsen K.Benjamin J.Cotchery B.Bersin		re. alties. Rodgers	a 13-yard sco k-to-back pen	Benjamin for hack histled for back histl	receiver Kelvin the Panthers. Inthers were w	went wrong found went wrong for i drive when the Pa s.	ourth quarter afty nearly everything 28 on the first of touchdown pas	9:39 left in the f first half, when 2 on the Packers son for the long	chdown with ackers in the to third-and-1 ore finding Ne	t their first too right for the F reen Bay back hird-and-2 bef	thers finally go verything went had pushed Gi or 3 yards on t	The Pan Nearly e Nearly e Carolina scrambled fi	
50 50 5 0	T CMP YDS SK/YD 2 19 255 2/14 2 0 0 0/0 2 0 0 0/0 4 19 255 2/14	PASSING A.Rodgers M.Flynn Total	1 72.6 0 116.1 1 82.0	% Y/O TD LG 3/25 1 32 0/0 1 12 3/25 2 32 3/25 2 32	CMP YDS SK 17 205 3/ 5 43 0 22 248 3/	On 31		150 or more in e than enough. in their fourth	th a rating of ilivera saw morked back to w	NFL history w a coach Ron F and never loo	set in 1964. cond player in o more. Carolir scoring strike	It was Rodgers swith straight game without an interception, tying Bart Start for the franchise record set in 1894. Rodgers finished Sunday with a quarterback rating of 1545, and the Packers said he was just the second player in NFL history with a rating of 150 or more in two of the first seven games of the season. New England's Tom Brady also did it in 2007. Coach Mike McCarthy said Rodgers is much better than three seasons ago. Rodgers thought he could do more. Carolina coach Ron Rivera saw more than enough. The Packers scored on their first series after Rodgers connected with Judy's Welson for a 59-yard scoring strike and never looked back to win their fourth Frids I arv. and I naves "Rayke sord adder I risting hunchforwer in the first number."	Bart Starr for the e Packers said he Packers said he also did it in 200 also dogers the sago. Rodgers the with Jordy Nelso, in the first quart	rception, tying I of 154.5, and th of 3 Tom Brady Ian three season Jers connected	without an inte terback rating In. New Engla In. New Engla I much better the I much better the	straight game with a quar ay with a quar es of the seasc aid Rodgers is n their first sea	lodgers' sixth s finished Sund strinished Sund rist seven game like McCarthy s kers scored or kers scored or late I ary and I a	It was R Rodgers two of the fi Coach N The Pac	
	1 2 2.0 2 -1 -0.5 3 -3 -1.0 30 122 4.1	R.Cobb D.Harris M.Flynn Total	0	4.3	25 108			touchdown for th quarter with	ourth-quarter : ırly in the four	yards and a f fore leaving ea	assed for 205	Cobb said it might have been the team's most complete performance of the season. Newton, who had a career-high 17 carries last week, had 41 yards rushing on seven attempts. He passed for 205 yards and a fourth-quarter touchdown for Carolina (3-3-1). Carolina (3-3-1). His Packers counterpart was masterful against the Carolina defense. The 2011 MVP was 19 of 22 for 255 yards before leaving early in the fourth quarter with the game well in hand.	ce of the season rushing on seve	plete performan k, had 41 yards Carolina defensı	m's most com arries last wee ul against the	e been the tear reer-high 17 c rt was masterf	id it might hav who had a cau 3-1). kers counterpar	Cobb sa Newton, Neron, Carolina (3- His Pack the game w	
	7 36 5.1 3 21 7.0 2 4 2.0	J.Starks A.Rodgers	9 0		5 1	n naya	C.Newton C.Ogbonnaya	eliminated the	ad at halftime	he 25-point le	e series, and t	d on its first thre	Green Bay score	Cam Newton.	ed quarterbac	ftime. ærs (5-2) limit und dame.	8-3 lead at half e-tackling Pack Panthers' grou	building a 2. The sure threat of the	
	Green Bay Packers ATT YDS AVG 12 63 5.3	RUSHING E.Lacy	LG TD	3.8	Carolina Panthers ATT YDS 1 13 50	ี ดี		rolina Panthers. ominated after	day over the Car d Green Bay d	38-17 win Suni six catches an	of Green Bay's nd a score on	GREEN BAY, Wis. — Randall Cobb got messy on his Lambeau Leap. A fan spilled ketchup on the receiver's uniform during his post-douchdown celebration in the second quarter of Green Bay's 38-17 win Sunday over the Carolina Panthers. It was about the only stain on an otherwise flawless first half for the Packers. Aaron Rodgers threw three touchdown passes, Cobb torched the Carolina secondary for 121 yards and a score on six catches and Green Bay dominated after). vn celebration in t e Packers. arolina secondar	s Lambeau Lean is post-touchdov is first half for th b torched the C	nt messy on hi niform during h erwise flawles vn passes, Col	andall Cobb go the receiver's u stain on an oth three touchdov	BAY, Wis Ra lled ketchup on bout the only s odgers threw t	GREEN A fan spi It was a Aaron R	

J.Lattimore M.Pennel

Totals

Had Blocked

0

J.Bush

23334133568

NEW ORLEANS - The Saints were deflated in Detroit one week. Sublime in the Superdome the next.

And just like that, Drew Brees and the suddenly resurgent New Orleans Saints have first place in the NFC South division within their immediate grasp.

Brees completed 27 of 22 passes for 311 yards and three touchdowns. New Orleans defense produced big plays in the clutch and the Saints ended the Green Bay Parkers' four-game winning streak. 44-23 on Sunday right.

Rookie receiver Brandin Cooks had a 50-yard touchdown ratch and a 4-yard scoring run, and tight end Jimmy Graham caught a touchdown pass. The Saints (3-4) pulled even in victories with Carolina (54-41), settling up a Thursday night.

Rodgers, who also complained of a sore hanstring, called the Packers grands, was picked off twice on tipped passes and sacked three times. He still passed for 418 yards, including a Cyvard touchdown pass to Randal Coob, but it was not hearly enough to prevent the Packers (5-3) from falling a game behind WFC North leader Defroit.

Rodgers, who also complained of a sore hanstring, called the Packers grands, was picked off twice on tipped passes and sacked three times. He still passed for 418 yards, including exposure to further injury. McCarthy also dismissed the lides that the raucous environment in the Superdome, where the Saints are unbeaten since 2012, was an over-riding factor.

Saints coach Shan Payton wasn't complaining about the 491 net yards this defense gave up, given the big plays the unit produced.

Except perhaps in the puniting game - because there were no punit by either team, marking only the third time that's happened in NFL history. It has now happened believe to the packers starting of the Packers starting on the packers of the pack

OFFICIALS — Referee: Ed Hochuli (85); Umpire: Richard Hall (49); Head Linesman: Patrick Turner (13); Line Judge: John Hussey (35); Side Judge: Keith Washington (7); Field Judge: Adrian Hill (29); Back Judge: Scott Helverson (93); Replay Official: Tom Sifferman

Mac

. :	d d C ≤ <u>T</u>	æ	≘ ⊼	2 7	٦ ٦	7	7	\tau	≽⊱¤¤c	م رست د	լ ≤	יס ⊲∶	⊣			Þ	m:	,
١	FUMBLES M.Flynn L.Guion T.Williams	Returns	KICK R (t'backs)	PUNT Returns	PUNTING Total	Total	ATE:	Total	R.Cobb R.Rodgers J.Nelson A.Quarless	PASS R E.Lacy D. Adams	M.Hynn Total	PASSING A.Rodgers	Total	D.Harris	J.Starks	A.Rodgers	E.Lacy	BISHING
	:ms	S	S	» REI	ING.		CEF.		jers Jers less	REC	_	ers ING		S	S	jers		200
	-		KICK RETURNS (t'backs)	PUNT RETURNS NO Returns 0			INTERCEPTIONS			PASS RECEIVING E.Lacy D. Adams								
١.	Fum			Ś	0 N		SN			NG	40	38 A						
		00	∞ N	o ō														ត្ន
	Cwn 1 0 0 0 1 0)	YDS	YDS	YDS	0	Ö	29	70480	√∞ N N	1 29	28 418	19	2	N	2	ವ :	reen
٩	0 0 0 c 7	0	o ග	o ਯ	AVG 0.0		~			~	426							Вау
·		0.0	AVG	AVG		0	YDS	426	126 58 19	123 733	1/5 4/24	3/19	89	4	. _{(J1}	21	59	Green Bay Packers
	1010 3	0	O 11/	O 71	0.0	0	AVG	14.7	08 ⁴ 22	AVG		. − G	_				,	ers
	7 7 7 7 7 7 7 7 7 7 7 7 7 7 7 7 7 7 7	0	о <mark>Т</mark>	o Fo	о Т В	0.0	છે	1.7	14.5 9.5	ดี 4:5	-1		4.7	2.0	2.5	10.5	4.5	อิ
	00 63		_	_			_	71	→ NZ-	٠ <u>.</u>	70t	. 70 ភ	_			_	_ , r	-
٥		0	₀	္ င်္ဂ	IN20	0	LG	70t	13 9 70t	ລຸ≾ຸດ	20	₂ ≥	19	4	. ω	14t	19	ה
•		, _	。 ដ	о Т	ု ဝ		T I			T	94.4	93.8						4
_	> > > o > v =	. 0	- O	00	୍ଦ ଦ	0	_	_	000-0	000				0	0		0	_
1																		
9	P.H.	Ret	(c) K	P UI Retu	Tota	C.V Tot	2 3	J.H.	METAKS	- B.C	Tot	PA	A.J.	B.C	D.B	T.C	≤ :	0
- 0 411	FUMBLI E.Lorig K.Edebali P.Haralso	Returns	KICK RI (out of bo	PUNT R Returns	PUNTIN Total	C.White Total	INTERC	A.Johnso J.Hill Total	K.Stills M.Colsto T.Cadet E.Lorig	PASS F B.Cooks	Total	PASSIN D.Brees	A.Johnso Total	B.Cooks	D.Brees	T.Cadet	M.Ingran	
Tomi	FUMBLES E.Lorig K.Edebali P.Haralson Total	Returns	KICK RETURN (out of bounds (t'back)	PUNT RETUI Returns	PUNTING Total	C.White Total	INTERCEPT	A.Johnson J.Hill Total	K.Stills M.Colston T.Cadet E.Lorig	PASS RECE B.Cooks	Total	PASSING D.Brees	A.Johnson Total	B.Cooks Florin	D.Brees	T.Cadet	M.Ingram	BIISHING
i omi	FUMBLES FL E.Lorig K.Edebali P.Haralson	Returns	KICK RETURNS (out of bounds) (t'back)	PUNT RETURNS Returns	TING	C.White Total	INTERCEPTIONS	A.Johnson J.Hill Total	K.Stills M.Colston T.Cadet E.Lorig	PASS RECEIVIN B.Cooks I Graham	Total	NG	A.Johnson Total	B.Cooks F Loria	D.Brees	T.Cadet	M.Ingram	BIIGHING
Tom	LES Fumi	Returns	KICK RETURNS NO (out of bounds) 1 (f'back) 4	PUNT RETURNS NO Returns 0	TING NO	C.White Total	INTERCEPTIONS	A.Johnson J.Hill Total	K.Stills M.Colston T.Cadet E.Lorig E.Lorig M.Ingram	PASS RECEIVING B.Cooks	Total 32	NG ATT 32	A.Johnson Total	B.Cooks Florin	D.Brees	T.Cadet	M.Ingram	
1000	LES Fumi	0.	RETURNS NO bounds) 1	RETURNS NO	TING	D.Hawmorne C.White Total		A.Johnson J.Hill Total 2	K.Stills M.Colston T.Cadet E.Lorig			NG ATT 32	son	B.Cooks Florin	D.Brees	T.Cadet	9	
	LES FumLos 1 III 0 son 0	0.	RETURNS Dounds)	PUNT RETURNS NO YDS Returns 0 0	TING NO YDS	D. HAWRINGTHE I C. White 1 Total 2	INTERCEPTIONS NO	A.Johnson 1 J.Hill 1 Total 27	K.Stills 4 K.Stills 4 M.Colston 4 T.Cadet 4 E.Lorig 1 M.Lorgon 1	PASS RECEIVING NO B.Cooks 6 I.Graham 5	32 27	NG ATT CMP 32 27	A.Johnson 2 Total 31	B.Cooks 1	D.Brees 1	T.Cadet 1	9	
-	LES Fumi	0.	RETURNS NO YDS A	RETURNS NO YDS	TING NO	withorne 1 1 1 2	NO YI	A Johnson 1 1 2 1 1 1 1 1 1 1 1 1 1 1 1 1 1 1 1	- R E	л o o	32 27 311	NG ATT CMP YDS 32 27 311	son 2 31	B.Cooks 1 4			24	
	LES FumLost Rec Yds TD 1 1 0 0 0 III 0 0 0 0 500 1 1 0 0 0	0.	RETURNS NO bounds) 1	RETURNS NO	1TING NO YDS AVG	D.Hawnorne I IO C.White I 0 Total 2 10	NO YDS	Audoinson 1 2 J.Hill 2 Total 27 311	K. Stills 4 57 M.Colston 4 49 T. Cadet 4 40 E. Lorig 1 5	NO YDS	32 27	NG ATT CMP YDS SK/YD 32 27 311 2/9	son	ν -	D.Brees 1 6		24 172	New Orleans Sain
	DWN TOWN T	0 0 0 0 0 0 0 0 0 0 0 0 0 0 0 0 0 0 0 0	RETURNS NO YDS AVG 1 0 0.0 4 0 0.0	RETURNS NO YDS AVG	1TING NO YDS AVG NET 0 0.0 0.0 0.0	withorne 1 1 1 2	NO YDS	Audinson 1 2 2.0 Littli 1 2 2.0 Total 27 311 11.5	on 4 4 4 4 4 4 4 4 4 4 4 4 4 4 4 4 4 4 4	л o o	32 27 311	NG ATT CMP YDS 32 27 311	son 2 1 1 3 1 193	ν -	. 1	1 7	24	New Orleans Sain
	LES FumLost Rec Yds TD 1 1 0 0 0 III 0 0 0 0 500 1 1 0 0 0	0 0 0 0 0 0 0 0 0 0 0 0 0 0 0 0 0 0 0 0	RETURNS NO YDS A	RETURNS NO YDS	1TING NO YDS AVG	ite 1 10 2 10	NO YDS	nson 1 2 2 1 2 2 3 11	on 4 4 4 4 4 4 4 4 4 4 4 4 4 4 4 4 4 4 4	NO YDS /	32 27 311 2/9 3	NG ATT CMP YDS SK/YD TD 32 27 311 2/9 3	son 2 1 1 3 1 193	· · · · · · · · · · · · · · · · · · ·	. 1	1 7	24 172	New Orleans Sain
	DWN TOWN T	0 0 0 0 0 0 0 0 0 0 0 0 0 0 0 0 0 0 0 0	RETURNS NO YDS AVG 1 0 0.0 4 0 0.0	RETURNS NO YDS AVG	TING NO YDS AVG NET TB	ite 1 10 2 10	NO YDS AVG I	nson 1 2 2.0 1 2 2.0 27 311 11.5	on 4 4 57 14.3 4 40 10.0 12.3 5.0 2 3.0	NO YDS /	32 27 311 2/9 3 50t	NG ATT CMP YDS SK/YD TD LG 32 27 311 2/9 3 50t	son 2 1 1 3 1 193	3 4 4.0 2 3 15	1 6 6.0	1 7 7.0	24 172	New Orleans Saints
	UMN UPP CPP CPP CPP CPP CPP CPP CPP CPP CPP	0 0 0 0 0	Teturns NO YDS AVG FC LG (pounds) 1 0 0.0 0 0 0 0 0 0 0 0 0 0 0 0 0 0 0 0	RETURNS NO YDS AVG FC LG	TING NO YDS AVG NET TB IN20	ite 1 10 10.0 10.0 10.0 10.0 10.0 10.0 10.	NO YDS AVG I	nson 1 2 2.0 1 2 2.0 27 311 11.5	on 4 4 57 14.3 4 40 10.0 12.3 5.0 2 3.0	NO YDS AVG 6 94 15.7 5 59 11.8	32 27 311 2/9 3 50t 0	NG ATT CMP YDS SK/YD TD LG 32 27 311 2/9 3 50t	son 2 1 0.5 31 193 6.2	3 4 4.0 2 3 15	1 6 6.0	1 7 7.0	24 172 7.2	New Orleans Saints
	Upp Cym Cpp Cpp Cpp Cpp Cpp Cpp Cpp Cpp Cpp Cp	0 0 0 0 0	TRETURNS NO YDS AVG FC (Dounds) 1 0 0.0 0 0 0 0 0 0 0 0 0 0 0 0 0 0 0 0	RETURNS NO YDS AVG FC	TING NO YDS AVG NET TB	ite 1 10 10.0 10.0 10.0 10.0 10.0 10.0 10.	NO YDS AVG I	nson 1 2 2.0 1 2 2.0 27 311 11.5	on 4 4 57 14.3 4 40 10.0 12.3 5.0 2 3.0	NO YDS AVG 6 94 15.7 5 59 11.8	32 27 311 2/9 3 50t	NG ATT CMP YDS SK/YD TD 32 27 311 2/9 3	son 2 1 0.5 31 193 6.2	3 4 4.0 2 3 15	1 6 6.0	1 7 7.0	24 172 7.2	New Orleans Saints

_	0	0	0	0	0	0	→ [Ħ				-			1			-		Visitor		Ю	(37)
_	0	0	0	0	0	0	0	3		23	23 -	56	16	6	2 2	ಪ	5	<u></u>	7	Q (00	ı⊢	
2	0-0	0-0	0-0	0-0	0-0	0-0	2	n +												Home		Tota	
ω	0	0	0	0	0	0	0	5		44	37	370	23	62	3 2	10	-	77	0	ne :	440	3 <u>as</u>	
	Had Blocked	PUNTS Number and Average 0-0.1	KICKOFFS Number-In EZ-Touchbacks 6-4-	Average gain per pass play		Gross yards passing	Times thrown - yards lost att. to pass	NET YARDS PASSING 402	Tackles for a loss-number and yards	Average gain per rushing play4.	Total Rushing Plays	NET YARDS RUSHING 81	Average gain per offensive play	Total Offensive Plays	TOTAL NET YARDS491	FOURTH-DOWN EFFICIENCY1-2-50%	THIRD-DOWN EFFICIENCY 1-7-14%	By Penalty	By Passing11	By Rushing	TOTAL FIRST DOWNS 2:	Packers	Visitor
	0	0	4	_		9	14	22	4	.7	9	39		డ	3	%	% 6-	2	6	S	ŭ	κò	۲
	0	0-0.0	8-8-8	8.9	32-27-0	311	2-9	302	3- 3-	6.2	3	193	7.6	65	495	0-1-0%	6-10-60%	2	15	⇉	28	Saints	Home
	•••	•	TIME OF POSSESSION	FINAL SCORE	SAFETIES	: GOAL-TO-GO EFFICIENCY 0-2-0% 2-2-100%	RED-ZONE EFFICIENCY 1-4-25% 2-	FIELD GOALS Made-Attempts3-3	Kicking Made-Attempts	EXTRA POINTS Made-Attempts2-2	: Passing	Rushing1	TOUCHDOWNS 2	FUMBLES Number and Lost1-1	PENALTIES Number and Yards8-84	No. and Yards Interception Returns	No. and Yards Kickoff Returns	No. and Yards Punt Returns	TOTAL RETURN YARDS (not inc. kickoffs) 0	Net Punting Average	FGs - PATs had blocked0-0	Packers S	Visitor
			31:39	44	0	2-100%	2-6-33%	3- 3	5-5	5-5	ω	2	5	<u> </u>	4-35	2-10	0-0	0-0	10	0.0	0-0	Saints	Home

S.Barrington M.Daniels H.Clinton-Dix M.Hyde A.Hawk T.Williams C.Hayward D.House

404-2200

0000000

L.Guion
C.Matthews
S.Richardson
M.Pennel
J.Lattimore

51 10 10 13 4 F 0213221

Sck 0-0 0-0 0-0 0-0 0-0 0-0 0-0

M.Neal J.Peppers

GREEN BAY DEFENSIVE STATISTICS (official)



SREEN BAY, Wis. -- Aaron Rodgers had a record-setting night for the Green Bay Packers. The Chicago Bears' season is quickly turning into a nightmare. Rodgers threw six touchdown passes to tie the franchise game record and match the NFL record for a half, and the Packers routed the reeling Bears 55-14

on Sunday night.

A contribution peaces was 18 of 27 for 315 yards, throwing touchdown passes of 73 and 40 yards to Jordy Nelson to help the Packers (6-3) open a 42-0 halftime lead.

Rodgers was 18 of 27 for 315 yards, throwing touchdown passes of 73 and 40 yards to Jordy Nelson to help the Packers (6-3) open a 42-0 halftime lead.

Rodgers was 18 of 27 for 315 yards, throwing touchdown passes of 72 with Matt Flynn and matched the NRL mark for a half set by Galkand's Daryle Lamonica in 1965. The 190th meeting of the NRL soldest indiry turned into an old-fashlonder blowout, and Rodgers watched most of the second half from the sideline in a kint app. A night full of mileschose included Rodgers' Rodgers have fire the second half throm the sideline in a kint app. A night full of mileschose in Julia Rodgers watched most of the second half throm the sideline in a kint app. A night full of mileschose in Julia Rodgers watched most of the second half started with Denver's Peyton Manning and Rodgers' Rodgers or Predecessor in Green Bay. Brett Favre. Rodgers looked just fine two weeks after tweaking his left hamstring in a loss to New Orleans.

Both teams were comming of the Spoints in the first half in a 51-23 loss to the Patriots, the Bears set a dublous franchise record by living up 42 points in a half. Embatted quarefack, kay outlier was on his way to having another night to forget at Lambeau Field with two first-half turnovers. He has thrown 12 interceptions in four career games in Titletown.

Cutlet was 22 of 37 for 272 yards. His performance surely worn ease the withering criticism the quarterback has faced back home in Chicago. Licius the misery was only just beginning for the Chicago secondary.

Rodgers found Nelson for 43-94 conceited with 1991 end Andrew Quarters. A screen pass to Eddie Lacy on Green Bay's next possession turned into another catch-and-run for a 56-yard score and a five-touchdown lead.

A Jeff Markers was only with the proceits was wither Cobb hald roughles on a 4-yard socing strike with 3:39 lef

OFFICIALS — Referee: Craig Wrolstad (4); Umpire: Roy Ellison (81); Head Linesman: Mark Hittner (28); Line Judge: Tony Michalek (115); Side Judge: Tim Podraza (47); Field Judge: Steve Zimmer (33); Back Judge: Lee Dyer (27); Replay Official: AI Hynes

STARTING LINEUPS

Mathews Mathematical Registration Mathematical Regis	VISITOR: Chicago Bears Green Bay Packers Team Off Time Play Description (Extra Point) (Drive Info) Packers 1 6:13 Bostick 1 yd. pass from A Rodgers (M.Crosby kick) (12-71, 5:44) Packers 1 6:13 A.Quarless 4 yd. pass from A Rodgers (M.Crosby kick) (4-23, 2:01) Packers 2 14:48 J.Nelson 73 yd. pass from A Rodgers (M.Crosby kick) (4-23, 2:01) Packers 2 12:99 J.Nelson 40 yd. pass from A Rodgers (M.Crosby kick) (4-54, 1:30) Packers 2 0:144 R.Cobb 1 8 yd. pass from A Rodgers (M.Crosby kick) (6-25, 0:44) Packers 3 10:48 M.Crosby 20 yd. Feld Goal (4-6, 1:01) Packers 3 7:44 Bears 3 7:44 M.Crosby 20 yd. Feld Goal (4-6, 1:01) M.Crosby 40:4 M.Crosby 50 yd. Feld Goal (4-6, 1:01) M.Crosby 60:4 M.Crosby 50 yd. Feld Goal (4-6, 1:01) M.Crosby 60:4 M.	GREEN BAY SUBSTITUTIONS — K 2 M.Crosby, P 8 T.Masthay, OB 10 M.Flynn, WR 11 J.Boykin, WR 17 D.Adams, CB 24 J.Bush, RB 26 D.Harris, S 28 S.Richardson, CB 29 C.Hayward, FB 30 J.Kuhn, CB 31 D.House, RB 44 J.Starks, LB 86 S.Barrington, LB 59 B.Jones, LS 61 B.Goode DT 64 M.Pennel, G 65 L.Taylor, C 72 G.Gerhart, C/G 73 J.Tretter, TE 86 B.Bostick, LB 91 J.Elliott, DT 93 J.Boyd, DE 95 D.Jones, LB/DE 96 M.Neal. INACTIVES — OB 16 S.Tolzien, CB 39 D.Goodson, LB 54 C.Bradford, LB 57 J.Lattimore, T 77 J.Meredith, WR 83 J.Janis, DT 97 L.Robinson. FIELD GOALS (made () & missed)	83 M.Bennett CB 50 17 A.Jeffery CB 26 19 J.Morgan CB 23 6 J.Cutler S 21 22 M.Forte S 47	Chicago Bears Offense UR 15 B.Marshall DE 97 W.Young LT 74 J.Bushrod DT 90 J.Ratiliff LG 70 M.Ola DT 92 S.Paea C 63 R.Garza DE 69 J.Allen RG 75 K.Long LB 55 L.Briggs RT 67 J.Mills LB 58 D.Williams
(Official) UI A TELTI Sck OBH FF FR Int PD 2 0 0 2 0-0 0 0 0-0 0 1 1 0 2 0-0 0 0 0-0 0 0 2 0 2 0-0 0 0 0-0 0 0 2 0 2 0-0 1 0 0 0-0 0 1 0 0 1 0-0 0 0 0-0 0 1 0 0 1 0-0 0 0 0-0 0 1 0 0 1 0-0 0 0 0-0 0 1 0 0 1 0-0 0 0 0 0-0 0 1 0 0 1 0-0 0 0 0-0 0 1 0 0 1 0-0 0 0 0-0 0 1 0 0 1 0-0 0 0 0-0 0 1 0 0 1 0-0 0 0 0-0 0 1 0 0 1 0-0 0 0 0-0 0 0 1 0 1 0-0 0 0 0-0 0 0 1 0 1 0-0 0 0 0-0 0 0 1 0 1 0-0 0 0 0-0 0 0 1 0 1 0-0 0 0 0-0 0 0 1 0 1 0-0 0 0 0-0 0 0 1 0 1 0-0 0 0 0-0 0 0 1 0 1 0-0 0 0 0 0-0 0 0 1 0 1 0 0 0 0 0 0-0 0 0 1 0 1 0 0 0 0 0 0-0 0 0 1 0 0 0 0 0 0 0-0 0 0 1 0 0 0 0 0 0 0-0 0 0 1 0 0 0 0 0 0 0-0 0 0 1 0 0 0 0 0 0 0-0 0 0 1 0 0 0 0 0 0 0-0 0 0 1 0 0 0 0 0 0 0-0 0 0 1 0 0 0 0 0 0 0 0 0 0 1 0 0 0 0 0	(20) (52) (20) (52) (20) (52) (20) (52) (20) (52) (30) (14) (50) (14) (60) (70) (14) (70) (B.Bulaga LCB 38 T.Williams A.Quartess RCB 37 S.Shields R.Cobb CB 33 M.Hyde A.Rodgers SS 42 M.Burnett E.Lacy FS 21 H.Clinton-Dix	Green Bay Packers Offense 87 J.Nelson 89 R.Rodgers 69 D.Bakhitari 71 J.Sitton 63 C.Linsley 70 T.Lang ROLB ROLB
1 · a · · · · · · · · · · · · · · · · ·	TOTAL FIRST DOWNS By Rushing By Rushing By Passing By Penally By Penally THIRD-DOWN EFFICIENCY FOURTH-DOWN EFFICIENCY TOTAL NET YARDS Average gain per offensive play, NET YARDS RUSHING	P.O'Donnell 1 0 1 J.Gutter 1 1 0 J.Gutter 0 0 0 L.Briggs 0 0 0 R.Mundy 0 0 0 Total 2 1 1	,	G NO 9 4 ETURNS NO S 1 TURNS NO
32 39	Visitor Home Bears Packers 21 21 21 5 6 12 13 4 2 3112-25% 6-13-46% 0-4-0% 2-2-100% 311 451 64 7,0 55 132	10 0 0 0 0 0 0 0 0 0 0 0 0 0 0 0 0 0 0	3 28.8 0 101t 3 28.8 0 101t Opp	PDS AVG NET TB IN20 LG 171 42.8 38.8 0 0 54 171 42.8 38.8 0 0 54 172 AVG FC LG TD 13 13.0 1 13 0 13 6.5 1 13 0 17DS AVG FC LG TD 13 6.5 1 13 0 17DS AVG FC LG TD

36.0 107 2-16 1-20 2-91 5-50 1-1 7 7 0 6 6 1 1 1 1 7 7-7

1-3-33% 3-6-50%

		Viei+or	_						• • •	Home		Visitor	_						
0	0	_	2	0 0	0 (_	-	Total	_	0 0	0			0 0	_ 0		2	Total	. H:
0	0	c	_	0	0	0	0	J.BOYKIN		000	o c	ے د	- -	o c	> C	o c	o c	R Mindy	D F
0	0	<u> </u>		0	0	0	0	J.Peppers		0	0	0	. 0	0	0	_	o <u> </u>	J.Cutler	
0	0	0		0	0	_ }	_ ;	R.Cobb	ъ.	0 0			0	0	_ ;	0	_	P.O'Donnell	۰ ص
ב ה	۲ <u>۶</u>	F Opp	# _	, I	į à ζ	Own Lost Rec	i i	FUMBLES		D Bds	Yds T	R Op	Ħ (ls TD	Own	Own ost Rec	Fumi	FUMBLES	П
,	20	· -	_	20.0	20)	_	Returns	יזכ) . _	101t	0		28.8	288)	10	Returns	D
	0	0	_	0.0	0		_	(t'back)	_										_
	0	_	_	0.0	0		0	R.Rodgers	T										_
	20	0		20.0	20		_	D.Harris		_	101t	0		28.8	288	_	10	C.Williams	C
_	ငြ	r		AVG	-	YDS	8	KICK RETURNS	_	T	LG	FC		AVG	YDS		RNS NO	KICK RETURNS	ᅎ
	17	0		8.0	16		2	Returns	77	0	13	_		6.5	13	2		Returns	T
	0	0		0.0			2	(out of bounds)	<u> </u>	0	0	0	٥	0.0	0	_		S.Holmes	CC
	17	0		8.0			2	R.Cobb	3 0	0	13	_	J	13.0	13	_		C.Williams	_
T T	LG	ő		AVG		YDS	ONS	PUNT RETURNS NO	T	Ŧ	LG	റ്	" ~	AVG	YDS		IRNS NC	PUNT RETURNS NO	Ŧ
47	_	0	36.0		40.3	121	ω	Total	_	54	0	0	38.8		1 42	171	4	Total	
47	_	0	36.0		40.3	121				54	0	0	38.8			171	4	P.O'Donnell	T
LG	IN20	귬	NET		AVG	YDS		PUNTING	77	LG	IN20	В	NET			YDS	NO	PUNTING	T
	82t	G	45.5	91		2		Total		0	0	0	0.0	0	0			Total	_
	9	0	9.0	9		_		M.Hyde	_										
	82t	0	82.0	82		_		C.Havward	_										
	LG	7)	AVG	YDS	~	N O	Ø	INTERCEPTION	_	Į.	다 다	۷,	AVG	YDS	0	z	SNOI	NTERCEPTIONS	_
	73t	00	16.8	319		19		Total	_	<u> </u>	45 ₁		12.3	283	ω -	2		Total	— г
	=	0	-	_		_		B.BOSTICK	-	00	=		۵ <u>-</u>	= س				C.Carey	ファ
	: 5	0		10				D.Adams		0	:=	_	11.0	: =:				6.Holmes	S
	4	00		o 0		27		R.Rodgers	ъ,	0	= 5	_ `	11.0	= ₹	1			J.Morgan	_ :
	100	> \		500		sω		A Onarless	Ь ГТ	00	375		20.0	45	S G			/I.Forte	22
	29	100	18.0	22.5		240		R.Cobb	1779	0-	22		10.5	20:	ာတ			A. Jeffery	' D [
	₂ รู	.o (₁)		300	. ~	» S	ดิ	PASS RECEIVING		٦đ	ฐิด		AVG	† S		» o	IVING	PASS RECEIVING	D T
0 132.7		73t		0/0	319	19	32	Total	_	67.0	2		_	4/27	283	23	40	Total	-
39.6	0	4	0	0/0	4	_	5ī	M.Flynn	_	45.1	0	⇉	0	1/9	⇉	_	ω	l.Clausen	ے
145.8	0	73t		0/0		8	27	A.Rodgers		68.6	2	45t	_	3/18		22	37	J.Cutler	_
곡	z		급	SK/YD	YDS :	¥₽✓	Ė	PASSING /	_	끅	Z	ြင	ᆸ	SK/YD		CMP YDS	ATT	PASSING	ъ
	16	_	4.	132		32		Total	_	0	13	ω	2.3	55	4	2		Total	
										0	-12	0	-12.0	-12	_			P.O'Donnell	т
										0	ф	0	-8.0	-	_			C.Williams	
	6	0	2.0	10		5		J.Starks	_	0	_	0	0.0	0	2			J.Cutler	_
	7	0	4.0	20		ر ت		J.Kuhn		0	œ	0	.00	œ	_			A.Jeffery	7
	16	0)	3.6	50		14		E.Lacy	m	0	œ	J1	6.5	13	2			K.Carey	Ŧ
	12	O1	6.5	52		∞		D.Harris	_	0	13	10	ω	54	7	_		M.Forte	_
	LG	יע	AVG	YDS	۰			RUSHING	TI	ij.	LG	۷,	AVG	YDS	۱,	Ą		RUSHING	_
			SIE	Pack	Bay Packers	areen	္ပါ		-				s	Chicago Bears	icago	유			

GREEN BAY, Wis. -- Aaron Rodgers handed off to Eddie Lacy, turned and started jogging to the sideline before his running back had crossed the goal line for a 1-yard buchdown. It was as if the Green Bay quarterback knew what was going to happen, Just another first-half score and big early lead for the Packers set at Lambeau Field.

Rodgers passed for 341 yards and three buchdowns, Lacy accounted for two scores, and the Packer scores and big early lead for the Packers set and the Indi-oceane Philadelphia Eagles for a 53-20 win Sunday.

The Packers (7-3) blew out another opponent in the cold comfort of home after a fast start.

The matchup of MFC contenders quickly turned lopsided after Green Bay took a 30-6 halftline lead. Rodgers threw for two buchdowns in the first half, while Micah Hyde scored on a 75-yard punt return.

Julius Peppers finished off the Eagles by returning Mark Sanchez's pass 52 yards for a 33-6 lead in the third quarter, the second interception return for a score this season for the veteral return.

Philadelphia (7-3) was held to 11 points below its NFC-leading scoring average by a Packers defense rejuvenated since Matthews started getting more time at inside lineback. Matthews finished with five backes and a sack after rushing from his traditional outside spot unabated to Sanchez.

Green Bay's others was in good thands spain with Rodgers, who hove from Bardy's NH, record of 288 straight passes at home without an interception. Rodgers finished 22 of 36.

For Backers set another record by putting up at least 28 points in a first half for the fourth straight home game. They've outscored opponents 128-9 before halftline human that strains.

Auring that stretch.

Paying with big leads allows the Packers defense to focus on the pass and hone in on opposing quarterbacks.

Sanchez flopped in his second start since taking over for the injured Wick Foles. He was 26 of 44 for 345 yards with two touchdowns and two interceptions.

To make things worse, Sanchez couldn't corral a high snap out of the shortin an empty backfield in the fourth quarter. Comerback Casey Hayward scooped up loose ball and jogged 49 yards into the end zone with an escort of two blockers to make it 53-13.

The Packers also got to Sanchez early with sacks on Philadelphia's first three drives.

It was the Eagles worst loss under second-year coach Chip Kelly. The previous low was a 52-20 thrashing at Derver in Week 4 last season, and Kelly is now the o coach in team history to allow 50 points twice.

The Eagles insuly reached the end zone after Sanchez hit receiver Jordan Matthews for a 10-yard touchdown pass to make it 39-13 with 2-21 left in the third quarter. The Packers lad no such problems.

Rodgers found Jordy Nelson streaking down the right sideline for a 64-yard completion on the game's third play from scrimmage - the pass attempt that allowed Rod to brack Brady's record.

Rodgers in Dawnie Adams for a 6-yard touchdown catch late in the first quarter. Nelson hauled in a 27-yard scoring pass with 10:39 left in the second, making the while delicately navigating the sideline near the pylon to make it 24-3.

OFFICIALS — Referee: Carl Cheffers (51); Umpire: Undrey Wash (96); Head Linesman: Kent Payne (79); Line Judge: Jeff Seeman (45); Sic Judge: Laird Hayes (125); Field Judge: Brad Freeman (88); Back Judge: Todd Prukop (30); Replay Official: Charles Stewart

STARTING LINEUPS

C G WR	Philadelphia Eagles Offense 14 R.Cooper 71 J.Peters RT 69 E.Mathis DE 62 I.Keloo 01 R	ia Eagle DE NT DE OIR	Defense 91 F.F. 96 B.L. 72 C.TI	ogan hornton	WR WR	87 17 69	Green Bay Packers Offense D J.Nelson NT 98 J.Adams RDE 76 D.Bakhtiari LDLB 50 I.Sithon RIR 50	NT RDE LOLB	56 78 pe 56	kers Defense 98 L.Guion 76 M.Daniels 56 J.Peppers	Tota PU D.S
	71 J.Peters		96	B.Logan	WR	17	D.Adams		76	M.Daniels	
	69 E.Mathis		72	C.Thornton	디	69	D.Bakhtiari		56	J.Peppers	
	62 J.Kelce		98	C.Barwin	LG LG	71	J.Sitton		50	A.Hawk	
	64 M.Tobin		50	C.Matthews	C	63	C.Linsley		52	C.Matthews	
	65 L.Johnson		95	M.Kendricks	RG	0	T.Lang		53	N.Perry	D
	87 B.Celek		58	T.Cole	RT	75	B.Bulaga		38	T.Williams	2
	18 J.Maclin		24	B.Fletcher	류	∽	A.Quarless		37	S.Shields	2
	81 J.Matthews		26	C.Williams	WR	3	R.Cobb		ဒ္ဌ	M.Hyde	C. F.
	3 M.Sanchez	S	29	N.Allen	QB	12	A.Rodgers		42	M.Burnett	(10
	25 L.McCoy	S	27	M.Jenkins	RB	27	E.Lacy		21	H.Clinton-Dix	Ketı
1			5			-			-		

GREEN BAY SUBSTITUTIONS — K 2 M Crosby, P 8 T.Masthay, OB 10 M.Flym, WR 11 J.Boykin, CB 24 J.Bush, RB 26 D.Harris, S 28 S.Richardson, CB 29 C.Hayward, FB 30 J.Khuin, CB 31 D.House, RB 41 J.Starks, LB 57 J.Lattimore, LB 58 S.Barrington, LB 59 B.Jones, LS 61 B.Goode, DT 64 M.Pennel, G 56 E.Taylor, C 72 G.Gerhart, C/G 73 J.Tretter, TE 80 J.Penilo, TE 89 R.Aodgers, DT 39 J.Boydd, DE 95 D.Jones, LS DE DE 96 M.Neal, INACTIVES — OB 16 S.Tolzien, CB 39 D.Goodson, LB 54 C.Bradford, WR 83 J.Janis, TE 86 B.Bostick, LB 91 J.Elliott, DT 97

THIRD-DOWN EFFICIENCY 5-15-33% 8-14-57% **FOURTH-DOWN EFFICIENCY** 2-3-67% 0-0-0%

By Penalty.

TOTAL NET YARDS 429

Total Offensive Plays

TOUCHDOWNS

FUMBLES Number and Lost4-2

PENALTIES Number and Yards 6-53

No. and Yards Interception Returns

No. and Yards Kickoff Returns No. and Yards Punt Returns

M.Hyde M.Neal J.Boyd

ωωω

0-0 0-0 000 000

200 002

N.Perry M.Pennel **Totals**

0-0 0-0 **3-26**

N 0 -0-0 0-0 **2-54 5**100

PUNTS Number and Average 4-39.8

KICKOFFS Number-In EZ-Touchbacks ... 4-1-1 PASS ATT-COMP-INT44-26-2

Average gain per pass play

38-24-0 9.4

FIELD GOALS Made-Attempts

.... 1-4-25%0-0

... 0-1-0% 20

2-3-67% 0 53 32:42 2-4-50% Rusing Made-Attempts

Punt Returns.

Fumbles...... 0 Rushing.....

10-7-6 2-20.0

> GOAL-TO-GO EFFICIENCY.... RED-ZONE EFFICIENCY

FINAL SCORE SAFETIES

TIME OF POSSESSION

NET YARDS PASSING

 Average gain per rushing play.
 3.5

 Tackles for a loss-number and yards
 3-4

 ET YARDS PASSING
 320

 Times thrown - yards lost att. to pass.
 3-26

 NET YARDS RUSHING
 109

 Total Rushing Plays
 31

0-0-0% 475 64 7.4 110 25 4.4 2-5 365 1-2 367

Average gain per offensive play......5.5

FGs - PATs had blocked

Had Blocked

۵۵	me	55 1	20 eta							>	₹					-								ide		grab	gold	dners	er.	Ully	2	up the			of 36.		inside	e this	i jud	Hvde	ınday.	I-yard	
By Rushing .	TOTAL FIRST DOWNS			Total	V.Curry	B.Smith	C.Polk	M.Sanchez	FUMBLES		Returns	(t'back)	C.Polk	KICK RETURNS	Returns			n.əpi oles	PUNT RETURNS	lotal		D.Jones	PUNTING	Total		INTERCEPTIONS	Total	B.Celek	U.Sproles	R.Cooper	J.Matthews Z.Ertz	J.Maclin	Total		M.Sanchez	IOIAI	T	C.Polk	M.Sanchez	D.Sproles	McGov	BIRHING	ď
:	T DOW			4	0	0	_	ω	FumLo		4	6	4	NO S	_			_	ON SN				N O			SNO						Ì	4		4	ì						_	
	\S			2 2	0	0	0 0		st Rec	Own	89	0	89	YDS	മ			o	YDS	159			YDS /	0		O	26	<u></u>	<u> </u>	4	04	و 9	26 346		26 346	<u>.</u>	o L	ω	ω	2 5	23	hiladelp	
				-19 0	0 0	6 0	0 0	-25 0	/ds TD		22.3	0.0	22.3	AVG	6.0			0.0	AVG	39.8)			0		YDS	346	⇒ ;	23	39	107 55	93	6 3/26		6 3/26		8	0	0	21 8	æ 5	hiladelphia Eagles	
		Eagles	Visitor	1 0	_	0	0	0	FF Rec	Opp	0	0		٦ ,	0				FC	16.0)		NET TB	0.0		AVG	13.3	11.0	1 1 1 1 1 1 1 1 1 1	9.8	13.8 13.8	10.3			~ ₹	3.5	o n	0.0	0.0	10.5	ر د ک	les	
1 0				0	0	0	0	0	: Yds 1		27	0	27	LG ,	ກ			o	, LG	_			=	0		LG	40	⇒ ;	± 5	14	22 22	26 26	40 2		40 2	-	3	ω	0	ᆳ	<u>.</u> 5	5	
6 6	25	Packers	Home	0 0	0	0	0 0	0 0	DBds	Out	0	0	0	₽,	0			_	ď	50	;	50	LG	0		ā	2	0	00	0	0 -	_ ē	80.3		80.3	} _	>	0	0	0 0	_ .	3	
TOTAL RETURN YARDS (not inc. kickoffs)6	Net Punting Average	•••		Total	C.Hayward	J.Boykin	R.Rodgers	A.Rodgers	FUMBLES		Returns	(t'back)	D.Harris	KICK RETURNS	Returns	(t'back)	(downed)	Ni.Tyue	PUNT RETURNS	Total	(blocked)	T.Masthay	PUNTING	Total	J. Peppers	INTERCEPTIONS	Total	R.Rodgers	J.Starks	A. Quarless	J.Nelson E.Lacv	R.Cobb	Total	M.Flynn	A.Rodgers	lotal	M.Flynn	J.Kuhn	J.Starks	A.Rodgers	Flacy		•
JRN YAI	Average			20	0	0	0	2	FumLo		ω	_	ω	NS NO	<u>.</u>		ے ب	o –	NS NO	2		_	8			SNO						YING	_ж	2	36	ì						0	
RDS (not				0 0	0	0	0	0 1	ost Rec	Own	42	0	42	YDS	75	0 0	> 0	o ò	YDS	40	0		YDS A	2 -		NO.	24	<u></u>	0 N	2	4ω	∂	24 367	2 26	22 341	, co	ရှိ ယ	_	00	ω 5	10	Green Ba	
inc. kic				-14 0	0	0	0 0	-14 0	ds TD		14.0	0.0	14.0	AVG	75.0	0.0	0.0	0.0	AVG	20.0 1				54	s 2	YDS	367	19	37	35	109 45	129	7 1/2		1/2			ω	9	32	20 0	Bay Packers	
koffs)	16.0	Eagles	Visitor	1 c	0	1 0	0 0	0 0	FF Rec	QgQ	0	0	0	FC .	<u>.</u>	0 0	> -	ے ب	Ö	7.0	0.0	17.0 (NET TB	27.0	3.0	AVG	15.3	19.0	л (сс л (ст	17.5	27.3 15.0	12.9			ω [4.	1.0	3.0	₫	10.7	6 0	S G	
		s Packers		49	49	0	0		Yds TI		1 8	0	18	<u>င</u> ်	75t	0 0	>) i	รู ด	0	0	0	IN20	52t	120	် ရ	64	19	14 7	24	364 32t	22 22	-			Ç.	3 -	ω	7	16	37 5	0	
129	17.0	ers	Home	00	, 1	0 0	0	0 0	DBds	Out	0	0	0	7	٠ .	0 0	> 0	> -	. I	40	0	40	LG	<u> </u>	> -	4	ω	0-	-0	0		٥	121.3	118.8	0 120.3	1 _	۰ ٥	0	0	0 -	_ - - -	3	



17 Davante Adams, WR, Rookie, Fresno State

- Led the nation in receptions (131) and receptions per game (10.1), while ranking second in the country in receiving yards (1,718) and receiving yards per game (132.2) as a sophomore in 2013.
- Caught 24 TD passes in '13, eight more than any player in the country and the most in school and Mountain West Conference history.
- Set Fresno State career records for receptions (233) and TD catches (38), despite playing just two seasons for the Bulldogs.
- **2014 Season:** Has played in all 10 games with five starts (as the third WR), and has 27 catches for 286 yards (10.6 avg.) and three TDs.
- ►at Seattle Seahawks (9/4): Saw time on offense and special teams, appearing on nine offensive snaps and nine plays on special teams.
- ▶vs. N.Y. Jets (9/14): Appeared on 36 snaps on offense and posted five catches for 50 yards (10.0 avg.)...Late in the first half, caught a 24-yard pass down to the Jets' 6-yard line to convert a third-and-10, helping to set up a Randall Cobb 6-yard TD catch two plays later.
- ►at Detroit Lions (9/21): Played 34 snaps and caught two passes for 11 yards (5.5 avg.).
- ▶at Chicago Bears (9/28): Appeared on 37 snaps and caught two passes for 18 yards (9.0 avg.), including a 15-yard grab in the second quarter.
- ▶vs. Minnesota Vikings (10/2): Made his first pro start as the Packers opened up with three wide receivers, and appeared on 44 snaps...Scored his first career TD, beating CB Josh Robinson on a slant on third down as QB Aaron Rodgers found him over the middle for an 11-yard score to put Green Bay up 28-0 with just under five minutes remaining in the first half. ▶at Miami Dolphins (10/12): Started for the second straight week as the Packers opened with three WRs, and posted a career-high six receptions for a career-best 77 yards (12.8 avg.) on a career-high 62 snaps, with five of his six grabs going for first downs...Posted a career-long 24-yard reception in the third quarter...Caught a pass from Rodgers at the Miami 37, eluded a tackle attempt by CB Cortland Finnegan, and took it 19 more vards down to the Miami 18, helping set up Rodgers' 5-yard TD pass to WR Randall Cobb...On the Packers' game-winning TD drive with the clock ticking down caught a quick pass off the line from Rodgers after the QB did a fake spike with 12 seconds remaining, and made a move on Finnegan on the sideline to pick up 12 yards down to the Miami 4 with six seconds remaining...The catch set up Rodgers' game-winning 4-yard TD pass to TE Andrew Quarless on the next play.
- ▶vs. Carolina Panthers (10/19): Started as the third wide receiver for the third straight week and caught a 21-yard TD pass over the middle from Rodgers early in the third quarter to give Green Bay a 35-3 lead...Found an opening in the middle of the field near the Carolina 10-yard line, where he caught the pass before taking it in for the score.
- ▶at New Orleans Saints (10/26): Opened the game as the third wide receiver and posted a career-high seven receptions for 75 yards (10.7 avg.), with four of his seven grabs on the night going for first downs.
- ►vs. Chicago Bears (11/9): Played 38 snaps and caught one pass for 10 yards.
- ▶vs. Philadelphia Eagles (11/16): Started as the third wideout for the fifth straight game and caught two passes for 13 yards (6.5 avg.), highlighted by a 6-yard TD catch in the first quarter...Split out wide right and matched up with CB Bradley Fletcher, ran a slant for the TD, absorbing a hit from S Malcolm Jenkins after he made the catch...Blocked S Chris Maragos to help clear a lane for DB Micah Hyde on his 75-yard punt return for a TD in the second quarter.

69 David Bakhtiari, T, 2nd Year, Colorado

- Started every game at left tackle for the Packers in 2013, becoming the first rookie to do so for Green Bay since the league went to a 16-game schedule in 1978.
- By starting at San Francisco last season in Week 1, he became just the fourth Green Bay rookie to start the season opener at LT since the 1970

- AFL-NFL merger and the first since Ken Ruettgers in 1985.
- Was the only NFL rookie to start all 16 games at left tackle in 2013.
- 2014 Season: Has started all 10 games at LT.
- ▶at Seattle Seahawks (9/4): Opened at LT and played all 62 snaps.
- ▶vs. N.Y. Jets (9/14): Played all 71 snaps and protected QB Aaron Rodgers as he threw for 346 yards, the most posted by a QB against the Jets since Saints QB Drew Brees threw for 382 last season in Week 9.
- ▶at Detroit Lions (9/21): Started and played all 53 snaps.
- ▶at Chicago Bears (9/28): Appeared on all 52 snaps and helped protect Rodgers as he threw for 302 yards and four TDs on 22-of-28 passing for a 151.2 passer rating, the third-best single-game mark of Rodgers' career (min. 20 attempts) and the fifth-best rating in franchise history... Part of a line that allowed just one sack for 0 yards on the afternoon and helped the offense score on six of seven possessions.
- ▶vs. Minnesota Vikings (10/2): Helped the offense rack up 42 points and a season-high 156 rushing yards on 28 attempts (5.6 avg.), including RB Eddie Lacy's season-best 105 yards and two TDs on 13 carries (8.1 avg.)...Lacy's average of 8.1 yards per carry was a career high (min. 10 attempts) and was the best average by a Green Bay RB in a 100-yard game since Brandon Jackson rushed for 115 yards on 10 attempts (11.5 avg.) at Washington on Oct. 10, 2010...Sealed DE Everson Griffen to help create a lane for Lacy on his season-long 28-yard run in the first quarter...Played 44 of 54 offensive snaps, departing with just over 10 minutes remaining (coach's decision) and the Packers leading 42-10.
- ▶at Miami Dolphins (10/12): Appeared on all 80 snaps and was part of a line that helped the Green Bay offense rack up a season-high 27 first downs, 369 total yards and a 37:12 time of possession, the best mark posted by the Packers since Week 8 last season at Minnesota (40:54).
- ▶vs. Carolina Panthers (10/19): Started and helped the offense score TDs on four of its first five possessions as Green Bay got out to a 28-0 lead...Blocked for Rodgers as he completed 19 of 22 passes for 255 yards and three TDs, a career-high completion percentage of 86.4 and a passer rating of 154.5 that was the second best of his career (min. 20 attempts)... Played 49 of 58 offensive snaps, departing after the Packers' final drive of the third quarter (coach's decision).
- ▶at New Orleans Saints (10/26): Played all 68 snaps and helped protect Rodgers on his way to 418 yards on 28-of-39 passing, the second-best yardage output of the QB's career and tied for the third-best total in franchise history...Helped Lacy (123) and WR Randall Cobb (126) become the first Green Bay RB/WR duo to both post 100 yards receiving in the same game since RB Eddie Lee Ivery (128) and WR Aundra Thompson (102) did so at Tampa Bay on Oct. 12, 1980.
- ▶vs. Chicago Bears (11/9): Started and played 54 snaps, helping the offense rack up 55 points, which is tied for the third most in franchise history, and 451 total yards...Part of a line that didn't allow a sack and helped Rodgers throw for six TDs, which tied the single-game franchise record, with all of them coming in the first half as he tied Raiders QB Daryle Lamonica (1969) for the most in a first half in NFL history...Helped the offense score TDs on each of its first five possessions on the way to a 42-0 halftime lead, which tied the second-biggest halftime lead in league history.
- ▶vs. Philadelphia Eagles (11/16): Started and played 57 snaps, departing in the fourth quarter (coach's decision) with the Packers holding a 53-20 lead...Helped the offense register 475 total yards, its second-highest output of the season, and 53 points as the Packers posted back-to-back 50-point games for the first time in franchise history...Protected Rodgers as he was sacked just once and as he threw for 341 yards and three TDs with no INTs, his seventh game on the season with three-plus TDs/zero INTs (tied for second in NFL history behind only Tom Brady's eight in 2007).

58 Sam Barrington, LB, 2nd Year, South Florida

- Appeared in seven games as a rookie in 2013, seeing time exclusively on special teams, before sustaining a season-ending hamstring injury vs. Chicago in Week 9.
- · Registered three tackles on special teams last season.
- **2014 Season:** Has appeared in eight games with two starts, seeing action on defense and special teams...Has registered 23 tackles (15 solo), a sack, a QB hit and a pressure...Has added one tackle on special teams.
- ▶at Seattle Seahawks (9/4): Saw 18 snaps on special teams.
- ▶vs. N.Y. Jets (9/14): Appeared on 16 plays on special teams.
- ▶at Detroit Lions (9/21): Saw the most extensive action of his career on defense, appearing on 18 snaps in the second half with LB Jamari Lattimore sidelined (cramps)...Recorded the first statistics of his career on defense, racking up four tackles (three solo).
- ►at Chicago Bears (9/28): Saw limited time on defense and special teams.
- ►vs. Minnesota Vikings (10/2): Inactive due to a hamstring injury sustained in the previous game at Chicago.
- ▶at Miami Dolphins (10/12): Inactive (hamstring).
- ►vs. Carolina Panthers (10/19): Made his first career start, opening at MLB, and played 29 snaps...Registered a career-high five tackles (three solo).
- ►at New Orleans Saints (10/26): Started at MLB for the second straight week, leading the team with a career-high 10 tackles (six solo)... Added a QB hit and a pressure.
- ►vs. Chicago Bears (11/9): Played 18 snaps, recording three tackles (two solo) and the first sack of his career...Came free up the middle in the fourth quarter to bring down QB Jimmy Clausen for a 9-yard sack on fourth down.
- ▶vs. Philadelphia Eagles (11/16): Appeared on 19 plays on defense and recorded a solo tackle...The stop came on Philadelphia's final possession as he brought down RB Chris Polk for a 1-yard loss on a fourth-down run...Added a tackle on special teams.

86 Brandon Bostick, TE, 2nd Year, Newberry

- Appeared in 11 games in 2013 and posted a 17.1-yard receiving average on his seven receptions.
- Was tied for No. 4 on the team last season with seven tackles on special teams.
- Participated in the Packers' rookie orientation camp on a tryout basis in May 2012 before he was signed by the club later that month. Spent the entire '12 season on Green Bay's practice squad.
- **2014 Season:** Has played in eight games, seeing the majority of his time on special teams and posting one tackle in the third phase...Has two catches for 3 yards (1.5 avg.) and a TD.
- ►at Seattle Seahawks (9/4): Inactive due to a fibula injury sustained at St. Louis (Aug. 16) during the preseason.
- ►vs. N.Y. Jets (9/14): Made his season debut, appearing on nine plays on special teams.
- ▶at Detroit Lions (9/21): Played 15 snaps on special teams.
- ▶at Chicago Bears (9/28): Played seven snaps on special teams.
- ►vs. Minnesota Vikings (10/2): Appeared on 23 plays on special teams and saw his first action from scrimmage on the season (seven offensive snaps).
- ▶at Miami Dolphins (10/12): Played 18 snaps on special teams.
- ▶vs. Carolina Panthers (10/19): Played 22 snaps on special teams and eight on offense, posting his first reception of the season with a 2-yard grab late in the third quarter...Added a tackle on special teams.
- ▶at New Orleans Saints (10/26): Appeared on 14 plays on special teams and three on offense.
- ▶vs. Chicago Bears (11/9): Saw time on special teams and limited action on offense, but caught the second TD pass of his career when he caught a 1-yard TD pass over the middle from QB Aaron Rodgers on fourth-and-goal on Green Bay's opening drive...Lined up on the right side and came across the middle to make the grab with CB Kyle Fuller covering

him

►vs. Philadelphia Eagles (11/16): Inactive due to a hip injury sustained in Week 10 vs. Chicago.

93 Josh Boyd, DT, 2nd Year, Mississippi State

- Appeared in nine games as a rookie in 2013, seeing increased playing time down the stretch as he was active for the final seven contests.
- Posted eight tackles (four solo) on the season, with an additional two tackles (one solo) in the NFC Wild Card game vs. San Francisco.
- **2014 Season:** Has played in nine games with one start, recording 22 tackles (11 solo), four QB hits and four pressures.
- ►at Seattle Seahawks (9/4): Posted an assisted tackle, a QB hit and a pressure.
- ►vs. N.Y. Jets (9/14): Played 25 snaps and registered four tackles (two solo).
- ►at Detroit Lions (9/21): Appeared on 22 plays and led the defensive line with a career-high six tackles (two solo) and a QB hit...Helped limit the Lions to an average of 3.0 yards per carry (115 yards on 38 attempts).
- ►at Chicago Bears (9/28): Registered two solo tackles on 24 defensive snaps...Sustained a knee injury in the first quarter but did return.
- ►vs. Minnesota Vikings (10/2): Inactive (knee), his first NFL game missed due to injury.
- ▶at Miami Dolphins (10/12): Played 22 snaps on defense and 10 on special teams, recording an assisted tackle, a QB hit and a pressure...Part of a line that helped limit Miami's running backs to just 63 yards on 20 carries (3.2 avg.).
- ▶vs. Carolina Panthers (10/19): Started his first NFL game, opening up at LDE in place of an injured Datone Jones (ankle)...Part of a line that helped limit Carolina's running backs to 67 yards rushing on 18 carries (3.7 avg.)...Posted an assisted tackle, a QB hit and a pressure.
- ▶at New Orleans Saints (10/26): Appeared on 30 snaps on defense. ▶vs. Chicago Bears (11/9): Played 33 snaps and registered four solo tackles and a pressure...Part of a line that limited the Bears to a season-low average of 2.3 yards per carry as they ran for just 55 yards on 24 attempts.
- ▶vs. Philadelphia Eagles (11/16): Appeared on 25 plays and registered three tackles (all solo), including a stop of RB Chris Polk for a 2-yard loss late in the fourth quarter...Helped limit the Eagles to an average of 3.5 yards per carry on 31 rushing attempts, Philadelphia's lowest average in five games this season with 30-plus attempts.

11 Jarrett Boykin, WR, 3rd Year, Virginia Tech

- Played in all 16 games with eight starts in 2013 and registered career highs in receptions (49), receiving yards (681) and receiving TDs (three).
- Ranked No. 2 on the team in all three receiving categories over the final 11 games in '13 with 48 catches for 638 yards (13.3 avg.) and three TDs.
- Signed by Green Bay on May 14, 2012, after participating in the team's rookie orientation camp on a tryout basis. Had signed with Jacksonville earlier in the month as a non-drafted free agent before being released on May 8.
- **2014 Season:** Has played in seven games with three starts (as the third WR) and has two catches for 17 yards (8.5 avg.)...Has added three tackles and a forced fumble on special teams.
- ►at Seattle Seahawks (9/4): Started as the Packers opened the game with three wideouts...Appeared on 49 offensive plays and seven on special teams.
- ►vs. N.Y. Jets (9/14): Started and played 34 snaps, hauling in one catch for 6 yards.
- ►at Detroit Lions (9/21): Started and appeared on 36 offensive plays, catching an 11-yard pass.
- ►at Chicago Bears (9/28): Missed his first NFL game due to injury as he was sidelined due to knee/groin injuries, sustaining the groin injury during the practice week.
- ►vs. Minnesota Vikings (10/2) at Miami Dolphins (10/12): Inactive (groin).
- ▶vs. Carolina Panthers (10/19): Returned to action after missing

three games with a groin injury, appearing on 12 offensive snaps and eight snaps on special teams.

▶at New Orleans Saints (10/26): Played eight snaps on offense.

▶vs. Chicago Bears (11/9): Appeared on 22 offensive snaps, but made an impact play on special teams...With Chicago punting early in the third quarter, came off the left end and made an inside move to get past S Danny McCray on his way to P Patrick O'Donnell...Jumped to block the punt, but instead kicked the ball out with his right foot as he was leaping through the air, a fumble that O'Donnell recovered at the Chicago 8 to give Green Bay possession...Added two tackles on special teams.

▶vs. Philadelphia Eagles (11/16): Played 13 snaps on offense and 18 on special teams, recording a tackle...Forced a fumble on special teams for the second straight week, forcing one by RB Chris Polk on a first-quarter kickoff return that was recovered by the Eagles.

54 Carl Bradford, LB, Rookie, Arizona State

- Earned first-team All-Pacific-12 honors at defensive end as a junior in 2013 after recording 61 tackles (45 solo), including 19 tackles for a loss, 8½ sacks, three forced fumbles, an interception that he returned for a TD and five passes defensed.
- Won the Curley Culp Outstanding Defensive Lineman Award at the Sun Devils' team banquet in 2013.
- Posted 40.5 tackles for a loss over his final two seasons at Arizona State (2012-13), which was tied for fourth in the country over that span.

2014 Season: Inactive for all nine games.

►at Seattle Seahawks (9/4) – vs. Chicago Bears (11/9): Inactive (healthy scratch).

75 Bryan Bulaga, T, 5th Year, Iowa

- Started 33 contests at right tackle in his first three seasons as a pro (2010-12).
- Was sidelined for the entire 2013 campaign after sustaining a seasonending knee injury in the team's annual Family Night scrimmage on Aug. 3.
- Opened the final 12 games of 2010 and the entire postseason at RT after taking over for injured veteran Mark Tauscher, the most regular-season starts at the time by a Packers rookie tackle since Tauscher's 14 in 2000.
- Named to the *Pro Football Weekly*/PFWA All-Rookie team in 2010.
- **2014 Season:** Has started nine of 10 games at RT, missing the Week 2 contest due to a knee injury.
- ▶at Seattle Seahawks (9/4): Started at RT, his first regular-season game action since Week 10 of 2012 (vs. Arizona)...Left the game early in the second quarter after spraining his knee, and did not return.
- ►vs. N.Y. Jets (9/14): Practiced on a limited basis during the week, but was inactive (knee).
- ▶at Detroit Lions (9/21): Returned to action after missing one game due to a knee injury...Started at RT and played all 53 offensive snaps.
- ▶at Chicago Bears (9/28): Appeared on all 52 snaps and helped protect QB Aaron Rodgers as he threw for 302 yards and four TDs on 22-of-28 passing for a 151.2 passer rating, the third-best single-game mark of Rodgers' career (min. 20 attempts) and the fifth-best rating in franchise history...Part of a line that allowed just one sack for 0 yards on the afternoon and helped the offense score on six of seven possessions.
- ▶vs. Minnesota Vikings (10/2): Appeared on all 54 offensive plays and helped the offense register 42 points and a season-high 156 rushing yards on 28 attempts (5.6 avg.), including RB Eddie Lacy's season-best 105 yards and two TDs on 13 carries (8.1 avg.)...Lacy's average of 8.1 yards per carry was a career high (min. 10 attempts) and was the best average by a Green Bay RB in a 100-yard game since Brandon Jackson rushed for 115 yards on 10 attempts (11.5 avg.) at Washington on Oct. 10, 2010.
- ▶at Miami Dolphins (10/12): Appeared on all 80 snaps and was part of a line that helped the Green Bay offense register a season-high 27 first downs, 369 total yards and a 37:12 time of possession, the best mark posted by the Packers since Week 8 last season at Minnesota (40:54).
- ▶vs. Carolina Panthers (10/19): Started and appeared on all 58

offensive snaps, helping the offense score TDs on four of its first five possessions as Green Bay got out to a 28-0 lead...Blocked for Rodgers as he completed 19 of 22 passes for 255 yards and three TDs, a career-high completion percentage of 86.4 and a passer rating of 154.5 that was the second best of his career (min. 20 attempts).

- ▶at New Orleans Saints (10/26): Played all 68 snaps and helped protect Rodgers on his way to 418 yards on 28-of-39 passing, the second-best yardage output of the QB's career and tied for the third-best total in franchise history...Helped Lacy (123) and WR Randall Cobb (126) become the first Green Bay RB/WR duo to both post 100 yards receiving in the same game since RB Eddie Lee Ivery (128) and WR Aundra Thompson (102) did so at Tampa Bay on Oct. 12, 1980.
- ▶vs. Chicago Bears (11/9): Started and played all 67 snaps, helping the offense rack up 55 points, which is tied for the third most in franchise history, and 451 total yards...Part of a line that didn't allow a sack and helped Rodgers throw for six TDs, which tied the single-game franchise record, with all of them coming in the first half as he tied Raiders QB Daryle Lamonica (1969) for the most in a first half in NFL history...Helped the offense score TDs on each of its first five possessions on the way to a 42-0 halftime lead, which tied the second-biggest halftime lead in league history.
- ▶vs. Philadelphia Eagles (11/16): Started and played all 68 snaps, one of only two offensive players (C Corey Linsley) to do so...Helped the offense register 475 total yards, its second-highest output of the season, and 53 points as the Packers posted back-to-back 50-point games for the first time in franchise history...Protected Rodgers as he was sacked just once and as he threw for 341 yards and three TDs with no INTs, his seventh game on the season with three-plus TDs/zero INTs (tied for second in NFL history behind only Tom Brady's eight in 2007).

42 Morgan Burnett, S, 5th Year, Georgia Tech

- Started each of the final 13 games in 2013, posting 106 tackles (77 solo), nine passes defensed and a career-high and team-leading three fumble recoveries, one of which he returned for his first career TD.
- Has started 54 games between the two safety positions since the start of 2011.
- In 2010, joined Tom Flynn (1984) and Nick Collins (2005) as the only Green Bay rookies to open the season as a starter at safety since the 1970 AFL-NFL merger.
- **2014 Season:** Has started nine of 10 games at SS, missing one due to injury, and leads the team with 74 tackles (61 solo)...Also has recorded a sack, two passes defensed and a forced fumble, and has added two tackles on special teams...Part of a secondary that has helped Green Bay rank No. 6 in opponent passer rating (80.2) this season.
- ▶at Seattle Seahawks (9/4): Appeared on all 70 defensive snaps and tied for the team lead with eight tackles (six solo).
- ▶vs. N.Y. Jets (9/14): One of two defensive players to play all 71 snaps (A.J. Hawk)...Led the team with 10 tackles (eight solo) and added a pass defensed and a tackle on special teams...Helped limit the Jets to 166 net passing yards.
- ►at Detroit Lions (9/21): Played all 75 defensive snaps and registered four tackles (three solo).
- ▶at Chicago Bears (9/28): Led the secondary with 14 tackles (12 solo), a tackle total that matched his career high (vs. New Orleans, Sept. 8, 2011)...Added a tackle on special teams.
- ▶vs. Minnesota Vikings (10/2): Posted a team-high 11 tackles (10 solo) and a forced fumble, his first since forcing one at Chicago on Dec. 16, 2012...With just over two minutes remaining in the first half, punched the ball out on a RB Matt Asiata run, a fumble that was recovered by CB Casey Hayward at the Green Bay 34.
- ▶at Miami Dolphins (10/12): One of two defensive players (Hawk) to play all 58 snaps, he registered five tackles (four solo), including a tackle for a loss...The TFL came on a fourth-and-goal from the 1 in the first quarter when he knifed through the line to stop RB Knowshon Moreno for a 2-yard loss...The stop came after Miami took over at the Green Bay 16

following a blocked punt.

- ►vs. Carolina Panthers (10/19): Registered seven tackles (six solo). Left in the fourth quarter with a calf injury and did not return.
- ▶at New Orleans Saints (10/26): Inactive due to a calf injury.
- ▶vs. Chicago Bears (11/9): Returned to action and registered six tackles (four solo), a sack and a pass defensed...Came off the left side on a fourth-and-10 late in the first half and brought QB Jay Cutler down for an 8-yard loss, eluding a block attempt by RB Matt Forte to get to Cutler... Marked his first sack since Oct. 28, 2012, vs. Jacksonville.
- ►vs. Philadelphia Eagles (11/16): Led the team with nine tackles (eight solo) and helped the defense limit the Eagles to an average of 3.5 yards per carry on 31 rushing attempts, with no gains of 15-plus yards.

24 Jarrett Bush, CB, 9th Year, Utah State

- Tallied a double-digit tackle total on special teams for seven consecutive seasons (2006-12), becoming the first Packer to accomplish that feat since the statistic began being recorded by the team in 1976.
- Played in all 16 games for five straight seasons (2008-12), and saw a streak of 92 consecutive games played (including playoffs) snapped when he suffered a hamstring injury in Week 2 last season.
- Has been voted by teammates as a playoff captain each of the last four postseasons, earning selection each time as one of the two representatives for the special teams units.
- **2014 Season:** Has played in all 10 games, seeing time on defense and special teams...Ranks second on the team with 10 special teams tackles, and has added seven tackles (six solo) and a pass defensed on defense.
- ▶at Seattle Seahawks (9/4): Saw 19 snaps on special teams, which was tied for the second most on the team...Recorded two tackles on special teams.
- ►vs. N.Y. Jets (9/14): Played a team-high 23 snaps on special teams and also five snaps as the dime back.
- ▶at Detroit Lions (9/21): Recorded a tackle on special teams, bringing down WR Jeremy Ross at the Detroit 17 on the opening kickoff of the game...Appeared on a team-high 19 plays on special teams.
- ▶at Chicago Bears (9/28): Posted two solo tackles on defense and a tackle on special teams, bringing down WR Rashad Ross down at the Chicago 14 on a fourth-quarter kickoff return.
- ►vs. Minnesota Vikings (10/2): Appeared on a team-high 25 snaps on special teams.
- ▶at Miami Dolphins (10/12): Played a team-high 21 snaps on special teams and also saw time as the third corner in the second half with Sam Shields (knee) and Tramon Williams (ankle) both sidelined with injuries... Registered two solo tackles on defense.
- ▶vs. Carolina Panthers (10/19): Appeared on a team-high 26 snaps on special teams and also saw some action on defense (12 snaps)...Led the team with a season-high three special teams tackles and added three tackles (two solo) and a pass defensed on defense.
- ►at New Orleans Saints (10/26): Played 22 snaps on special teams, tied with S Sean Richardson for the team lead, and appeared on one defensive play.
- ▶vs. Chicago Bears (11/9): Matched his season high with three tackles on special teams, tying Sean Richardson for the team lead.
- ▶vs. Philadelphia Eagles (11/16): Played 19 snaps on special teams.

21 Ha Ha Clinton-Dix, S, Rookie, Alabama

- Was a consensus All-America selection in 2013 as a junior, earning first-team recognition from *The Associated Press*, the Football Writers Association of America and *Sporting News*.
- Played in 38 games with 20 starts in his three seasons at Alabama and registered 100 tackles (58 solo), including four tackles for a loss, seven interceptions, a forced fumble and 17 passes defensed.
- Led the Southeastern Conference with a career-high five INTs as a sophomore in 2012.
- 2014 Season: Has played in all 10 games with four starts (three at FS, one at SS), and ranks No. 3 on the team with 59 tackles (45 solo)...Has

- added a sack, an interception, five passes defensed, two QB hits and three pressures...Also has posted a fumble recovery and three tackles on special teams...Part of a secondary that has helped Green Bay rank No. 6 in the NFL in opponent passer rating (80.2) this season.
- ▶at Seattle Seahawks (9/4): Saw 40 snaps on defense and 19 on special teams in his pro debut, and made an impact in both phases...Became the first Packer (since 1982) to register a sack and a fumble recovery in his NFL debut...Chased down QB Russell Wilson for a zero-yard sack on Seattle's opening drive...Later in the quarter, recovered a fumble at the Seattle 34 after Seahawks S Earl Thomas muffed the catch on a Tim Masthay punt, a turnover that helped set up FB John Kuhn's 2-yard TD run...Finished the game with six tackles (four solo) and a pass defensed.
- ▶vs. N.Y. Jets (9/14): Appeared on 56 snaps, seeing even more significant action in the second half after FS Micah Hyde departed with a knee injury in the third quarter...Registered a solo tackle and helped limit the Jets to 166 net passing yards...Added a tackle on punt coverage.
- ▶at Detroit Lions (9/21): Posted the first interception of his NFL career, picking off a Matthew Stafford pass late in the first quarter at the Green Bay 17...Picked off the deep pass down the left sideline intended for WR Corey Fuller, one that deflected off of Fuller and CB Davon House, and then returned it 9 yards to the Green Bay 26 with a 15-yard penalty tacked on for a low block by RB Joique Bell...The takeaway would result in seven points as the offense drove 59 yards in nine plays and capped off the drive with a 10-yard pass from QB Aaron Rodgers to TE Andrew Quarless...With the INT, he became the first Green Bay rookie defensive back to register an interception, a sack and a fumble recovery (since 1982) in his first three NFL games...Added two tackles (one solo) and an additional pass defensed.
- ▶at Chicago Bears (9/28): Played 58 snaps and registered six solo tackles and a pressure...Made a tackle of TE Martellus Bennett after an 8-yard reception at the Green Bay 1 on the final play of the first half as time expired.
- ►vs. Minnesota Vikings (10/2): Appeared on 68 defensive snaps and recorded six tackles (five solo), a QB hit and a pressure.
- ▶at Miami Dolphins (10/12): Played 37 snaps and led the team with a career-high nine tackles (eight solo), including a tackle for a loss...The TFL came early in the second quarter when RB Lamar Miller went up the middle and got knocked back by LB Nick Perry and LB/DE Mike Neal before Clinton-Dix came up and brought him down for a 9-yard loss...Also added a pressure and a pass defensed.
- ▶vs. Carolina Panthers (10/19): Started his first NFL game, opening up at FS...Was one of only two defensive players (LB A.J. Hawk) to play all 69 snaps...Led the team for the second straight game with nine tackles (eight solo), matching his career high...Added a tackle on special teams.
- ▶at New Orleans Saints (10/26): Started for the second straight week, opening at SS in place of an injured Morgan Burnett (calf)...Led the secondary with eight tackles (four solo).
- ▶vs. Chicago Bears (11/9): Got the start for the third straight week, opening at FS, and registered four tackles (two solo) and a pass defensed. ▶vs. Philadelphia Eagles (11/16): Started his fourth straight contest and finished second on the team with eight tackles (seven solo)...Added a stop on special teams.

18 Randall Cobb, WR, 4th Year, Kentucky

- Was limited to just six games in 2013 due to a knee injury. Through Week 6, led the team in receptions with 29 and ranked No. 2 in receiving yards with 378.
- Set a franchise single-season record with a league-high 2,342 combined net yards in 2012, topping the previous team mark of 2,250 yards by RB Ahman Green in 2003.
- With 954 receiving yards and 964 kickoff return yards in 2012, became the first player in NFL history to post 900-plus yards in each category in the same season.
- Ranked No. 2 in the NFL in kickoff return average (27.7) in 2011, setting a franchise rookie record with 941 kickoff return yards on the season.

2014 Season: Has started all 10 games and has 54 catches for 779 yards (14.4 avg.) and a team-leading and career-high 10 TDs...Leads all NFL wide receivers and ranks No. 2 in the league (Broncos TE Julius Thomas, 12) in TD catches...His 10 receiving TDs are the most by a Packer through 10 games since the 1970 AFL-NFL merger...Has caught at least one TD pass in eight of 10 games this season and has 12 TD grabs over his last 11 games...Five of his 10 TD catches have come on third down, which is tied with Chargers TE Antonio Gates and Bears WR Brandon Marshall for the league lead...Has eight TD grabs in the red zone, good for No. 2 in the league behind only Thomas (nine)...Has returned 10 punts for 102 yards (10.2 avg.).

▶at Seattle Seahawks (9/4): Finished with six receptions for 58 yards (9.7 avg), including a 3-yard TD grab in the fourth quarter...Handled puntreturn duties, but did not have any returns (two fair catches).

▶vs. N.Y. Jets (9/14): Caught two TD passes, his third straight regularseason game with a TD catch and his second two-TD game over that span...The first score came with six seconds remaining in the first half when he hauled in a 6-yard pass from Rodgers...The second, which came with just under six minutes remaining in the third quarter, was a 1-yard grab that put the Packers up 22-21...Caught a pass from Rodgers on the next play for the two-point conversion, Green Bay's first since Sept. 9, 2012, vs. San Francisco (Rodgers-Jordy Nelson pass).

►at Detroit Lions (9/21): Appeared on 44 plays and caught three passes for 29 yards (9.7 avg.)...Posted a season-long 22-yard punt return early in the first quarter.

▶at Chicago Bears (9/28): Played all 52 offensive snaps and caught seven passes for 113 yards (16.1 avg.) and two TDs, his third game with two TD catches in the last five contests...Had a game-long 46-yard grab down to the Chicago 2 in the fourth guarter... Made the catch over the middle at the Chicago 33 before evading CB Kyle Fuller with a fake and taking it down the sideline to the 2-yard line...Went over the 2,000-yard receiving mark for his career on the 46-yarder...Hauled in a 22-yard TD grab over CB Isaiah Frey in the end zone late in the first half to give Green Bay a 21-17 edge, a lead they would never relinguish...Also caught a 3-yard TD pass early in the fourth quarter, bringing his season total to five TD catches, the first Packer to catch five TD passes in the first four games of a season since Billy Howton and Gary Knafelc both did so in 1956...Joined Jordy Nelson as they became the first Green Bay players to both register 100 receiving yards and two TD catches in the same game since Carroll Dale and Boyd Dowler hit those marks vs. the St. Louis Cardinals on Dec. 21, 1969.

▶vs. Minnesota Vikings (10/2): Tied for the team lead with three receptions for 34 yards (11.3 avg.), highlighted by his 8-yard TD catch in the first quarter that started the Green Bay scoring...Lined up in the slot, made a move in the end zone to shed CB Captain Munnerlyn for the 8-yard scoring grab...The TD was his sixth of the season as he became the first Green Bay player since Howton (seven) in 1956 to post six or more receiving TDs in the first five games of a season.

▶at Miami Dolphins (10/12): Caught five passes for 58 yards (11.6 avg.), including a 5-yard TD catch late in the third quarter that put Green Bay up 17-10...Working against S Louis Delmas in the end zone on third down, cut to the right and then back to the left to free himself as Rodgers scrambled and found him for the score.

▶vs. Carolina Panthers (10/19): Led the team in both catches (six) and receiving yards (121)...The 121 yards receiving was the second-best total of his career, trailing only his 128-yard output vs. Washington (Sept. 15, 2013)...His average of 20.2 yards per catch was a career high in games with five or more receptions...Had a season-long 47-yard grab in the second quarter, lining up in the slot and running to the flat before moving back to find a hole in the Carolina defense...Caught the pass near midfield, made a nifty cutback move to evade CB Antoine Cason and LB Luke Kuechly, and cut across the field and down the sideline to the Carolina 17...Capped that drive off with a 3-yard TD catch from Rodgers, matching his single-season career high set in 2012 (eight)...With the eight TD grabs, has recorded the most by a Packer through the first seven games of the season since

Howton had nine in 1956...Marked his fourth consecutive game with a TD catch, matching his career high set in 2012...Also posted a season-long 24-yard punt return in the second quarter.

▶at New Orleans Saints (10/26): Led the team with 126 receiving yards on five grabs (25.2 avg.), highlighted by a career-long 70-yard TD reception on Green Bay's first possession of the game...On third-and-10 at the Green Bay 30, adjusted his route and headed up field as Rodgers scrambled, getting behind CB Keenan Lewis near the sideline and making the catch at the New Orleans 35...Outran Lewis and S Rafael Bush the rest of the way for his career-high ninth TD of the season, surpassing his previous season high (eight in 2012) in just the eighth game of the season...It marked his fifth consecutive game with a TD catch, the first Packer to do so since WR Greg Jennings in 2007...Finished the first quarter with 101 yards receiving on three receptions, the best receiving-yardage total by a Packer in a first quarter since WR Donald Driver registered 111 yards on three grabs (37.0 avg.) at Chicago on Oct. 7, 2002.

▶vs. Chicago Bears (11/9): Caught four passes for 72 yards (18.0 avg.), including a leaping left-handed 18-yard TD catch from Rodgers with CB Demontre Hurst covering him near the end of the first half that put Green Bay up 42-0 at the break...It marked his sixth consecutive game with a TD catch, which is tied for the third-longest streak in franchise history, and he became the first Green Bay player to accomplish the feat since WR Sterling Sharpe did so in six straight in 1994.

▶vs. Philadelphia Eagles (11/16): Posted career highs in both receptions (10) and receiving yards (129), eclipsing his previous highs of nine catches (three times) and 128 yards (vs. Washington, 9/15/13)...Nine of his 10 catches went for first downs, the most by a Packer since WR Javon Walker registered the same number vs. Jacksonville on Dec. 19, 2004... Had three receptions of 20-plus yards (22, 22, 20), with the first 22-yarder converting a third-and-9 in the first quarter...With Rodgers scrambling to the right, made a move to free himself from CB Bradley Fletcher and made a leaping grab near the sideline to pick up the first down...Finished with three receptions for 47 yards (15.7 avg.) on third down on the afternoon, with all three grabs picking up first downs.

2 Mason Crosby, K, 8th Year, Colorado

- Set an NFL record with 903 points in his first seven seasons (2007-13), topping the previous league record held by Indianapolis K Mike Vanderjagt (874, 1998-2004).
- With 985 career points, ranks No. 2 on the all-time franchise scoring list behind only K Ryan Longwell (1,054).
- Is one of only three players in NFL history to register three or more 140-point seasons (Stephen Gostkowski, David Akers).
- Has kicked the six longest field goals in franchise history (58-yarder in 2011, two 57-yarders in 2013, 56-yarders in 2010 and 2011, 55-yarder in 2014).
- Is tied for No. 4 in the NFL with eight field goals of 50-plus yards since 2013
- Set a franchise record with 23 consecutive field goals made (Week 13, 2010-Week 12, 2011), topping Chris Jacke's mark of 17 straight in 1993.
- **2014 Season:** Has converted 15 of 17 field-goal attempts and 37 of 38 extra points (one block) for 82 points on the season...Is tied for No. 8 in the league in scoring...Has connected on three of four attempts 50-plus yards (55, 53, 52)...Is tied for No. 6 in the league with the three FGs of 50-plus yards...Has recorded 32 touchbacks on 64 kickoffs (50.0 percent) and has made one tackle on special teams.
- ▶at Seattle Seahawks (9/4): Connected on his lone field-goal attempt of the evening, a 23-yarder in the second quarter, to bring his streak of consecutive regular-season field goals made to 15 (ties Chris Jacke, 1989-90, for the third-longest streak in franchise history)...Also marked his franchise-record 16th straight regular-season game with at least one field goal, surpassing Longwell's record of 15 (2004-05)...Added two touchbacks on four kickoffs.
- ▶vs. N.Y. Jets (9/14): Made all three of his field-goal attempts, bringing his streak of consecutive FGs made in the regular season to 18. the

second-longest streak in franchise history behind only his own streak of 23 straight from 2010-11...Drilled a 55-yard FG in the second quarter, the longest by a Green Bay player ever at Lambeau Field...It was his 20th FG of 50-plus yards, further extending his team record...Also extended his franchise record by making at least one FG in his 17th consecutive game.

- ▶at Detroit Lions (9/21): Saw his team-record streak of 17 consecutive games with a field goal come to an end as his only points came on a first-quarter extra point...Did not have any field-goal attempts for the first time since Week 1 of 2013...Registered one touchback on two kickoffs.
- ▶at Chicago Bears (9/28): Scored eight points, drilling a 53-yard field goal early in the third quarter and all five of his extra points...Saw his streak of consecutive field goal made come to an end at 19 straight, the second-longest streak in team history, when his 38-yard attempt in the fourth quarter was blocked by DE Willie Young...Posted a season-high five touchbacks on seven kickoffs.
- ▶vs. Minnesota Vikings (10/2): Did not have any field-goal attempts for the second time in three games, but connected on all six of his extra points...Registered two touchbacks on the evening.
- ▶at Miami Dolphins (10/12): Connected on both of his field-goal attempts, including a 30-yarder with 4:09 remaining to cut Miami's lead to 24-20...Recorded touchbacks on three of his six kickoffs...Posted his first tackle of the season on special teams, bringing down WR Jarvis Landry at the Green Bay 49 on Miami's first kickoff return.
- ▶vs. Carolina Panthers (10/19): Made his lone field-goal attempt of the afternoon, a 34-yarder late in the third quarter, and all five extra points...Matched his season high with five touchbacks on seven kickoffs.
- ▶at New Orleans Saints (10/26): Posted 11 points, connecting on all three of his field-goal attempts (31, 49, 27) and both extra points...Posted touchbacks on each of his four kickoffs.
- ►vs. Chicago Bears (11/9): Registered a season-high 13 points, connecting on both of his field-goal attempts and all seven of his extra points... Drilled a 52-yarder in the third quarter, his sixth consecutive make from 50 yards or more, the longest streak in franchise history.
- ►vs. Philadelphia Eagles (11/16): Posted 11 points, connecting on field goals from 27 and 33 yards out and five extra points (one blocked)... Recorded a season-high six touchbacks on 10 kickoffs.

76 Mike Daniels, DT, 3rd Year, Iowa

- Emerged as a force in his second season in 2013, tying for sixth in the NFL among DTs with 6.5 sacks, the most in a season by a Green Bay defensive lineman since DT B.J. Raji posted the same total in 2010.
- Appeared in 14 games as a rookie in 2012 and finished with 19 tackles (11 solo), two sacks, a team-high two fumble recoveries (one for a TD) and a pass defensed.
- **2014 Season:** Has started all 10 games and leads the defensive line with 45 tackles (29 solo)...Has posted 2.5 sacks, is tied for the team lead in QB pressures (12) and ranks No. 2 in QB hits (nine).
- ►at Seattle Seahawks (9/4): Started at RDE and registered a career-high eight tackles (five solo), which was tied for the team lead.
- ▶vs. N.Y. Jets (9/14): Started at DT and led the defensive line with six tackles (five solo) and a sack...Added a team-high three QB hits and two pressures...Brought down RB Chris Johnson for a 6-yard loss on a carry at the end of the first quarter...Posted a QB hit on Geno Smith as his pass intended for TE Zach Sudfeld came up short and was intercepted by CB Tramon Williams at the Green Bay 3 late in the first half, a turnover that led to seven points as the Packers cut the Jets' lead to 21-16 at the half... Registered his first sack of the season on New York's final drive as he beat LG Brian Winters with an inside move and brought Smith down for a 7-yard loss despite being held by Winters on the play.
- ▶at Detroit Lions (9/21): Started at RDE and registered five tackles (two solo) and a pressure...Appeared on 47 plays, helping limit the Lions to an average of 3.0 yards per carry (115 yards on 38 attempts).
- ►at Chicago Bears (9/28): Started at RDE and appeared on 38 snaps... Recorded three tackles (one solo) and a pressure.
- ▶vs. Minnesota Vikings (10/2): Registered four tackles (three solo),

- 1.5 sacks, four QB hits and four pressures...Pushed G Charlie Johnson aside and then fought off C John Sullivan on his 8-yard sack of QB Christian Ponder in the second quarter...Fought off a double-team by Sullivan and Johnson on his shared 10-yard sack of Ponder with DT Letroy Guion on the final play of the first half.
- ▶at Miami Dolphins (10/12): Recorded four tackles (two solo), a QB hit and a pressure...Part of a line that helped limit Miami's running backs to just 63 yards on 20 carries (3.2 avg.).
- ►vs. Carolina Panthers (10/19): Posted two tackles (one solo) and two pressures...Part of a line that limited Carolina's running backs to 67 yards on 18 carries (3.7 avg.).
- ►at New Orleans Saints (10/26): Matched his career high with eight tackles (all solo)...The eight solo tackles were a career high...Added a QB hit.
- ▶vs. Chicago Bears (11/9): Played 39 snaps, recording two assisted tackles and a pressure...Part of a line that limited the Bears to a season-low average of 2.3 yards per carry as they ran for just 55 yards on 24 attempts.
- ▶vs. Philadelphia Eagles (11/16): Appeared on 41 plays, the most among defensive linemen, and registered three tackles (two solo)... Helped limit the Eagles to an average of 3.5 yards per carry on 31 rushing attempts, Philadelphia's lowest average in five games this season with 30-plus attempts.

13 Kevin Dorsey, WR, 2nd Year, Maryland

- Was drafted by Green Bay with the second of three seventh-round picks in the 2013 NFL Draft (No. 224 overall).
- Spent the entire 2013 season on injured reserve due to a toe injury sustained during the preseason.
- Was on the Packers' practice squad for the first five games this season before being signed to the 53-man roster on Oct. 6.
- **2014 Season:** Played in three games, seeing time on offense and special teams...Registered two tackles on special teams and has one catch for 4 yards...Sustained a foot injury in practice on Nov. 6 and was placed on injured reserve on Nov. 8.
- ►at Miami Dolphins (10/12): Made his NFL debut, appearing on 16 plays on special teams.
- ▶vs. Carolina Panthers (10/19): Played 23 snaps on special teams and also saw the first action of his career on offense (nine snaps)...Caught his first career pass, hauling in a 4-yarder from QB Aaron Rodgers on the final play of the first quarter...Posted a career-high two special teams tackles
- ►at New Orleans Saints (10/26): Appeared on 14 plays on special teams and three on offense.

91 Jayrone Elliott, LB, Rookie, Toledo

- Led the NFL with five sacks in the preseason, highlighted by a three-sack effort at St. Louis (Aug. 16).
- Earned first-team All-Mid-American Conference honors as a senior in 2013 after recording 70 tackles (43 solo) and team highs in tackles for a loss (14), sacks (nine) and forced fumbles (five).
- **2014 Season:** Has played in seven games and has been inactive for three others...Has posted two solo tackles on defense and five tackles on special teams (No. 3 on the team).
- ►at Seattle Seahawks (9/4) vs. N.Y. Jets (9/14): Inactive (healthy scratch).
- ►at Detroit Lions (9/21): Made his NFL debut, appearing on 15 plays on special teams.
- ▶at Chicago Bears (9/28): Played on defense and special teams, seeing the first action of his career on defense...Appeared on 14 defensive snaps and posted a solo tackle...Registered a career-high two tackles on special teams.
- ►vs. Minnesota Vikings (10/2): Appeared on 23 plays on special teams.
- ►at Miami Dolphins (10/12): Played 17 snaps on special teams...Left the game briefly with an ankle injury, but did return.

- ►vs. Carolina Panthers (10/19): Appeared on 22 plays on special teams and registered a career-high two tackles.
- ►at New Orleans Saints (10/26): Played 14 snaps on special teams. ►vs. Chicago Bears (11/9): Appeared on four plays on defense, recording a solo tackle, and added a tackle on special teams.
- ►vs. Philadelphia Eagles (11/16): Inactive due to a hamstring injury sustained in Week 10 vs. Chicago.

10 Matt Flynn, QB, 7th Year, Louisiana State

- Played for the Packers and the Raiders in 2013, starting a career-high five games on the season, with four of those starts coming with Green Bay (Weeks 13-16).
- Led the Packers to a 37-36 win last season at Dallas in Week 15 after trailing 26-3 at the half, matching the largest comeback in franchise history (23 points vs. Los Angeles Rams, Sept. 12, 1982).
- Served as the No. 2 quarterback for Green Bay behind Aaron Rodgers from 2008-11.
- Threw for 480 yards and six TDs for Green Bay in the 2011 season finale vs. Detroit, franchise records at the time that were later matched by Rodgers.
- **2014 Season:** Has served as the No. 2 quarterback for all 10 games, seeing action in five contests...Has completed 7 of 15 passes for 60 yards with an interception.
- ►at Seattle Seahawks (9/4) at Chicago Bears (9/28): Dressed as the No. 2 QB, but did not play.
- ▶vs. Minnesota Vikings (10/2): Entered the game at QB on the Packers' first series in the fourth quarter and directed the offense on its final three possessions...Completed 3 of 5 passes for 22 yards with one interception.
- ►at Miami Dolphins (10/12): Dressed as the No. 2 QB, but did not play.
- ▶vs. Carolina Panthers (10/19): Took over at QB with just under 10 minutes remaining and the Packers leading 38-10...Had two passing attempts.
- ▶at New Orleans Saints (10/26): Entered the game with just over three minutes remaining and took the final four offensive snaps... Completed an 8-yard pass to WR Davante Adams.
- ►vs. Chicago Bears (11/9): Came on in relief of Rodgers midway through the third quarter (coach's decision) and completed 1 of 5 passes for 4 yards.
- ▶vs. Philadelphia Eagles (11/16): Entered the game in relief of Rodgers midway through the fourth quarter (coach's decision) with the Packers leading 53-20...Completed 2 of 2 passes for 26 yards, a 12-yard pass to WR Randall Cobb and a 14-yarder to RB James Starks.

72 Garth Gerhart, C, 1st Year, Arizona State

- Was on Green Bay's practice squad for the final 12 weeks of the regular season and the team's playoff game in 2013.
- Spent one week on the Packers' practice squad during the 2012 postseason after spending the entire regular season on the practice squad of the Cleveland Browns.
- Played in 39 games with 35 starts at Arizona State, opening games at center and both guard positions.
- **2014 Season:** Signed to the 53-man roster from the practice squad the day before the season opener at Seattle (9/4)...Has played in two games, dressed but did not play in three others and was inactive for five contests.
- ►at Seattle Seahawks (9/4) at Detroit Lions (9/21): Dressed but did not play.
- ►at Chicago Bears (9/28) at New Orleans Saints (10/26): Inactive (healthy scratch).
- ▶vs. Chicago Bears (11/9): Made his NFL debut, seeing time on both offense and special teams...Entered the game with just over 10 minutes remaining and played 14 snaps at left guard for Josh Sitton with the Packers leading 55-7.
- ▶vs. Philadelphia Eagles (11/16): Came in for Sitton midway

through the fourth quarter and played 12 snaps...Also appeared on 10 plays on special teams.

61 Brett Goode, LS, 7th Year, Arkansas

- One of only two Packers (K Mason Crosby) to appear in all 105 regularseason games since 2008.
- Has snapped for all six of the longest field goals in franchise history (all by Crosby).
- Has registered 12 tackles on special teams and a fumble recovery during his career.
- Was originally signed as injury replacement for rookie LS J.J. Jansen following the 2008 preseason finale.
- **2014 Season:** Has played in all 10 games, handling snapping duties for all punts and placements.
- ►at Seattle Seahawks (9/4): Handled snapping duties for all punts and placements.
- ▶vs. N.Y. Jets (9/14): Handled snapping duties, including for Crosby's 55-yard field goal in the second quarter, the longest ever by a Green Bay player at Lambeau Field...Helped P Tim Masthay post a career-best (min. four punts) net punting average of 46.5, also the third-best mark in team history (since 1976).
- ►at Detroit Lions (9/21): Helped Masthay register a 43.0-yard gross average and a 39.8-yard net average on his five punts, including two placed inside the 20.
- ▶at Chicago Bears (9/28): Snapped for Crosby's 53-yard FG in the third guarter and all five of his extra points.
- ▶vs. Minnesota Vikings (10/2): Snapped for Masthay as he set the franchise record (since 1976) for the most career punts inside the 20-yard line (108), surpassing Craig Hentrich (104) for the team mark... Helped Masthay place five of six punts inside the 20-yard line, which tied the single-game team record (Masthay, at N.Y. Jets, Oct. 31, 2010; David Beverly, vs. Chicago, Oct. 28, 1978).
- ▶at Miami Dolphins (10/12): Snapped for Crosby's two field goals (43, 30) and for Masthay's five punts (43.0-yard gross avg.).
- ▶vs. Carolina Panthers (10/19): Snapped for Masthay's five punts (55.2-yard gross, 44.0-yard net) and Crosby's 34-yard FG and five extra points.
- ►at New Orleans Saints (10/26): Snapped for Crosby's three FGs and two extra points.
- ►vs. Chicago Bears (11/9): Snapped for Crosby's two FGs and seven extra points, including his franchise-record sixth consective make from 50-plus (52 yards), as well as Masthay's three punts.
- ▶vs. Philadelphia Eagles (11/16): Snapped for Crosby's two made field goals (27 and 33) and five extra punts and Masthay's two punts.

39 Demetri Goodson, CB, Rookie, Baylor

- Earned honorable mention All-Big 12 recognition as a senior in 2013, appearing in 11 games with 10 starts and recording career highs in tackles (26), interceptions (three) and passes defensed (16).
- Played in just eight games during his first two seasons at Baylor (2011-12), sustaining season-ending injuries both of those years.
- Played basketball for three seasons (2008-11) at Gonzaga, starting 68 of 69 games in his final two years for the Zags.
- ${\bf 2014~Season:}$ Has played in one game and was inactive for the other eight contests.
- ▶at Seattle Seahawks (9/4): Inactive due to a concussion sustained in the preseason finale vs. Kansas City (Aug. 28).
- ►vs. N.Y. Jets (9/14): Returned to practice during the week, but was inactive (healthy scratch).
- ►at Detroit Lions (9/21) vs. Carolina Panthers (10/12): Inactive (healthy scratch).
- ▶at New Orleans Saints (10/26): Made his NFL debut, appearing on two plays on kickoff coverage.
- ►vs. Chicago Bears (11/9) vs. Philadelphia Eagles (11/16): Inactive (healthy scratch).

98 Letroy Guion, DT, 7th Year, Florida State

- Signed with Green Bay as a free agent in March 2014 after spending his first six seasons in the league with the Minnesota Vikings, where he appeared in 68 games with 31 starts.
- Started all 28 games he appeared in for the Vikings over the past two seasons (2012-13), recording 72 tackles (32 solo) and three sacks over that span.
- Was the only Viking to block a field goal in both 2011 and 2012 (49-yard attempt vs. Oakland, Nov. 20, 2011; 43-yard attempt vs. San Francisco, Sept. 23, 2012).
- **2014 Season:** Has started all 10 games and has registered 41 tackles (22 solo), 2.5 sacks, seven QB hits and eight pressures...Ranks second on the defensive line in tackles behind only DT Mike Daniels (45)...Ranks fourth on the defense in QB hits and fifth in pressures.
- ▶at Seattle Seahawks (9/4): Started at NT in his Green Bay debut, appearing on 36 plays, and recorded three tackles (one solo).
- ►vs. N.Y. Jets (9/14): Started at DT and registered five tackles (two solo), the second most on the defensive line.
- ▶at Detroit Lions (9/21): Started at NT and matched his season high with five tackles (three solo), including a tackle for a loss...Helped limit the Lions to an average of 3.0 yards per carry (115 yards on 38 attempts).
- ▶at Chicago Bears (9/28): Started at NT and appeared on 28 plays... Brought RB Matt Forte down for a 3-yard loss on a first-quarter run on a first-and-goal from the Green Bay 3...Finished with two solo tackles and a pressure.
- ▶vs. Minnesota Vikings (10/2): Started at NT and had his most productive game as a Packer, posting six tackles (four solo), 1.5 sacks, three QB hits and three pressures against his former team...Walked back G Vladimir Ducasse into QB Christian Ponder on his shared 10-yard sack of Ponder with DT Mike Daniels on the final play of the first half...Utilized a spin move on Ducasse to get to Ponder for a 6-yard sack in the fourth quarter.
- ▶at Miami Dolphins (10/12): Started at NT and led the line with a season-high seven tackles (four solo)...Added a QB hit and a pressure... Helped limit Miami's running backs to just 63 yards on 20 carries (3.2 avg.).
- ▶vs. Carolina Panthers (10/19): Started at NT and posted two tackles (one solo), a QB hit and two pressures...Part of a line that limited Carolina's running backs to 67 yards on 18 carries (3.7 avg.).
- ▶at New Orleans Saints (10/26): Started at NT and registered five tackles (four solo), a QB hit, a pressure, and a forced fumble...On a third-and-2 with just over a minute remaining in the game, forced a fumble on FB Erik Lorig's run, one that was recovered by CB Tramon Williams at the Green Bay 16...On the Saints' opening drive of the second half, fought off a block by C Tim Lelito to bring down FB Austin Johnson for a 1-yard loss on third-and-1...The defense would force a turnover on downs the next play when RB Mark Ingram was stopped for no gain.
- ▶vs. Chicago Bears (11/9): Played 21 snaps, recording an assisted tackle...Part of a line that limited the Bears to a season-low average of 2.3 yards per carry as they ran for just 55 yards on 24 attempts.
- ▶vs. Philadelphia Eagles (11/16): Appeared on 39 plays and led the defensive line with five tackles (three solo), a sack and a QB hit...On the sack, pushed aside RG Matt Tobin as he came up the middle to bring QB Mark Sanchez down for a 7-yard loss...Helped limit the Eagles to an average of 3.5 yards per carry on 31 rushing attempts, Philadelphia's lowest average in five games this season with 30-plus attempts.

26 DuJuan Harris, RB, 2nd Year, Troy

- Spent the 2013 season on injured reserve after reinjuring his knee in a preseason game vs. Seattle on Aug. 23.
- Played in the final four regular-season games and both playoff contests for Green Bay in 2012 after originally joining the team as a member of the practice squad on Oct. 24.
- In six games in 2012 (including playoffs), rushed for 257 yards and four TDs on 62 carries (4.1 avg.), with nine catches for 81 yards (9.0 avg.). Posted rushing TDs in both of Green Bay's playoff games that season,

- tying a team record for most consecutive playoff games with a rushing TD. **2014 Season:** Has played in all 10 games, returning 13 kickoffs for 273
- yards (21.0 avg.)...Also has carried 16 times for 64 yards (4.0 avg.) and has one reception for 11 yards...Has two tackles on special teams.
- ►at Seattle Seahawks (9/4): Returned two kickoffs for 40 yards (20.0 avg.) and had one carry for 7 yards.
- ▶vs. N.Y. Jets (9/14): Returned two kickoffs for 58 yards (29.0 avg.), highlighted by a career-long 41-yard return in the second quarter...Also had an 11-yard reception.
- ▶at Detroit Lions (9/21): Returned two kickoffs for 51 yards (25.5 avg.) and had a season-high three carries for 2 yards (0.7 avg.).
- ►at Chicago Bears (9/28): Had two kickoff returns for 47 yards (23.5 avg.).
- ►vs. Minnesota Vikings (10/2): Lined up as the returner on all three kickoffs, but did not have any returns (all touchbacks).
- ►at Miami Dolphins (10/12): Had one kickoff return on the afternoon, taking it back for 33 yards early in the fourth quarter.
- ►vs. Carolina Panthers (10/19): Had one kickoff return, a 9-yarder in the fourth quarter, and also carried twice for a loss of 1 yard (0.5 avg.).
- ►at New Orleans Saints (10/26): Had two carries for 4 yards (2.0 avg.)...Lined up as the returner for all of the kickoffs, but did not have any returns (all touchbacks).
- ▶vs. Chicago Bears (11/9): Led the team with 52 rushing yards on eight carries (6.5 avg.), with all of his attempts coming in the fourth quarter...The 52-yard output on the ground was the second-best total of his career, trailing only his 70-yard performance at Minnesota on Dec. 30, 2012...Added one kickoff return for 20 yards.
- ▶vs. Philadelphia Eagles (11/16): Returned three kickoffs for 42 yards (14.0 avg.) and made a tackle on special teams.

50 A.J. Hawk, LB, 9th Year, Ohio State

- Ranks No. 1 in franchise history (since 1975) with 1,097 tackles, having surpassed John Anderson (1,020 from 1978-89) for the team mark in the 2013 regular-season finale.
- Has posted 100-plus tackles in four consecutive seasons (2010-13) and in seven of his eight years in the NFL (2006-08, 2010-13).
- Has led the team in tackles five times during his career (2006, 2008, 2010, 2012-13), which ties LB Nick Barnett for the franchise record (since 1975)
- Has appeared in 136 of a possible 138 regular-season games in his eightplus seasons (2006-14), starting 133 of them.
- **2014 Season:** Has started all 10 games and ranks second on the team with 71 tackles (52 solo)...Has added four QB hits, six pressures and three passes defensed.
- ▶at Seattle Seahawks (9/4): Started at BLB and led the linebackers with seven tackles (five solo)...Added a QB hit and a pressure.
- ▶vs. N.Y. Jets (9/14): Started at MLB as the defense opened in a 4-3 alignment and tied for the lead among linebackers with nine tackles (four solo)...Added a QB hit and a pressure.
- ►at Detroit Lions (9/21): Started at BLB and posted six tackles (all solo).
- ►at Chicago Bears (9/28): Started at BLB and played all 78 defensive snaps...Led the team with a season-high 15 tackles (12 solo).
- ▶vs. Minnesota Vikings (10/2): Started at BLB and recorded eight tackles (six solo), a half-sack, two pressures and a pass defensed...Came up the middle and fought off G Charlie Johnson on his shared zero-yard sack of QB Christian Ponder with LB Julius Peppers early in the third quarter
- ▶at Miami Dolphins (10/12): One of only two defensive players to appear on all 58 snaps (S Morgan Burnett), he registered three tackles (two solo), a QB hit and a pressure.
- ►vs. Carolina Panthers (10/19): Appeared on all 69 defensive snaps, one of only two Packers (S Ha Ha Clinton-Dix) to do so...Led the linebackers with six tackles (five solo) and a pass defensed.
- ▶at New Orleans Saints (10/26): Started and appeared on 57 plays,

recording six tackles (four solo).

- ▶vs. Chicago Bears (11/9): One of two defensive players (Clinton-Dix) to appear on all 70 plays, he finished with five tackles (three solo) and a pass defensed...Helped limit the Bears to a season-low average of 2.3 vards per carry as they ran for just 55 vards on 24 attempts.
- ▶vs. Philadelphia Eagles (11/16): Was the only Green Bay defensive player to play all 78 snaps and led the linebackers with six tackles (five solo), a QB hit and a pressure...Helped limit the Eagles to an average of 3.5 yards per carry on 31 rushing attempts, Philadelphia's lowest average in five games this season with 30-plus attempts.

29 Casey Hayward, CB, 3rd Year, Vanderbilt

- Burst onto the scene in 2012, leading all NFL rookies with his team-high six INTs and finishing third in the voting for Defensive Rookie of the Year by *The Associated Press*.
- Became the first Green Bay CB ever to be named to the *Pro Football Weekly*/PFWA All-Rookie team (est. 1974) and was chosen as the league's Defensive Rookie of the Year by ProFootballFocus.com.
- Battled a nagging hamstring injury that limited him to just three games in 2013.
- **2014 Season:** Has played in all 10 games with one start, seeing time on defense and special teams...Has recorded 23 tackles (20 solo), two fumble recoveries, three interceptions and five passes defensed...Leads the team with three interceptions, highlighted by his 82-yard INT return for a TD vs. Chicago in Week 10...Ranks No. 2 on the team with two fumble recoveries, including a 49-yard return for a TD vs. Philadelphia in Week 11...Is tied for the team lead with Julius Peppers for total takeaways with five (three INTs, two fumble recoveries)...Ranks No. 3 in the NFL with 113 interception return yards, trailing only Browns S Tashaun Gipson (158) and Vikings S Harrison Smith (139)...Has added three tackles on special teams...Part of a secondary that has helped Green Bay rank No. 6 in the NFL in opponent passer rating (80.2) this season.
- ►at Seattle Seahawks (9/4): Registered two solo tackles on defense. ►vs. N.Y. Jets (9/14): Played 11 snaps on special teams.
- ▶at Detroit Lions (9/21): Appeared on 17 defensive snaps, seeing increased time in the second half as the nickel back with CB Davon House sidelined (cramps), and made a solo tackle...Came from the slot to bring down RB Joique Bell for a 1-yard loss on a run near the end of the third quarter.
- ►at Chicago Bears (9/28): Played 26 defensive snaps and recorded a season-best three tackles (all solo).
- ▶vs. Minnesota Vikings (10/2): Appeared on a season-high 37 defensive snaps and matched his season high with three tackles (one solo)... Recorded the first fumble recovery of his career when he scooped up RB Matt Asiata's fumble at the Green Bay 34 (forced by S Morgan Burnett) in the second quarter...Added a season-high two passes defensed and a season-best two tackles on special teams.
- ▶at Miami Dolphins (10/12): Played 34 snaps and registered two solo tackles, an interception and a pass defensed...The interception came on a third down early in the second quarter when he was lined up in the slot, dropped into coverage and then came over to pick off QB Ryan Tannehill's pass intended for WR Mike Wallace at the Miami 46...Returned the pick 10 yards to the Miami 36 to help set up K Mason Crosby's 43-yard FG.
- ▶vs. Carolina Panthers (10/19): Posted an INT for the second straight game, picking off QB Cam Newton's pass intended for TE Greg Olsen that was overthrown late in the third quarter...Picked off the pass at the Green Bay 30 and returned it 21 yards to the Carolina 49, taking it down the right sideline before cutting it back and fighting off a tackle attempt by Olsen...It marked only the second time in his career (2012, three straight, Weeks 5-7) that he posted an INT in back-to-back games...Finished with three tackles (two solo).
- ►at New Orleans Saints (10/26): Started his first game of the season, opening as the third CB in Green Bay's nickel defense...Posted five tackles (all solo)
- ▶vs. Chicago Bears (11/9): Posted his third interception of the season

when he picked off QB Jay Cutler with just under 11 minutes remaining in the fourth quarter...Cutler's pass deflected off the helmet of G Kyle Long and over the head of RB Matt Forte, with Hayward coming in to intercept the pass and take it 82 yards down the sideline for a TD, the longest INT return by a Packer since S Aaron Rouse's 99-yarder for a TD vs. Indianapolis on Oct. 19. 2008...Added two solo tackles on defense and a stop on special teams.

▶vs. Philadelphia Eagles (11/16): Scored a TD for the second straight week, becoming the first Green Bay defensive player to do so since LB Keith McKenzie did so in 1999 (Weeks 13-14)...Early in the fourth quarter, scooped up a fumble after C Jason Kelce's snap went over the head of QB Mark Sanchez...Picked up the ball at the Philadelphia 49 and jogged in the rest of the way down the middle of the field for the TD... Added two solo tackles on defense and put a block on LB Casey Matthews to help clear a lane for DB Micah Hyde on his 75-yard punt return for a TD in the second quarter.

31 Davon House, CB, 4th Year, New Mexico State

- Appeared in all 16 games in 2013 and posted career highs in every statistical category, posting personal bests in tackles (32) and solo tackles (26).
- Recorded his first career INT and tied previous career highs with 13 passes defensed and a sack.
- Also emerged as a more consistent contributor on special teams in 2013, leading the club with a career-high 12 tackles on the coverage units.
- **2014 Season:** Has played in all 10 games with four starts, seeing time on defense and special teams...Has recorded 23 tackles (17 solo), an interception, a forced fumble and nine passes defensed...Is tied for second on the team in passes defensed...Has added three tackles on special teams... Part of a secondary that has helped Green Bay rank No. 6 in the NFL in opponent passer rating (80.2) this season.
- ▶at Seattle Seahawks (9/4): Played 18 snaps on special teams... Charged down the field to cover a Tim Masthay punt in the first quarter and was blocked into the returner, S Earl Thomas, as Thomas muffed the catch and S Ha Ha Clinton-Dix recovered the fumble at the Seattle 34.
- ▶vs. N.Y. Jets (9/14): Saw significant action on defense as the third CB, appearing on 30 snaps, and registered three tackles (two solo) and two passes defensed...With the Packers leading 24-21 in the third quarter, broke up a Geno Smith pass intended for WR Jeremy Kerley on third-and-6 at the Green Bay 34, forcing the Jets to settle for a field goal.
- ▶at Detroit Lions (9/21): Registered his first interception of the season and the second of his career when he picked off QB Matthew Stafford early in the second quarter...Ran with WR Calvin Johnson down the right sideline and extended to make a diving grab of Stafford's pass near the goal line as his momentum carried him into the end zone...The play was originally ruled a touchback before it was overturned on replay review and House was ruled down at the Green Bay 1...Added three solo tackles on defense and a season-high two tackles on special teams...Left the game in the third quarter due to cramping but later returned.
- ►at Chicago Bears (9/28): Got the start as the defense opened up in its nickel package...Posted his first career forced fumble when he punched the ball loose from WR Alshon Jeffery on an end-around in the third quarter, but the ball went out of bounds at the Chicago 32...Added a solo tackle.
- ▶vs. Minnesota Vikings (10/2): Played 25 snaps on defense and posted two tackles (one solo)...Added a tackle on special teams.
- ▶at Miami Dolphins (10/12): Started as the third CB as the defense opened up in nickel, appearing on a season-high 49 defensive snaps... Recorded two solo tackles, a pass defensed and a QB hit.
- ▶vs. Carolina Panthers (10/19): Started at RCB in place of an injured Sam Shields (knee)...Appeared on 50 plays, departing in the fourth quarter with an injured finger...Posted two tackles (one solo) and a pass defensed.
- ▶at New Orleans Saints (10/26): Started at RCB for the second straight week in place of an injured Shields...Recorded five tackles (all solo) and a team-high two passes defensed.
- ▶vs. Chicago Bears (11/9): Played 21 snaps, tying for the team lead with two passes defensed and adding three tackles (two solo).

▶vs. Philadelphia Eagles (11/16): Appeared on 24 plays, recording two tackles (one solo)...Also saw 14 snaps on special teams.

33 Micah Hyde, DB, 2nd Year, Iowa

- Appeared in all 16 games with three starts as a rookie in 2013 and posted 54 tackles (38 solo), four passes defensed, a sack and a forced fumble.
- Led all of the club's rookies in tackles, solo tackles, passes defensed and forced fumbles.
- Posted a 12.3-yard punt return average in 2013 (No. 5 in the NFL), and a 93-yard TD return at Minnesota in Week 8 that is tied for the fourth-longest in team history.
- Is tied for No. 3 in franchise history with two punt returns for TDs.
- **2014 Season:** Has played in all 10 games with nine starts (seven at FS, two at nickel CB) and has registered 43 tackles (35 solo) and nine passes defensed...Is tied for second on the team in passes defensed...Has returned four kickoffs for 96 yards (24.0 avg.) and six punts for 124 yards (20.7 avg.) and a TD...Has recorded two tackles on special teams...Part of a secondary that has helped Green Bay rank No. 6 in the NFL in opponent passer rating (80.2) this season.
- ▶at Seattle Seahawks (9/4): Started at FS, his first pro start at safety, and posted four tackles (two solo).
- ►vs. N.Y. Jets (9/14): Started for the second straight game, but departed in the third quarter due to a knee injury sustained on his punt return... Recorded three solo tackles on defense and had an 8-yard punt return.
- ▶at Detroit Lions (9/21): Started at FS and led the safeties with six tackles (five solo)...Added a pass defensed.
- ▶at Chicago Bears (9/28): Started and appeared on 34 defensive snaps, registering four tackles (all solo) and a career-high two passes defensed...Returned two kickoffs for 47 yards (23.5 avg.).
- ►vs. Minnesota Vikings (10/2): Started and appeared on 42 plays, recording four tackles (three solo) and a pass defensed...Added a tackle on special teams.
- ▶at Miami Dolphins (10/12): Started and played 34 snaps, racking up six tackles (all solo)...Also returned two punts for 41 yards (20.5 avg.), including a 24-yarder in the second quarter and a 17-yard return late in the fourth quarter to the Packers' 40 that helped set up Green Bay' game-winning TD drive...On the 24-yard return, his longest of the season, appeared to be bottled up at the Green Bay 22 before ducking through a couple of Miami defenders on his way to the 40-yard line...Added a tackle on special teams, bringing down WR Jarvis Landry on a second-quarter kickoff return.
- ►vs. Carolina Panthers (10/19): Didn't start for the first time on the season, but appeared on 45 defensive snaps...Finished with five tackles (three solo)...With CB Sam Shields (knee) sidelined, saw more work in the slot.
- ▶at New Orleans Saints (10/26): Started at FS and was the only defensive player to appear on all 68 snaps...Finished with six tackles (five solo) and a pass defensed...Fought off a block by WR Marques Colston to get to RB Mark Ingram as he led a swarm of defenders that stopped him for no gain on fourth-and-1 at the Green Bay 43 on the Saints' opening drive of the second half.
- ▶vs. Chicago Bears (11/9): Posted the first interception of his career, undercutting TE Martellus Bennett to pick off QB Jay Cutler's pass at the Chicago 32 in the first quarter, one that was tipped at the line by LB Julius Peppers...Started as the nickel CB and finished with a solo tackle and two passes defensed.
- ▶vs. Philadelphia Eagles (11/16): Posted a punt return for a TD for the second straight season, moving him into a tie for No. 3 in franchise history for the most punt return TDs with two...Fielded P Donnie Jones' at the Green Bay 25 late in the first quarter, made WR Josh Huff miss when he caught it, and then took it up the middle of the field and down the right sideline for the score, outrunning Jones on his way to the end zone... Joined Falcons WR Devin Hester as the only NFL players to register a punt return TD each of the last two seasons...Started for the second straight week at nickel CB and registered four tackles (three solo) and two passes

defensed.

83 Jeff Janis, WR, Rookie, Saginaw Valley State

- Finished his career at Saginaw Valley State as the school's all-time leader in receptions (241), receiving yards (4,274) and receiving TDs (46).
- Was twice named the Great Lakes Intercollegiate Athletic Conference's Offensive Back of the Year, earning the award as a junior and senior.
- As a senior in 2013, caught 83 passes for 1,572 yards (18.9 avg.) and 14 TDs, including a career-high eight 100-yard receiving games.
- **2014 Season:** Has played in three games and was inactive for the other seven contests...Has caught two passes for 16 yards (8.0 avg.).
- ►at Seattle Seahawks (9/4) at Detroit Lions (9/21): Inactive (healthy scratch).
- ►at Chicago Bears (9/28): Made his NFL debut, seeing time on one offensive play and five special teams plays.
- ▶vs. Minnesota Vikings (10/2): Registered the first receptions of his career, finishing with two catches for 16 yards (8.0 avg.)...His first career reception came on a third-and-5 from the Green Bay 25 when he hauled in a 9-yard pass from QB Matt Flynn on a slant with CB Xavier Rhodes covering him.
- ►at Miami Dolphins (10/12): Saw limited action, appearing on three offensive plays and four snaps on special teams.
- ▶vs. Carolina Panthers (10/19) vs. Philadelphia Eagles (11/16): Inactive (healthy scratch).

59 Brad Jones, LB, 6th Year, Colorado

- Started 22 games over the past two seasons (2012-13) at ILB after making the transition from OLB prior to the start of the 2012 campaign.
- In 2013, entered the season as a starter for the first time since 2010 and opened a career-high 12 games at "Mack" LB.
- Finished the season third on the team with 98 tackles (73 solo), three sacks, two passes defensed, a forced fumble and the first fumble recovery of his career.
- **2014 Season:** Has played in seven games with one start and has recorded seven tackles (five solo), a QB hit, two pressures and a pass defensed... Ranks No. 3 on the team with seven tackles on special teams.
- ►at Seattle Seahawks (9/4): Started at MLB and registered six tackles (four solo).
- ►vs. N.Y. Jets (9/14): Did not practice during the week and was inactive due to a quadriceps injury.
- ►at Detroit Lions (9/21): Inactive for the second straight game due to the quadriceps injury.
- ►at Chicago Bears (9/28): Inactive for the third straight contest (quadriceps).
- ▶vs. Minnesota Vikings (10/2): Returned to action after being sidelined for three games and posted a tackle on special teams...Saw limited action on defense, appearing on seven snaps.
- ▶at Miami Dolphins (10/12): Saw significant action at MLB with Jamari Lattimore (neck) sidelined for part of the second quarter and the entire second half...Appearing on 34 plays, he registered a solo tackle, a QB hit, two pressures and a pass defensed.
- ►vs. Carolina Panthers (10/19): Played 22 snaps on special teams. ►at New Orleans Saints (10/26): Appeared on 14 plays on special teams.
- ►vs. Chicago Bears (11/9): Appeared on 23 plays on special teams, recording a season-high two tackles.
- ▶vs. Philadelphia Eagles (11/16): Played 24 snaps on special teams, tied for the team high, and paced the club with a career-high four tackles, including a stop of RB Darren Sproles after just a 6-yard return on a third-quarter punt.

95 Datone Jones, DE, 2nd Year, UCLA

- One of four Packers rookies to appear in all 16 games as a rookie in 2013, ioining T David Bakhtiari. S Chris Banio and CB Micah Hyde.
- Finished with 19 tackles (10 solo), 3.5 sacks and a fumble recovery. Also blocked an extra-point attempt on special teams.
- His sack total led all Packers rookies and he was one of only two Green Bay rookies to recover a fumble.
- **2014 Season:** Has played in seven games, starting three of them, and has posted 18 tackles (11 solo), a sack, five QB hits and seven pressures... Was inactive for three games due to an ankle injury.
- ►at Seattle Seahawks (9/4): Opened at LDE, his first career NFL start, and recorded a career-high five tackles (four solo).
- ►vs. N.Y. Jets (9/14): Played 25 snaps on defense and registered three tackles (two solo), a QB hit and a pressure.
- ►at Detroit Lions (9/21): Started at LDE and recorded two tackles (one solo), a QB hit and a pressure...Helped limit the Lions to an average of 3.0 yards per carry (115 yards on 38 attempts).
- ▶at Chicago Bears (9/28): Appeared on 32 defensive plays and posted two tackles (one solo) and a sack, bringing QB Jay Cutler down for a 4-yard loss on a third-and-1 in the fourth quarter...Came up the middle and beat C Brian de la Puente for the sack...Added a QB hit and a pressure.
- ►vs. Minnesota Vikings (10/2): Started at LDE, but was limited to 17 snaps due to an ankle injury sustained in the second quarter that ended his night...Posted two solo tackles, a QB hit and two pressures.
- ►at Miami Dolphins (10/12): Inactive due to the ankle injury, his first game missed as a pro.
- ▶vs. Carolina Panthers (10/19): Inactive (ankle).
- ▶at New Orleans Saints (10/26): Inactive (ankle).
- ▶vs. Chicago Bears (11/9): Returned to action following the bye week and played 14 snaps on defense...Posted a solo tackle and was part of a line that limited the Bears to a season-low average of 2.3 yards per carry as they ran for just 55 yards on 24 attempts.
- ▶vs. Philadelphia Eagles (11/16): Played 27 snaps and registered three tackles (two solo), a QB hit and two pressures (tied for the team lead)...Helped limit the Eagles to an average of 3.5 yards per carry on 31 rushing attempts, Philadelphia's lowest average in five games this season with 30-plus attempts.

30 John Kuhn, FB, 9th Year, Shippensburg

- Has played in 117 games with the Packers since 2007, the most by an offensive player on the team over that span.
- Selected to the Pro Bowl in 2011, he became the first Green Bay fullback to be honored since William Henderson in 2004.
- Also earned second-team All-Pro recognition from The Associated Press in '11.
- Has played in 117 of 122 games (128 of 133 including playoffs) during his seven-plus seasons in Green Bay.
- Has scored a touchdown each of the last five postseasons (2009-13), the only player in the NFL to accomplish the feat over that span.
- **2014 Season:** Has played in all 10 games, rushing 16 times for 53 yards (3.3 avg.) and a TD...Also has two receptions for 8 yards (4.0 avg.)...Has recorded a tackle on special teams.
- ►at Seattle Seahawks (9/4): Saw eight plays on offense and eight on special teams, scoring on a 2-yard run up the middle late in the first quarter to put the Packers up 7-3.
- ▶vs. N.Y. Jets (9/14): Had a 3-yard carry, a 5-yard reception and added a tackle on punt coverage.
- ►at Detroit Lions (9/21): Saw limited action on offense and special teams.
- ▶at Chicago Bears (9/28): Saw limited time on offense and special
- ►vs. Minnesota Vikings (10/2): Had two carries for 6 yards (3.0 avg.) and added a 3-yard reception.
- ▶at Miami Dolphins (10/12): Appeared on 11 offensive plays and carried the ball four times for 15 yards (3.8 avg.), his highest attempt total

- since he had four vs. Minnesota on Dec. 2, 2012...Also played nine snaps on special teams.
- ►vs. Carolina Panthers (10/19): Rushed for 4 yards on two carries (2.0 avg.).
- ►at New Orleans Saints (10/26): Played eight snaps on special teams and two on offense.
- ►vs. Chicago Bears (11/9): Posted a season-high 20 rushing yards on five attempts (4.0 avg.), his best yardage output since a 46-yard effort vs. Oakland on Dec. 11, 2011.
- ►vs. Philadelphia Eagles (11/16): Played 11 snaps on offense and six on special teams, rushing once for 3 yards.

27 Eddie Lacy, RB, 2nd Year, Alabama

- Set franchise rookie records in 2013 for rushing yards (1,178), rushing TDs (11) and rushing attempts (284), and tied the team rookie mark for 100-yard rushing games (four).
- Was named the NFL Offensive Rookie of the Year by *The Associated Press*, joining RB John Brockington (1971) as the only Packers to win the award since its inception in 1957.
- Was selected to the Pro Bowl as an injury replacement for Vikings RB Adrian Peterson, the first Green Bay rookie RB to be named to the all-star game since Brockington in '71.
- Led all NFL rookies in rushing yards in 2013 and finished No. 8 in the league among all players.
- **2014 Season:** Has started all 10 games and leads the team with 547 yards (4.2 avg.) and five TDs on 129 carries...Also has 27 receptions for 322 yards (11.9 avg.) and two TDs.
- ►at Seattle Seahawks (9/4): Started in the season opener for the second straight year and rushed for 34 yards on 12 carries (2.8 avg.)...Added three receptions for 11 yards (3.7 avg.)...Left the game early in the fourth quarter due to a concussion.
- ►vs. N.Y. Jets (9/14): Was back in the starting lineup after sustaining a concussion in Week 1, and paced the team with 43 rushing yards on 13 carries (3.3 avg.)...Added two receptions for 18 yards (9.0 avg.).
- ▶at Detroit Lions (9/21): Rushed for 36 yards on 11 carries (3.3 avg.), highlighted by a 17-yarder up the middle in the fourth quarter...Added a 9-yard reception.
- ▶at Chicago Bears (9/28): Picked up 48 yards on 17 carries (2.8 avg.) and scored his first TD of the season, opening up the scoring for Green Bay with a 2-yard plunge in the first quarter...Played 50 of 52 offensive snaps and added an 11-yard reception.
- ▶vs. Minnesota Vikings (10/2): Rushed for a season-best 105 yards and two TDs on 13 carries (8.1 avg.), matching his career high with the two rushing TDs (Week 16 in 2013 vs. Pittsburgh)...His average of 8.1 yards per carry was a career high (min. 10 attempts) and was the best average by a Green Bay RB in a 100-vard game since Brandon Jackson rushed for 115 yards on 10 attempts (11.5 avg.) at Washington on Oct. 10, 2010...His first TD run, an 11-yarder early in the third quarter, came when he took the ball to the left, bounced off DE Everson Griffen and then eluded DE Brian Robison before cutting it back across the field and into the end zone...Capped off Green Bay's next possession with a 10-yard TD run, lowering his shoulder to run through a tackle attempt by S Robert Blanton as the safety's helmet popped off at the 1-yard line...Posted a season-long 28-yard run in the first quarter, running through a lane between T David Bakhtiari and G Josh Sitton on the left side...Delivered a punishing blow to Blanton as he ran over him at the Minnesota 25 before going 11 more yards to the Vikings' 14...Rushed for a season-high five first downs.
- ►at Miami Dolphins (10/12): Rushed for 40 yards on 14 carries (2.9 avg.), picking up three first downs on the afternoon.
- ▶vs. Carolina Panthers (10/19): Led the team with 63 rushing yards on 12 carries (5.3 avg.), including a 5-yard TD run in the first quarter that gave Green Bay a 14-0 lead...Out of the shotgun, took a handoff from Rodgers and bounced it out to the right side before going untouched into the end zone...Matched his season high by rushing for five first downs.
- ▶at New Orleans Saints (10/26): Posted career highs in receptions

(eight) and receiving yards (123), becoming the first Green Bay RB to register a 100-yard receiving game since Edgar Bennett (101) did so vs. Atlanta on Dec. 18, 1994...His 123 receiving yards were also the second most by a Green Bay RB since the 1970 AFL-NFL merger, trailing only Eddie Lee Ivery's 128-yard output at Tampa Bav on Oct. 12, 1980...His eight receptions were the most by a Packers RB since Ahman Green had eight at Detroit on Sept. 24, 2006...On Green Bay's second series, posted a career-long 67-yard catch on a screen pass from Rodgers, avoiding a tackle attempt from Saints LB Curtis Lofton at the New Orleans 45 and then fighting off a tackle attempt by S Rafael Bush at the end of the play to pick up extra vardage all the way down to the New Orleans 3...The 67-vard grab was the longest reception by a Green Bay RB since Ryan Grant's 80-yard TD grab vs. Detroit on Jan. 1, 2012...Also led the team with 59 yards rushing on 13 attempts (4.5 avg.), giving him a career-best 182 yards from scrimmage on the evening, the most by a Green Bay RB since Najeh Davenport racked up 186 vs. St. Louis on Nov. 29, 2004...Marked his first career 50-vard rushing/50-vard receiving game.

▶vs. Chicago Bears (11/9): Posted his second consecutive 50-yard rushing/50-yard receiving day, picking up 50 yards on 14 carries (3.6 avg.) and 68 receiving yards and a TD on three catches (22.7 avg.)...Scored on a 56-yard screen pass in the second quarter to put Green Bay up 35-0, becoming the first RB in franchise hstory to register a 55-yard reception in back-to-back games...Caught the pass near the Green Bay 42 and took it down the right sideline before cutting across the field near the Chicago 40 and down the left sideline to the end zone.

▶vs. Philadelphia Eagles (11/16): Led the team with 69 yards and a TD on just 10 carries (6.9 avg.)...His average of 6.9 yards per carry was the second highest of his career in a game with 10-plus carries...Had a season-long 37-yard run late in the third quarter, breaking a tackle attempt by LB Mychal Kendricks and S Malcolm Jenkins at the Green Bay 37, spinning out of it and running down the left sideline before being pushed out at the Philadelphia 32...Added three receptions for 45 yards, highlighted by a 32-yard TD grab early in the fourth quarter...On the play, dropped into the flat to catch a dump-off pass from Rodgers at the Green Bay 27 and then spun out of a tackle attempt by DE Vinny Curry at the Philadelphia 10... Ran through tackle attempts by Jenkins and CB Nolan Carroll II near the goal line, getting a push from TE Andrew Quarless at the 1-yard line as he plunged into the end zone.

70 T.J. Lang, G, 6th Year, Eastern Michigan

- Has started 57 games since 2011, which is tied for No. 1 on the team over that span (CB Tramon Williams).
- In his first three seasons as a starter (2011-13), helped the Packers rank No. 3 in the NFL in scoring (29.4 ppg), No. 6 in total offense (388.2 ypg) and No. 4 in passing offense (275.9 ypg) over that span.
- Has started 60 games as a pro, opening contests at four different positions (27 at LG, 26 at RG, five at RT, two at LT).
- Saw the first action of his career at center in 2013 and has now played all five positions in a game during his NFL career.

2014 Season: Has started all 10 games at RG.

- ▶at Seattle Seahawks (9/4): Started at RG and played all 62 snaps. ▶vs. N.Y. Jets (9/14): Played all 71 snaps and protected QB Aaron Rodgers as he threw for 346 yards, the most registered by a QB against
- the Jets since Saints QB Drew Brees threw for 382 last season in Week 9. ***** at Detroit Lions (9/21):** Started at RG and appeared on all 53 offensive snaps.
- ▶at Chicago Bears (9/28): Appeared on all 52 snaps and helped protect Rodgers as he threw for 302 yards and four TDs on 22-of-28 passing for a 151.2 passer rating, the third-best single-game mark of Rodgers' career (min. 20 attempts) and the fifth-best rating in franchise history... Part of a line that allowed just one sack for 0 yards on the afternoon and helped the offense score on six of seven possessions.
- ▶vs. Minnesota Vikings (10/2): Helped the offense rack up 42 points and a season-high 156 rushing yards on 28 attempts (5.6 avg.), including RB Eddie Lacv's season-best 105 yards and two TDs on 13 carries (8.1

- avg.)...Lacy's average of 8.1 yards per carry was a career high (min. 10 attempts) and was the best average by a Green Bay RB in a 100-yard game since Brandon Jackson rushed for 115 yards on 10 attempts (11.5 avg.) at Washington on Oct. 10, 2010...Cleared out DT Sharrif Floyd on Lacy's 17-yard run in the first guarter...Appeared on all 54 offensive snaps.
- ▶at Miami Dolphins (10/12): Appeared on all 80 snaps and was part of a line that helped the Green Bay offense rack up a season-high 27 first downs, 369 total yards and a 37:12 time of possession, the best mark by the Packers since Week 8 last season at Minnesota (40:54)...On Green Bay's game-winning TD drive, fell on a Rodgers fumble after the QB was sacked by DEs Cameron Wake and Olivier Vernon on third down, a critical play that kept the drive alive as Rodgers connected with WR Jordy Nelson on the next play for an 18-yard gain on fourth-and-10.
- ▶vs. Carolina Panthers (10/19): Started and played all 58 snaps, helping the offense score TDs on four of its first five possessions as Green Bay got out to a 28-0 lead...Blocked for Rodgers as he completed 19 of 22 passes for 255 yards and three TDs, a career-high completion percentage of 86.4 and a passer rating of 154.5 that was the second best of his career (min. 20 attempts).
- ►at New Orleans Saints (10/26): Started his 24th consecutive game at RG, but sustained an ankle injury on the extra point following Randall Cobb's 70-yard TD catch on Green Bay's opening possession, and did not return.
- ▶vs. Chicago Bears (11/9): Was in the starting lineup despite missing practice time during the week due to the ankle injury sustained at New Orleans in Week 8...Played 44 snaps, helping the offense rack up 55 points, which is tied for the third most in franchise history, and 451 total yards...Part of a line that didn't allow a sack and helped Rodgers throw for six TDs, which tied the single-game franchise record, with all of them coming in the first half as he tied Raiders QB Daryle Lamonica (1969) for the most in a first half in NFL history...Helped the offense score TDs on each of its first five possessions on the way to a 42-0 halftime lead, which tied the second-biggest halftime lead in league history...Got up the field to block S Ryan Mundy and help spring Lacy on a second-quarter screen pass that he took 56 yards for a touchdown.
- ▶vs. Philadelphia Eagles (11/16): Started and played 57 snaps, departing in the fourth quarter (coach's decision) with the Packers holding a 53-20 lead...Helped the offense register 475 total yards, its second-highest output of the season, and 53 points as the Packers posted back-to-back 50-point games for the first time in franchise history...Protected Rodgers as he was sacked just once and as he threw for 341 yards and three TDs with no INTs, his seventh game on the season with three-plus TDs/zero INTs (tied for second in NFL history behind only Tom Brady's eight in 2007).

57 Jamari Lattimore, LB, 4th Year, Middle Tenn. State

- Has evolved into one of the club's core players on special teams, having played in 29 games over the past two seasons (2012-13) and posted 15 coverage tackles, two onside kick recoveries and a blocked punt over that span.
- Was voted as one of six postseason captains by his teammates on the eve of the 2012 playoffs, joining CB Jarrett Bush as the two representatives for the special-teams units.
- Made the transition from outside linebacker as a rookie in 2011 to the inside in 2012 and continues to provide depth at both positions.
- **2014 Season:** Has played in nine games with five starts...Ranks No. 5 on the team with 41 tackles (25 solo) and has added an interception and two passes defensed...Has added three tackles on special teams.
- ▶at Seattle Seahawks (9/4): Appeared on a team-high 25 plays on special teams.
- ►vs. N.Y. Jets (9/14): Started at LOLB as the Packers opened in a 4-3 alignment, his second start in the last three regular-season games (Week 17 at Chicago last season)...Tied for the lead among linebackers with nine tackles (five solo).
- ▶at Detroit Lions (9/21): Started at MLB and led the team with a

season-high 11 tackles (eight solo)...Left the game in the third quarter (cramps) but did return.

- ►at Chicago Bears (9/28): Started for the third straight week and finished third on the team with nine tackles (five solo)...Played 64 defensive snaps and added a pass defensed.
- ▶vs. Minnesota Vikings (10/2): Started his fourth straight game and posted the first interception of his career, picking off QB Christian Ponder with just over six minutes remaining in the second quarter to set up an Aaron Rodgers TD pass to WR Davante Adams three plays later... Picked off the pass over the middle intended for RB Jerick McKinnon at the Minnesota 30 and returned the interception 10 yards...Added seven tackles (four solo) and a pressure.
- ▶at Miami Dolphins (10/12): Started, but appeared on just 11 defensive plays before departing the game early in the second quarter due to a neck injury and did not return...Posted two assisted tackles on defense and a tackle on special teams in limited action.
- ▶vs. Carolina Panthers (10/19): Returned to action after departing early the previous game due to a neck injury, appearing on 26 snaps on defense and 16 on special teams...Posted three solo tackles on defense and an additional tackle on special teams.
- ►at New Orleans Saints (10/26): Appeared on 23 defensive snaps and 12 on special teams, recording two tackles (one solo) on defense.
- ▶vs. Chicago Bears (11/9): Inactive (healthy scratch).
- ▶vs. Philadelphia Eagles (11/16): Played 24 snaps on special teams, tied for the team lead, and registered a tackle...Blocked LS Jon Dorenbos down the field to help spring DB Micah Hyde on his 75-yard punt return for a TD in the second guarter.

63 Corey Linsley, C, Rookie, Ohio State

- Was named first-team All-Big Ten by both the coaches and the media as a senior in 2013, helping the Buckeyes rank No. 5 in the nation in rushing (308.6 yards per game).
- One of five team captains, he was part of an Ohio State line that helped the team set school records for points scored (637), yards per carry (6.8), touchdowns (87) and TD passes (38) in '13.
- 2014 Season: Has started all 10 games at center.
- ▶at Seattle Seahawks (9/4): Became the first Green Bay rookie to open at C in Week 1 since the 1970 AFL-NFL merger...Became the first NFL rookie drafted in the fifth round or later to start at center in the season opener since Philadelphia's Jason Kelce in 2011...Appeared on all 62 offensive snaps.
- ▶vs. N.Y. Jets (9/14): Played all 71 snaps and protected QB Aaron Rodgers as he threw for 346 yards, the most posted by a QB against the Jets since Saints QB Drew Brees threw for 382 last season in Week 9.
- ►at Detroit Lions (9/21): Started at C and appeared on all 53 offensive snaps.
- ▶at Chicago Bears (9/28): Appeared on all 52 snaps and helped protect Rodgers as he threw for 302 yards and four TDs on 22-of-28 passing for a 151.2 passer rating, the third-best single-game mark of Rodgers' career (min. 20 attempts) and the fifth-best rating in franchise history... Part of a line that allowed just one sack for 0 yards on the afternoon and helped the offense score on six of seven possessions.
- ▶vs. Minnesota Vikings (10/2): Helped the offense register 42 points and a season-high 156 rushing yards on 28 attempts (5.6 avg.), including RB Eddie Lacy's season-best 105 yards and two TDs on 13 carries (8.1 avg.)...Lacy's average of 8.1 yards per carry was a career high (min. 10 attempts) and was the best average by a Green Bay RB in a 100-yard game since Brandon Jackson rushed for 115 yards on 10 attempts (11.5 avg.) at Washington on Oct. 10, 2010...Quickly got to the second level to block LB Anthony Barr and help spring Lacy for a 17-yard gain in the first quarter.
- ▶at Miami Dolphins (10/12): Appeared on all 80 snaps and was part of a line that helped the Green Bay offense rack up a season-high 27 first downs, 369 total yards and a 37:12 time of possession, the best mark posted by the Packers since Week 8 last season at Minnesota (40:54).
- ▶vs. Carolina Panthers (10/19): Started and played all 58 snaps,

- helping the offense score TDs on four of its first five possessions as Green Bay got out to a 28-0 lead...Blocked for Rodgers as he completed 19 of 22 passes for 255 yards and three TDs, a career-high completion percentage of 86.4 and a passer rating of 154.5 that was the second best of his career (min. 20 attempts).
- ▶at New Orleans Saints (10/26): Played all 68 snaps and helped protect Rodgers on his way to 418 yards on 28-of-39 passing, the second-best yardage output of the QB's career and tied for the third-best total in franchise history...Helped Lacy (123) and WR Randall Cobb (126) become the first Green Bay RB/WR duo to both post 100 yards receiving in the same game since RB Eddie Lee Ivery (128) and WR Aundra Thompson (102) did so at Tampa Bay on Oct. 12, 1980.
- ▶vs. Chicago Bears (11/9): Started and played all 67 snaps, helping the offense rack up 55 points, which is tied for the third most in franchise history, and 451 total yards...Part of a line that didn't allow a sack and helped Rodgers throw for six TDs, which tied the single-game franchise record, with all of them coming in the first half as he tied Raiders QB Daryle Lamonica (1969) for the most in a first half in NFL history...Helped the offense score TDs on each of its first five possessions on the way to a 42-0 halftime lead, which tied the second-biggest halftime lead in league history...Delivered a key block on LB Lance Briggs to help spring Lacy on a second-guarter screen pass that he took 56 yards for a touchdown.
- ▶vs. Philadelphia Eagles (11/16): Started and played all 68 snaps, one of only two offensive players (T Bryan Bulaga) to do so...Helped the offense register 475 total yards, its second-highest output of the season, and 53 points as the Packers posted back-to-back 50-point games for the first time in franchise history...Protected Rodgers as he was sacked just once and as he threw for 341 yards and three TDs with no INTs, his seventh game on the season with three-plus TDs/zero INTs (tied for second in NFL history behind only Tom Brady's eight in 2007).

8 Tim Masthay, P, 5th Year, Kentucky

- Ranks No. 1 in team history (min. 150 attempts) in both career gross punting average (44.5) and career net punting average (38.6).
- Set a franchise record (since 1976) with a 38.95-yard net punting average in 2013, and now holds the top four single-season marks (2010-13) in team annals.
- Holds two of the top four single-season gross punting averages in team history (44.6 in 2013).
- Ranks No. 1 in team annals (since 1976) for the most career punts placed inside the 20 with 110, having surpassed Craig Hentrich's mark (104) in Week 5 vs. Minnesota.
- **2014 Season:** Has registered a 44.5-yard gross average and a net average of 38.9 yards on 32 punts this season...Has placed 10 punts inside the 20 on the season.
- ▶at Seattle Seahawks (9/4): Punted four times on the evening and posted a 38.3-yard gross average and a net average of 37.5...Booted a 57-yarder in the fourth quarter and placed one punt inside the 20...Also kicked off once on the evening.
- ▶vs. N.Y. Jets (9/14): Posted a career-best (min. four punts) net punting average of 46.5 yards, topping his previous high of 46.2 yards at Kansas City on Dec. 18, 2011...The 46.5-yard net average was also the third-best mark in team history (since 1976)...Had a 49.3-yard gross average on his four punts.
- ►at Detroit Lions (9/21): Punted five times and recorded a gross average of 43.0 and a net average of 39.8...Placed two punts inside the 20.
- ►at Chicago Bears (9/28): Did not have any punts on the afternoon, the second straight season he has had a game with zero punts (at Minnesota, Oct. 27, 2013).
- ▶vs. Minnesota Vikings (10/2): Tied a franchise record (since 1976) with five punts placed inside the 20, matching his mark set at the N.Y. Jets (Oct. 31, 2010) and David Beverly's set vs. Chicago (Oct. 28, 1978)...With the five punts inside the 20, brought his career total to 108 as he surpassed Hentrich (104) for the franchise record...Posted three 58-yard punts, with all of them coming in the first half...Finished with a 45.8-yard net average

on the night, his career high for a game with six-plus punts.

- ►at Miami Dolphins (10/12): Posted a 43.0-yard gross average on his four punts with one inside the 20, but saw his net average (30.4) affected by a blocked punt in the second quarter, his first since Oct. 14, 2012, at Houston.
- ▶vs. Carolina Panthers (10/19): Registered a season-high gross average of 55.2 yards on five punts and a 44.0-yard net average, his third game this season with a net average of 44.0 yards or better.
- ►at New Orleans Saints (10/26): For the second time in five games, did not have any punts...It marked the first time in the Super Bowl era that the Packers posted two zero-punt games in a single season.
- ►vs. Chicago Bears (11/9): Posted a 40.3-yard gross average and a 36.0-yard net average on his three punts, including one placed inside the 20.
- ▶vs. Philadelphia Eagles (11/16): Punted once for 40 yards...Had a punt blocked in the fourth quarter.

52 Clay Matthews, LB, 6th Year, Southern California

- Ranks fourth in franchise history with 54.5 career sacks.
- Became the first player in franchise history to earn Pro Bowl recognition in each of his first four seasons in the league (2009-12).
- Ranks No. 8 in the league in sacks since entering the league in 2009 with 54.5.
- Is the only player in franchise history to score a defensive TD (interception or fumble return) in each of his first three seasons in the league.
- Named first-team All-Pro by *The Associated Press* in 2010, the first Green Bay LB to earn that honor since Tim Harris in 1989. Finished second to Pittsburgh safety Troy Polamalu in the *AP's* Defensive Player of the Year voting in 2010.
- **2014 Season:** Has started all 10 games, opening four at LOLB, four at ROLB and two at MLB, and has recorded 42 tackles (31 solo), 4.5 sacks, an interception, two forced fumbles (tied for the team lead), five passes defensed, 10 QB hits and 12 pressures...Leads the team in QB hits and is tied for the lead in pressures.
- ▶at Seattle Seahawks (9/4): Brought down WR Percy Harvin for a 2-yard loss on a short pass early in the second quarter, also forcing a fumble on the play, one that Harvin recovered...Finished the game with five tackles (three solo) and a pressure.
- ▶vs. N.Y. Jets (9/14): Started at ROLB as the Packers opened in a 4-3 alignment and registered five tackles (four solo), a sack, a pass defensed, a QB hit and two pressures...Came free from the right side early in the fourth quarter and batted down a Geno Smith pass...On the Jets' next series, chased down QB Michael Vick for a 3-yard sack.
- ▶at Detroit Lions (9/21): Started at LOLB and posted four tackles (three solo), a QB hit, two pressures and a pass defensed...Left the game in the fourth quarter due to a groin injury and did not return.
- ▶at Chicago Bears (9/28): Registered his first interception since Dec. 25, 2011 (vs. Chicago), picking off a Jay Cutler pass in the third quarter that was deflected by CB Tramon Williams...The pass, intended for WR Josh Morgan near the 20-yard line, bounced back to Matthews at the Green Bay 25 and was returned 40 yards by him down the left sideline to the Chicago 35...The turnover resulted in seven points for Green Bay as QB Aaron Rodgers connected with WR Jordy Nelson on an 11-yard TD pass six plays later...Added two tackles (one solo).
- ►vs. Minnesota Vikings (10/2): Played 56 snaps and registered two tackles (one solo), three QB hits and a pressure.
- ▶at Miami Dolphins (10/12): Appeared on 49 snaps and recorded a forced fumble, a QB hit and a pass defensed...Batted a QB Ryan Tannehill pass at the line intended for WR Mike Wallace late in the fourth quarter... Later on the series, put a hit on Tannehill as he flushed him from the pocket and forced the QB to throw the ball out of bounds, helping to preserve time on the clock for an offense that would need it on its game-winning drive... On the final play of the game, forced a fumble by RB Lamar Miller as he attempted a lateral to C Samson Satele, a fumble that was recovered by LB Julius Peppers at the Miami 47.

- ►vs. Carolina Panthers (10/19): Shared a 7-yard sack of QB Cam Newton in the fourth quarter with LB Julius Peppers, walking back LT David Foucalt to get to Newton...Posted four tackles (three solo), two QB hits and a team-high three pressures.
- ▶at New Orleans Saints (10/26): Started at ROLB and recorded five tackles (three solo) and a sack...On the sack, came off the right side to beat T Terron Armstead before chasing down QB Drew Brees and tripping him up for a 5-yard loss on first down late in the first half as the Saints were forced to settle for a field goal.
- ▶vs. Chicago Bears (11/9): Started on the inside for the first time in his career, opening at MLB next to BLB A.J. Hawk...Recorded 10 tackles (nine solo), a sack, a QB hit and two pressures...Lined up at ROLB late in the first quarter, beat T Jermon Bushrod to get to QB Jay Cutler and bring him down for a 5-yard loss on third down to force a Chicago punt...From his spot on the inside, came around the right side of the line untouched on an end-around to WR Chris Williams, perfectly diagnosing the run and delivering a punishing tackle for an 8-yard loss on the play...Helped limit the Bears to a season-low average of 2.3 yards per carry as they ran for just 55 yards on 24 attempts.
- ▶vs. Philadelphia Eagles (11/16): Started at MLB for the second straight week, registering five tackles (four solo), a sack, a QB hit and a pass defensed...On third-and-2 at the Green Bay 5 early in the second quarter, came free off the left side to sack QB Mark Sanchez for a 10-yard loss as the Eagles were forced to settle for a field goal...The sack gave him 54.5 for his career as he moved past DE Aaron Kampman (54.0) for the No. 4 spot on the all-time franchise list (since 1982)...Helped limit the Eagles to an average of 3.5 yards per carry on 31 rushing attempts, Philadelphia's lowest average in five games this season with 30-plus attempts.

55 Andy Mulumba, LB, 2nd Year, Eastern Michigan

- Appeared in 14 games with three starts as a rookie in 2013, recording 34 tackles (17 solo), a sack and a fumble recovery.
- One of three rookie free agents to make the opening-day roster last season, he was tied with CB Micah Hyde for the most starts by a Green Bay rookie on the defensive side of the ball with three.
- Was tied for No. 6 on the team with five tackles on special teams in 2013. **2014 Season:** Appeared in the first two games on special teams and registered one tackle...Was placed on season-ending injured reserve on Sept. 19 due to a knee injury.
- ▶at Seattle Seahawks (9/4): Saw seven snaps on special teams.
- ▶vs. N.Y. Jets (9/14): Appeared on 21 plays on special teams...Brought WR Jalen Saunders down for no gain at the New York 36 on a fourth-quarter punt...Sustained a significant knee injury, one that would end his season, in the fourth quarter covering the next Tim Masthay punt.

96 Mike Neal, LB/DE, 5th Year, Purdue

- Made the move from DE to a hybrid OLB/DE role in 2013 and established personal bests for games played (16), starts (10), tackles (61), solo tackles (39), sacks (five) and INTs (one).
- Appeared in 11 games in 2012, finishing with 18 tackles (10 solo) and ranking second on the team behind LB Clay Matthews with 4½ sacks.
- **2014 Season:** Has played in all 10 games with one start and has registered 29 tackles (19 solo), three sacks, five QB hits and nine pressures...Is tied for No. 3 on the team in sacks and pressures.
- ►at Seattle Seahawks (9/4): Registered five tackles (three solo) and two pressures.
- ▶vs. N.Y. Jets (9/14): Started at RDE as the defense opened in a 4-3 alignment...Posted three tackles (two solo), two QB hits and a pressure.
- ▶at Detroit Lions (9/21): Posted his first sack of the season, bringing down QB Matthew Stafford for a 2-yard loss on a third down in the second quarter to force the Lions to settle for a field goal...On the play, ran a stunt with LB Clay Matthews and beat LT Riley Reiff before chasing Stafford down from behind at the Green Bay 12...Finished with five tackles (three solo) and a pressure.
- ▶at Chicago Bears (9/28): Appeared on 39 defensive snaps and

posted two solo tackles.

- ►vs. Minnesota Vikings (10/2): Played 47 snaps on defense and registered two solo tackles and two QB hits.
- ▶at Miami Dolphins (10/12): Posted his second sack of the season, coming off the right side to beat LT Branden Albert and fight off a block by RB Knowshon Moreno on his way to dropping QB Ryan Tannehill for a 7-yard loss late in the first half.
- ►vs. Carolina Panthers (10/19): Played 32 snaps, recording a solo tackle and two pressures.
- ►at New Orleans Saints (10/26): Appeared on 33 plays and registered two assisted tackles.
- ►vs. Chicago Bears (11/9): Played 47 snaps and recorded four tackles (three solo) and a team-high three pressures.
- ▶vs. Philadelphia Eagles (11/16): Appeared on 46 plays and posted four tackles (three solo) and a sack...On third-and-6 at the Philadelphia 34 late in the first quarter, came up the middle to beat C Jason Kelce on his way to bringing down QB Mark Sanchez for a 9-yard loss.

87 Jordy Nelson, WR, 7th Year, Kansas State

- Posted a career-high 85 catches for a career-best 1,314 yards (15.5 avg.) last season, becoming just the fourth player in franchise history to register 85-plus receptions and 1,300-plus receiving yards in the same season.
- Led the NFL with 19 catches of 25-plus yards in 2013, the most by a Green Bay player since STATS LLC began recording the statistic in 1994.
- Ranks No. 4 in the league and No. 2 among wide receivers (Dez Bryant, 42) with 39 TD catches since 2011.
- Ranks No. 8 in franchise history in receptions (362), No. 9 in receiving yards (5,588) and No. 8 in TD catches (45).
- **2014 Season:** Has started all 10 games and leads the team in receptions (60) and receiving yards (998)...Ranks No. 3 in the league in receiving yards and No. 7 in the NFL in receptions...Has caught nine TD passes, which is tied for No. 3 in the league...Has recorded four games with nine-plus receptions, which already ties the single-season franchise record and leads the league this season (no other player has more than two)...Is tied for No. 3 in the league with 41 receiving first downs this season...His 998 receiving yards are the most by a Packer through 10 games since WR Sterling Sharpe's 1,022 yards in 1992...Has three TD receptions of 65-plus yards, the most by a Packer since Freeman had four in 1998...Ranks No. 1 in the league with five TD catches of 40-plus yards this season.
- ▶at Seattle Seahawks (9/4): Started and led the team with nine receptions for 83 yards (9.2 avg.), the most catches he has posted in a season opener...It marked his second straight game with nine or more receptions (a career-high 10 at Chicago in Week 17 in 2013), the first Green Bay player to accomplish that feat since WR Donald Driver in 2004.
- ▶vs. N.Y. Jets (9/14): Posted a career-best 209 yards on nine receptions (23.2 avg.), only the 11th 200-yard receiving game in the history of the franchise and the highest total since Don Beebe's 220-yard output vs. San Francisco on Oct. 14, 1996...Marked his third straight game with nine or more catches as he joined Don Hutson (three straight in 1942) as the only players in franchise history to accomplish that feat...With the game tied at 24 late in the third quarter, caught a game-winning 80-yard TD pass from Aaron Rodgers on the opening play of the drive...It marked his fourth TD catch of 80-plus yards during his career, which ties WR Greg Jennings for the franchise record...On the play, ran an out-and-up move at the Green Bay 30 to beat CB Dee Milliner, caught the ball near midfield and then made a cutback move on S Calvin Pryor as he took it the rest of the way for the score...Set a team record for the most receptions in the first two games of a season with 18, topping Ken Payne's mark of 17 in 1975, and his 292 receiving yards are the second most in franchise annals through two games behind only James Lofton's 323-yard total in 1983.
- ▶at Detroit Lions (9/21): Led the team in receptions for the third straight game this season the fourth straight game dating back to last season, hauling in five passes for a team-high 59 yards (11.8 avg.)...With the five catches, brought his three-game total to 23, a franchise record for the most catches by a Green Bay player through the first three contests

(previous high was 21 by three players).

- ▶at Chicago Bears (9/28): Matched his career high with 10 receptions for 108 yards (10.8 avg.) and two TDs, his second 10-catch game in the last five contests (at Chicago, Dec. 29, 2013)...Brought his four-game total to 33 receptions, a franchise record for the most catches in the first four games of a season (RB Edgar Bennett, 29 in 1994)...Caught a 3-yard TD pass in the second quarter, beating CB Kyle Fuller on a fade in the left corner of the end zone...Made a leaping grab for an 11-yard score in the third quarter, absorbing a hit from CB Tim Jennings on the catch near the back of the end zone...Joined Randall Cobb as they became the first Green Bay players to both post 100 receiving yards and two TD catches in the same game since Carroll Dale and Boyd Dowler hit those marks vs. the St. Louis Cardinals on Dec. 21, 1969...Went over the 5,000-yard mark for his career on a 15-yard reception on a third-and-8 in the second quarter...Appeared on all 52 offensive snaps.
- ▶vs. Minnesota Vikings (10/2): His lone reception of the evening was an impactful one, catching a 66-yard TD pass from Rodgers in the first quarter to put Green Bay up 14-0...Sped past CB Captain Munnerlyn, who passed him off to S Harrison Smith, before making an out-and-up move on Smith to get open and catch Rodgers' deep pass perfectly in stride at the Minnesota 20 before taking it the rest of the way for the score.
- ▶at Miami Dolphins (10/12): Led the team in receptions (nine) and receiving yards (107), his fourth game with nine-plus receptions on the season and his third 100-yard game...Tied the single-season franchise record with his fourth nine-catch game on the season (six other times in team history)...Brought his season receiving total to 43 receptions, which is tied with WR Sterling Sharpe (1993) for the most catches through six games in team history...Caught a 9-yard TD pass over the middle on Green Bay's opening drive, his third straight game with a TD grab as he tied his career high for consecutive games with a TD catch...On the Packers' game-winning TD drive late in the fourth quarter, made an 18-yard grab down the right sideline on fourth-and-10 with just over a minute remaining to keep the drive alive...Seven of his nine receptions on the day went for first downs.
- ▶vs. Carolina Panthers (10/19): Started off Green Bay's scoring with a 59-yard catch-and-run for a TD on the opening drive...On the play, beat CB Antoine Cason off the line with an inside move, caught the pass from Rodgers near the Carolina 40 and then made a cutback move on S Roman Harper at the 30 before taking it the rest of the way for the score...Marked his fourth consecutive game with a TD catch, a career high and the longest streak since Cobb's four-gamer in 2012...Finished with four receptions for 80 yards (20.0 avg.) as he brought his career catch total to 349, surpassing Max McGee (345) for No. 9 on the all-time franchise list...Brought his season reception total to 47, the second most by a Packer through seven games behind only Sterling Sharpe's 50 catches in 1994.
- ▶at New Orleans Saints (10/26): Caught three passes for 25 yards (8.3 avg.)...With the three receptions, brought his career total to 352 and moved past RB Ahman Green (350) for No. 8 on the all-time franchise list. ▶vs. Chicago Bears (11/9): Led the team with six receptions for a team-high 152 yards (25.3 avg.) and two TDs...All of his yardage came in the first half, his career high for any half, and was tied for the secondmost by a Packer in a first half (James Jones, vs. Washington, Sept. 15. 2013) since WR Antonio Freeman posted 169 yards in the first half vs. Tennessee on Dec. 20, 1998...Posted TD catches of 73 and 40 yards, both early in the second quarter, the first time in his career that he had posted two TD grabs of 40-plus yards in a game...On the 73-yarder, came free off the line against CB Tim Jennings on third-and-11, who passed him off in coverage, before running wide open down the sideline and catching the ball at the Chicago 40...Made a cutback move on S Brock Vereen near the Chicago 30 before taking it down the middle of the field to the end zone... On the next series, was again matched up with Jennings, who passed him off in coverage with S Ryan Mundy arriving late to help...Utilized good footwork to keep both feet in bounds on the side of the end zone as he caught the pass from Rodgers, who rolled to his right on the play...On RB Eddie Lacy's 56-yard TD catch, sprinted down the sideline to Lacy's left

and delivered a key block of CB Kyle Fuller at the Chicago 5 to clear the way for Lacy to the end zone.

▶vs. Philadelphia Eagles (11/16): Caught four passes for 109 yards (27.3 avg.) and a TD, giving him at least one TD grab in all five games at Lambeau Field this season...It marked his fifth 100-yard receiving game of the season, tying his career high set in both 2011 and 2013...On Green Bay's third play of the game, got behind CB Bradley Fletcher to catch a deep pass from Rodgers near the Philadelphia 40, taking it down to the 9 before being tripped up as he picked up 64 yards on the play...With just under 11 minutes remaining in the second quarter, caught a 27-yard TD pass from Rodgers down the right sideline, tip-toeing to keep his feet in bounds inside the pylon.

64 Mike Pennel, DT, Rookie, Colorado State-Pueblo

- Finished his collegiate career at Colorado State-Pueblo after spending a year at Arizona State (2012) and two years at Scottsdale Community College (2010-11).
- Played in all 12 games with 10 starts at CSU-Pueblo as a senior in 2013 and recorded 36 tackles (15 solo), including six for a loss, three sacks, three forced fumbles, two fumble recoveries and four passes defensed.
- **2014 Season:** Has played in seven games, was inactive for two contests and dressed but did not play in the other...Has registered 15 tackles (six solo), three QB hits and three pressures.
- ▶at Seattle Seahawks (9/4): Inactive (healthy scratch).
- ►vs. N.Y. Jets (9/14): Was on the 46-man gameday roster for the first time as a pro, but did not see any action.
- ▶at Detroit Lions (9/21): Inactive (healthy scratch).
- ►at Chicago Bears (9/28): Made his NFL debut, seeing time on 22 defensive plays and recording two tackles (one solo).
- ►vs. Minnesota Vikings (10/2): Played a career-high 26 snaps and posted a career-best three tackles (two solo).
- ►at Miami Dolphins (10/12): Played nine snaps on defense and five on special teams, posting an assisted tackle and a QB hit on defense.
- ▶vs. Carolina Panthers (10/19): Played 23 snaps and matched his career high with three tackles (all solo)...Added a QB hit and a pressure.
- ►at New Orleans Saints (10/26): Appeared on 21 plays and posted three assisted tackles.
- ▶vs. Chicago Bears (11/9): Played 25 snaps, posting two assisted tackles, a QB hit and two preessures...Helped limit the Bears to a season-low average of 2.3 yards per carry as they ran for just 55 yards on 24 attempts.
- ▶vs. Philadelphia Eagles (11/16): Appeared on 16 plays and recorded an assisted tackle...Helped limit the Eagles to an average of 3.5 yards per carry on 31 rushing attempts, Philadelphia's lowest average in five games this season with 30-plus attempts.

56 Julius Peppers, LB, 13th Year, North Carolina

- Has been selected to the Pro Bowl eight times during his career (2004-06, 2008-12) and has been named first-team All-Pro by *The Associated Press* three times (2004, 2006, 2010).
- Was named to the NFL's All-Decade Team for the 2000s.
- Since entering the NFL in 2002, ranks No. 3 in the league in sacks (123.5) and is tied for No. 3 in forced fumbles (41).
- Is the only player in NFL history (since 1982) to register 100 sacks (123.5) and 10 interceptions (11). Is also the only NFL player to record 100 sacks and four INT returns for TDs.
- Has posted eight double-digit sack seasons since 2002, which is tied with Bears DE Jared Allen for No. 1 in the league over that span.
- **2014 Season:** Has started all 10 games and has posted 30 tackles (22 solo), a team-leading five sacks, two interceptions (both returned for TDs), nine QB hits, seven pressures, five passes defensed, two forced fumbles and a team-high three fumble recoveries...Is tied for the NFL lead with the two INT TDs (Buccaneers LB Danny Lansanah)...Ranks No. 4 in the NFL with 101 interception return yards...Leads the team in fumble recoveries, is tied for the team lead in forced fumbles and is tied for No. 2 in QB hits...

- Is also tied with CB Casey Hayward for the team lead with five takeaways (three fumble recoveries, two INTs)...Joins Texans DE J.J. Watt as the only players in the NFL this season to have a sack, a forced fumble, a fumble recovery, an interception and a defensive TD.
- ►at Seattle Seahawks (9/4): Started at ROLB in his Green Bay debut, recording four tackles (all solo), a QB hit and a pressure.
- ▶vs. N.Y. Jets (9/14): Started at LDE as the defense opened in a 4-3 alingment...Registered three tackles (two solo), two QB hits, two pressures and matched his career high with two passes defensed...His passes defensed came on back-to-back plays in the fourth quarter, with the first one a near-interception as he dropped back into coverage to make a leaping breakup of a pass intended for RB Chris Johnson down the sideline... Early in the third quarter, rushed from his LDE spot, avoided a cut-block by RT Breno Giacomini and hit QB Geno Smith on a play that was initially ruled a sack/fumble before it was reversed and ruled a forward pass.
- ▶at Detroit Lions (9/21): Started at ROLB and registered his first sack in a Green Bay uniform, one that came with the Lions in position to extend their 12-7 lead in the third quarter...On a second-and-goal at the Green Bay 7, came off the left side and blew past RT Garrett Reynolds to sack QB Matthew Stafford and rip the ball out, a fumble that Peppers recovered at the Green Bay 13...Also came untouched off the left side midway through the second quarter to stop RB Reggie Bush for a 4-yard loss...Added a team-high three QB hits on the afternoon.
- ▶at Chicago Bears (9/28): Started at LOLB as the team opened up in its nickel package and posted two tackles (one solo) against his former team...Played in his 100th consecutive game, appearing on 52 defensive snaps.
- ▶vs. Minnesota Vikings (10/2): Started at ROLB and posted two tackles, a half-sack, an interception, a pass defensed and two pressures... Lined up on the right side and dropped back into coverage, picking off QB Christian Ponder's pass intended for WR Cordarrelle Patterson at the Minnesota 49 before taking it across the field and down the left sideline for the score...The INT was the 10th of his career as he became the first player in NFL history (since 1982) to post 10-plus career INTs and 100-plus career sacks...It was his first score since a 13-yard INT return for a TD at Arizona on Nov. 1, 2009, when he was with the Carolina Panthers... Came off the left end and evaded RT Phil Loadholt on his shared 0-yard sack of Ponder with LB A.J. Hawk early in the third quarter...Added two tackles (one solo) and two pressures...Earned NFC Defensive Player of the Week honors for his performance, the fifth time in his career that he has earned the weekly honor...Joined DE Chris Doleman as the only players to win NFC Defensive Player of the Week with three different teams.
- ▶at Miami Dolphins (10/12): Posted his second fumble recovery of the season on the final play of the game when he dove on a fumble by RB Lamar Miller at the Miami 47 as the Dolphins attempted a series of laterals...Finished with a season-high five tackles (three solo) and a QB hit. ▶vs. Carolina Panthers (10/19): Registered five tackles (one solo), 1.5 sacks and a pressure...Standing up at ROLB, fought off a block from LT Byron Bell and then brought QB Cam Newton down for a 6-yard sack in the third quarter as Newton stepped up in the pocket...Added a half-sack in the fourth quarter (with LB Clay Matthews) when he beat RT Nate Chandler to quickly get to Newton for a 7-yard sack.
- ▶at New Orleans Saints (10/26): Started at LOLB and posted a sack and a QB hit...On third-and-8 at the Green Bay 9 late in the first quarter, blew past T Zach Strief to bring QB Drew Brees down for a 5-yard sack that forced New Orleans to settle for a 31-yard Shayne Graham FG...Saw his first action on offense as a Packer on Green Bay's second drive near the goal line...Lined up in the backfield behind FB John Kuhn on second-and-goal from the 3, then split out wide to the left...Matched up with S Rafael Bush, ran a slant and got the pass from QB Aaron Rodgers, but was unable to hold onto the ball in the end zone.
- ▶vs. Chicago Bears (11/9): Was involved in two turnover plays on the evening against his former team, with both setting up Green Bay touchdowns...Came off the left side in the first quarter to tip Jay Cutler's pass intended for TE Martellus Bennett, one that was picked off by DB Micah

Hyde at the Chicago 32...Late in the first half, came off the left side and blew by T Jordan Mills on the outside as he got to Cutler for a 9-yard sack, punching the ball out and diving on it at the Chicago 32... It marked his third consecutive game with a sack...Delivered one of his finest all-around performances of the season, finishing with four solo tackles, a sack, a QB hit, a pressure, a forced fumble, a fumble recovery and two passes defensed. ▶vs. Philadelphia Eagles (11/16): Started at LOLB and posted two tackles (both solo), two pressures and an INT for a TD...On the interception, dropped back into coverage from his LOLB spot and picked off QB Mark Sanchez's pass intended for TE Brent Celek at the Green Bay 48... Took it the rest of the way for the TD, fighting off a tackle attempt by WR Jordan Matthews near the Philadelphia 10...With the TD, became the first linebacker in franchise history to post two TD returns on interceptions in the same season...Marked his fourth INT return for a TD in his career as he became the first player in NFL history with 100 sacks and four INT returns for TDs.

80 Justin Perillo, TE, Rookie, Maine

- Signed by Green Bay as a non-drafted free agent on May 12, 2014.
- A four-year letterman at Maine, he played in 44 games with 35 starts and caught 128 passes for 1,318 yards (10.3 avg.) and 15 TDs.
- **2014 Season:** Has played in one game...Spent the first nine games on Green Bay's practice squad before being signed to the 53-man roster on Nov. 15.
- ►vs. Philadelphia Eagles (11/16): Made his NFL debut, playing nine snaps on offense in the fourth quarter...Also appeared on eight plays on special teams.

53 Nick Perry, LB, 3rd Year, Southern California

- Battled injuries in each of his first two seasons, but has been productive when healthy, tallying six sacks and three forced fumbles in 20 professional contests.
- Posted career highs in every statistical category in 2013, including games played (11), starts (six), tackles (42), solo tackles (22), sacks (four), forced fumbles (three) and passes defensed (one).
- **2014 Season:** Has played in all 10 games with two starts and has registered 18 tackles (15 solo), three sacks, a fumble recovery, a QB hit and four pressures...Is tied for No. 3 on the team in sacks, trailing only LBs Julius Peppers (five) and Clay Matthews (4.5).
- ▶at Seattle Seahawks (9/4): Posted two solo tackles and a pass defensed.
- ►vs. N.Y. Jets (9/14): Appeared on 21 plays and recorded two solo tackles.
- ►at Detroit Lions (9/21): Played 24 snaps and registered a season-high four tackles (two solo).
- ►at Chicago Bears (9/28): Appeared on 26 plays and posted a solo tackle...Also saw time on special teams.
- ▶vs. Minnesota Vikings (10/2): Posted three tackles (all solo) and matched his career high with two sacks (vs. Detroit, Oct. 6, 2013)...Bull-rushed RT Phil Loadholt on his 9-yard sack of QB Christian Ponder on a third-and-7 from the Minnesota 16...Came off the right end and eluded LT Matt Kalil before pushing aside G Charlie Johnson to make his second sack on Ponder, a 1-yard loss late in the fourth quarter.
- ►at Miami Dolphins (10/12): Saw limited action on defense and registered two solo tackles.
- ►vs. Carolina Panthers (10/19): Posted a sack, a QB hit and two pressures...On a third-and-5 in the first quarter, beat RT Nate Chandler and then wrapped up QB Cam Newton for a 12-vard sack.
- ▶at New Orleans Saints (10/26): Played 28 snaps on defense.
- ▶vs. Chicago Bears (11/9): Started his first game of the season, opening at ROLB opposite Julius Peppers with Clay Matthews starting on the inside for the first time in his career...Appeared on 37 snaps and finished with two tackles (one solo) and a pressure.
- ▶vs. Philadelphia Eagles (11/16): Started at ROLB for the second straight week and posted the first fumble recovery of his career...On the

Eagles' opening drive of the second half, dove on the fumble by QB Mark Sanchez at the Green Bay 45 after Sanchez wasn't able to make a clean handoff to RB LeSean McCoy.

81 Andrew Quarless, TE, 5th Year, Penn State

- Moved into a starting role in 2013 in Week 8 following TE Jermichael Finley's season-ending neck injury and responded with career highs in every category, catching 32 passes for 312 yards (9.8 avg.) and two TDs.
- Was sidelined for the entire 2012 campaign as he continued his rehabilitation from a significant knee injury sustained at the N.Y. Giants in Week 13 of the 2011 season.
- Played in 23 games with five starts in his first two seasons (2010-11).
- **2014 Season:** Has played in all 10 games with seven starts and leads Green Bay's tight ends with 19 catches for 180 yards (9.5 avg.) and a career-high three TDs.
- ▶at Seattle Seahawks (9/4): Didn't start, but saw action on 46 plays, the most by a Green Bay tight end...Caught three passes for 26 yards (8.7 avg.), highlighted by an 18-yard grab over the middle in the second quarter.
- ▶vs. N.Y. Jets (9/14): Played 37 snaps and had an 8-yard reception.
- ▶at Detroit Lions (9/21): Posted a season-high four catches for a season-best 43 yards (10.8 avg.) and a TD...The TD grab came near the end of the first quarter with Green Bay facing a third-and-1 at the Detroit 10...Made a diving grab over the middle with S Isa Abdul-Quddus draped all over him for the 10-yard score.
- ▶at Chicago Bears (9/28): Got his first start of the season as the team opened up with two tight ends, but did not record any statistics...Appeared on 43 offensive plays, the most among the tight ends.
- ►vs. Minnesota Vikings (10/2): Started as the lone TE and caught two passes for 19 yards (9.5 avg.).
- ▶at Miami Dolphins (10/12): Started for the third straight week and had a hand in the game-winning play...With six seconds remaining and the Packers trailing 24-20, was split out wide right against LB Philip Wheeler... Caught a back-shoulder throw from QB Aaron Rodgers on the right side of the end zone for a 4-yard TD with three seconds remaining, giving the Packers the 27-24 victory...It marked the first time the Packers won a game on a TD with three seconds or less remaining in the fourth quarter since they beat the Bears, 20-19, on a 3-yard TD run by QB Bart Starr with three seconds left on Nov. 15, 1970...Finished the game with two receptions for 11 yards (5.5 avg.) and the TD.
- ▶vs. Carolina Panthers (10/19): Started his fourth straight game and had a 9-yard reception...Also helped block for Green Bay's 122 rushing yards on 30 carries (4.1 avg.).
- ►at New Orleans Saints (10/26): Started and caught two passes for 19 yards (9.5 avg.).
- ▶vs. Chicago Bears (11/9): Started as the Packers opened up in a two-tight end set with him and Richard Rodgers...Caught two passes for 10 yards (5.0 avg.), highlighted by his 4-yard TD catch near the end of the first quarter that put Green Bay up 14-0...Lined up on the left side, came across the field to catch a pass from Rodgers as he rolled to his right, absorbing a hit from S Chris Conte to make the catch.
- ▶vs. Philadelphia Eagles (11/16): Started and caught two passes for 35 yards (17.5 avg.), highlighted by a 24-yard grab over the middle to convert a third-and-18 in the first quarter on a drive that was capped off with Rodgers' 6-yard TD pass to WR Davante Adams...On the play, was lined up in the slot on the right and found a seam behind LB Mychal Kendricks and made the catch, absorbing a hit from S Nate Allen...His other reception came earlier on the drive, an 11-yard grab over the middle that picked up a first down.

28 Sean Richardson, S, 3rd Year, Vanderbilt

- Spent the entire 2013 offseason recovering from a neck surgery that followed a late-season injury suffered in November 2012.
- Opened the 2013 campaign on the reserve/physically unable to perform list, but was activated and appeared in the final six games of the regular

season and the playoff game.

- Posted 12 tackles (10 solo) and a pass defensed from scrimmage in 2013, in addition to four coverage tackles on special teams.
- **2014 Season:** Has played in all 10 games and leads the team with 12 tackles on special teams...Has posted 12 tackles (10 solo) and a pass defensed on defense.
- ▶at Seattle Seahawks (9/4): Played 18 snaps on special teams and posted a career-high three tackles.
- ►vs. N.Y. Jets (9/14): Appeared on 21 plays on special teams and registered a tackle on kickoff coverage.
- ►at Detroit Lions (9/21): Played 15 snaps on special teams and also saw his first action of the season on defense, appearing on four snaps.
- ▶at Chicago Bears (9/28): Appeared on three snaps on defense and registered a solo tackle...Recovered an onside-kick attempt by Bears K Robbie Gould at the Green Bay 39 with just under four minutes remaining in the first half...The offense would drive 61 yards in seven plays and cap the drive off with a 22-yard TD pass from QB Aaron Rodgers to WR Randall Cobb to give the Packers a 21-17 edge, a lead they would never relinquish.
- ▶vs. Minnesota Vikings (10/2): Matched his career high with a teambest three tackles on special teams...Also played 10 snaps on defense, registering a pass defensed.
- ►at Miami Dolphins (10/12): Appeared on 18 plays on special teams. ►vs. Carolina Panthers (10/19): Played 18 snaps on defense and 25 on special teams...Registered a season-high four tackles (all solo) on defense...Stopped RB Chris Ogbonnaya for a 1-yard loss on a fourth-quarter run.
- ▶at New Orleans Saints (10/26): Tied with CB Jarrett Bush for the team high in special teams snaps with 22, also appearing on 15 plays on defense...Finished with three tackles (one solo).
- ►vs. Chicago Bears (11/9): Tied his career high with a team-leading three tackles on special teams...Also played 21 snaps on defense, posting a solo tackle.
- ▶vs. Philadelphia Eagles (11/16): Played 24 snaps on special teams, tied for the team lead, and 20 on defense...Registered two tackles on special teams and three solo tackles on defense, including a stop of RB LeSean McCoy for a 1-yard loss on a fourth-quarter run.

97 Luther Robinson, DT, Rookie, Miami

- Spent the first four games of the season on Green Bay's practice squad before being signed to the 53-man roster on Oct. 2.
- Was signed by the Packers as a non-drafted free agent on May 19, 2014, after participating in the team's rookie orientation camp on a tryout basis.
- Was a three-year letterman at Miami, where he played in 33 games with three starts and registered 40 tackles (16 solo), including two for a loss, and two fumble recoveries.
- **2014 Season:** Has played in four games and has recorded four assisted tackles, a QB hit, three pressures and a pass defensed...Spent the first four games on Green Bay's practice squad.
- ▶vs. Minnesota Vikings (10/2): Signed to the 53-man roster the afternoon of the game, had a hand in one of the key plays in the game on his third snap as a pro...Lined up at LDE, he fought off blocks by G Vladimir Ducasse and T Phil Loadholt to get in QB Christian Ponder's face and get a piece of the ball that was intercepted by LB Julius Peppers, an INT that Peppers took 49 yards for a TD and a 21-0 Green Bay lead with 6:51 remaining in the second quarter...Appeared on 35 snaps in his NFL debut, finishing with an assisted tackle, a QB hit, three pressures and the pass defensed.
- ►at Miami Dolphins (10/12): Saw limited action on defense, appearing on two plays.
- ▶vs. Carolina Panthers (10/19): Played 21 snaps on defense, recording a season-high three tackles (all assisted).
- ►at New Orleans Saints (10/26): Saw limited action on defense and special teams.
- ►vs. Chicago Bears (11/9) vs. Philadelphia Eagles (11/16): Inactive (healthy scratch).

12 Aaron Rodgers, QB, 10th Year, California

- His career passer rating of 106.4 ranks No. 1 in NFL history (min. 1,500 attempts), nearly nine points ahead of No. 2 Peyton Manning (97.7).
- Ranks No. 1 in league history in career INT percentage (1.68) and TD/INT ratio (3.93, 216/55) and ranks No. 3 in completion percentage (65.9) and yards per attempt (8.25).
- Is the only quarterback in league history to record a 100-plus passer rating in five consecutive seasons (2009-13).
- In 97 career regular-season starts (65-32 record), has posted 36 games with 300-plus passing yards, 55 without an interception (min. 15 attempts) and 57 with a 100-plus passer rating.
- In the franchise record books, holds four of the top five single-season marks for passer rating (2009, 2011-13), two of the top three for passing TDs (2011-12), four of the top five for completion percentage (2010-13) and two of the top three for passing yards (2009, 2011).
- **2014 Season:** Has completed 209 of 313 passes (66.8 percent) for 2,748 yards and 28 TDs with three INTs for a 120.1 passer rating...Ranks No. 1 in the NFL this season in passer rating, yards/attempt (8.78), and TD/INT ratio (9.33, 28/3), and is tied for No. 2 in TD passes...Has thrown three TD passes of 70-plus yards this season (No. 1 in the league), and ranks No. 1 in NFL history with 16 TD passes of 70-plus yards...Has posted seven games with three-plus TDs and zero INTs, which is tied for No. 2 in NFL history behind only Patriots QB Tom Brady's eight games in 2007... Has posted eight zero-INT games this season.
- ▶at Seattle Seahawks (9/4): Connected on 23 of 33 passes (69.7 percent) for 189 yards and a TD with one INT for an 81.5 passer rating.
- ▶vs. N.Y. Jets (9/14): Threw for 346 yards and three TDs with no INTs on 25-of-42 passing for a 109.8 passer rating, the fourth straight year that he posted a 100-plus passer rating in the home opener...Became just the third QB in franchise history to eclipse 3,000 career passing attempts, joining Brett Favre (8,754) and Bart Starr (3,149)...Set an NFL record with 53 INTs at the time of his 3,000th career attempt, besting the previous mark of 59 INTs by Neil O'Donnell...With his 346 passing yards, it brought his career total to 24,732 as he moved past Starr (24,718) for No. 2 on the all-time franchise list...Connected with WR Jordy Nelson on a game-winning 80-yard TD pass late in the third quarter, Rodgers' 14th career TD pass of 70-plus yards, one shy of the franchise record (Favre, 15)...Led the team back from an 18-point deficit (21-3), the biggest comeback of his career as a starter and tied for the fourth-largest comeback in franchise history.
- ►at Detroit Lions (9/21): Completed 16 of 27 passes for 162 yards and a TD for a passer rating of 88.8...His TD pass came late in the first quarter when he threw a 10-yard bullet to TE Andrew Quarless over the middle for the score on third-and-1.
- ▶at Chicago Bears (9/28): Completed 22 of 28 passes for 302 yards and four TDs with no INTs for a 151.2 passer rating, the second-best rating of his career and the fourth best in team history...Went over the 25,000-yard mark for his career on his 15-yard completion to Nelson on a third-and-8 in the second guarter...The pass was the 3,065th attempt of his career as he set the NFL record for the fewest attempts needed to reach 25,000 passing yards, topping Kurt Warner's mark of 3,076...Became the first QB in team history to throw for 300-plus yards and four-plus TDs and register a 150-plus passer rating in the same game...Threw a pair of TD passes to both Nelson and WR Randall Cobb as they became the first Green Bay players to both post 100 receiving yards and two TD catches in the same game since Carroll Dale and Boyd Dowler hit those marks vs. the St. Louis Cardinals on Dec. 21, 1969...Led the offense to six scores (five TDs. one FG) on seven possessions...Connected on 7 of 7 passes on third down for 79 yards and two TDs for a 153.3 passer rating... Was named NFC Offensive Player of the Week for his performance, the ninth time in his career that he had earned the weekly honor.
- ▶vs. Minnesota Vikings (10/2): Completed 12 of 17 passes for 156 yards and three TDs with no INTs for a 138.7 passer rating, his sixth 130-plus rating game in his last seven starts against Minnesota...His 11-yard TD pass to WR Davante Adams in the second quarter was the 200th of his career as he reached that mark in his 99th career game, the second fastest

in NFL history behind only Dolphins QB Dan Marino (89 games)...Set an NFL record for the fewest INTs by a quarterback at the time of his 200th career TD pass with 53, topping the previous mark held by Patriots QB Tom Brady (88) by 35 INTs...Connected with Nelson on a 66-yard TD pass in the second quarter, Rodgers' 21st of 60-plus yards since 2008, No. 1 in the NFL over that span...Posted his fourth straight zero-INT game, his longest streak since a four-gamer in 2012 (Weeks 14-17)...His 17 attempts on the evening tied his career low (vs. Detroit, Oct. 3, 2010) for a game he did not depart early due to injury...Exited the game after a seven-play, 52-yard TD drive that put Green Bay up 42-0 late in the third quarter.

▶at Miami Dolphins (10/12): Appearing in his 100th career regularseason game, led the Packers on an 11-play, 60-yard game-winning drive that was capped off with his 4-yard TD pass to TE Andrew Quarless with three seconds remaining in the 27-24 win...It marked the first time the Packers won a game on a TD with three seconds or less remaining in the fourth quarter since they beat the Bears, 20-19, on a 3-yard TD run by QB Bart Starr with three seconds left on Nov. 15, 1970...Completed 24 of 42 passes on the day for 264 yards and three TDs with zero INTs, his fifth consecutive start with no interceptions as he matched his career high set in 2010...The three TD passes brought his career total to 203, the second most in NFL history through 100 games behind only Dolphins QB Dan Marino (217)...On his 5-vard TD pass to Cobb in the third quarter, moved up in the pocket to avoid DE Cameron Wake, scrambled to his right to elude DE Olivier Vernon and LB Koa Misi, and then threw across his body to find Cobb in the end zone...On the game-winning TD drive, found Nelson for an 18-yard gain down the right sideline to convert a fourth-and-10... After finding Cobb four plays later for a 4-yard gain to the Miami 16, raced up to the line to down the ball and stop the clock, but instead faked a spike with 12 seconds left before throwing to WR Davante Adams on the right sideline for a 12-yard pickup to the Miami 4...On the next play, went to Quarless, who was split out wide to the right and matched up with LB Philip Wheeler, on a back-shoulder throw in the end zone for the winning score...Added 34 rushing yards on the afternoon on seven attempts (4.9) avg.), his best rushing-vardage total since a 57-vard day at Indianapolis on Oct. 7, 2012.

▶vs. Carolina Panthers (10/19): Threw for 255 yards and three TDs on 19-of-22 passing for a 154.5 passer rating, the second-highest rating of his career (min. 20 attempts) and the third best in team annals...His 86.4 completion percentage was a career high and the third-best mark in team history...Posted his fourth straight three-TD/zero-INT game, joining Patriots QB Tom Brady (2007) as the only QBs in NFL history to accomplish the feat in a single season...Posted his sixth straight zero-INT game, tying Bart Starr's franchise record (min. 15 attempts per game) set in 1964...With 22 attempts and no interceptions, brought his streak of consecutive attempts without an interception to 192, his career high and the second-best mark in franchise history (Starr, 294, 1964-65)...His three TD passes gave him 18 for the season as he became the first QB in NFL history to throw for 18 TD passes in the first seven games of the season with one or zero interceptions...Joined Brady (2007) as the only QBs in NFL history to register two 150-rating outings in the first seven games of the season... Completed three passes of 30-plus yards on the afternoon, highlighted by a 59-vard TD pass to Nelson on the opening drive...Also found Cobb for gains of 47 and 33 yards...Did not play in the fourth guarter (coach's decision), departing with a 38-3 lead...Was named NFC Offensive Player of the Week for his performance, the second time on the season he earned the weekly award and the 10th time he has received the honor in his career.

▶at New Orleans Saints (10/26): Threw for 418 yards and a TD on 28-of-39 passing with two INTs, the second-highest yardage output of his career...Marked the fourth 400-yard passing game of his career, with no other QB in franchise annals having more than one 400-yard game...Saw his streak of passing attempts without an interception come to an end at 212, the second-longest streak in franchise history...Found WR Randall Cobb for a 70-yard TD pass on the opening drive of the game, his 15th career TD pass of 70-plus yards as he matched QB Brett Favre for the franchise record...Also tied Favre and QB Peyton Manning for the most 70-yard

TD passes in NFL history...Connected with RB Eddie Lacy on a 65-yard screen pass on Green Bay's second series, becoming the first NFL quarterback since Warner (vs. Miami, Sept. 14, 2008) to complete a 65-yard pass on both of the first two series...Posted 203 passing vards in the first guarter alone, his career high for any guarter, topping his previous best of 197 yards in the second quarter vs. Washington on Sept. 15, 2013... His 278 yards passing in the first half were his second most in either half behind only his 335-yard output in the first half against the Redskins in 2013...With Lacy (123) and Cobb (126) both recording 100-yard days, it marked the first time Green Bay had a RB/WR duo each register 100 yards receiving in the same game since RB Eddie Lee Ivery (128) and WR Aundra Thompson (102) accomplished the feat on Oct. 12, 1980, at Tampa Bay... Sustained a hamstring injury on a 7-yard scramble that picked up a first down with about nine minutes left in the third quarter, but remained in the game...Scored on a 14-yard run with 5:07 left in the contest, his first rushing TD since Dec. 23, 2012, vs. Tennessee.

▶vs. Chicago Bears (11/9): Tied the franchise single-game record with six TD passes (Rodgers, Matt Flynn), with all of them coming in the first half as he tied the NFL record (Raiders QB Daryle Lamonica, first half, 1969) for the most in a half...Completed TD passes to five different players, a franchise record...Threw TD passes of 73, 40 and 56 yards, becoming the first Green Bay QB to throw three or more TD passes of 40-plus vards since Cecil Isbell had four vs. the Chicago Cardinals on Nov. 1, 1942... The 73-yard TD pass to Nelson early in the second guarter was his 16th career TD pass of 70-plus yards, the most in NFL history as he surpassed Manning and Favre (15 each)...With his six TD passes, he brought his season total to 10 TDs and zero INTs against the Bears, the first QB in NFL history to throw 10 TDs and no INTs against an opponent in a single season...Racked up 315 passing vards in the first half, the second-best total of his career for either half behind only his 335-yard output vs. Washington in the first half on Sept. 15, 2013...Departed the game with just under 11 minutes remaining in the third quarter (coach's decision), finishing the evening with 315 yards and six TDs on 18-of-27 passing for a 145.8 passer rating...Despite injuring his hamstring in the Week 8 game at New Orleans, showed no effects as he utilized his scrambling ability to elude DE Willie Young on his 4-yard TD pass to Quarless in the first quarter and as he rolled to his right to make a throw on the run on his 40-yard strike to Nelson in the second quarter...Posted his 10th straight zero-INT game at Lambeau Field as he brought his streak to 286 attempts without an INT at the stadium...Completed 5 of 7 passes for 108 yards and three TDs on third down (153.3 rating), which combined with his outing at Chicago earlier in the season, gave him a perfect 158.3 rating against the Bears on third down this season (12 of 14, 187 yards, five TDs)...Was named NFC Offensive Player of the Week for his performance, the third time on the season he earned the weekly award and the 11th time he has received the honor in his career.

▶vs. Philadelphia Eagles (11/16): Completed 22 of 36 passes for 341 yards and three TDs with no INTs for a 120.3 passer rating...It marked his seventh game with three-plus TDs/zero INTs on the season, tying him for second in NFL history behind only Brady's eight games in 2007...With 36 attempts and no interceptions, brought his streak of passes at home without an interception to 322, an NFL record as he surpassed Brady's mark of 288 attempts at home from 2002-04...Also further extended his NFL record for TD passes at home without an INT to 29...Threw for 279 yards in the first half, making him the only QB in the last 25 seasons (1990-2014) to throw for 275-plus yards in the first half of three games in a season (he has done it in three straight)...Threw a 6-yard TD pass to Adams in the first guarter, a 27-varder to Nelson in the second guarter and a 32-varder to Lacy in the fourth guarter...Found Nelson for a 64-yard gain down the right sideline on the third play of the game to help set up a Mason Crosby FG as the Packers scored on their opening drive for the fifth straight game... Added 32 rushing yards on three carries (10.7 avg.), picking up a pair of first downs...Matched his season-long with a 16-yard scramble in the second quarter...Departed the game early in the fourth quarter (coach's decision) with the Packers leading 53-20.

89 Richard Rodgers, TE, Rookie, California

- Played tight end for his first two seasons at California before moving to inside receiver as a junior in 2013, where he caught a career-high 39 passes for a career-best 608 yards (15.6 avg.) and a TD.
- Led the Golden Bears with 11 receptions of 20-plus yards in 2013.
- Appeared in 35 games with 11 starts during his three seasons at Cal and finished with 59 receptions for 896 yards (15.2 avg.) and two TDs.
- **2014 Season:** Has played in all 10 games with five starts and has 10 catches for 136 yards (13.6 avg.).
- ▶at Seattle Seahawks (9/4): Became the first Green Bay rookie TE to start a season opener since Jackie Harris opened in a two-tight-end set in 1990...Left the game due to a neck injury sustained in the second quarter, but did return to action...Saw 20 snaps on offense.
- ▶vs. N.Y. Jets (9/14): Started, appearing on 34 plays, and helped protect QB Aaron Rodgers as he threw for 346 yards and three TDs with no INTs.
- ►at Detroit Lions (9/21): Started and appeared on 11 offensive snaps. ►at Chicago Bears (9/28): Started and posted the first two receptions of his career, with both coming on Green Bay's opening drive...Hauled in a 9-yarder on the Packers' first offensive play and then caught a deep pass that went for 43 yards on the next snap, the longest reception by a rookie tight end in franchise history.
- ►vs. Minnesota Vikings (10/2): Appeared on 19 offensive plays but did not record any statistics.
- ▶at Miami Dolphins (10/12): Played 34 snaps on offense.
- ▶vs. Carolina Panthers (10/19): Playing against his father, Richard Sr. (special teams coordinator for the Panthers), appeared on 32 plays and caught a 1-yard pass...Also helped the offense rush for 122 yards on 30 carries (4.1 avg.)...Delivered a punishing block on S Roman Harper to help spring WR Randall Cobb for extra yardage on his season-long 47-yard reception in the second quarter.
- ▶at New Orleans Saints (10/26): Played 34 snaps and registered a career-high four catches for a career-best 58 yards (14.5 avg.)...Lined up in the slot, found an opening down the left sideline for a 22-yard gain to the New Orleans 40 in the second quarter...Added a 14-yard grab over the middle at the end of the drive on third-and-20 to help set up Mason Crosby's 27-yard field goal.
- ▶vs. Chicago Bears (11/9): Started as the Packers opened up with two tight ends (Andrew Quarless)...Played a season-high 51 snaps and caught two passes for 6 yards (3.0 avg.).
- ▶vs. Philadelphia Eagles (11/16): Played 43 snaps and caught a 19-yard pass in the first quarter to convert a third-and-10 on a drive that was later capped off with Rodgers' 6-yard TD pass to WR Davante Adams...On the play, came out of the slot on the right side with S Malcolm Jenkins covering him as Rodgers found him moving to his left for the 19-yard gain to the Philadelphia 16.

37 Sam Shields, CB, 5th Year, Miami

- Had his finest statistical season in 2013, setting new career highs for starts (14), tackles (64), solo tackles (57) and passes defensed (a teamhigh 25), and tied his previous career best with four INTs.
- Entered the NFL as a non-drafted free agent and earned the nickel cornerback job in 2010 as a rookie despite playing defense for just one season in college.
- Has 19 interceptions since 2010 (including playoffs), which ranks No.
 3 in the NFL among active players behind only Seahawks CB Richard Sherman (21) and teammate Tramon Williams (20).
- **2014 Season:** Has started all eight games he has played in at RCB and has posted 32 tackles (26 solo), two interceptions and nine passes defensed (tied for second on the team)...Part of a secondary that has helped Green Bay rank No. 6 in opponent passer rating (80.2) this season.
- ►at Seattle Seahawks (9/4): Appeared on all 70 defensive plays, recording three tackles (one solo) and a team-high two passes defensed.
- ►vs. N.Y. Jets (9/14): Played 70 of 71 defensive snaps and registered a solo tackle and a pass defensed...Part of a secondary that helped limit the

- Jets to 166 net passing yards.
- ▶at Detroit Lions (9/21): Appeared on 74 of 75 defensive snaps and helped limit WR Calvin Johnson to 82 yards on six receptions, his lowest vardage total of the season...Posted a season-high six tackles (all solo).
- ▶at Chicago Bears (9/28): Recorded five tackles (three solo) and tied his career high with four passes defensed, appearing on all 78 defensive plays...Helped limit WR Brandon Marshall to two receptions for 19 yards (9.5 avg.), Marshall's lowest yardage output in seven career games against Green Bay...Picked off QB Jay Cutler's pass intended for Marshall at the Green Bay 27 late in the third quarter, cutting across the field and returning the pick 62 yards down the right sideline to the Chicago 11, a turnover that set up QB Aaron Rodgers' 3-yard TD pass to WR Randall Cobb...The 62-yard INT return was the longest of Shields' career.
- ►vs. Minnesota Vikings (10/2): Played all 79 defensive snaps and posted a solo tackle...Helped limit the Vikings' top trio of receivers (Greg Jennings, Cordarrelle Patterson and Jarius Wright) to a combined 66 yards on seven receptions (9.4 avg.).
- ▶at Miami Dolphins (10/12): Posted two tackles (one solo) and his second interception of the season...Late in the second quarter, ran stride for stride with WR Brian Hartline and made a leaping interception of QB Ryan Tannehill's deep pass intended for Hartline at the Green Bay 32...Left the game with just under four minutes remaining in the third quarter due to a knee injury and did not return.
- ▶vs. Carolina Panthers (10/19): Inactive due to the knee injury.
- ▶at New Orleans Saints (10/26): Inactive (knee) for the second straight game.
- ▶vs. Chicago Bears (11/9): Returned to action after missing two games due to a knee injury, sliding back into his customary starting spot at RCB...Led the secondary with seven tackles (six solo) and added a pass defensed on 60 snaps...The pass defensed came when he nearly intercepted Cutler's pass intended for WR Alshon Jeffery near the goal line on fourth-and-goal from the 6 with just under eight minutes remaining in the first quarter.
- ▶vs. Philadelphia Eagles (11/16): Started and played 72 snaps, tied for second most on the team...Registered seven tackles (all solo), including a stop of WR Jeremy Maclin for a 1-yard loss on a fourth-quarter pass.

71 Josh Sitton, G, 7th Year, Central Florida

- Was named second-team All-Pro by *The Associated Press* last season, the first Green Bay offensive lineman to be honored by *AP* since G Marco Rivera (second team) in 2003.
- Made the transition to left guard in 2013, starting all 16 games there after spending his first five seasons at right guard for the Packers.
- Has started 88 of a possible 90 games since 2009, the most by a Packers offensive lineman over that span.
- Was named to his first career Pro Bowl in 2012, becoming the first Green Bay guard to be selected since Rivera in 2004.
- 2014 Season: Has started all 10 games at LG.
- ►at Seattle Seahawks (9/4): Started at LG and appeared on all 62 offensive plays.
- ▶vs. N.Y. Jets (9/14): Played all 71 snaps and protected QB Aaron Rodgers as he threw for 346 yards, the most posted by a QB against the Jets since Saints QB Drew Brees threw for 382 last season in Week 9.
- ►at Detroit Lions (9/21): Started at LG and played all 53 offensive snaps.
- ▶at Chicago Bears (9/28): Appeared on all 52 snaps and helped protect Rodgers as he threw for 302 yards and four TDs on 22-of-28 passing for a 151.2 passer rating, the third-best single-game mark of Rodgers' career (min. 20 attempts) and the fifth-best rating in franchise history... Part of a line that allowed just one sack for 0 yards on the afternoon and helped the offense score on six of seven possessions.
- ▶vs. Minnesota Vikings (10/2): Helped the offense record 42 points and a season-high 156 rushing yards on 28 attempts (5.6 avg.), including RB Eddie Lacy's season-best 105 yards and two TDs on 13 carries (8.1 avg.)...Lacy's average of 8.1 yards per carry was a career high (min.

10 attempts) and was the best average by a Green Bay RB in a 100-yard game since Brandon Jackson rushed for 115 yards on 10 attempts (11.5 avg.) at Washington on Oct. 10, 2010...Delivered a cut block on DT Linval Joseph to help spring Lacy for a 17-yard run in the first quarter...Sealed off DT Sharrif Floyd on Lacy's season-long 28-yard run in the first quarter...Played 44 of 54 offensive snaps, departing with just over 10 minutes remaining (coach's decision) and the Packers leading 42-10.

▶at Miami Dolphins (10/12): Appeared on all 80 snaps and was part of a line that helped the Green Bay offense rack up a season-high 27 first downs, 369 total yards and a 37:12 time of possession, the best mark by the Packers since Week 8 last season at Minnesota (40:54).

▶vs. Carolina Panthers (10/19): Started and helped the offense score TDs on four of its first five possessions as Green Bay got out to a 28-0 lead...Blocked for Rodgers as he completed 19 of 22 passes for 255 yards and three TDs, a career-high completion percentage of 86.4 and a passer rating of 154.5 that was the second best of his career (min. 20 attempts)... Played 49 of 58 offensive snaps, departing after Green Bay's final drive of the third quarter (coach's decision).

▶at New Orleans Saints (10/26): Started and played 66 of 68 snaps, helping protect Rodgers on his way to 418 yards on 28-of-39 passing, the second-best yardage output of the QB's career and tied for the third-best total in franchise history...Helped Lacy (123) and WR Randall Cobb (126) become the first Green Bay RB/WR duo to both post 100 yards receiving in the same game since RB Eddie Lee Ivery (128) and WR Aundra Thompson (102) did so at Tampa Bay on Oct. 12, 1980...Did not play on Green Bay's final series (two snaps) due to a toe injury.

▶vs. Chicago Bears (11/9): Was in the starting lineup despite missing practice time during the week due to the toe injury sustained at New Orleans in Week 8...Played 44 snaps, helping the offense rack up 55 points, which is tied for the third most in franchise history, and 451 total yards...Part of a line that didn't allow a sack and helped Rodgers throw for six TDs, which tied the single-game franchise record, with all of them coming in the first half as he tied Raiders QB Daryle Lamonica (1969) for the most in a first half in NFL history...Helped the offense score TDs on each of its first five possessions on the way to a 42-0 halftime lead, which tied the second-biggest halftime lead in league history...Got up the field to block LB Jonathan Bostic and help spring Lacy on a second-quarter screen pass that he took 56 yards for a touchdown.

▶vs. Philadelphia Eagles (11/16): Started and played 57 snaps, departing in the fourth quarter (coach's decision) with the Packers holding a 53-20 lead...Helped the offense register 475 total yards, its second-highest output of the season, and 53 points as the Packers posted back-to-back 50-point games for the first time in franchise history...Protected Rodgers as he was sacked just once and as he threw for 341 yards and three TDs with no INTs, his seventh game on the season with three-plus TDs/zero INTs (tied for second in NFL history behind only Tom Brady's eight in 2007).

44 James Starks, RB, 5th Year, Buffalo

- Rushed for 493 yards and a career-high three TDs on 89 carries in 2013, an average of 5.54 yards per carry that ranked No. 1 in the NFL among players with 80-plus attempts.
- Was tied for No. 2 in the NFL last season with three TD runs of 20-plus yards, trailing only Eagles RB LeSean McCoy (four).
- Rushed for a team-high 1,326 yards over the past three seasons (2011-13), highlighted by his club-high 578 rushing yards in 2011.
- Posted a league-leading 315 rushing yards in the 2010 postseason, third
 most ever by a rookie RB in the postseason behind only Washington's
 Timmy Smith (342 in 1987) and Baltimore's Jamal Lewis (338 in 2000).
 2014 Season: Has played in all 10 games and has 212 rushing yards and

a TD on 57 attempts (3.7 avg.) and nine catches for 48 yards (5.3 avg.)...
Has led the team in rushing in two games this season.

►at Seattle Seahawks (9/4): Led the team with 37 yards on just seven carries (5.3 avg), adding two receptions for 11 yards (5.5 avg.).

▶vs. N.Y. Jets (9/14): Saw limited action on offense, but did not record

any statistics.

►at Detroit Lions (9/21): Led the team with 38 rushing yards on eight attempts (4.8 avg.), including a 15-yard run off right tackle in the second quarter.

►at Chicago Bears (9/28): Saw limited action on offense and special teams.

▶vs. Minnesota Vikings (10/2): Posted season highs for rushing attempts (12) and rushing yards (46), and added two receptions for 2 yards (1.0 avg.).

▶at Miami Dolphins (10/12): Rushed for 31 yards on eight carries (3.9 avg.) and added two receptions for 11 yards (5.5 avg.)...Posted two key plays on Green Bay's game-winning 60-yard TD drive, picking up 12 yards on a carry on the first play of the series and then later catching a pass over the middle at the 28 and fighting his way to the Miami 20 for a 10-yard gain to convert a third-and-10.

▶vs. Carolina Panthers (10/19): Rushed for 36 yards on seven carries (5.1 avg.), highlighted by his first TD of the season, a 13-yard TD run late in the first quarter...Took the handoff from Rodgers, bounced it out to the left and then ran through tackle attempts by S Thomas DeCoud and CB Melvin White to get into the end zone...Also had a 7-yard reception... Departed the game midway through the third quarter with an ankle injury and did not return.

▶at New Orleans Saints (10/26): Played 14 snaps and rushed for 5 yards on two carries (2.5 avg.).

►vs. Chicago Bears (11/9): Saw action on 10 plays, carrying five times for 10 yards (2.0 avg.) on the evening.

►vs. Philadelphia Eagles (11/16): Rushed for 9 yards on eight carries (1.1 avg.) and caught two passes for 17 yards (8.5 avg.), including a season-long 14-varder from QB Matt Flynn in the fourth guarter.

65 Lane Taylor, G, 2nd Year, Oklahoma State

- One of three non-drafted rookie free agents to make Green Bay's openingday roster in 2013, he went on to appear in 10 games last season.
- Played primarily on special teams but also saw limited action at right quard in his first season.

2014 Season: Has played in all 10 games, seeing action on offense and special teams.

▶at Seattle Seahawks (9/4): Saw limited action on special teams.

▶vs. N.Y. Jets (9/14): Appeared on 10 plays on special teams.

▶at Detroit Lions (9/21): Played six snaps on special teams.

▶vs. Minnesota Vikings (10/2): Saw the most significant action of his career on offense, appearing on 10 snaps at LG for Josh Sitton (coach's decision) in the fourth quarter...Entered the game with just over 10 minutes remaining.

▶at Chicago Bears (9/28): Appeared on 13 plays on special teams.

► at Miami Dolphins (10/12): Appeared on 10 snaps on special teams. ► vs. Carolina Panthers (10/19): Played nine snaps at LG for Sitton (coach's decision) in the fourth quarter after the veteran departed following Green Bay's final drive of the third quarter.

▶at New Orleans Saints (10/26): Saw the most extensive action of his career, taking over at right guard for an injured T.J. Lang (ankle) following the first series of the game...Played 63 of 68 offensive snaps, helping protect QB Aaron Rodgers on his way to 418 yards on 28-of-39 passing, the second-best yardage output of the QB's career and tied for the third-best total in franchise history...Helped RB Eddie Lacy (123) and WR Randall Cobb (126) become the first Green Bay RB/WR duo to both post 100 yards receiving in the same game since RB Eddie Lee Ivery (128) and WR Aundra Thompson (102) did so at Tampa Bay on Oct. 12, 1980.

▶vs. Chicago Bears (11/9): Saw time on offense and special teams, playing 23 snaps at RG in the second half in place of Lang (coach's decision)...Helped the Packers rush for 66 yards on 12 carries (5.5 avg.) in the fourth quarter.

►vs. Philadelphia Eagles (11/16): Came in for RG T.J. Lang midway through the fourth quarter and played 12 snaps...Also appeared on 10 plays on special teams.

16 Scott Tolzien, QB, 4th Year, Wisconsin

- Was on Green Bay's practice squad for the first eight games in 2013 before being signed to the active roster, appearing in three games with two starts on the season.
- Threw for 339 yards in his first career start (at N.Y. Giants, Week 11), the most by a Green Bay QB in his first start with the team in franchise history. Posted 619 passing yards in his first two NFL games, the most in franchise history and the fourth most in NFL history.
- Was on San Francisco's 53-man roster for the 2011-12 seasons, but did not appear in a game for the 49ers.
- 2014 Season: Inactive as the third QB for all 10 games.
- ►at Seattle Seahawks (9/4) vs. Philadelphia Eagles (11/16): Inactive (healthy scratch).

73 JC Tretter, C/G, 2nd Year, Cornell

- Spent the majority of his rookie campaign on reserve/physically unable to perform after sustaining a significant ankle injury during the first practice of Organized Team Activities in the spring.
- Returned to practice on Nov. 19 and was activated to the 53-man roster on Dec. 10. Was a gameday inactive for the final three regular-season games and the Packers' playoff contest.
- **2014 Season:** Was activated to the 53-man roster from injured reserve/ designated for return on Nov. 3...Has played in two games.
- ▶at Seattle Seahawks (9/4): Was placed on injured reserve/designated for return the day before the game.
- ▶vs. Chicago Bears (11/9): Made his NFL debut, playing 23 snaps on offense and nine on special teams...Entered the game at LG in the third quarter in place of Josh Sitton (coach's decision) and then kicked out to LT in the fourth quarter for David Bakhtiari (coach's decision) with Garth Gerhart at LG...Helped the Packers rush for 66 yards on 12 carries (5.5 avg.) in the fourth quarter.
- ▶vs. Philadelphia Eagles (11/16): Came in for LT David Bakhtiari midway through the fourth quarter and played 12 snaps...Also appeared on 10 plays on special teams.

38 Tramon Williams, CB, 8th Year, Louisiana Tech

- Has 21 interceptions since 2010 (including playoffs), which is tied for No. 1 in the NFL over that span (Seahawks CB Richard Sherman) among active players.
- Has started 56 consecutive regular-season games for the Packers, the longest active streak with Green Bay among players on the defensive side of the ball.
- Ranked No. 1 in the NFL with a combined nine interceptions in 2010 (six in regular season, three in postseason).
- Posted 63 tackles, six interceptions and 23 passes defensed on his way to being selected to his first Pro Bowl in 2010 as an injury replacement.
- **2014 Season:** Has started all 10 games at LCB and has registered 54 tackles (40 solo), two interceptions and a team-high 10 passes defensed... Part of a secondary that has helped Green Bay rank No. 6 in the NFL in opponent passer rating (80.2) this season.
- ►at Seattle Seahawks (9/4): Played all 70 defensive snaps and registered three tackles (all solo) and a pass defensed.
- ▶vs. N.Y. Jets (9/14): Appeared on 70 of 71 defensive plays and recorded six tackles (four solo), two QB hits, an interception and two passes defensed...His interception proved to be a momentum-turning play, one that came with the Jets driving late in the first half with a 21-9 lead... Jumped in front of TE Zach Sudfeld to pick off QB Geno Smith's pass at the Green Bay 3...The turnover would turn into seven points as the Packers drove 97 yards in 10 plays to cut the Jets' halftime lead to 21-16.
- ▶at Detroit Lions (9/21): Played all 75 defensive snaps and and helped limit WR Calvin Johnson to 82 yards on six receptions, his lowest yardage total of the season...Led the secondary with eight tackles (seven solo) and added a pass defensed.
- ►at Chicago Bears (9/28): Appeared on all 78 defensive snaps and registered eight tackles (four solo) and two passes defensed...Helped limit

- WR Brandon Marshall to two receptions for 19 yards (9.5 avg.), Marshall's lowest yardage output in seven career games against Green Bay...Jumped a route to deflect QB Jay Cutler's pass intended for WR Josh Morgan near the Green Bay 20 in the third quarter, a deflection that went into the hands of LB Clay Matthews at the 25 and was returned 40 yards to the Chicago 35.
- ▶vs. Minnesota Vikings (10/2): Played all 79 defensive snaps and posted a season-high nine tackles (eight solo) and two passes defensed... Helped limit the Vikings' top trio of receivers (Greg Jennings, Cordarrelle Patterson and Jarius Wright) to a combined 66 yards on seven receptions (9.4 avg.).
- ▶at Miami Dolphins (10/12): Appeared on 35 snaps, recording four tackles (three solo), before departing the game with just over three minutes remaining in the third quarter (ankle) and did not return.
- ►vs. Carolina Panthers (10/19): Despite not practicing two days and being limited in the other practice due to an ankle injury, started his 53rd consecutive regular-season game...Recorded two tackles (one solo) and a pass defensed.
- ▶at New Orleans Saints (10/26): Started and played 67 of 68 snaps, recording six tackles (four solo) and a fumble recovery...Recovered a FB Erik Lorig fumble at the Green Bay 16 on a third-and-2, one that was forced by DT Letroy Guion, with just over a minute remaining in the contest.
- ▶vs. Chicago Bears (11/9): Appeared on 52 plays and registered two solo tackles.
- ▶vs. Philadelphia Eagles (11/16): Played 60 snaps, recording six tackles (four solo) and an interception...Matched up against WR Jeremy Maclin in the fourth quarter, got in front of him as Maclin slipped to pick off QB Mark Sanchez's pass near the sideline.

National Football League Game Summary

NFL Copyright © 2014 by The National Football League. All rights reserved. This summary and play-by-play is for the express purpose of assisting media in their coverage of the game; any other use of this material is prohibited without the written permission of the National Football League. Updated: 11/17/2014

Start Time: 3:25 PM CST Date: Sunday, 11/16/2014 Philadelphia Eagles at Green Bay Packers

at Lambeau Field, Green Bay, WI

Game Day Weather -

Game Weather: Cloudy

Temp: 28° F (-2.2° C) Humidity: 72%, Wind: SW 13 mph

Played Outdoor on Turf: DD GrassMaster Wind Chill: 17

Officials -

Referee: Cheffers, Carl (51) Umpire: Wash, Undrey (96) Head Linesman: Payne, Kent (79) Line Judge: Seeman, Jeff (45) Side Judge: Hayes, Laird (125) Field Judge: Freeman, Brad (88)

Back Judge: Prukop, Todd (30) Replay Official: Stewart, Charles ()

- Lineups

		Philadelphia Eagles				Green B	ay Packers		
	Offense		Defense			Offense			Defense
WR	14 R.Cooper	DE	91 F.Cox	WR	87	J.Nelson	NT	98	L.Guion
LT	71 J.Peters	NT	96 B.Logan	WR	17	D.Adams	RDE	76	M.Daniels
LG	69 E.Mathis	DE	72 C.Thornton	LT	69	D.Bakhtiari	LOLB	56	J.Peppers
С	62 J.Kelce	OLB	98 C.Barwin	LG	71	J.Sitton	BLB	50	A.Hawk
RG	64 M.Tobin	ILB	50 C.Matthews	C	63	C.Linsley	MLB	52	C.Matthews
RT	65 L.Johnson	ILB	95 M.Kendricks	s RG	70	T.Lang	ROLB	53	N.Perry
TE	87 B.Celek	OLB	58 T.Cole	RT	75	B.Bulaga	LCB	38	T.Williams
WR	18 J.Maclin	СВ	24 B.Fletcher	TE	81	A.Quarless	RCB	37	S.Shields
WR	81 J.Matthews	СВ	26 C.Williams	WR	18	R.Cobb	3CB	33	M.Hyde
QB	3 M.Sanchez	S	29 N.Allen	QB	12	A.Rodgers	SS	42	M.Burnett
RB	25 L.McCoy	S	27 M.Jenkins	RB	27	E.Lacy	FS	21	H.Clinton-Dix

Substitutions Substitutions

K 1 C.Parkey, P 8 D.Jones, WR 11 J.Huff, WR 16 B.Smith, CB 22 B.Boykin, CB 23 N.Carroll, RB 32 C.Polk, S 33 C.Prosinski, S 42 C.Maragos, RB 43 D.Sproles, LS 46 J.Dorenbos, TE 47 T.Burton, LB 51 E.Acho, LB 55 B.Graham, LB 56 B.Braman, T/G 66 A.Gardner, DE 75 V.Curry, TE 85 J.Casey, TE 86 Z.Ertz, DE 93 B.Bair, DT 94 B.Allen

K 2 M.Crosby, P 8 T.Masthay, QB 10 M.Flynn, WR 11 J.Boykin, CB 24 J.Bush, RB 26 D.Harris, S 28 S.Richardson, CB 29 C.Hayward, FB 30 J.Kuhn, CB 31 D.House, RB 44 J.Starks, LB 57 J.Lattimore, LB 58 S.Barrington, LB 59 B.Jones, LS 61 B.Goode, DT 64 M.Pennel, G 65 L.Taylor, C 72 G.Gerhart, C/G 73 J.Tretter, TE 80 J.Perillo, TE 89 R.Rodgers, DT 93 J.Boyd, DE 95 D.Jones, LB/DE 96 M.Neal

Did Not Play -Did Not Play —

QB 2 M.Barkley, C 63 D.Molk, LB 90 M.Smith

 Not Active Not Active -

QB 9 N.Foles, S 28 E.Wolff, DB 37 J.Watkins, C/G 61 J.Vandervelde, G/T 67 D.Kelly, WR 88 J.Maehl, DE 97 T.Hart

QB 16 S.Tolzien, CB 39 D.Goodson, LB 54 C.Bradford, WR 83 J.Janis, TE 86 B.Bostick, LB 91 J.Elliott, DT 97 L.Robinson

Field Goals (made () & missed) _

C.Parkey	(33) (33)	M.Crosby			(27) (33) 50W	/R	
		1	2	3	4	ОТ	Total
VISITOR:	Philadelphia Eagles	0	6	7	7	0	20
HOME:	Green Bay Packers	17	13	9	14	0	53

Scoring Plays

Team	Qtr	Time	Play Description (Extra Point) (Drive Info)	Visitor	Home
Packers	1	12:58	M.Crosby 27 yd. Field Goal (7-75, 2:02)	0	3
Packers	1	3:33	D.Adams 6 yd. pass from A.Rodgers (M.Crosby kick) (13-88, 6:47)	0	10
Packers	1	2:00	M.Hyde 75 yd. punt return (M.Crosby kick)	0	17
Eagles	2	13:08	C.Parkey 33 yd. Field Goal (10-44, 3:52)	3	17
Packers	2	10:39	J.Nelson 27 yd. pass from A.Rodgers (M.Crosby kick) (6-80, 2:29)	3	24
Packers	2	2:00	E.Lacy 1 yd. run (kick aborted) (10-80, 5:43)	3	30
Eagles	2	0:00	C.Parkey 33 yd. Field Goal (9-65, 2:00)	6	30
Packers	3	7:53	M.Crosby 33 yd. Field Goal (9-48, 4:21)	6	33
Packers	3	5:56	J.Peppers 52 yd. interception return (kick blocked)	6	39

National Football League Game Summary

NFL Copyright © 2014 by The National Football League. All rights reserved. This summary and play-by-play is for the express purpose of assisting media in their coverage of the game; any other use of this material is prohibited without the written permission of the National Football League.

Updated: 11/17/2014

Eagles	3	2:21	J.Matthews 10 yd. pass from M.Sanchez (C.Parkey kick) (10-80, 3:35)	13	39
Packers	4	14:40	E.Lacy 32 yd. pass from A.Rodgers (M.Crosby kick) (6-80, 2:41)	13	46
Packers	4	10:39	C.Hayward 49 yd. fumble return (M.Crosby kick)	13	53
Eagles	4	7:20	J.Maclin 20 yd. pass from M.Sanchez (C.Parkey kick) (10-80, 3:19)	20	53
Paid Attendan	ce: 78,27	0		Tim	ne: 3:04

Final Individual Statistics

	Phila	delpl	nia Ea	gles							Gre	en Ba	y Pac	kers			
RUSHING		•	ATT	YDS	AVG	LG	TD	RUSH	IING				ATT	YDS	AVG	LG	TD
L.McCoy			23	88	3.8	13	0	E.Lacy	/				10	69	6.9	37	1
D.Sproles			2	21	10.5	13	0	A.Rod	gers				3	32	10.7	16	0
M.Sanchez			3	0	0.0	0	0	J.Starl	ks				8	9	1.1	7	0
C.Polk			3	0	0.0	3	0	J.Kuhr					1	3	3.0	3	0
							_	M.Flyr	nn				3	-3	-1.0	-1	0
Total			31	109	3.5	13	0	Total					25	110	4.4	37	1
PASSING	ATT	СМР	YDS	SK/YD	TD L	G IN	RT	PASS	ING		ATT	СМР	YDS	SK/YD	TD L	.G IN	RT
M.Sanchez	44	26	346	3/26	2 4	0 2	80.3	A.Rod	-		36	22	341	1/2		54 0	120.3
Total	44	26	346	3/26	2 4	0 2	80.3	M.Flyr Total	nn		2 38	2 24	26 367	0/0 1/2		14 0 54 0	118.8 121.3
PASS RECEIVING		TAR	REC	YDS	AVG	LG	TD			IVING		TAR	REC	YDS	AVG	LG	TD
J.Maclin		11	9	93	10.3	26	1	R.Cob				13	10	129	12.9	22	0
J.Matthews		8	5	107	21.4	40	1	J.Nels				10	4	109	27.3	64	1
Z.Ertz		7	4	55	13.8	22	0	E.Lacy				4	3	45	15.0	32	1
R.Cooper		6	4	39	9.8	14	0	A.Qua				2	2	35	17.5	24	0
D.Sproles		6	2	23	11.5	16	0	J.Starl				2	2	17	8.5	14	0
L.McCoy		1	1	18	18.0	18	0	D.Ada				2	2	13	6.5	7	1
B.Celek		2	1	11	11.0	11	0	R.Rod	-			2	1	19	19.0	19	0
J.Huff		2	0	0	0.0	0	0	J.Boyk	kin			1	0	0	0.0	0	0
B.Smith		1	0	0	0.0	0	0										
Total		44	26	346	13.3	40	2	Total				36	24	367	15.3	64	3
INTERCEPTIONS			NO	YDS	AVG	LG	TD	INTE	RCEPT	TIONS			NO	YDS	AVG	LG	TD
								J.Pepp					1	52	52.0	52	1
Total			0	0	0	0	0	T.Willi Total	ams				1 2	2 54	2.0 27.0	2 52	0 1
PUNTING	NO	YDS	AVG	NET	ТВ	IN20	LG	PUNT	TNC		NO	YDS	AVG	NET	TB	IN20	LG
		159	39.8	16.0			50					40	40.0	17.0			
D.Jones	4	159	39.0	16.0	1	1	50	T.Mas			1	0	40.0	0.0	0	0	40 0
Total	4	159	39.8	16.0	1	1	50	Total	KLDJ		2	40	20.0	17.0	0	0	40
PUNT RETURNS		NO	YDS	AVG	FC	LG	TD	PUNT	RETU	IRNS		NO	YDS	AVG	FC	LG	TD
D.Sproles		1	6	6.0	0	6		M.Hyd				1	75	75.0	0	75	1
- 10 pr 1100		_					-	R.Cob				0	0	0.0	1	0	0
								[DOW				1	0	0.0	0	0	0
								_	CHBACI	K1		1	0	0.0	0	0	0
Total		1	6	6.0	0	6	0	Total				1	75	75.0	1	75	1
KICKOFF RETURNS		NO	YDS	AVG	FC	LG	TD	KTCK	OFF R	ETURNS		NO	YDS	AVG	FC	LG	TD
C.Polk		4	89	22.3	0	27	0	D.Harı				3	42	14.0	0	18	0
[TOUCHBACK]		6	0	0.0	0	0	0		CHBACI	K 1		1	0	0.0	0	0	0
Total		4	89	22.3	0	27	0	Total	LIDACI	N.		3	42	14.0	0	18	0
DI ''																	
Philadelphia FUMBLES	a Eagles	i		FUM	LOST	· ov	NN-REC	YDS	TD	FORCED	OPP	-REC	YDS	TD	OUT-	BDS	
M.Sanchez				3			1		0	0		0	0	0	'	0	
C.Polk				1			0		0	0		0	0	0		0	
B.Smith				0			1	-	0	0		0	0	0		0	
V.Curry				0			0		0	1		0	0	0		0	
Total				4			2		0	1		0	0	0		0	
)ackere				-		_		·	_		,	J	·		-	
Green Bay F FUMBLES	ackers			FUM	LOST	OV	WN-REC	YDS	TD	FORCED	ОРР	-REC	YDS	TD	OUT-	BDS	
A.Rodgers				2			1		0	0		0	0	0		0	
R.Rodgers				0			1		0	0		0	0	0		0	
Miloageis				Ū			-	J	ŭ	J		ŭ	J	Ū		•	

Final Individual Statistics

J.Boykin	0	0	0	0	0	1	0	0	0	0
C.Hayward	0	0	0	0	0	0	1	49	1	0
N.Perry	0	0	0	0	0	0	1	0	0	0
Total	2	0	2	-14	0	1	2	49	1	0

Final Team Statistics

	Visitor Eagles	Home Packers
TOTAL FIRST DOWNS	22	25
By Rushing	5	6
By Passing	17	18
By Penalty	0	1
THIRD DOWN EFFICIENCY	5-15-33%	8-14-57%
FOURTH DOWN EFFICIENCY	2-3-67%	0-0-0%
TOTAL NET YARDS	429	475
Total Offensive Plays (inc. times thrown passing)	78	64
Average gain per offensive play	5.5	7.4
NET YARDS RUSHING	109	110
Total Rushing Plays	31	25
Average gain per rushing play	3.5	4.4
Tackles for a loss-number and yards	3-4	2-5
NET YARDS PASSING	320	365
Times thrown - yards lost attempting to pass	3-26	1-2
Gross yards passing	346	367
PASS ATTEMPTS-COMPLETIONS-HAD INTERCEPTED	44-26-2	38-24-0
Avg gain per pass play (inc.# thrown passing)	6.8	9.4
KICKOFFS Number-In End Zone-Touchbacks	4-1-1	10-7-6
PUNTS Number and Average	4-39.8	2-20.0
Had Blocked	0	1
FGs - PATs Had Blocked	0-0	0-1
Net Punting Average	16.0	17.0
TOTAL RETURN YARDAGE (Not Including Kickoffs)	6	129
No. and Yards Punt Returns	1-6	1-75
No. and Yards Kickoff Returns	4-89	3-42
No. and Yards Interception Returns	0-0	2-54
PENALTIES Number and Yards	6-53	4-52
FUMBLES Number and Lost	4-2	2-0
TOUCHDOWNS	2	7
Rushing	0	1
Passing	2	3
Interceptions	0	1
Fumbles	0	1
Punt Returns	0	1
EXTRA POINTS Made-Attempts	2-2	5-7
Kicking Made-Attempts	2-2	5-6
Rushing Made-Attempts	0-0	0-1
FIELD GOALS Made-Attempts	2-2	2-3
RED ZONE EFFICIENCY	1-4-25%	2-4-50%
GOAL TO GO EFFICIENCY	0-1-0%	2-3-67%
SAFETIES	0	0
FINAL SCORE	20	53
TIME OF POSSESSION	27:18	32:42

Ball Possession And Drive Chart

Philadelphia Eagles

#	Time Recd	Time Lost		How Ball Obtained	Drive Began	# Play	Yds Gain	Yds Pen	Net Yds	1st Down	Last Scrm	How Given Up
1	12:58	10:20	2:38	Kickoff	PHI 26	6	31	0	31	2	GB 43	Punt
2	3:33	2:00	1:33	Kickoff	PHI 30	3	-5	0	-5	0	PHI 25	Punt
3	2:00	13:08	3:52	Kickoff	PHI 41	10	44	0	44	3	* GB 15	Field Goal
4	10:39	7:43	2:56	Kickoff	PHI 20	7	32	0	32	2	GB 48	Punt
5	2:00	0:00	2:00	Kickoff	PHI 20	9	70	-5	65	3	* GB 15	Field Goal
6	15:00	13:08	1:52	Kickoff	PHI 20	5	35	0	35	1	GB 42	Fumble
7	12:38	12:14	0:24	Punt	PHI 33	3	0	0	0	0	PHI 33	Punt
8	7:53	5:56	1:57	Kickoff	PHI 26	6	22	0	22	2	PHI 48	Interception
9	5:56	2:21	3:35	Kickoff	PHI 20	10	80	0	80	4	* GB 10	Touchdown
10	14:40	14:01	0:39	Kickoff	PHI 20	3	6	0	6	0	PHI 26	Interception
11	12:05	10:39	1:26	Missed FG	PHI 40	4	9	0	9	1	GB 34	Fumble
12	10:39	7:20	3:19	Kickoff	PHI 20	10	80	0	80	4	GB 20	Touchdown
13	2:56	1:49	1:07	Blocked Punt	GB 5	4	0	0	0	0	* GB 4	Downs

(411) Average PHI 32

Green Bay Packers

	_											
#	Time Recd	Time Lost		How Ball Obtained	Drive Began	# Play	Yds Gain	Yds Pen	Net Yds	1st Down	Last Scrm	How Given Up
1	15:00	12:58	2:02	Kickoff	GB 16	7	75	0	75	2	* PHI 9	Field Goal
2	10:20	3:33	6:47	Punt	GB 12	13	83	5	88	6	* PHI 6	Touchdown
3	13:08	10:39	2:29	Kickoff	GB 20	6	80	0	80	4	PHI 27	Touchdown
4	7:43	2:00	5:43	Punt	GB 20	10	62	18	80	6	* PHI 1	Touchdown
5	13:08	12:38	0:30	Fumble	GB 45	3	0	-12	-12	0	GB 33	Punt
6	12:14	7:53	4:21	Punt	GB 37	9	48	0	48	3	* PHI 15	Field Goal
7	2:21	14:40	2:41	Kickoff	GB 20	6	80	0	80	3	PHI 32	Touchdown
8	14:01	12:05	1:56	Interception	PHI 36	4	4	0	4	0	PHI 32	Missed FG
9	7:20	2:56	4:24	Kickoff	GB 22	6	32	-25	7	1	GB 29	Blocked Punt
10	1:49	0:00	1:49	Downs	GB 6	3	-3	0	-3	0	GB 4	End of Game

(262) Average GB 26

^{*} inside opponent's 20

Time of	Possession by Quarter	1st	2nd	3rd	4th	ОТ	Total
Visitor	Philadelphia Eagles	6:11	6:48	7:48	6:31		27:18
Home	Green Bay Packers	8:49	8:12	7:12	8:29		32:42

Kickoff Drive No.-Start Average Eagles: 10 - PHI 24 Packers: 4 - GB 20

Final Defensive Statistics

Philadelphia Eagles			Re	egular	Defensi	ive Pl	lays					S	pecial '	Team	ıs			Misc		
	TKL	AST	СОМВ	SK	/ YDS	TFL	Q	IN	PD	FF	FR	TKL	AST	FF	FR	BL	TKL	AST	FF	FR
C.Williams	7	0	7	0	0	0	0	0	0	0	0	0	0	0	0	0	0	0	0	0
B.Fletcher	4	1	5	0	0	0	0	0	2	0	0	0	0	0	0	0	0	0	0	0
M.Kendricks	4	1	5	0	0	1	0	0	0	0	0	0	0	0	0	0	0	0	0	0
N.Allen	4	0	4	0	0	0	0	0	0	0	0	0	0	0	0	0	0	0	0	0
M.Jenkins	4	0	4	0	0	0	0	0	0	0	0	0	0	0	0	0	0	0	0	0
F.Cox	3	1	4	0	0	0	0	0	0	0	0	0	0	0	0	0	0	0	0	0
B.Boykin	3	0	3	0	0	0	0	0	0	0	0	0	0	0	0	0	0	0	0	0
B.Bair	2	1	3	0	0	0	0	0	0	0	0	0	0	0	0	1	0	0	0	0
B.Allen	2	1	3	0	0	0	0	0	0	0	0	0	0	0	0	0	0	0	0	0
C.Barwin	2	0	2	0	0	1	0	0	0	0	0	0	0	0	0	0	0	0	0	0
V.Curry	1	1	2	1	2	0	0	0	0	1	0	0	0	0	0	0	0	0	0	0
T.Cole	1	1	2	0	0	1	0	0	0	0	0	0	0	0	0	0	0	0	0	0
B.Graham	1	1	2	0	0	0	0	0	0	0	0	0	0	0	0	0	0	0	0	0
E.Acho	1	1	2	0	0	0	0	0	0	0	0	0	0	0	0	0	0	0	0	0
C.Thornton	1	0	1	0	0	0	0	0	1	0	0	0	0	0	0	0	0	0	0	0
B.Logan	1	0	1	0	0	1	0	0	0	0	0	0	0	0	0	0	0	0	0	0
C.Matthews	0	1	1	0	0	0	0	0	0	0	0	0	0	0	0	0	0	0	0	0
C.Maragos	0	0	0	0	0	0	0	0	0	0	0	2	0	0	0	0	0	0	0	0
B.Smith	0	0	0	0	0	0	0	0	0	0	0	1	0	0	1	0	0	0	0	0
J.Huff	0	0	0	0	0	0	0	0	0	0	0	0	1	0	0	0	0	0	0	0
B.Braman	0	0	0	0	0	0	0	0	0	0	0	0	0	0	0	1	0	0	0	0
B.Celek	0	0	0	0	0	0	0	0	0	0	0	0	0	0	0	0	1	0	0	0
J.Maclin	0	0	0	0	0	0	0	0	0	0	0	0	0	0	0	0	1	0	0	0
M.Sanchez	0	0	0	0	0	0	0	0	0	0	0	0	0	0	0	0	0	0	0	1
Total	41	10	51	1	2	4	0	0	3	1	0	3	1	0	1	2	2	0	0	1

TKL = Tackle AST = Assist COMB = Combined QH=QB Hit IN = Interception PD = Pass Defense FF = Forced Fumble FR = Fumble Recovery

Final Defensive Statistics

Green Bay Packers			R	egular	Defens	ive Pla	ays					9	pecial '	Team	ıs			Misc		
	TKL	AST	СОМВ	SK	/ YDS	TFL	QН	IN	PD	FF	FR	TKL	AST	FF	FR	BL	TKL	AST	FF	FR
M.Burnett	7	2	9	0	0	0	0	0	0	0	0	0	1	0	0	0	0	0	0	0
H.Clinton-Dix	5	2	7	0	0	0	0	0	0	0	0	1	0	0	0	0	0	0	0	0
S.Shields	6	0	6	0	0	1	0	0	0	0	0	0	0	0	0	0	0	0	0	0
C.Matthews	4	1	5	1	10	1	2	0	1	0	0	0	0	0	0	0	0	0	0	0
A.Hawk	3	2	5	0	0	0	0	0	0	0	0	0	0	0	0	0	0	0	0	0
M.Hyde	4	0	4	0	0	0	0	0	1	0	0	0	0	0	0	0	0	0	0	0
T.Williams	4	0	4	0	0	0	0	1	1	0	0	0	0	0	0	0	0	0	0	0
L.Guion	3	1	4	1	7	1	1	0	0	0	0	0	0	0	0	0	0	0	0	0
D.Jones	3	0	3	0	0	2	0	0	0	0	0	0	0	0	0	0	0	0	0	0
J.Boyd	3	0	3	0	0	1	0	0	0	0	0	0	0	0	0	0	0	0	0	0
S.Richardson	2	1	3	0	0	0	0	0	0	0	0	1	0	0	0	0	0	0	0	0
M.Neal	2	0	2	1	9	1	1	0	0	0	0	0	0	0	0	0	0	0	0	0
N.Perry	2	0	2	0	0	0	0	0	0	0	1	0	0	0	0	0	0	0	0	0
D.House	2	0	2	0	0	0	0	0	0	0	0	0	0	0	0	0	0	0	0	0
J.Peppers	1	1	2	0	0	0	0	1	1	0	0	0	0	0	0	0	0	0	0	0
C.Hayward	1	0	1	0	0	0	0	0	0	0	1	0	0	0	0	0	0	0	0	0
M.Daniels	1	0	1	0	0	0	0	0	0	0	0	0	0	0	0	0	0	0	0	0
S.Barrington	1	0	1	0	0	1	0	0	0	0	0	0	0	0	0	0	0	0	0	0
B.Jones	0	0	0	0	0	0	0	0	0	0	0	3	1	0	0	0	0	0	0	0
J.Boykin	0	0	0	0	0	0	0	0	0	0	0	1	0	1	0	0	0	0	0	0
J.Lattimore	0	0	0	0	0	0	0	0	0	0	0	0	1	0	0	0	0	0	0	0
A.Rodgers	0	0	0	0	0	0	0	0	0	0	0	0	0	0	0	0	0	0	0	1
R.Rodgers	0	0	0	0	0	0	0	0	0	0	0	0	0	0	0	0	0	0	0	1
Total	54	10	64	3	26	8	4	2	4	0	2	6	3	1	0	0	0	0	0	2

First Half Summary

PERIOD SCORES

TIME OF POSSESSION

		———— Scoring Plays —	
		Carada a Diaca	
Packers	17 13 = 30	Packers	17:01
Eagles	0 6 = 6	Eagles	12:59

Team	Qtr	Time	Play Description (Extra Point) (Drive Info)		Visitor	Home
Packers	1	12:58	M.Crosby 27 yd. Field Goal (7-75, 2:02)		0	3
Packers	1	3:33	D.Adams 6 yd. pass from A.Rodgers (M.Crosby kick) (13-88, 6:47)		0	10
Packers	1	2:00	M.Hyde 75 yd. punt return (M.Crosby kick)		0	17
Eagles	2	13:08	C.Parkey 33 yd. Field Goal (10-44, 3:52)		3	17
Packers	2	10:39	J.Nelson 27 yd. pass from A.Rodgers (M.Crosby kick) (6-80, 2:29)		3	24
Packers	2	2:00	E.Lacy 1 yd. run (kick aborted) (10-80, 5:43)		3	30
Eagles	2	0:00	C.Parkey 33 yd. Field Goal (9-65, 2:00)		6	30
				Philadelphia Eagles	Green Bay Pa	ckers

	Philadelphia Eagles	Green Bay Packers
TOTAL FIRST DOWNS	10	18
First Downs Rushing-Passing-by Penalty	2 - 8 - 0	3 - 14 - 1
THIRD DOWN EFFICIENCY	1-6-17%	5-6-83%
TOTAL NET YARDS	177	314
Total Offensive Plays	33	35
NET YARDS RUSHING	55	37
NET YARDS PASSING	122	277
Gross Yards Passing	148	279
Times thrown-yards lost attempting to pass	3-26	1-2
Pass Attempts-Completions-Had Intercepted	16 - 10 - 0	25 - 18 - 0
Punts-Number and Average	3 - 43	0 - 0
Penalties-Number and Yards	4 - 33	1 - 15
Fumbles-Number and Lost	2 - 0	2 - 0
Red Zone Efficiency	0-2-0%	2-3-67%
Average Drive Start	PHI 27	GB 17

	Ph	iladelpl	nia Eag	les						Gre	en Bay	Packe	rs				
RUSHING			ATT	YDS	AVC	G	LG	TD	RUSHING			ATT	YDS	AV	G	LG	TD
L.McCoy			11	34	3.	1	8	0	E.Lacy			7	21	3.	0	10	1
D.Sproles			2	21	10.	5	13	0	A.Rodgers			2	16	8.	0	16	0
M.Sanchez			1	0	0.0	0	0	0									
Total			14	55	3.9	9	13	0	Total			9	37	4.	1	16	1
PASSING	ATT	СМР	YDS	SK/YD	TD	LG	IN	RT	PASSING	ATT	СМР	YDS	SK/YD	TD	LG	IN	RT
M.Sanchez	16	10	148	3/26	0	40	0	92.7	A.Rodgers	25	18	279	1/2	2	64	0	135.2
Total	16	10	148	3/26	0	40	0	92.7	Total	25	18	279	1/2	2	64	0	135.3
PASS RECEIVING		TAR	REC	YDS	AVO	G	LG	TD	PASS RECEIVING		TAR	REC	YDS	AV	G	LG	TD
J.Matthews		5	2	45	22.	5	40	0	R.Cobb		9	8	97	12.	1	22	0
Z.Ertz		3	2	27	13.	5	15	0	J.Nelson		8	4	109	27.	3	64	1
J.Maclin		2	2	24	12.	0	20	0	A.Quarless		2	2	35	17.	5	24	0
D.Sproles		3	2	23	11.	5	16	0	E.Lacy		3	2	13	6.	5	8	0
L.McCoy		1	1	18	18.	0	18	0	R.Rodgers		1	1	19	19.	0	19	0
R.Cooper		2	1	11	11.0	0	11	0	D.Adams		1	1	6	6.	0	6	1
									J.Boykin		1	0	0	0.	0	0	0
Total		16	10	148	14.	8	40	0	Total		25	18	279	15.	5	64	2

Philadelphia Eagles		Regular Defensive Plays						Special Teams							Misc					
	TKL	AST	СОМВ	SK	/ YDS	TFL	Q	IN	PD	FF	FR	TKL	AST	FF	FR	BL	TKL	AST	FF	FR
M.Jenkins	4	0	4	0	0	0	0	0	0	0	0	0	0	0	0	0	0	0	0	0
C.Williams	4	0	4	0	0	0	0	0	0	0	0	0	0	0	0	0	0	0	0	0
B.Fletcher	3	0	3	0	0	0	0	0	0	0	0	0	0	0	0	0	0	0	0	0
M.Kendricks	3	0	3	0	0	1	0	0	0	0	0	0	0	0	0	0	0	0	0	0
Total	14	0	14	0	0	1	0	0	0	0	0	0	0	0	0	0	0	0	0	0

First Half Summary

Green Bay Packers			R	egular	Defens	ive Pla	ays					S	Special	Team	ıs			Misc		
	TKL	AST	СОМВ	SK	/ YDS	TFL	QН	IN	PD	FF	FR	TKL	AST	FF	FR	BL	TKL	AST	FF	FR
M.Burnett	4	1	5	0	0	0	0	0	0	0	0	0	1	0	0	0	0	0	0	0
H.Clinton-Dix	4	1	5	0	0	0	0	0	0	0	0	0	0	0	0	0	0	0	0	0
L.Guion	3	1	4	1	7	1	1	0	0	0	0	0	0	0	0	0	0	0	0	0
C.Matthews	3	1	4	1	10	1	2	0	0	0	0	0	0	0	0	0	0	0	0	0
Total	14	4	18	2	17	2	3	0	0	0	0	0	1	0	0	0	0	0	0	0

Play By Play First Quarter 11/16/2014

GB wins toss, elects to Receive, and PHI elects to defend the North goal.

C.Parkey kicks 61 yards from PHI 35 to GB 4. D.Harris to GB 16 for 12 yards (C.Maragos).

Green Bay Packers at 15:00, (1st play from scrimmage 14:53)

4-9-PHI 9	(13:01) M.Crosby 27 yard field goal is GOOD, Center-B.Goode, Holder-T.Masthay.	
3-9-PHI 9	(13:07) (No Huddle, Shotgun) A.Rodgers pass incomplete short left to J.Nelson.	
2-9-PHI 9	(13:11) (No Huddle, Shotgun) A.Rodgers pass incomplete short right to J.Nelson.	
<u>1-9-PHI 9</u>	(13:15) (No Huddle, Shotgun) A.Rodgers pass incomplete short left to R.Cobb.	
<u>1-10-GB 27</u>	(13:52) (No Huddle, Shotgun) A.Rodgers pass deep right to J.Nelson to PHI 9 for 64 yards (B.Fletcher).	P2
2-2-GB 24	(14:34) (No Huddle, Shotgun) A.Rodgers pass short left to R.Cobb to GB 27 for 3 yards (C.Williams).	P1
1-10-GB 16	(14:53) (Shotgun) A.Rodgers pass short right to J.Nelson pushed ob at GB 24 for 8 yards (B.Fletcher).	

PHI 0 GB 3, 7 plays, 75 yards, 2:02 drive, 2:02 elapsed

M.Crosby kicks 61 yards from GB 35 to PHI 4. C.Polk to PHI 26 for 22 yards (B.Jones).

Philadelphia Eagles at 12:58, (1st play from scrimmage 12:52)

1-10-PHI 26	(12:52) (Shotgun) M.Sanchez pass short middle to R.Cooper to PHI 37 for 11 yards (M.Burnett).	P1
<u>1-10-PHI 37</u>	(12:33) (No Huddle, Shotgun) L.McCoy left end pushed ob at PHI 40 for 3 yards (N.Perry).	
2-7-PHI 40	(12:21) (No Huddle, Shotgun) M.Sanchez pass deep left to J.Maclin to GB 40 for 20 yards (M.Hyde).	P2
<u>1-10-GB 40</u>	(11:41) (No Huddle, Shotgun) L.McCoy left tackle to GB 36 for 4 yards (H.Clinton-Dix).	
2-6-GB 36	(11:13) (No Huddle, Shotgun) M.Sanchez sacked at GB 43 for -7 yards (L.Guion).	
3-13-GB 43	(10:33) (No Huddle, Shotgun) M.Sanchez pass incomplete short left to D.Sproles.	
4-13-GB 43	(10:28) D.Jones punts 31 yards to GB 12, Center-J.Dorenbos, fair catch by R.Cobb.	

Green Bay Packers at 10:20

1-10-GB 12	(10:20) E.Lacy left end pushed ob at GB 13 for 1 yard (M.Kendricks).	
2-9-GB 13	(9:39) (No Huddle) E.Lacy left tackle to GB 13 for no gain (F.Cox).	
3-9-GB 13	(8:57) (No Huddle, Shotgun) A.Rodgers pass deep right to R.Cobb to GB 35 for 22 yards (N.Allen).	P3
<u>1-10-GB 35</u>	(8:16) (No Huddle, Shotgun) E.Lacy up the middle to GB 38 for 3 yards (B.Allen; T.Cole).	
2-7-GB 38	(7:42) (No Huddle, Shotgun) A.Rodgers pass short middle to A.Quarless to GB 49 for 11 yards (B.Bair).	P4
<u>1-10-GB 49</u>	(6:59) (No Huddle, Shotgun) A.Rodgers FUMBLES (Aborted) at GB 44, and recovers at GB 35. A.Rodgers to GB 35 for no gain (C.Barwin).	
2-24-GB 35	(6:13) (No Huddle, Shotgun) A.Rodgers pass short left to R.Cobb to GB 36 for 1 yard (B.Boykin).	
3-23-GB 36	(5:36) (No Huddle, Shotgun) A.Rodgers pass incomplete deep right to J.Nelson.	
	PENALTY on PHI-T.Cole, Defensive Offside, 5 yards, enforced at GB 36 - No Play.	
3-18-GB 41	(5:28) (No Huddle, Shotgun) A.Rodgers pass deep middle to A.Quarless to PHI 35 for 24 yards (N.Allen).	P5
<u>1-10-PHI 35</u>	(4:53) (No Huddle, Shotgun) A.Rodgers pass incomplete deep left to J.Boykin.	
2-10-PHI 35	(4:47) (No Huddle, Shotgun) A.Rodgers pass incomplete short left to J.Nelson.	
3-10-PHI 35	(4:43) (No Huddle) A.Rodgers pass short left to R.Rodgers pushed ob at PHI 16 for 19 yards (M.Jenkins).	P6
<u>1-10-PHI 16</u>	(4:15) (No Huddle) E.Lacy right end to PHI 6 for 10 yards (B.Fletcher). PHI-B.Boykin was injured during the play.	R7
<u>1-6-PHI 6</u>	(3:38) (Shotgun) A.Rodgers pass short right to D.Adams for 6 yards, TOUCHDOWN.	P8

PHI 0 GB 10, 13 plays, 88 yards, 1 penalty, 6:47 drive, 11:27 elapsed

M.Crosby kicks 61 yards from GB 35 to PHI 4. C.Polk to PHI 23 for 19 yards (J.Boykin). FUMBLES (J.Boykin), recovered by PHI-B.Smith at PHI 24. B.Smith to PHI 30 for 6 yards (S.Richardson).

Philadelphia Eagles at 3:33, (1st play from scrimmage 3:25)

1-10-PHI 30	(3:25) (Shotgun) L.McCoy left guard to PHI 33 for 3 yards (L.Guion).
2-7-PHI 33	(3:02) (No Huddle, Shotgun) L.McCoy left end to PHI 34 for 1 yard (C.Matthews).
	Penalty on PHI-E.Mathis, Offensive Holding, declined.
3-6-PHI 34	(2:48) (No Huddle, Shotgun) M.Sanchez sacked at PHI 25 for -9 yards (M.Neal).
4-15-PHI 25	(2:18) D.Jones punts 50 yards to GB 25, Center-J.Dorenbos. M.Hyde for 75 yards, TOUCHDOWN.
	PFNALTY on GR Unsportsmanlike Conduct 15 yards enforced between downs

Green Bay Packers at 2:00

M.Crosby extra point is GOOD, Center-B.Goode, Holder-T.Masthay.

M.Crosby extra point is GOOD, Center-B.Goode, Holder-T.Masthay.

PHI 0 GB 17, 0 plays, 75 yards, 0:00 drive, 13:00 elapsed

Philadelphia Eagles at 2:00, (1st play from scrimmage 1:54)

1-10-PHI 41	(1:54) L.McCoy up the middle to PHI 46 for 5 yards (C.Matthews).	
2-5-PHI 46	(1:33) (No Huddle, Shotgun) M.Sanchez pass short middle to J.Matthews to GB 49 for 5 yards (N.Perry, A.Hawk).	P3
<u>1-10-GB 49</u>	(1:06) (No Huddle) L.McCoy left guard to GB 47 for 2 yards (A.Hawk; M.Burnett).	
2-8-GB 47	(:37) (No Huddle, Shotgun) M.Sanchez pass short left to D.Sproles to GB 31 for 16 yards (S.Shields).	P4
<u>1-10-GB 31</u>	(:13) (No Huddle, Shotgun) M.Sanchez pass incomplete short left to J.Matthews (M.Hyde).	
2-10-GB 31	(:08) (No Huddle, Shotgun) M.Sanchez pass short right to L.McCoy to GB 13 for 18 yards (H.Clinton-Dix).	P5

END OF QUARTER		Time	F.	irst D	owns		Efficiencies			
	Score	Poss	R	P	X	T	3 Down	4 Down		
Philadelphia Eagles	0	6:11	0	5	0	5	0/2	0/0		
Green Bay Packers	17	8:49	1	7	0	8	3/4	0/0		

Second Quarter Play By Play 11/16/2014

Philadel	nhia	Fagles	continue	h
FIIIIauei	uma	Lagies	Comuniu	zu

4-12-GB 15	(13:13) C.Parkev 33 vard field goal is GOOD, Center-J.Dorenbos, Holder-D.Jones,
3-2-GB 5	(13:51) (No Huddle) M.Sanchez sacked at GB 15 for -10 yards (C.Matthews).
2-9-GB 12	(14:29) (No Huddle, Shotgun) M.Sanchez pass short right to D.Sproles to GB 5 for 7 yards (L.Guion).
1-10-GB 13	(15:00) (Shotgun) L.McCoy right end to GB 12 for 1 yard (H.Clinton-Dix; C.Matthews).

PHI 3 GB 17, 10 plays, 44 yards, 3:52 drive, 1:52 elapsed

C.Parkey kicks 57 yards from PHI 35 to GB 8. D.Harris to GB 20 for 12 yards (B.Smith, J.Huff).

Green Bay Packers at 13:08, (1st play from scrimmage 13:01)

(13:01) E.Lacy right tackle to GB 26 for 6 yards (B.Graham).	
(12:23) (No Huddle, Shotgun) A.Rodgers pass short left to R.Cobb to GB 40 for 14 yards (C.Williams).	Р9
Penalty on PHI-C.Thornton, Defensive Offside, declined.	
(12:02) (No Huddle) A.Rodgers pass deep middle to R.Cobb to PHI 38 for 22 yards (E.Acho).	P10
(11:21) (No Huddle, Shotgun) A.Rodgers pass incomplete short middle to J.Nelson (C.Thornton).	
(11:17) (Shotgun) A.Rodgers pass short left to R.Cobb pushed ob at PHI 27 for 11 yards (C.Williams).	P11
(10:45) (No Huddle, Shotgun) A.Rodgers pass deep right to J.Nelson for 27 yards, TOUCHDOWN.	P12
PENALTY on PHI-B.Logan, Encroachment, 5 yards, enforced between downs.	
	 (12:23) (No Huddle, Shotgun) A.Rodgers pass short left to R.Cobb to GB 40 for 14 yards (C.Williams). Penalty on PHI-C.Thornton, Defensive Offside, declined. (12:02) (No Huddle) A.Rodgers pass deep middle to R.Cobb to PHI 38 for 22 yards (E.Acho). (11:21) (No Huddle, Shotgun) A.Rodgers pass incomplete short middle to J.Nelson (C.Thornton). (11:17) (Shotgun) A.Rodgers pass short left to R.Cobb pushed ob at PHI 27 for 11 yards (C.Williams). (10:45) (No Huddle, Shotgun) A.Rodgers pass deep right to J.Nelson for 27 yards, TOUCHDOWN.

PHI 3 GB 24, 6 plays, 80 yards, 2:29 drive, 4:21 elapsed

M.Crosby kicks 60 yards from GB 40 to end zone, Touchback.

Philadelphia Eagles at 10:39

1-10-PHI 20

2-7-PHI 23	(10:16) (No Huddle, Shotgun) L.McCoy right end pushed ob at PHI 31 for 8 yards (T.Williams).	R6
<u>1-10-PHI 31</u>	(9:55) (No Huddle, Shotgun) M.Sanchez pass short left to J.Maclin to PHI 35 for 4 yards (S.Shields).	
2-6-PHI 35	(9:30) (No Huddle, Shotgun) D.Sproles up the middle to PHI 48 for 13 yards (H.Clinton-Dix, J.Peppers).	R7
<u>1-10-PHI 48</u>	(9:00) (No Huddle) L.McCoy right end to GB 48 for 4 yards (M.Burnett).	

2-6-GB 48 (8:32) (No Huddle, Shotgun) L.McCoy right end to GB 48 for no gain (H.Clinton-Dix).

M.Crosby extra point is GOOD, Center-B.Goode, Holder-T.Masthay.

(10:39) L.McCoy right guard to PHI 23 for 3 yards (M.Burnett, L.Guion).

3-6-GB 48 (7:57) (No Huddle, Shotgun) M.Sanchez pass incomplete deep left to J.Matthews.

4-6-GB 48 (7:52) D.Jones punts 48 yards to end zone, Center-J.Dorenbos, Touchback.

Green Bay Packers at 7:43

•		
1-10-GB 20	(7:43) A.Rodgers pass short right to E.Lacy to GB 25 for 5 yards (M.Jenkins).	
2-5-GB 25	(7:08) (No Huddle) A.Rodgers sacked at GB 19 for -6 yards (V.Curry). FUMBLES (V.Curry), recovered by GB-R.Rodgers at GB 17. R.Rodgers to GB 23 for 6 yards (M.Kendricks).	
3-7-GB 23	(6:16) A.Rodgers pass short right to R.Cobb to GB 36 for 13 yards (M.Jenkins).	P13
	Timeout #1 by GB at 05:31.	
<u>1-10-GB 36</u>	(5:31) (Shotgun) A.Rodgers scrambles left end to PHI 48 for 16 yards (M.Kendricks).	R14
<u>1-10-PHI 48</u>	(4:48) (No Huddle, Shotgun) A.Rodgers pass incomplete short left to E.Lacy.	
2-10-PHI 48	(4:43) (Shotgun) A.Rodgers pass short middle to R.Cobb to PHI 37 for 11 yards (B.Boykin).	P15
1 10 DIH 27	(4.04) ALTHER CLASSIC AND LOCAL CONTRACTOR OF A CONTRACTOR OF	

P16

X17

R18

1-10-PHI 37 (4:04) (No Huddle, Shotgun) A.Rodgers pass short left to E.Lacy pushed ob at PHI 29 for 8 yards (C.Williams).

PENALTY on PHI-B.Fletcher, Defensive Pass Interference, 18 yards, enforced at PHI 19 - No Play.

2-2-PHI 29 (3:36) (No Huddle) E.Lacy left end to PHI 29 for no gain (C.Thornton, E.Acho).

3-2-PHI 29

(2:53) (No Huddle, Shotgun) A.Rodgers pass short middle to J.Nelson to PHI 19 for 10 yards (M.Jenkins).

1-10-PHI 19 (2:09) (No Huddle, Shotgun) A.Rodgers pass incomplete deep right to J.Nelson.

(2:04) L.Taylor and J.Tretter reported in as eligible. E.Lacy right tackle for 1 yard, TOUCHDOWN. <u>1-1-PHI 1</u>

M.Crosby extra point is Aborted, Center-B.Goode, Holder-T.Masthay.

Two-Minute Warning

PHI 3 GB 30, 10 plays, 80 yards, 1 penalty, 5:43 drive, 13:00 elapsed

M.Crosby kicks 65 yards from GB 35 to end zone, Touchback.

Philadelphia Eagles at 2:00

1-10-PHI 20	(2:00) (Shotgun) M.Sanchez pass short middle to Z.Ertz to PHI 32 for 12 yards (M.Burnett).	P8
<u>1-10-PHI 32</u>	(2:00) (No Huddle, Shotgun) PENALTY on PHI-L.Johnson, False Start, 5 yards, enforced at PHI 32 - No Play.	
1-15-PHI 27	(1:39) (No Huddle, Shotgun) M.Sanchez FUMBLES (Aborted) at PHI 22, and recovers at PHI 22. M.Sanchez to PHI 22 for no gain (D.Jones).	

	Philadelphia Eagles vs Green Bay Packers at Lambeau Field	
2-20-PHI 22	(1:04) D.Sproles left end to PHI 30 for 8 yards (M.Hyde).	
	Timeout #2 by GB at 00:58.	
3-12-PHI 30	(:58) (Shotgun) M.Sanchez pass short middle to Z.Ertz to PHI 45 for 15 yards (A.Hawk).	P9
	Timeout #1 by PHI at 00:50.	
<u>1-10-PHI 45</u>	(:50) (Shotgun) M.Sanchez pass deep right to J.Matthews to GB 15 for 40 yards (M.Hyde).	P10
1-10-GB 15	(:23) (No Huddle, Shotgun) M.Sanchez pass incomplete short right to J.Matthews.	
2-10-GB 15	(:18) (No Huddle, Shotgun) M.Sanchez pass incomplete short left to R.Cooper.	
3-10-GB 15	(:10) (No Huddle, Shotgun) M.Sanchez pass incomplete short left to Z.Ertz [C.Matthews].	
4-10-GB 15	(:05) C.Parkey 33 yard field goal is GOOD, Center-J.Dorenbos, Holder-D.Jones.	
	DUI 6 CP 20 0 plays 65 yards 2:00 dviva 15:00 classed	

		111100	D 50,	piay	s, 05 J	ai us,	2.00 uiive, i.	.oo ciapsci
END OF QUARTER		Time	F	irst D	owns		Effici	encies
	Score	Poss	R	P	\mathbf{X}	T	3 Down	4 Down
Philadelphia Eagles	6	6:48	2	3	0	5	1/4	0/0
Green Bay Packers	30	8:12	2	7	1	10	2/2	0/0

Play By Play Third Quarter 11/16/2014

PHI elects to Receive, and GB elects to defend the South goal.

M.Crosby kicks 65 yards from GB 35 to end zone, Touchback.

Phila	delnhi	a Eagle	es at	15:00

1-10-PHI 20	(15:00) (Shotgun) M.Sanchez pa	ass short right to J.Maclin to PHI 27 for 7	vards (T.Williams).
1 10 1111 20	(15.00) (Bhotgan) Mi.Banenez pt	and short right to silvide in to 1 111 27 101	juius (1. minums).

2-3-PHI 27 (14:45) L.McCoy up the middle to PHI 27 for no gain (J.Peppers).

3-3-PHI 27 (14:14) M.Sanchez pass short right to J.Maclin to GB 47 for 26 yards (M.Burnett).

1-10-GB 47 (13:41) M.Sanchez pass short right to R.Cooper pushed ob at GB 42 for 5 yards (C.Matthews).

2-5-GB 42 (13:14) (No Huddle) M.Sanchez FUMBLES (Aborted) at GB 47, RECOVERED by GB-N.Perry at GB 45. N.Perry to GB 45 for no gain

(B.Celek)

Green Bay Packers at 13:08

1-10-GB 45	(13:08) A.Rodgers p	ass incomplete deer	right to L Nelson ((B. Fletcher)

2-10-GB 45 (13:01) (Shotgun) A.Rodgers pass incomplete short right.

PENALTY on GB-A.Rodgers, Intentional Grounding, 12 yards, enforced at GB 45.

3-22-GB 33 (12:56) (Shotgun) A.Rodgers pass incomplete deep left to R.Cobb.

4-22-GB 33 (12:50) T.Masthay punts 40 yards to PHI 27, Center-B.Goode. D.Sproles to PHI 33 for 6 yards (B.Jones).

Philadelphia Eagles at 12:38

1-10-PHI 33	(12:38) (Shotgun) M.Sanchez pass incomplete short left to D.Sproles (C.Matthews).

2-10-PHI 33 (12:34) (No Huddle, Shotgun) M.Sanchez pass incomplete short right to J.Maclin.

3-10-PHI 33 (12:29) (No Huddle, Shotgun) M.Sanchez pass incomplete deep left to Z.Ertz.

4-10-PHI 33 (12:24) D.Jones punts 30 yards to GB 37, Center-J.Dorenbos, downed by PHI-C.Polk.

Green Bay Packers at 12:14

1-10-GB 37	(12:14) (Shotgun) A.Rodgers scrambles left end to PHI 47 for 16 yards (F.Cox).
------------	--

R19

1-10-PHI 47 (11:31) (No Huddle, Shotgun) A.Rodgers pass incomplete short right to R.Rodgers.

2-10-PHI 47 (11:27) (No Huddle, Shotgun) A.Rodgers pass short left to J.Starks to PHI 44 for 3 yards (C.Williams).

3-7-PHI 44 (10:42) (No Huddle, Shotgun) A.Rodgers pass short middle to D.Adams to PHI 37 for 7 yards (B.Fletcher). P20

1-10-PHI 37 (10:03) (No Huddle, Shotgun) A.Rodgers pass short left to R.Cobb to PHI 17 for 20 yards (N.Allen).

P21

P11

1-10-PHI 17 (9:22) (No Huddle) J.Starks left end to PHI 19 for -2 yards (T.Cole).

2-12-PHI 19 (8:38) (No Huddle, Shotgun) J.Starks left end pushed ob at PHI 15 for 4 yards (C.Williams).

3-8-PHI 15 (8:02) (No Huddle, Shotgun) A.Rodgers pass incomplete short right to R.Cobb (B.Fletcher).

4-8-PHI 15 (7:57) M.Crosby 33 yard field goal is GOOD, Center-B.Goode, Holder-T.Masthay.

PHI 6 GB 33, 9 plays, 48 yards, 4:21 drive, 7:07 elapsed

M.Crosby kicks 66 yards from GB 35 to PHI -1. C.Polk to PHI 26 for 27 yards (B.Jones, J.Lattimore).

Philadelphia Eagles at 7:53, (1st play from scrimmage 7:45)

1-10-PHI 26 (7:45) (Shotgun) M.Sanchez pass short middle to B.Celek to PHI 37 for 11 yards (M.Burnett).

P12

1-10-PHI 37 (7:21) (No Huddle, Shotgun) L.McCoy up the middle to PHI 42 for 5 yards (H.Clinton-Dix). GB-H.Clinton-Dix was injured during the play.

2-5-PHI 42 (7:00) L.McCoy left end to PHI 46 for 4 yards (M.Neal).

3-1-PHI 46 (6:37) (No Huddle, Shotgun) L.McCoy left tackle to PHI 48 for 2 yards (M.Daniels).

R13

1-10-PHI 48 (6:12) (No Huddle, Shotgun) M.Sanchez pass incomplete short right to J.Huff.

2-10-PHI 48 (6:07) (No Huddle, Shotgun) M.Sanchez pass short right intended for B.Celek INTERCEPTED by J.Peppers at GB 48. J.Peppers for 52

yards, TOUCHDOWN.

PENALTY on PHI-M.Sanchez, Low Block, 15 yards, enforced between downs.

Green Bay Packers at 5:56

M.Crosby extra point is Blocked (B.Bair), Center-B.Goode, Holder-T.Masthay.

PHI 6 GB 39, 0 plays, 52 yards, 0:00 drive, 9:04 elapsed

M.Crosby kicks 50 yards from 50 to end zone, Touchback.

Philadelphia Eagles at 5:56

1-10-PHI 20	(5:56) (Shotgun) M.Sanchez pass short right to J.Maclin to PHI 27 for 7 yards (T.Williams, M.Burnett).
2-3-PHI 27	(5:25) (No Huddle, Shotgun) L.McCoy left end to PHI 40 for 13 yards (M.Hyde).

R14 P15

1-10-PHI 40 (5:01) (No Huddle, Shotgun) M.Sanchez pass short middle to R.Cooper to GB 46 for 14 yards (S.Shields).

<u>1-10-GB 46</u> (4:35) (No Huddle) M.Sanchez pass incomplete deep middle to R.Cooper.

2-10-GB 46 (4:29) (No Huddle, Shotgun) M.Sanchez pass short middle to Z.Ertz to GB 40 for 6 yards (A.Hawk).

3-4-GB 40 (4:29) (No Huddle, Shotgun) M.Sanchez pass incomplete short left to D.Sproles.

4-4-GB 40	(3:50) (No Huddle, Shotgun) M.Sanchez pass short middle to Z.Ertz to GB 18 for 22 yards (M.Burnett, H.Clinton-Dix).	P16
	Penalty on GB-L.Guion, Illegal Use of Hands, declined.	
<u>1-10-GB 18</u>	(3:19) (No Huddle) L.McCoy right guard to GB 14 for 4 yards (J.Boyd).	
2-6-GB 14	(2:52) (No Huddle) M.Sanchez pass short right to J.Maclin to GB 10 for 4 yards (T.Williams).	
3-2-GB 10	(2:27) (No Huddle, Shotgun) M.Sanchez pass short left to J.Matthews for 10 yards, TOUCHDOWN.	P17
	C.Parkey extra point is GOOD, Center-J.Dorenbos, Holder-D.Jones.	

R22

R23

PHI 13 GB 39, 10 plays, 80 yards, 3:35 drive, 12:39 elapsed

C.Parkey kicks 65 yards from PHI 35 to end zone, Touchback.

Green Bay Packers at 2:21

1-10-GB 20	(2:21) E.Lacy left end to GB 26 for 6 yards (B.Allen, B.Bair).
2-4-GB 26	(1:35) E.Lacy left tackle to GB 31 for 5 yards (B.Bair, F.Cox).

Timeout #1 by GB at 00:50.

 $\underline{\text{1-10-GB 31}} \hspace{1.5cm} \text{(:50) E.Lacy left tackle pushed ob at PHI 32 for 37 yards (C.Williams)}.$

1-10-PHI 32 (:18) J.Starks left end to PHI 32 for no gain (F.Cox).

END OF QUARTER		First Downs				Efficiencies		
	Score	Poss	R	P	\mathbf{X}	T	3 Down	4 Down
Philadelphia Eagles	13	7:48	2	5	0	7	3/5	1/1
Green Bay Packers	39	7:12	3	2	0	5	1/3	0/0

Fourth Quarter Play By Play 11/16/2014

Green	Bay	Packers	continued
Orcen	Dav	1 ackers	commuca.

2-10-PHI 32 (15:00) A.Rodgers pass incomplete short right.

3-10-PHI 32

(14:52) (Shotgun) A.Rodgers pass short left to E.Lacy for 32 yards, TOUCHDOWN. P24

M.Crosby extra point is GOOD, Center-B.Goode, Holder-T.Masthay.

PHI 13 GB 46, 6 plays, 80 yards, 2:41 drive, 0:20 elapsed

M.Crosby kicks 65 yards from GB 35 to end zone, Touchback.

Philadelphia Eagles at 14:40

1-10-PHI 20	(14:40) (Shotgun) L.McCoy right end to PHI 26 for 6 yards (D.Jones).

2-4-PHI 26 (14:11) (No Huddle, Shotgun) M.Sanchez pass incomplete short right to D.Sproles.

(14:07) (No Huddle, Shotgun) M.Sanchez pass short right intended for J.Maclin INTERCEPTED by T.Williams at PHI 38. T.Williams to PHI 36 3-4-PHI 26

for 2 yards (J.Maclin).

Green Bay Packers at 14:01

1-10-PHI 36	(14:01) I Starks left end to PHI 29 for 7 yards (M Kendricks)
1-10-201 30	C14:01) I STATKS TELL EDG TO PTIL /9 TOF / VARGS UVEN EDGLICKS).

2-3-PHI 29 (12:57) J.Starks up the middle to PHI 32 for -3 yards (B.Logan, B.Graham).

3-6-PHI 32 (12:14) (Shotgun) A.Rodgers pass incomplete short right to J.Nelson.

4-6-PHI 32 (12:10) M.Crosby 50 yard field goal is No Good, Wide Right, Center-B.Goode, Holder-T.Masthay.

Philadelphia Eagles at 12:05

1-10-PHI 40 (12:05) L.McCoy right tackle to PHI 44 for 4 yards (J.Boyd).

2-6-PHI 44 (11:41) (No Huddle, Shotgun) M.Sanchez pass short right to J.Matthews to GB 40 for 16 yards (C.Hayward). P18

P20

R21

P22

P25

1-10-GB 40 (11:14) L.McCoy left end to GB 34 for 6 yards (D.House).

2-4-GB 34 (10:49) (No Huddle, Shotgun) M.Sanchez FUMBLES (Aborted) at GB 39, RECOVERED by GB-C.Hayward at PHI 49. C.Hayward for

49 yards, TOUCHDOWN.

Green Bay Packers at 10:39

M.Crosby extra point is GOOD, Center-B.Goode, Holder-T.Masthay.

PENALTY on PHI-B.Logan, Defensive Offside, 5 yards, enforced between downs.

(10:39) L.McCoy right end to PHI 19 for -1 yards (D.Jones, S.Richardson).

PHI 13 GB 53, 0 plays, 49 yards, 0:00 drive, 4:21 elapsed

M.Crosby kicks 60 yards from GB 40 to end zone, Touchback.

Philadelphia Eagles at 10:39

1-10-PHI 20

4-3-GB 39

1-10-GB 22

2.7 CD 25

2-11-PHI 19	(10:09) (No Huddle) M.Sanchez pass short right to J.Maclin to PHI 18 for -1 yards (S.Shields).	
3-12-PHI 18	(9:40) (No Huddle, Shotgun) M.Sanchez pass deep middle to J.Matthews to GB 46 for 36 yards (S.Richardson).	P19
<u>1-10-GB 46</u>	(9:09) (No Huddle, Shotgun) L.McCoy right end to GB 39 for 7 yards (S.Shields).	
2.3 GB 30	(8.43) (No Huddle, Shotgun) M Sanchaz pass incomplete short middle to I Huff	

2-3-GB 39 (8:43) (No Huddle, Shotgun) M.Sanchez pass incomplete short middle to J.Huff.

3-3-GB 39 (8:39) (No Huddle, Shotgun) M.Sanchez pass incomplete short right to Z.Ertz.

(8:34) (No Huddle, Shotgun) M.Sanchez pass short left to J.Maclin to GB 33 for 6 yards (S.Shields).

(8:09) (No Huddle, Shotgun) M.Sanchez pass short left to R.Cooper pushed ob at GB 24 for 9 yards (D.House). 1-10-GB 33

2-1-GB 24 (7:50) (No Huddle, Shotgun) L.McCoy right end pushed ob at GB 20 for 4 yards (S.Richardson).

1-10-GB 20 (7:28) (No Huddle, Shotgun) M.Sanchez pass short middle to J.Maclin for 20 yards, TOUCHDOWN.

C.Parkey extra point is GOOD, Center-J.Dorenbos, Holder-D.Jones.

(7:16) J.Starks right end to GB 25 for 3 yards (C.Matthews; B.Fletcher).

(6:20) I Vyba ya tha middle to CD 20 for 2 yands (C Doryvin)

PHI 20 GB 53, 10 plays, 80 yards, 3:19 drive, 7:40 elapsed

C.Parkey kicks 61 yards from PHI 35 to GB 4. D.Harris to GB 22 for 18 yards (C.Maragos).

Green Bay Packers at 7:20, (1st play from scrimmage 7:16)

2-7-GD 23	(6.50) J.Kuilli up the initidite to GB 28 for 5 yards (C.Barwill).
3-4-GB 28	(5:48) (Shotgun) M.Flynn pass short left to R.Cobb pushed ob at GB 40 for 12 yards (B.Boykin).
1-10-GB 40	(5:13) J.Starks right end to PHI 45 for 15 yards (C.Barwin).

PENALTY on GB-L.Taylor, Offensive Holding, 10 yards, enforced at GB 40 - No Play.

1-20-GB 30 (4:42) J.Starks left end to GB 30 for no gain (M.Kendricks; V.Curry).

2-20-GB 30 (4:02) M.Flynn pass incomplete deep right to D.Adams.

PENALTY on GB-J.Tretter, Personal Foul, 15 yards, enforced at GB 30 - No Play.

2-35-GB 15 (3:56) J.Starks left tackle to GB 15 for no gain (B.Allen).

3-35-GB 15 (3:14) (Shotgun) M.Flynn pass short left to J.Starks to GB 29 for 14 yards (N.Allen).

Penalty on GB-R.Rodgers, Offensive Pass Interference, declined.

4-21-GB 29 (3:04) T.Masthay punt is BLOCKED by B.Braman, Center-B.Goode, RECOVERED by PHI-M.Jenkins at GB 6. M.Jenkins to GB 5 for 1 yard (H.Clinton-Dix).

Philadelphia Eagles at 2:56

1-5-GB 5 (2:56) C.Polk up the middle to GB 2 for 3 yards (A.Hawk). 2-2-GB 2 (2:27) (No Huddle) C.Polk left end to GB 4 for -2 yards (J.Boyd).

Two-Minute Warning

3-4-GB 4 (2:00) (Shotgun) M.Sanchez pass incomplete short right to B.Smith.

4-4-GB 4 (1:56) (No Huddle) C.Polk right end to GB 5 for -1 yards (S.Barrington). Yard mARKER CHANGED DUE TO CHANGE OF POSSESSION.

Green Bay Packers at 1:49

1-10-GB 6 (1:49) M.Flynn kneels to GB 5 for -1 yards. 2-11-GB 5 (1:08) M.Flynn kneels to GB 4 for -1 yards. 3-12-GB 4 (:32) M.Flynn kneels to GB 3 for -1 yards.

END OF QUARTER		Time	First Downs				Efficiencies	
	Score	Poss	R	P	\mathbf{X}	T	3 Down	4 Down
Philadelphia Eagles	20	6:31	1	4	0	5	1/4	1/2
Green Bay Packers	53	8:29	0	2	0	2	2/5	0/0

Miscellaneous Statistics Report

Philadelphia Eagles vs Green Bay Packers 11/16/2014 at Lambeau Field

Ten Longest Plays for Philadelphia Eagles

Yards	Qtr	Play Start	Play Description
40	2	1-10-PHI 45	(:50) (Shotgun) M.Sanchez pass deep right to J.Matthews to GB 15 for 40 yards (M.Hyde).
36	4	3-12-PHI 18	(9:40) (No Huddle, Shotgun) M.Sanchez pass deep middle to J.Matthews to GB 46 for 36 yards (S.Richardson).
26	3	3-3-PHI 27	(14:14) M.Sanchez pass short right to J.Maclin to GB 47 for 26 yards (M.Burnett).
22	3	4-4-GB 40	(3:50) (No Huddle, Shotgun) M.Sanchez pass short middle to Z.Ertz to GB 18 for 22 yards (M.Burnett, H.Clinton-Dix). Penalty on GB-L.Guion, Illegal Use of Hands, declined.
20	1	2-7-PHI 40	(12:21) (No Huddle, Shotgun) M.Sanchez pass deep left to J.Maclin to GB 40 for 20 yards (M.Hyde).
20	4	1-10-GB 20	(7:28) (No Huddle, Shotgun) M.Sanchez pass short middle to J.Maclin for 20 yards, TOUCHDOWN.
18	1	2-10-GB 31	(:08) (No Huddle, Shotgun) M.Sanchez pass short right to L.McCoy to GB 13 for 18 yards (H.Clinton-Dix).
16	1	2-8-GB 47	(:37) (No Huddle, Shotgun) M.Sanchez pass short left to D.Sproles to GB 31 for 16 yards (S.Shields).
16	4	2-6-PHI 44	(11:41) (No Huddle, Shotgun) M.Sanchez pass short right to J.Matthews to GB 40 for 16 yards (C.Hayward).
15	2	3-12-PHT 30	(158) (Shotgun) M Sanchez pass short middle to 7 Ertz to PHI 45 for 15 yards (A Hawk)

Ten Longest Plays for Green Bay Packers

Yards	Qtr	Play Start	Play Description
64	1	1-10-GB 27	(13:52) (No Huddle, Shotgun) A.Rodgers pass deep right to J.Nelson to PHI 9 for 64 yards (B.Fletcher).
37	3	1-10-GB 31	(:50) E.Lacy left tackle pushed ob at PHI 32 for 37 yards (C.Williams).
32	4	3-10-PHI 32	(14:52) (Shotgun) A.Rodgers pass short left to E.Lacy for 32 yards, TOUCHDOWN.
27	2	1-10-PHI 27	(10:45) (No Huddle, Shotgun) A.Rodgers pass deep right to J.Nelson for 27 yards, TOUCHDOWN.
24	1	3-18-GB 41	(5:28) (No Huddle, Shotgun) A.Rodgers pass deep middle to A.Quarless to PHI 35 for 24 yards (N.Allen).
22	1	3-9-GB 13	(8:57) (No Huddle, Shotgun) A.Rodgers pass deep right to R.Cobb to GB 35 for 22 yards (N.Allen).
22	2	1-10-GB 40	(12:02) (No Huddle) A.Rodgers pass deep middle to R.Cobb to PHI 38 for 22 yards (E.Acho).
20	3	1-10-PHI 37	(10:03) (No Huddle, Shotgun) A.Rodgers pass short left to R.Cobb to PHI 17 for 20 yards (N.Allen).
19	1	3-10-PHI 35	(4:43) (No Huddle) A.Rodgers pass short left to R.Rodgers pushed ob at PHI 16 for 19 yards (M.Jenkins).
16	2	1-10-GB 36	(5:31) (Shotgun) A.Rodgers scrambles left end to PHI 48 for 16 yards (M.Kendricks).

Touchdown Sco	ring Information	Offense	Defense	Special Teams
VISITOR	Philadelphia Eagles	2	0	0
HOME	Green Bay Packers	4	2	1

Player Scoring Information

Club	Player	TD	Rush TD	Rec K	O TD	Punt In TD	t TD	Fum TD	Misc TD	FG	ХP	2Pt Rush	2Pt Rec	Sfty	Points
PHI	C.Parkey	0	0	0	0	0	0	0	0	2	2	0	0	0	8
PHI	J.Matthews	0	0	1	0	0	0	0	0	0	0	0	0	0	6
PHI	J.Maclin	0	0	1	0	0	0	0	0	0	0	0	0	0	6
GB	E.Lacy	0	1	1	0	0	0	0	0	0	0	0	0	0	12
GB	M.Crosby	0	0	0	0	0	0	0	0	2	5	0	0	0	11
GB	D.Adams	0	0	1	0	0	0	0	0	0	0	0	0	0	6
GB	J.Nelson	0	0	1	0	0	0	0	0	0	0	0	0	0	6
GB	M.Hyde	0	0	0	0	1	0	0	0	0	0	0	0	0	6
GB	J.Peppers	0	0	0	0	0	1	0	0	0	0	0	0	0	6

Possession Detail	First H	alf	Second I	Half	Game		
	Visitor	Home	Visitor	Home	Visitor	Home	
Largest Lead	0	27	0	40	0	40	
Drives Leading	0	3	0	6	0	9	
Time of Possession Leading	0:00	14:59	0:00	15:41	0:00	30:40	
Largest Deficit	-27	0	-40	0	-40	0	
Drives Trailing	5	0	8	0	13	0	
Time of Possession Trailing	12:59	0:00	14:19	0:00	27:18	0:00	
Times Score Tied Up		0		0		0	
Lead Changes		1		0		1	

Playtime Percentage

Percent of playtime per player on offense, defense and special teams

	<i>Perce</i> adelphia Eag		offense, defense and	•	a <i>ms</i> en Bay Pack	ers					
		Offense	Defense	Special '	Teams			Offense	Defense	Special	Teams
L Johnson	Т	78 100%		4	12%	B Bulaga	Т	68 100%		10	29%
M Tobin	Т	78 100%		4	12%	C Linsley	С	68 100%		1	3%
J Peters	Т	78 100%				D Bakhtiari	Т	57 84%		10	29%
E Mathis	G	78 100%				T Lang	G	57 84%			
M Sanchez	QB	78 100%				J Sitton	G	57 84%			
J Kelce	С	78 100%				A Rodgers	QB	57 84%			
J Maclin	WR	71 91%				R Cobb	WR	56 82%		2	6%
J Matthews	WR	65 83%				J Nelson	WR	52 76%			
R Cooper	WR	62 79%				E Lacy	RB	45 66%			
B Celek	TE	52 67%				D Adams	WR	43 63%		5	15%
L McCoy	RB	48 62%				R Rodgers	TE	43 63%			
D Sproles	RB	28 36%		2	6%	A Quarless	TE	42 62%		4	12%
Z Ertz	TE	27 35%		14	41%	J Starks	RB	20 29%			
J Huff	WR	17 22%		7	21%	J Boykin	WR	13 19%		18	53%
J Casey	TE	9 12%		24	71%	J Tretter	С	12 18%		10	29%
B Smith	WR	7 9%		16	47%	G Gerhart	C	12 18%		10	29%
C Polk	RB	4 5%		16	47%	L Taylor	G	12 18%		10	29%
B Fletcher	CB		68 100%	14	41%	J Kuhn	FB	11 16%		6	18%
M Jenkins	FS		68 100%	13	38%	M Flynn	QB	11 16%		· ·	2070
N Allen	SS		68 100%	10	29%	J Perillo	TE	9 13%		8	24%
M Kendricks	LB		68 100%			D Harris	RB	3 4%		18	53%
C Williams	CB		68 100%			A Hawk	LB	3 170	78 100%		33 70
C Barwin	LB		56 82%			S Shields	СВ		72 92%		29%
F Cox	DE		55 81%			H Clinton-Dix	FS		72 92%		12%
T Cole	LB		52 76%	10	29%	M Hyde	FS		60 77%		44%
C Matthews	LB		32 47%	18	53%	M Burnett	SS		60 77%		24%
C Thornton	DE		32 47%	10	29%	T Williams	СВ		60 77%		2170
B Boykin	CB		32 47%	5	15%	J Peppers	LB		59 76%		12%
B Logan	NT		31 46%	14	41%	C Matthews	LB		57 73%		12%
B Graham	LB		28 41%	24	71%	N Perry	LB		53 68%		35%
E Acho	LB		24 35%	6	18%	M Neal	LB		46 59%		15%
V Curry	DE		23 34%			M Daniels	DE		41 53%		12%
B Allen	NT		16 24%	4	12%	L Guion	NT		39 50%		3%
B Bair	DE		15 22%	14	41%	D Jones	DE		27 35%		9%
N Carroll	CB		12 18%	17	50%		CB		26 33%		26%
B Braman	LB			30	88%	C Hayward					
C Maragos	FS			29	85%	J Boyd	DE		25 32%		35%
T Burton	TE			21	62%	D House	CB		24 31%		41%
C Prosinski	FS			20	59%	S Richardson	SS		20 26%		71%
J Dorenbos	LS			8	24%	S Barrington	LB		19 24%		35%
D Jones	Р			8	24%	M Pennel	NT		16 21%		29%
C Parkey	K			8	24%	B Jones	LB		4 5%		71%
A Gardner	T			4	12%	J Lattimore	LB			24	71%
						M Crosby	K			20	59%
						J Bush	СВ			19	56%

 B Goode
 LS
 12
 35%

 T Masthay
 P
 12
 35%