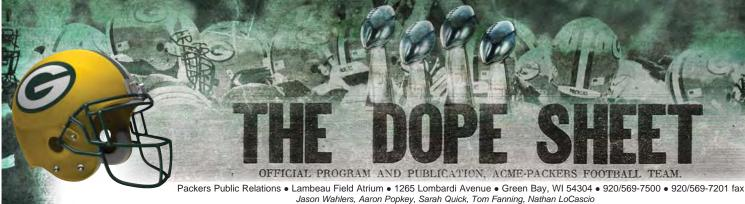


PACKERS WEEKLY MEDIA INFORMATION PACKET

GREEN BAY PACKERS VS BUFFALO BILLS
SUNDAY, DECEMBER 14, 2014 @ 12 NOON CST · RALPH WILSON STADIUM



VOL. XVI; NO. 21

GREEN BAY, DEC. 9, 2014

REGULAR-SEASON WEEK 15

GREEN BAY (10-3) AT BUFFALO (7-6) Sunday, Dec. 14 ● Ralph Wilson Stadium ● 12 p.m. CST

PACKERS GO ON THE ROAD TO PLAY THE BILLS

Green Bay will play its first away game in the month of December when they face Buffalo.



- This will be the first time the Packers have visited the Bills in December. The latest Green Bay had previously played in Buffalo was Nov. 20, 1994.
- Green Bay is looking for its first win at Buffalo (0-5).
- ▶ The Packers have won three of their last four road games.
- A win would give Green Bay at least a .500 record on the road for the fourth regular season in a row and for the seventh time in nine seasons under Head Coach **Mike McCarthy**.
- ► Green Bay's 39 road wins during the regular season under McCarthy are tied (N.Y. Giants) for the fifth most in the league since 2006 (New England-49 / Indianapolis-41 / Dallas, Philadelphia-40).
- Green Bay is one of four NFL teams this season with 10 wins (Arizona, Denver, New England).
- ► The Packers have won at least 10 games in six of nine regular seasons under McCarthy, including five of the last six. He is tied with Curly Lambeau (1929-32, 1936, 1941) for the most 10-win seasons as a head coach in franchise history.
- ► The Packers are 3-0 against AFC teams this season. Green Bay is one of only three teams (Dallas, 3-0 / Philadelphia, 4-0) to be undereated against AFC teams this year. The Bills (3-0) are one of three teams to be undefeated against NFC team this season (Baltimore, 4-0 / Cleveland, 3-0).
- ▶ Dating back to the AFL-NFL merger in 1970, Green Bay has only finished undefeated against AFC opponents twice during the regular season (4-0 in 1995 and 2007).
- ► Green Bay has won eight of its last nine games against AFC opponents with QB **Aaron Rodgers** as the starter, including the last five.
- ► Rodgers, who has a career 100.4 passer rating during the regular season against AFC opponents, has thrown 11 touchdowns and zero interceptions in the last four matchups against the AFC.
- The Packers have won three of their last four road games in the month of December.
- ►Under McCarthy, the Packers are 24-11 in the month of December, including winning nine of their last 11.
- ▶ Dating back to 1995, Green Bay has won 10 or more regular-season games 14 times.
- ►In Week 16, Green Bay travels to Tampa Bay to take on the Buccaneers in the final road game of the regular season.

WITH THE CALL

FOX Sports, now in its 21st season as an NFL network television partner, will broadcast the game to a regional audience.

- ▶ Play-by-play man Kevin Burkhardt joins analyst John Lynch with Pam Oliver reporting from the sidelines.
- ▶ Milwaukee's WTMJ (620 AM), airing Green Bay games since November 1929, heads up the Packers Radio Network that is made up of 50 stations in five states. Wayne Larrivee (play-by-play) and two-time Packers Pro Bowler Larry McCarren (analyst) call the action. McCarren first joined the team's broadcasts in 1995 and enters his 20th season calling Packers' games. McCarren, who is in his 26th year in Green Bay television, has four times been voted Wisconsin Sportscaster of the Year by the National Sportscasters and Sportswriters Association. After originally being paired together in 1999, McCarren and Larrivee enter their 16th season of broadcasts together.
- ► Sports USA Radio will air the game across the country. Adam Amin (play-by-play) and Doug Plank (analyst) will call the action with Tom Speicher reporting from the sidelines.
- ► The broadcast is also available on Sirius Satellite Radio (WTMJ feed) as part of the network's NFL Sunday Drive.
- ▶ DIRECTV subscribers can watch the game on channel 711.

REGULAR SEASON Date Opponent Time (CT) Thu., Sept. 4 NEW YORK JETS.....W, 31-24 78,041 Sun., Sept. 14 Sun., Sept. 21 at Detroit Lions L, 7-19 62,418 Sun., Sept. 28 Thu., Oct. 2 MINNESOTA VIKINGS (Gold Pkg.) ... W, 42-10 78,054 Sun., Oct. 12 Sun., Oct. 19 Sun., Oct. 26 at New Orleans Saints L, 23-44 73,146 Sun., Nov. 2 Open Date Sun., Nov. 9 PHILADELPHIA EAGLES (Gold Pkg.) . W, 53-20 78,270 Sun., Nov. 16 Sun., Nov. 23 at Minnesota Vikings......W, 24-21 52,386 Sun., Nov. 30 NEW ENGLAND PATRIOTS W, 26-21 78,431 Mon., Dec. 8 Sun., Dec. 14 Sun., Dec. 21 at Tampa Bay Buccaneers 12 p.m. FOX Sun., Dec. 28

*—Start time and broadcast may shift due to NFL flexible scheduling NFL POSTSEASON DATES

Jan. 3-4	AFC and NFC Wild Card Playoffs
Jan. 10-11	AFC and NFC Divisional Playoffs
	AFC and NFC Championship Games
Jan. 25	Pro Bowl, University of Phoenix Stadium, Arizona
	uper Bowl XLIX. University of Phoenix Stadium, Arizona





FACING THE AFC

The Green Bay Packers have played well against AFC teams. Under Head Coach **Mike McCarthy**, the Packers are 22-14 during the regular and postseason against teams from the AFC, including wins over the New York Jets, Miami Dolphins and New England Patriots this season. Green Bay's 22 wins are the most among NFC teams since 2006.

▶ Dating back to 2006, Green Bay's .611 winning percentage (including the postseason) against teams from the AFC is No. 1 among NFC teams:

<u>Team</u>	Record vs. AFC (2006-14)	Pct.
1. Green Bay	22-14	.611
2. Dallas	21-14	.600
3. Atlanta	20-15	.571
4. Philadelphia	20-15-1	.569
5t. Chicago	21-16	.568
5t. New Orleans	21-16	.568

- ► Under McCarthy, in regular and postseason games against the AFC, the Packers:
 - Scored over 30 points 18 times, including in 10 of the last 16 games
 - Registered at least 350 total net yards 26 times, including in 13 of the last 15 matchups
 - Tallied over 400 total net yards 12 times
 - Rushed for over 100 net yards 22 times, including in seven of the last eight contests
 - Possessed the ball for over 30 minutes in seven of the last eight games
 - Turned the ball over one or fewer times in 26 matchups
 - Won 12 of the last 16 games
 - Recorded 12 wins in the 15 games they have held the opponent to 20 points or less
 - Tallied at least one interception in 25 games, including multiple interceptions 16 times
 - Are one of only seven NFC teams to have a positive point differential against AFC teams
- ► Green Bay has a point differential of plus-220 against AFC teams since 2006 to lead the NFC (including the postseason):

NFC Team	Point Differential vs. AFC
1. Green Bay	+220
2. Dallas	+166
3. New Orleans	+138
4. Atlanta	+110
5. Chicago	+71
6. Philadelphia	+46
7. San Francisco	+34

▶ Below is where the Packers offense ranks in the league against AFC opponents during the regular season since 2006:

Offense		NFL Rank
Yds/Cmp	12.81	1st
YAC/Rec	6.3	1st
Fewest INTs Thrown	22	1st
TD/INT Ratio	3.32	2nd
Passer Rating	97.0	3rd
Pass Yds/Att	7.76	3rd
Net Pass Yds/G	261.0	4th

100

- ►QB Aaron Rodgers made his 100th career regular-season start on Monday.
- ►According to the Elias Sports Bureau, he ranks No. 1 in NFL history for touchdown passes (222), passing yards (27,520), passer rating (107.3) and TD/INT ratio (4.11, 222-54) in a quarterback's first 100 starts.
- ► Rodgers has the most games (min. 15 pass att.) with zero interceptions as well as the most games with 100+ passer rating for a player in their first 100 starts:

<u>Player</u>	Zero INT	Player 100+ Pa	sser Rating
1. Aaron Rodgers,	GB 58	1. Aaron Rodgers, GB	60
2. Alex Smith, SF/KC	52	2. Tony Romo, DAL	50
3. Tom Brady, NE	51	3. Philip Rivers, SD	46

BREAKING DOWN THE ROSTER

The Packers' active roster is composed of 24 offensive players, 26 defensive players and three specialists.

- ► Of the 53 players on Green Bay's roster, 32 of them (60.4 percent) were draft picks of the Packers.
- ▶ Green Bay has 19 players on the roster that began their careers as non-drafted free agents, with nine of those originally signed by Green Bay.
- ► Almost 50 percent of the players (26 of 53, 49.1%) on Green Bay's roster entered the league as a sixth-round or seventh-round pick or as a non-drafted player.
- ► The Packers have 12 players on the roster that played in the NFL prior to the 2009 season, and six of those players began their pro careers as a sixth-round or seventh-round pick or as a non-drafted player (QB Matt Flynn, K Mason Crosby, CB Tramon Williams, CB Jarrett Bush, FB John Kuhn, LS Brett Goode).
- ► Of the 53 players on the roster, 42 began their pro careers with the Packers (79.2 percent).
- ► Only 16 of the 53 players on the roster (30.2 percent) were selected in the first three rounds of the draft, with 15 being drafted by the Packers.
- ▶ Of the 53 players on the roster, 43 of them (81.1 percent) are 28 years old or younger (as of Dec. 14) and 19 players (35.8 percent) are 24 years old or younger.

GREEN BAY'S ROSTER	?
BY AGE (as of Dec. 14)	
21-24	19 players
25-28	24 players
29-32	9 players
33-plus	1 players
BY EXPERIENCE	
R-1	12 players
2-3	16 players
4-5	11 players
6-9	12 players
10-plus	2 players
BY DRAFT ROUND	
1st	8 players
2nd/3rd	8 players
4th/5th	11 players
6th/7th	7 players
Undrafted	19 players

THE DOPE SHEET (YA)

PACKERS AT BILLS - WEEK 15

QUICK OUT OF THE GATE

Green Bay has performed well in the first half this season and that has been fueled by quick starts.

- ► The Packers have scored on their opening drive in eight of the last 10 games (six TDs, two FGs). The Packers are No. 1 in the NFL with 48 points on the first offensive possession (San Francisco, 41).
- ► Green Bay scored 89 unanswered points at home in the first quarter, from Week 2 game vs. NYJ through Week 14 vs. Atlanta.
- ► Green Bay has produced an NFL-leading 134 points in the first quarter this season. It is the most first quarter points by an NFL team in a single season since New England (134 in 2007).

Team 1. Green Bay 2. Philadelphia 3. Atlanta	First-Quarter Points 134 109 93	
3. Atlanta	93	
4. St. Louis	86	

► Green Bay has averaged 21.2 points per game in the first half this season to rank No. 1 in the NFL:

<u>Team</u> 1. Green Bay	Points Per Game/First Half
2. New England	18.0
3t. Philadelphia	15.8
3t. Denver	15.8

► The Packers have scored 34 touchdowns in the first half of games this season to lead the league:

<u>Team</u> 1. Green Bay	<u>First-Half Touchdowns</u> 34
2. New England	27
3. Denver	26
4. Philadelphia	23

▶ Dating back to 1991, Green Bay's 34 touchdowns in the first half are the second most they have recorded in a single regular season:

<u>Season</u>	First-Half Touchdowns
1. 2011	37
2. 2014	34
3t. 2003	28
3t. 1997	28

► Green Bay leads the league with a first-half point differential of 150-plus this season:

<u>Team</u> 1. Green Bay	First-Half Point Differential 150
2. New England	108
3. St. Louis	62
4. Indianapolis	61

▶ Packers QB **Aaron Rodgers** ranks among the best in the league in several passing categories in the first half of games this season (min. 115 att.):

Player 1. Aaron Rodgers, GB 2. Peyton Manning, DEN	Passer Rating 128.8 112.4
3. Eli Manning, NYG4. Philip Rivers, SD5. Tom Brady, NE	106.9 105.6 103.1

Player 1. Aaron Rodgers, GB 2. Peyton Manning, DEN	Passing Touchdowns 24 23
3. Tom Brady, NE	17
4t. Eli Manning, NYG	15
4t. Philip Rivers, SD	15

<u>Player</u>	Yards Per Attempt
1. Aaron Rodgers, GB	9.41
2. Peyton Manning, DEN	8.32
3. Russell Wilson, SEA	8.21
4. Colin Kaepernick, SF	7.97
5. Eli Manning, NYG	7.79

<u>Player</u>	Touchdown Percentage
1. Aaron Rodgers, GB	9.3
2. Peyton Manning, DEN	8.5
3. Joe Flacco, BAL	6.5
4. Tom Brady, NE	6.4
5. Philip Rivers, SD	6.4

- ► Rodgers has thrown 24 touchdowns and zero interceptions in the first half this season.
- ► Rodgers has thrown for 275-plus yards in the first half four times this season, the most by an NFL quarterback over the past 25 seasons (1990-2014), with no other QB posting more than two in a season.
- ► With 30 points in the first half of the Week 11 victory over Philadephia, Green Bay became the first team in NFL history to score 28-plus points in the first half of four consecutive home games.
- ► In a 55-14, Week 10 victory over the Chicago Bears, the Packers put up a memorable performance in the first half:
 - Green Bay's 42 points scored were the third most in a first half in franchise history and the most since a 49-point performance vs. Tampa Bay on Oct. 2, 1983.
 - The Packers' 42-point lead tied for the second-biggest halftime lead in league history (also Green Bay vs. Tampa Bay on Oct. 2, 1983, 49-7). The NFL record is 45 points by New England vs. Tennessee (45-0) on Oct. 18, 2009.
 - Rodgers' six touchdown passes tied for the most in any half in NFL history (Raiders QB Daryle Lamonica vs. Buffalo on Oct. 19, 1969).

PACKERS AT BILLS - WEEK 15

STAT OF THE WEEK

- ► The Packers have not turned the ball over since Nov. 9 vs. Chicago. According to the Elias Sports Bureau, this is the first time Green Bay has not had a giveaway in four consecutive games in a single regular season, dating back to 1933.
- ►QB Aaron Rodgers has led the charge of taking care of the football. He has two streaks of at least five games without an interception this season (Weeks 2-7 and Weeks 10-14). The last quarterback to record two streaks of five-plus games without an interception was New England QB Tom Brady (11-game streak in 2010).
- ► Rodgers has not thrown an interception at home since Dec. 2, 2012, vs. Minnesota. During that time he has thrown 396 passes and 34 touchdowns, both NFL records.

WHAT TO LOOK FOR

- ► Green Bay head coach **Mike McCarthy** needs one win to pass Hall of Fame coach Vince Lombardi (98) for the second-most overall wins (regular and postseason) in franchise history.
- ► A win would make McCarthy 93-48-1 during the regular season as the Packers' head coach.
- ► Green Bay has recorded at least four scoring drives in the first half in six of the last seven games. The Packers have scored on all five first-half drives each of the last two weeks (six TDs, four FGs).
- ►The Packers have recorded at least one sack in 33 consecutive games, the longest streak in franchise history (28-1995-97 / 26-1986-88) and the longest active streak in the NFL.
- ▶The Packers' defense is looking to hold the opposing starting quarter-back to a passer rating below 85.0 for the 10th game this season (MIN-Teddy Bridgewater, 79.8 / PHI-Mark Sanchez, 80.3 / CHI-Jay Cutler, 68.8 / CAR-Cam Newton, 72.6 / MIA-Ryan Tannehill, 81.5 / MIN-Christian Ponder, 45.8 / CHI-Jay Cutler, 82.5 / DET-Matthew Stafford, 61.6 / NYJ-Geno Smith, 64.1).

OFFENSE

- ► QB Aaron Rodgers needs one more three-touchdown/zero-interception game to pass Patriots QB Tom Brady (eight in 2007) for the most in NFL history in a single season.
- ► Rodgers has thrown for three or more touchdowns in seven of the last 10 games.
- ▶Rodgers has recorded a passer rating of at least 120.0 in six games this season.
- ▶Rodgers has registered a passer rating of 100.0-plus in each of the last five games. He is tied for the second-longest streak of consecutive games with a passer rating over 100.0 in his career in a single regular season (12 in 2011 / five in 2009).
- ►WR **Jordy Nelson** has recorded at least nine receptions in four games this season. If Nelson registers one more game with at least nine receptions, it will be the most in a single season in franchise history.
- ► Nelson has three touchdown receptions of 65 yards or more this season, the most by a Packer since WR Antonio Freeman had four touchdown catches of 65-plus yards in 1998.
- ► Nelson has seven touchdown receptions of 40-plus yards this season, tied for the most in a season in team history with Billy Howton (1952).
- ►WR Randall Cobb has recorded at least one reception in 37 consecutive regular-season games.
- ► Cobb has caught at least one touchdown in eight games this season. He has 12 receiving touchdowns in his last 14 regular-season games, dating back to last season.
- ► Cobb is two touchdown receptions shy of becoming the 18th player in franchise history to reach 25 receiving touchdowns.
- ► Cobb is looking for his fifth game this season with at least 100 yards receiving, which would extend his career high (three-2012).

- ► Cobb is 20 yards away from the first 1,000-yard receiving season of his career. He would join Nelson (1,265) as the first Packers' duo since Donald Driver (1,061) and Greg Jennings (1,113) in 2009 to eclipse 1,000 yards receiving each in the same season.
- ► Cobb (69) and Nelson (78) also could become the second pair of Packers' players to reach 80 receptions each in the same season, dating back to 1940. They would join Javon Walker (89) and Donald Driver (84), who accomplished the feat in 2004.
- ▶Over the last six games, RB **Eddie Lacy** has 773 yards from scrimmage and seven touchdowns on 119 touches.
- ► Lacy has gone over 100 yards from scrimmage seven times this season, including in each of the last six games. Green Bay is 6-1 when Lacy has 100 yards or more from scrimmage.
- Lacy has scored at least one touchdown in seven of the last 10 games.
- Lacy has registered two touchdowns in five games, including three times in the last four contests.

DEFENSE

- ►LB Clay Matthews has one sack in four of the last six games.
- ► Matthews (55.5) passed LB Tim Harris (55.0) for No. 3 in franchise history (since 1982). He now trails DE Reggie White (68.5) and DE Kabeer Gbaja-Biamila (74.5).

SPECIAL TEAMS

- ►K Mason Crosby is six points shy of passing NE K Stephen Gostkowski (1,023) for the most points by an NFL player in his first eight seasons.
- ► Hyde returned a punt 75 yards for a touchdown in Week 11, the second of his career. He is tied for No. 3 in franchise history behind only WR Desmond Howard and CB Will Blackmon (three each).
- ► Cobb needs either a punt return for a touchdown or a kickoff return for a touchdown to take sole possession of second place in Packers history for combined returns for touchdowns (Travis Williams, six). Cobb, who has three returns for touchdowns, currently is tied with six other players.

2014 HONOR ROLL

QB Aaron Rodgers

NFC Offensive Player of the Week – Week 4 (at Chicago)

NFC Offensive Player of the Week – Week 7 (vs. Carolina)

NFC Offensive Player of the Week – Week 10 (vs. Chicago)

- -Ranks second in franchise history with 11 Player of the Week Awards (Brett Favre, 12).
- -Leads the league with the most Player of the Week Awards this season (3) and the most since 2010 (11).
- -Named Player of the Week for the fifth consecutive season.

FedEX Air Player of the Week - Week 10 (vs. Chicago)

NFC Offensive Player of the Month - November

- -Seventh career Player of the Month Award.
- -Tied with Tom Brady for the second-most since the award was created in 1986 (Peyton Manning, eight).

RB Eddie Lacy

NFC Offensive Player of the Week – Week 12 (vs. Minnesota)

- -First Packer to be named Offensive Player of the Week in both his rookie and second season.
- -Joins Ahman Green (six times) are the only Green Bay running backs to be named Offensive Player of the Week multiple times.

LB Julius Peppers

NFC Defensive Player of the Week – Week 5 (vs. Minnesota)

-Sixth career Player of the Week Award and first with Green Bay. -Second player to be named NFC Defensive Player of the Week with three different teams (CAR/CHI/GB), joining Pro Football Hall of Famer Chris Doleman (MIN/ATL/SF).

THE DOPE SHEET

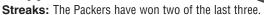
THE DOPE ON THIS WEEK'S OPPONENT:

Packers at Bills:

All-time, regular season: A-7

All-time, postseason:

All-time, on the road: 0.5



Last meeting, regular season:

Sept. 19, 2010, at Lambeau Field; Packers won, 34-7

COACHES CAPSULES

Mike McCarthy: 98-53-1, .648 (incl. 6-5 postseason); 9th NFL season

Doug Marrone: 13-16, .448; second NFL season

Head to Head: 0-0

vs. Opponent: McCarthy 1-1 vs. Bills; Marrone 0-0 vs. Packers

MIKE McCARTHY...Is in his ninth year as the Packers' 14th head coach.

► Joined Vince Lombardi and Mike Holmgren as the only coaches to guide the Packers to a Super Bowl title with a win over Pittsburgh in Super Bowl XI V

- ▶ Led the Packers to their fifth consecutive playoff appearance last season, joining New England as the only two NFL teams to do so over that span. Has also led the team to six playoff appearances in the last seven years (2007, 2009-13).
- ► Has guided the Packers to top-10 finishes in scoring each of the past seven seasons (2007-13), joining the Patriots as the only other team to accomplish the feat.
- ► His .656 winning percentage during the regular season (92-48-1) ranks No. 3 among active NFL coaches (min. 50 games).
- ► Was named Packers head coach on Jan. 12, 2006, his first head-coaching job after 13 years as an NFL assistant.

DOUG MARRONE...Is in his second year as the Bills' 16th head coach.

- ▶ Prior to leading the Bills, he was the head coach at his alma mater, Syracuse University, from 2009-12.
- ►Was an assistant coach in the NFL for seven years before going to Syracuse.
- ► Served as the offensive coordinator for the New Orleans Saints from 2006-08. From 2002-05, he was the offensive line coach with the New York Jets.
- ► Coached tight ends and tackles at Tennessee in 2001 and was the offensive line coach at Georgia in 2000. Worked for Georgia Tech from 1995-99. Coaching career began in 1992 at Cortland (N.Y.) State as the tight ends coach and then was the offensive line coach at the U.S. Coast Guard Academy in 1993 and at Northwestern University in 1994.
- ► Was selected in the sixth round of the 1986 NFL Draft by the Los Angeles Raiders and played two years in the NFL, with the Miami Dolphins in 1987 and with the Saints in 1989. Also spent time with Pittsburgh, Dallas and Minnesota before playing for the NFLE London Monarchs in 1991-92.

THE PACKERS-BILLS SERIES

- ▶The two teams have met only 11 times, the first game coming in 1974, a 27-7 Bills victory at Lambeau Field. In that contest, the Packers actually "held" O.J. Simpson to 62 yards on 16 carries, but Bills QB Joe Fergsuon gave the team a lead it would not relinquish with a first-quarter TD pass to Ahmad Rashad, and a back named Jim Braxton punched in three TD runs.
- ▶ Buffalo won five of the first six meetings. The Packers have won three of the past five contests.
- ► Each team has recorded one shutout in the series, the Bills in 1988 at Buffalo (28-0) and the Packers in the teams' last meeting at Lambeau Field, in 2002 (10-0).
- Seven points is the closest margin of victory in any of the 10 meetings, a 19-12 Buffalo victory in 1979.

NOTABLE CONNECTIONS

Packers running back James Starks was born in Niagara Falls, N.Y., played quarterback at Niagara Falls High and finished his career at the University at Buffalo as the school's all-time leader in rushing yards, rushing touchdowns and points scored...Packers C/G JC Tretter was born in Batavia, N.Y., went to Akron (N.Y.) Central High School and played at Cornell...Packers quarterbacks coach Alex Van Pelt played for the Bills from 1995-2003 and coached for them in 2005. He was the passing game coordinator in 2006 for the University at Buffalo before returning to the Bills to coach until 2009...Packers running backs coach Sam Gash played fullback from 1997-99 and in 2003 for the Bills...Packers QB Matt Flynn spent part of the 2013 season with the Bills...Packers offensive coordinator Tom Clements served in the same position with the Bills from 2004-05...Bills G Kraig Urbik is from Hudson, Wis., and was a teammate of Packers QB Scott Tolzien at the University of Wisconsin... Bills DE Jarius Wynn was drafted by Green Bay in the sixth round (182nd overall) of the 2009 NFL Draft and played for the Packers from 2009-10...Bills assistant strength and conditioning coach Hal Luther was a graduate assistant at the University of Wisconsin-La Crosse in 1996-97... During the time Buffalo general manager Doug Whaley worked in the the Pittsburgh Steelers personnel department (1995, 1999-2009), Packers safeties-secondary coach Darren Perry (played 1992-98, coached 2003-06), Clements (2001-03), defensive/special teams assistant Jason Simmons (played 1998-2001) and fullback John Kuhn (2005-06) were all with the Steelers...In 2006-07, Simmons was a teammate of Bills DE Mario Williams in Houston...Packers VP of football administration/ player finance Russ Ball worked in a similar role for the Saints while Bills head coach Doug Marrone was the offensive coordinator...In 2005, Gash was on the same staff as Marrone and defensive backs coach Donnie Henderson for the New York Jets...Gash was on the staff for the Detroit Lions while Bills defensive coordinator Jim Schwartz was the head coach, special teams coordinator Danny Crossman served in the same position and guarterbacks coach Todd Downing was on the offensive staff...Crossman coached special teams for the Carolina Panthers while Packers LB Julius Peppers and defensive line coach Mike Trgovac were there...Packers Head Coach Mike McCarthy was the offensive coordinator in San Francisco while senior offensive assistant Jim Hostler was the quarterbacks coach. McCarthy and Hostler also worked together in New Orleans...In 2000, Clements was on the same offensive staff with Hostler in Kansas City...McCarthy was on the staff at the University of Pittsburgh while Crossman played for the Panthers...Packers defensive coordinator Dom Capers worked with Bills defensive line coach Pepper Johnson in New England in 2008...Packers DT Letroy Guion played for the Minnesota Vikings while Bills offensive line coach Pat Morris and linebackers coach Fred Pagac both coached there...College teammates include Packers RB Eddie Lacy, Ha Ha Clinton Dix and Bills DT Marcell Dareus and T Cyrus Kouandijo (Alabama), Packers LS Brett Goode and Bills TE Craig Gragg (Arkansas), Packers CB Demetri Goodson and Bills G Cyril Richardson (Baylor), Guion and Bills QB EJ Manuell, LB Nigel Bradham and LS Garrison Sanborn (Florida State), Packers CB Sam Sheilds and Bills T Seantrel Henderson (Miami), Packers DT Josh Boyd and Bills RB Boobie Dixon (Mississippi St.), and Packers LB Clay Matthews and Bills LB Keith Rivers (Southern Cal)...Bills senior VP of communications Scott Berchtold was the sports information director at the University of Wisconsin-Oshkosh from 1981-84 and was the assistant public relations director for Green Bay from 1985-89.

LAST MEETING, AT BUFFALO

Nov. 5, 2006, at Ralph Wilson Stadium; Bills won, 24-10.

- ► The Packers outgained the Bills 427-184 and held the ball nine minutes longer, but four turnovers to Buffalo's none decided the game.
- ▶ The Packers rallied from an early 10-0 deficit to tie the game in the fourth quarter. But trailing 17-10 at the Buffalo 1-yard line with five minutes left, QB Brett Favre was intercepted in the end zone when a pass to WR Donald Driver was deflected to S Ko Simpson, who returned it 76 yards to set up the game-clinching points.
- ▶ Driver finished with nine receptions for 96 yards and a TD, while WR Greg Jennings added five receptions for 69 yards. WR Lee Evans had a 43-vard TD for Buffalo.



PACKERS AT BILLS - WEEK 15

A HISTORY OF SUCCESS

In Week 4, the Packers became the second NFL franchise to win 700 regular-season games.

► A look at the top regular-season win totals in league history:

<u>Team</u>	Regular-Season Wins
1. Chicago	735
2. Green Bay	708
3. N.Y. Giants	665
4. Pittsburgh	576
5. Washington	568

MAKING GAINS

Green Bay's offense has been one of the best at generating big plays. Over the past nine games, the Packers have registered 13 offensive plays of 40-plus yards and 48 plays of at least 20 yards.

- ► Green Bay's big-play ability has allowed them to score quickly. The Packers **lead the league** in points per play this season (0.529).
- ► Green Bay has 15 pass plays of 40 or more yards on offense, tied for the most in the NFL this season:

<u>Team</u>	Pass Plays of 40-Plus Yards
1t. Green Bay	15
1t. Washington	15
3. Indianapolis	14
4. Pittsburgh	12
5t. Detroit	11

- ► QB **Aaron Rodgers** leads the NFL with 15 completions of 40 yards or more this year (IND Andrew Luck, 14).
- ►The Packers' eight passing touchdowns of 40 or more yards are **No. 1** in the league this season (Indianapolis, seven).
- ► Since the start of the 2013 regular season, the Packers are **ranked No.**3 in the league in pass plays of 25-plus yards:

<u>Team</u>	Pass Plays of 25-Plus Yards
1. Denver	77
2. Philadelphia	75
3. Green Bay	74
4. Pittsburgh	67

▶Green Bay is currently ranked No. 1 in the NFL in yards per play (6.19) this season. The Packers finished in the top 10 in yards per play in five of the first eight seasons under Head Coach Mike McCarthy:

<u>Season</u>	Yards Per Play/Ranking
2006	5.03 (19th)
2007	6.02 (2nd)
2008	5.55 (11th)
2009	5.82 (9th)
2010	5.73 (6th)
2011	6.56 (2nd)
2012	5.58 (14th)
2013	5.96 (4th)
2014	6.19 (1st)

IN THE ZONE

So far this season the Packers have 54 red-zone drives, **tied for No. 2** in the NFL. Green Bay has converted 48 of those into points, **No. 2** in the league:

<u>Team</u>	Red-Zone Scores
1. New England	50
2. Green Bay	48
3. Seattle	47
4. Miami	46
5t. Four teams	45

►The Packers' 271 overall points scored in the red zone rank No. 2 in the NFL this season:

<u>Team</u>	Red-Zone Points
1. New England	285
2. Green Bay	271
3. Denver	268
4. New Orleans	258
5. Miami	255

►The Packers have scored 32 touchdowns in the red zone, No. 1 in the NFC and tied for No. 3 in the league:

<u>Team</u>	Red-Zone TDs
1. New England	34
2. Denver	33
3. Green Bay	32
4. New Orleans	31
5. N.Y. Giants	30

►The Packers are tied for No. 3 in the NFL in red-zone passing touchdowns:

<u>Team</u>	Red-Zone Passing TDs
1. New England	24
2. Denver	23
3t. Green Bay	21
3t. New Orleans	21
5t. Four teams	20

► Green Bay WR Randall Cobb has recorded eight touchdown receptions in the red zone, tied for the second most in the NFL:

<u>Player</u>	Red-Zone TD Receptions
1. Julius Thomas, DEN	9
2t. Randall Cobb, GB	8
2t. Jimmy Graham, NO	8
2t. Rob Gronkowski, NE	8
5t. Antonio Brown, PIT	7
5t. Antonio Gates, SD	7
5t. Mike Wallace, MIA	7

▶ Cobb is **tied for fourth in the league** in red-zone receptions (12).

THE DOPE SHEET (1941)

PACKERS AT BILLS - WEEK 15

PROLIFIC PACKERS

Over the past five seasons, Green Bay has been one of the most productive offenses in the NFL.

► A glance at where the Packers rank in several offensive categories since 2010:

<u>Team</u>	Points Per Game
1. New England	31.6
2. Green Bay	28.8
3. New Orleans	27.8

<u>Team</u>	30-Point Games
1. New England	47
2. Denver	36
3. Green Bay	35
4. New Orleans	34

<u>Team</u>	40-Point Games
1. New England	16
2. Green Bay	15
3t. Denver	10
3t. New Orleans	10

<u>Team</u>	Total Touchdowns
1. New England	285
2. Green Bay	266
3t. Denver, New Orleans	257

<u>Team</u>	Passing Touchdowns
1. New Orleans	189
2. Green Bay	182
3. Denver	173

<u>Team</u>	Net Yards Per Game
1. New Orleans	413.9
2. New England	397.8
3. Philadelphia	390.8
4. Denver	384.5
5. Green Bay	381.9

<u>Team</u>	Net Passing Yards/Game
1. New Orleans	306.1
2. Detroit	278.9
3. New England	275.6
4. Green Bay	271.6
5. Denver	263.3

► A look at Green Bay's regular-season record **since 2006** by point total:

Points Scored	GB Record Since 2006
30-plus	55-5 (.917)
21-29	28-17-1 (.620)
11-20	6-16 (.273)
10 or less	3-10 (.300)

NOT IN A GIVING MOOD

The Packers have turned the ball over eight times this season, the fewest in the league. A look at Green Bay's giveaway totals each season since 2006 and where that ranked in the NFL:

Season	<u>Giveaways/Ranking</u>
2006	33 (26th)
2007	24 (t-7th)
2008	21 (t-8th)
2009	16 (1st)
2010	22 (10th)
2011	14 (2nd)
2012	16 (t-2nd)
2013	25 (t-15th)
2014	8 (1st)

▶ QB **Aaron Rodgers** has thrown only three interceptions, the fewest he has thrown through the first 13 games of a season as a starter. Green Bay's 101 turnovers since 2009 are **No. 2** in the **NFL**:

<u>Team</u>	Total Giveaways Since 2009
1. New England	96
2. Green Bay	101
3. San Francisco	110
4. Baltimore	127
5. Atlanta	128

► The Packers are on pace for the fewest total giveaways in a single season in team history. The three best giveaway seasons in franchise history have come under Head Coach **Mike McCarthy's** direction:

<u>Season</u>	Total Giveaways
1. 2011	14
2t. 2009, 2012	16
4. 1972	19

►Green Bay has not turned the ball over in seven games this season, tied for the most in the NFL this season. For the first time in team history (since 1933) the Packers have not turned the ball over in four straight games (Weeks 11-14). Green Bay has registered 33 zero-turnover games since 2009, which is No. 2 in the NFL over that span:

<u>Team</u>	Zero-Turnover Games Since 2009
1. New England	37
2. Green Bay	33
3. San Francisco	32
4. Kansas City	28
5. Baltimore	27

► Green Bay is 67-19-1 (.776) in the regular season under McCarthy when it doesn't have a giveaway or turns it over just once. A look at the Packers' record by the number of giveaways they have in a game since 2006:

Giveaways In Game	GB Record Since 2006
None	37-5-1 (.872)
One	30-14 (.682)
Two	20-15 (.571)
Three-plus	5-14 (.263)



PACKERS AT BILLS - WEEK 15

AT THE HELM

Having led Green Bay to the playoffs in five of his seven seasons as head coach, **Mike McCarthy** is joined by Vince Lombardi and Mike Holmgren as the only coaches to guide the Packers to a Super Bowl win with a victory over Pittsburgh in Super Bowl XLV.

► With a win vs. Atlanta in Week 14, McCarthy tied Hall of Fame head coach Vince Lombardi for the No. 2 spot in team history as far as overall victories:

Coach 1. Curly Lambeau, 1921-49 2t. Vince Lombardi, 1959-67 2t. Mike McCarthy, 2006-14	Overall Wins 212 98 98
2t. Mike McCarthy, 2006-14 4. Mike Holmgren, 1992-98 5. Mike Sherman, 2000-05	98 84 59

- ▶In Week 12, McCarthy (91) registered his 90th career regular-season win, passing Hall of Fame coach Vince Lombardi (89) for the second most in franchise history (Curly Lambeau, 209).
- ► McCarthy joined Pittsburgh's Bill Cowher (2005) as the only Super Bowlwinning coaches to lead their respective teams to three road wins as the No. 6 seed in the postseason en route to a world title.
- ►Including playoffs, McCarthy has a 98-53-1 record since taking over as head coach in 2006, a .648 winning percentage that ranks No. 3 among current NFL head coaches (minimum 60 games):

Coach 1. Jim Harbaugh, SF 2. Bill Belichick, CLE/NE	Winning Pct. .713 (48-19-1) .663 (228-116)
3. Mike McCarthy, GB	.648 (98-53-1)
4. John Harbaugh, BAL	.648 (79-43)
5. Sean Payton, NO	.622 (84-51)

► McCarthy coached in his 134th game in Week 13 at Detroit last season (including playoffs), moving him past Bart Starr for No. 2 in team history:

<u>Coach</u>	Overall Games
1. Curly Lambeau, 1921-49	339
2. Mike McCarthy, 2006-14	152
3. Bart Starr, 1975-83	133

► McCarthy won his 75th career game (including playoffs) at Detroit in Week 11 of 2012, tying Kansas City's Andy Reid and New Orleans' Sean Payton for the fastest to 75 wins among active NFL head coaches. It is the third fastest in team history:

Coach	Games Needed For 75 Wins
1t. Mike McCarthy, GB	114
1t. Sean Payton, NO	114
1t. Andy Reid, PHI/KC	114
4. Tom Coughlin, JAX/NYG	140

Coach	Games Needed For 75 Wins
1. Vince Lombardi	102
2. Mike Holmgren	111
3. Mike McCarthy	114
4. Curly Lambeau	117

- ►McCarthy has guided the Packers to four seasons with 11-plus wins (2007, 2009, 2011-12). That is tied with Lombardi (1961-63, 1966) and Holmgren (1995-98) for the most by a coach in franchise history.
- ►McCarthy's six regular seasons with 10-plus wins is tied with Lambeau for the team record.
- ► Since McCarthy took over in 2006, the Packers rank No. 3 in the NFL in regular-season winning percentage:

<u>Team</u>	Winning Pct.
1. New England	.780 (110-31)
2. Indianapolis	.667 (94-47)
3. Green Bay	.656 (92-48-1)
4. Baltimore	.624 (88-53)
5t. San Diego	.617 (87-54)
5t. Pittsburgh	.617 (87-54)
7. New Orleans	.603 (85-56)

WINNING WAYS

With a win in Week 15 at Chicago in 2012, Green Bay posted its fourth straight 10-win season, tying a franchise record that was done three other times in club annals (1929-32, 1995-98, 2001-04).

► A victory vs. Tennessee in Week 16 brought the Packers' win total to 47 from 2009-12, which ranks second in franchise history:


<u>Seasons</u>	Regular-Season Wins
1. 1995-98	48
2. 2009-12	47
3. 1994-97	46
i	

- ► Green Bay's five 10-win regular seasons since 2009 is No. 2 behind New England's six.
- ► A look at the top regular-season win totals in the league since 2009:

<u>Team</u>	Regular-Season Wins (Since 2009)
1. New England	71
2. Green Bay	65
3. New Orleans	60
4. Baltimore	59
5t. San Francisco	57
5t. Indianapolis	57
5t. Pittsburgh	57
8. Denver	56

- ► The Packers are the only NFC team and one of two teams in the league (New England) to make the playoffs each of the past five seasons (2009-13).
- ► Including playoffs, the Packers have won 70 games since 2009, which ranks **No. 2 in the league** over that span:

<u>Team</u>	Total Wins (Since 2009)
1. New England	75
2. Green Bay	70
3. Baltimore	66
4. New Orleans	65
5. San Francisco	62



PACKERS AT BILLS - WEEK 15

DIFFERENTIAL MAKES A DIFFERENCE

Green Bay finished in the top 10 in the league in turnover differential in six consecutive seasons (2007-12), the only team in the NFL to accomplish that feat over that span. The Packers are plus-16 in turnover differential this season, the **best in the NFL**:

Team 1. Green Bay	<u>Turnover Margin</u> +16
2. Houston	+12
3t. Arizona	+10
3t. New England	+10
5t. Buffalo	+9
5t. Seattle	+9

► A look at where Green Bay ranks in the category since 2009:

<u>Team</u>	Turnover Margin (Since 2009)
1. New England	plus-95
2. Green Bay	plus-78
3. San Francisco	plus-60

- ► Green Bay has won or come out even in the turnover battle in 52 of its last 63 regular-season games.
- ► Green Bay ranked **No. 2 in the league** in 2011 with a plus-24 turnover differential, trailing only San Francisco (plus-28). That mark was tied for No. 2 in franchise history. Two of the top five ratios have come under Head Coach **Mike McCarthy**:

<u>Season</u>	<u>Turnover Margin</u>
1. 1943	plus-26
2t. 1941	plus-24
2t. 1965	plus-24
2t. 2009	plus-24
2t. 2011	plus-24

▶During McCarthy's tenure, the Packers have a 66-8-1 (.887) regularseason record when they come out ahead in the game in turnover ratio:

Turnover Margin	GB Record Since 2006
minus-3 or worse	0-2 (.000)
minus-2	2-11 (.154)
minus-1	7-15 (.318)
even	17-12 (.586)
plus-1	30-4-1 (.871)
plus-2	17-2 (.895)
plus-3 or better	19-2 (.905)

KEEPING THE CHAINS MOVING

The Packers have a 47.8 percent conversion rate on third down this season, which **ranks No. 3 in the NFL**:

<u>Team</u>	Third-Down Conversion Rate
1. Dallas	48.8
2. New Orleans	48.8
3. Green Bay	47.8

► Green Bay has converted 31-54 third downs over the last four games, a 57.4 percentage that ranks No. 1 in the league over that span.

► The Packers have been the best in the NFL on third-and-long (more than 6 yards to go), checking in at **No. 1 in the NFL** this season:

Team	Third-and-Long (>6 Yards)
1. Green Bay	40.3
2. New Orleans	37.8
3. San Diego	37.6
4. Atlanta	35.4
5. Philadelphia	34.4
6. Dallas	34.3

► The Packers are **No. 1 in the league** in third-and-10+ conversions this season:

<u>Team</u>	Third-and-10-Plus Yards
1. Green Bay	37.8
2. San Diego	35.6
3. New Orleans	31.8
4. Kansas City	31.0
5. Baltimore	30.2
6. Philadelphia	29.8

- ► From 2007-13, Green Bay's offense finished in the top 10 on third down every season, one of only two teams in the league to do so over that span (New Orleans).
- ►Two of the top four seasons in team history since the 1970 AFL-NFL merger have come under Head Coach Mike McCarthy:

Season	Third-Down Conversion Rate
1. 1995	49.1
2. 2011	48.1
3. 2004	47.3
4. 2009	47.0

POINTS, POINTS, POINTS

This season the Packers have been able to put up points.

- ► Green Bay leads the league in points per play this season (0.529).
- ► The Packers **rank No. 1 in the league** in points per game this season (32.5) and **lead the NFL** in touchdowns scored per game (3.92).
- ► At home, Green Bay has been even better, averaging 41.1 points per game to lead the league.
- ►The Packers became the first team in NFL history to score 23-plus points in the first half in six consecutive home games in a single season.
- ► Green Bay scored a total of 108 points in Weeks 10-11, scoring 55 against Chicago and 53 versus Philadelphia.
- ►The Packers were only the second team in NFL history to score 53-plus points in back-to-back games, joining the Los Angeles Rams (1950).
- ►It marked the first time in franchise history that the Packers registered back-to-back 50-point games. It was the fifth time in NFL history that a team accomplished the feat.
- ► Green Bay is the only team to score at least 50 points twice this season.
- ▶ Dating back to the AFL-NFL merger of 1970, it was the eighth time a team scored 50 or more points multiple times in one regular season (Denver-three in 2013 / New England-two in 2012 / Seattle-two in 2012 / New England-two in 2007 / Cincinnati-two in 1989 / Dallas-two in 1980 / New England-two in 1979).



SACKING PACK

With **Dom Capers** as defensive coordinator (2009-14), the Packers have recorded 233 sacks, which **ranks No. 7 in the NFL** over that span.

- ► Green Bay's 29 sacks on the season are only a partial representation to how much pressure they are putting on opposing quarterbacks. The Packers have registered at least eight quarterback hits in four games (at Minnesota-eight / vs. Miami-nine / vs. N.Y. Jets-12 / vs. Minnesota-15).
- ► According to STATS LLC, Green Bay is tied for No. 5 in the NFC and No. 10 in the NFL in hurries this season:

<u>Team</u>	<u>Hurries</u>
1. Philadelphia	75
2. Arizona	62
3. Cleveland	61
4. San Diego	60
5. Denver	59
6. New Orleans	58
7. San Francisco	57
8. Buffalo	56
9. Houston	53
10t. Green Bay	50
10t. New England	50
10t. Tampa Bay	50

SPREADING AROUND THE SACKS

Through the first 13 games of the season, five different Packers players have registered at least three sacks (LB Clay Matthews, DT Mike Daniels, LB Julius Peppers, LB/DE Mike Neal and LB Nick Perry). Green Bay is tied for No. 5 in the league for the most players to register at least three sacks this season:

<u>Team</u>	Players With Three Sacks
1t. Indianapolis	6
1t. Minnesota	6
1t. New England	6
1t. Philadelphia	6
5t. Green Bay	5
5t. N.Y. Giants	5
5t. N.Y. Jets	5
5t. St. Louis	5

- ► Green Bay has multiple players from all three levels of the defense (defensive line, linebackers, defensive backs) with one or more sacks this season
- ► Last season, the Packers had seven players record at least three sacks, which was **tied for No. 2 in the NFL**.

TAKE IT AWAY NOW

The Packers **are tied for No. 4 in the NFL** with 24 takeaways this season:

- A fumble recovery by S Ha Ha Clinton-Dix on a muffed punt by Seahawks S Earl Thomas in Week 1
- An interception by CB Tramon Williams in Week 2
- Interceptions by Clinton-Dix and CB Davon House in Week 3
- A forced fumble and recovery by LB Julius Peppers on a sack of QB Matthew Stafford in Week 3
- Interceptions on consecutive possessions by LB Clay Matthews

and CB Sam Shields at Chicago in Week 4

- Three consecutive possessions with a turnover in Week 5: interceptions returned for a touchdown by Peppers, interception by LB
 Jamari Lattimore (first of his career) and a forced fumble by S
 Morgan Burnett that was recovered by CB Casey Hayward (the first of his career)
- Two interceptions in three possessions in the first half at Miami in Week 6 (Hayward and Shields) and a forced fumble by Matthews that was recovered by Peppers on the final play of the game
- In Week 7, Hayward recorded an interception for the second consecutive game, returning it 21 yards to the Carolina 49-yard line
- DT Letroy Guion forced a fumble by Saints FB Erik Lorig that was recovered by Williams in Week 8
- In Week 10, DB Micah Hyde recorded an interception in Bears' territory that set up a touchdown and Hayward returned an interception 82 yards for a touchdown. Peppers forced and recovered a fumble on a sack of Bears QB Jay Cutler at the Chicago 32-yard line that led to a touchdown
- Against Philadelphia, Peppers returned an interception 52 yards for a touchdown and Hayward returned a fumble recovery 49 yards for a touchdown. Williams registered an interception and LB Nick Perry recovered a fumble
- An interception by Hyde at the Green Bay 47-yard line that led to a touchdown on the ensuing drive in a Week 12 win at Minnesota
- Burnett returned an interception 32 yards to the Atlanta 15-yard line in Week 14
- ► The Packers have converted 14 turnovers into touchdowns. Green Bay is tied for No. 1 in the league for points off of takeaways this season:

<u>Team</u> 1t. Green Bay	Points Off Of Takeaways 103
1t. Houston	103
3. Philadelphia	92
4. New England	88
5. Miami	81

►The Packers are tied for No. 5 in the NFL with 16 interceptions this season:

<u>Team</u>	Interceptions
1. Cleveland	19
2t. Arizona	17
2t. Buffalo	17
2t. Detroit	17
5t. Green Bay	16
5t. Houston	16
5t. San Francisco	16

- ► Green Bay ranks No. 2 in the NFL with 378 interception return yards this season (HOU, 422). The Packers are tied for the league lead with three interceptions returned for touchdowns.
- ►The Packers have a **63-16 record** (.797) when they record **at least two takeaways** in a game under Head Coach **Mike McCarthy**. A look at the Packers' record by the number of takeaways since 2006:

Takeaways In Game	GB Record Since 2006
None	4-15 (.211)
One	25-17-1 (.593)
Two	28-9 (.757)
Three-plus	35-7 (.833)

THE DOPE SHEET (1941)

PACKERS AT BILLS - WEEK 15

AMONG THE LEADERS

Once again, QB **Aaron Rodgers** has put together some masterful performances this season. He has thrown for three-plus touchdowns eight times, has recorded a passer rating over 120.0 six times, and has totaled over 300 yards passing seven times, including the second-highest single-game total of his career with 418 yards in Week 8 at New Orleans.

- ► He has eight three-touchdown/zero-interception games this season, which is tied for first in NFL history with NE QB Tom Brady (2007).
- ►In Week 10, he joined Raiders QB Daryle Lamonica (vs. BUF, Oct. 19, 1969) as the only players in NFL history to throw for six touchdowns in a first half.
- ►This season he became the first quarterback in NFL history to throw for 18-plus touchdowns with one or fewer INTs in the first seven games of a season.
- ► Rodgers is once again among the league leaders in several categories this season:

<u>Quarterback</u>	Passer Rating
1. Aaron Rodgers, GB	119.0
2. Tony Romo, DAL	108.8
3. Peyton Manning, DEN	105.7
4. Ben Roethlisberger, PIT	103.0

<u>Quarterback</u>	Passing Touchdowns
1t. Andrew Luck, IND	36
1t. Peyton Manning, DEN	36
3. Aaron Rodgers, GB	35
4. Tom Brady, NE	30

Quarterback	TD/INT Ratio (min. 100 att.)
1. Aaron Rodgers, GB	11.7
2. Tom Brady, NE	4.3
3. Carson Palmer, ARI	3.7
4. Ben Roethliserger, PIT	3.6

► Rodgers is responsible for two of the four highest single-game passer ratings in the NFL this season. He is also the only player in the NFL with three of the top 10 passer ratings this year (min. 20 att.):

Quarterback	Single-Gan	ne Passer Rating
1. Peyton Manning, 10/19 v	s. SF	157.2
2. Matt Ryan, ATL, 9/18 vs.	TB	155.9
3. Aaron Rodgers, 10/1	9 vs. CAR	154.5
4. Aaron Rodgers, GB,	9/28 at CHI	151.2
5. Ben Roethlisberger, PIT,	10/26 vs. IND	150.6
6. Tom Brady, NE, 10/26 vs	. CHI	148.4
7. Ryan Fitzpatrick, HOU, 11	/30, vs. TEN	147.5
8. Joe Flacco, BAL, 10/12 at	: TB	146.0
9. Aaron Rodgers, GB,	11/9 vs. CHI	145.8
10. Alex Smith, KC, 9/29 vs.	NE	144.4

► His 154.5 rating in a Week 7 win over Carolina was the second best of his career and ranks No. 3 in team history (min. 20 att.).

Quarterback	Single-Game Passer Rating
1. Aaron Rodgers, 10/2	5/09 at CLE 155.4
2. Brett Favre, 12/22/03 at 0	DAK 154.9
3. Aaron Rodgers, 10/1	9 vs. CAR 154.5

► Rodgers has recorded six games (min. 15 attempts) with a passer rating of 120.0 or more this season. It is the most in the NFL this season:

Player 120-P	lus Passer Rating Games (2014)
1. Aaron Rodgers,	GB 6
2t. Philip Rivers, SD	5
2t. Tony Romo, DAL	5
4. Peyton Manning, DE	N 4
5t. Four Players	3

▶ Dating back to 1960, Rodgers owns the top two and three of the top six passing-touchdown totals among Packers' players in the first 13 games of a season (min. 100 pass att.):

<u>Player</u>	TD Passes In First 13 Games
1. Aaron Rodgers, 201	1 37
2. Aaron Rodgers,	2014 35
3t. Brett Favre, 1996	31
3t. Brett Favre, 1995	31
5t. Aaron Rodgers, 20	12 29
5t. Lynn Dickey, 1983	29

► A look at where Rodgers ranks in several categories **since 2011** (min. 500 attempts):

<u>Quarterback</u> 1. Aaron Rodgers, GB	Passer Rating 114.2
2. Peyton Manning, IND/DEN	109.3
3. Drew Brees, NO	102.7

<u>Quarterback</u>	Touchdowns
1. Drew Brees, NO	156
2. Aaron Rodgers, GB	136
3t. Tom Brady, NE	128
3t. Peyton Manning, IND/DEN	128

<u>Quarterback</u>	Yards/Attempt
1. Aaron Rodgers, GB	8.59
2. Peyton Manning, IND/DEN	8.08
3. Drew Brees, NO	7.87

Quarterback	Completion Pct.
1. Peyton Manning, IND/DEN	68.0
2. Drew Brees, NO	68.0
3. Aaron Rodgers, GB	67.2

<u>Quarterback</u> 1. Aaron Rodgers, GB	TD/INT Ratio 5.91 (136/23)
2. Peyton Manning, DEN	4.00 (128/32)
3. Tom Brady, NE	3.37 (128/38)

Quarterback	Yards/Completion
1. Brian Hoyer, NE/ARI/CLE	12.85
2. Aaron Rodgers, GB	12.79
3. Cam Newton, CAR	12.64



A RATINGS SUCCESS

QB Aaron Rodgers has recorded a 100-plus passer rating a **league-high** nine times this season. Since taking over as the starter in 2008, Rodgers is **No. 1 in the NFL** in 100-plus passer rating games (min. 15 attempts) over that span:

Quarterback	100-Rating Games (Since '08)
1. Aaron Rodgers, GB	60
2. Drew Brees, NO	58
3. Philip Rivers, SD	53

► A look at where Rodgers' ranks in the NFL since 2011 (min. 15 att.):

<u>Quarterback</u>	100-Rating Games
1. Aaron Rodgers, GB	35
2. Drew Brees, NO	34
3. Tom Brady, NE	31

► Rodgers is **No. 2 in the NFL** this season (min. 15 att.) with four games with a passer rating over 130.0:

Quarterback	130-Rating Games
1. Tony Romo, DAL	5
2. Aaron Rodgers, GB	4

- ► Rodgers is the only quarterback in the NFL to have two 150-plus rating games this season.
- ► Since 2011, Rodgers **leads the NFL** in games with a passer rating of at least 130.0 (min. 15 att.):

<u>Quarterback</u> 1. Aaron Rodgers, GB	130-Rating Games 15
2t. Drew Brees, NO	11
2t. Peyton Manning, DEN	11
2t. Tony Romo, DAL	11

PUTTING UP THE POINTS

QB **Aaron Rodgers** is **No. 3 in the league** this season with 35 touchdown passes and **No. 1 in the NFL** with a touchdown percentage of 8.4.

► Rodgers has recorded at least three touchdown passes in eight games this season, tied for **No. 1 in the NFL**:

<u>Player</u>	Games With 3+ Passing TDs
1t. Aaron Rodgers,	GB 8
1t. Peyton Manning, DE	N 8
3. Andrew Luck, IND	7
4. Philip Rivers, SD	6
•	

➤ Since becoming the starter in 2008, he has 43 games with at least three touchdown passes during the regular season, the **third most in the league** over that time span:

<u>Player</u>	Games	With 3+	Passing	TDs
1. Drew Brees, NO		47		
2. Peyton Manning, IN	D/DEN	44		
3. Aaron Rodgers,	GB	43		
4. Philip Rivers, SD		34		
				- 1

COOL UNDER FIRE

According to STATS LLC, QB **Aaron Rodgers** has completed 69 of 106 passes (65.1%) for 996 yards, 15 touchdowns, one interception and a league-high passer rating of 131.1 against the blitz this season.

► A look at where Rodgers ranks against the blitz **this season** (min. 30 att.):

Quarterback 1. Aaron Rodgers, GB 2. Philip Rivers, SD 3. Tony Romo, DAL 4. Andrew Luck, IND	Passer Rating 131.1 127.7 116.3 114.8
Quarterback 1. Aaron Rodgers, GB 2t. Andrew Luck, IND 2t. Philip Rivers, SD 4t. Three players	Passing TDs 15 12 12 11
Quarterback 1. Aaron Rodgers, GB 2. Tony Romo, DAL 3. Philip Rivers, SD 4. Peyton Manning, DEN	TD Percentage 14.2 10.8 9.1 8.6

- ▶In 100 career starts, Rodgers has posted a 100-plus passer rating against the blitz 50 times (38-12 record in those games). That includes 29 games with a 125-plus rating, including a rating of 154.4 in Week 2, a 145.8 rating in Week 5, a 132.8 rating in Week 10, a 125.1 rating in Week 11, a 126.3 rating in Week 12 and a 156.3 rating in Week 13 this season.
- ►A glance at where some of Rodgers' numbers against the blitz rank among active quarterbacks **since 2008** (according to STATS LLC, min. 400 attempts):

o attompto).	
Quarterback 1. Aaron Rodgers, GB 2. Tom Brady, NE 3. Drew Brees, NO	Passer Rating 111.6 104.1 102.8
Quarterback 1. Aaron Rodgers, GB 2. Peyton Manning, IND/DEN 3. Philip Rivers, SD	TD Percentage 8.2 6.6 6.5
Quarterback 1. Aaron Rodgers, GB 2. Philip Rivers, SD 3. Drew Brees, NO	Yards/Attempt 8.99 8.81 8.39
Quarterback 1. Philip Rivers, SD 2t. Aaron Rodgers, GB 2t. Eli Manning, NYG	25-Yard Passes 90 84 84
Quarterback1. Tom Brady, NE2. Aaron Rodgers, GB3. Drew Brees, NO	TD/INT Ratio 7.22 3.89 3.53

THE DOPE SHEET

PACKERS AT BILLS - WEEK 15

CLIMBING FAST

QB Aaron Rodgers has continued to reach marks in record time.

- ► Rodgers made his 100th career start during the regular season in a Week 14 victory over the Atlanta Falcons. He ranks No. 1 in NFL history in a quarterback's first 100 starts in:
 - Passing Yards (27,520)
 - Zero-INT games (58)
 - 100-plus passer rating games (60)
 - Passer rating (107.3)
 - TD/INT ratio (4.11, 222-54)
- ▶In Week 5 against Minnesota, Rodgers threw the 200th touchdown of his career during the regular season. According to the Elias Sports Bureau, Rodgers set an NFL record for the fewest interceptions at the time of his 200th career touchdown pass with 53. It topped New England QB Tom Brady's (88) record by 35 interceptions.
- ► Rodgers reached 200 career touchdown passes in his 99th career game, the second fastest in NFL history behind only Dolphins QB Dan Marino (89 games).

<u>Player</u>	# Games To 200 TD Passes
1. Dan Marino, MIA	89
2. Aaron Rodgers, GI	3 99
3. Peyton Manning, IND	106
4. Brett Favre, GB	107
5. Tom Brady, NE	116

- ► He posted his 3,000th career passing attempt in the Week 2 win over the Jets, becoming just the third player in franchise history to register 3,000 career passing attempts (Brett Favre, 8,754; Bart Starr, 3,149).
- ► At the time of his 3,000th career passing attempt, Rodgers had 53 career interceptions, an NFL record by a quarterback for the fewest INTs at the time of his 3,000th career attempt (Neil O'Donnell, 59 INTs).
- ► Also in Week 2, Rodgers (25,871) moved past Bart Starr (24,718) for No. 2 on the all-time franchise list for passing yards.
- ► According to the Elias Sports Bureau, Rodgers reached the 25,000-yard mark in the fewest attempts in NFL history:

<u>Player</u>	Pass	Attempts To 25,000 Yard	<u>s</u>
1. Aaron Rodgers,	GB	3,065	
2. Kurt Warner, STL/N\	/G/AZ	3,076	
3. Ben Roethlisberger,	PIT	3,109	

► He reached 25,000 yards in his 98th regular-season game, making Rodgers the fourth fastest to get to the mark in league history in terms of games.

TAKING HIS PLACE AMONG THE GAME'S BEST

Rodgers surpassed the 1,500-attempt plateau for his career in 2010, the benchmark to qualify for passer rating in the NFL record book.

▶ Rodgers has completed 2,221 of 3,371 passes (65.9 percent) in his career for 27,849 yards and 223 touchdowns with 55 interceptions for a 106.7 passer rating in the regular season, No. 1 in NFL history:

<u>Quarterback</u> 1. Aaron Rodgers, GB	Career Passer Rating 106.7
2. Peyton Manning, IND/DEN	97.7
3. Tony Romo, DAL	96.9
4. Steve Young, TB/SF	96.8
5. Philip Rivers, SD	96.4

- ►With his 104.9 passer rating last season, Rodgers became the **first quarterback in NFL history** to register five straight 100-plus passer rating seasons. 49ers QB Steve Young (1991-94) accomplished the feat in four consecutive seasons.
- ►With 4,295 passing yards in 2012, Rodgers brought his total in five seasons as a starter to 21,332. That ranked **No. 1 in NFL history** for the most passing yards by a QB in his first five seasons as a starter, topping the previous mark held by Peyton Manning (20,618, 1998-2002).
- ▶In 100 career regular-season starts, Rodgers has eclipsed the century mark in passer rating 60 times and recorded 39 games of 300-plus yards. He has thrown for over 300 yards seven times this season and recorded a passer rating over 100.0 nine times.
- ►Where Rodgers ranks among active NFL quarterbacks since he took over as the starter in 2008 (min. 1,000 attempts):

er as the starter in 2006 (min. 1,000 attempts).			
Quarterback 1. Drew Brees, NO 2. Philip Rivers, SD 3. Aaron Rodgers, GB 4. Eli Manning, NYG	Passing Yards 33,875 29,088 27,520 27,300		
Quarterback 1. Drew Brees, NO 2. Aaron Rodgers, GB 3. Peyton Manning, IND/DEN	<u>Passing TDs</u> 257 222 221		
Quarterback 1. Aaron Rodgers, GB 2. Peyton Manning, IND/DEN 3. Drew Brees, NO	Passer Rating 107.3 102.2 100.8		
Quarterback 1. Aaron Rodgers, GB 2. Philip Rivers, SD 3. Russell Wilson, SEA	<u>Yards/Attempt</u> 8.31 8.08 7.85		
Quarterback 1. Tom Brady, NE 2. Aaron Rodgers, GB 3. Alex Smith, SF/KC	INT Percentage 1.6 1.6 2.0		
Quarterback 1. Drew Brees, NO 2. Aaron Rodgers, GB 3. Philip Rivers, SD	25-Yard Passes 256 241 224		
Quarterback 1. Cam Newton, CAR 2. Michael Vick, PHI/NYJ 3. Aaron Rodgers, GB	Rushing Yards 2,457 2,151 1,755		



TAKING CARE OF THE BALL

Since taking over as the starter in 2008, QB **Aaron Rodgers** has been one of the best in the league when it comes to limiting interceptions. He is **ranked No. 1 in the NFL** this season with three interceptions (min. 250 att.).

► Rodgers' three interceptions this season are the fewest he has thrown in the first 13 games of a season since becoming the starter in 2008:

<u>Year</u>	INTs In First 13 Games
1. 2014	3
2. 2013	6
3. 2011	6

- ▶ Rodgers is on current streaks of throwing 396 passes at home without an interception and 34 consecutive touchdown passes at home without an interception, both NFL records.
- ► Rodgers posted seven consecutive zero-interception games this season (Weeks 2-7), passing Bart Starr's franchise record of six (min. 15 attempts a game) set in 1964.
- ► Rodgers joined Patriots QB Tom Brady (2007) as the only players in NFL history to register four straight three-touchdown/zero-interception games in a single season (Weeks 4-7).
- ► Rodgers has thrown just 55 interceptions as a starter. His career INT percentage of 1.6 (55 INTs on 3,371 attempts) ranks No. 1 in NFL history (min. 1,500 attempts):

<u>Quarterback</u>	Career INT Pct.
1. Aaron Rodgers, GB	1.6
2. Tom Brady, NE	2.0
3. Neil O'Donnell, PIT/NYJ/CIN/TEN	2.1

▶ Rodgers also ranks **No. 1 in league annals** in career TD/INT ratio:

<u>Quarterback</u>	TD/INT Ratio
1. Aaron Rodgers, GB	4.05 (223/55)
2. Tom Brady, NE	2.76 (389/141)
3. Peyton Manning, IND/DEN	2.29 (527/230)

► Rodgers has an interception percentage of 0.7 this season. He holds two of the three lowest interception-percentage marks (min. 200 attempts) in a season in team history:

Quarterback	Season INT Pct.
1t. Aaron Rodgers, 2011	1.20 (6 INTs, 502 att.)
1t. Bart Starr, 1966	1.20 (3 INTs, 251 att.)
3. Aaron Rodgers, 2009	1.29 (7 INTs, 541 att.)

▶Rodgers leads the NFL with 58 zero-INT games (min. 15 att.) since 2008:

<u>Quarterback</u>	Zero-INT Games
1. Aaron Rodgers, GB	58
2. Tom Brady, NE	53

▶Rodgers has not thrown an interception in 175 pass attempts. He recorded 212 pass attempts without an interception earlier this season (Weeks 1-8). It was the **longest streak of his career** and the **second-longest streak** in franchise history:

<u>Quarterback</u>	Cons. Att. W/O An INT
1. Bart Starr, 1964-65	294
2. Aaron Rodgers, 2014	212
3. Aaron Rodgers, 2010	181

HITTING HIS MARK

QB **Aaron Rodgers** completed at least 70 percent of his passes four times this season, including connecting on a career-best (min. 20 att.) 86.36 percent (19-22) of his throws in Week 7 vs. Carolina, which was also the third-highest single-game mark in franchise history.

► Rodgers ranks **No. 3 in NFL history** in career completion percentage (min. 1,500 attempts):

<u>Quarterback</u>	Career Completion Pct.
1. Drew Brees, SD/NO	66.16
2. Chad Pennington, NYJ/MIA	66.05
3. Aaron Rodgers, GB	65.89

► Rodgers holds the top three and four of the top five single-season marks in team annals:

<u>Quarterback</u>	Completion Pct.
1. Aaron Rodgers, 2011	68.33
2. Aaron Rodgers, 2012	67.21
3. Aaron Rodgers, 2013	66.55
4. Brett Favre, 2007	66.54
5. Aaron Rodgers, 2010	65.68

THIRD DOWN IS THE CHARM

QB **Aaron Rodgers** has recorded a passer rating of 100-plus on third downs in eight games this season:

- Week 2: passer rating of 134.0 6 of 9 85 yards one TD
- Week 3 passer rating of 100.6 3 of 7 39 yards and one TD
- Week 4: passer rating of 153.3 7 of 7 79 yards two TDs
- Week 5: passer rating of 120.8 3 of 5 35 yards one TD
- Week 6: passer rating of 104.0 6 of 11 69 yards one TD
- Week 10: passer rating of 153.3 5 of 7 108 yards three TDs
- Week 11: passer rating of 133.5 7 of 11 127 yards one TD
- Week 13: passer rating of 143.9 10 of 13 184 yards one TD
- Week 14: passer rating of 122.5 5 of 9 80 yards one TD
- ► So far this season, Rodgers has completed 66 of 106 passes for 1,055 yards, 13 touchdowns, one interception and a passer rating of 131.1 on third down, the highest in the NFL (min. 3.12 att/game):

<u>Quarterback</u>	Passer Rating
1. Aaron Rodgers, GB	131.1
2. Andrew Luck, IND	120.8
3. Carson Palmer, ARI	119.4

► A glance at where Rodgers ranks on third down in several categories since 2009 (min. 250 attempts):

Quarterback 1. Aaron Rodgers, GB 2. Tom Brady, NE 3. Drew Brees, NO	Passer Rating 113.9 101.9 100.9
Quarterback 1. Tom Brady, NE 2. Aaron Rodgers, GB 3. Ben Roethlisberger, PIT	TD/INT Ratio 5.25 (63/12) 5.00 (60/12) 3.43 (48/14)
Quarterback 1. Aaron Rodgers, GB 2. Philip Rivers, SD 3. Drew Brees, NO	Yards/Attempt 9.26 8.61 8.29

PACKERS AT BILLS - WEEK 15

LONG-DISTANCE DEDICATION

QB Aaron Rodgers connected with WR Jordy Nelson on a 73-yard touchdown in Week 10, giving him 16 touchdown passes of 70-plus yards in his career.

- ▶ Rodgers ranks No. 1 in NFL history with 16 touchdown passes of 70-plus yards (Brett Favre and Peyton Manning-15).
- ▶ With the 16 TD passes of 70-plus yards since 2008, Rodgers has six more than any NFL quarterback in the category over that span:

Quarterback 1. Aaron Rodgers, GB 2. Eli Manning, NYG 3t. Drew Brees, NO 3t. Matt Byan, ATI	70-Yard TDs (Since 2008) 16 10 8
3t. Matt Ryan, ATL	8
5. Tony Romo, DAL	7

- ▶ Rodgers is the only quarterback in the league to have at least one 70-yard TD pass each of the last seven seasons (2008-14).
- ► Since 2008, Rodgers leads the league with 24 touchdown passes of 60-plus yards (NYG-Eli Manning, 16).
- ▶ Dating back to 2008, Rodgers ranks No. 1 among NFL quarterbacks with 49 completions of at least 50 yards.

<u>Quarterback</u>	50-Yard Comp. (Since 2008)
1. Aaron Rodgers, GB	49
2. Drew Brees, NO	43
3. Tony Romo, DAL	41

GOOD COMBO

The Packers' top two receivers, Jordy Nelson and Randall Cobb, have both had strong individual seasons to form one of the best receiving tandems in the league this year.

- ▶ The two have combined to record 147 of the team's 283 receptions (51.9 percent) and tally 2,245 of the Packers' 3,712 receiving yards (60.5 percent).
- ▶ Of QB Aaron Rodgers' 35 touchdown passes this season, 22 have gone to Cobb or Nelson (62.9 percent). The 22 touchdown receptions are the most by two wide receivers on the same team this season.
- The Packers are one of two teams to have two players in the top five in receiving touchdowns this season (Denver's TE Julius Thomas and WR Demaryius Thomas).
- ▶ The Packers and Broncos are also the only teams in the NFL to have two wide receivers ranked in the top 20 in receptions (DEN Thomas and Emmanuel Sanders).
- ► Green Bay is once again joined by the Broncos as the only teams with two wide receivers in the top 15 in receiving yards this year.
- ▶ In the Week 4 victory at Chicago, Nelson (10 rec. / 108 yds. / two TDs) and Cobb (seven rec. / 113 yds. / two TDs) became the first Packers teammates to each have at least 100 receiving yards and two touchdowns in the same game since December 21, 1969 (Carroll Dale and Boyd Dowler).
- ► They have combined for 34 receptions of 20-plus yards this season:
 Nelson: 80-yard touchdown reception vs. NYJ
 Nelson: 73-yard touchdown reception vs. CHI

 - Nelson: 73-yard touchdown reception vs. CHI
 Cobb: 70-yard touchdown reception at NO
 Nelson: 66-yard touchdown reception vs. MIN
 Nelson: 64-yard reception vs. PHI
 Nelson: 69-yard touchdown reception vs. ATL
 Nelson: 59-yard touchdown reception vs. CAR
 Cobb: 47-yard reception vs. CAR
 Nelson: 45-yard touchdown reception vs. NE
 Cobb: 43-yard reception at CHI
 Nelson: 40-yard touchdown reception vs. CHI
 Cobb: 33-yard reception vs. NE
 Cobb: 33-yard reception vs. NE
 Nelson: 33-yard reception vs. NE

- Cobb: 29-yard reception at MIN
 Cobb: 29-yard reception vs. CHI
 Nelson: 28-yard reception at MIA
 Nelson: 27-yard reception at MIA
 Nelson: 27-yard reception at MIA
 Cobb: 23-yard reception at NO
 Cobb: 23-yard reception vs. ATL
 Nelson: 23-yard reception vs. ATL
 Nelson: 23-yard reception vs. NYJ
 Cobb: 23-yard reception vs. NYJ
 Cobb: 23-yard reception vs. ATL
 Nelson: 22-yard reception vs. ATL
 Cobb: 22-yard reception vs. PHI
 Cobb: 22-yard reception vs. PHI
 Nelson: 22-yard reception vs. PHI
 Cobb: 22-yard reception at CHI
 Cobb: 22-yard reception at CHI
 Cobb: 21-yard reception vs. CHI
 Cobb: 21-yard reception vs. CHI
 Cobb: 20-yard reception vs. PHI
 Cobb: 20-yard reception vs. PHI
 Cobb: 20-yard reception vs. CHI
 Cobb: 20-yard reception vs. PHI
 Cobb: 20-yard reception vs. PHI
 Cobb: 20-yard reception vs. MIN

HISTORIC START

So far this season, WRs **Randall Cobb** and **Jordy Nelson** have led the way for the Packers offense, putting up numbers of historical significance.

- ► Cobb and Nelson are the first duo in franchise history to both catch 10-plus touchdown passes in the same season.
- ▶ Dating back to 1960, Nelson's 12 receiving touchdowns are tied for the most by a Packers receiver in the team's first 13 games of a season, and Cobb's 10 are tied for the sixth-most.
- ► Cobb set a career high with six consecutive games with a receiving touchdown (Games 4-9). It tied for the third-longest streak by a Packers' player, and the longest since Sterling Sharpe (six) in 1994.
- ▶ Nelson's 1,265 receiving yards this season are **the most** by a Packer through the team's first 13 games.
- ▶ Nelson has three touchdown receptions of 65-plus yards this season, the most by a Packer since Freeman had four in 1998.
- ▶Nelson has registered at least nine receptions in four games this season:
 - Week 1 nine receptions for 83 yards
 - Week 2 nine receptions for 209 yards and one touchdown
 - Week 4 10 receptions for 108 yards and two touchdowns
 - Week 6 nine receptions for 107 yards and one touchdown
- ► Green Bay is 3-1 this season when Nelson records at least nine recep-
- ▶In franchise history, Nelson's four games with nine-plus receptions are tied for the most a player has registered in an entire regular season:

<u>Player</u>	Games With Nine-Plus Rec.
Jordy Nelson, 2014	4
Donald Driver, 2006	4
Donald Driver, 2004	4
Robert Brooks, 1995	4
Sterling Sharpe, 1994	4
Sterling Sharpe, 1992	4
Don Hutson, 1942	4

- ▶ Nelson has a career-high six 100-yard receiving games this season while Cobb has four. Dating back to 1960, they both rank in the top 10 for the most 100-yard games by a Packers player through the first 13 games of a season (Nelson, tied for first / Cobb tied for sixth).
- ▶ After setting a career high with 10 receptions in Soldier Field during the 2013 season, Nelson matched it at Chicago in Week 4 this season. He became the first player since Lions WR Calvin Johnson (Jan. 1, 2012 and Dec. 9, 2012, at Lambeau Field) to post 10-plus catches in back-toback games at a visiting stadium.
- ▶ In the Week 2 win over the Jets, Nelson finished with a career-high 209 yards receiving, which tied for the fourth most in a game in franchise history, and were the most by a Packer since Don Beebe registered 220 yards receiving vs. San Francisco on Oct. 14, 1996.



LEADING THE WAY

WR **Jordy Nelson** is having one of the best seasons of his career and has emerged as one of the top receivers in the NFL. He ranks in the top 5 of the NFL in both receiving yards and touchdown receptions this season:

<u>Player</u>	Receiving Yards
1. Julio Jones, ATL	1,428
2. Antonio Brown, PIT	1,375
3. T.Y. Hilton, IND	1,295
4. Demaryius Thomas, DEN	1,266
5. Jordy Nelson, GB	1,265

<u>Player</u> 1t. Jordy Nelson, GB	Touchdown Receptions
1t. Julius Thomas, DEN	12
3. Antonio Brown, PIT	11
4t. Demaryius Thomas, DEN	10
4t. Jeremy Maclin, PHI	10
4t. Dez Bryant, DAL	10
4t. Rob Gronkowski, NE	10
4t. Randall Cobb, GB	10
4t. Mike Evans, TB	10

► Nelson is **No. 1 in the NFL** with five touchdown receptions of 50-plus yards this season:

<u>Player</u>	50-Yard TD Rec.
1. Jordy Nelson, GB	5
2t. DeSean Jackson, WAS	3
2t. Jeremy Maclin, PHI	3
2t. Steve Smith Sr., BAL	3

▶ Dating back to 2010, Nelson **leads the NFL** with 13 touchdown receptions of 50 or more yards:

<u>Player</u>	50-Yard TD Rec. (Since 2010)	
1. Jordy Nelson, GB	14	
2. DeSean Jackson, PHI/V	VAS 10	
3t. Victor Cruz, NYG	9	
3t. Calvin Johnson, DET	9	

▶ Nelson leads the league in receptions of 60 yards or more this season:

<u>Player</u>	60-Yard Catches
1. Jordy Nelson, GB	5
2. DeSean Jackson, WAS	3

► Since the start of the 2013 season, Nelson is **No. 1 in the league** with 30 catches of 25-plus yards during the regular season:

<u>Player</u>	25-Yard Catches
1. Jordy Nelson, GB	30
2. DeSean Jackson, PHI/WAS	28
3. Demaryius Thomas, DEN	27
4t. T.Y. Hilton, IND	26
4t. Alshon Jeffery, CHI	26
6. Antonio Brown, PIT	24

▶ Nelson is tied for No. 2 in the NFL in 25-yard catches since 2011:

<u>Player</u>	25-Yard Catches
1. Calvin Johnson, DET	54
2t. Jordy Nelson, GB	52
2t. Demaryius Thomas, DEN	52

▶ Nelson is tied for No. 3 in the NFL in TD catches since 2011:

<u>Player</u>	Receiving TDs
1. Jimmy Graham, NO	45
2. Dez Bryant, DAL	44
3t. Jordy Nelson, GB	42
3t. Rob Gronkowski, NE	42
5. Calvin Johnson, DET	39
6. Demaryius Thomas, DEN	38

▶ Nelson is tied for **No. 2 in the NFL** in TD catches at home since 2011:

Player 1. Jimmy Graham, NO 2t. Jordy Nelson, GB 2t. Rob Gronkowski, NE 4. Dez Bryant, DAL	28 26 24 23
5. Demaryius Thomas, DEN	22

►Among players with 250-plus receptions, Nelson ranks No. 8 in team history with his average of 15.41 yards per catch:

<u>Player</u>	Receiving Avg.
1. Carroll Dale, 1965-72	19.72
2. Billy Howton, 1952-58	18.42
3. Max McGee, 1954, 57-67	18.39
4. James Lofton, 1978-86	18.22
5. Don Hutson, 1935-45	16.38
6. Boyd Dowler, 1959-69	15.44
7. Antonio Freeman, 1995-2001, 03	15.43
8. Jordy Nelson, 2008-14	15.41
9. Greg Jennings, 2006-12	15.38
10. James Jones, 2007-13	13.89

- ►In Week 2 of 2014 vs. the New York Jets, Nelson moved into a tie (WR Greg Jennings) for the **No. 1 spot in team history** for the most 80-yard TD catches with the fourth of his career.
- ►With four TD grabs of 80-plus yards during his career, Nelson is tied for No. 1 among active NFL players:

<u>Player</u>	80-Yard TD Catches
1t. Jordy Nelson, GB	4
1t. Greg Jennings, GB/MIN	4
3t. Julio Jones, ATL	3
3t. DeSean Jackson, PHI/WAS	3
3t. Mike Wallace, PIT/MIA	3

THE DOPE SHEET

PACKERS AT BILLS - WEEK 15

USING THE BACKS

Over the course of the season, Green Bay has shown more commitment to getting the running backs involved.

- ► The Packers recorded over 25 carries and 100 yards eight times since Oct. 2 (Weeks 5-8, 10-14), averaging at least 4 yards a carry in Weeks 7 (4.1), 8 (4.7), 10 (4.1), 11 (4.4), 12 (4.8), 13 (4.5) and 14 (6.0).
- ▶ Dating back to the 2013 regular season, Green Bay is 11-1 in the last 12 games they ran the ball at least 25 times, including 8-0 this season. The Packers are 71-14-1 under Head Coach **Mike McCarthy** when running the ball 25-plus times.
- ►RB **Eddie Lacy** ranks fourth among running backs with 11 touch-downs this season (seven rushing / four receiving).
- ► Green Bay's run game had a breakout performance in the victory over the Vikings in Week 5, recording 156 yards on 28 carries (5.6 avg.) with two touchdowns. Their third-highest performance came against Minnesota in Week 12, totaling 155 yards on 32 carries (4.8 avg.).
- ► In Week 14, Green Bay set a season high with 179 yards on 30 carries (6.0 avg.).
- ► Twice this season, Week 7 and Week 14, Lacy and James Starks each averaged over 5 yards a carry and both recorded a rushing touchdown.
- ►Green Bay has utilized the running-back position in the pass game as well:
 - Lacy recorded 123 yards on eight receptions at New Orleans, the second most by a Green Bay running back since the 1970 AFL-NFL merger, trailing only Eddie Lee Ivery's 128 yards at Tampa Bay on Oct. 12, 1980.
 - He became the first Green Bay running back to post a 100-yard receiving game since Edgar Bennett (101 yards) on Dec. 18, 1994 (vs. Atlanta).
 - Lacy registered a 67-yard reception against the Saints and a 56-yard touchdown reception versus Chicago to become the first Packers' running back to record 55-yard receptions in consecutive games.
 - Lacy registered 32-yard touchdown reception in a Week 11 victory over Philadelphia.
 - Lacy was the first Packers back ever to record 100 yards from scrimmage and a touchdown reception in three consecutive games (Weeks 10-12).
 - Lacy's four touchdown receptions are the most for a Packers' running back in a single season since Ahman Green had five in 2003.
- ► Lacy's 182 yards from scrimmage in Week 8 at New Orleans were the most by a Green Bay running back since Najeh Davenport posted 186 vs. St. Louis on Nov. 29, 2004.
- ▶In Week 5, Lacy rushed for 105 yards on 13 carries (8.1 avg.) and recorded his second career game with two rushing touchdowns (vs. Pittsburgh, Week 16 in 2013). It was his lowest attempt total in a 100-yard rushing game and his best per-carry average in a game (min. 10 att.).
- ► Lacy recorded the sixth 100-yard rushing game of his career in at Minnesota in Week 12, churning out 125 yards on 25 carries with one rushing touchdown and one receiving touchdown.
- ► According to STATS LLC, the Packers have recorded 52 runs of 10-plus yards this season, tied for **third most in the NFL**:

<u>Team</u>	Rushes Of 10-Plus Yards
1. Seattle	68
2. Baltimore	56
3t. Green Bay	52
3t. Dallas	52
3t. N.Y. Jets	52
6t. Houston	44
6t. Philadelphia	44

RACKING UP POINTS

K **Mason Crosby** is putting together another fine season and is moving his way up the Packers' record books.

► With 14 points in Week 13, Crosby became the second player in franchise history to reach 1,000 career points:

<u>Player</u>	Career Points
1. Ryan Longwell, 1997-2004	1,054
2. Mason Crosby, 2007-14	1,018
3. Don Hutson, 1935-45	823

- ► Crosby has 115 points on the season, giving him the eighth 100-point season of his career and tying with Ryan Longwell (1997-2004) for the franchise record
- ▶Including 2013, Crosby made 19 consecutive field goals in the regular season, until his final kick against the Bears was blocked in Week 4. He now owns the two longest consecutive field-goal streaks in franchise history (23 straight from 2010-11).
- ▶ Dating back to the 2013 regular season, Crosby made at least one FG in 17 consecutive regular-season games before not getting an attempt in Week 3 at Detroit this year. It is the longest streak in team history.

<u>Player</u>	Consec. Games/FG
1. Mason Crosby, 2013-14	17
2. Ryan Longwell, 2004-05	15
3. Ryan Longwell, 1997-98	14

► Crosby connected on a 53-yard field goal in Week 14, extending his career franchise record for the most 50-yard FGs. It was the longest field goal by a Packer kicker at Lambeau Field on Dec. 1 or later.

<u>Player</u>	50-Yard FGs
1. Mason Crosby, 2007-14	23
2. Chris Jacke, 1989-96	17
3. Ryan Longwell, 1997-2005	13

►After connecting on the longest field goal by a Packer player in Lambeau Field in Week 2 (55) this season, he has now kicked the six longest field goals in team annals:

<u>Player</u> <u>Lo</u>	ngest FG
1. Mason Crosby, at Min., 10/23/11	58
2t. Mason Crosby, at NYG, 11/17/13	57
2t. Mason Crosby, at Dal., 12/15/13	57
4t. Mason Crosby, at Phi., 9/12/10	56
4t. Mason Crosby, at Atl., 10/9/11	56
6. Mason Crosby, vs. NYJ, 9/14/14	55

PLAYING SMART

The Packers have committed 73 penalties this season, tied for the seventh fewest in the league. Green Bay has been called for the fourth-fewest penalties in the NFL since 2010:

<u>Team</u> 1. Miami	Penalties 373
2. Atlanta	379
3. Indianapolis	401
4. Green Bay	416
5. Jacksonville	418



CLAY FINDS HIS WAY TO THE BALL

LB **Clay Matthews** is second on the team with 15 quarterback hits this season. His 5.5 sacks on the season give him 55.5 sacks since entering the NFL in 2009, which **ranks No. 8 in the league** over that span:

<u>Player</u>	Sacks (Since 2009)
1. Jared Allen, MIN/CHI	76.0
2. DeMarcus Ware, DAL/DEN	73.5
3. Elvis Dumervil, DEN/BAL	63.0
4. Cameron Wake, MIA	61.0
5. Tamba Hali, KC	60.0
6. Mario Williams, HOU/BUF	58.0
7. Robert Mathis, IND	57.5
8. Clay Matthews, GB	55.5
9. Charles Johnson, CAR	54.0
10. Julius Peppers, CAR/CHI/0	GB 53.0

- ► Matthews' impact on the opposing offenses is being felt beyond sacks this season due to the multiple positions he is playing. He is second among Packers' linebackers with 57 tackles and has six passes defensed, which is tied for the second most he has recorded in a single season (six in 2009 / nine in 2011). His two forced fumbles are tied for the third most he has recorded in a season. He also registered the fifth interception of his career.
- ► Matthews is one of six players in the league with at least one interception, one forced fumble and four sacks this season:

<u>Player</u>	<u>Sacks</u>
1. J.J. Watt, HOU	14.5
2. DeMarcus Ware, DEN	10.0
3. Calais Campbell, ARI	7.0
4. Clay Matthews, GB	5.5
5. Julius Peppers, GB	5.0
6. Jason Worilds, PIT	4.5

► Matthews ranks No. 3 in team history in 10-sack seasons and is tied for No. 4 in two-sack games:

<u>Player</u>	10-Sack Seasons
1t. Reggie White, 1993, 1995, 1997-98	3 4
1t. Kabeer Gbaja-Biamila, 2001-04	4
3. Clay Matthews, 2009-10, 2012	3

<u>Player</u>	Two-Sack Games
1. Reggie White, 1993-98	16
2. Kabeer Gbaja-Biamila, 2000-08	15
3. Tim Harris, 1986-90	14
4t. Aaron Kampman, 2002-09	10
4t. Clay Matthews, 2009-14	10

► Matthews ranks No. 3 in team history with 55.5 career sacks (games played in parentheses):

<u>Player</u>	Career Sacks
1. Kabeer Gbaja-Biamila, 2000-08	74.5 (124)
2. Reggie White, 1993-98	68.5 (95)
3. Clay Matthews, 2009-14	55.5 (82)
4. Tim Harris, 1986-90	55.0 (76)
5. Aaron Kampman, 2002-09	54.0 (112)

HEADED NORTH

This past offseason the Packers signed LB **Julius Peppers**. The former Carolina Panther and Chicago Bear has shown throughout his career the ablity to do a little bit of everything on defense, and this year is no different.

- ▶Peppers and Houston Texans DE J.J. Watt are the only players in the NFL this season to have at least one sack (five), a forced fumble (two), a fumble recovery (three), an interception (two) and a defensive touchdown (two).
- ▶ For the fifth time in his career, Peppers has recorded a sack, an interception, a forced fumble and a fumble recovery in a season (2004 / 2007 / 2009 / 2013 / 2014). Dating back to 2002 when he entered the league, that is **tied for the second-most seasons in the NFL** to record a stat in all four categories:

<u>Player</u>	Seasons with	Sack/INT/FF/FR
1. Charles Woodson, O	AK/GB	7
2t. Julius Peppers (CAR/CHI/GB)	5
2t. Keith Bulluck (TEN)		5
2t. Michael Lewis (PHI/	SF)	5
2t. Ray Lewis (BAL)		5

- ▶In his first NFC North game for the Packers, Peppers forced a fumble that he recovered on a sack of Lions QB Matthew Stafford in Week 3. Against Chicago in Week 10, he did the same thing to QB Jay Cutler.
- ▶ Peppers has 2.5 sacks in five division games this season. Since joining the NFC North in 2010, Peppers has the **eighth-most sacks** against division opponents (19.0).
- ▶ Peppers is **No. 4 among active players** with 123.5 career sacks during the regular season:

<u>Player</u>	Career Sacks
1t. John Abraham (NYJ/ATL/ARI)	133.5
1t. Jared Allen (KC/MIN/CHI)	133.5
3. DeMarcus Ware (DAL/DEN)	127.0
4. Julius Peppers (CAR/CHI/GB)	123.5

- ▶ Peppers is No. 16 in NFL history (since 1982) in sacks.
- ► Peppers returned an interception 49 yards for a touchdown in the Week 5 win over Minnesota.
- ▶In Week 11 against the Eagles, Peppers recorded his 11th career interception, returning it 52 yards for touchdown to become the first player in NFL history with 100 career sacks and four interception returns for touchdowns. He also became the first linebacker in Packers' history to post two interception returns for touchdowns in the same season.
- ►He is the only player in NFL history to register at least 10 interceptions and 100.0 sacks (since 1982):

<u>Player</u> 1. Julius Peppers	Career INTs	Career Sacks 123.5
2. Lawrence Taylor	9	132.5
3t. Richard Dent	8	137.5
3t. Chris Doleman	8	150.5
3t. Rickey Jackson	8	128.0
3t. Jason Taylor	8	139.5

PACKERS AT BILLS - WEEK 15

CONTINUAL IMPACT

In his young career, DT **Mike Daniels** has seen his playing time steadily increase as well as his production. After playing in 14 games as a rookie in 2012, he played in all 16 last season and has started all 13 this season. He leads Green Bay's defensive line with 4.0 sacks and is first on the team with 16 quarterback hits.

▶ Daniels is second on the Packers with 10.5 sacks since the start of the 2013 season (LB Clay Matthews-13). His 10.5 sacks **are No. 8 among NFL defensive tackles** over that span, according to STATS LLC:

<u>Player</u>	Sacks 2013-14
1. Gerald McCoy, TB	18.0
2. Marcell Dareus, BUF	17.5
3t. Jurrell Casey, TEN	15.5
3t. Kyle Williams, BUF	15.5
5. Sen'Derrick Marks, JAX	12.5
6. Justin Smith, SF	11.5
7. Ndamukong Suh, DET	11.0
8. Mike Daniels, GB	10.5

STIFLING SIGNAL-CALLERS

Since 2009, opposing quarterbacks have completed 1,912 of 3,281 passes (58.3 percent) for 21,757 net yards and 151 touchdowns with 130 interceptions against the Packers. The 79.0 passer rating registered by opposing signal-callers over that span ranks **No. 1 in the NFL**:

Team 1. Green Bay	Opp. Passer Rating (Since 2009) 79.0
2. San Francisco	79.0
3. N.Y. Jets	79.1
4. Baltimore	79.3

- ► Green Bay has held opposing starting quarterbacks to a passer rating of less than 80 in 45 of 92 games since 2009, including six of 13 this season. The Packers have a **42-3 mark (.933)** in those contests.
- ► The Packers rank No. 4 in the NFC and No. 9 in the NFL this season in opponent passer rating:

<u>Team</u>	Opp. Passer Rating
1. Cleveland	72.6
2. Buffalo	77.6
3. Cincinnati	78.4
4. San Francisco	80.7
5. Detroit	80.8
6. Miami	83.4
7. New England	83.9
8. Arizona	84.6
9. Green Bay	84.9

► A look at the Packers' record by opponent passer rating since 2009:

Passer Rating	GB Record Since 2009
Less than 70	30-2 (.938)
70-79	11-1 (.917)
80-89	14-5 (.737)
90-99	1-5 (.167)
100-plus	9-14-1 (.396)

THE TAKEAWAY TANDEM

The Packers' secondary is led by veteran corners **Tramon Williams** and **Sam Shields**, both of whom have a knack for interceptions.

► Including playoffs, Williams is **No. 2 in the NFL** among active players in interceptions and Shields is **No. 3** since 2010:

<u>Player</u>	Interceptions
 Richard Sherman, SEA 	23
2. Tramon Williams, GB	21
3. Sam Shields, GB	19

► Williams ranks **No. 4 in the NFL** in interception return yards among active players over the time period:

<u>Player</u>	INT Return Yards
1. Brandon Browner, SEA/NE	338
2. Charles Tillman, CHI	333
3. Johnathan Joseph, CIN/HOU	328
4. Tramon Williams, GB	325
5. Tashaun Gipson, CLE	324

GOOD START

Third-year CB **Casey Hayward** has found a way to get his hands on the football in his young career. He leads the team with three interceptions this season, including one returned 82 yards for a touchdown in Week 10.

- ▶In Week 11, Hayward returned a fumble 49 yards for a touchdown against the Eagles. He became the first Green Bay defensive player to score a touchdown in back-to-back games since LB Keith McKenzie in 1999 (Weeks 13-14).
- ► Hayward, who also has two fumble recoveries, is **tied for No. 4 in the**NFL this season in total takeaways with five.
- ►Although he has only played in 32 games, and has three regular-season games left in his third season, Hayward's nine interceptions are tied for the sixth most by a Packers' player in their first three NFL seasons, dating back to 1970:

<u>Player</u>	INTs In First Thre	ee NFL Seasons
1. Tim Lewis (1983-8	35) 1	6
2. Ken Ellis (1970-72) 13	3
3. Tom Flynn (1984-	36) 1	1
4t. Terrell Buckley (1	992-94) 1	0
4t. Tramon Willian	ms (2007-09) 1	0
6t. Casey Haywar	d (2012-14))
6t. Mike McKenzie (1	999-2001))
6t. Sam Shields (2	2010-12) 9)

► Hayward's six interceptions in 2012 led all NFL rookies and were tied for the second most by a Packers' rookie since 1970:

<u>Player</u>	INTs In Rookie Season
1. Tom Flynn (1984)	9
2t. Casey Hayward (2012	6
2t. Mike McKenzie (1999)	6
4t. John Anderson (1978)	5
4t. Tim Lewis (1983)	5



ON THE ROAD AGAIN

Green Bay went 7-1 away from Lambeau Field in 2011, with the seven road wins setting a single-season franchise record.

- ►The Packers have been able to stay above the .500 mark on the road during Head Coach **Mike McCarthy's** tenure, a notable achievement in the National Football League.
- ► Since 2006, McCarthy's first season as the head coach in Green Bay, only 10 of 32 NFL teams have regular-season road records above .500.

<u>Team</u>	W-L Record	Pct.
1. New England	49-22-0	.690
2. Indianapolis	41-29-0	.586
3. Philadelphia	40-29-1	.579
4. Dallas	40-30-0	.571
5. Green Bay	39-31-0	.557
6. N.Y. Giants	39-32-0	.549
7. New Orleans	38-32-0	.543
8. San Diego	37-33-0	.529
9. Pittsburgh	37-34-0	.521
10. Denver	36-34-0	.514

308 AND COUNTING

Another packed house at Lambeau Field against the Falcons in Week 14 this season brought the stadium's consecutive-sellouts streak to 308 regular-season games (not including replacement games).

- ▶The league's longest-tenured stadium, Lambeau Field is hosting its 58th season of football in 2014. A total of 701,102 fans made their way through the turnstiles for the nine games (including playoffs) in 2013.
- ►Across American professional sports, only Boston's Fenway Park (1912) and Chicago's Wrigley Field (1914) have longer tenures.

THE LAMBEAU ADVANTAGE

The crown jewel of the National Football League, Lambeau Field has long been known as one of the tougher venues to play in, particularly during the harsh Wisconsin winter.

- ▶Re-establishing home-field advantage after a 4-4 mark in 2008 was one of the goals of 2009, and with the Packers finishing 6-2 at home, they accomplished that goal. Green Bay followed that up with a 7-1 mark at Lambeau Field in 2010, a perfect 8-0 record in 2011, the first undefeated home mark since 2002, and a 7-1 mark in 2012.
- ► Head Coach **Mike McCarthy** stated consistently upon his arrival in Green Bay that one of the team's goals would be to reclaim the mystique of playing at Lambeau Field. Mission accomplished. The team is 53-17-1 (.754) at home in the regular-season since 2006.
- ► Since Ron Wolf and Mike Holmgren began the revitalization of the franchise in 1992, Green Bay owns the best home record in the NFL. A look at the top regular-season home W-L records since the '92 season:

<u>Team</u>	W-L Record	Pct.
1. Green Bay	140-42-1	.768
2. New England	131-51-0	.720
3. Pittsburgh	130-51-1	.717
4. Denver	130-53-0	.710
5. Baltimore (since '96)	104-45-1	.697

HOT AT HOME

The Packers' win over Dallas at Lambeau in Week 10 of 2009 was the first step to a 7-1 finish and a playoff berth for Green Bay.

Since that win, the Packers have been one of the best teams in the league at home:

<u>Team</u>	W-L Record	Pct.
1. New England	38-3-0	.927
2. Green Bay	37-5-1	.872
3. Baltimore	34-8-0	.810

IN THE FREE-AGENCY ERA

Talk of unrestricted free agency in the early '90s led many to forecast tough times for the small-town Green Bay Packers.

- ► However, Green Bay has remained among the most successful teams since the advent of free agency in 1993. The Packers have won 10 or more games 14 times since '93 and captured 10 division crowns.
- ► A look at the most successful teams in the free-agency era:

Team 1. New England 2. Green Bay 3. Pittsburgh	W-L Since '93 232-117-0 223-125-1 217-131-1	Pct. .665 . 640	Playoff Berths 15 16 13
3. Pittsburgh 4. Denver 5. Indianapolis	217-131-1	.623	13
	210-139-0	.602	11
	207-142-0	.593	15

IN THE LEAGUE RANKINGS, 2014







	4		~
GREEN BAY (Team)		BUFFALO (Team)	
<u>Category</u> <u>NFC</u>	<u>NFL</u>	<u>Category</u> <u>AFC</u>	<u>NFL</u>
Turnover Margin (+16) 1	1	Turnover Margin (+9) 3	5t
Points Scored (32.5)1	1	Points Scored (21.6) 10t	18t
Points Allowed (23.4) 8	18	Points Allowed (18.5) 1t	4t
Total Offense (387.5) 3	6	Total Offense (327.2) 11	22
Rushing (114.3)7	14	Rushing (96.3)13	25
Passing (273.2) 3	6	Passing (230.9) 8	27
Total Defense (374.4) 13	26	Total Defense (311.9) 2	5
vs. Rush (129.2)14	25	vs. Rush (99.2) 4	8
vs. Pass (245.2)9	20	vs. Pass (212.8)3	5
Third-Down Offense (47.8%) 3	3	Third-Down Offense (38.0%) . 12	24
Third-Down Defense (43.0%)10	22	Third-Down Defense (33.7%)2	2
Red-Zone Offense (59.3%)6	11	Red-Zone Offense (42.6%)14	29
Red-Zone Defense (56.8%)9	20	Red-Zone Defense (55.9%)11	18
GREEN BAY (Individual)		BUFFALO (Individual)	
<u>Category</u> <u>NFC</u>	<u>NFL</u>	<u>Category</u> <u>AFC</u>	<u>NFL</u>
Passing: Rodgers (119.0)1	1	Passing: Orton (89.2) 10	17
Rushing: Lacy (843)6	10	Rushing: Jackson (386) 21	40
Receptions: Nelson (78) 4	8t	Receptions: Watkins (58) 14	32t
Rec. Yds.: Nelson (1,265) 2	5	Rec. Yds.: Watkins (822) 10	25
Interceptions: Hayward (3)9t	14t	Interceptions: Searcy (3)6t	14t
Sacks: Matthews (5.5) 21t	39t	Sacks: M. Williams (12.0) 5	6t

THE DOPE SHEET (1941)

PACKERS AT BILLS - WEEK 15

2014 OPPO		NFL Ran	
	at Seattle Seahawks(9-4)	11	1
	New York Jets(2-11)	25	7
	Detroit Lions(9-4)	16	2
	Chicago Bears(5-8)	18	28t
	Minnesota Vikings(6-7)	28	12
	at Miami Dolphins(7-6)	21	6
	Carolina Panthers(4-8-1)	19	19
	at New Orleans Saints (5-8)	3	31
	Philadelphia Eagles(9-4)	5	24
	New England Patriots(10-3)	7	13
	Atlanta Falcons(5-8)	8	32
	at Buffalo Bills(7-6)	22	5
	at Tampa Bay Buccaneers. (2-11)	29	21

A LOOK AT THE SCHEDULE

The Green Bay Packers' 94th NFL regular-season schedule is headlined by five prime-time games (subject to flexible scheduling).

- ► Green Bay's schedule includes five games against 2013 playoff teams, with three of those contests (Carolina, Philadelphia, New England) at Lambeau Field and two on the road (Seattle, New Orleans).
- ► The Packers have three prime-time contests at home (vs. Minnesota on Thursday night in Week 5, vs. Chicago on Sunday night in Week 10 and vs. Atlanta on *Monday Night Football* in Week 14) and two on the road (Thursday night at Seattle in Week 1 and Sunday night at New Orleans in Week 8).
- ▶ The Packers' bye arrives in Week 9 for the first time since 2004.
- ▶ It is the second time in franchise history (1922) that Green Bay opens with three of their first four games on the road.
- ► Two of Green Bay's first five games are played on Thursday night, with the next seven taking place on Sunday, one on the following Monday, and three more on Sunday to close out the regular season.
- ▶ For the second year in a row and just the third time in nine seasons under Head Coach **Mike McCarthy** (2010), the Packers opened the season on the road. For the third straight season Green Bay opened against an NFC West team after facing San Francisco each of the last two years.
- ▶ Dating back to 2001, the Packers have always played against an NFC team in Week 1. The last AFC team Green Bay faced in Week 1 was the New York Jets, who visited the Packers in Week 2 for the home opener.
- ► Following the home opener, the Packers went on the road to face two division opponents, Detroit and Chicago, before returning home to face Minnesota in a Thursday night divisional matchup. It was the sixth time in the last seven seasons they have faced off in primetime.
- ► The Packers traveled to Miami for the third time in 23 years and first time since 2006. The following week Green Bay hosted Carolina for teh first time since 2008.
- ► Before the bye week, the Packers traveled to New Orleans for a primetime matchup against the Saints.
- ► Following the bye week, the Packers returned to Sunday night to host the Bears, recording a win for the fifth time in the last six games at home.
- ▶ Philadelphia came to Lambeau for the second straight season. It was only the second time in the series that the two clubs have played at Green Bay in back-to-back seasons (1933-34).
- ► For the second consecutive season, Green Bay played Minnesota in Week 12, traveling to face the Vikings in the first outdoor game (TCF Bank Stadium) between the two in Minnesota since they played at Metropolitan Stadium on Nov. 29, 1981.
- ► The last game in November brought New England to Lambeau Field for the first time since 2006 and only its third visit ever to the stadium (1979).
- ▶ December opened with a Monday night matchup at home versus Atlanta. It marked the 22nd straight season the Packers appeared on *Monday Night Football*.
- ► The next two weeks include road games at Buffalo and Tampa Bay. It will be the Packers' first visit to Buffalo since 2006 and first trip to Tampa Bay in the month of December since 1999.
- ► Green Bay closes the regular season at Lambeau Field against Detroit for the fourth time under McCarthy (2007, 2008, 2011).

THE DOPE SHEET

STREAKS & MILESTONES - REGULAR SEASON

18 RANDALL COBB

- ► Joined by WR **Jordy Nelson** as the first duo in franchise history to both catch 10-plus touchdown passes in the same season.
- ► Is 20 yards shy of his first 1,000-yard receiving season.
- ▶ Registered a touchdown reception in a career best six consecutive games (Games 4-9). It was the longest by a Packer since WR Sterling Sharpe (six) in 1994.
- ▶ In Week 4 at Chicago, joined Nelson as the first Packers teammates to each have at least 100 receiving yards and two touchdowns in the same game since December 21, 1969 (Carroll Dale and Boyd Dowler).
- ► Set a single-season franchise record with a league-high 2,342 combined net yards in 2012, topping the previous team mark of 2,250 yards by RB Ahman Green in 2003.
- ► With 954 receiving yards and 964 kickoff return yards in 2012, became the first person in NFL history to post 900-plus yards in each category in the same season.
- ► Has three kick return scores (two punts, one kickoff) in his career, which ties him for No. 2 in franchise history behind only RB Travis Williams' six return TDs (one punt, five kickoffs).

2 MASON CROSBY

- ► Became the second player in franchise history with 1,000 career points (Ryan Longwell, 1,054).
- ► Made six consecutive field goals from 50-plus yards earlier this season, a franchise record.
- ► Tied for No. 1 in team history for the most 100-point seasons with eight (Longwell).
- ► His 903 points from 2007-13 rank No. 1 in NFL history for the most points scored by a player in his first seven seasons, topping the mark of Indianapolis K Mike Vanderjagt (874, 1998-2004).
- ► Made 23 straight field goals from Week 13 of 2010 through Week 10 of 2011, the longest regular-season streak in franchise history.
- ► In 2011, set a franchise record with a 58-yard field goal in Week 7 at Minnesota, eclipsing the mark of 56 yards he held (Week 1 at Philadelphia, 2010; Week 5 at Atlanta, 2011).

<u>50 A.J. HAWK</u>

- ► Is tied for No. 1 in franchise history for the most seasons leading the team in tackles with five (2006, 2008, 2010, 2012-13), matching the mark of five by LB Nick Barnett (2003-05, 2007, 2009).
- ► Has either led the team or finished second in tackles in six of his seven seasons in Green Bay. Has posted 100-plus tackles in six of seven seasons.
- ► Has 1,108 career tackles, which ranks No. 1 in team history (since defensive stats began to be recorded by coaches in 1975). Moved past John Anderson (1,020, 1978-89) for the franchise record with eight tackles at Chicago in Week 17 last season.

27 EDDIE LACY

- With 11 touchdowns on the season, joins WRs Randall Cobb and Jordy Nelson as the first Green Bay trio to each score 10-plus touchdowns in the same season.
- ► Was the first Packers back to ever to record 100 yards from scrimmage and a touchdown reception in three consecutive games (Weeks 10-12).
- ▶ Became first Green Bay running back to register receptions of 55 yards or more in consecutive games (2014: at NO and vs. CHI).

- ► His 123 receiving yards at New Orleans in Week 8 this season were the second most by a Green Bay running back since the 1970 AFL-NFL merger, trailing only Eddie Lee Ivery's 128 yards at Tampa Bay on Oct. 12, 1980.
- ► Set franchise rookie records in 2013 for rushing yards (1,178), rushing TDs (11) and rushing attempts (284).
- ► Tied the team rookie mark for 100-yard rushing games with four last season.
- Named NFL Offensive Rookie of the Year by The Associated Press and was selected to the Pro Bowl as an injury replacement for Vikings RB Adrian Peterson.
- ▶ Recorded 20-plus carries 10 times during the 2013 regular season, all coming in the the last 13 games. The Packers were 7-2-1 in those games. Dating back to 1960, he tied Dorsey Levens (1997) for the second-most games of 20-plus carries by a Packers' player in one regular season (Ahman Green, 12 in 2003).

8 TIM MASTHAY

- ► Ranks No. 1 in franchise history (min. 150 punts) with a 44.4-yard gross punting average.
- ► Ranks No. 1 in team annals (since 1976) with 112 punts placed inside the 20-yard line in his career, passing Craig Hentrich (104) in the franchise record book.
- ► Set a single-season franchise record with his 45.6-yard gross average in 2011, surpassing Craig Hentrich's 45.0-yard mark in 1997.
- ► Tied Sean Landeta's single-season franchise record (1998) by placing 30 punts inside the 20-yard line in 2012.
- ► Holds the top four single-season marks for net punting average in franchise history (since 1976) with a 38.95 average in 2013, a 38.93 average in 2012, a 38.56 average in 2011 and a 37.65 average in 2010.

52 CLAY MATTHEWS

- ▶ Ranks No. 3 in team history with 55.5 career sacks.
- ► Ranks No. 8 in the NFL with 55.5 sacks since entering the league in 2009.
- ▶Only player in franchise history to be named to the Pro Bowl each of his first four seasons in the league (2009-12).
- ▶Only player in team history to score a defensive TD in each of his first three seasons in the league (2009-11).
- ► His 17 sacks in his first 20 games were the most by an NFL player to start his career at the time, eclipsing the mark of 16.5 set by Leslie O'Neal (1986, 1988) and John Abraham (2000-01).
- ▶Is the first NFL player since sacks became an official stat in 1982 to post a double-digit sack total and a defensive TD in each of his first two seasons in the league.
- ► First player in franchise annals to post 10-plus sacks in each of his first two years in the NFL.
- ► His 29.5 sacks from 2009-11 were tied for No. 1 in team history with Tony Bennett for the most sacks by a Packer in his first three seasons in the league.
- ► Set a franchise rookie record with 10 sacks in 2009.



Two years after he co-founded the Packers with Curly Lambeau, George Calhoun began writing a piece called The Dope Sheet, which served as the official press release and game program from 1921-24.

STREAKS & MILESTONES - REGULAR SEASON

87 JORDY NELSON

- ▶ Joined by WR **Randall Cobb** as the first duo in franchise history to both catch 10-plus touchdown passes in the same season.
- ► His 1,265 receiving yards this season are the most by a Packer through the team's first 13 games.
- ▶ Nelson has three touchdown receptions of 65-plus yards this season, the most by a Packer since Freeman had four in 1998.
- ► His 22 TD grabs from 2011-12 were the most by a Packer over a twoyear span since WR Antonio Freeman posted 26 TDs from 1997-98.
- ► Caught 15 TD passes in 2011, joining WRs Sterling Sharpe (18 in 1994) and Don Hutson (17 in 1942) as the only players in franchise annals to catch 15-plus TD passes in a season.
- ► With four TD grabs of 80-plus yards during his career, Nelson is tied for the most in team history and No. 1 among active NFL players (Vikings WR Greg Jennings).
- ► Is the 11th player in franchise history to surpass 5,000 career receiving yards.

56 JULIUS PEPPERS

- ► Is the first player in NFL history with 100 career sacks and four interception returns for touchdowns.
- ▶ Became the first linebacker in Packers' history to post two interception returns for touchdowns in the same season.
- ▶Only player in NFL history with at least 10 interceptions and 100 sacks.
- ► Has been selected to eight Pro Bowls since entering the league in 2002, which ties him with Troy Polamalu and Ray Lewis for the third most among defensive players over that span (Ed Reed, nine/Champ Bailey, 12).
- ► With eight double-digit sack seasons as a pro, is tied with Jared Allen for the most in the NFL since 2002.
- ► Named first-team All-Pro by *The Associated Press* three times and was selected to the NFL's All-Decade team for the 2000s.

12 AARON RODGERS

- ▶ Ranks No. 1 in NFL history with a 106.7 career passer rating.
- ▶Threw six touchdown passes in the first half against the Bears in Week 10 this season, tying Raiders QB Daryle Lamonica (vs. Buffalo, Oct. 19, 1969) for the NFL record for most touchdown passes in a half. It was the second time Rodgers threw for a franchise-best six touchdowns in a game.
- ▶Posted six consecutive zero-interception games this season (Weeks 2-7), tying Bart Starr's franchise record (min. 15 attempts a game) set in 1964.
- ► Joined Patriots QB Tom Brady (2007) as the only players in NFL history to register four straight three-touchdown/zero-interception games in a single season (Weeks 4-7, 2014).
- ► When he hit the 200-TD mark for his career, he had thrown just 53 INTs to that point, the fewest in NFL history as he bested Tom Brady's mark of 88 INTs at the time of his 200th TD pass.
- ►This season he became the first NFL quarterback to throw for 18-plus touchdowns with one or fewer interceptions in the first seven games of a season.
- ► Ranks No. 2 in NFL history for the most touchdown passes in a player's first 100 games with 203 (MIA QB Dan Marino, 217).
- ► Set an NFL single-season record in 2011 with a 122.5 passer rating and set team marks for TD passes (45), passing yards (4,643), completion

- percentage (68.3), yards per attempt (9.25), TD/INT ratio (7.50) and 300-yard games (eight).
- ▶ Posted 21,332 passing yards from 2008-12, the most in NFL history by a quarterback in his first five seasons as a starter.
- ▶Threw a TD pass in 35 straight regular-season games at Lambeau Field from 2008-12, a team record (previous mark was 25 by Brett Favre, 1992-96). It was the second-longest home streak in NFL history behind Dan Marino's 39-game streak from 1983-88.
- ► Tied a single-game franchise record with six TD passes at Houston in Week 6 of 2012, matching Matt Flynn's mark (Jan. 1, 2012, vs. Detroit).
- ►In 100 regular-season starts, has 39 career 300-yard games, 43 three-TD games and 58 zero-INT games (min. 15 attempts).
- ► Has posted a 100-plus passer rating 60 times, the most by an NFL quarterback in his first 100 starts.
- ► Posted a 100-plus passer rating in five straight seasons (2009-13), the only quarterback in league history to accomplish that feat.

PACKERS IN WEEKLY **2014 TEAM RANKINGS** NFL Dete **NFL Offense** Week **Total** Opp. **Total** Rush **Pass** Rush **Pass** at SEA NYJ at DET at CHI MIN at MIA CAR at NO (bye) 9t CHI PHI at MIN NF ATL at BUF at TB DET Packers in 2013 Packers in 2012 Packers in 2011 Packers in 2010 Packers in 2009 Packers in 2008 Packers in 2007 Packers in 2006 Packers in 2005 Packers in 2004 Packers in 2003 Packers in 2002 Packers in 2001 Packers in 2000 Packers in 1999 Packers in 1998 Packers in 1997 Packers in 1996 Packers in 1995 Packers in 1994 Packers in 1993 Packers in 1992

THE DOPE SHEET

PACKERS STARTERS - OFFENSE

WR Jordy Nelson, 7th Year, Kansas State, D2a-08

- ► Ranks fifth in the league in receiving yards (1,265), ninth in receptions (78) and is tied for first in receiving touchdowns (12) this season.
- ► Led the team in 2013 with a career-high 85 catches for a career-best 1,314 yards and eight TDs. Ranked No. 10 in the NFL last season in receiving yards.
- ► With 15 TD catches in 2011, became only the third player in franchise history to catch 15 or more TDs in a season, joining WRs Sterling Sharpe (18 in 1994) and Don Hutson (17 in 1942).
- ► Became the first player since the 1970 AFL-NFL merger to post three 80-yard TD grabs over an eight-game span in the regular season (Week 16, 2010-Week 6, 2011).

LT David Bakhtiari, 2nd Year, Colorado, D4a-13

- ► Has started every game at LT since the start of the 2013 regular season.
- ➤ Started all 16 games at left tackle last season, the only rookie in the NFL to do so in 2013 and the first Packer rookie to do so since the league went to a 16-game schedule in 1978.
- ▶ Became just the fourth Green Bay rookie to start at LT in the season opener since the 1970 AFL-NFL merger and the first since 1985.
- ► Earned second-team All-Pacific-12 honors from the conference's coaches each of his last two seasons (sophomore and junior) at Colorado.

LG Josh Sitton, 7th Year, Central Florida, D4b-08

- ► Has started 91 games since 2009, the most by an offensive player in a Green Bay uniform over that span.
- ► Was named to his first career Pro Bowl in 2012, becoming the first Green Bay guard to be selected since Marco Rivera in 2004.
- ► Was named 2010 Offensive Lineman of the Year by the NFL Alumni Association.
- ▶ According to STATS LLC, allowed only nine sacks in his first five seasons as a starter (2009-13).
- ► Was the only Packer on either side of the ball to not miss a snap from 2009-10.

C Corey Linsley, Rookie, Ohio State, D5a-14

- ► First rookie center to start for Green Bay in Week 1 since the merger.
- ► Was one of five team captains and was part of a line that helped the team set school records for points scored (637), yards per carry (6.8), touchdowns (87) and TD passes (38) in '13.
- ►The Ohio native was part of a Buckeye team that won 24 consecutive games from 2012-13.

RG T.J. Lang, 6th Year, Eastern Michigan, D4-09

- ► Has started games at four different positions on the line as a pro (29 at RG, 27 at LG, five at RT, two at LT). Played C in Week 10 last season.
- ► Has started 59 contests since 2011.
- ▶ Started games at both tackle spots in his first season (2009) and became the first Packers rookie to start consecutive games at left tackle since Chad Clifton in 2000.
- ► Began his college career as a defensive lineman, but converted to the offensive line as a sophomore and started 36 straight games (10 at RT, 26 at LT) over his final three years.

RT Bryan Bulaga, 5th Year, Iowa, D1-10

- ► Missed the second part of the 2012 season after suffering a hip injury vs. Arizona on Nov. 4 and missed all of the 2013 season after injuring his knee on Aug. 3. Has started all but one game this season.
- ► Started 37 games at RT in his first three seasons in the league.
- ► Started the final 12 games of 2010 and the entire postseason at right tackle after taking over for veteran Mark Tauscher (shoulder), the most regularseason starts by a Packers rookie tackle since Tauscher's 14 in 2000.
- ▶ Named to the *Pro Football Weekly*/PFWA All-Rookie team in 2010.
- ► Capped his rookie season by becoming the youngest player, according to STATS LLC, to ever start in the Super Bowl (21 years, 322 days).

TE Andrew Quarless, Fifth Year, Penn State, D5a-10

- ► With Green Bay trailing by four, hauled in the game-winning touchdown with three seconds left at Miami in Week 6.
- ► Has started each of the last 10 games and has set a single-season career high with three touchdown receptions this season.
- ► Has recorded at least one reception in 12 of 13 games this season.
- ► In 2013, moved into the starting role in Week 8 following TE Jermichael Finley's season-ending neck injury.
- Set career highs in receptions (32), receiving yards (312), games started (10) and games played (16) in 2013.
- At the end of his career at Penn State, held school records for receptions by a tight end in a career (87) and single season (41 in 2009). Finished his career ranked second in school history for receiving yards by a tight end with 1,146.

WR Randall Cobb, 4th Year, Kentucky, D2-11

- ▶ Is tied for fourth in the NFL with 10 touchdown receptions this season.
- ▶ Before suffering a knee injury in Week 6 last season, led the team in receptions with 29 and was No. 2 in receiving yards with 378.
- Set a franchise single-season record with a league-high 2,342 combined net yards in 2012, topping the previous team mark of 2,250 yards by RB Ahman Green in 2003.
- ► With 954 receiving yards and 964 kickoff return yards in 2012, he became the first player in NFL history to post 900-plus yards in each category in the same season.
- ► Led the team in receptions (80) and receiving yards (954) in 2012 and finished second on the squad in TD catches (eight).

QB Aaron Rodgers, 10th Year, California, D1-05

- ► His career passer rating of 106.7 ranks No. 1 in NFL history.
- ► Ranks No. 1 in the NFL this season in passer rating (119.0), touchdown percentage (8.4), interception percentage (0.7), passing yards/attempt (8.78) and is No. 3 in touchdown passes (35).
- ▶ Posted 21,332 passing yards from 2008-12, which ranks No. 1 in league history for the most passing yards by a QB in his first five seasons as a starter (previous record was Peyton Manning, 20,618, 1998-2002).
- ► In 100 regular-season starts (68-32 record), has posted 39 games with 300-plus passing yards, 58 without an interception and 59 with a 100-plus passer rating (min. 15 attempts).
- ▶ In 2011, set an NFL record with a 122.5 passer rating and set franchise marks for TD passes (45), passing yards (4,643), completion percentage (68.3), yards per attempt (9.25) and 300-yard games (eight) on his way to earning NFL Most Valuable Player honors from *The Associated Press*.

RB Eddie Lacy, 2nd Year, Alabama, D2-13

- ► Ranks fourth among running backs with 11 touchdowns this season (seven rushing / four receiving).
- ▶ Ranked No. 1 in the league among rookies and No. 8 among all players with 1,178 rushing yards last season, despite missing one full game and nearly all of another due to a concussion.
- ► Ranks No. 1 in franchise history for the most rushing yards by a rookie in a single season, No. 1 in attempts (284), and tied for No. 1 for most 100-yard rushing games with four (John Brockington, four in 1971).
- Became the first Green Bay rookie RB to be selected to the Pro Bowl since Brockington in 1971 and was named Rookie of the Year by PFWA.

FB John Kuhn, 9th Year, Shippensburg, W-07 (Pit)

- ► Has played in 120 of 125 games (131 of 136 including playoffs) during his six-plus seasons in Green Bay, appearing in all 16 regular-season contests in four of those seasons.
- ► Selected to the Pro Bowl in 2011, becoming the first Green Bay fullback to be honored since William Henderson in 2004.
- Only player on the team to have a rushing and receiving touchdown each season from 2008-11, and was the first Packer to achieve that feat since RB Ahman Green (2001-04).
- ▶ Led the team with four rushing TDs in 2011 and led the running backs with six total TDs.

THE DOPE SHEET

PACKERS STARTERS - DEFENSE

LDE Datone Jones, 2nd Year, UCLA, D1-13

- Overcame an ankle injury during the preseason to play in all 16 games in 2013.
- ► Rotated at defensive end and as one of the interior rushers in the team's sub-defenses, recording 3.5 sacks.
- ▶ Blocked an extra point at Cincinnati in Week 3 last year.
- ► Was the first UCLA defensive lineman selected in the first round since DT Manu Tuiasosopo in 1979 (No. 18 overall, Seattle).

NT Letroy Guion, 7th Year, Florida State, FA-14

- ► Signed with Green Bay this past offseason after spending his first six NFL seasons with the Minnesota Vikings after being selected in the fifth round of the 2008 NFL Draft.
- Started all 28 games he appeared in for Minnesota over the past two seasons, recording 72 tackles (32 solo) and three sacks over that span.
- ► Was the only Viking to block a field goal in both 2011 and 2012.

RDE Mike Daniels, 3rd Year, Iowa, D4a-12

- ► Ranks second on the team with 10.5 sacks since the start of the 2013 regular season (LB Clay Matthews-13).
- ▶ Played in all 16 games with one start last season and ranked No. 2 on the team with a career-high 6.5 sacks. Was tied for No. 6 in the NFL in sacks among defensive tackles.
- ► Returned a fumble 43 yards for a TD vs. Detroit in Week 14 of 2012, the longest fumble return for a TD by a rookie in franchise history.
- ► Starred as an interior pass rusher at lowa, posting a team-high 24.5 tackles for a loss and 13 sacks from 2010-11.

LOLB Clay Matthews, 6th Year, Southern California, D1b-09

- ► Ranks No. 8 in the NFL since entering the league in 2009 with 55.5 sacks. His sack total ranks No. 3 in team history (since 1982).
- ▶ Became the first Packer in team history to earn Pro Bowl recognition in each of his first four seasons in the NFL (2009-12).
- ▶ Is the only player in franchise history to score a defensive TD (interception or fumble return) in each of his first three seasons in the NFL (2009-11).
- ▶ Named first-team All-Pro by *The Associated Press* in 2010, the first Green Bay LB to earn that honor since Tim Harris in 1989. Finished second to Pittsburgh safety Troy Polamalu in the *AP's* Defensive Player of the Year voting.

BLB A.J. Hawk, 9th Year, Ohio State, D1-06

- ▶ Ranks No. 1 in franchise history (since 1975) with 1,108 tackles.
- ► His 83 tackles this season rank No. 2 on the team. Led the team with 153 tackles (112 solo) last season and was tied for No. 3 on the club with a career-high five sacks.
- ► Has either led the team or finished second in tackles in six of his seven seasons in Green Bay. Led the team with 142 tackles (105 solo) in 2012.
- ► Has appeared in 139 of a possible 141 regular-season games in his career, starting 135 of 139.
- ► Has posted 1,109 tackles (792 solo), 17.0 sacks, nine interceptions, 39 passes defensed, three forced fumbles and five fumble recoveries during his career.

MLB Sam Barrington, 2nd Year, South Florida, D7c-13

- ► Has provided depth at inside linebacker this season, starting four games and registering 38 tackles and one sack.
- ► Appeared in seven games as a rookie in 2013, seeing time exclusively on special teams.
- ► Sustained a season-ending hamstring injury vs. Chicago in Week 9 last year.
- Earned second-team All-Big East recognition as a senior in 2012 after posting a career-high 80 tackles (49 solo), including 6.5 tackles for loss, 3.5 sacks sacks, two forced fumbles and three passes defensed.

ROLB Julius Peppers, 13th Year, North Carolina, FA-14

- ► Signed with Green Bay during the offseason after playing the last four seasons for Chicago and the first eight of his career for Carolina after being selected as the No. 2 overall pick in 2002.
- ► First player in NFL history with 10 interceptions and at least 100 sacks.
- ► Has been selected to the Pro Bowl eight times (2004-06, 2008-12) and has been named first-team All-Pro by *The Associated Press* three times (2004, 2006, 2010). Was named to the NFL's All-Decade Team for the 2000s.
- ► Has played in 109 consecutive regular-season games.
- ► Ranks No. 3 in the league in sacks (123.5) and tied for No. 3 in forced fumbles (41) since entering the NFL in 2002. His sack total ranks No. 16 in NFL history (since 1982).
- ► Has blocked 13 kicks (12 field goals, one extra point) during his career.

LCB Tramon Williams, 8th Year, Louisiana Tech, FA-06

- ► Ranks No. 2 in the league in interceptions (21) and ranks No. 4 in the NFL in INT return yards (325) since 2010 (including playoffs).
- ► Started all 16 games last season and led the secondary with a career-high 91 tackles (68 solo) and a career-best 2.5 sacks. Added three interceptions, two fumble recoveries, two forced fumbles and 14 passes defensed.
- ▶ Despite suffering a shoulder injury in the 2011 season opener, went on to start 15 games that season and post career highs for tackles (65) and passes defensed (24). Also added four interceptions.
- ► With three interceptions during the 2010 playoffs, tied Joe Laws (1944) and Craig Newsome (1996) for the franchise single-postseason record.

RCB Sam Shields, 5th Year, Miami, FA-10

- Started all 14 games he appeared in last season and led the team with four INTs (tied career high) and a career-best 25 passes defensed.
- ► Was limited to 10 games with eight starts in 2012 due to injury, but registered 38 tackles (28 solo), three interceptions, 15 passes defensed (No. 3 on the team) and a sack.
- ► Made an impact in 2010 after making the team as a non-drafted rookie, earning the nickel CB job despite playing the position only one season in college
- ► In Green Bay's NFC Championship win over Chicago in the 2010 season, became the first rookie in NFL history to record two INTs and a sack in a postseason contest.

SS Morgan Burnett, 5th Year, Georgia Tech, D3-10

- ▶ Leads the team with 98 tackles this season. Ranked No. 2 on the team with 106 tackles (77 solo) in 2013, despite missing the first three games due to injury. Recovered three fumbles, including one for a TD, and added nine passes defensed.
- ▶ Participated in all 1,088 plays for Green Bay's defense in 2012, one of only four non-offensive linemen in the NFL to appear in 100 percent of his team's snaps.
- ▶ Enjoyed his first full season as a pro in 2011, joining DT B.J. Raji as the only two Green Bay defensive players to start all 16 regular-season games.
- ► Started the first four games of the 2010 season at SS before sustaining a season-ending knee injury vs. Detroit in Week 4.

FS Micah Hyde, 2nd Year, Iowa, D5a-13

- ▶ Registered his first career interception this season (Week 10 vs. CHI). Followed up with the second of his career in Week 12 at Minnesota.
- ► Appeared in all 16 games last season, playing in the most defensive snaps (428) among the Packers' defensive rookies.
- Spent most of his rookie season as the dime or nickel cornerback, helping to fill in for CB Casey Hayward, who missed all but three games due to a hamstring injury.
- After returning a punt 75 yards for a touchdown in Week 11 this season, is tied for third in team history with two punt return touchdowns.

THE DOPE SHEET (17)

		Service Committee		-	NFL	
<u>No</u>	ALPHABETICAL ROSTE	R. Pos	Ht	Wt	Birthdate Exp	College High School Hometown
<u>17</u> 69	Adams, Davante	WR	6-1 6-4	215 310	12/24/92 R 9/30/91 2	Fresno State Palo Alto, Calif. Colorado San Mateo, Calif.
<u>69</u> 58	Barrington, Sam	LB	6-4 6-1	240	10/5/90 2	South Florida Jacksonville, Fla.
86	Bostick, Brandon	TE	6-3	250	5/3/89 2	Newberry Florence, S.C.
93	Boyd, Josh	DT	6-3	310	8/3/89 2	Mississippi State Philadelphia, Miss.
11	Bovkin, Jarrett	WR	6-2	218	11/4/89 3	Virginia Tech Matthews, N.C.
54	Bradford, Carl	LB	6-1	252	8/15/92 R	Arizona State Norco, Calif.
<u>75</u>	Bulaga, Bryan	<u>T</u>	6-5	314	3/21/89 5	lowa Woodstock, III.
<u>42</u> 24	Burnett, Morgan	S CB	6-1	209	1/13/89 5 5/21/84 9	Georgia Tech College Park, Ga.
<u>24</u> 21	Bush, Jarrett		6-0 6-1	200 208	5/21/84 9 12/21/92 R	Utah State Vacaville, Calif. Alabama Orlando, Fla.
18	Cobb, Randall	WR	5-10	192	8/22/90 4	Kentucky Alcoa, Tenn.
2	Crosby, Mason	K	6-1	207	9/3/84 8	Colorado Georgetown, Texas
76	Daniels, Mike	DT	6-0	305	5/5/89 3	lowa Blackwood, N.J.
91	Elliott, Jayrone	LB	6-3	255	11/11/91 R	Toledo Cleveland, Ohio
10	Flynn, Matt	<u>QB</u>	6-2	225	6/20/85 7	Louisiana State Tyler, Texas
99 72	Gaston, Bruce	DT	6-2 6-1	310 310	11/29/91 R 10/21/88 1	Purdue Chicago, III. Arizona State Norco, Calif.
61	Goode, Brett	LS	6-1	255	11/2/84 7	Arkansas Fort Smith, Ark.
39	Goodson, Demetri	CB	5-11	197	6/11/89 R	Baylor Spring, Texas
98	Guion, Letroy	DT	6-4	315	6/21/87 7	Florida State Starke, Fla.
26	Harris, DuJuan	RB	5-8	203	9/3/88 2	Troy Brooksville, Fla.
50	Hawk, A.J	LB	6-1	235	1/6/84 9	Ohio State Centerville, Ohio
29	Hayward, Casey	CB	5-11	192	9/9/89 3	Vanderbilt Perry, Ga.
31	House, Davon	<u>CB</u>	6-0	195	7/10/89 4	New Mexico State Palmdale, Calif.
33 83	Hyde, Micah		6-0 6-3	197 219	12/31/90 2 6/24/91 R	lowa Fostoria, Ohio Saginaw Valley State Tawas City, Mich.
<u>55</u>	Jones, Brad	LB	6-3	242	4/1/86 6	Colorado East Lansing, Mich.
95	Jones, Datone	DE	6-4	285	7/24/90 2	UCLA Compton, Calif.
30	Kuhn, John	FB	6-0	250	9/9/82 9	Shippensburg York, Pa.
27	Lacy, Eddie	RB	5-11	230	6/2/90 2	Alabama Geismar, La.
70	Lang, T.J	G	6-4	318	9/20/87 6	Eastern Michigan Birmingham, Mich.
<u>57</u>	<u>Lattimore</u> , <mark>Jamari</mark>	LB	6-2	229	10/6/88 4	Middle Tennessee State Hialeah, Fla.
<u>63</u> 8	Linsley, Corey	C	6-3 6-1	301 200	7/27/91 R 3/16/87 5	Ohio State Boa <mark>rd</mark> man, Ohio Kentucky Murray, Ky.
<u>o</u> 52	Masthay, T <mark>im</mark>	LB	6-3	255	3/16/87 5 5/14/86 6	Kentucky Murray, Ky. Southern California Agoura Hills, Calif.
96	Neal, Mike	I B/DF	6-3	285	6/26/87 5	Purdue Merrillville, Ind.
87	Nelson, Jordy	WR	6-3	217	5/31/85 7	Kansas State Riley, Kan.
64	Pennel, Mike	DT	6-4	332	5/9/91 R	Colorado State-Pueblo Aurora, Colo.
56	Peppers, Julius	LB	6-7	287	1/18/80 13	North Carolina Bailey, N.C.
80	Perillo, Justin	<u>TE</u>	6-3	250	1/5/91 R	Maine Wilmington, Del.
<u>53</u>	Perry, Nick	LB	6-3	265 252	4/12/90 3 10/6/88 5	Southern California Detroit, Mich. Penn State Uniondale, N.Y.
81 28	Richardson, Sean		6-4 6-2	252 216	10/6/88 5 1/21/90 3	Vanderbilt Linden, Ala.
12	Rodgers, Aaron		6-2	225	12/2/83 10	California Chico, Calif.
89	Rodgers, Richard		6-4	257	1/22/92 R	California Shrewsbury, Mass.
37	Shields, Sam	CB	5-11	184	12/8/87 5	Miami Sarasota, Fla.
71	Sitton, Josh	G	6-3	318	6/16/86 7	Central Florida Pensacola, Fla.
44	Starks, James	RB	6-2	218	2/25/86 5	Buffalo Niagara Falls, N.Y.
65	Taylor, Lane	G	6-3	324	11/22/89 2	Oklahoma State Arlington, Texas
<u>16</u> 73	Tolzien, Scott	QB C/G	6-2 6-4	213 307	<u>9/4/87</u> 4 2/12/91 2	Wisconsin Palatine, III. Cornell Akron, N.Y.
38	Williams, Tramon		5-11	191	3/16/83 8	Louisiana Tech Napoleonville, La.
	e Squad	02			5/ 15/55	200.000.000.000.000.000.000.000.000.000
32	Banjo, Chris	S	5-10	207	2/26/90 2	SMU Sugar Land, Texas
1	Gillett, Alex	WR	6-1	214	5/17/91 1	Eastern Michigan Fremont, Ohio
40	Glover-Wright, Tay	<u>CB</u>	6-0	175	6/28/92 R	Utah State Smyrna, Ga.
<u>49</u> 34	Hubbard, Adrian	LB RB	<u>6-6</u> 5-11	257	2/27/92 R 3/28/92 R	Alabama Norcross, Ga. Tennessee Tyrone, Ga.
<u> </u>	Neal, Rajion	<u> пв</u> Т	6-4	220 310	3/28/92 R 11/23/89 R	Miami Morrisville, Pa.
48	Thomas, Joe	LB	6-1	227	5/6/91 R	South Carolina State Blackville, S.C.
60	Vuinovich. Jeremy	T	6-5	300	10/12/90 R	Louisiana College Belle Chasse, La.
79	Walker, Josh	G	6-5	328	6/2/91 R	Middle Tennessee State Spring City, Tenn.
19	White, Myles	WR	6-0	190	3/30/90 2	Louisiana Tech Livonia, Mich.
	Reserve	MD	0.4	405	10/17/00	140
84	Abbrederis, Jared		6-1	195	12/17/90 R 5/16/89 1	Wisconsin Wautoma, Wis.
<u>77</u> 67	Adams, Aaron	T/G	6-5 6-4	303 305	5/16/89 1 4/18/89 3	Eastern Kentucky Greenacres, Fla. West Virginia Harmony, Pa.
13	Dorsey, Kevin	WR	6-4 6-1	207	2/23/90 2	Maryland Forestville, Md.
55	Mulumba, Andy	LB	6-3	260	1/31/90 2	Eastern Michigan Montreal, Quebec
51	Palmer, Nate	LB	6-2	248	9/23/89 2	Illinois State Chicago, III.
90	Raji, B.J	DT	6-2	337	7/11/86 6	Boston College Washington Township, N.J.
97	Robinson, Luther	<u>DT</u>	6-3	301	2/24/91 R	Miami Fort Pierce, Fla.
94	Thornton, Khyri	DT	6-3	304	11/21/89 R	Southern Mississippi Panama City, Fla.

THE DOPE SHEET

***		-	-	-	MC TO	NFL	And The Control	How Pos	coacon
No	NUMERICAL ROSTER	Pos	Ht	Wt	Age	Exp	College	How Reg Acquired GP/0	Season
2	Mason Crosby	K	6-1	207	30	8		D6c-07	13/0/0/0
8	Tim Masthay	P	6-1	200	27	5	Kentucky	FA-10	13/0/0/0
10	Matt Flynn	QB	6-2	225	29	7		FA-13 (D7a-08)	5/0/8/0
<u>11</u> 12	Jarrett Boykin	WR QB	6-2 6-2	218 225	25 31	3 10	Virginia Tech California	FA-12 D1-05	13/3/0/3 13/13/0/0
16	Aaron Rodgers	<u> QБ</u> QВ	6-2	213	27	4	Wisconsin	FA-13	0/0/0/13
17	Davante Adams	WR	6-1	215	21	R		D2-14	13/7/0/0
18	Randall Cobb	WR	5-10	192	24	4	Kentucky	D2-11	13/13/0/0
21	Ha Ha Clinton-Dix	S	6-1	208	21	R		D1-14	13/7/0/0
24	Jarrett Bush	CB	6-0	200	30	9		W-06 (Car)	12/0/0/1
<u>26</u> 27	DuJuan Harris	RB RB	<u>5-8</u> 5-11	203 230	26 24	2 2		FA-12 D2-13	13/0/0/0 13/13/0/0
28	Eddie Lacy Sean Richardson	KB S	6-2	230 216	24 24	3		FA-12	13/0/0/0
29	Casey Hayward		5-11	192	25	3	Vanderbilt	D2b-12	13/1/0/0
30	John Kuhn	FB	6-0	250	32	9		W-07 (Pit)	13/2/0/0
31	Davon House	CB	6-0	195	25	4	New Mexico State	D4-11`´	13/4/0/0
33	Micah Hyde	<u>DB</u>	6-0	197	23	2		D5a-13	13/11/0/0
37	Sam Shields	<u>CB</u>	5-11	184	27	5	Miami Louisiana Tech	FA-10	11/11/0/2 13/13/0/0
38 39	Tramon Williams Demetri Goodson	CB	5-11 5-11	191 197	31 25	8 R	Baylor	FA-06 D6-14	3/0/0/10
42	Morgan Burnett	S	6-1	209	25	5	Georgia Tech	D3-10	12/12/0/1
44	James Starks	RB	6-2	218	28	5	Buffalo	D6-10	13/0/0/0
50	A.J. Hawk	LB	6-1	235	30	9	Ohio State	D1-06	13/11/0/0
52	Clay Matthews	LB	6-3	255	28	6		D1b-09	13/13/0/0
53	Nick Perry	LB	6-3	265	24	3		D1-12	12/3/0/1
<u>54</u>	Carl Bradford	<u>LB</u>	6-1	252	22	R		D4-14	0/0/0/13
<u>56</u> 57	Julius Peppers Jamari Lattimore.	LB LB	6-7 6-2	287 229	34 26	13 4	North Carolina Middle Tennessee State	FA-14	13/13/0/0 11/5/0/2
58	Sam Barrington	LB	6-1	240	24	2		D7c-13	11/3/0/2
59	Brad Jones	LB	6-3	242	28	6	Colorado	D7-09	10/1/0/3
61	Brett Goode	LS	6-1	255	30	7	Arkansas	FA-08	13/0/0/0
63	Corey Linsley	C	6-3	301	23	<u>R</u>		D5a-14	13/13/0/0
64	Mike Penn <mark>el</mark>	DT	6-4	332	23	R	Colorado State-Pueblo	FA-14	10/0/1/2
65	Lane Taylor	G	6-3	324	25	2	Oklahoma State Colorado	FA-13 D4a-13	13/0/0/0
<u>69</u> 70	David Bakhtiari	G	6-4 6-4	310 318	23 27	<u>2</u> 6	Eastern Michigan	D4a-13 D4-09	13/13/0/0 13/13/0/0
71	Josh Sitton	G	6-3	318	28	<u>0</u> 	Central Florida	D4b-08	13/13/0/0
72	Garth Gerhart	C	6-1	310	26	1	Arizona State	FA-13	2/0/3/8
73	JC Tretter	C/G	6-4	307	23	2	Cornell	D4b-13	5/0/0/0
75	Brvan Bulaga	T	6-5	314	25	5		D1-10	12/12/0/1
<u>76</u>	Mike Daniels	<u>DT</u>	6-0	305	25	3	lowa	D4a-12	13/13/0/0
<u>80</u> 81	Justin Perillo	TE	6-3 6-4	250 252	23 26	<u>R</u> 5	Maine Penn State	FA-14 D5a-10	2/0/0/2 13/9/0/0
83	Andrew Quarless	IE W/R	6-3	219	23	R		D7-14	3/0/0/10
86	Brandon Bostick	TF	6-3	250	25	2	Newberry Newberry	FA-12	10/0/0/3
87	Jordy Nelson		6-3	217	29	7	Kansas State	D2a-08	13/13/0/0
89	Richard Rodgers	TE	6-4	257	22	R	California	D3b-14	13/5/0/0
91	Jayrone Elliott	<u>LB</u>	6-3	255	23	R	Toledo	FA-14	10/0/0/3
93	Josh Boyd	<u>DT</u>	6-3	310	25	2	Mississippi State	D5b-13	12/2/0/1
95 96	Datone Jones	<u>DE</u> LB/DE	6-4 6-3	285 285	24 27	<u>2</u> 5	UCLA Purdue	D1-13 D2-10	10/3/0/3 13/3/0/0
98	Letroy Guion	DT	6-4	315	27	<u>J</u> 7	Florida State	FA-14	13/13/0/0
99	Bruce Gaston	DT	6-2	310	23	Ř		FA-14	0/0/0/1
	e Squad								
1	Alex Gillett	WR	6-1	214	23	1		FA-13	0/0/0/0
<u>19</u>	Myles White	WR	6-0	190	24	2	Louisiana Tech	FA-13	0/0/0/0
32 34	Chris Banjo	S RB	<u>5-10</u> 5-11	207 220	24 22	2 R	SMU Tennessee	FA-13 FA-14	0/0/0/0 0/0/0/0
40	Tay Glover-Wright	CB	6-0	175	22	R		FA-14	0/0/0/0
48	Joe Thomas	LB	6-1	227	23	R		FA-14	0/0/0/0
49	Adrian Hubbard	LB	6-6	257	22	R	Alabama	FA-14	0/0/0/0
60	Jeremy Vujnovich	T	6-5	300	24	R		FA-14	0/0/0/0
<u>68</u>	Justin Renfrow	<u>T</u>	6-4	310	25	R	Miami	FA-14	0/0/0/0
<u>79</u>	Josh Walker	G	6-5	328	23	R	Middle Tennessee State	<u>FA-14</u>	0/0/0/0
Injured 13	Kayin Darsay	WR	6 ₋1	207	24	9	Manuland	D7h-12	3/0/0/0
<u>13</u> 51	Kevin Dorsey	WK LB	6-1 6-2	207 248	24 25	2	Maryland Illinois State	D7b-13 D6-13	0/0/0/0
55	Andy Mulumba	LB	6-3	260	24	2	Eastern Michigan	FA-13	2/0/0/0
67	Don Barclay	T/G	6-4	305	25	3	West Virginia	FA-12	0/0/0/0
77	Aaron Adams	T	6-5	303	25	1	Eastern Kentucky	FA-13	0/0/0/0
84	Jared Abbrederis	<u>WR</u>	6-1	195	23	R	Wisconsin	D5b-14	0/0/0/0
90	B.J. Raji	<u>DT</u>	6-2	337	28	<u>6</u>		D1a-09	0/0/0/0
94	Khyri Thornton	DT DT	6-3	304	25	R		D3a-14	0/0/0/0
97	Lutiler Kodirison	VI	6-3	301	23	R	Miami	FA-14	4/0/1/2

2014 REGULAR-SEASON STATISTICS

	Packers	Opponent
TOTAL FIRST DOWNS	288	297
Rushing	83	100
Passing	179	171
Penalty	26	26
3rd Down: Made/Att	75/157	71/165
3rd Down Pct	47.8	43.0
4th Down: Made/Att	4/8	13/24
4th Down Pct	50.0	54.2
POSSESSION AVG	29:54	30:06
TOTAL NET YARDS	5037	4867
Avg. Per Game	387.5	374.4
Total Plays	800	878
Avg. Per Play	6.3	5.5
NET YARDS RUSHING	1486	1679
Avg. Per Game	114.3	129.2
Total Rushes	342	379
NET YARDS PASSING	3551	3188
Avg. Per Game	273.2	245.2
Sacked/Yards Lost	27/161	29/174
Gross Yards	3712	3362
Att./Completions	431/283	470/287
Completion Pct	65.7	61.1
HAD INTERCEPTED	4	16
PUNTS/AVERAGE	40/42.9	44/44.6
Net Punting Avg	38.9	36.6
PENALTIES/YARDS	73/625	81/787
FUMBLES/BALL LOST	14/4	16/8
TOUCHDOWNS	51	36
Rushing	11	11
Passing	35	23
Returns	5	2
SCODE BY DEDIODS 01 02 03	04	OT DTG

SCORE BY PERIODS	Q1	Q2	Q3	Q4	ОТ	PTS
PACKERS	134	142	77	70	0	423
OPPONENTS	51	75	56	122	0	304

SCORING	TD	-Ru	-Pa	- Rt	K-PAT	FG	s	PTS	
Mason Crosby	0	0	0	0	46/48	23/26	0	115	
Jordy Nelson	12	0	12	0			0	72	
Eddie Lacy		7	4	0			0	66	
Randall Cobb	10	0	10	0			0	62	
Davante Adams	3	0	3	0			0	18	
Andrew Quarless	3	0	3	0			0	18	
Casey Hayward	2	0	0	2			0	12	
Julius Peppers	2	0	0	2			0	12	
Richard Rodgers	2	0	2	0			0	12	
James Starks	2	2	0	0			0	12	
Brandon Bostick	1	0	- 1	0			0	6	
Micah Hyde	1	0	0	1			0	6	
John Kuhn	1	1	0	0			0	6	
Aaron Rodgers	1	1	0	0			0	6	
PACKERŠ	51	11	35	5	46/48	23/26	0	423	
OPPONENTS	36	11	23	2	34/34	16/19	2	304	
2-Pt Conversions: Cobb, Packers 1-3, Opponents 1-2									

SACKS: Clay Matthews 5.5, Julius Peppers 5, Mike Daniels 4.0, Mike Neal 3.5, Nick Perry 3, Letroy Guion 2.5, Sam Barrington 1, Morgan Burnett 1, Ha Ha Clinton-Dix 1, Micah Hyde 1, Datone Jones 1, A.J. Hawk 0.5, PACKERS 29, OPPONENTS 27

AR-SEASON STATIST	rics					
RUSHING Eddie Lacy James Starks Aaron Rodgers DuJuan Harris John Kuhn Randall Cobb Matt Flynn PACKERS OPPONENTS		No 188 69 38 16 17 7 7 342 379	Yds 843 285 228 64 57 16 -7 1486 1679	4.5 4.1 6.0 4.0 3.4 2.3 -1.0 4.3 4.4	37 41 18 12 7 6 -1 41 40	TD 7 2 1 0 1 0 1 1 1 11
RECEIVING Jordy Nelson. Randall Cobb Eddie Lacy Davante Adams. Andrew Quarless. Richard Rodgers. James Starks John Kuhn Jarrett Boykin Jeff Janis Brandon Bostick DuJuan Harris. Kevin Dorsey. PACKERS OPPONENTS.		No 78 69 36 35 26 13 13 4 3 2 2 1 1 283 287	Yds 1265 980 385 423 299 172 108 23 23 16 3 11 4 3712 3362	Avg 16.2 14.2 10.7 12.1 11.5 13.2 8.3 5.8 7.7 8.0 1.5 11.0 4.0 13.1 11.7	80t 70t 67 45 34 43 28 9 11 9 2 11 4 80t 79	12 10 4 3 3 2 0 0 0 0 0 1 0 0 3 5 2 3 2
INTERCEPTIONS Casey Hayward Julius Peppers Sam Shields Micah Hyde Tramon Williams. Clay Matthews Morgan Burnett. Jamari Lattimore. Ha Ha Clinton-Dix Davon House PACKERS OPPONENTS.		No 3 2 2 2 2 2 1 1 1 1 1 1 1 1 1 1 1 1 1 1	Yds 113 101 62 9 2 40 32 10 9 0 378 36	Avg 37.7 50.5 31.0 9.0 1.0 40.0 32.0 10.0 9.0 0.0 23.6 9.0	82t 52t 62 9 2 40 32 10 9 0 82t 21	TD 1 2 0 0 0 0 0 0 0 0 3 0
PUNTING No Tim Masthay 38 PACKERS 40 OPPONENTS 44	Yds 1716 1716 1961	45.2		TB I 3 3 4	n 20 LG 12 58 12 58 14 67	Blk 2 2 0
PUNT RETURNS Randall Cobb Micah Hyde Ha Ha Clinton-Dix PACKERS OPPONENTS	Ret 11 10 1 22 18	FC 6 1 0 7 9	Yds 105 164 0 269 102	9.5 16.4 0.0 12.2 5.7	24 75t 0 75t 13	TD 0 1 0 1 0
KICKOFF RETURNS DuJuan Harris Micah Hyde Jarrett Boykin Jordy Nelson PACKERS OPPONENTS		No 21 4 1 1 27 50	Yds 448 96 3 0 547 1239	Avg 21.3 24.0 3.0 0.0 20.3 24.8	41 28 3 0 41 101t	TD 0 0 0 0 0 0
FIELD GOALS Mason Crosby. PACKERS. OPPONENTS.	1-19 0/0 0/0 0/0	6	/6	0-39 10/11 0/11 8/8	40-49 3/4 3/4 1/3	50+ 4/5 4/5 3/4

Crosby: (23G) (31G, 20G, 55G) () (53G, 38B) () (43G, 30G) (34G) (31G, 49G, 27G) (20G, 52G) (27G, 33G, 50N) (48G) (32G, 35G, 33G, 40N, 28G), (38G, 33G, 53G) Opponents: (35G, 20G) (52G) (30G, 41N) (23G) (26G) (48G) (33G), (31G, 29G, 37G) (33G, 33G), (39G, 51G) (47N) (53B, 50G)

<u>PASSING</u>	Att	Cmp	Yds	Cmp%	Yds/Att	TD	TD%	Int	Int%	Long	Sack/Lost	Rating
Aaron Rodgers	416	276	3652	66.3	8.78	35	8.4	3	0.7	80t	26/156	119.0
Matt Flynn	15	7	60	46.7	4.00	0	0.0	1	6.7	14	1/5	29.9
PACKERS	431	283	3712	65.7	8.61	35	8.1	4	0.9	80t	27/161	115.9
OPPONENTS	470	287	3362	61.1	7.15	23	4.9	16	3.4	79	29/174	84.9



2014 REGULAR-SEASON DEFENSIVE STATISTICS

Official totals – based on coaches' film review, through Dec. 8 vs. Atlanta (press-box stats from Atlanta game)

	Total			Sacks/	Int/	Fum	For	Pass
<u>Player</u>	Tackles	Solo	<u>Asst</u>	<u>Yards</u>	Yards	Rec	<u>Fum</u>	<u>Def</u>
Morgan Burnett	. 98	79	19	1.0/8.0	1/32	0	1	3
A.J. Hawk		58	25	0.5/0.0	0/0	0	0	4
Ha Ha Clinton-Dix	. 81	63	18	1.0/0.0	1/9	0	0	10
Tramon Williams	. 71	55	16	0.0/0.0	2/2	1	0	13
Clay Matthews	. 57	39	18	5.5/27.5	1/40	0	2	6
Mike Daniels	. 52	31	21	4.0/31.5	0/0	0	0	0
Micah Hyde	. 51	42	9	1.0/7.0	2/9	0	0	11
Letroy Guion	. 47	24	23	2.5/18.0	0/0	0	1	1
Jamari Lattimore		26	17	0.0/0.0	1/10	0	0	2
Julius Peppers	. 39	28	11	5.0/24.5	2/101	3	2	8
Sam Barrington	. 38	26	12	1.0/9.0	0/0	0	0	1
Sam Shields		28	9	0.0/0.0	2/62	0	0	11
Mike Neal	. 36	23	13	3.5/22.5	0/0	0	0	0
Casey Hayward	. 28	23	5	0.0/0.0	3/113	2	0	5
Josh Boyd		15	13	0.0/0.0	0/0	0	0	0
Davon House		19	7	0.0/0.0	1/0	0	1	11
Datone Jones		13	9	1.0/4.0	0/0	0	0	1
Nick Perry	. 18	15	3	3.0/22.0	0/0	1	0	1
Mike Pennel		6	9	0.0/0.0	0/0	0	0	0
Sean Richardson	. 12	10	2	0.0/0.0	0/0	0	0	1
Brad Jones	. 9	7	2	0.0/0.0	0/0	0	0	1
Jarrett Bush	. 7	6	1	0.0/0.0	0/0	0	0	1
Luther Robinson	. 4	0	4	0.0/0.0	0/0	0	0	1
Jayrone Elliott	. 3	3	0	0.0/0.0	0/0	0	0	0
Totals		639	266	29.0/174.0	16/378	7	7	92

SPECIAL TEAMS

<u>Player</u>	TT	<u>FR</u>	FF
Sean Richardson	15	0	0
Jarrett Bush	10	0	0
Jayrone Elliott	9	0	0
Morgan Burnett	8	0	0
Brad Jones	8	0	0
Casey Hayward	5	0	0
Jarrett Boykin	4	0	2
Davon House	4	0	0
Jamari Lattimore	4	0	0
Ha Ha Clinton-Dix	3	1	0
Demetri Goodson	3	0	0
Sam Barrington	2	0	0
Brandon Bostick	2	0	0
Mason Crosby		0	0
DuJuan Harris	2	0	0
Kevin Dorsey	2	0	0
Micah Hyde	2	0	0
John Kuhn	1	0	0
Andy Mulumba	1	0	0
Nick Perry	1	0	0
Ryan Taylor	1	0	0
Totals	89	1	2

BLOCKED KICKS

<u>Player</u>	PAT	FG	<u>P</u>
Brad Jones	0	1	0
Totals	0	1	0

DEFENSIVE SCORING

		IΠτ	rum	
<u>Player</u>	TD	Ret	Ret	<u>Safeties</u>
Casey Hayward	2	1	1	0
Julius Peppers	2	2	0	0
Totals	4	3	1	0

<u>Defensive touchdowns (4):</u>
Peppers — 49-yard INT return vs. Minnesota (10/2);
52-yard INT return vs. Philadelphia (11/16) Hayward — 82-yard INT return vs. Chicago (11/9); 49-yard fumble return vs. Philadelphia (11/16)

MISCELLANEOUS TACKLES

	<u> Fackles</u>
Davante Adams	1
Matt Flynn	
Eddie Lacy	
Corey Linsley	1
Aaron Rodgers	
James Starks	
Totals	6

ROSTER BY POSITION

QUARTERBACK (3)

Matt Flynn Aaron Rodgers Scott Tolzien

FULLBACK (1)

John Kuhn

RUNNING BACK (3)

DuJuan Harris Eddie Lacy James Starks

WIDE RECEIVER (5)

Davante Adams
Jarrett Boykin
Randall Cobb
Jeff Janis
Jordy Nelson

TIGHT END (4)

Brandon Bostick

<u>Justin Perillo</u>

Andrew Quarless

<u>Richard Rodgers</u>

OFFENSIVE LINE (8)

David Bakhtiari Bryan Bulaga Garth Gerhart T.J. Lang Corey Linsley Josh Sitton Lane Taylor JC Tretter

DEFENSIVE LINE (6)

Josh Boyd Mike Daniels Bruce Gaston Letroy Guion Datone Jones Mike Pennel

LINEBACKER (10)

Sam Barrington
Carl Bradford
Jayrone Elliott
A.J. Hawk
Brad Jones
Jamari Lattimore
Clay Matthews
Mike Neal (also DE)
Julius Peppers
Nick Perry

CORNERBACK (6)

Jarrett Bush

<u>Demetri Goodson</u>

Casey Hayward

Davon House

Sam Shields

Tramon Williams

SAFETY (4)

Morgan Burnett

<u>Ha Ha Clinton-Dix</u>

Micah Hyde (also CB)

Sean Richardson

SPECIALIST (3)

Mason Crosby Brett Goode Tim Masthay

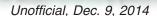
Rookies and first-year players are underlined

PRONUNCIATION GUIDE

PLAYERSDavid Bakhtiaribock-tee-R-eeBryan Bulagabuh-LAH-guhGarth GerhartGARE-hartBrett GoodeGEWDLetroy GuionGUY-onDatone JonesDAY-toneJohn KuhnKOONTim MasthayMASS-tayMike Pennelpuh-NELLJustin Perillopuh-RILL-oh

Andrew Quarless......QUAR-liss

JOSN 511101	en
Scott Tolzientoll-ZEI	EΝ
Tramon Williamstrah-MAH	ΙN
COACHES	
James CampenKAMP-	en
Tom Clements KLEMM-ir	ıts
Jerry Fontenot FON-tin-	oh
Mark Lovat	TT
Shawn Slocum SLOW-kum	ım
Mike TrgovacTER-guh-v	ac



OFFENSE

WR:	87	Jordy Nelson	11	Jarrett Boykin	<u>83</u>	<u>Jeff Janis</u>
LT:	69	David Bakhtiari	73	JC Tretter		
LG:	71	Josh Sitton	<u>72</u>	<u>Garth Gerhart</u>		
C:	<u>63</u>	Corey Linsley	73	JC Tretter		
RG:	70	T.J. Lang	65	Lane Taylor		
RT:	75	Bryan Bulaga	70	T.J. Lang		
TE:	81	Andrew Quarless	<u>89</u>	Richard Rodgers	86	Brandon Bostick
					<u>80</u>	Justin Perillo
WR:	18	Randall Cobb	<u>17</u>	<u>Davante Adams</u>		
QB:	12	Aaron Rodgers	10	Matt Flynn	16	Scott Tolzien
RB:	27	Eddie Lacy	44	James Starks	26	DuJuan Harris
FB:	30	John Kuhn				
				<u>DEFENSE</u>		
LDE:	95	Datone Jones	93	Josh Boyd	<u>99</u>	Bruce Gaston
LDE: NT:	95 98	Datone Jones Letroy Guion	93 <u>64</u>		<u>99</u>	Bruce Gaston
				Josh Boyd	99 99	Bruce Gaston Bruce Gaston
NT:	98	Letroy Guion	<u>64</u>	Josh Boyd Mike Pennel		
NT: RDE:	98 76	Letroy Guion Mike Daniels	<u>64</u> 93	Josh Boyd Mike Pennel Josh Boyd	<u>99</u>	Bruce Gaston
NT: RDE: LOLB:	98 76 52	Letroy Guion Mike Daniels Clay Matthews	64 93 96	Josh Boyd Mike Pennel Josh Boyd Mike Neal	99 91	Bruce Gaston Jayrone Elliott
NT: RDE: LOLB: BLB:	98 76 52 50	Letroy Guion Mike Daniels Clay Matthews A.J. Hawk	64 93 96 59	Josh Boyd Mike Pennel Josh Boyd Mike Neal Brad Jones	99 91 54	Bruce Gaston Jayrone Elliott Carl Bradford
NT: RDE: LOLB: BLB: MLB:	98 76 52 50 58	Letroy Guion Mike Daniels Clay Matthews A.J. Hawk Sam Barrington	64 93 96 59 57	Josh Boyd Mike Pennel Josh Boyd Mike Neal Brad Jones Jamari Lattimore	99 91 54 54	Bruce Gaston Jayrone Elliott Carl Bradford Carl Bradford
NT: RDE: LOLB: BLB: MLB: ROLB:	98 76 52 50 58 56	Letroy Guion Mike Daniels Clay Matthews A.J. Hawk Sam Barrington Julius Peppers	64 93 96 59 57 53	Josh Boyd Mike Pennel Josh Boyd Mike Neal Brad Jones Jamari Lattimore Nick Perry	99 91 54 54 54	Bruce Gaston Jayrone Elliott Carl Bradford Carl Bradford Carl Bradford
NT: RDE: LOLB: BLB: MLB: ROLB: LCB:	98 76 52 50 58 56 38	Letroy Guion Mike Daniels Clay Matthews A.J. Hawk Sam Barrington Julius Peppers Tramon Williams	64 93 96 59 57 53 31	Josh Boyd Mike Pennel Josh Boyd Mike Neal Brad Jones Jamari Lattimore Nick Perry Davon House	99 91 54 54 54 54 39	Bruce Gaston Jayrone Elliott Carl Bradford Carl Bradford Carl Bradford Demetri Goodson


SPECIAL TEAMS

K:	2	Mason Crosby	8	Tim Masthay		
P:	8	Tim Masthay	2	Mason Crosby		
H:	8	Tim Masthay	18	Randall Cobb		
PR:	18	Randall Cobb	33	Micah Hyde	<u>83</u>	<u>Jeff Janis</u>
KR:	26	DuJuan Harris	33	Micah Hyde	<u>83</u>	<u>Jeff Janis</u>
LS:	61	Brett Goode				

Rookies and first-year players are underlined

COACH LOCATIONS

- ► Coaches' Box: Dom Capers (defensive coordinator), Tom Clements (offensive coordinator), Luke Getsy (offensive quality control), Steve Marshall (assistant offensive line), Scott McCurley (assistant linebackers), Jason Simmons (defensive/special teams assistant) and Joe Whitt Jr. (secondary cornerbacks).
- ▶ Sideline: Edgar Bennett (wide receivers), James Campen (offensive line), Mike Eayrs (research and development), Jerry Fontenot (tight ends), Sam Gash (running backs), Winston Moss (asst. head coach/linebackers), Darren Perry (secondary safeties), John Rushing (defensive quality control), Shawn Slocum (special teams coordinator), Mike Trgovac (defensive line), Alex Van Pelt (quarterbacks) and Ron Zook (assistant special teams).



HOW THE PACKERS WERE BUILT

Year	Record	Draft (32)	Waivers (2)	Free Agents (19)
2005	4-12	QB Aaron Rodgers D1		
2006	8-8	LB A.J. Hawk D1	CB Jarrett Bush (Car)	CB Tramon Williams
2007	13-3	K Mason Crosby D6c	FB John Kuhn (Pit)	
2008	6-10	WR Jordy Nelson D2a		LS Brett Goode
		G Josh Sitton D4b		
2009	11-5	LB Clay Matthews D1b		
		G T.J. Lang D4		
		LB Brad Jones D7		
2010	10-6	T Bryan Bulaga D1		P Tim Masthay
		LB/DE Mike Neal D2		CB Sam Shields
		S Morgan Burnett D3		
		TE Andrew Quarless D5a		
		RB James Starks D6		
2011	15-1	WR Randall Cobb D2		LB Jamari Lattimore
		CB Davon House D4		
2012	11-5	LB Nick Perry D1		TE Brandon Bostick
		CB Casey Hayward D2b		WR Jarrett Boykin
		DT Mike Daniels D4a		RB DuJuan Harris
				S Sean Richardson
2013	8-7-1	DE Datone Jones D1		QB Matt Flynn (D7a-08)
		RB Eddie Lacy D2		C Garth Gerhart
		T David Bakhtiari D4a		G Lane Taylor
		C/G JC Tretter D4b		QB Scott Tolzien
		DB Micah Hyde D5a		
		DT Josh Boyd D5b		
-		LB Sam Barrington D7c		
2014	10-3	S Ha Ha Clinton-Dix D1		LB Jayrone Elliott
		WR Davante Adams D2		DT Bruce Gaston
		TE Richard Rodgers D3b		DT Letroy Guion
		LB Carl Bradford D4		DT Mike Pennel
		C Corey Linsley D5a		LB Julius Peppers
		CB Demetri Goodson D6		TE Justin Perillo
		WR Jeff Janis D7		

TEAM STATISTICS/STARTERS

OFF	EI	NSE	Ε					Fir	st D	owns	s	Third	Fourth	To	tal Off	ense	Net	Rushi	na	Net Passing			QB	Punts	Punts	Pen	Fumbles	2-pt	
Date/0			_ 1	2	3	4	ОТ	Tot	Ru	Pa	Pe	Downs	Downs	PI		Avg	Att	Yds		Att-Com-Int	Yds	TD	Sacked				No-Lost	Conv	Poss
9/4	at	Sea	7	3	0	6	0	19	4	13	2	6-12	0-1	57	255	4.5	21	80	1	33-23-1	175	1	3	4/38.3	37.5	8/65	1-0	0-1	10
9/14		NYJ	3	13	15	0	0	25	5	17	3	7-14	0-0	68	390	5.7	22	80	0	42-25-0	310	3	4	4/49.3	46.5	3/34	3-1	1-1	12
9/21	at	Det	7	0	0	0	0	14	3	9	2	4-10	0-1	51	223	4.4	22	76	0	27-16-0	147	- 1	2	5/43.0	39.8	5/30	1-1	0-0	9
9/28	at	Chi	7	14	10	7	0	21	3	16	2	4-8	0-0	47	358	7.6	18	56	1	28-22-0	302	4	1	0/0.0	0.0	9/70	0-0	0-0	7
10/2		Min	14	14	14	0	0	15	6	8	1	4-11	0-0	52	320	6.2	28	156	2	22-15-1	164	3	2	6/50.7	45.8	5/30	0-0	0-0	13
10/12	at	Mia	7	3	7	10	0	27	8	17	2	8-17	1-1	79	369	4.7	34	121	0	42-24-0	248	3	3	5/34.4	30.4	4/44	1-0	0-0	11
10/19		Car	21	7	10	0	0	22	10	9	3	4-11	0-0	56	363	6.5	30	122	2	24-19-0	241	3	2	5/55.2	44.0	5/29	1-0	0-0	12
10/26	at	NO	10	6	0	7	0	23	5	16	2	1-7	1-2	63	491	7.8	19	89	1	40-29-2	402	1	4	0/0.0	0.0	8/84	1-1	0-0	10
11/9		Chi	14	28	6	7	0	21	6	13	2	6-13	2-2	64	451	7.0	32	132	0	32-19-0	319	6	0	3/40.3	36.0	5/50	1-1	0-0	13
11/16		Phi	17	13	9	14	0	25	6	18	1	8-14	0-0	64	475	7.4	25	110	1	38-24-0	365	3	1	2/20.0	17.0	4/52	2-0	0-1	10
11/23	at	Min	7	7	3	7	0	24	11	10	3	6-11	0-0	62	362	5.8	32	155	1	29-19-0	207	2	1	4/42.3	41.0	8/75	1-0	0-0	10
11/30		NE	13	10	0	3	0	24	6	16	2	10-17	0-0	70	478	6.8	29	130	0	38-24-0	348	2	3	1/38.0	35.0	4/22	2-0	0-0	9
12/8		Atl	7	24	3	9	0	28	10	17	1	7-12	0-1	67	502	7.5	30	179	2	36-24-0	323	3	1	1/31.0	31.0	5/40	1-0	0-0	10
12/14	at	Buf																											
12/21	at	TB																											
12/28		Det																											
SEAS	ON		134	142	77	70	0	288	83	179	26	75-157	4-8	800	5037	6.3	342	1486	11	431-283-4	3551	35	27	40/42.9	38.9	73/625	14-4	1-3	136

DEF	EI	NSE	Ξ					Fir	st D	owns	6	Third	Fourth	Tota	al Offe	nse	Net	Rushi	ng	Net Passing			QB	Punts	Punts	Pen	Fumbles	2-pt	
Date/0	Орр		1	2	3	4	ОТ	Tot	Ru	Pa	Pe	Downs	Downs	PI	Yds	Avg	Att	Yds	ΤĎ	Att-Com-Int	Yds	TD	Sacked	No/Avg	NetAvg	No/Yds	No-Lost	Conv	Poss
9/4	at	Sea	3	14	5	14	0	25	13	8	4	4-11	1-1	66	398	6.0	37	207	2	28-19-0	191	2	1	2/33.0	33.0	4/69	2-1	0-0	10
9/14		NYJ	14	7	3	0	0	19	7	11	1	8-17	2-3	71	313	4.4	37	147	2	32-16-1	166	1	2	5/46.6	43.6	7/82	1-0	0-0	12
9/21	at	Det	7	5	0	7	0	21	6	13	2	11-18	0-0	74	353	4.8	38	115	1	34-22-2	238	0	2	2/52.0	40.5	6/40	1-1	0-0	9
9/28	at	Chi	7	10	0	0	0	33	16	14	3	7-11	2-3	77	496	6.4	41	235	0	35-23-2	261	2	1	0/0.0	0.0	6/46	3-0	0-0	8
10/2		Min	0	0	0	10	0	20	6	13	1	5-15	1-2	75	299	4.0	25	111	1	44-22-2	188	0	6	7/43.4	40.9	9/91	1-1	0-0	14
10/12	at	Mia	3	0	7	14	0	19	5	12	2	4-10	0-1	55	349	6.3	23	112	1	31-20-2	237	2	1	3/42.3	22.0	5/25	1-1	0-0	11
10/19		Car	0	3	0	14	0	23	6	14	3	4-12	0-1	67	331	4.9	25	108	0	39-22-1	223	2	3	7/53.9	42.7	9/70	0-0	0-0	12
10/26	at	NO	10	6	14	14	0	28	11	15	2	6-10	0-1	65	495	7.6	31	193	2	32-27-0	302	3	2	0/0.0	0.0	4/35	1-1	0-0	10
11/9		Chi	0	0	7	7	0	21	5	12	4	3-12	0-4	68	311	4.6	24	55	0	40-23-2	256	1	4	4/42.8	38.8	11/163	2-1	0-0	13
11/16		Phi	0	6	7	7	0	22	5	17	0	5-15	2-3	78	429	5.5	31	109	0	44-26-2	320	2	3	4/39.8	16.0	6/53	4-2	0-0	13
11/23	at	Min	0	10	3	8	0	20	7	11	2	5-13	1-1	64	308	4.8	25	112	0	37-21-1	196	2	2	4/44.8	39.0	7/77	0-0	1-1	9
11/30		NE	0	14	0	7	0	20	5	14	1	4-10	1-1	54	320	5.9	18	84	1	35-22-0	236	2	1	4/37.0	37.0	4/25	0-0	0-0	9
12/8		Atl	7	0	10	20	0	26	8	17	1	5-11	3-3	64	465	7.3	24	91	1	39-24-1	374	4	1	2/48.5	38.5	3/11	0-0	0-1	10
12/14	at	Buf																											
12/21	at	TB																											
12/28		Det																											
SEAS	SON		51	75	56	122	0	297	100	171	26	71-165	13-24	878	4867	5.5	379	1679	11	470-287-16	3188	23	29	44/44.6	36.6	81/787	16-8	1-2	140

OFFENSIVE STARTERS																
			<u>WR</u>	WR	<u>TE</u>	<u>LT</u>	LG	<u>C</u>	RG		nd TE 3rd WI		RB	<u>FB</u> 31	d TE	Ith WR
9/4	at	Sea	J.Nelson	R.Cobb		D.Bakhtiari	J.Sitton	C.Linsle		B.Bulaga		n A.Rodgers				
9/14		NYJ	J.Nelson	R.Cobb		D.Bakhtiari	J.Sitton	C.Linsle		D.Sherrod		n A.Rodgers				
9/21		Det	J.Nelson	R.Cobb		D.Bakhtiari	J.Sitton	C.Linsle	/ T.Lang	B.Bulaga		n A.Rodgers				
9/28	at	Chi	J.Nelson	R.Cobb		D.Bakhtiari	J.Sitton	C.Linsle	/ T.Lang	B.Bulaga A.0		A.Rodgers				
10/2		Min	J.Nelson	R.Cobb	A.Quarless	D.Bakhtiari	J.Sitton	C.Linsle	/ T.Lang	B.Bulaga	D.Adam	s A.Rodgers	E.Lacy			
10/12	at	Mia	J.Nelson	R.Cobb	A.Quarless	D.Bakhtiari	J.Sitton	C.Linsle	/ T.Lang	B.Bulaga	D.Adam	s A.Rodgers	E.Lacy			
10/19		Car	J.Nelson	R.Cobb	A.Quarless	D.Bakhtiari	J.Sitton	C.Linsle	/ T.Lang	B.Bulaga	D.Adam	s A.Rodgers	E.Lacy			
10/26	at	NO	J.Nelson	R.Cobb	A.Quarless	D.Bakhtiari	J.Sitton	C.Linsle	/ T.Lang	B.Bulaga	D.Adam	s A.Rodgers	E.Lacy			
11/9		Chi	J.Nelson	R.Cobb	A.Quarless	D.Bakhtiari	J.Sitton	C.Linsle	/ T.Lang	B.Bulaga R.F	Rodgers D.Adam	s A.Rodgers	E.Lacy			
11/16		Phi	J.Nelson	R.Cobb	A.Quarless	D.Bakhtiari	J.Sitton	C.Linsle	/ T.Lang	B.Bulaga	D.Adam	s A.Rodgers	E.Lacy			
11/23	at	Min	J.Nelson	R.Cobb		D.Bakhtiari	J.Sitton	C.Linsle	/ T.Lang	B.Bulaga	D.Adam	s A.Rodgers	E.Lacy	J.Kuhn		
11/30		NE	J.Nelson	R.Cobb	A.Quarless	D.Bakhtiari	J.Sitton	C.Linsle	/ T.Lang	B.Bulaga	D.Adam	s A.Rodgers	E.Lacy			
12/8		Atl	J.Nelson	R.Cobb		D.Bakhtiari	J.Sitton	C.Linsle	/ T.Lang	B.Bulaga	D.Adam	s A.Rodgers	E.Lacy	J.Kuhn		
12/14	at	Buf														
12/21	at	TB														
12/28		Det														
DEEE	NC	IVE STA	DTERS													
DLIL	140	IVL SIA														
9/4			11)-	ם דם	T NT	RDF	LOLB	RIR	MIR	ROLB.	LCB	RCB	22	FS	3rd CB	3rd S
J/ T	at	Sea	LDE D. Jones	DT D		RDE n M Daniels	LOLB C. Matthews	BLB A Hawk	MLB R.lones	ROLB	LCB T Williams	RCB S Shields	SS M Rurnett	<u>FS</u> M Hyde	3rd CB	3rd S
9/14	at	Sea NV.I	D.Jones		L.Guio	n M.Daniels	C.Matthews		B.Jones	J.Peppers	T.Williams	S.Shields	M.Burnett	M.Hyde	3rd CB	3rd S
9/14 9/21		NYJ	D.Jones J.Peppers	DT D	L.Guio .Daniels	n M.Daniels M.Neal	C.Matthews J.Lattimore	A.Hawk	B.Jones A.Hawk	J.Peppers C.Matthews	T.Williams T.Williams	S.Shields S.Shields	M.Burnett M.Burnett	M.Hyde M.Hyde	3rd CB	<u>3rd S</u>
9/21	at	NYJ Det	D.Jones		L.Guio .Daniels L.Guio	M.Daniels M.Neal n M.Daniels	C.Matthews J.Lattimore C.Matthews	A.Hawk A.Hawk	B.Jones A.Hawk J.Lattimore	J.Peppers C.Matthews J.Peppers	T.Williams T.Williams T.Williams	S.Shields S.Shields S.Shields	M.Burnett M.Burnett M.Burnett	M.Hyde M.Hyde M.Hyde		<u>3rd S</u>
9/21 9/28	at	NYJ Det Chi	D.Jones J.Peppers D.Jones		L.Guio .Daniels L.Guio L.Guio	M.Daniels M.Neal n M.Daniels n M.Daniels	C.Matthews J.Lattimore C.Matthews J.Peppers	A.Hawk A.Hawk A.Hawk	B.Jones A.Hawk J.Lattimore J.Lattimore	J.Peppers C.Matthews J.Peppers C.Matthews	T.Williams T.Williams T.Williams T.Williams	S.Shields S.Shields S.Shields S.Shields	M.Burnett M.Burnett M.Burnett M.Burnett	M.Hyde M.Hyde M.Hyde M.Hyde	3rd CB D.House	<u>3rd S</u>
9/21 9/28 10/2	at at	NYJ Det Chi Min	D.Jones J.Peppers		L.Guio .Daniels L.Guio L.Guio L.Guio	n M.Daniels M.Neal n M.Daniels n M.Daniels n M.Daniels	C.Matthews J.Lattimore C.Matthews J.Peppers C.Matthews	A.Hawk A.Hawk A.Hawk A.Hawk	B.Jones A.Hawk J.Lattimore J.Lattimore J.Lattimore	J.Peppers C.Matthews J.Peppers C.Matthews J.Peppers	T.Williams T.Williams T.Williams T.Williams T.Williams	S.Shields S.Shields S.Shields S.Shields S.Shields	M.Burnett M.Burnett M.Burnett M.Burnett M.Burnett	M.Hyde M.Hyde M.Hyde M.Hyde M.Hyde	D.House	<u>3rd S</u>
9/21 9/28 10/2 10/12	at at	NYJ Det Chi Min Mia	D.Jones J.Peppers D.Jones D.Jones		L.Guio .Daniels L.Guio L.Guio L.Guio L.Guio	M.Daniels M.Neal M.Daniels M.Daniels M.Daniels M.Daniels M.Daniels M.Daniels	C.Matthews J.Lattimore C.Matthews J.Peppers C.Matthews J.Peppers	A.Hawk A.Hawk A.Hawk A.Hawk A.Hawk	B.Jones A.Hawk J.Lattimore J.Lattimore J.Lattimore J.Lattimore	J.Peppers C.Matthews J.Peppers C.Matthews J.Peppers C.Matthews J.Peppers C.Matthews	T.Williams T.Williams T.Williams T.Williams T.Williams T.Williams	S.Shields S.Shields S.Shields S.Shields S.Shields S.Shields	M.Burnett M.Burnett M.Burnett M.Burnett M.Burnett M.Burnett	M.Hyde M.Hyde M.Hyde M.Hyde M.Hyde M.Hyde		<u>3rd S</u>
9/21 9/28 10/2 10/12 10/19	at at	NYJ Det Chi Min Mia Car	D.Jones J.Peppers D.Jones		L.Guio .Daniels L.Guio L.Guio L.Guio L.Guio	M.Daniels M.Neal M.Daniels M.Daniels M.Daniels M.Daniels M.Daniels M.Daniels M.Daniels	C.Matthews J.Lattimore C.Matthews J.Peppers C.Matthews J.Peppers C.Matthews	A.Hawk A.Hawk A.Hawk A.Hawk A.Hawk A.Hawk	B.Jones A.Hawk J.Lattimore J.Lattimore J.Lattimore J.Lattimore S.Barrington	J.Peppers C.Matthews J.Peppers C.Matthews J.Peppers C.Matthews J.Peppers	T.Williams T.Williams T.Williams T.Williams T.Williams T.Williams T.Williams	S.Shields S.Shields S.Shields S.Shields S.Shields S.Shields D.House	M.Burnett M.Burnett M.Burnett M.Burnett M.Burnett M.Burnett M.Burnett	M.Hyde M.Hyde M.Hyde M.Hyde M.Hyde H.Clinton-Dix	D.House	3rd S
9/21 9/28 10/2 10/12 10/19 10/26	at at	NYJ Det Chi Min Mia Car NO	D.Jones J.Peppers D.Jones D.Jones		L.Guio Daniels L.Guio L.Guio L.Guio L.Guio L.Guio	M.Daniels	C.Matthews J.Lattimore C.Matthews J.Peppers C.Matthews J.Peppers C.Matthews J.Peppers	A.Hawk A.Hawk A.Hawk A.Hawk A.Hawk A.Hawk A.Hawk A.Hawk	B.Jones A.Hawk J.Lattimore J.Lattimore J.Lattimore J.Lattimore S.Barrington S.Barrington	J.Peppers C.Matthews J.Peppers C.Matthews J.Peppers C.Matthews J.Peppers C.Matthews J.Peppers C.Matthews	T.Williams	S.Shields S.Shields S.Shields S.Shields S.Shields S.Shields D.House D.House	M.Burnett M.Burnett M.Burnett M.Burnett M.Burnett M.Burnett M.Burnett H.Clinton-Dix	M.Hyde M.Hyde M.Hyde M.Hyde M.Hyde M.Hyde H.Clinton-Dix M.Hyde	D.House D.House C.Hayward	3rd S
9/21 9/28 10/2 10/12 10/19 10/26 11/9	at at	NYJ Det Chi Min Mia Car NO Chi	D.Jones J.Peppers D.Jones D.Jones		L.Guio Daniels L.Guio L.Guio L.Guio L.Guio L.Guio L.Guio	M.Daniels M.Neal M.Daniels	C.Matthews J.Lattimore C.Matthews J.Peppers C.Matthews J.Peppers C.Matthews J.Peppers J.Peppers	A.Hawk A.Hawk A.Hawk A.Hawk A.Hawk A.Hawk A.Hawk	B.Jones A.Hawk J.Lattimore J.Lattimore J.Lattimore J.Lattimore S.Barrington S.Barrington C.Matthews	J.Peppers C.Matthews J.Peppers C.Matthews J.Peppers C.Matthews J.Peppers C.Matthews J.Peppers C.Matthews N.Perry	T.Williams T.Williams T.Williams T.Williams T.Williams T.Williams T.Williams T.Williams T.Williams	S.Shields S.Shields S.Shields S.Shields S.Shields S.Shields D.House D.House S.Shields	M.Burnett M.Burnett M.Burnett M.Burnett M.Burnett M.Burnett M.Burnett H.Clinton-Dix M.Burnett	M.Hyde M.Hyde M.Hyde M.Hyde M.Hyde H.Clinton-Dix M.Hyde H.Clinton-Dix	D.House D.House C.Hayward	<u>3rd S</u>
9/21 9/28 10/2 10/12 10/19 10/26 11/9 11/16	at at at	NYJ Det Chi Min Mia Car NO Chi Phi	D.Jones J.Peppers D.Jones D.Jones J.Boyd		L.Guio Daniels L.Guio L.Guio L.Guio L.Guio L.Guio L.Guiol L.Guiol	M.Daniels M.Neal M.Daniels	C.Matthews J.Lattimore C.Matthews J.Peppers C.Matthews J.Peppers C.Matthews J.Peppers J.Peppers J.Peppers	A.Hawk	B.Jones A.Hawk J.Lattimore J.Lattimore J.Lattimore J.Lattimore S.Barrington S.Barrington C.Matthews C.Matthews	J.Peppers C.Matthews J.Peppers C.Matthews J.Peppers C.Matthews J.Peppers C.Matthews N.Perry N.Perry	T.Williams	S.Shields S.Shields S.Shields S.Shields S.Shields S.Shields S.Shields D.House D.House S.Shields S.Shields S.Shields	M.Burnett M.Burnett M.Burnett M.Burnett M.Burnett M.Burnett M.Burnett H.Clinton-Dix M.Burnett M.Burnett	M.Hyde M.Hyde M.Hyde M.Hyde M.Hyde M.Hyde H.Clinton-Dix M.Hyde H.Clinton-Dix H.Clinton-Dix	D.House D.House C.Hayward	<u>3rd S</u>
9/21 9/28 10/2 10/12 10/19 10/26 11/9 11/16 11/23	at at at	NYJ Det Chi Min Mia Car NO Chi Phi Min	D.Jones J.Peppers D.Jones D.Jones		L.Guio Daniels L.Guio	M.Daniels M.Neal M.Daniels	C.Matthews J.Lattimore C.Matthews J.Peppers C.Matthews J.Peppers C.Matthews J.Peppers J.Peppers J.Peppers M.Neal	A.Hawk	B.Jones A.Hawk J.Lattimore J.Lattimore J.Lattimore J.Lattimore S.Barrington S.Barrington C.Matthews C.Matthews C.Matthews	J.Peppers C.Matthews J.Peppers C.Matthews J.Peppers C.Matthews J.Peppers C.Matthews N.Perry N.Perry J.Peppers	T.Williams T.Williams T.Williams T.Williams T.Williams T.Williams T.Williams T.Williams T.Williams T.Williams T.Williams	S.Shields S.Shields S.Shields S.Shields S.Shields S.Shields S.Shields S.Shields D.House D.House S.Shields S.Shields S.Shields S.Shields	M.Burnett M.Burnett M.Burnett M.Burnett M.Burnett M.Burnett M.Burnett H.Clinton-Dix M.Burnett M.Burnett M.Burnett M.Burnett M.Burnett M.Burnett	M.Hyde M.Hyde M.Hyde M.Hyde M.Hyde M.Hyde H.Clinton-Dix M.Hyde H.Clinton-Dix H.Clinton-Dix H.Clinton-Dix	D.House D.House C.Hayward M.Hyde M.Hyde	<u>3rd S</u>
9/21 9/28 10/2 10/12 10/19 10/26 11/9 11/16 11/23 11/30	at at at	NYJ Det Chi Min Mia Car NO Chi Phi Min NE	D.Jones J.Peppers D.Jones D.Jones J.Boyd		L.Guio .Daniels L.Guio	M.Daniels M.Neal M.Daniels	C.Matthews J.Lattimore C.Matthews J.Peppers C.Matthews J.Peppers C.Matthews J.Peppers J.Peppers J.Peppers M.Neal J.Peppers	A.Hawk S.Barrington	B.Jones A.Hawk J.Lattimore J.Lattimore J.Lattimore J.Lattimore J.Lattimore S.Barrington C.Matthews C.Matthews C.Matthews C.Matthews	J.Peppers C.Matthews J.Peppers C.Matthews J.Peppers C.Matthews J.Peppers C.Matthews N.Perry N.Perry J.Peppers M.Neal	T.Williams	S.Shields S.Shields S.Shields S.Shields S.Shields S.Shields S.Shields S.Shields D.House S.Shields S.Shields S.Shields S.Shields S.Shields S.Shields	M.Burnett	M.Hyde M.Hyde M.Hyde M.Hyde M.Hyde H.Clinton-Dix M.Hyde H.Clinton-Dix H.Clinton-Dix H.Clinton-Dix H.Clinton-Dix H.Clinton-Dix	D.House D.House C.Hayward M.Hyde M.Hyde M.Hyde	<u>3rd S</u>
9/21 9/28 10/2 10/12 10/19 10/26 11/9 11/16 11/23 11/30 12/8	at at at at	NYJ Det Chi Min Mia Car NO Chi Phi Min NE Atl	D.Jones J.Peppers D.Jones D.Jones J.Boyd		L.Guio .Daniels L.Guio	M.Daniels M.Neal M.Daniels	C.Matthews J.Lattimore C.Matthews J.Peppers C.Matthews J.Peppers C.Matthews J.Peppers J.Peppers J.Peppers M.Neal	A.Hawk	B.Jones A.Hawk J.Lattimore J.Lattimore J.Lattimore J.Lattimore S.Barrington S.Barrington C.Matthews C.Matthews C.Matthews	J.Peppers C.Matthews J.Peppers C.Matthews J.Peppers C.Matthews J.Peppers C.Matthews N.Perry N.Perry J.Peppers	T.Williams T.Williams T.Williams T.Williams T.Williams T.Williams T.Williams T.Williams T.Williams T.Williams T.Williams	S.Shields S.Shields S.Shields S.Shields S.Shields S.Shields S.Shields S.Shields D.House D.House S.Shields S.Shields S.Shields S.Shields	M.Burnett M.Burnett M.Burnett M.Burnett M.Burnett M.Burnett M.Burnett H.Clinton-Dix M.Burnett M.Burnett M.Burnett M.Burnett M.Burnett M.Burnett	M.Hyde M.Hyde M.Hyde M.Hyde M.Hyde M.Hyde H.Clinton-Dix M.Hyde H.Clinton-Dix H.Clinton-Dix H.Clinton-Dix	D.House D.House C.Hayward M.Hyde M.Hyde M.Hyde	3rd S
9/21 9/28 10/2 10/12 10/19 10/26 11/9 11/16 11/23 11/30	at at at at at	NYJ Det Chi Min Mia Car NO Chi Phi Min NE	D.Jones J.Peppers D.Jones D.Jones J.Boyd		L.Guio .Daniels L.Guio	M.Daniels M.Neal M.Daniels	C.Matthews J.Lattimore C.Matthews J.Peppers C.Matthews J.Peppers C.Matthews J.Peppers J.Peppers J.Peppers M.Neal J.Peppers	A.Hawk S.Barrington	B.Jones A.Hawk J.Lattimore J.Lattimore J.Lattimore J.Lattimore J.Lattimore S.Barrington C.Matthews C.Matthews C.Matthews C.Matthews	J.Peppers C.Matthews J.Peppers C.Matthews J.Peppers C.Matthews J.Peppers C.Matthews N.Perry N.Perry J.Peppers M.Neal	T.Williams	S.Shields S.Shields S.Shields S.Shields S.Shields S.Shields S.Shields S.Shields D.House S.Shields S.Shields S.Shields S.Shields S.Shields S.Shields	M.Burnett	M.Hyde M.Hyde M.Hyde M.Hyde M.Hyde H.Clinton-Dix M.Hyde H.Clinton-Dix H.Clinton-Dix H.Clinton-Dix H.Clinton-Dix H.Clinton-Dix	D.House D.House C.Hayward M.Hyde M.Hyde M.Hyde	3rd S

12/28

INDIVIDUAL STATISTICS, OFFENSE

RUSH	111	IG	E.Lacy J.Starks								:	D.H	larris			:	A.R	odge	ers		:	J.K	uhn			:	R.C	obb				
			No	Yds	Avg	Lg	<u>TD</u> :	No	<u>Yds</u>	Avg	Lg	TD:	No	<u>Yds</u>	Avg	Lg	<u>TD</u> :		Yds	Avg	Lg	TD:	No	<u>Yds</u>	Avg	Lg	<u>TD</u> :	No	<u>Yds</u>	Avg	Lg]	ΓD
9/4 a	ıt	Sea	12	34	2.8	15	0 :	7	37	5.3	12	0 :	1	7	7.0	7	0 :	0	0	0.0	Ō	0 :	1	2	2.0	2t	1 :	0	0	0.0	Ō	0
9/14		NYJ	13	43	3.3	10	0:	0	0	0.0	0	0:	0	0	0.0	0	0:	6	28	4.7	11	0 :	1	3	3.0	3	0:	2	6	3.0	4	0
9/21 a	ıt	Det	11	36	3.3	17	0 :	8	38	4.8	15	0 :	3	2	0.7	4	0 :	0	0	0.0	0	0 :	0	0	0.0	0	0 :	0	0	0.0	0	0
9/28 a	ıt	Chi	17	48	2.8	10	1 :	0	0	0.0	0	0 :	0	0	0.0	0	0:	1	8	8.0	8	0 :	0	0	0.0	0	0:	0	0	0.0	0	0
10/2		Min	13	105	8.1	29	2:	12	46	3.8	17	0:	0	0	0.0	0	0 :	0	0	0.0	0	0 :	2	6	3.0	3	0 :	0	0	0.0	0	0
10/12 a	ıt	Mia	14	40	2.9	10	0 :	8	31	3.9	12	0 :	0	0	0.0	0	0 :	7	34	4.9	9	0 :	4	15	3.8	5	0 :	1	1	1.0	1	0
10/19		Car	12	63	5.3	11	1:	7	36	5.1	14	1:	2	-1	-0.5	7	0 :	3	21	7.0	16	0 :	2	4	2.0	5	0 :	1	2	2.0	2	0
10/26 a	ıt	NO	13	59	4.5	19	0 :	2	5	2.5	3	0 :	2	4	2.0	4	0 :	2	21	10.5	14t	1 :	0	0	0.0	0	0 :	0	0	0.0	0	0
11/9		Chi	14	50	3.6	16	0 :	5	10	2.0	6	0 :	8	52	6.5	12	0:	0	0	0.0	0	0 :	5	20	4.0	7	0:	0	0	0.0	0	0
11/16		Phi	10	69	6.9	37	1:	8	9	1.1	7	0:	0	0	0.0	0	0 :	3	32	10.7	16	0 :	1	3	3.0	3	0 :	0	0	0.0	0	0
11/23 a	ıt	Min	25	125	5.0	16	1 :	1	-4	-4.0	-4	0 :	0	0	0.0	0	0 :	6	34	5.7	18	0 :	0	0	0.0	0	0 :	0	0	0.0	0	0
11/30		NE	21	98	4.7	24	0:	1	2	2.0	2	0:	0	0	0.0	0	0 :	5	22	4.4	17	0 :	0	0	0.0	0	0 :	2	8	4.0	6	0
12/8		Atl	13	73	5.6	22	1 :	10	75	7.5	41	1 :	0	0	0.0	0	0 :	5	28	5.6	12	0 :	1	4	4.0	4	0 :	1	-1	-1.0	-1	0
12/14 a	ιt	Buf					:					:					:					:					:					
12/21 a	ιt	TB					:					:					:					:					:					
12/28		Det					:					:					:					:					:					
SEASOI	N		188	843	4.5	37	7:	69	285	4.1	41	2:	16	64	4.0	12	0 :	38	228	6.0	18	1 :	17	57	3.4	7	1:	7	16	2.3	6	0
CAREE	R		472	2021	4.3	60	18	391	1712	4.4	41	7:	59	263	4.5	24	2 :	371	1790	4.8	35	19	182	563	3.1	18	13	23	231	10.0	67	0

PASSING		A.R	odgers								M.F	lynn								
			<u>Att</u>	Com	Pct	Yds	Sk/Yd	TD	<u>Lg</u>	<u>Int</u>	Rtng	<u>Att</u>	Com	Pct	Yds	Sk/Yd	TD	Lg	<u>Int</u>	Rtng
9/4	at	Sea	33	23	69.7	189	3/14	1	23	1	81.5					(Did Not Play	')	_		_
9/14		NYJ	42	25	59.5	346	4/36	3	80t	0	109.8					(Did Not Play	r)			
9/21	at	Det	27	16	59.3	162	2/15	1	18	0	88.8					(Did Not Play				
9/28	at	Chi	28	22	78.6	302	1/0	4	46	0	151.2					(Did Not Play				
10/2		Min	17	12	70.6	156	2/14	3	66t	0	138.7	5	3	60.0	22	0/0	0	9	1	30.8
10/12	at	Mia	42	24	57.1	264	3/16	3	28	0	99.7					(Did Not Play	()			
10/19		Car	22	19	86.4	255	2/14	3	59t	0	154.5	2	0	0.0	0	0/0	0	0	0	39.6
10/26	at	NO	39	28	71.8	418	3/19	1	70t	2	93.8	1	1	100.0	8	1/5	0	8	0	100.0
11/9		Chi	27	18	66.7	315	0/0	6	73t	0	145.8	5	1	20.0	4	0/0	0	4	0	39.6
11/16		Phi	36	22	61.1	341	1/2	3	64	0	120.3	2	2	100.0	26	0/0	0	14	0	118.8
11/23	at	Min	29	19	65.5	209	1/2	2	34	0	109.7					(Did Not Play	r)			
11/30		NE	38	24	63.2	368	3/20	2	45t	0	112.6				(Did Not Play)					
12/8		Atl	36	24	66.7	327	1/4	3	60t	0	123.3				(Did Not Play		r)			
12/14	at	Buf										1				`				
12/21	at	TB																		
12/28		Det										1								
SEAS	ON		416	276	66.3	3652	26/156	35	80t	3	119.0	15	7	46.7	60	1/5	0	14	1	29.9
CAREER		3371	2221	65.9	27849	258/1585	223	93t	55	106.7	356	218	61.2	2535	38/202	17	80t	11	85.8	

PASSII	NG	S.To	Izien												
		Att	Com	Pct	Yds	Sk/Yd	TD	Lg	<u>Int</u>	Rtng					
9/4 at	Sea	(Inactive)													
9/14	NYJ														
9/21 at	Det														
9/28 at	Chi				(lı	nactive)									
10/2	Min				(lı	nactive)									
10/12 at	Mia				(lı	nactive)									
10/19	Car	(Inactive)													
10/26 at	NO		(Inactive)												
11/9	Chi		(Inactive)												
11/16	Phi	(Inactive)													
11/23 at	Min				(lı	nactive)									
11/30	NE				(lı	nactive)									
12/8	Atl				(lı	nactive)									
12/14 at	Buf														
12/21 at	TB														
12/28	Det														
SEASON		0	0		0	0/0	0		0						
CAREER		90	55	61.1	717	3/26	1	52	5	66.8					

INDIVIDUAL STATISTICS, OFFENSE

RECEIVING D.Adams						B.E	ostic	k			J.E	Boyki	n			R.C	obb				J.Ja	anis				J.N	lelso	n		
9/4 at Se 9/14 NY 9/21 at De 9/28 at Cf 10/2 M 10/19 Ca 10/26 at N/11/9 Cf 11/16 Pf 11/23 at M 11/30 NE 12/8 At 12/124 at TE 12/28 De 6	ea 0 YJ 5 et 2 ni 2 ni 1 ia 6 ar 1 7 ni 1 ni 2 in 1 ii 1	Yds 0 50 11 18 11 77 21 75 10 13 10 121 6	9.0 10.0 5.5 9.0 11.0 12.8 21.0 10.7 10.0 6.5 10.0 20.2 6.0	0 24 9 15 11t 24 21t 16 10 7 10 45	TD 0 0 0 1 0 0 0 0 0 0 0 0 0 0 0 0 0 0 0	0 0 0 0 0 1 0 1	(I 0 0 0 0 0 2 0 1t	Avg nactive 0.0 0.0 0.0 0.0 0.0 0.0 1.0 nactive 0.0 0.0	0 0 0 0 0 2 0 1	0 0 0 0 0 0 0 0 1	No 0 1 1 0 0 0 0 0	0 6 11 (I	Avg 0.0 6.0 11.0 nactive nactive 0.0 0.0 0.0 0.0 0.0	0 6 11)	0 0 0 0 0 0 0	No 6 5 3 7 3 5 6 5 4 10 4 7	58 39 29 113 34 58 121 126 72 129 58 85	9.7 7.8 9.7 16.1 11.3 11.6 20.2 25.2 18.0 12.9 14.5 12.1 14.5	23 14 13 46 20 28 47 70t 29 22 29 33	TD 1 2 0 2 1 1 1 1 0 0	0 2 0	((() 0 16 0 ((() ()	8.0	e) e) 0 9 0 e) e) e) e)	0 0 0	No 9 9 5 10 1 9 4 3 6 4 8 2 8	83 209 59 108 66 107 80 25 152 109 68 53	9.2 23.2 11.8 10.8 66.0 11.9 20.0 8.3 25.3 27.3 8.5 26.5 18.3	16 80t 18 23 66t 22 59t 9 73t 64 14 45t	TD 0 1 0 2 1 1 1 0 2 1 0 1 2
SEASON CAREER	35 35	423 423	12.1 12.1		3:		123	1.5	26 26	12	_	23 731	7.7 12.8	11 52		205		14.2				16 16						16.2 15.4		
9/4 at Se 9/14 NY 9/21 at De	No a 3 /J 1		ess Avg 8.7 8.0 10.8	18 8	TD 0 0 1		odge <u>Yds</u> 0 0 0		Lg 0 0	TD 0 0 0		Taylo Yds 0 0 0	r <u>Avg</u> 0.0 0.0 0.0	Lg 0 0 0	TD 0 0 0	D.H No 0 1	arris <u>Yds</u> 0 11 0		Lg 0 11 0		J.K (No 0 1		Avg 0.0 5.0 0.0	Lg 0 5		3 2			Lg 1 12 11 9	FD 0 0 0
9/28 at Ch 10/2 Mi 10/12 at Mi 10/19 Ca 10/26 at NO 11/9 Ch 11/16 Ph	in 2 ia 2 ir 1 in 2 ii 2 ii 2	0 19 11 9 19 10 35	0.0 9.5 5.5 9.0 9.5 5.0	10 7 9 13 6 24	0 0 1 0 0	2 0 0 1 4 2	0 0 1 58 6 19	0.0 0.0 1.0 14.5 3.0 19.0	4 19	0 0 0 0 0		Not W Not W Not W Not W	0.0 0.0 ith Tear ith Tear ith Tear ith Tear	n) n) n) n)	0	0 0 0 0 0 0	0 0 0 0 0	0.0 0.0 0.0 0.0 0.0 0.0	0 0 0 0 0	Ö	0 1 0 0 0 0	0 3 0 0 0	0.0 3.0 0.0 0.0 0.0 0.0	0 3 0 0 0	0 0 0 0 0	3 0 3 8 3 3	27 0 10 123 68 45	0.0 3.3 15.4 22.7 15.0	32t	0 0 0 0 0 1
11/23 at Mi 11/30 NE 12/8 At 12/14 at Bu 12/21 at TB 12/28 De	2 I 3 If B	50 17 52	25.0 8.5 17.3	9 30	0:	1 2 0	0	17.5 0.0	0	1 1 0	(Not W	ith Tear ith Tear ith Tear	n) n)		0 0 0	0 0 0	0.0 0.0 0.0	0 0 0		1 0 1	9 0 6	9.0 0.0 6.0	9 0 6	0 0 0	2 5	17 33	6.6	12 13	1 0 1
SEASON CAREER	26 82	299 885	11.5 10.8		3 : 6 :	13 13		13.2 13.2		2	: <u>0</u>	0 45	0.0 5.6	11	<u>0</u> 1	1 4	32	11.0 8.0	11 11	0	: 4 : 76	23 516	5.8 6.8	32	8	: 36 : 71	642	9.0	67 67	4
PECEIVIN 9/4 at Se 9/14 NY 9/21 at De 9/28 at Ch 10/2 Mi 10/12 at Mi 10/19 Ca 11/9 Ch 11/12 at Mi 11/30 NE 12/8 At 12/14 at Bu 12/21 at Bu 12/21 at De SEASON	IG J.S No No No No No No No N	Starks	5.5 0.0 0.0 0.0 1.0 5.5 5.5 7.0 0.0 0.0 8.5 0.0 17.0 13.0	Lg 11 0 0 0 3 0 11 0 0 14 0 28 14	TD 0 0 0 0 0 0 0 0 0 0 0 0 0 0 0 0 0 0 0	K.D. No (I	Practice Practice Practice Practice Oractice Onjured	y Avg e Squa e Squa e Squa e Squa 0 4.0 0 Reser Reser Reser Reser	Lg d) d) d) d) d) d) 0 4 0 ve) ve) ve) ve)	1D 0 0 0	J.P No ((((((0 0	Practic O O (Ina (Ina	Avg se Squa o.0 0.0 active)	Lg d) d) d) d) d) d) d) d) d) d) d) d)	TD 0 0		32	8.0		0	76	516	6.8	32	8	Λ	642	9.0	67	
CAREER	58	459	7.9	28	1	1	4	4.0	4	0	. 0	0	0.0	0	0	:					:	_		_		:				

INDIVIDUAL STATISTICS, OFFENSE

RUSHING		E.L	асу									J.S	tark	s						:		A.F	Rodg	ers						
		Fire	st Ha	lf			Seco	nd H	lalf	:		Fire	st Ha	ılf			Sec	ond l	Half	:		Fire	st Ha	alf			Sec	ond I	Half	
	No	Yds	Avg	Lq	TD	No	Yds	Avg	Lg	TD:	No	Yds	Avg	Lq	TD	No	Yds	Avg	Lq	TD:	No	Yds	Avg	Lq	TD	No	Yds	Avg	Lg	TD
9/4 at Sea	8	29	3.6	15	0	4	5	1.3	3	0:	4	14	3.5	6	0	3	23	7.7	12	0:	0	0	0.0	0	0	0	0	0.0	0	0
9/14 NYJ	3	5	1.7	3	0	10	38	3.8	10	0 :	0	0	0.0	0	0	0	0	0.0	0	0 :	4	30	7.5	11	0	2	-2	-1.0	-1	0
9/21 at Det	7	22	3.1	7	0	4	14	3.5	17	0 :	8	38	4.8	15	0	0	0	0.0	0	0:	0	0	0.0	0	0	0	0	0.0	0	0
9/28 at Chi	6	21	3.5	9	1	11	27	2.5	10	0 :	0	0	0.0	0	0	0	0	0.0	0	0 :	0	0	0.0	0	0	1	8	8.0	8	0
10/2 Min	6	59	9.8	29	0	7	46	6.6	11t	2 :	4	10	2.5	5	0	8	36	4.5	17	0 :	0	0	0.0	0	0	0	0	0.0	0	0
10/12 at Mia	8	19	2.4	9	0	6	21	3.5	10	0:	3	-2	-0.7	1	0	5	33	6.6	12	0:	5	18	3.6	8	0	2	16	8.0	9	0
10/19 Car	9	46	5.1	11	1	3	17	5.7	11	0 :	5	20	4.0	13t	1	2	16	8.0	14	0 :	2	19	9.5	16	0	1	2	2.0	2	0
10/26 at NO	6	19	3.2	10	0	7	40	5.7	19	0 :	2	5	2.5	3	0	0	0	0.0	0	0 :	0	0	0.0	0	0	2	21	10.5	14t	1
11/9 Chi	9	36	4.0	16	0	5	14	2.8	6	0 :	2	1	0.5	4	0	3	9	3.0	6	0 :	0	0	0.0	0	0	0	0	0.0	0	0
11/16 Phi	7	21	3.0	10	1	3	48	16.0	37	0 :	0	0	0.0	0	0	8	9	1.1	7	0 :	2	16	8.0	16	0	1	16	16.0	16	0
11/23 at Min	10	51	5.1	16	1	15	74	4.9	15	0:	1	-4	-4	-4	0	0	0	0.0	0	0:	3	18	6.0	15	0	3	16	5.3	18	0
11/30 NE	12	53	4.4	24	0	9	45	5.0	17	0 :	1	2	2.0	2	0	0	0	0.0	0	0 :	1	17	17.0	17	0	4	5	1.3	9	0
12/8 Atl	8	56	7.0	22	1	5	17	3.4	7	0:	4	31	7.8	21	1	6	44	7.3	41	0:	3	20	6.7	9	0	2	8	4.0	12	0
12/14 at Buf										:										:										
12/21 at TB										:										:										
12/28 Det										:										:										
SEASON	99	437	4.4	29	5	89	406	4.6	37	2	34	115	3.4	21	2	35	170	4.9	41	0 :	20	138	6.9	17	0	18	90	5.0	18	1

<u>PASSING</u>		A.Rodg	jers															
		First H	alf							s	econd	Half						
	<u>Att</u>	Com	Pct	<u>Yds</u>	Sk/Yd	TD	Lg	<u>Int</u>	Rtng	Att	Com	Pct	<u>Yds</u>	Sk/Yd	<u>TD</u>	Lg	Int	Rtng
9/4 at Sea	18	14	77.8	86	1/0	0	18	0	86.6	15	9	60.0	103	2/14	1	23	1	75.1
9/14 NY	J 30	16	53.3	183	2/14	1	24	0	83.1	12	9	75.0	163	2/22	2	80t	0	156.3
9/21 at Det	12	6	50.0	66	2/15	1	16	0	94.4	15	10	66.7	96	0/0	0	18	0	84.3
9/28 at Chi	17	13	76.5	184	0/0	2	43	0	150.1	11	9	81.8	118	1/0	2	46	0	150.9
10/2 Mir	14	9	64.3	112	2/14	3	66t	0	128.6	3	3	100.0	44	0/0	0	21	0	118.8
10/12 at Mia	21	12	57.1	132	2/15	1	28	0	91.8	21	12	57.1	132	1/1	2	24	0	107.6
10/19 Car	17	15	88.2	194	1/10	2	59t	0	153.4	5	4	80.0	61	1/4	1	33	0	157.1
10/26 at NO	18	13	72.2	278	1/10	1	70t	0	132.9	21	15	71.4	140	2/9	0	20	2	49.8
11/9 Chi	24	18	75.0	315	0/0	6	73t	0	156.3	3	0	0.0	0	0/0	0	0	0	39.6
11/16 Phi	25	18	72.0	279	1/2	2	64	0	135.3	11	4	36.4	62	0/0	1	32t	0	86.2
11/23 at Mir	14	9	64.3	127	0/0	1	34	0	117.3	15	10	66.7	82	1/2	1	14	0	102.6
11/30 NE	23	14	60.9	282	1/9	2	45t	0	132.9	15	10	66.7	86	2/11	0	17	0	81.5
12/8 Atl	25	18	72.0	190	1/4	2	30	0	120.4	11	6	54.5	137	0/0	1	60t	0	129.7
12/14 at But										1								
12/21 at TB										1								
12/28 Det										1								
SEASON	258	175	67.8	2428	14/93	24	73t	0	128.8	158	101	63.9	1224	12/63	11	80t	3	102.9

<u>PASSING</u>	M.Flynn	า	
	First Hal	alf	Second Half
	Att Com	Pct Yds Sk/Yd TD Lg Int Rtng	<u>Att Com Pct Yds Sk/Yd TD Lg Int Rtng</u>
9/4 at Sea		(Did Not Play)	(Did Not Play)
9/14 NYJ		(Did Not Play)	(Did Not Play)
9/21 at Det		(Did Not Play)	(Did Not Play)
9/28 at Chi		(Did Not Play)	(Did Not Play)
10/2 Min	0 0	0.0 0 0/0 0 0 0 0.00	5 3 60.0 22 0/0 0 9 1 30.8
10/12 at Mia		(Did Not Play)	(Did Not Play)
10/19 Car	0 0	0.0 0 0/0 0 0 0 0.00	2 0 0.0 0 0/0 0 0 39.6
10/26 at NO	0 0	0.0 0 0/0 0 0 0 0.00	1 1 100.0 8 1/5 0 8 0 100.0
11/9 Chi	0 0	0.0 0 0/0 0 0 0 0.00	5 1 20.0 4 0/0 0 4 0 39.6
11/16 Phi	0 0	0.0 0 0/0 0 0 0 0.00	2 2 100.0 26 0/0 0 14 0 118.8
11/23 at Min		(Did Not Play)	(Did Not Play)
11/30 NE		(Did Not Play)	(Did Not Play)
12/8 Atl		(Did Not Play)	(Did Not Play)
12/14 at Buf			
12/21 at TB			
12/28 Det			
SEASON	0 0	0 0/0 0 0	15 7 46.7 60 1/5 0 14 1 29.9

INDIVIDUAL STATISTICS, OFFENSE

REC	Έľ	VIN	<u>G</u> D.	Adams							;	В.	Bost	ick								. J.	Boyk	in							
			Fir	st Half			Se	con	d Hal	f		Fir	st H	alf			Sec	one	d Ha	lf		Fi	rst H	alf			Se	con	d Ha	lf	
			No	Yds Avq	Lq	TD	No	Yds	Avq	Lq	TD	No	Yds	Avq	Lq	TD	No Y	/ds	Avq	Lq	TD	No	Yds	Avq	Lq	TD	No	Yds	Avq	Lq	TD
9/4	at	Sea	0	0 0.0	Ō	0	0	0	0.0	Ō	0			_	(1	nactive)		_	_		: 0	0	0.0	Õ	0	0	0	0.0	Õ	0
9/14		NYJ	3	36 12.0	24	0	2	14	7.0	9	0	0	0	0.0	0	0	0	0	0.0	0	0	: 1	6	6.0	6	0	0	0	0.0	0	0
9/21	at	Det	0	0.0	0	0	2	11	5.5	9	0	0	0	0.0	0	0	0	0	0.0	0	0	: 0	0	0.0	0	0	1	11	11.0	11	0
9/28	at	Chi	1	15 15.0	15	0	- 1	3	3.0	3	0	0	0	0.0	0	0	0	0	0.0	0	0	:			(1	Inactive	e)				
10/2		Min	1	11 11.0	11	1	0	0	0.0	0	0	0	0	0.0	0	0	0	0	0.0	0	0	:			(1	Inactive	e)				
10/12	at	Mia	4	41 10.3	18	0	2	36	18.0	24	0	0	0	0.0	0	0	0	0	0.0	0	0	:			(1	Inactive	e)				
10/19		Car	0	0.0	0	0	1	21	21.0	21t	1	0	0	0.0	0	0	1	2	2.0	2	0	: 0	0	0.0	0	0	0	0	0.0	0	0
10/26	at	NO	2	30 15.0	16	0	5	45	9.0	13	0	0	0	0.0	0	0	0	0	0.0	0	0	: 0	0	0.0	0	0	0	0	0.0	0	0
11/9		Chi	1	10 10.0	10	0	0	0	0.0	0	0	1	1	1.0	1t	1	0	0	0.0	0	0	: 0	0	0.0	0	0	0	0	0.0	0	0
11/16		Phi	1	6 6.0	6t	1	1	7	7.0	7	0				(1	nactive)					: 0	0	0.0	0	0	0	0	0.0	0	0
11/23	at	Min	1	10 10.0	10	0	0	0	0.0	0	0				(1	nactive	;)					: 0	0	0.0	0	0	0	0	0.0	0	0
11/30		NE	3	90 30.0	45	0	3	31	10.3	17	0	0	0	0.0	0	0	0	0	0.0	0	0	: 1	6	6.0	6	0	0	0	0.0	0	0
12/8		Atl	1	6 6.0	6	0	0	0	0.0	0	0	0	0	0.0	0	0	0	0	0.0	0	0	: 0	0	0.0	0	0	0	0	0.0	0	0
12/14	at	Buf																				:									
12/21	at	TB																				:									
12/28		Det																				:									
SEAS	ON		18	255 14.2	45	2	17	168	9.9	24	1	1	1	1.0	1	1	1	2	2.0	2	0	. 2	12	6.0	6	0	1	11	11.0	11	0

REC	Εľ	VINC	<u>3</u> R.	Cobl	b								J.,	lanis	6								J.I	Nelson							
			Fir	st Ha	alf			Se	cond	Half	f		Fi	st H	lalf			Se	con	d Ha	lf		Fil	rst Half			Se	ecor	nd Ha	ılf	
			No	Yds	Avg	Lq	TD	No	Yds A	Avg	Lg	TD	<u>No</u>	Yds	Avg	Lq	TD	No	Yds	Avg	Lq	TD	<u>No</u>	Yds Avg	Lg	TD	No	Yds	Avg	Lq	TD
9/4	at	Sea	3	19	6.3	11	0	3	39 1	13.0	23	1	:		_	(Inactive	9)			_		: 4	31 7.8	16	0	5	52	10.4	15	0
9/14		NYJ	4	38	9.5	14	1	1	1	1.0	1t	1				(Inactive	e)					: 4	66 16.5	23	0	5	143	28.6	80t	1
9/21	at	Det	2	22	11.0	13	0	- 1	7	7.0	7	0	:			(Inactive	e)					: 3	34 11.3	16	0	2	25	12.5	18	0
9/28	at	Chi	3	37	12.3	22t	1	4	76 1	19.0	46	1	: 0	0	0.0	0	0	0	0	0.0	0	0	: 6	69 11.5	23	1	4	39	9.8	15	1
10/2		Min	1	8	8.0	8t	1	2	26 1	13.0	20	0	. 0	0	0.0	0	0	2	16	8.0	9	0	: 1	66 66.0	66t	1	0	0	0.0	0	0
10/12	at	Mia	2	42	21.0	28	0	3	16	5.3	7	1	0	0	0.0	0	0	0	0	0.0	0	0	: 5	42 8.4	14	1	4	65	16.3	22	0
10/19		Car	5	88	17.6	47	1	1	33 3	33.0	33	0	:			(Inactive	9)					: 4	80 20.0	59t	1	0	0	0.0	0	0
10/26	at	NO	4	106	26.5	70t	1	1	20 2	20.0	20	0	:			(Inactive	9)					. 1	8 8.0	8	0	2	17	8.5	9	0
11/9		Chi	4	72	18.0	29	1	0	0	0.0	0	0	:			(Inactive	e)					: 6	152 25.3	73t	2	0	0	0.0	0	0
11/16		Phi	8	97	12.1	22	0	2	32 1	16.0	20	0	:			(Inactive	9)					: 4	109 27.3	64	1	0	0	0.0	0	0
11/23	at	Min	2	41	20.5	29	0	2	17	8.5	13	0	:			(Inactive	9)					: 2	16 8.0	12	0	6	52	8.7	14	0
11/30		NE	4	55	13.8	33	0	3	30 1	10.0	12	0	:			(Inactive	e)					: 2	53 26.5	45t	1	0	0	0.0	0	0
12/8		Atl	2	22	11.0	18	0	2	36 1	18.0	23	0	:			(Inactive	9)					: 6	58 9.7	22	1	2	88	44.0	60t	1
12/14	at	Buf											:										:								
12/21	at	TB											:										:								
12/28		Det											:										:								
SEAS	ON		44	647	14.7	70t	6	25	333 1	3.3	46	4	. 0	0	0.0	0	0	2	16	8.0	9	0	: 48	784 16.3	73t	9	30	481	16.0	80t	3

REC	EI	VIN	<u>3</u> A.	Quarle	SS								R.	Rod	gers								E.	Lacy							
			Fir	st Half				Se	cond	d Hal	f		Fi	rst F	lalf			Se	con	d Ha	lf		Fi	rst Half			Se	con	d Ha	ılf	
			No	Yds Av	g L	g	TD	No	Yds	Avg	Lg	TD	No	Yds	Avg	Lg	TD	No	Yds	<u>Avg</u>	Lg	TD	<u>No</u>	Yds Avg	Lg	TD	No	Yds	Avg	Lg	TD
9/4	at	Sea	3	26 8	.7 1	8	0	0	0	0.0	Ō	0	0	0	0.0	Ō	0	0	0	0.0	Ō	0	2	-1 -0.5	4	0	1	12	12.0	12	0
9/14		NYJ	1	8 8	.0	8	0	0	0	0.0	0	0	0	0	0.0	0	0	0	0	0.0	0	0	: 2	18 9.0	11	0	0	0	0.0	0	0
9/21	at	Det	1	10 10	.0 1	0	1	3	33	11.0	18	0	0	0	0.0	0	0	0	0	0.0	0	0	0	0.0	0	0	1	9	9.0	9	0
9/28	at	Chi	0	0 0	.0	0	0	0	0	0.0	0	0	2	52	26.0	43	0	0	0	0.0	0	0	1	11 11.0	11	0	0	0	0.0	0	0
10/2		Min	2	19 9	.5 1	0	0	0	0	0.0	0	0	0	0	0.0	0	0	0	0	0.0	0	0	2	6 3.0	3	0	1	21	21.0	21	0
10/12	at	Mia	1	7 7	.0	7	0	1	4	4.0	4t	1	0	0	0.0	0	0	0	0	0.0	0	0	0	0.0	0	0	0	0	0.0	0	0
10/19		Car	1	9 9	.0	9	0	0	0	0.0	0	0	1	1	1.0	1	0	0	0	0.0	0	0	2	5 2.5	5	0	1	5	5.0	5	0
10/26	at	NO	1	13 13	.0 1	3	0	1	6	6.0	6	0	2	36	18.0	22	0	2	22	11.0	17	0	3	85 28.3	67	0	5	38	7.6	12	0
11/9		Chi	2	10 5	.0	6	1	0	0	0.0	0	0	1	2	2.0	2	0	1	4	4.0	4	0	: 3	68 22.7	56t	1	0	0	0.0	0	0
11/16		Phi	2	35 17		24	0	0	0	0.0	0	0	1	19	19.0	19	0	0	0	0.0	0	0	: 2	13 6.5	8	0	1	32	32.0	32t	1
11/23	at	Min	2	50 25	.0 3	4	0	0	0	0.0	0	0	1	1	1.0	1t	1	0	0	0.0	0	0	0	0.0	0	0	2	13	6.5	10t	1
11/30		NE	0	0 0	.0	0	0	2	17	8.5	9	0	1	32	32.0	32t	1	1	3	3.0	3	0	: 1	12 12.0	12	0	1	5	5.0	5	0
12/8		Atl	3	52 17	.3 3	0	0	0	0	0.0	0	0	0	0	0.0	0	0	0	0	0.0	0	0	3	20 6.7	13	1	2	13	6.5	13	0
12/14	at	Buf																					:								
12/21	at	TB																					:								
12/28		Det																					:								
SEAS	ON		19	239 12	6 3	4	2	7	60	8.6	18	1	9	143	15.9	43	2	4	29	7.3	17	0	: 21	237 11.3	67	2	15	148	9.9	32t	2

INDIVIDUAL STATISTICS, DEFENSE

			S.B	arrir	ngtor	1		: J	.Bo	oyd			:	C.E	Bradford		:	М.В	urr	ett		:	J.B	ush			:	H.C	lint	on-D	ix	
9/4	at	Sea	<u>UT</u>	<u>A</u>	<u>Sk</u> 0-0	<u>Int</u> 0-0	PD 0	U	T 0	<u>A</u>	<u>Sk</u> 0-0	<u>Int</u> 0-0	PD 0	UT	A Sk In	t PD) : :	<u>UT</u>	<u>A</u>	<u>Sk</u> 0-0	<u>Int</u> 0-0	PD 0	<u>UT</u> 0	<u>A</u>	<u>Sk</u> 0-0	<u>Int</u> 0-0	<u>PD</u> :	<u>UT</u> 4	<u>A</u> 2	<u>Sk</u> 1-0	<u>Int</u> 0-0	<u>PD</u>
9/14		NYJ	0	0	0-0	0-0	0	:	2	2	0-0	0-0	0:		(Inactive)		:	8	2	0-0	0-0	1 :	0	0	0-0	0-0	0 :	0	1	0-0	0-0	0
9/21	at	Det	3	1	0-0	0-0	0	;	2	4	0-0	0-0	0 :		(Inactive)		:	3	1	0-0	0-0	0 :	0	0	0-0	0-0	0 :	1	1	0-0	1-9	2
9/28	at	Chi	0	0	0-0	0-0	0	:	0	2	0-0	0-0	0:		(Inactive)		:	12	2	0-0	0-0	0 :	2	0	0-0	0-0	0 :	6	0	0-0	0-0	0
10/2		Min		(Ir	nactive)		:		11)	nactive)	:		(Inactive)		:	10	1	0-0	0-0	0	0	0	0-0	0-0	0 :	5	1	0-0	0-0	0
10/12	at	Mia		(Ir	nactive)		:	0	1	0-0	0-0	0 :		(Inactive)		:	4	1	0-0	0-0	0 :	2	0	0-0	0-0	0:	8	1	0-0	0-0	1
10/19		Car	3	2	0-0	0-0	0	:	0	1	0-0	0-0	0 :		(Inactive)		:	6	1	0-0	0-0	0	2	1	0-0	0-0	1 :	8	1	0-0	0-0	0
10/26	at	NO	6	4	0-0	0-0	0	:	0	0	0-0	0-0	0:		(Inactive)		:		(1	nactive	e)	:	0	0	0-0	0-0	0:	4	4	0-0	0-0	0
11/9		Chi	2	1	1-9	0-0	0	:	4	0	0-0	0-0	0 :		(Inactive)		:	4	2	1-8	0-0	1 :	0	0	0-0	0-0	0:	2	2	0-0	0-0	1
11/16		Phi	1	0	0-0	0-0	0	;	3	0	0-0	0-0	0 :		(Inactive)		:	8	1	0-0	0-0	0	0	0	0-0	0-0	0 :	7	1	0-0	0-0	0
11/23	at	Min	1	0	0-0	0-0	0	:	3	1	0-0	0-0	0 :		(Inactive)		:	8	1	0-0	0-0	0 :		(Inactiv	e)	:	8	0	0-0	0-0	2
11/30		NE	5	2	0-0	0-0	1	:	1	1	0-0	0-0	0 :		(Inactive)		:	4	3	0-0	0-0	0	0	0	0-0	0-0	0 :	5	2	0-0	0-0	3
12/8		Atl	5	2	0-0	0-0	0	:	0	0	0-0	0-0	0:		(Inactive)		:	6	2	0-0	1-32	1:	0	0	0-0	0-0	0:	5	2	0-0	0-0	0
12/14	at	Buf						:					:		, ,		:					:					:					
12/21	at	TB						:					:				:					:					:					
12/28		Det						:					:				:					:					:					
SEAS	ON		26	12	1-9	0-0	1	: 1	5	13	0-0	0-0	0 :	0	0 0-0 0-0) () :	79	19	1-8	1-32	3 :	6	1	0-0	0-0	1 :	63	18	1-0	1-9	10
CARE	ER		26	12	1-9	0-0	1	: 1	9	17	0-0	0-0	0 :	0	0 0-0 0-0) () <u>:</u>	348 1	15	4-36	7-33	40	82	26	1.5-13	4-42	32 :	63	18	1-0	1-9	10

			M.D	ani	els			J	EII	liott			:	D.C	àoo	dson		:	L.C	àui	on			:	A.H	awk	(:	C.H	ayw	/ard		
			<u>UT</u>	Α	Sk	Int	PD	: U	Т	Α	Sk	Int I	PD:	UT	Α	Sk Ir	t PI	D :	UT	Α	Sk	: 1	nt F	PD:	UT	Α	Sk	<u>Int</u>	PD:	UT	Α	Sk	Int	PD
9/4	at	Sea	-5	<u>A</u> 3	0-0	0-0	0	: -	_	_(In	active)		— <u>:</u>		_((Inactive)		_ :	1	2	0-0	Ō)-0	0 :	<u> </u>	2	0-0	0-0	0 :	_2	0		0-0	0
9/14		NYJ	5	1	1-7	0-0	0	:		(In	active)		:		((Inactive)		:	2	3	0-0	0 ()-0	0:	4	5	0-0	0-0	0:	0	0	0-0	0-0	0
9/21	at	Det	2	3	0-0	0-0	0	:	0	0	0-0	0-0	0 :		((Inactive)		:	3	2	0-0	0)-0	0 :	6	0	0-0	0-0	0 :	1	0	0-0	0-0	0
9/28	at	Chi	1	2	0-0	0-0	0	:	1	0	0-0	0-0	0:		((Inactive)		:	0	2	0-0	0)-0	0:	12	3	0-0	0-0	0:	3	0	0-0	0-0	0
10/2		Min	3	1	1.5-13	0-0	0	:	0	0	0-0	0-0	0 :		((Inactive)		:	4	2	1.5-11	0)-0	0 :	6	2	0-0	0-0	1:	1	2	0-0	0-0	2
10/12	at	Mia	2	2	0-0	0-0	0	:	0	0	0-0	0-0	0 :		((Inactive)		:	4	3	0-0	0)-0	0 :	2	1	0-0	0-0	0 :	2	0	0-0 1	-10	1
10/19		Car	1	1	0-0	0-0	0	:	0	0	0-0	0-0	0 :		((Inactive)		:	1	1	0-0	0)-0	0 :	5	1	0-0	0-0	1:	2	1	0-0 1	-21	1
10/26	at	NO	8	0	0-0	0-0	0	:	0	0	0-0	0-0	0 :	0	0	` 0-0 Ó-	0	0 :	4	1	0-0	0)-0	0 :	4	2	0-0	0-0	0 :	5	0	0-0	0-0	0
11/9		Chi	0	2	0-0	0-0	0	:	1	0	0-0	0-0	0 :		((Inactive)		:	0	1	0-0	0)-0	0 :	3	2	0-0	0-0	1:	2	0	0-01-	-82t	1
11/16		Phi	1	2	0-0	0-0	0	:		(In	active)		:		((Inactive)		:	3	2	1-7	0)-0	0 :	5	1	0-0	0-0	0 :	2	0	0-0	0-0	0
11/23	at	Min	1	1	1-7	0-0	0	:	1	0	0-0	0-0	0:	0	0	` 0-0 Ó-	0	0 :	1	2	0-0	0)-0	0:	4	3	0-0	0-0	1:	1	0	0-0	0-0	0
11/30		NE	2	2	0.5-4.5	0-0	0	:	0	0	0-0	0-0	0 :		((Inactive)		:	1	1	0-0	0)-0	0 :	1	2	0-0	0-0	0 :	0	0	0-0	0-0	0
12/8		Atl	0	1	0-0	0-0	0	:	0	0	0-0	0-0	0 :	0	0	` 0-0 Ó-	0	0 :	0	1	0-0	0)-0	1 :	1	1	0-0	0-0	0 :	2	2	0-0	0-0	0
12/14	at	Buf						:					:					:						:					:					
12/21	at	TB						:					:					:						:					:					
12/28		Det						:					:					:						:					:					
SEAS	NC		31	21	4-31.5	0-0	0	:	3	0	0-0	0-0	0 :	0	0	0-0 0-	0	0	24	23	2.5-18	0	-0	1:	58	25	0-0	0-0	4:	23	5	0-0 3-	113	5
CARE	ER		64	44	12.5-86	0-0	1	:	3	0	0-0	0-0	0 :	0	0	0-0 0-	0	0 :	89	87	7.5-39	0	-0	4:	792 3	316 18	1.5-126.5	9-121	43 :	73	22	0-0 9-	194	31

			D.H	ouse	•			. 1	Λ.H	yde				B.J	one	es			- 1	D.J	one	s			J.L	attin	nore		:	C.M	lattl	news		
9/4	at	Sea	<u>UT</u> 0	<u>A</u>	<u>Sk</u> 0-0	<u>Int</u> 0-0	PD 0	Ţ	<u>JT</u> 2	<u>A</u> 2	<u>Sk</u> 0-0	<u>Int</u> 0-0	PD 0	<u>UT</u>	<u>A</u> 2	Sk 0-0	<u>Int</u> 0-0	PD 0	ļ	<u>UT</u> 4	<u>A</u>	Sk 0-0	<u>Int</u> 0-0	PD 0	UT	<u>A</u>	Sk 0-0	<u>Int</u> 0-0	PD 0	<u>UT</u>	<u>A</u> 2	<u>Sk</u> 0-0	<u>Int</u> 0-0	PD 0
9/14		NYJ	2	1	0-0	0-0	2	:	3	0	0-0	0-0	0		(Inactiv	e)		:	2	1	0-0	0-0	0	: 5	4	0-0	0-0	0:	4	1	1-3	0-0	1
9/21	at	Det	3	0	0-0	1-0	1	:	5	1	0-0	0-0	1		(Inactiv	e)		:	1	1	0-0	0-0	0	8	3	0-0	0-0	0 :	3	1	0-0	0-0	1
9/28	at	Chi	0	1	0-0	0-0	0	:	4	0	0-0	0-0	2		(Inactiv	e)		:	1	1	1-4	0-0	0	5	4	0-0	0-0	1 :	1	1	0-0	1-40	1
10/2		Min	1	1	0-0	0-0	0	:	3	1	0-0	0-0	1	0	0	0-0	0-0	0	:	0	2	0-0	0-0	0	: 4	3	0-0	1-10	1 :	1	1	0-0	0-0	0
10/12	at	Mia	2	0	0-0	0-0	1	:	6	0	0-0	0-0	0	1	0	0-0	0-0	1	:		(1	nactive	9)		. 0	2	0-0	0-0	0 :	0	0	0-0	0-0	1
10/19		Car	1	1	0-0	0-0	1	:	3	2	0-0	0-0	0	0	0	0-0	0-0	0	:		(1	nactive	e)		: 3	0	0-0	0-0	0 :	3	1	0.5-3.5	0-0	0
10/26	at	NO	5	0	0-0	0-0	2	:	5	1	0-0	0-0	1	0	0	0-0	0-0	0	:		(I	nactive	9)		: 1	1	0-0	0-0	0 :	3	2	1-5	0-0	0
11/9		Chi	2	1	0-0	0-0	2	:	1	0	0-0	1-9	2	: 0	0	0-0	0-0	0	:	1	0	0-0	0-0	0	:	(Inactiv	/e)	:	9	1	1-5	0-0	0
11/16		Phi	1	1	0-0	0-0	0	:	3	1	0-0	0-0	2	0	0	0-0	0-0	0	:	2	1	0-0	0-0	0	. 0	0	0-0	0-0	0 :	4	1	1-10	0-0	1
11/23	at	Min	0	0	0-0	0-0	0	:	3	0	1-7	1-0	1	1	0	0-0	0-0	0	:	0	1	0-0	0-0	0	. 0	0	0-0	0-0	0 :	2	2	0-0	0-0	1
11/30		NE	0	1	0-0	0-0	0	:	1	0	0-0	0-0	0	0	0	0-0	0-0	0	:	0	0	0-0	0-0	0	: 0	0	0-0	0-0	0 :	5	1	0-0	0-0	0
12/8		Atl	2	0	0-0	0-0	2	:	3	1	0-0	0-0	1	1	0	0-0	0-0	0	:	2	1	0-0	0-0	1	:	(Inactiv	/e)	:	1	4	1-1	0-0	0
12/14	at	Buf						:											:						:			•						
12/21	at	TB						:											:						:				:					
12/28		Det						:						:					:						:				;					
SEAS	NC		19	7	0-0	1-0	11	: 4	42	9	1-7	2-9	11	7	2	0-0	0-0	1	:	13	9	1-4	0-0	1	26	17	0-0	1-10	2 :	39	18	5.5-27.5	1-40	6
CARE	ER		62	14	2-9	2-11	37	: 1	80	25	2-17	2-9	15	204	85	10-66	0-0	9	:	23	18 4	1.5-19.5	0-0	1	54	24	2-2	1-10	2 :	260 1	17	55.5-347	5-149	32

INDIVIDUAL STATISTICS, DEFENSE

		A	A.Mulun	nba			M.N	Neal				M.F	en	nel			J	l.Pe	epp	ers		:	N.P	erry	,		:	S.R	ich	ardso	on	
		Į	JT A	Sk	Int	PD	UT	Α	Sk	Int	PD :	UT	Α	Sk	Int F		: <u>u</u>		Α	Sk	Int	PD:	UT	Α	Sk	Int	PD:	UT	Α	Sk	Int	PD
9/4	at	Sea	0 0	0-0	0-0	0	3	2	0-0	0-0	0		_(Inactiv	/e)		: -	4	0	0-0	0-0	0 :	2	0	0-0	0-0	1	0	0	0-0	0-0	0
9/14		NYJ	0 0	0-0	0-0	0	: 2	1	0-0	0-0	0 :		(Di	d Not	Play)		:	2	1	0-0	0-0	2:	2	0	0-0	0-0	0:	0	0	0-0	0-0	0
9/21	at	Det	(Injured	l Reser	ve)		: 3	2	1-2	0-0	0		(Inactiv	/e)		:	2	0	1-6	0-0	0 :	2	2	0-0	0-0	0 :	0	0	0-0	0-0	0
9/28	at	Chi	(Injured	l Reser	ve)		: 2	0	0-0	0-0	0 :	1	1	0-0	0-0	0	:	2	0	0-0	0-0	0:	1	0	0-0	0-0	0:	1	0	0-0	0-0	0
10/2		Min	(Injured	l Reser	ve)		. 2	0	0-0	0-0	0	2	1	0-0	0-0	0	:	1	1	0.5-0 1	1-49t	1 :	3	0	2-10	0-0	0 :	0	0	0-0	0-0	1
10/12	at	Mia	(Injured	l Reser	ve)		1	0	1-7	0-0	0	0	1	0-0	0-0	0	:	3	2	0-0	0-0	0 :	2	0	0-0	0-0	0 :	0	0	0-0	0-0	0
10/19		Car	(Injured	l Reser	ve)		: 0	1	0-0	0-0	0	3	0	0-0	0-0	0	:	1	4	1.5-9.5	0-0	0 :	1	0	1-12	0-0	0 :	4	0	0-0	0-0	0
10/26	at	NO	(Injured	l Reser	ve)		. 0	2	0-0	0-0	0	0	3	0-0	0-0	0	:	1	0	1-4	0-0	0 :	0	0	0-0	0-0	0 :	1	2	0-0	0-0	0
11/9		Chi	(Injured	l Reser	ve)		: 3	1	0-0	0-0	0	0	2	0-0	0-0	0	:	4	0	1-5	0-0	2:	1	1	0-0	0-0	0 :	1	0	0-0	0-0	0
11/16		Phi	(Injured	l Reser	ve)		: 3	1	1-9	0-0	0	0	1	0-0	0-0	0	:	2	0	0-0 1	1-52t	1 :	1	0	0-0	0-0	0 :	3	0	0-0	0-0	0
11/23	at	Min	(Injured	l Reser	ve)		: 2	1	0-0	0-0	0 :	0	0	0-0	0-0	0	:	2	2	0-0	0-0	0:		(Inactiv	e)	:	0	0	0-0	0-0	0
11/30		NE	(Injured	l Reser	ve)		: 0	2 (0.5-4.5	0-0	0	0	0	0-0	0-0	0	:	1	1	0-0	0-0	2 :	0	0	0-0	0-0	0 :	0	0	0-0	0-0	0
12/8		Atl	(Injured	l Reser	ve)		2	0	0-0	0-0	0	0	0	0-0	0-0	0	:	3	0	0-0	0-0	0 :	0	0	0-0	0-0	0 :	0	0	0-0	0-0	0
12/14	at	Buf	,		,		:										:					:					:					
12/21	at	TB					:										:					:					:					
12/28		Det															:					:					:					
SEAS	ON		0 0	0-0	0-0	0	23	13 3	3.5-22.5	0-0	0	6	9	0-0	0-0	0	: 2	28	11	5-24.5	2-10)1 8:	15	3	3-22	0-0	1 :	10	2	0-0	0-0	1
CARE	ER		17 17	1-2	0-0	0	77	48	14-84	1-5	1	6	9	0-0	0-0	0	: 54	42 2	217	123.5-751.	5 11-3	12 60	55	34	9-78	0-0	2	21	4	0-0	0-0	2

9/4 at Sea 1 2 0-0 0-0 2 3 0 0-0 0-0 1 9/14 NYJ 1 0 0-0 0-0 1 4 2 0-0 1-0 2 9/21 at Det 6 0 0 0-0 0-0 0 7 1 0-0 0-0 1 9/28 at Chi 3 2 0-0 1-62 4 4 4 4 0-0 0-0 2 10/2 Min 1 0 0-0 0-0 0 8 1 0-0 0-0 2 10/12 at Mia 1 1 0-0 1-0 1 3 1 0-0 0-0 0 10/19 Car (Inactive) 1 1 1 0-0 0-0 1 10/26 at NO (Inactive) 4 2 0-0 0-0 0 11/16 Phi 7 0 0-0 0-0 1 2 0 0-0 0-0 0 11/16 Phi 7 0 0-0 0-0 1 3 0 0-0 0-0 0 11/173 at Min 2 0 0-0 0-0 1 8 1 0-0 0-0 0 11/18 At 0 0 0-0 0-0 1 8 1 0-0 0-0 0 11/19 Chi 6 1 0-0 0-0 1 8 1 0-0 0-0 0 11/19 Chi 6 1 0-0 0-0 1 8 1 0-0 0-0 0 11/21 at Min 2 0 0-0 0-0 1 8 1 0-0 0-0 0 11/22 At Min 2 0 0-0 0-0 0 1 8 1 0-0 0-0 0 11/23 at Min 2 0 0-0 0-0 0 1 8 1 0-0 0-0 0 11/24 at Buf 12/24 at Buf 12/27 at TB 12/28 Det SEASON 28 9 0-0 2-62 11 55 16 0-0 2-2 13 CAREER 166 36 1-8 15-165 75 364 93 45-28.5 27-423 138	S.Shields	T.Williams		:
9/4 at Sea 1 2 0-0 0-0 2 3 0 0-0 0-0 1 9/14 NYJ 1 0 0-0 0-0 1 4 2 0-0 1-0 2 9/21 at Det 6 0 0-0 0-0 0 7 1 0-0 0-0 1 9/28 at Chi 3 2 0-0 1-62 4 4 4 4 0-0 0-0 2 10/2 Min 1 0 0-0 0-0 0 8 1 0-0 0-0 2 10/12 Min 1 1 0 0-1 0 1 3 1 0-0 0-0 0 1 10/19 Car (Inactive) 1 1 0-0 0-0 1 10/19 Car (Inactive) 1 1 0-0 0-0 1 10/19 Chi 6 1 0-0 0-0 1 2 0 0-0 0 0 11/9 Chi 6 1 0-0 0-0 1 2 0 0-0 0 0 11/9 Chi 6 1 0-0 0-0 1 2 0 0-0 0-0 0 11/9 Chi 6 1 0-0 0-0 1 3 0 0-0 0-0 0 11/9 Chi 6 1 0-0 0-0 1 3 0 0-0 0-0 0 11/9 Chi 6 1 0-0 0-0 1 3 0 0-0 0-0 0 11/9 Chi 6 1 0-0 0-0 1 3 0 0-0 0-0 0 11/9 Chi 6 1 0-0 0-0 1 3 0 0-0 0-0 0 11/9 Chi 6 1 0-0 0-0 0 1 3 0 0-0 0-0 0 11/9 Chi 6 1 0-0 0-0 0 1 3 0 0-0 0-0 0 11/9 Chi 6 1 0-0 0-0 0 1 3 0 0-0 0-0 0 1 11/9 Chi 6 1 0-0 0-0 0 1 3 0 0-0 0-0 0 1 11/9 Chi 6 1 0-0 0-0 0 1 3 0 0-0 0-0 0 1 11/9 Chi 6 1 0-0 0-0 0 1 3 0 0-0 0-0 0 1 11/9 Chi 6 1 0-0 0-0 0 1 3 0 0-0 0-0 0 1 11/9 Chi 6 1 0-0 0-0 0 1 3 0 0-0 0-0 0 1 11/9 Chi 6 1 0-0 0-0 0 1 3 0 0-0 0-0 0 1 11/9 Chi 6 1 0-0 0-0 0 1 3 0 0-0 0-0 0 1 11/9 Chi 6 1 0-0 0-0 0 1 1 3 0 0-0 0-0 0 1 11/9 Chi 6 1 0-0 0-0 0 1 1 3 0 0-0 0-0 0 0 1 11/9 Chi 6 1 0-0 0-0 0 1 1 3 0 0-0 0-0 0 0 1 11/9 Chi 6 1 0-0 0-0 0 1 1 3 0 0-0 0-0 0 0 1 1 1/9 Chi 6 1 0-0 0-0 0 1 1 1 1 1/9 Chi 6 1 0-0 0-0 0 1 1 1 1/9 Chi 6 1 0-0 0-0 0 1 1 1 1 1 1/9 Chi 6 1 0-0 0-0 0 1 1 1 1 1 1/9 Chi 6 1 0-0 0-0 0 1 1 1 1 1 1 1/9 Chi 6 1 0-0 0-0 0 1 1 1 1 1 1 1 1 1 1 1 1 1 1	<u>UT A Sk Int PD</u>			:
9/21 at Det 6 0 0 0-0 0-0 0 7 1 0-0 0-0 1 9/28 at Chi 3 2 0-0 1-62 4 4 4 0-0 0-0 2 10/12 Min 1 0 0-0 0-0 0 8 1 0-0 0-0 2 10/12 at Mia 1 1 0-0 1-0 1 3 1 0-0 0-0 0 10/19 Car (Inactive) 1 1 0-0 0-0 1 10/26 at NO (Inactive) 4 2 0-0 0-0 0 11/9 Chi 6 1 0-0 0-0 1 2 0 0-0 0-0 0 11/16 Phi 7 0 0-0 0-0 1 2 0 0-0 0-0 1 11/16 Phi 7 0 0-0 0-0 1 3 0 0-0 0-0 2 11/130 NE 0 1 0-0 0-0 1 8 1 0-0 0-0 2 11/30 NE 0 1 0-0 0-0 1 8 1 0-0 0-0 0 12/8 Atl 0 2 0-0 0-0 0 4 1 0-0 0-0 1 12/14 at Buf 12/21 at TB 12/28 Det	9/4 at Sea 1 2 0-0 0-0 2	3 0 0-0 0-0 1		:
9/28 at Chi 3 2 0-0 1-62 4 4 4 0-0 0-0 2 10/2	9/14 NYJ 1 0 0-0 0-0 1	: 4 2 0-0 1-0 2		:
10/2 Min 1 0 0-0 0-0 0 8 1 0-0 0-0 2 1 10/12 at Mia 1 1 0-0 1-0 1 3 1 0-0 0-0 0 1 10/19 Car	9/21 at Det 6 0 0-0 0-0 0	7 1 0-0 0-0 1		:
10/12 at Mia 1 1 0-0 1-0 1 3 1 0-0 0-0 0 1 1 1 1 0-0 0-0 0 1 1 1 1 0-0 0-0	9/28 at Chi 3 2 0-0 1-62 4	: 4 4 0-0 0-0 2		:
10/19	10/2 Min 1 0 0-0 0-0 0	: 8 1 0-0 0-0 2		:
10/26 at NO (Inactive)	10/12 at Mia 1 1 0-0 1-0 1	: 3 1 0-0 0-0 0) :	:
10/26 at NO (Inactive)	10/19 Car (Inactive)	: 1 1 0-0 0-0 1		:
11/16 Phi 7 0 0-0 0-0 0 4 2 0-0 1-2 1	10/26 at NO (Inactive)	: 4 2 0-0 0-0 0):	:
11/23 at Min 2 0 0-0 0-0 1 3 0 0-0 0-0 2 11/30 NE 0 1 0-0 0-0 1 8 1 0-0 0-0 0 12/8 Atl 0 2 0-0 0-0 0 4 1 0-0 0-0 1 12/14 at Buf 12/21 at TB 12/28 Det SEASON 28 9 0-0 2-62 11 55 16 0-0 2-2 13	11/9 Chi 6 1 0-0 0-0 1	: 2 0 0-0 0-0 0) <u> </u>	:
11/23 at Min 2 0 0-0 0-0 1 3 0 0-0 0-0 2 11/30 NE 0 1 0-0 0-0 1 8 1 0-0 0-0 0 12/8 Atl 0 2 0-0 0-0 0 4 1 0-0 0-0 1 12/14 at Buf 12/21 at TB 12/28 Det SEASON 28 9 0-0 2-62 11 55 16 0-0 2-2 13	11/16 Phi 7 0 0-0 0-0 0	: 4 2 0-0 1-2 1		:
11/30 NE 0 1 0-0 0-0 1 8 1 0-0 0-0 0 1 12/8 Atl 0 2 0-0 0-0 0 4 1 0-0 0-0 1 12/14 at Buf 12/21 at TB 12/28 Det SEASON 28 9 0-0 2-62 11 55 16 0-0 2-2 13		: 3 0 0-0 0-0 2		:
12/8 Atl 0 2 0-0 0-0 0 4 1 0-0 0-0 1 12/14 at Buf 12/21 at TB 12/28 Det SEASON 28 9 0-0 2-62 11 55 16 0-0 2-2 13		8 1 0-0 0-0 0):	:
12/14 at Buf 12/21 at TB 12/28 Det SEASON 28 9 0-0 2-62 11 55 16 0-0 2-2 13		: 4 1 0-0 0-0 1		:
12/21 at TB 12/28 Det SEASON 28 9 0-0 2-62 11 55 16 0-0 2-2 13			<u> </u>	:
12/28 Det SEASON 28 9 0-0 2-62 11 55 16 0-0 2-2 13		:		:
SEASON 28 9 0-0 2-62 11 55 16 0-0 2-2 13		:	<u> </u>	:
		: 55 16 0-0 2-2 13		:
				:

DEFENSIVE FUMBLE STATISTICS

FORCED FUMBLES (7)

C.Matthews — (1) at Seattle, Sept. 4 (P.Harvin) J.Peppers — (1) at Detroit, Sept. 21 (M.Stafford) D.House — (1) at Chicago, Sept. 28 (A.Jeffery)
M.Burnett — (1) vs. Minnesota, Oct. 2 (M.Asiata)
C.Matthews — (1) vs. Miami, Oct. 12 (L.Miller) L.Guion — (1) at New Orleans, Oct. 26 (E.Lorig) J.Peppers — (1) vs. Chicago, Nov. 9 (J.Cutler)

FUMBLE RECOVERIES (7)

J.Peppers — (1) at Detroit, Sept. 21 (M.Stafford)
C.Hayward — (1) vs. Minnesota, Oct. 2 (M.Asiata)
J.Peppers — (1) at Miami, Oct. 12 (L.Miller)
T.Williams — (1) at New Orleans, Oct. 26 (E.Lorig)
J.Peppers — (1) vs. Chicago, Nov. 9 (J.Cutler)
N.Perry — (1) vs. Philadelphia, Nov. 16 (M.Sanchez)
C. Hayward — (1) vs. Philadelphia, Nov. 16 (M.Sanchez) C.Hayward — (1) vs. Philadelphia, Nov. 16 (M.Sanchez)

INDIVIDUAL STATISTICS, DEFENSE

QUARTERBACK SACKS (29-174)

```
Seattle:
                                 (1-0)
(2-10)
9/4
                                            H.Clinton-Dix 1-0
                                            M.Daniels 1-7, C.Matthews 1-3
9/14
                    N.Y. Jets:
9/21
                       Detroit:
                                  (2-8)
                                            M.Neal 1-2, J.Peppers 1-6
                                  (1-4)
9/28
                     Chicago:
                                            D.Jones 1-4
        at
                                            N.Perry 2-10, M.Daniels 1.5-13, L.Guion 1.5-11, A.Hawk 0.5-0, J.Peppers 0.5-0
                                 (6-34)
10/2
                   Minnesota:
10/12
        at
                       Miami:
                                  (1-7)
                                            M.Neal 1-7
10/19
                     Carolina:
                                 (3-25)
                                            J.Peppers 1.5-9.5, N.Perry 1-12, C.Matthews 0.5-3.5
                                  (2-9)
                                            C.Matthews 1-5, Peppers 1-4
10/26
       at
                 New Orleans:
                                 (4-27)
                                            S.Barrington 1-9, M.Burnett 1-8, C.Matthews 1-5, J.Peppers 1-5
11/9
                     Chicago:
                 Philadelphia:
11/16
                                 (3-26)
                                            L.Guion 1-7, C.Matthews 1-10, M.Neal 1-9
11/23
                   Minnesota:
                                 (2-14)
                                            M.Daniels 1-7, M.Hyde 1-7
11/30
                 New England:
                                  (1-9)
                                            M.Daniels 0.5-4.5, M.Neal 0.5-4.5
                                  (1-1)
12/8
                      Atlanta:
                                            C.Matthews 1-1
12/14
                      Buffalo:
       at
12/21
       at
                  Tampa Bay:
12/28
                       Detroit:
```

<u>SEASON TOTALS</u>: (29-174) C.Matthews 5.5-27.5, J.Peppers 5-24.5, M.Daniels 4-31.5, M.Neal 3.5-22.5, N.Perry 3-22, L.Guion 2.5-18, S.Barrington 1-9, M.Burnett 1-8, H.Clinton-Dix 1-0, M.Hyde 1-7, D.Jones 1-4, A.Hawk 0.5-0

QUARTERBACK HITS (83)

```
(4)
(12)
                                             J.Boyd 1, H.Clinton-Dix 1, A.Hawk 1, J.Peppers 1
                       Seattle:
                                             M.Daniels 3, M.Neal 2, J.Peppers 2, T.Williams 2, A.Hawk 1, D.Jones 1, C.Matthews 1
9/14
                    N.Y. Jets:
9/21
                                     (6)
                                             J.Peppers 3, J.Boyd 1, D.Jones 1, C.Matthews 1
        at
                       Detroit:
                                   (2)
(15)
9/28
        at
                     Chicago:
                                             D. Jones 1, M.Neal 1
10/2
                                             M.Daniels 4, L.Guion 3, C.Matthews 3, M.Neal 2, H.Clinton-Dix 1, D.Jones 1, L.Robinson 1
                   Minnesota:
                                     (9)
(6)
(4)
10/12
                                             J.Boyd 1, M.Daniels 1, L.Guion 1, A.Hawk 1, D.House 1, B.Jones 1, C.Matthews 1, M.Pennel 1, J.Peppers 1
       at
                       Miami:
                                             C.Matthews 2, J.Boyd 1, L.Guion 1, M.Pennel 1, N.Perry 1
                     Carolina:
10/19
10/26
        at
                 New Orleans:
                                             S.Barrington 1, M.Daniels 1, L.Guion 1, J.Peppers 1
11/9
                                     (3)
                                             C.Matthews 1, M.Pennel 1, J.Peppers 1
                     Chicago:
                                     (4)
(8)
11/16
                 Philadelphia:
                                             L.Guion 1, A.Hawk 1, D.Jones 1, C.Matthews 1
                                             M.Daniels 3, C.Matthews 2, M.Burnett 1, M.Neal 1, J.Peppers 1
11/23
        at
                   Minnesota:
                                             M.Daniels 4, S.Barrington 1, C.Matthews 1
11/30
                New England:
                                     (6)
12/8
                       Atlanta:
                                             C.Matthews 2, M.Neal 1, J.Peppers 1
12/14
                      Buffalo:
       at
12/21
       at
                  Tampa Bay:
12/28
                       Detroit:
```

SEASON TOTALS: (83) M.Daniels 16, C.Matthews 15, J.Peppers 11, M.Neal 7, L.Guion 6, D.Jones 5, J.Boyd 4, A.Hawk 4, M.Pennel 3, S.Barrington 2, H.Clinton-Dix 2, T.Williams 2, M.Burnett 1, L.Guion 1, D.House 1, B.Jones 1, N.Perry 1, L.Robinson 1

PASSES DEFENSED (92)

9/4	at	Seattle:	(5)	S.Shields 2, H.Clinton-Dix 1, N.Perry 1, T.Williams 1
9/14		N.Y. Jets:	(9)	D.House 2, J.Peppers 2, T.Williams 2, M.Burnett 1, C.Matthews 1, S.Shields 1
9/21	at	Detroit:	(6)	H.Clinton-Dix 2, D.House 1, M.Hyde 1, C.Matthews 1, T.Williams 1
9/28	at	Chicago:	(10)	S.Shields 4, M.Hyde 2, T.Williams 2, J.Lattimore 1, C.Matthews 1
10/2		Minnesota:	(10)	C.Hayward 2, T.Williams 2, A.Hawk 1, M.Hyde 1, J.Lattimore 1, J.Peppers 1, S.Richardson 1, L.Robinson 1
10/12	at	Miami:	(6)	H.Clinton-Dix 1, C.Hayward 1, D.House 1, B.Jones 1, C.Matthews 1, S.Shields 1
10/19		Carolina:	(5)	J.Bush 1, A.Hawk 1, Č.Hayward 1, D.House 1, T.Williams 1
10/26	at	New Orleans:	(3)	D.House 2, M.Hyde 1
11/9		Chicago:	(11)	D.House 2, M.Hyde 2, J.Peppers 2, M.Burnett 1, H.Clinton-Dix 1, A.Hawk 1, C.Hayward 1, S.Shields 1
11/16		Philadelphia:	`(5)	M.Hyde 2, C.Matthews 1, J.Peppers 1, T.Williams 1
11/23	at	Minnesota:	(8)	H.Clinton-Dix 2, T.Williams 2, A.Hawk 1, M.Hyde 1, C.Matthews 1, S.Shields 1
11/30		New England:	(7)	H.Clinton-Dix 3, J.Peppers 2, S.Barrington 1, S.Shields 1
12/8		Atlanta:	(7)	D.House 2, M.Burnett 1, L.Guion 1, M.Hyde 1, D.Jones 1, T.Williams 1
12/14	at	Buffalo:	, ,	
12/21	at	Tampa Bay:		
12/28		Detroit:		

SEASON TOTALS: (92) T.Williams 13, D.House 11, M.Hyde 11, S.Shields 11, H.Clinton-Dix 10, J.Peppers 8, C.Matthews 6, C.Hayward 5, A.Hawk 4, M.Burnett 3, J.Lattimore 2, S.Barrington 1, J.Bush 1, L.Guion 1, B.Jones 1, D.Jones 1, N.Perry 1, S.Richardson 1, L.Robinson 1

INDIVIDUAL STATISTICS, SPECIAL TEAMS

PUNTII	PUNTING T.Masthay													
	No	Yds	Avg	TB	<u>In20</u>	Lg	Bk	Net						
9/4 at S	Sea 4	153	38.3	0	1	57	0	37.5						
9/14 N	NYJ 4	197	49.3	0	0	56	0	46.5						
9/21 at E	Det 5	215	43.0	0	2	48	0	39.8						
9/28 at 0	Chi 0	0	0.0	0	0	0	0	0.0						
10/2 N	Min 6	304	50.7	1	5	58	0	45.8						
10/12 at N	Mia 4	172	43.0	1	1	53	1	30.4						
10/19	Car 5	276	55.2	1	0	58	0	44.0						
10/26 at N	0 OV	0	0.0	0	0	0	0	0.0						
11/9	Chi 3	121	40.3	0	1	47	0	36.0						
11/16 F	Phi 1	40	40.0	0	0	40	1	17.0						
11/23 at N	Min 4	169	42.3	0	2	47	0	41.0						
11/30 N	VE 1	38	38.0	0	0	38	0	35.0						
12/8 A	Atl 1	31	31.0	0	0	31	0	31.0						
12/14 at E	3uf													
12/21 at T	ГВ													
12/28	Det													
SEASON	38	1716	45.2	3	12	58	2	38.9						
CAREER	298	13233	44.4	22	112	71	3	38.6						

KICKING	ì	by	Kickoffs						
		DAT	D4-	No.	TD	TB	0.0		
9/4 at Sea	<u>FG</u> 1/1	<u>PAT</u> 1/1	<u>Pts</u> 4	<u>Ret</u> 2	TB 2	<u>Pct</u> 50.0	<u>ОВ</u> 0		
9/14 NY	-, -	2/2	11	3	4	57.1	0		
9/21 at Det	0/0	1/1	1	1	1	33.3	0		
9/28 at Chi	1/2	5/5	8	2	5	71.4	0		
10/2 Min		6/6	6	5	2	28.6	0		
10/12 at Mia	-, -	3/3	9	2	3	50.0	Ö		
10/19 Car	1/1	5/5	8	2	5	71.4	Ö		
10/26 at NO	3/3	2/2	11	0	4	100.0	1		
11/9 Chi	2/2	7/7	13	10	0	0.0	0		
11/16 Phi	2/3	5/6	11	4	6	60.0	0		
11/23 at Min	1/1	3/3	6	5	0	0.0	0		
11/30 Nev	v 4/5	2/2	14	4	2	40.0	1		
12/8 Atl	3/3	4/5	13	8	1	12.5	0		
12/14 at Buf									
12/21 at TB									
12/28 Det									
SEASON	23/26	46/48	115	48	35	41.2	2		
CAREER	208/261	394/398	1018	497	179	26.0	14		
CAREER	208/261	394/398 T.Mast					14		
CAREER	208/261				179 Kicko	offs	14		
CAREER		T.Mast	hay	No.	Kicko	offs TB			
	FG			No. Ret	Kicko <u>TB</u>	offs TB Pct	<u>OB</u>		
9/4 at Sea	<u>FG</u>	T.Mast	hay Pts	No. Ret	Kicko TB 0	offs TB Pct 0.0	<u>ОВ</u> 0		
9/4 at Sea 9/14 NY.	<u>FG</u>	T.Mast	hay	No. <u>Ret</u> 1	TB 0 0	offs TB Pct 0.0 0.0	<u>ОВ</u> 0		
9/4 at Sea 9/14 NY. 9/21 at Det	<u>FG</u> - J -	T.Mast	hay Pts	No. <u>Ret</u> 1 0 1	TB 0 0 0	offs TB Pct 0.0 0.0 0.0	<u>ОВ</u> 0 0		
9/4 at Sea 9/14 NY.	FG	T.Mast	hay Pts	No. <u>Ret</u> 1	TB 0 0	offs TB Pct 0.0 0.0	<u>ОВ</u> 0		
9/4 at Sea 9/14 NY3 9/21 at Det 9/28 at Chi	FG	T.Mast	hay Pts	No. Ret 1 0 1	TB 0 0 0 0	0.0 0.0 0.0 0.0	OB 0 0 0 0		
9/4 at Sea 9/14 NY. 9/21 at Det 9/28 at Chi 10/2 Min	FG	T.Mast	Pts - - - -	No. Ret 1 0 1 0 0	TB 0 0 0 0 0	offs TB Pct 0.0 0.0 0.0 0.0 0.0	OB 0 0 0 0		
9/4 at Sea 9/14 NY. 9/21 at Det 1/2 Min 10/12 at Mia	FG	T.Mast	Pts - - - -	No. Ret 1 0 1 0 0 0	TB 0 0 0 0 0 0 0 0 0 0 0 0 0 0 0 0 0 0 0	offs TB Pct 0.0 0.0 0.0 0.0 0.0 0.0	OB 0 0 0 0 0 0 0 0 0 0 0 0 0 0 0 0 0 0 0		
9/4 at Sea 9/14 NY. 9/21 at Det 9/28 at Chi 10/2 Min 10/12 at Mia 10/19 Car	FG	T.Mast	Pts	No. Ret 1 0 1 0 0 0 0 0	TB 0 0 0 0 0 0 0 0 0 0 0 0 0 0 0 0 0 0 0	Diffs TB Pct 0.0 0.0 0.0 0.0 0.0 0.0 0.0 0.0 0.0 0.	OB 0 0 0 0 0 0 0 0 0 0 0 0 0 0 0 0 0 0 0		
9/4 at Sea 9/14 NY. 9/21 at Det 9/28 at Chi 10/2 Min 10/12 at Mia 10/19 Car 10/26 at NO 11/9 Chi 11/16 Phi	FG	T.Mast	Pts	No. Ret 1 0 1 0 0 0 0 0 0 0 0 0 0 0 0 0 0 0 0 0	TB 0 0 0 0 0 0 0 0 0 0 0 0 0 0 0 0 0 0 0	Diffs TB Pct 0.0 0.0 0.0 0.0 0.0 0.0 0.0 0.0 0.0 0.	OB 0 0 0 0 0 0 0 0 0 0 0 0 0 0 0 0 0 0 0		
9/4 at Sea 9/14 NY. 9/21 at Det 9/28 at Chi 10/2 Min 10/12 at Mia 10/19 Car 10/26 at NO 11/9 Chi 11/16 Phi 11/23 at Min	FG	T.Mast	Pts - - - - - -	No. Ret 1 0 0 0 0 0 0 0 0 0 0 0 0 0 0 0 0 0 0	TB 0 0 0 0 0 0 0 0 0 0 0 0 0 0 0 0 0 0 0	Diffs TB Pct 0.0 0.0 0.0 0.0 0.0 0.0 0.0 0.0 0.0 0.	OB 0 0 0 0 0 0 0 0 0 0 0 0 0 0 0 0 0 0 0		
9/4 at Sea 9/14 NY. 9/21 at Det 9/28 at Chi 10/2 Min 10/12 at Mia 10/19 Car 10/26 at NO 11/9 Phi 11/163 at Min 11/23 at Min 11/30 Nev	FG	T.Mast	Pts	No. Ret 1 0 0 0 0 0 0 0 0 0 0 0 0 0 0 0 0 0 0	**************************************	Diffs TB Pct 0.0 0.0 0.0 0.0 0.0 0.0 0.0 0.0 0.0 0.	OB 0 0 0 0 0 0 0 0 0 0 0 0 0 0 0 0 0 0 0		
9/4 at Sea 9/14 NY. 9/21 at Det 9/28 at Chi 10/2 Min 10/12 at Car 10/26 at NO 11/9 Chi 11/16 Phi 11/23 at Min 11/30 Nev 12/8 Atl	FG	T.Mast	Pts	No. Ret 1 0 0 0 0 0 0 0 0 0 0 0 0 0 0 0 0 0 0	TB 0 0 0 0 0 0 0 0 0 0 0 0 0 0 0 0 0 0 0	Diffs TB Pct 0.0 0.0 0.0 0.0 0.0 0.0 0.0 0.0 0.0 0.	OB 0 0 0 0 0 0 0 0 0 0 0 0 0 0 0 0 0 0 0		
9/4 at Sea 9/14 NY, 9/21 at Det 9/28 at Chi 10/2 Min 10/12 at Cia 10/12 at Cia 10/19 Chi 11/16 Phi 11/16 Phi 11/23 at Min 11/30 Nev 12/8 Atl 12/14 at Buf	FG	T.Mast	Pts	No. Ret 1 0 0 0 0 0 0 0 0 0 0 0 0 0 0 0 0 0 0	**************************************	Diffs TB Pct 0.0 0.0 0.0 0.0 0.0 0.0 0.0 0.0 0.0 0.	OB 0 0 0 0 0 0 0 0 0 0 0 0 0 0 0 0 0 0 0		
9/4 at Sea 9/14 NY. 9/21 at Det 9/28 at Chi 10/2 Min 10/12 at Car 10/26 at NO 11/9 Chi 11/16 Phi 11/23 at Min 11/30 Nev 12/8 Atl	FG	T.Mast	Pts	No. Ret 1 0 0 0 0 0 0 0 0 0 0 0 0 0 0 0 0 0 0	**************************************	Diffs TB Pct 0.0 0.0 0.0 0.0 0.0 0.0 0.0 0.0 0.0 0.	OB 0 0 0 0 0 0 0 0 0 0 0 0 0 0 0 0 0 0 0		

KICKOFF	D.Harris M.Hyde										
RETURNS	No	Yds	Avg	Lg	TD	: No	Yds	Avg	Lg	TD	
9/4 at Sea	2	40	20.0	21	0	2	49	24.5	28	0	
9/14 NYJ	2	58	29.0	41	0	: 0	0	0.0	0	0	
9/21 at Det	2	51	25.5	26	0	. 0	0	0.0	0	0	
9/28 at Chi	1	20	20.0	20	0	: 2	47	23.5	25	0	
10/2 Min	0	0	0.0	0	0	: 0	0	0.0	0	0	
10/12 at Mia	1	33	33.0	33	0	: 0	0	0.0	0	0	
10/19 Car	1	9	9.0	9	0	: 0	0	0.0	0	0	
10/26 at NO	0	0	0.0	0	0	: 0	0	0.0	0	0	
11/9 Chi	1	20	20.0	20	0	: 0	0	0.0	0	0	
11/16 Phi	3	42	14.0	18	0	: 0	0	0.0	0	0	
11/23 at Min	0	0	0.0	0	0	: 0	0	0.0	0	0	
11/30 NE	4	90	22.5	27	0	: 0	0	0.0	0	0	
12/8 Atl	4	85	21.3	24	0	: 0	0	0.0	0	0	
12/14 at Buf						:					
12/21 at TB						:					
12/28 Det						:					
SEASON	21	448	21.3	41	0	: 4	96	24.0	28	0	
CAREER	35	756	21.6	41	0	26	627	24.1	70	0	

ADDITIONAL KICKOFF RETURNS: R.Rodgers 1-0 vs. Chi (Nov. 9)

PUNT	R.C	obb					M.F	lyde				
RETURNS	No	Yds	Avg	FC	Lg	TD	<u>No</u>	Yds	Avg	FC	Lg	TD
9/4 at Sea	0	0	0.0	2	0	0	0	0	0.0	0	0	0
9/14 NYJ	1	7	7.0	1	7	0	: 1	8	8.0	0	8	0
9/21 at Det	2	23	11.5	0	22	0	0	0	0.0	0	0	0
9/28 at Chi	0	0	0.0	0	0	0	: 0	0	0.0	0	0	0
10/2 Min	3	18	6.0	1	11	0	1	0	0.0	0	0	0
10/12 at Mia	0	0	0.0	0	0	0	2	41	20.5	0	24	0
10/19 Car	2	38	19.0	0	24	0	1	0	0.0	0	0	0
10/26 at NO	0	0	0.0	0	0	0	0	0	0.0	0	0	0
11/9 Chi	2	16	8.0	0	17	0	: 0	0	0.0	0	0	0
11/16 Phi	0	0	0.0	1	0	0	1	75	75.0	0	75t	1
11/23 at Min	1	3	3.0	1	3	0	2	20	10.0	0	17	0
11/30 NE	0	0	0.0	0	0	0	0	0	0.0	1	0	0
12/8 Atl	0	0	0.0	0	0	0	2	20	10.0	0	16	0
12/14 at Buf												
12/21 at TB							:					
12/28 Det							:					
SEASON	11	105	9.5	6	24	0	10	164	16.4	1	75t	1
CAREER	71	715	10.1	50	80t	2	34	460	13.5	15	93t	2
1							-					

ADDITIONAL PUNT RETURNS: H.Clinton-Dix 1-0 vs. NYJ (Sept. 14)

SPECIAL TEAMS FUMBLE STATISTICS

FORCED FUMBLES (2)

J.Boykin — vs. Chi, Nov. 9 (P.O'Donnell) J.Boykin — vs. Phi, Nov. 16 (C.Polk)

FUMBLE RECOVERIES (1)

H.Clinton-Dix — at Sea, Sept. 4 (E.Thomas)

ONSIDE KICK RECOVERIES

OWN KICKS (0/3)

SEASON

CAREER

Failed – G.Salas vs. NYJ (Sept. 14)

Failed - Out of bounds at NO (Sept. 26)

Failed – B.Watson at NO (Sept. 26)

OPPONENT KICKS (0/3)

Failed - S.Richardson vs. Chi (Sept. 28)

Failed – J.Boykin vs. Atl (Dec. 8)

Failed – J.Nelson vs. Atl (Dec. 8)

BLOCKED KICKS

BLOCKED PUNTS

BLOCKED FIELD GOALS

BLOCKED PATs

PACKERS (1)

(1) vs. Atlanta, Dec. 8 (B.Jones)

0.0

17 42.5

0

DRIVE STATISTICS

PACKERS SCORING DRIVES (gai	me-by-game)
-----------------------------	-------------

PACKERS SCURING DRIVES (game-by-game) Date Opponent Plays Yards Time Result Qtr Scoring Play Quarterba											
	<u>Opponent</u>	<u>Plays</u>	<u>Yards</u>	<u>Time</u>	<u>Result</u>	<u>Qtr</u>	Scoring Play	Quarterback			
9/4	at Seattle	6	34	3:07	TD	1	J.Kuhn 2 run	A.Rodgers			
9/4	at Seattle	12	79	6:08	FG	2	M.Crosby 23 field goal	A.Rodgers			
9/4	at Seattle	10	82	5:24	TD	4	A.Rodgers 3 pass to R.Cobb	A.Rodgers			
9/14	vs. N.Y. Jets	11	67	4:18	FG	1	M.Crosby 31 field goal	A.Rodgers			
9/14	vs. N.Y. Jets	13	62	4:55	FG	2	M.Crosby 20 field goal	A.Rodgers			
9/14	vs. N.Y. Jets	5	17	1:12	FG	2	M.Crosby 55 field goal	A.Rodgers			
9/14	vs. N.Y. Jets	10	97	1:44	TD	2	A.Rodgers 6 pass to R.Cobb	A.Rodgers			
9/14	vs. N.Y. Jets	8	67	3:40	TD	3	A.Rodgers 1 pass to R.Cobb	A.Rodgers			
9/14 9/21	vs. N.Y. Jets at Detroit	<u>1</u> 9	80 59	0:13 3:07	TD TD	<u>3</u>	A.Rodgers 80 pass to J.Nelson A.Rodgers 10 pass to A.Quarless	A.Rodgers A.Rodgers			
9/28	at Chicago	6	81	2:22	TD	1	E.Lacy 2 run	A.Rodgers			
9/28	at Chicago	10	78	3:47	TD	2	A.Rodgers 3 pass to J.Nelson	A.Rodgers			
9/28	at Chicago	7	61	2:47	TD	2	A.Rodgers 22 pass to R.Cobb	A.Rodgers			
9/28	at Chicago	8	35	4:03	FG	3	M.Crosby 53 field goal	A.Rodgers			
9/28	at Chicago	6	35	3:01	TD	3	A.Rodgers 11 pass to J.Nelson	A.Rodgers			
9/28	at Chicago	4	11	1:41	TD	4	A.Rodgers 3 pass to R.Cobb	A.Rodgers			
10/2	vs. Minnesota	4	61	2:04	TD	1	A.Rodgers 8 pass to R.Cobb	A.Rodgers			
10/2	vs. Minnesota	4	81	1:32	TD	1	A.Rodgers 66 pass to J.Nelson	A.Rodgers			
10/2	vs. Minnesota	3	20	1:15	TD	2	A.Rodgers 11 pass to D.Adams	A.Rodgers			
10/2	vs. Minnesota	6	70	2:59	TD	3	E.Lacy 11 run	A.Rodgers			
10/2	vs. Minnesota	7	52	4:49	TD	3	E.Lacy 10 run	A.Rodgers			
10/12	at Miami	9	80	4:51	TD	1	A.Rodgers 9 pass to J.Nelson	A.Rodgers			
	at Miami	6	11	3:49	FG	2	M.Crosby 43 field goal	A.Rodgers			
10/12		13	80	8:04	TD	3	A.Rodgers 5 pass to R.Cobb	A.Rodgers			
10/12		11	68	5:04	FG	4	M.Crosby 30 field goal	A.Rodgers			
10/12	at Miami	11	60	2:01	TD	4	A.Rodgers 4 pass to A.Quarless	A.Rodgers			
10/19	vs. Carolina	6	80	3:09	TD	1	A.Rodgers 59 pass to J.Nelson	A.Rodgers			
10/19	vs. Carolina	9	56	4:10	TD	1	E.Lacy 5 run	A.Rodgers			
10/19	vs. Carolina	5	62	2:08	TD	1	J.Starks 13 run	A.Rodgers			
10/19	vs. Carolina	9 4	94	5:57	TD	2	A.Rodgers 3 pass to R.Cobb	A.Rodgers			
10/19	vs. Carolina		58	1:54	TD	3	A.Rodgers 21 pass to D.Adams	A.Rodgers			
10/19 10/26	vs. Carolina at New Orleans	<u>5</u> 5	33 80	2:10 2:03	FG TD	<u>3</u>	M.Crosby 34 field goal A.Rodgers 70 pass to R.Cobb	A.Rodgers			
10/26	at New Orleans	7	67	3:12	FG	1	M.Crosby 31 field goal	A.Rodgers A.Rodgers			
10/26	at New Orleans	9	49	3:34	FG	2	M.Crosby 49 field goal	A.Rodgers			
10/26	at New Orleans	9	71	4:01	FG	2	M.Crosby 27 field goal	A.Rodgers			
10/26	at New Orleans	11	80	4:44	TD	4	A.Rodgers 14 run	A.Rodgers			
11/9	vs. Chicago	12	71	5:44	TD	1	A.Rodgers 1 pass to B.Bostick	A.Rodgers			
11/9	vs. Chicago	4	23	2:01	TD	i	A.Roders 4 pass to A. Quarless	A.Rodgers			
11/9	vs. Chicago	3	72	0:34	TD	2	A.Rodgers 73 pass to J.Nelson	A.Rodgers			
11/9	vs. Chicago	4	54	1:30	TD	2	A.Rodgers 40 pass to J.Nelson	A.Rodgers			
11/9	vs. Chicago	5	95	3:10	TD	2	A.Rodgers 56 pass to E.Lacy	A.Rodgers			
11/9	vs. Chicago	6	32	0:48	TD	2	A.Rodgers 18 pass to R.Cobb	A.Rodgers			
11/9	vs. Chicago	4	6	1:01	FG	3	M.Crosby 20 field goal	A.Rodgers			
11/9	vs. Chicago	6	46	2:17	FG	3	M.Crosby 52 field goal	M.Flynn			
11/16	vs. Philadelphia	7	75	2:02	FG	1	M.Crosby 27 field goal	A.Rodgers			
11/16	vs. Philadelphia	13	88	6:47	TD	1	A.Rodgers 6 pass to D.Adams	A.Rodgers			
11/16	vs. Philadelphia	6	80	2:29	TD	2	A.Roders 27 pass to J.Nelson	A.Rodgers			
11/16	vs. Philadelphia	10	80	5:43	TD	2	E.Lacy 1 run	A.Rodgers			
11/16	vs. Philadelphia	9	48	4:21	FG	3	M.Crosby 33 field goal	A.Rodgers			
11/16	vs. Philadelphia	6	80	2:41	TD	4	A.Rodgers 32 pass to E.Lacy	A.Rodgers			
11/23	at Minnesota	6	54	3:10	TD	1	E.Lacy 1 run	A.Rodgers			
11/23	at Minnesota	4	53	1:59	TD	2	A.Rodgers 1 pass to R.Rodgers	A.Rodgers			
11/23	at Minnesota	9	50	4:01	FG	3	M.Crosby 48 field goal	A.Rodgers			
11/23	at Minnesota	11	87	6:18	TD	4	A.Rodgers 10 pass to E.Lacy	A.Rodgers			
11/30	vs. New England	9	58	3:46	FG	1	M.Crosby 32 field goal	A.Rodgers			
11/30	vs. New England	11	66	5:49	FG	1	M.Crosby 35 field goal	A.Rodgers			
11/30	vs. New England	4	85	1:45	TD	1	A.Rodgers 32 pass to R.Rodgers	A.Rodgers			
11/30	vs. New England	13	57	7:05	FG	2	M.Crosby 33 field goal	A.Rodgers			
11/30	vs. New England	5	81	0:55	TD	2	A.Rodgers 45 pass to J.Nelson	A.Rodgers			
11/30	vs. New England	11	65	5:10	FG	4	M.Crosby 28 field goal	A.Rodgers			
12/8	vs. Atlanta	7	81	3:47	TD	1	J.Starks 3 run	A.Rodgers			
12/8	vs. Atlanta	13	80	7:05	TD	2	E.Lacy 1 run	A.Rodgers			
12/8	vs. Atlanta	12	63	5:56	FG	2	M.Crosby 38 field goal	A.Rodgers			
12/8	vs. Atlanta	4	15	2:07	TD	2	A.Rodgers 1 pass to E.Lacy	A.Rodgers			
12/8	vs. Atlanta	8	53	2:11	TD	2	A.Rodgers 10 pass to J.Nelson	A.Rodgers			
12/8	vs. Atlanta	8	62	4:23	FG	3	M.Crosby 33 field goal	A.Rodgers			
12/8	vs. Atlanta	4	74	1:55	TD	4	A.Rodgers 60 pass to J.Nelson	A.Rodgers			
12/8	vs. Atlanta	4	6	1:42	FG	4	M.Crosby 53 field goal	A.Rodgers			

Scoring-Drive Length												
_	Pac	kers	Oppo	Opponent								
<u>Length</u>	<u>TD</u>	FG	<u>TD</u>	FG								
(minus)	0	0	0	0								
0—9	0	2	1	1								
10—19	2	2	0	3								
20—29	2	0	0	1								
30-39	3	2	1	1								
40-49	0	4	2	5								
50—59	8	3	1	0								
60—69	5	7	2	4								
70—79	5	3	12	1								
80—89	19	0	15	0								
90—99	2	0	0	0								
SEASON	46	23	34	16								

Possessions at a glance

		Avg.	*3-Plays	Snaps/
Reg. Season	No.	Snaps	& Out	<u>TD</u>
Packers	136	5.9	17	17.4
Opponent	140	6.3	18	25.8
*_loss if turnove	ar no fire	et downe or eco	ırο	

Game-Opening Drives

			_					
			Pac	kers		Орр	onen	t
Gam	e		Pts Pts	<u>FD</u>	<u>Yds</u>	<u>Pts</u>	FD	Yds
9/4	at	Sea	0	2	26	3	3	48
9/14		NYJ	0	0	-2	7	2	16
9/21	at	Det	0	0	3	0	1	13
9/28	at	Chi	7	4	81	7	7	80
10/2		Min	0	0	8	0	0	-4
10/12	at	Mia	7	5	80	3	1	20
10/19		Car	7	3	80	0	0	3
10/26	at	NO	7	2	80	7	4	80
11/9		Chi	7	5	71	0	2	28
11/16		Phi	3	2	75	0	2	31
11/23	at	Min	0	1	17	0	1	26
11/30		NE	3	4	58	0	1	20
12/8		Atl	7	5	81	7	5	72
12/14	at	Buf						
12/21	at	TB						
12/28		Det						
SEAS	ON		48	33	658	34	29	433

Second-Half Opening Drives

			Pac	kers		Opponent					
Gam	e		<u>Pts</u>	FD	<u>Yds</u>	Pts	FD	Yds			
9/4	at	Sea	0	0	0	0	2	33			
9/14		NYJ	0	0	7	0	1	16			
9/21	at	Det	0	1	20	0	5	80			
9/28	at	Chi	3	2	35	0	3	61			
10/2		Min	7	4	70	0	0	5			
10/12	at	Mia	7	6	80	7	3	80			
10/19		Car	7	2	58	0	2	38			
10/26	at	NO	0	3	53	0	1	38			
11/9		Chi	0	0	0	0	0	-7			
11/16		Phi	0	0	-12	0	1	35			
11/23	at	Min	0	2	8	0	0	-1			
11/30		NE	0	2	32	0	0	-3			
12/8		Atl	0	0	3	7	2	82			
12/14	at	Buf									
12/21	at	TB									
12/28		Det									
SEAS	ON		24	22	354	14	20	457			

DRIVE STATISTICS

YARDS-GAINED ANALYSIS

	1st Down		1st Down 2nd Down 3rd Down 4th Down			Season			By Quarter			By Half										
	Att	Yds	Avg	Att	Yds	Avg	<u>Att</u>	<u>Yds</u>	Avg	Att	Yds	Avg	<u>Att</u>	Yds	Avg	<u>1st</u>	2nd	3rd	4th	1st	2nd	OT
Packers	373	2252	6.0	262	1606	6.1	157	1155	7.4	8	24	3.0	800	5037	6.3	1632	1427	1033	945	3059	1978	0
Opponents	394	2133	5.4	295	1725	5.9	165	913	5.5	24	96	4.0	878	4867	5.5	878	1453	1287	1249	2331	2536	0

DRIVE ENGINEERING

	Drives	Drives e	Drives ended by												
QB	Started	TD	FG	MFG	<u>PUNT</u>	BLK	DOWN	TO	SAF	CLK	<u>Yielded</u>				
A.Rodgers	122	46	22	3	33	1	4	6	2	5	399				
M.Flynn	14	0	1	0	5	1	0	2	0	5	3				
Packers	136	46	23	3	38	2	4	8	2	10	402				
Opponents	140	34	16	3	44	0	11	23	0	9	286				

RED-ZONE EFFICIENCY

	Regular	Season
	Packers	Opponent
Times Penetrated Opponent 20	54	44
Total Scores	48	36
Touchdowns	32	25
Field Goals-Attempts	. 16-17	11-11
Touchdown Percentage	593	.568
Scoring Percentage	889	.818
Turnovers	2	3
Downs	2	4
Missed Field Goals	1	0
Time Ran Out	1	1
Ended Not Trying To Score	0	0
Scores From Outside/At 20	21	14
Touchdowns	14	9
Field Goals	7	5

AVERAGE FIELD POSITION

	Regular	Season
	Packers	Opponent
Drives Started	136	140
Average Field Position	. GB29	OPP27
Drives Started in Plus Territory	12	11
Scores	11	8
Touchdowns	7	4
Field Goals	4	4
Missed Field Goals	1	0
Punts	0	0
Turnovers	0	1
Turnover on Downs	0	2
Ran Out Clock	0	0
Did Not Attempt to Score	0	0
Drives Started Inside Own 20	33	31

GOAL-TO-GO SITUATIONS

	Summary					GTG Plays					
	Total	TD	Pct	FG	MFG	TO	CLK	DOWN	<u>Plays</u>	<u>TD</u>	Pct
Packers	31	21	.677	6	1	2	0	1	76	21	.276
Opponents	27	17	.630	4	0	1	1	4	70	17	.243

2014 SUPERLATIVES

22

vs. Atl E.Lacy

LONGEST RETURNS

Packers

Type	Yards	Opp, Date	Player
Interception	82t	vs. Chi, Nov. 9	C.Hayward
Punt .	75t	vs. Phi, Nov. 16	M.Hyde
Interception	62	at Chi, Sept. 28	S.Shields
Interception	52t	vs. Phi, Nov. 16	J.Peppers
Fumble	49t	vs. Phi, Nov. 16	C.Hayward
Interception	49t	vs. Min. Oct. 2	J.Penners

No. of returns 20-plus yards in length: 26 No. of returns 40-plus yards in length: 7

Opponent

Type Kickoff	Yards	Opp, Date	Player
Kickoff	101t	vs. Chi, Nov. 9	C.Williams
Kickoff	54	at Mia, Oct. 12	J.Landry
Kickoff	42	at Min, Nov. 23	C.Patterson
Kickoff	38	vs. Atl, Dec. 8	D.Hester
Kickoff	37	at Mia, Oct. 12	J.Landry

No. of returns 20-plus yards in length: 29 No. of returns 40-plus yards in length: 4

LONGEST PLAYS FROM SCRIMMAGE

Packe	ers		Opponer		
Yards	Opp.	<u>Play</u>	Yards	Opp.	<u>Play</u>
80t	vs. NYJ	A.Rodgers to J.Nelson	79	vs. Atl	M.Ryan to J.Jones
73t	vs. Chi	A.Rodgers to J.Nelson	52	at Det	M.Stafford to C.Fuller
70t	at NO	A.Rodgers to R.Cobb	50t	at NO	D.Brees to B.Cooks
67	at NO	A.Rodgers to E.Lacy	45t	vs. Chi	J.Cutler to B.Marshall
66t	vs. Min	A.Rodgers to J.Nelson	45	at NO	D.Brees to K.Stills
Long r	run:		Long run:	:	
41	vs. Atl	J.Starks	40	at Mia	R.Tannehill
37	vs. Phi	E.Lacy	39	vs. NYJ	G.Smith (2), lateral to J.Kerley (37)
29	vs. Min	E.Lacy	28	at NO	M.Ingram
24	vs. NE	E.Lacy	26t	at Det	R.Bush

23

vs. Chi

A.Jeffery

No. plays 20-plus yards: 58
No. plays 20-plus yards: 49
No. plays 40-plus yards: 16
No. plays 40-plus yards: 7

MISCELLANEOUS

WEEKLY INACTIVES

9/4	at	Seattle:	B.Bostick, C.Bradford, J.Elliott, D.Goodson, J.Janis, M.Pennel, S.Tolzien
	aı		
9/14		N.Y. Jets:	C.Bradford, B.Bulaga, J.Elliott, D.Goodson, J.Janis, B.Jones, S.Tolzien
9/21	at	Detroit:	C.Bradford, D.Goodson, J.Janis, B.Jones, M.Pennel, S.Tolzien
9/28	at	Chicago:	J.Boykin, C.Bradford, G.Gerhart, D.Goodson, B.Jones, S.Tolzien
10/2		Minnesota:	J.Boykin, S.Barrington, J.Boyd, C.Bradford, G.Gerhart, D.Goodson, S.Tolzien
10/12	at	Miami:	J.Boykin, S.Barrington, C.Bradford, G.Gerhart, D.Goodson, D.Jones, S.Tolzien
10/19		Carolina:	C.Bradford, G.Gerhart, D.Goodson, J.Janis, D.Jones, S.Shields, S.Tolzien
10/26	at	New Orleans:	C.Bradford, M.Burnett, G.Gerhart, J.Janis, D.Jones, S.Shields, S.Tolzien
11/9		Chicago:	C.Bradford, D.Goodson, J.Janis, J.Lattimore, J.Meredith, L.Robinson, S.Tolzien
11/16		Philadelphia:	B.Bostick, C.Bradford, J.Elliott, D.Goodson, J.Janis, L.Robinson, S.Tolzien
11/23	at	Minnesota:	B.Bostick, C.Bradford, J.Bush, G.Gerhart, J.Janis, N.Perry, S.Tolzien
11/30		New England:	C.Bradford, G.Gerhart, D.Goodson, J.Janis, J.Perillo, L.Robinson, S.Tolzien
12/8		Atlanta:	C.Bradford, B.Gaston, G.Gerhart, J.Janis, J.Lattimore, J.Perillo, S.Tolzien
12/14	at	Buffalo:	
12/21	at	Tampa Bay:	
10100		B	

SEASON TOTALS: C.Bradford (13), S.Tolzien (13), D.Goodson (10), J.Janis (10), G.Gerhart (8), B.Bostick (3), J.Boykin (3), J.Elliott (3), B. Jones (3), D.Jones (3), L.Robinson (3), S.Barrington (2), J.Lattimore (2), M.Pennel (2), J.Perillo (2), S.Shields (2), J.Boyd (1), B.Bulaga (1), M.Burnett (1), J.Bush (1), B.Gaston (1), J.Meredith (1), N. Perry (1)

TIME SPENT IN THE LEAD

			Packers	
Oppo	ne	<u>nt</u>	. <u>In Lead</u>	<u>Trailing</u>
9/4	at	Sea	3:25	53:54
9/14		NYJ	20:32	37:16
9/21	at	Det	0:00	54:11
9/28	at	Chi	37:24	8:56
10/2		Min	. 54:39	0:00
10/12	at	Mia	. 28:24	14:12
10/19		Car	56:51	0:00
10/26	at	NO	17:10	24:25
11/9		Chi	53:47	0:00
11/16		Phi	57:58	0:00
11/23	at	Min	. 41:51	0:00
11/30		NE	. 56:14	0:00
12/8		Atl	. 44:55	0:00
12/14	at	Buf		
12/21	at	TB		
12/28		Det		
SEAS	108	1	. 8:08:10	3:12:54
SEAS	108	I AVG	. 37:55	15:21

NON-OFFENSIVE SCORES

REGULAR SEASON

Packers (4): J.Peppers 49-yard interception return vs. Min, Oct. 2; C.Hayward 82-yard interception return vs. Chi, Nov. 9; J.Peppers 52-yard interception return vs. Phi, Nov. 16; C.Hayward 49-yard fumble return vs. Phi, Nov. 16

Opponent (3): D.Sherrod tackled in end zone by T.McDaniel for a safety at Sea, Sept. 4; D.Carey 40-yard fumble return at Det, Sept. 21; E.Lacy tackled in end zone by D.Levy for a safety at Det, Sept. 21

TWO-POINT CONVERSIONS

Packers (1-3): A.Rodgers-R.Cobb pass vs. NYJ (Sept. 14)

Opponent (1-2): T.Bridgewater-Ch.Johnson pass at Min (Nov. 23)

PENALTIES AND REPLAY CHALLENGES

PENALTY STATISTICS

Pa	ackers	Opponent
Times Penalized after Offensive Gain	.13	9
Gains Wiped Out, Offensive Penalties	171	65
Touchdowns Cost	3	0
Field Goals Cost	. 0	0
First Downs Lost	. 6	2
Intentional-Grounding Penalties	. 2	1
Defensive Pass Interference, Times Flagged	. 5	6
Yards Given Up	.65	182
Defensive 3rd/4th Down Flags (kept drive alive).	9	10
Kick/Punt Return Penalties	1	5
Return Yards Wiped Out	.16	80

Regular-season touchdowns nullified — GREEN BAY (3): A.Rodgers 34-yard pass to D.Adams at Chi (Sept. 28); E.Lacy 1-yard run at Chi (Sept. 28); C.Matthews 22-yard interception return vs. Car (Oct. 19)

OPPONENTS (0):

2014 REPLAY CHALLENGES

PACKERS (0/3)

Date, Opp.	Initial Ruling	Ruling
9/14 vs. NYJ	G.Smith 14 pass to E.Decker, first down	. Upheld
10/19 vs. Car	P.Brown down by contact, no fumble	. Upheld
11/9 vs. Chi	J.Cutler 3 pass to B.Marshall	. Upheld

OPPONENTS (2/3)

Date, Opp.	Initial Ruling	Ruling
9/14 vs. NYJ	A.Rodgers 12 pass to J.Nelson, first down Reversed, ball hit ground	l, incomplete
10/19 vs. Car	C.Newton for no gain, short of first down	Upheld
10/26 at NO	A.Rodgers 7 pass to D.Adams, first downReversed, short o	f first down

REPLAY ASSISTANT (3/8)

Last two minu	Last two minutes of the half, overtime, turnovers and scoring plays			
Date, Opp.	Initial Ruling Ruling			
9/14 vs. NYJ	C.Ivory 4 run, touchdown Upheld			
9/14 vs. NYJ	G.Smith fumble recovered by D.Jones Reversed, incomplete pass			
9/21 at Det	D.House interception, touchbackReversed, D.House down at 1-yard line			
9/28 at Chi	M.Bennett down by contact at Green Bay 1-yard line Upheld			
9/28 at Chi	T.Williams interception Reversed, incomplete pass			
11/23 at Min	A.Rodgers 10 pass to E.Lacy, touchdown			
11/30 vs. NE	A.Rodgers 45 pass to J.Nelson, touchdown Upheld			
12/8 vs. Atl	L.Guion interception Reversed, incomplete pass			

2014 PENALTIES ACCEPTED (73)

OFFENSE (32)

Delay of Game (3) — A.Rodgers at NO (Oct. 26), A.Rodgers vs. NE (Nov. 30), A.Rodgers vs. Atl (Dec. 8)

False Start (8) — J.Sitton at Det (Sept. 21), B.Bulaga vs. Min (Oct. 2), J.Starks vs. Car (Oct. 19), D.Sherrod vs. Car (Oct. 19), D.Bakhtiari at NO (Oct. 26), D.Adams at NO (Oct. 26), B.Bulaga at Min (Nov. 23), A.Quarless vs. Atl (Dec. 8)

Holding (14) — D.Bakhtiari at Sea (Sept. 4), T.Lang at Sea (Sept. 4), C.Linsley (2) at Chi (Sept. 28), A.Quarless at Chi (Sept. 28), D.Bakhtiari at Chi (Sept. 28), J.Kuhn vs. Min (Oct. 2), D.Bakhtiari at NO (Oct. 26), B.Bulaga vs. Chi (Nov. 9), L.Taylor vs. Phi (Nov. 16), J.Nelson at Min (Nov. 23), D.Bakhtiari at Min (Nov. 23), B.Bulaga vs. NE (Nov. 30), T.Lang vs. Atl (Dec. 8)

Illegal Block Above the Waist (1) — D.Adams at Min (Nov. 23)

Illegal Use of Hands (1) — J.Sitton at NO (Oct. 26)

Intentional Grounding (2) — A.Rodgers at Mia (Oct. 12), A.Rodgers vs. Phi (Nov. 16)

Pass Interference (1) — D.Adams at NO (Oct. 26)

Personal Foul (1) — J.Tretter vs. Phi (Nov. 16)

Unsportsmanlike Conduct (1) — D.Bakhtiari at Sea (Sept. 4)

DEFENSE (32)

Face Mask (2) — C.Hayward at Sea (Sept. 4), M.Hyde vs. Atl (Dec. 8)

Holding (4) — B.Jones at Sea (Sept. 4), T. Williams at Det (Sept. 21), D.House vs. Chi (Nov. 9), M.Hyde at Min (Nov. 23)

Illegal Contact (4) — B.Jones at Sea (Sept. 4), D.House vs. Car (Oct. 19), M.Hyde at NO (Oct. 26), T.Williams vs. NE (Nov. 30)

Illegal Substitution (1) — Team at Chi (Sept. 28)

Illegal Use of Hands (5) — M.Daniels vs. NYJ (Sept. 14), J.Peppers at Chi (Sept. 28), M.Daniels vs. Min (Oct. 2), B.Jones at Mia (Oct. 12), N.Perry vs. Chi (Nov. 9)

Neutral Zone Infraction (2) — M.Neal at Min (Nov. 23), M.Daniels vs. NE (Nov. 30)

Offside (4) — J.Peppers at Sea (Sept. 4), L.Guion vs. Min (Oct. 2), L.Robinson vs. Min (Oct. 2), L.Guion vs. Atl (Dec. 8)

Pass Interference (5) — T.Williams at Det (Sept. 21), H.Clinton-Dix at Chi (Sept. 28), D.House at Mia (Oct. 12), T.Williams vs. Car (Oct. 19), D.House at NO (Oct. 26)

Roughing the Passer (1) — M.Neal at Min (Nov. 23)

Unnecessary Roughness (3) — S.Shields at Chi (Sept. 28), H.Clinton-Dix vs. Chi (Nov. 9), C.Matthews vs. Chi (Nov. 9)

Unsportsmanlike Conduct (1) — C.Matthews vs. Car (Oct. 19)

SPECIAL TEAMS (8)

False Start (2) — B.Bostick at Det (Sept. 21), J.Peppers at Mia (Oct. 12)

Holding (2) — B.Bostick at Det (Sept. 21), D.Jones at Chi (Sept. 28)

Interference with Opportunity to Catch (1) — D.Goodson at Min (Nov. 23)

Running Into the Kicker (1) — M.Daniels at Sea (Sept. 4)

Taunting (1) — J.Bush vs. NYJ (Sept. 14)

Unsportsmanlike Conduct (1) — M.Hyde and C.Hayward vs. Phi (Nov. 16)

MISCELLANEOUS (1)

Unsportsmanlike Conduct (1) — Bench vs. NYJ (Sept. 14)

WEEKLY INDIVIDUAL STATISTICAL LEADERS

PACKERS WEEKLY LEADERS

							Rush				Receivii	ng				
			Scoring Passing	:	Carries		Yards	:	Reception	ons:	Yards	:	Tackles (So	olo)	Sacks	
9/4	at	Seattle:	2 tied with 6: A.Rodgers	189:	E.Lacy	12	J.Starks	37 :	J.Nelson	9	J.Nelson	83 :	2 tied with	8 :	H.Clinton-Dix	1
9/14		N.Y. Jets:	R.Cobb 14 : A.Rodgers 3	346:	E.Lacy	13	E.Lacy	43 :	J.Nelson	9	J.Nelson	209 :	M.Burnett	10 (8):	2 tied with	1
9/21	at	Detroit:	A.Quarless 6 : A.Rodgers	162 :	E.Lacy	11	J.Starks	38 :	J.Nelson	5	J.Nelson	59 :	J.Lattimore	11 (8):	2 tied with	1
9/28	at	Chicago:	2 tied with 12 : A.Rodgers 3	302 :	E.Lacy	17	E.Lacy	48 :	J.Nelson	10	R.Cobb	113	2 tied with	13	D.Jones	1
10/2		Minnesota:	E.Lacy 12 A.Rodgers	156 :	E.Lacy	13	E.Lacy	105 :	2 tied with	3	J.Nelson	66 :	M.Burnett	11 (10)	N.Perry	2
10/12	at	Miami:	M.Crosby 9 : A.Rodgers 2	264 :	E.Lacy	14	E.Lacy	40 :	J.Nelson	9	J.Nelson	107	H.Clinton-Dix	9 (8)	M.Neal	1
10/19		Carolina:	M.Crosby 8 : A.Rodgers 2	255 :	E.Lacy	12	E.Lacy	63 :	R.Cobb	6	R.Cobb	121	H.Clinton-Dix	9 (8)	J.Peppers	1.5
10/26	at	New Orleans:	M.Crosby 11 : A.Rodgers	418 :	E.Lacy	13	E.Lacy	59 :	E.Lacy	8	R.Cobb	126	S.Barrington	10 (6)	2 tied with	1
11/9		Chicago:	M.Crosby 13: A.Rodgers	315	E.Lacy	14	: D.Harris	52 :	J.Nelson	6	J.Nelson	152 :	C.Matthews	10 (9)	4 tied with	1
11/16		Philadelphia:	E.Lacy 12 : A.Rodgers 3	341:	E.Lacy	10	E.Lacy	69 :	R.Cobb	10	R.Cobb	129 :	M.Burnett	9 (8):	3 tied with	1
11/23	at	Minnesota:	E.Lacy 12 : A.Rodgers 2	209 :	E.Lacy	25	E.Lacy	125 :	J.Nelson	8	J.Nelson	68 :	M.Burnett	9 (8):	2 tied with	1
11/30		New England:	M.Crosby 14 : A.Rodgers	368 :	E.Lacy	21	E.Lacy	98 :	R.Cobb	7	D.Adams	121	T.Williams	9 (8):	2 tied with	0.5
12/8		Atlanta:	M.Crosby 13 : A.Rodgers 3	327 :	E.Lacy	13	J.Starks	75 :	J.Nelson	8	J.Nelson	146	M.Burnett	8 (6):	C.Matthews	1
12/14	at	Buffalo:	:	:			:	:		:		:		:		
12/21	at	Tampa Bay:	<u>:</u>	:			:	:		:		:		:		
12/28		Detroit:	:	:				:								

OPPONENTS WEEKLY LEADERS

									Rush				Receivin	ıg				
			Scoring	:	Passing	:	Carries		<u>Yards</u>	:	Reception	ns:	Yards	:	Tackles (S	Solo)	Sacks	
9/4	at	Seattle:	M.Lynch	12:	R.Wilson	191:	M.Lynch	20	M.Lynch	110:	P.Harvin	7:	P.Harvin	59:	B.Wagner	14 (6)	3 tied with	1
9/14		N.Y. Jets:	4 tied with	6:	G.Smith	176:	C.Ivory	13	C.Ivory	43:	E.Decker	4:	E.Decker	63:	D.Harris	7 (4)	D.Davis	2
9/21	at	Detroit:	2 tied with	6:	M.Stafford	246:	J.Bell	15	R.Bush	61:	2 tied with	6:	C.Johnson	82 :	D.Levy	10 (9)	2 tied with	1
9/28	at	Chicago:	2 tied with	6:	J.Cutler	256:	M.Forte	23	M.Forte	122 :	M.Bennett	9 :	M.Bennett	134 :	R.Mundy	8 :	E.Ferguson	1
10/2		Minnesota:	C.Ponder	6 :	C.Ponder	222:	M.Asiata	15	M.Asiata	72 :	A.Thielen	4 :	A.Thielen	57 :	R.Blanton	8 (3)	2 tied with	1
10/12	at	Miami:	4 tied with	6 :	R.Tannehill	244:	L.Miller	14	L.Miller	53 :	J.Landry	6 :	J.Landry	75 :	R.Jones	9 (9)	2 tied with	1.5
10/19		Carolina:	2 tied with	6 :	C.Newton	205:	J.Stewart	13	J.Stewart	50 :	G.Olsen	8 :	G.Olsen	105 :	L.Kuechly	8 (7)	2 tied with	1
10/26	at	New Orleans:	B.Cooks	12 :	D.Brees	311:	M.Ingram	24	M.Ingram	172:	B.Cooks	6 :	B.Cooks	94 :	K.Vaccaro	10 (8)	2 tied with	2
11/9		Chicago:	2 tied with	6 :	J.Cutler	272:	M.Forte	17	M.Forte	54 :	B.Marshall	8 :	B.Marshall	112:	R.Mundy	11 (9)	None	
11/16		Philadelphia:	C.Parkey	8 :	M.Sanchez	346:	L.McCoy	23	L.McCoy	88 :	J.Maclin	9:	J.Matthews	107:	C.Williams	7 (7)	V.Curry	1
11/23	at	Minnesota:	B.Walsh	7 :	T.Bridgewater	210:	J.McKinnor	า 15	J.McKinnon	54 :	G.Jennings	4:	Ch.Johnson	52	2 tied with	10	B.Robison	1
11/30		New England:	B.LaFell	12	T.Brady	245 :	L.Blount	10	L.Blount	58 :	2 tied with	7:	R.Gronkowsl	ki 98 :	J.Collins	13 (7)	3 tied with	1
12/8		Atlanta:	M.Bryant	7:	M.Ryan	375	S.Jackson	16	S.Jackson	50 :	J.Jones	11	J.Jones	259:	D.Lowery	13 (11)	K.Biermann	(1
12/14	at	Buffalo:		:		:				:		:		:		:		
12/21	at	Tampa Bay:		:		:				:		:		:		:		
12/28		Detroit:		:		:				:		:		:		:		

TURNOVER STATISTICS AND NOTES

TAKEAWAY ANALYSIS **Packers Packers** Take Give Aways Aways NFC NFL Diff Cum Rank Int Fum Tot Int Fum Tot Rank 0 6t 16t NYJ Ŏ Ö 4t 14t Det 0 2 3t 8t 2 2 Chi 0 0 0 0 4 5t 1t MIN 1t 1 0 6 1 3 **1** Mia 3 0 0 0 9 1t Ŏ CAR 0 0 0 10 1 0 2 NO 3 -2 8 3 1 8 BYE 3 2 4 CHI 3 0 1 10 3 PHI Õ O 0 14 Min 0 0 0 1 15 Ö Λ 0 NF 0 Λ U 15 1 ATL 0 O 0 O 1 16

0 0

n

O

N

N

U

N

n

N

HOME GAMES UPPERCASED IN BOLD

24

0

Buf

TB 0 0 0 0 0 0 0 0

DET 0 0

Total 16

Takeaway Breakdown		
-		Opponent
Total	24	8
Interceptions	16	4
Fumble Rec	7	4
Muffed Punt Rec	1	0
Points off Turnovers	103	34
Touchdowns	14	4
Field Goals	2	2
Didn't attempt coore	n	Λ

TOUCHDOWN RETURNS

Packers (4): J.Peppers 49-yard interception return vs. Min, Oct. 2; C.Hayward 82-yard interception return vs. Chi, Nov. 9; J.Peppers 52-yard interception return vs. Phi, Nov. 16; C.Hayward 49-yard fumble return vs. Phi, Nov. 16

Opponent (1): D.Carey 40-yard fumble return at Det. Sept. 21

2014 RECORD WHEN... When... +4 turnover margin.....1-0 +3 turnover margin.....1-0 +2 turnover margin......3-1 +1 turnover margin......3-0 even turnover margin 2-1 -3 turnover margin 0-0 -4 turnover margin 0-0 recording 0 takeaways 1-0 recording 1 takeaway 4-2 recording 2 takeaways 1-0 recording 3 takeaways 3-1 recording 4 takeaways 1-0 recording 5 takeaways 0-0 recording 0 giveaways 7-0 recording 1 giveaway 3-2 recording 2 giveaways 0-0 recording 3 giveaways 0-1 recording 4 giveaways 0-0 recording 5 giveaways 0-0 recording 0 interceptions 1-2 recording 1 interception 4-0 recording 2 interceptions 5-1 recording 3 interceptions 0-0 recording 4 interceptions 0-0 surrendering 0 interceptions. . 9-1 surrendering 1 interception ...1-1 surrendering 2 interceptions. . 0-1 surrendering 3 interceptions..0-0 recovering 0 fumbles 6-0 recovering 1 fumble 3-3 recovering 2 fumbles 1-0 recovering 3 fumbles 0-0 losing 0 fumbles8-1 losing 1 fumble2-2 losing 2 fumbles0-0 losing 3 fumbles0-0

<u>TAKEAWAY SUMMARY (24)</u>

9/4	at	Seattle:	H.Clinton-Dix (muffed punt)
9/14		N.Y. Jets:	T.Williams (interception)
9/21	at	Detroit:	H.Clinton-Dix (interception), D.House (interception), J.Peppers (fumble)
9/28	at	Chicago:	C.Matthews (interception), S.Shields (interception)
10/2		Minnesota:	C.Hayward (fumble), J.Lattimore (interception), J.Peppers (interception)
10/12	at	Miami:	C.Hayward (interception), J.Peppers (fumble), S.Shields (interception)
10/19		Carolina:	C.Hayward (interception)
10/26	at	New Orleans:	T.Williams (fumble)
11/9		Chicago:	M.Hyde (interception), J.Peppers (fumble), C.Hayward (interception)
11/16		Philadelphia:	C.Hayward (fumble), J.Peppers (interception), N.Perry (fumble), T.Williams (interception)
11/23	at	Minnesota:	M.Hyde (interception)
11/30		New England:	None
12/8		Atlanta:	M.Burnett (interception)
12/14	at	Buffalo:	
12/21	at	Tampa Bay:	
12/28		Detroit:	
SEAS	ON	TOTALS: C.Ha	yward 5 (three interceptions, two fumble recoveries), J.Peppers 5 (three fumble recoveries, two interceptions), T.Willian

SEASON TOTALS: C.Hayward 5 (three interceptions, two fumble recoveries), J.Peppers 5 (three fumble recoveries, two interceptions), T.Williams 3 (two interceptions, fumble recovery), H.Clinton-Dix 2 (mulfied punt, interception), M.Hyde 2 (two interceptions), S.Sheledds 2 (two interceptions), M.Burnett 1 (interception), D.House 1 (interception), J.Lattimore 1 (interception), C.Matthews 1 (interception), N.Perry 1 (fumble recovery)

Note: Only fumbles lost are credited. Fumbles in which the team maintained possession are not included.

GIVEAWAY SUMMARY (8)

9/4	at	Seattle:	A.Rodgers (interception)
9/14		N.Y. Jets:	A.Rodgers (fumble)
9/21	at	Detroit:	E.Lacy (fumble)
9/28	at	Chicago:	None
10/2		Minnesota:	M.Flynn (interception)
10/12	at	Miami:	None
10/19		Carolina:	None
10/26	at	New Orleans:	A.Rodgers (two interceptions), M.Flynn (fumble)
11/9		Chicago:	R.Cobb (fumble)
11/16		Philadelphia:	None
11/23	at	Minnesota:	None
11/30		New England:	None
12/8		Atlanta:	None
12/14	at	Buffalo:	
12/21	at	Tampa Bay:	
12/28		Detroit:	

SEASON TOTALS: A.Rodgers 4 (three interceptions, fumble), M.Flynn 2 (interception, fumble), R.Cobb 1 (fumble)

Lacy 1 (fumble)

TAKEAWAY POINTS

Packers (103)

	(-	-,		
Date	Opp.	<u>Turnover</u>	Result	<u>Points</u>
9/4	at Sea	Muffed Punt	TD	7
9/14	vs. NYJ	Interception	TD	7
9/21	at Det	Interception	TD	7
9/28	at Chi	Interception	TD	7
9/28	at Chi	Interception	TD	7
9/28	at Chi	Interception	TD	7
10/2	vs. Min	Interception	TD	7
10/2	vs. Min	Interception	TD	7
10/12	at Mia	Interception	FG	3
10/19	vs. Car	Interception	FG	3
11/9	vs. Chi	Interception	TD	7
11/9	vs. Chi	Fumble	TD	7
11/9	vs. Chi	Interception	TD	7
11/16	vs. Phi	Interception	TD	6
11/16	vs. Phi	Fumble	TD	7
11/23	at Min	Interception	TD	7
12/8	vs. Atl	Interception	TD	7

Opponent (34)

Oppo	,,,,,,,,,,,,,,,,,,,,,,,,,,,,,,,,,,,,,,,	, ,		
Date	Opp.	Turnover	Result	Points
9/4	at Sea	Interception	FG	3
9/14	vs. NYJ	Fumble	TD	7
9/21	at Det	Fumble	TD	7
10/2	vs. Min	Interception	FG	3
10/26	at NO	Interception	TD	7
10/26	at NO	Interception	TD	7

Note: Only fumbles lost are credited. Fumbles in which the team maintained possession are not included.

REGULAR-SEASON PLAYER PARTICIPATION

NEL WEEK	4						7	0	10	- 44	10	10	- 11	45	10	47	Cassan Tatala
NFL WEEK <u>Player</u>	1 at SEA	2 NYJ	3 at DET	4 at CHI	5 <u>MIN</u>	6 at MIA	7 CAR	8 <u>at NO</u>	10 <u>CHI</u>	11 <u>PHI</u>	12 <u>at MIN</u>	13 <u>NE</u>	14 <u>ATL</u>	15 at BUF	16 <u>at TB</u>	17 <u>DET</u>	— Season Totals — GP GS DNP INA
Abbrederis, Jared	IR	IR	IR	IR	IR	IR	IR	IR	IR	IR	IR	IR	IR	ut Doi	ut 1D	<u>52.</u>	0 0 0 0
Adams, Aaron	IR	IR	IR	IR	IR	IR	IR	IR	IR	IR	IR	IR	IR				0 0 0 0
Adams, Davante	SUB	SUB	SUB	SUB	3WR	3WR	3WR	3WR	SUB	3WR	3WR	3WR	3WR				13 8 0 0
Allen, Josh Ariguzo, Ike	PS -	PS -	PS -	-	-	-	PS	PS	-	-	-	-	-				$ \begin{array}{cccccccccccccccccccccccccccccccccccc$
Bakhtiari, David	LT	LT	LT	LT	LT	LT	LT	LT	LT	LT	LT	LT	LT				13 13 0 0
Banjo, Chris	PS	PS	PS	PS	PS	PS	PS	PS	PS	PS	PS	PS	PS				0 0 0 0
Barclay, Don	IR	IR	IR	IR	IR	IR	IR	IR	IR	IR	IR	IR	IR				0 0 0 0
Barrington, Sam	SUB	SUB	SUB	SUB	INA	INA	MLB	MLB	SUB	SUB	SUB	BLB	BLB				11 4 0 2
Bostick, Brandon Boyd, Josh	INA SUB	SUB SUB	SUB SUB	SUB SUB	SUB	SUB SUB	SUB LDE	SUB SUB	SUB	INA SUB	INA LDE	SUB SUB	SUB SUB				10 0 0 3 12 2 0 1
Boykin, Jarrett	3WR	3WR	3WR	INA	INA	INA	SUB	SUB	SUB	SUB	SUB	SUB	SUB				10 3 0 3
Bradford, Carl	INA	INA	INA	INA	INA	INA	INA	INA	INA	INA	INA	INA	INA				0 0 0 13
Bulaga, Bryan	RT	INA	RT	RT	RT	RT	RT	RT	RT	RT	RT	RT	RT				12 12 0 1
Burnett, Morgan Bush, Jarrett	SS SUB	SS SUB	SS SUB	SS SUB	SS SUB	SS SUB	SS SUB	INA SUB	SUB	SS SUB	SS INA	SS SUB	SUB				12 12 0 1 12 0 0 1
Clinton-Dix, Ha Ha	SUB	SUB	SUB	SUB	SUB	SUB	FS	SS	FS	FS	FS	FS	FS				13 7 0 0
Cobb, Randall	WR	WR	WR	WR	WR	WR	WR	WR	WR	WR	WR	WR	WR				13 13 0 0
Crosby, Mason	SUB	SUB	SUB	SUB	SUB	SUB	SUB	SUB	SUB	SUB	SUB	SUB	SUB				13 0 0 0
Daniels, Mike	RDE	DT	RDE	RDE	RDE	RDE	RDE	RDE	RDE	RDE	RDE	RDE	RDE				13 13 0 0 3 0 0 0
Dorsey, Kevin Elliott, Jayrone	PS INA	PS INA	PS SUB	PS SUB	PS SUB	SUB SUB	SUB SUB	SUB SUB	IR SUB	IR INA	IR SUB	IR SUB	IR SUB				3 0 0 0 10 0 0 3
Flynn, Matt	DNP	DNP	DNP	DNP	SUB	DNP	SUB	SUB	SUB	SUB	DNP	DNP	DNP				5 0 8 0
Gaston, Bruce	-	-	-	-	-	-	-	-	-	-	-	-	INA				0 0 0 1
Gerhart, Garth	DNP	DNP	DNP	INA	INA	INA	INA	INA	SUB	SUB	INA	INA	INA				2 0 3 8
Gillett, Alex Glover-Wright, Tay	-	-	-	-	-	PS	PS	PS	PS	PS PS	PS PS	PS PS	PS PS				$egin{pmatrix} 0 & 0 & 0 & 0 \\ 0 & 0 & 0 & 0 \\ \end{bmatrix}$
Goode, Brett	SUB	SUB	SUB	SUB	SUB	SUB	SUB	SUB	SUB	SUB	SUB	SUB	SUB				13 0 0 0
Goodson, Demetri	INA	INA	INA	INA	INA	INA	INA	SUB	INA	INA	SUB	INA	SUB				3 0 0 10
Guion, Letroy	NT	DT	NT	NT	NT	NT	NT	NT	NT	NT	NT	NT	NT				13 13 0 0
Harris, DuJuan Hawk, A.J.	SUB BLB	SUB MLB	SUB BLB	SUB BLB	SUB BLB	SUB BLB	SUB BLB	SUB BLB	SUB BLB	SUB BLB	SUB BLB	SUB SUB	SUB SUB				13 0 0 0 13 11 0 0
Hayward, Casey	SUB	SUB	SUB	SUB	SUB	SUB	SUB	3CB	SUB	SUB	SUB	SUB	SUB				13 1 0 0
Hill, Michael	PS	PS	PS	PS	PS	PS	PS	PS	-	-	-	-	-				0 0 0 0
House, Davon	SUB	SUB	SUB	3CB	SUB	3CB	RCB	RCB	SUB	SUB	SUB	SUB	SUB				13 4 0 0
Hubbard, Adrian	PS	PS	PS	PS	PS	PS	PS SUB	PS	PS 3CB	PS	PS SUB	PS	PS 3CB				0 0 0 0 13 11 0 0
Hyde, Micah Janis, Jeff	FS INA	FS INA	FS INA	FS SUB	FS SUB	FS SUB	INA	FS INA	INA	3CB INA	INA	3CB INA	INA				13 11 0 0 3 0 0 10
Johnson, Rishaw	-	-	-	-	-	-	-	-	-	-	PS	-	-				0 0 0 0
Jones, Brad	MLB	INA	INA	INA	SUB	SUB	SUB	SUB	SUB	SUB	SUB	SUB	SUB				10 1 0 3
Jones, Datone	LDE	SUB	LDE	SUB	SUB	INA	INA	INA	SUB	SUB	SUB	SUB	SUB				10 2 0 3 0 0 0 0
Kruger, Joe Kuhn, John	SUB	SUB	SUB	SUB	SUB	PS SUB	PS SUB	PS SUB	SUB	SUB	FB	SUB	FB				0 0 0 0 13 2 0 0
Lacy, Eddie	RB	RB	RB	RB	RB	RB	RB	RB	RB	RB	RB	RB	RB				13 13 0 0
Lang, T.J.	RG	RG	RG	RG	RG	RG	RG	RG	RG	RG	RG	RG	RG				13 13 0 0
Lattimore, Jamari	SUB	LOLB	MLB	MLB	MLB	MLB	SUB	SUB	INA	SUB	SUB	SUB	INA				11 5 0 2
Linsley, Corey Masthay, Tim	C SUB	C SUB	C SUB	C SUB	C SUB	C SUB	C SUB	C SUB	C SUB	C SUB	C SUB	C SUB	SUB				13 13 0 0 13 0 0 0
Matthews, Clay	LOLB	ROLB	LOLB	ROLB	LOLB	ROLB	LOLB	ROLB	MLB	MLB	MLB	MLB	MLB				13 13 0 0
McCray, Jordan	-	-	-	-	-	PS	-	-	PS	-	-	-	-				0 0 0 0
Meredith, Jamon	- CLID	- CLID	-	-	- ID	- ID	- ID	- ID	INA	- ID	- ID	-	- ID				$ \begin{array}{cccccccccccccccccccccccccccccccccccc$
Mulumba, Andy Neal, Mike	SUB SUB	SUB RDE	IR SUB	IR SUB	IR SUB	IR SUB	IR SUB	IR SUB	IR SUB	IR SUB	IR LOLB	IR SUB	IR SUB				2 0 0 0 13 2 0 0
Nelson, Jordy	WR	WR	WR	WR	WR	WR	WR	WR	WR	WR	WR	WR	WR				13 13 0 0
Palmer, Nate	IR	IR	IR	IR	IR	IR	IR	IR	IR	IR	IR	IR	IR				0 0 0 0
Pennel, Mike Peppers, Julius	INA	DNP	INA	SUB	SUB	SUB	SUB	SUB	SUB	SUB	SUB	SUB	SUB				10 0 1 2 13 13 0 0
Perillo, Justin	ROLB PS	LDE PS	ROLB PS	LOLB PS	ROLB PS	LOLB PS	ROLB PS	LOLB PS	LOLB PS	LOLB SUB	ROLB SUB	LOLB INA	INA				13 13 0 0 2 0 0 2
Perry, Nick	SUB	SUB	SUB	SUB	SUB	SUB	SUB	SUB	ROLB	ROLB	INA	SUB	ROLB				12 3 0 1
Quarless, Andrew	SUB	SUB	SUB	2TE	TE	TE	TE	TE	TE	TE	SUB	TE	SUB				13 8 0 0
Raji, B.J.	IR -	IR -	IR -	IR -	IR -	IR	IR -	IR -	IR PS	IR	IR	IR PS	IR PS				$egin{pmatrix} 0 & 0 & 0 & 0 \\ 0 & 0 & 0 & 0 \\ \end{matrix}$
Rajion, Neal Renfrow, Justin	-	-	-	-	_	-	-	-	-	PS -	PS -	PS	PS				0 0 0 0
Richardson, Sean	SUB	SUB	SUB	SUB	SUB	SUB	SUB	SUB	SUB	SUB	SUB	SUB	SUB				13 0 0 0
Robinson, Luther	PS	PS	PS	PS	SUB	SUB	SUB	SUB	INA	INA	DNP	INA	IR				4 0 1 3
Rodgers, Aaron	QB	QB	QB	QB	QB	QB	QB	QB	QB	QB	QB	QB	QB				13 13 0 0
Rodgers, Richard Rolle, Jumal	TE PS	TE PS	TE PS	TE PS	SUB PS	SUB PS	SUB PS	SUB PS	2TE PS	SUB PS	SUB PS	SUB PS	SUB PS				13 5 0 0 0 0 0 0
Sherrod, Derek	SUB	RT	SUB	SUB	SUB	SUB	SUB	SUB	-	-	-	-	-				8 1 0 0
Shields, Sam	RCB	RCB	RCB	RCB	RCB	RCB	INA	INA	RCB	RCB	RCB	RCB	RCB				11 11 0 2
Sitton, Josh	LG	LG	LG	LG	LG	LG	LG	LG	LG	LG	LG	LG	LG				13 13 0 0
Starks, James Taylor, Lane	SUB SUB	SUB SUB	SUB SUB	SUB SUB	SUB SUB	SUB SUB	SUB SUB	SUB SUB	SUB SUB	SUB SUB	SUB SUB	SUB SUB	SUB SUB				13 0 0 0 13 0 0 0
Taylor, Ryan	SUB	SUB	SUB	SUB	SUB	-	-	-	- 300	-	-	-	-				5 0 0 0
Thomas, Joe	-	-	-	-	-	-	-	-	PS	PS	PS	PS	PS				0 0 0 0
Thornton, Khyri	IR	IR	IR	IR	IR	IR	IR	IR	IR	IR	IR	IR	IR				0 0 0 0
Tolzien, Scott	INA IR-DFR	INA IR-DER	INA IR-DER	INA IR-DFR	INA IR-DFR	INA IR-DFR	INA IR-DER	INA IR-DER	INA SUB	INA SUB	INA SUB	INA SUB	INA SUB				0 0 0 13 5 0 0 0
Tretter, JC Vujnovich, Jeremy	PS	IR-DFR PS	IR-DFR PS	PS	PS	PS	IR-DFR PS	IR-DFR PS	PS	PS	PS	PS	PS				0 0 0 0
Walker, Josh	-	-	-	PS	PS	PS	PS	PS	PS	PS	PS	PS	PS				0 0 0 0
White, Myles	PS	PS	PS	PS	PS	PS	PS	PS	PS	PS	PS	PS	PS				0 0 0 0
Williams, Tramon	LCB	LCB	LCB	LCB	LCB	LCB	LCB	LCB	LCB	LCB	LCB	LCB	LCB				13 13 0 0

STARTERS IN BOLD AT POSITION; DNP — Did not play; INA — Inactive; IR — Injured reserve; IR-DFR — Injured Reserve/Designated for return; PS — Practice squad; SUB — Substitute; 3WR — Started as third wide receiver; 2TE — Started as second tight end; 3CB — Started as third cornerback.

SEASON-HIGHS/W-L BREAKDOWN

INDIVIDUAL

Longest Scoring Run — 14, A.Rodgers, Oct. 26 at New Orleans Longest Non-Scoring Run — 41, J.Starks, Dec. 8 vs. Atlanta

Longest Scoring Pass — 80, A.Rodgers to J.Nelson, Sept. 14 vs. N.Y. Jets Longest Non-Scoring Pass — 67, A.Rodgers to E.Lacy, Oct. 26 at New Orleans

Longest Kickoff Return — 41, D.Harris, Sept. 14 vs. N.Y. Jets Longest Punt Return — 75, M.Hyde, Nov. 16 vs. Philadelphia Longest Interception Return — 82, C.Hayward, Nov. 9 vs. Chicago Longest Fumble Return — 49, C.Hayward, Nov. 16 vs. Philadelphia

Longest Punt — 58, twice, most recently T.Masthay, Oct. 19 vs. Carolina

Longest Field Goal — 55, M.Crosby, Sept. 14 vs. N.Y. Jets Most Field Goals Attempted — 5, M.Crosby, Nov. 30 vs. New England Most Field Goals Made — 4, M.Crosby, Nov. 30 vs. New England

Most Touchdowns — 2, seven times, most recently E.Lacy and J.Nelson, Dec. 8 vs. Atlanta Most Rushing Attempts — 25, E.Lacy, Nov. 23 at Minnesota Most Rushing Yards — 125, E.Lacy, Nov. 23 at Minnesota

Most Passing Attempts — 42, twice, most recently A.Rodgers, Oct. 12 at Miami Most Completions — 28, A.Rodgers, Oct. 26 at New Orleans Most Passing Yards — 418, A.Rodgers, Oct. 26 at New Orleans Most Touchdown Passes — 6, A.Rodgers, Nov. 9 vs. Chicago

Most Receptions — 10, twice, most recently R.Cobb, Nov.16 vs. Philadelphia Most Receiving Yards — 209, J.Nelson, Sept. 14 vs. N.Y. Jets

Most Total Yards from Scrimmage — 209, J.Nelson, Sept. 14 vs. N.Y. Jets

Most Defensive Interceptions — 1, 16 times, most recently M.Burnett, Dec. 8 vs. Atlanta Most Tackles — 15, A.Hawk, Sept. 28 at Chicago Most Solo Tackles — 12, A.Hawk and M.Burnett, Sept. 28 at Chicago Most Sacks — 2, N.Perry, Oct. 2 vs Minnesota Most Passes Defensed — 4, S.Shields, Sept. 28 at Chicago

<u>TEAM</u>

Offensive Most...

First Downs — 28, Dec. 8 vs. Atlanta Rushing Attempts — 34, Oct. 12 at Miami

Rushing Yards — 179, Dec. 8 vs. Atlanta
Pass Attempts — 42, twice, most recently Oct. 12 at Miami

Completions — 29, Oct. 26 at New Orleans
TDs Thrown — 6, Nov. 9 vs. Chicago
Ints. Thrown — 2, Oct. 26 at New Orleans
Net Passing Yards — 402, Oct. 26 at New Orleans
Offensive Plays — 79, Oct. 12 at Miami
Total Offense — 502, Dec. 8 vs. Atlanta
Time of Possession — 37:12, Oct. 12 at Miami

Turnovers — 3, Oct. 26 at New Orleans Fumbles — 3, Sept. 14 vs. N.Y. Jets

Fumbles Lost — 1, four times, most recently Nov. 9 vs. Chicago

Longest Scoring Drives

Plays — 13, five times, most recently Dec. 8 vs. Atlanta

Yards — 97, Sept. 14 vs. N.Y. Jets Time — 8:04, Oct. 12 at Miami

Shortest Scoring Drives

Plays - 1, Sept. 14 vs. N.Y. Jets

Yards — 6, twice, most recently Dec. 8 vs. Atlanta

Time — 0:13, Sept. 14 vs. N.Y. Jets

Defensive Fewest...

First Downs Allowed — 19, twice, most recently Oct. 12 at Miami Rushing Att. Allowed — 18, Nov. 30 vs. New England Rushing Yards Allowed — 55, Nov. 9 vs. Chicago Pass Att. Allowed — 28, Sept. 4 at Seattle Pass Comp. Allowed — 16, Sept. 14 vs. N.Y. Jets Net Passing Yards Allowed — 166, Sept. 14 vs. N.Y. Jets Total Plays Allowed — 54, Nov. 30 vs. New England Total Yards Allowed — 299, Oct. 2 vs. Minnesota

Defensive Most...

Takeaways — 4, Nov. 16 vs. Philadelphia Interceptions — 2, six times, most recently Nov. 16 vs. Philadelphia Fumbles Forced — 1, seven times, most recently Nov. 9 vs. Chicago Fumbles Recovered — 2, Nov. 16 vs. Philadelphia Passes Defensed — 10, twice, most recently Oct. 2 vs. Minnesota Sacks — 6, Oct. 2 vs. Minnesota

2014	regular se			3 regular se			2 regular se			resent	
<u>Home</u>	Road	Overall	<u>Home</u>	Road	<u>Overall</u>	: Hom			<u>Home</u>	Road	<u>Overall</u>
Overall	3-3	10-3	4-3-1	4-4	8-7-1	: 7-		11-5	:140-42-1		232-133-1
On Grass	2-0	9-0	4-3-1	1-1	5-4-1	: 7-			:140-42-1	51-33	185-75-1
On Artificial Surfaces	1-3	1-3	0-0	3-3	3-3	: 0-			: 0-0	41-57	41-57
In Open-Air Stadiums	3-1	10-1	4-3-1	2-3	6-6-1	: 7-	1 1-2		:140-42-1	57-57	191-97-1
In Indoor Stadiums0-0	0-2	0-2	0-0	2-1	2-1	: 0-			: 0-0	34-34	34-34
vs. Division Opponents2-0	2-1	4-1	1-1-1	2-1	3-2-1	3-	0 2-1	5-1	62-14-1	43-36	105-50-1
vs. NFC	2-3	7-3	3-2-1	3-3	6-5-1	5-	1 3-3	8-4	108-28-1	70-67	177-95-1
vs. AFC	1-0	3-0	1-1	1-1	2-2	: 2-	0 1-1	3-1	32-14	22-23	54-37
When scoring first	2-1	8-1	4-2-1	1-0	5-2-1	: 5-	0 1-1	6-1	98-17-1	55-34	153-51-1
When Opponent scored first1-0	1-2	2-2	0-1	3-4	3-5	: 2-	1 3-3	5-4	41-25	37-56	78-81
In overtime	0-0	0-0	0-0-1	0-0	0-0-1	: 0-	0 0-0	0-0	5-3-1	1-5	6-8-1
When leading after first quarter	2-1	7-1	4-1-1	1-0	5-1-1	: 4-	0 2-1	6-1	: 83-12-1	49-22	132-34-1
When leading at halftime	3-0	9-0	3-1	3-1	6-2	5-	0 3-1	8-1	: 109-9	73-26	182-35
When leading after third quarter7-0	3-0	10-0	3-0	2-1	5-1	: 5-	0 3-1	8-1	: 116-5	83-22	199-27
When trailing after first quarter	0-0	1-0	0-1	2-2	2-3	: 1-	1 1-2	2-3	26-22	17-41	43-63
When trailing at halftime1-0	0-1	1-1	1-2-1	1-2	2-4-1	: 2-	1 1-3	3-4	: 22-28-1	16-55	38-83-1
When trailing after third quarter	0-3	0-3	1-3-1	2-2	3-5-1	: 1-	1 1-3	2-4	: 15-34-1	6-67	21-101-1
When tied at halftime	0-1	0-1	0-0	0-1	0-1	: 0-	0 0-0	0-0	9-5	3-8	12-13
On Thursday	0-1	1-1	0-0	0-1	0-1	1-	0 0-0	1-0	4-0	4-7	8-7
On Friday	0-0	0-0	0-0	0-0	0-0	: 0-	0 0-0	0-0	: 0-0	1-0	1-0
On Saturday	0-0	0-0	0-0	0-0	0-0	: 0-	0 0-0	0-0	: 1-0	2-0	3-0
On Sunday/Early Games	3-1	4-1	3-1-1	1-1	4-2-1	4-	0 3-1	7-1	: : 89-24-1	43-44	132-68-1
On Sunday/Late Afternoon Games	0-0	3-0	1-1	2-2	3-3	1-	1 0-1	1-2	24-11	20-20	44-30
On Sunday/Night Games	0-1	1-1	0-0	1-0	1-0	: 1-	0 1-1	2-1	: 12-2	10-4	22-6
On Monday	0-0	1-0	0-1	0-0	0-1	: 0-	0 0-1	0-1	: 11-6	11-15	22-21
When Packers had 100-yard rusher	1-0	2-0	1-1-1	2-1	3-2-1	: 0-	0 0-0	0-0	35-9-1	28-9	63-18-1
When Packers had 100-yard receiver6-0	2-1	8-1	3-1	3-2	6-3	2-	0 3-1	5-1	67-15	40-32	107-47
When Packers had 300-yard passer5-0	1-1	6-1	1-0	2-2	3-2	: 2-	1 2-1	4-2	35-12	30-19	65-31
When Opponent had 100-yard rusher	1-2	1-2	1-3-1	2-1	3-3-1	: 1-	1 0-1	1-2	123-20-1	19-27	42-47-1
When Opponent had 100-yard receiver	1-0	5-0	1-3	1-3	2-6	: 3-		4-1	44-16	26-32	70-48
When Opponent had 300-yard passer	0-1	2-1	1-0	2-2	3-2	3-		3-1	22-7	15-18	37-25
						:			: ·		

TRANSACTIONS BY DATE

3/13	Re-signed LB/DE Mike Neal and TE	7/23	Signed LB Korey Jones; Waived LB	9/1	Signed S Chris Banjo, WR Kevin	11/3	Activated C/G JC Tretter from
	Andrew Quarless		Shaun Lewis		Dorsey, C Garth Gerhart, WR		injured reserve-designated for
3/14	Re-signed DT B.J. Raji	7/26	Signed WR Jordy Nelson to contract		Alex Gillett, RB Michael Hill, LB		return; Signed RB Rajion Neal
3/15	Signed LB Julius Peppers		extension		Adrian Hubbard, TE Justin Perillo,		and LB Joe Thomas to practice
3/17	Signed DT Letroy Guion	7/30	Claimed WR Gerrard Sheppard off		DE Luther Robinson, T Jeremy		sgaud; Released T Derek Sherrod;
3/19	Re-signed RB James Starks		waivers from Baltimore Ravens		Vujnovich and WR Myles White to		Released TE Ike Ariguzo and DE
4/3	Re-signed FB John Kuhn	8/13	Traded DE Jerel Worthy to New		practice squad		Joe Kruger from practice squad
4/11	Waived WR Sederrik Cunningham		England Patriots	9/2	Signed CB Jumal Rolle to practice	11/5	Signed G Jordan McCray to practice
4/22	Re-signed QB Matt Flynn	8/20	Placed TE Colt Lyerla (knee) on	0,2	squad; Released WR Alex Gillett		squad; Released RB Michael Hill
4/28	Waived RB Orwin Smith	0/20	injured reserve		from practice squad		from practice squad
4/30	Re-signed LB Jamari Lattimore	8/25	Waived S Charles Clay, CB Antonio	9/3	Signed C Garth Gerhart to active ros-	11/8	Signed T Jamon Meredith; Placed
5/12	Signed LB Jake Doughty, LB Jayrone	0/20	Dennard, WR Chris Harper,	0,0	ter; Signed C Josh Allen to practice		WR Kevin Dorsey (foot) on injured
0, 12	Elliott, DT Carlos Gray, LB Adrian		LB Korey Jones, FB Ina Liaina,		squad; Placed C/G JC Tretter on		reserve
	Hubbard, G Jordan McCray, RB		QB Chase Rettig, WR Gerrard		injured reserve (knee) - designated	11/11	Signed WR Alex Gillett to practice
	Rajion Neal, DT Mike Pennel, TE		Sheppard		for return		squad; Released G Jordan McCray
	Justin Perillo, RB LaDarius Perkins,	8/26	Placed WR Jared Abbrederis (knee),	9/19	Placed LB Andy Mulumba (knee) on		from practice squad
	QB Chase Rettig, LB Joe Thomas	0/20	T/G Don Barclay (knee), DT B.J.	0, 10	injured reserve	11/15	Signed TE Justin Perillo to active
	and CB Ryan White; Waived LB		Raji (biceps), RB Rajion Neal	9/23	Signed Josh Walker to practice		roster; Released T Jamon Meredith
	Chase Thomas		(knee), LB Joe Thomas (knee) and	0/20	squad; Released Josh Allen from	11/19	Signed G Rishaw Johnson to prac-
5/13	Signed T John Fullington		G Andrew Tiller (calf) on injured		practice quad		tice squad
5/14	Signed WR Jeff Janis; Waived CB		reserve	10/2	Signed DT Luther Robinson to active	11/25	Signed T Justin Renfrow to practice
0,	James Nixon	8/30	Waived S Chris Banjo, WR Kevin	. 0, 2	roster		squad; Released G Rishaw Johnson
5/15	Signed WR Jared Abbrederis and C	0,00	Dorsey, LB Jake Doughty, T John	10/6	Signed WR Kevin Dorsey to active		from practice squad
0,10	Corey Linsley		Fullington, C Garth Gerhart, WR	10/0	roster; Signed CB Tay Glover-	12/8	Signed DT Bruce Gaston from
5/16	Signed LB Carl Bradford, CB Demetri		Alex Gillett, DT Carlos Gray, RB		Wright to practice squad; Released	, 0	Arizona Cardinals' practice squad;
0, 10	Goodson and S Tanner Miller		Michael Hill, LB Adrian Hubbard, G		TE Ryan Taylor		Placed DT Luther Robinson (calf)
5/19	Signed S Charles Clay, TE Colt		Jordan McCray, S Tanner Miller, TE	10/7	Signed DE Joe Kruger to practice		on injured reserve
0, 10	Lyerla, DE Luther Robinson and		Justin Perillo, RB LaDarius Perkins,		squad.		,
	DT Khyri Thornton: Waived TE		DE Luther Robinson. CB Jumal	10/8	Signed G Jordan McCray to practice		
	Raymond Webber		Rolle, T Jeremy Vujnovich, WR	10/0	squad		
5/28	Waived LB Victor Aiyewa		Myles White and CB Ryan White;	10/14	Signed TE Ike Ariguzo to practice		
5/30	Signed S Ha Ha Clinton-Dix		Placed T Aaron Adams (knee),	10/11	squad; Released G Jordan McCray		
6/10	Signed LB Shaun Lewis		LB Nate Palmer (knee), TE Jake		from practice squad		
6/12	Signed WR Davante Adams and TE		Stoneburner (ankle) and DT Khyri		pradado oquad		
-7.1	Richard Rodgers		Thornton (hamstring) on injured				
6/20	Waived RB Johnathan Franklin		reserve				
0, 20							

TRANSACTIONS BY PLAYER

```
Abbrederis, Jared - WR
                                                                                                                                              Gillett. Alex - WR
                                                                                                                                                                                                                                                                                         Miller, Tanner - S
                                                                                                                                                                                                                                                                                                                                                                                                                                    Starks, James - RB
         5/15/14 Signed
8/26/14 Placed on injured reserve (knee)
                                                                                                                                                     8/30/14
9/1/14
                                                                                                                                                                                Waived
Signed to practice squad
                                                                                                                                                                                                                                                                                                  5/16/14 Signed
8/30/14 Waived
                                                                                                                                                                                                                                                                                                                                                                                                                                    3/19/14 Re-signed
Stoneburner, Jake - TE
Adams, Aaron - T

8/30/14 Placed on injured reserve (knee)

Adams, Davante - WR

6/12/14 Signed

Aiyewa, Victor - LB
                                                                                                                                                         9/2/14
                                                                                                                                                                                Released from practice squad
Signed to practice squad
                                                                                                                                                                                                                                                                                         Mulumba, Andy - LB
9/19/14 Placed on injured reserve (knee)
                                                                                                                                                                                                                                                                                                                                                                                                                                             8/30/14
                                                                                                                                                                                                                                                                                                                                                                                                                                                                       Placed on injured reserve (ankle)
                                                                                                                                                                                                                                                                                                                                                                                                                                     Taylor, Ryan
                                                                                                                                                                                                                                                                                        Neal, Mike - LB/DE
3/13/14 Re-sign
                                                                                                                                             Glover-Wright, Tay - CB
10/6/14 Signed to practice squad
Goodson, Demetri - CB
                                                                                                                                                                                                                                                                                                                                                                                                                                    10/6/14 Waived
Thomas, Chase - LB
5/12/14 Waived
                                                                                                                                                                                                                                                                                                                                                                                                                                                                      Waived
                                                                                                                                                                                                                                                                                         3/13/14 Re-signed
Neal, Rajion - RB
                                                                                                                                                                                                                                                                                                                            Signed
Placed on injured reserve (knee)
                                                                                                                                                                                                                                                                                                                                                                                                                                     Thomas, Joe - LB
         5/28/14 Waived
                                                                                                                                                     5/16/14
                                                                                                                                                                                Signed
                                                                                                                                                                                                                                                                                                  5/12/14
                                                                                                                                             Gray, Carlos - DT
5/12/14 Sig
8/30/14 Wa
                                                                                                                                                                                                                                                                                                                                                                                                                                              5/12/14
8/26/14
11/3/14
                                                                                                                                                                                                                                                                                                                                                                                                                                                                         Signed
Placed on injured reserve (knee)
 Allen, Josh - C
                                                                                                                                                                                                                                                                                                  8/26/14
                                    Signed to practice squad
Waived
                                                                                                                                                                                                                                                                                       8/20/14 Flaced on injured reserve (knee)
11/3/14 Signed to practice squad
Nelson, Jordy - WR
7/26/14 Signed contact extension
Nixon, James - CB
5/14/14 Waived
Palmer, Nate - LB
8/30/14 Placed on injured reserve (knee)
Pennel, Mike - DT
5/12/14 Signed
                                                                                                                                                                               Signed
Waived
         9/3/14 9/23/14
                                                                                                                                                                                                                                                                                                                                                                                                                                    8/26/14 Placed on injured reserve (knee)
11/3/14 Signed to practice squad

Thornton, Khyri - DT
5/19/14 Signed
8/30/14 Placed on injured reserve (hamstring)

Tiller, Andrew - G
8/26/14 Placed on injured reserve (calf)
                                                                                                                                             Guion, Letroy - DT
3/17/14 Signed
 Ariguzo, Ike - TE
10/14/14 Sid
                                    Signed to practice squad
11/3/14 Waived

Banjo, Chris - S

8/30/14 Waived
                                                                                                                                             Harper, Chris - WR
8/25/14 Waived
Hill, Michael - RB
8/30/14 Waived
9/1/14 Signed to practice squad
Barclay, Don - T/G
8/26/14 Placed on injured reserve (knee)
5/16/14 Signed
Clay, Charles - S
5/19/14 Signed
8/25/14 Waived
                                                                                                                                                      8/30/14
                                                                                                                                                                                 Waived
                                                                                                                                                                                                                                                                                                                                                                                                                                     Tretter, JC - C/G
                                                                                                                                                                                Signed to practice squad
Released from practice squad
                                                                                                                                                                                                                                                                                                                                                                                                                                                 9/3/14 Placed on injured reserve (knee) -
                                                                                                                                                        9/1/14
                                                                                                                                                                                                                                                                                                 5/12/14
                                                                                                                                                                                                                                                                                                                            Signed
                                                                                                                                                                                                                                                                                        Peppers, Julius - LB
3/15/14 Signed
Perillo, Justin - TE
5/12/14 Signed
8/30/14 Waived
                                                                                                                                                       11/5/14
                                                                                                                                                                                                                                                                                                                                                                                                                                                                         designated for return
Activated from injured reserve (knee)-
                                                                                                                                             Hubbard, Adrian - LB
5/12/14 Signed
8/30/14 Waived
                                                                                                                                                                                                                                                                                                                                                                                                                                              11/3/14
                                                                                                                                                                                                                                                                                                                                                                                                                                    designated for return 
Vujnovich, Jeremy - T
                                                                                                                                                                                                                                                                                                                            Signed
Waived
                                                                                                                                                                                                                                                                                                                                                                                                                                     8/30/14 Waived
9/1/14 Signed to practice squad
Walker, Josh - G
9/23/14 Signed to practice squad
                                                                                                                                                        9/1/14
                                                                                                                                                                                 Signed to practice squad
                                                                                                                                                                                                                                                                                         | 0/30/14 | Waived to practice squad | 11/15/14 | Signed to active roster | Perkins, LaDarius - RB | 5/12/14 | Signed | 8/30/14 | Waived | Waived | Signed |
                                                                                                                                              Janis, Jeff - WR
 Clinton-Dix, Ha Ha - S
                                                                                                                                            5/14/14 Signed
Johnson, Rishaw - G
                                                                                                                                                                                                                                                                                                                                                                                                                                    9/23/14 Signed to practice squad
Webber, Raymond - TE
5/19/14 Waived
         5/30/14
                                     Signed
Cunningham, Sederrik
4/11/14 Waived
                                                                                                                                                   11/19/14
11/25/14
                                                                                                                                                                                Signed to practice squad
Waived
                                                                                                                                                                                                                                                                                        Quarless, Andrew - TE
3/13/14 Re-signed
Raji, B.J. - DT
3/14/14 Re-signed
8/26/14 Placed on
 Dennard, Antonio - CB
                                                                                                                                              Jones, Korey - LB
                                                                                                                                                                                                                                                                                                                                                                                                                                     White, Myles - WR

        Dennard, Antonio - ъв

        8/25/14
        Waived

        Dorsey, Kevin - WR

        8/30/14
        Waived

        9/1/14
        Signed to practice squad

        10/10/14
        Signed to practice squad

                                                                                                                                                                                                                                                                                                                                                                                                                                            8/30/14
9/1/14
                                                                                                                                                     7/23/14
8/25/14
                                                                                                                                                                                Signed
Waived
                                                                                                                                                                                                                                                                                                                                                                                                                                                                         Waived
                                                                                                                                                                                                                                                                                                                                                                                                                                                                          Signed to practice squad
                                                                                                                                                                                                                                                                                                                            Re-signed
Placed on injured reserve (biceps)
                                                                                                                                             Kruger, Joe - DE
10/7/14 Sig
11/3/14 Wa
                                                                                                                                                                                                                                                                                                                                                                                                                                    White, Ryan - CB
5/12/14 Signed
8/30/14 Waived
                                                                                                                                                                               Signed to practice squad Waived
3/1/14 Signed to pactive squad 
10/6/14 Signed to active roster 
11/8/14 Placed on injured reserve 
Doughty, Jake _ LB 
5/12/14 Signed 
8/30/14 Waived
                                                                                                                                                                                                                                                                                         Renfrow, Justin - T
11/25/14 Signed to practice squad
Rettig, Chase - QB
                                                                                                                                              Kuhn, John - FB
4/3/14 Re-signed
                                                                                                                                                                                                                                                                                                                                                                                                                                    Worthy, Jerel - DE
8/13/14 Traded to New England Patriots
                                                                                                                                            Lattimore, Jamari - LB
4/30/14 Re-signed
Lewis, Shaun - LB
                                                                                                                                                                                                                                                                                                 5/12/14 Signed
8/25/14 Waived
 Elliott, Jayrone - LB
                                                                                                                                                                                                                                                                                         Robinson, Luther - DT
5/12/14 Signed

Flynn, Matt - QB

4/22/14 Re-sign
                                                                                                                                                     6/10/14
7/23/14
                                                                                                                                                                                                                                                                                                 5/19/14
8/30/14
                                                                                                                                                                                Signed
Waived
                                                                                                                                                                                                                                                                                                                            Signed
Waived
                                                                                                                                            Liaina, Ina - RB
8/25/14 Waived
                                   Re-signed
                                                                                                                                                                                                                                                                                                                            Signed to practice squad 
Signed to active roster
                                                                                                                                                                                                                                                                                                    9/1/14
 Franklin, Johnathan - RB
                                                                                                                                            Linsley, Corey - C
5/15/14 Signed
Lyerla, Colt - TE
                                                                                                                                                                                                                                                                                                                            Placed on injured reserve (calf)
         6/20/14
                                   Waived
                                                                                                                                                                                                                                                                                                   12/8/14
Fullington, John - T
5/13/14 Signed
8/30/14 Waived
                                                                                                                                                                                                                                                                                        Rodgers, Richard - TE
6/12/14 Signed
Rolle, Jumal - CB
                                                                                                                                                     5/19/14
8/20/14
                                                                                                                                                                                 Signed
Gaston, Bruce - DT
12/8/14 Signed from Arizona Cardinals' practice
                                                                                                                                                                                                                                                                                                 8/30/14
9/2/14
                                                                                                                                                                                Placed on injured reserve (knee)
                                                                                                                                            McCray, Jordan - G
5/12/14 Signed
8/30/14 Waive
                                                                                                                                                                                                                                                                                                                            Signed to practice squad
                                                                                                                                                                                Signed
Waived
                                                                                                                                                                                                                                                                                         Sheppard, Gerrard - WR
7/30/14 Claimed off waivers from the Baltimore
 squad
Gerhart, Garth - C
                                                                                                                                                                                Signed to practice squad
Released from practice squad
                                    Waived
                                                                                                                                                                                                                                                                                                                            Ravens
         8/30/14
                                                                                                                                                      10/8/14
            9/1/14
                                   Signed to practice squad
Signed to active roster
                                                                                                                                            11/11/14 Signed to practice squad
11/11/14 Released from practice squad
Meredith, Jamon - T
11/8/14 Signed
                                                                                                                                                   10/14/14
                                                                                                                                                                                                                                                                                                  8/25/14
                                                                                                                                                                                                                                                                                        8/25/14 Walved
Sherrod, Derek
11/3/14 Walved
Smith, Orwin - RB
4/28/14 Walved
```

11/8/14 Signed 11/15/14 Released

9/3/14

THE LAST TIME

Regular-Season Games Only

RUSHING

200 Yards Rushing, Individual

BY PACKERS — Ahman Green, Dec. 28, 2003, vs. Denver (218 yards) BY OPPONENT — Adrian Peterson, Dec. 2, 2012, vs. Minnesota (210 yards)

100 Yards Rushing, Individual
BY PACKERS — Eddie Lacy, Nov. 23, 2014, at Minnesota (125 yards)
BY OPPONENT — Mark Ingram, Oct. 26, 2014, at New Orleans (172 yards)

100 Yards Rushing, Individual, One Half
BY PACKERS — Eddie Lacy, Dec. 15, 2013, at Dallas (110 yards in second half)
BY OPPONENT — LeSean McCoy, Nov. 10, 2013, vs. Philadelphia (114 yards in second half)

100 Yards Rushing and Receiving, Individual
BY PACKERS — Never
BY OPPONENT — Darrin Nelson, Nov. 13, 1983, at Minnesota (119 yards rushing, 137 receiving)

Two 100-Yard Rushers
BY PACKERS — Ryan Grant (106 yards) and DeShawn Wynn (106 yards), Dec. 28, 2008, vs. Detroit

BY OPPONENT — Tony Dorsett (149 yards) and Robert Newhouse (101 yards), Nov. 12, 1978, vs. Dallas at Milw.

Two 100-Yard Rushers and Two 100-Yard Receivers

BY PACKERS — Ryan Grant (106 yards) and DeShawn Wynn (106), Dec. 28, 2008, vs. Detroit, Donald Driver (111 yards) and Greg Jennings (101 yards), Dec. 28, 2008, vs. Detroit*

BY OPPONENT — Never

*First time in NFL history

Four Touchdowns Rushing, Individual
BY PACKERS — Dorsey Levens, Jan. 2, 2000, vs. Arizona (8, 1, 5, 1 yards)
BY OPPONENT — DeAngelo Williams, Nov. 30, 2008, vs. Carolina (1, 1, 1, 1 vards)

Three Touchdowns Rushing, Individual
BY PACKERS — Ahman Green, Oct. 20, 2002, vs. Washington (24, 2, 8 yards)
BY OPPONENT — DeAngelo Williams, Nov. 30, 2008, vs. Carolina (1, 1, 1, 1 yards)

Two Touchdowns Rushing, Individual
BY PACKERS — Eddie Lacy, Oct. 2, 2014, vs. Minnesota (11, 10 yards)
BY OPPONENT — Marshawn Lynch, Sept. 4, 2014, at Seattle (9, 3 yards)

PASSING

400 Yards Passing, Individual
BY PACKERS — Aaron Rodgers, Oct. 26, 2014, at New Orleans (418 yards)
BY OPPONENT — Colin Kaepernick, Sept. 8, 2013, at San Francisco (412 yards)

300 Yards Passing, Individual
BY PACKERS — Aaron Rodgers, Dec. 8, 2014, vs. Atlanta (327 yards)
BY OPPONENT — Matt Ryan, Dec. 8, 2014, vs. Atlanta (375 yards)

Six Touchdown Passes, Individual

BY PACKERS — Aaron Rodgers, Nov. 9, 2014, vs. Chicago (1, 4, 73, 40, 56, 18

yards)
BY OPPONENT — Tommy Kramer, Sept. 28, 1986, at Minnesota (23, 13, 36, 2, 17, 7 yards)

Five Touchdown Passes, Individual

BY PACKERS — Aaron Rodgers, Nov. 9, 2014, vs. Chicago (1, 4, 73, 40, 56, 18

BY OPPONENT — Matthew Stafford, Jan. 1, 2012, vs. Detroit (8, 13, 2, 5, 12 vards)

Four Touchdown Passes, Individual

BY PACKERS — Aaron Rodgers, Nov. 9, 2014, vs. Chicago (1, 4, 73, 40, 56, 18 yards)

BY OPPONENT — Matt Ryan, Dec. 8, 2014, vs. Atlanta (5, 22, 1, 2 yards)

Three Touchdown Passes, Individual
BY PACKERS — Aaron Rodgers, Dec. 8, 2014, vs. Atlanta (1, 10, 60 yards)
BY OPPONENT — Matt Ryan, Dec. 8, 2014, vs. Atlanta (5, 22, 1, 2 yards)

Six Interceptions Thrown, Individual

BY PACKERS — Tom O'Malley, Sept. 17, 1950, vs. Detroit BY OPPONENT — Don Horn, Sept. 26, 1971, vs. Denver at Milw.

Five Interceptions Thrown, Individual
BY PACKERS — Brett Favre, Oct. 30, 2005, at Cincinnati
BY OPPONENT — Rich Gannon, Oct. 28, 1990, vs. Minnesota at Milw.

Four Interceptions Thrown, Individual
BY PACKERS — Brett Favre, Dec. 25, 2005, vs. Chicago
BY OPPONENT — Jay Cutler, Sept. 13, 2012, vs. Chicago

RECEIVING

10 or More Receptions, Individual
BY PACKERS — Randall Cobb, Nov. 16, 2014, vs. Philadelphia (10 receptions)
BY OPPONENT — Julio Jones, Dec. 8, 2014, vs. Atlanta (11 receptions)

200 Yards Receiving, IndividualBY PACKERS — Jordy Nelson, Sept. 14, 2014, vs. N.Y. Jets (209 yards)
BY OPPONENT — Julio Jones, Dec. 8, 2014, vs. Atlanta (259 yards)

100 Yards Receiving, Individual
BY PACKERS — Jordy Nelson, Dec. 8, 2014, vs. Atlanta (146 yards)
BY OPPONENT — Julio Jones, Dec. 8, 2014, vs. Atlanta (259 yards)

100 Yards Receiving, One Half, Individual

- Jordy Nelson, Nov. 16, 2014, vs. Philadelphia (109 yards in first half)

BY OPPONENT — Julio Jones, Dec. 8, 2014, vs. Atlanta (159 yards in second half)

Two 100-Yard Receivers
BY PACKERS — Randall Cobb (129 yards) and Jordy Nelson (109 yards), Nov. 16, 2014, vs. Philadelphia
BY OPPONENT — Calvin Johnson (244 yards) and Brandon Pettigrew (116

vards), Jan. 1, 2012, vs. Detroit

Four Touchdown Receptions, Individual
BY PACKERS — Sterling Sharpe, Nov. 24, 1994, at Dallas (1, 36, 30, 5 yards)
BY OPPONENT — Never

Three Touchdown Receptions, Individual
BY PACKERS — James Jones, Dec. 16, 2012, at Chicago (29, 8, 6 yards)
BY OPPONENT — Vincent Jackson, Nov. 6, 2011, at San Diego (23, 5, 29 yards)

Two Touchdown Receptions, Individual
BY PACKERS — Jordy Nelson, Dec. 8, 2014, vs. Atlanta (10, 60 yards)
BY OPPONENT — Brandon LaFell, Nov. 30, 2014, vs. New England (2, 15 yards)

INTERCEPTIONS

Four Interceptions, Individual
BY PACKERS — Willie Buchanon, Sept. 24, 1978, at San Diego
BY OPPONENT — Never

Three Interceptions, Individual
BY PACKERS — Tom Flynn, Oct. 28, 1984, vs. Detroit
BY OPPONENT — Vencie Glenn, Dec. 27, 1992, at Minnesota

Two Interceptions, Individual

BY PACKERS — Morgan Burnett, Dec. 2, 2012, vs. Minnesota BY OPPONENT — Jason David, Nov. 24, 2008, at New Orleans

Interception Returned for Touchdown
BY PACKERS — Julius Peppers, Nov. 16, 2014, vs. Philadelphia (52 yards)
BY OPPONENT — Cortez Allen, Dec. 22, 2013, vs. Pittsburgh (40 yards)

TOUCHDOWNS

Five Touchdowns, Individual
BY PACKERS — Paul Hornung, Dec. 12, 1965, at Baltimore (2-, 9-, 3-yard runs; 50-, 65-yard receptions) BY OPPONENT — Never

Four Touchdowns, Individual BY PACKERS — Dorsey Levens, Jan. 2, 2000, vs. Arizona (8-, 1-, 5-, 1-yard

BY OPPONENT — DeAngelo Williams, Nov. 30, 2008, vs. Carolina (1-, 1-, 1-, 1-yard runs)

Three Touchdowns, Individual
BY PACKERS — James Jones, Dec. 16, 2012, at Chicago (29-, 8-, 6-yard recep-

BY OPPONENT — Matt Forte, Dec. 29, 2013, at Chicago (4-yard reception; 5-, 1-yard runs)

THE LAST TIME

FIELD GOALS/PATs

Five Field Goals Made, Individual

BY PACKERS — Mason Crosby, Oct. 6, 2013, vs. Detroit (26, 52, 31, 42, 45

BY OPPONENT — Dan Bailey, Dec. 15, 2013, at Dallas (47, 23, 43, 50, 50 yards)

Four Field Goals Made, Individual BY PACKERS — Mason Crosby, Nov. 30, 2014, vs. New England (32, 35, 33, 28 yards) BY OPPONENT — Dan Bailey, Dec. 15, 2013, at Dallas (47, 23, 43, 50, 50 yards)

60-Yard Field Goal BY PACKERS — Never BY OPPONENT — David Akers, Sept. 9, 2012, vs. San Francisco (63 yards)

50-Yard Field GoalBY PACKERS — Mason Crosby, Dec. 8, 2014, vs. Atlanta (53 yards)
BY OPPONENT — Matt Bryant, Dec. 8, 2014, vs. Atlanta (50 yards)

Blocked Field-Goal Attempt

BY PACKERS — Brad Jones, Dec. 8, 2014, vs. Atlanta (53-yard Matt Bryant

BY OPPONENT — Willie Young, Sept. 28, 2014, at Chicago (38-yard Mason Crosby attempt)

Two-Point Conversion

BY PACKERS — Randall Cobb, Sept. 14, 2014, vs. N.Y. Jets (pass from Aaron Rodaers)

BY OPPONENT — Charles Johnson, Nov. 23, 2014, at Minnesota (pass from Teddy Bridgewater)

Point After Touchdown Missed

BY PACKERS — Mason Crosby, Dec. 8, 2014, vs. Atlanta (blocked, fifth attempt) BY OPPONENT — Mike Nugent, Sept. 22, 2013, at Cincinnati (blocked, fourth attempt)

BY PACKERS — Datone Jones, Sept. 22, 2013, at Cincinnati (Mike Nugent, fourth attempt)

BY OPPONENT — Ra'Shede Hageman, Dec. 8, 2014, vs. Atlanta (Mason Crosby, fifth attempt)

PUNTING

70-Yard Punt

BY PACKERS — Tim Masthay, Dec. 18, 2011, at Kansas City (71 yards) BY OPPONENT — Jon Ryan, Sept. 24, 2012, at Seattle (73 yards)

<u>60-Yard Punt</u>
BY PACKERS — Tim Masthay, Dec. 8, 2013, vs. Atlanta (62 yards)
BY OPPONENT — Brad Nortman, Oct. 19, 2014, vs. Carolina (67 yards)

BY PACKERS — Jamari Lattimore, Nov. 4, 2013, vs. Chicago (Adam Podlesh,

BY OPPONENT — Bryan Braman, Nov. 16, 2014, vs. Philadelphia (Tim Masthay, punter)

10 Punts, Individual
BY PACKERS — Jon Ryan, Nov. 19, 2006, vs. New England (10 punts; 459 yards)
BY OPPONENT — Chris Kluwe, Dec. 21, 2006, vs. Minnesota (10 punts; 434 yards)

No Punts
BY PACKERS — Oct. 26, 2014, at New Orleans
BY OPPONENT — Oct. 26, 2014, at New Orleans

OTHER SPECIAL TEAMS

Kickoff Returned for Touchdown

BY PACKERS — Randall Cobb, Sept. 8, 2011, vs. New Orleans (108 yards) BY OPPONENT — Chris Williams, Nov. 9, 2014, vs. Chicago (101 yards)

Punt Returned for Touchdown
BY PACKERS — Micah Hyde, Nov. 16, 2014, vs. Philadelphia (75 yards)
BY OPPONENT — Darren Sproles, Sept. 8, 2011, vs. New Orleans (72 yards)

Blocked (Opponent) Field Goal Returned for Touchdown
BY PACKERS — Willie Buchanon, Dec. 17, 1972, at New Orleans (57 yards)
BY OPPONENT — Shawn Springs, Nov. 1, 1999, vs. Seattle (61 yards)

Blocked Punt Returned for Touchdown

BY PACKERS — Dezman Moses, Oct. 28, 2012, vs. Jacksonville (0 yards; Bryan Anger, punter)

BY OPPONENT -DeVier Posey, Oct. 14, 2012, at Houston (0 yards; Tim Masthay, punter)

Recovered Own Onside Kick Attempt

Y PACKERS — Jamari Lattimore, Nov. 4, 2013, vs. Chicago (Mason Crosby,

BY OPPONENT — Darrell Stuckey, Nov. 6, 2011, at San Diego (Nick Novak, kicker)

OTHER DEFENSE

Shutout Posted
BY PACKERS — Oct. 31, 2010, at N.Y. Jets (9-0)
BY OPPONENT — Nov. 19, 2006, vs. New England (35-0)

Fumble Returned for Touchdown
BY PACKERS — Casey Hayward, Nov. 16, 2014, vs. Philadelphia (49 yards)
BY OPPONENT — Don Carey, Sept. 21, 2014, at Detroit (40 yards)

<u>Safety Scored</u> BY PACKERS — Team, Jan. 3, 2010, at Arizona (Reggie Wells penalized for

holding in the end zone)
BY OPPONENT — DeAndre Levy, Sept. 21, 2014, at Detroit (Eddie Lacy tackled in end zone)

Five Sacks, Individual
BY PACKERS — Vonnie Holliday, Dec. 22, 2002, vs. Buffalo
BY OPPONENT — Antwan Odom, Sept. 20, 2009, vs. Cincinnati

Four Sacks, Individual

BY PACKERS — Kabeer Gbaja-Biamila, Jan. 2, 2005, at Chicago BY OPPONENT — Chris Clemons, Sept. 24, 2012, at Seattle

Three Sacks, Individual
BY PACKERS — A.J. Hawk, Oct. 13, 2013, at Baltimore
BY OPPONENT — Shea McClellin, Nov. 4, 2013, vs. Chicago

MISCELLANEOUS

No Penalties
BY PACKERS — Nov. 4, 2013, vs. Chicago
BY OPPONENT — Dec. 14, 1997, at Carolina

Game Without Touchdown
BY PACKERS — Dec. 12, 2010, at Detroit
BY OPPONENT — Oct. 16, 2011, vs. St. Louis

50 Points, Game
BY PACKERS — 53, Nov. 16, 2014, vs. Philadelphia
BY OPPONENT — 51, Nov. 24, 2008, at New Orleans

40 Points, GameBY PACKERS — 43, Dec. 8, 2014, vs. Atlanta
BY OPPONENT — 44, Oct. 26, 2014 at New Orleans

500 Yards Total Offense
BY PACKERS — 502, Dec. 8, 2014, vs. Atlanta
BY OPPONENT — 561, Nov. 28, 2013, at Detroit

Green Bay 26, Minnesota 26, Nov. 24, 2013

SEATTLE - The Super Bowl champion Seattle Seahawks started 2014 the same way they finished last season, with a convincing win.

Marshawn Lynch rushed for 110 yards and a pair of touchdowns, Percy Harvin had 100 combined yards rushing and receiving, and the Seahawks stymed Aaron Rodgers' up-tempo offense in a 36-16 win over the Green Bay Packers to kick off the regular season.

The Seahawks unveiled the first Super Bowl banner in franchise history during a brief pregame ceremony and then began the process of trying to be the first team in a decade to repeat.

Their effort against the Packers - a popular pick to contend in the NFC - will only reinforce the belief Seattle is still the favorite.

Russell Wilson was outstanding in the first half, including a 33-yard touchdown pass to Ricardo Lockette. Harvin got touches as a receiver, running back and returner. He was used all over the field in different formations after never being fully healthy in his first season with Seattle.

Wilson finished 19 of 28 for 191 yards passing and Lynch was at his best. Pete Carroll said earlier this week that Lynch appeared in the best shape of his carrear, and it showed. Lynch averaged 5.5 yards per carry and topped 100 yards for the 20th time in the regular season since joining the Seahawks in 2010.

Lynch, who rail for 1,257 yards and 12 touchdowns last season, barreled through a trio of Packers for the TD with 3:41 left before halftime to give the Seahawks a 17-10 lead and added a second TD run on the first play of the fourth quarter.

Seattle had 207 yards ushing as a team and won for the 18th time in its last 20 regular-season home games. Harvin finished with 11 offensive touches, including four rushes for 41 yards.

Rodges finished 23 of 33 for 189 yards and was isolated to one side of the field. He looked almost exclusively for lordy Nelson matched up against Byron Maxwell and never threw in Richard Sherman's direction. Nelson finished with nine receptions, but Maxwell came up with a third-quarter interception on a past that deflected off Nelson's Nards.

The most action for Sherman came in the first half when he accidently blocked Davon House into Earl Thomas on a punt return causing a fumble recovered by the Packers.

But Seattles deflense did its part. They sacked Rodgers three times, taking advantage of a knee injury suffered by right tackle Bryan Bulaga in the second quarter. His replacement, Derek Sherrod, gave up a fourth-down sack to Oliff Avril to end one drive inside Seattle territory. Following a Seattle punt. Sherrod was beaten by Michael Bennett on Green Bay's next offensive snap. Rodgers was stripped and Sherrod tell on the fumble in the end zone for a safety and a 22-10 lead.

Nine plays later, Lynch walked in from the 3-yard line for a 29-10 Seahawks lead. Rodgers threw a 3-yard TD pass to Randall Cobb in the fourth quarter but Wilson closed out the victory with a 13-payed virte that are up seven minutes and was capped by a 15-yard TD pass to Derick Coleman for fulfiel Larv was norstly a non-factor with 34 varits rushing on 12 argies and left in the fourth number to be availabled for a concrusion. Seattle

Eddie Lacy was mostly a non-factor with 34 yards rushing on 12 carries and left in the fourth quarter to be evaluated for a concussion. Seattle linebacker Bobby Wagner tied a career high with 14 tackles.

OFFICIALS — Referee: John Parry (132); Umpire: Mark Pellis (131); Head Linesman: Derick Bowers (74); Line Judge: Julian Mapp (10); Side Judge: Joe Larrew (73); Field Judge: Jon Lucivansky (89); Back Judge: Perry Paganelli (46); Replay Official: Bob McGrath

		S	STARTING LINEUPS				PUNT RE
Green Bay Packers	/ Packers			Seattle	Seahawks	ŝ	R.Cobb
Offense	_	Defense		Offense		Defense	
87 J.Nelson	E	95 D.Jones	WR 8	89 D.Baldwin	E	72 M.Bennett	1
69 D.Bakhtiari	N	98 L.Guion	다 .	76 R.Okung		94 K.Williams	Returns
71 J.Sitton	RDE	76 M.Daniels	LG :	77 J.Carpenter	RDT	92 B.Mebane	KICK RE
63 C.Linsley	LOLB	52 C.Matthews	C	60 M.Unger	RDE	56 C.Avril	MHVde
70 T.Lang	BLB	50 A.Hawk	RG (64 J.Sweezy	MLB	54 B.Wagner	D Harris
75 B.Bulaga	MLB	59 B.Jones	RT (58 J.Britt	0LB	50 K.Wright	(+'hack)
89 R.Rodgers	ROLB	56 J.Peppers	TE &	86 Z.Miller	LCB	25 R.Sherman	Returns
18 R.Cobb	LCB	38 T.Williams	WR	11 P.Harvin	RCB	41 B.Maxwell	110101110
11 J.Boykin	RCB	37 S.Shields	QB	3 R.Wilson	SS	31 K.Chancellor	
12 A.Rodgers	SS	42 M.Burnett	TE &	82 L.Willson	FS	29 E.Thomas	FUMBLE
27 E.Lacy	FS	33 M.Hyde	RB	24 M.Lynch	CB	20 J.Lane	A.Rodgers
EEN BAY SUBSTITUT	- SNOI	K 2 M.Crosby, P 8 T.M	EEN BAY SUBSTITUTIONS — K 2 M.Crosby, P 8 T.Masthay, WR 17 D.Adams, S 21 H.Clinton-Dix, CB 24 J.Bush, RB 26 D.Harris, S	1.Clinton-Dix, CB 24 J.	.Bush, RB	26 D.Harris, S	D.Sherrod
Richardson, CB 29 C.Hay	/ward, FB	30 J.Kuhn, CB 31 D.Ho	3. Richardson, CB 29 C.Hayward, FB 30 J.Kuhn, CB 31 D.House, RB 44 J.Starks, LB 53 N.Perry, LB 55 A.Mulumba, LB 57 J.Lattimore, LB 58	erry, LB 55 A.Mulumb	a, LB 57 J.	Lattimore, LB 58	C.Matthew
arrington, LS 61 B.Goode,	G 65 L.Ta	ylor, T 78 D.Sherrod, T	arrington, LS 61 B.Goode, G 65 L.Taylor, T 78 D.Sherrod, TE 81 A.Quarless, TE 82 R.Taylor, DT 93 J.Boyd, LB/DE 96 M.Neal. DID NOT PLAY	, DT 93 J.Boyd, LB/DE	≡ 96 M.Nea	ii DID NOT PLAY	H.Clinton-I

WR LG C RG RR RT TE WR WR WR OB RB RB S.Bar — QB 10 M.Fynn, C 72 G.Gerhart. INACTIVES — QB 16 S.Tolzien, CB 39 D.Goodson, LB 54 C.Bradford, DT 64 M.Pennel, WR 83 J.Janis, TE 86 B.Bostick, LB 91 J.Elliott.

Case Case	J.Peppers	M.Neal	C.Matthews	D.Jones	B.Jones	H.Clinton-Dix	A.Hawk	M.Daniels	M.Burnett			VISITOR: HOME: HOME: Team Sea hawks Packers Seahawks Seahawks Seahawks Seahawks Seahawks Seahawks Seahawks Seahawks	NA Orosha
Statuschia	4 0	3 2	3 2	4 1	4 2	4 2	2	ω	2	Þ		Green Bay Seattle Sea Qtr Time 1 6:03 2 11:25 2 16:52 3 3:41 3 10:28 3 14:42 4 9:31 4 9:31	
Statuschia	0	0	_	0	0	_	0		0	댇		Packer hawks Play S.Hau J.Kuh R.Loo M.Cr. M.Ly S.Hau D.Shu D.Shu	3
Stauschka 3.5 201 Tol	- 9	오	2	오	5	5	7 0-0	2	유	Sck	D	Desc Desc Ischka In 2 yd In 2 yd Ischka Ischka Ischka Ischka Ischka Ischka Ischka	
Stauschka 3.5 201 Tol	_	0	0	0	0	_	_	0	0	SB BB	REE	riptio 35 yd. 35 yd. 37	
S. Hauschka (35) (20) S. Hauschka (35) (20) 1 2 3 4 0 0 1 3 14 5 14 0 7 schhakick) (6-80, 3:25) 10 10 10 10 10 10 10 10-82, 5:24) 10 10 10-82, 5:24) 10 10 10 10 10 0 0 0 STATISTICS (official) UI A TEL II Sck OBH FF FR Int F STATISTICS (0 3 0 0 0 0 0 0 Williams 1 2 0 3 0-0 0 0 0 0-0 Williams 1 2 0 3 0-0 0 0 0-0 Shelds 1 2 0 3 0-0 0 0 0 0-0 Shelds 1 2 0 3 0-0 0 0 0-0 Shelds 1 2 0 3 0-0 0 0 0-0 Shelds 1 2 0 0 2 0-0 0 0 0-0 Boyd 0 1 0 1 0 0 1 0 0-0 Boyd 0 2 3 3 72 1-0 4 1 0 0-0	0	0	_	0	0	0	0	0	0	富	B,	n (E Field M.Cr pass ield (S.H (S.H Field in en in en from pass	⊐
S. Hauschka (35) (20) S. Hauschka (35) (20) 1 2 3 4 0 0 1 3 14 5 14 0 7 schhakick) (6-80, 3:25) 10 10 10 10 10 10 10 10-82, 5:24) 10 10 10-82, 5:24) 10 10 10 10 10 0 0 0 STATISTICS (official) UI A TEL II Sck OBH FF FR Int F STATISTICS (0 3 0 0 0 0 0 0 Williams 1 2 0 3 0-0 0 0 0 0-0 Williams 1 2 0 3 0-0 0 0 0-0 Shelds 1 2 0 3 0-0 0 0 0 0-0 Shelds 1 2 0 3 0-0 0 0 0-0 Shelds 1 2 0 3 0-0 0 0 0-0 Shelds 1 2 0 0 2 0-0 0 0 0-0 Boyd 0 1 0 1 0 0 1 0 0-0 Boyd 0 2 3 3 72 1-0 4 1 0 0-0	0	0	0	0	0	0	0	0	0	FR	4	xtra Goa Sby From Goal Goal Goal Goal A.R. From	E
S. Hauschka (35) (20) S. Hauschka (35) (20) 1 2 3 4 0 0 1 3 14 5 14 0 7 schhakick) (6-80, 3:25) 10 10 10 10 10 10 10 10-82, 5:24) 10 10 10-82, 5:24) 10 10 10 10 10 0 0 0 STATISTICS (official) UI A TEL II Sck OBH FF FR Int F STATISTICS (0 3 0 0 0 0 0 0 Williams 1 2 0 3 0-0 0 0 0 0-0 Williams 1 2 0 3 0-0 0 0 0-0 Shelds 1 2 0 3 0-0 0 0 0 0-0 Shelds 1 2 0 3 0-0 0 0 0-0 Shelds 1 2 0 3 0-0 0 0 0-0 Shelds 1 2 0 0 2 0-0 0 0 0-0 Boyd 0 1 0 1 0 0 1 0 0-0 Boyd 0 2 3 3 72 1-0 4 1 0 0-0	9	9-0	0-0	0-0	0-0	0-0	0-0	0-0	0-0	Ħ	Ħ	Point I (11-1 R.Wil R.Wil I (4-6 I (4-6 I (4-6 R.Wil R.Wil	GOA
S. Hauschka (35) (20) S. Hauschka (35) (20) 1 2 3 4 0 0 1 3 14 5 14 0 7 schhakick) (6-80, 3:25) 10 10 10 10 10 10 10 10-82, 5:24) 10 10 10-82, 5:24) 10 10 10 10 10 0 0 0 STATISTICS (official) UI A TEL II Sck OBH FF FR Int F STATISTICS (0 3 0 0 0 0 0 0 Williams 1 2 0 3 0-0 0 0 0 0-0 Williams 1 2 0 3 0-0 0 0 0-0 Shelds 1 2 0 3 0-0 0 0 0 0-0 Shelds 1 2 0 3 0-0 0 0 0-0 Shelds 1 2 0 3 0-0 0 0 0-0 Shelds 1 2 0 0 2 0-0 0 0 0-0 Boyd 0 1 0 1 0 0 1 0 0-0 Boyd 0 2 3 3 72 1-0 4 1 0 0-0	0	0	0	0	0						ENS	(6-34 (6-34 (8-34	ST
A IFL II Sck OBH FF FR Int F 2 0 3 0-0 0 0 0 0 0 0 0 0 0 0 0 0 0 0 0 0		Totals	J.Boyd	N.Perry	C.Hayward	S.Shields	L.Guion	T.Williams	M.Hyde		IVE STATISTICS	3. Arty Into Into Into Into Into Into Into Into	80
A IFL II Sck OBH FF FR Int F 2 0 3 0-0 0 0 0 0 0 0 0 0 0 0 0 0 0 0 0 0		49	0	2	2	_	_	ω	2	L	S (offi	1100 114 100, 3:255	
33 4 0T Tol 3 4 0T Tol 5 14 0T Tol 7 7 7 10 11 10 11 11 11 11 11 11 11 11 11 11		23	_	0	0	2	2	0	2	Þ	cial		
To.		ω	0	0	0	0	0	0	0	Į			
To.		72	_	2	2	ω	ω	ω	4	Ħ			
To.		5	0-0	9	9	9	0-0	0-0	9	Sck		::::::::::::::::::::::::::::::::::::::	à
To.		4	_	0	0	0	0	0	0	QBH		4 6 4	Ď.
To.		_	0	0	0	0	0	0				<u> </u>	2
To.		0								,		55555555555555555555555555555555555555	
55 0 1 0 2 0 1 0 1 0 1 0 1 0 1 0 1 0 1 0 1		음	0-0	9	9	9	0-0	0-0					
		51	0	_	0	2	0	_	0	ŏ		36 36 110 36 36 110 36 36 36 36	

0 0	0	0	_	0	1 0		2		Total	0 0	0		0 0	0 (1 1		;	Total
00	0 0	0	<u> </u>	0 0	0.0	0 -	-	_	M.Bennett	000	000	- 0 0	0 0 0	000	000		×	C.Matthews
00			00	00		- 0			P.Harvin F Thomas	00	00	00	0	00	0 0	o -		A.Rodgers
Out TD Bds	Yds TI	Rec	∏ B O	4	ر Yds	Own Fum Lost Rec	1Los	Fun	FUMBLES	Out DBds	Yds T	Opp Rec	D T	rds T	Own ost Rec	ımLos	2	FUMBLES
0	3	0		20.0	0	60	ω		Returns	00	28	00	ώ ċ	22.3	89	4		Returns
0	0	0		0.0	0		20		(t'back)	000	21	000	000	20.0	40	υNι		D.Harris
₀ ਰ	ਤ ਹ	⊃ ೧	ο <mark>F</mark>	AVG		YDS	ي ا		KICK RETURNS	₀ T	ខ្លួ	o Ö	ם ת	AVG	YDS	∘ <mark>N</mark>	URNS	KICK RETURNS
00	ω 0	-0	_ 0	0.0	w 0	ω 0	2 1		(downed) Returns	0	0	2	0	0.0	0	0		Returns
6 o o	۵ ۵ ۵	()	FC	AVG 1.5		ΥDS	0 2 0	RNS	PUNT RETURNS E.Thomas B.Walters	0 T	₀	FC 2		AVG	YDS	0 0	URNS	PUNT RETURNS NO R.Cobb 0
აფ აფ	1 N20 2 2	0 0 8	33.0 33.0		AVG 33.0 33.0	66 66		2 2 N	PUNTING J.Ryan Total	LG 57 57	N20	0 0 8	NET 37.5 37.5	AVG 38.3 38.3	YDS A 153 S	0 4 4 14 1	z	PUNTING T.Masthay Total
00	21		21.0	21					B.Maxwell Total	0	0	.0	0.0	0	0			Total
₽.	្តិ		AVG	YDS	≺	S		FIONS	INTERCEPTIONS	₽	LG	Ω	AVG	YDS	Ö		SNOIT	INTERCEPTIONS
N000	331 - 8 +		1.0 1.0 15.1	9-8	_	19 1 1 -			J.Kearse L.Willson Total	<u> </u>	23	2	8 .2	189	23			Total
oo	33 24 33 15 15		8.4 14.0 19.0 15.0	59 42 138 148	≤	\		EVING	PASS RECEIVING P. Harvin Z. Miller D. Baldwin R. Lockette D. Coleman	000-0	11882366 118823	2/1/1/10 0	9.7 5.5 5.5	7 DS 583 111 111	<u>N</u>		EV.N	J.Nelson R.Cobb A.Quarless E.Lacy J.Starks
110.9 110.9	0 0 Z	33t 33t	2 Z	1/0 1/0	191 191		7 CMP	28 28	PASSING R.Wilson Total	81.5 81.5	Z	23 23	d	9 3/14 9 3/14	23 189 23 189 23 189	Ω	33 33	PASSING A.Rodgers Total
200	13 7 21		4.1 5.6	29 27 207	N	6 37			R.Wilson R.Turbin Total	0	7 2t	∞ ·o ·o	7.0 2.0 3.8	7 2 80	21 _ 1			D.Harris J.Kuhn Total
0 2	16		10.3	41		4			P.Harvin	00	15	ა დ	2.8	34	12			E.Lacy
d	LG			Seattle Seahawks	Sea YI	Seattle	_ s		RUSHING	. ₽	โด	Ω .	kers AVG	Bay Packers	Green Ba	, G		RUSHING

Visitor	Home	Visitor	Home
Packers	Packers Seahawks	Packers Seahawks	seahawks
TOTAL FIRST DOWNS	25	: FGs - PATs had blocked	0-0
By Rushing	13	Net Punting Average37.5	33.0
By Passing	00	TOTAL RETURN YARDS (not inc. kickoffs) 0	24
By Penalty	4	: No. and Yards Punt Returns	2-3
THIRD-DOWN EFFICIENCY 6-12-50% 4-11-36%	4-11-36%	No. and Yards Kickoff Returns	3-60
FOURTH-DOWN EFFICIENCY0-1-0% 1-1-100%	1-1-100%	No. and Yards Interception Returns	1-21
TOTAL NET YARDS	398	PENALTIES Number and Yards 8-65	4-69
Total Offensive Plays57	66	FUMBLES Number and Lost1-0	2-1
Average gain per offensive play 4.5	6.0	: TOUCHDOWNS 2	4
NET YARDS RUSHING80	207	Rushing1	2
Total Rushing Plays	37	: Passing	2
Average gain per rushing play3.8	5.6	EXTRA POINTS Made-Attempts	4-4
Tackles for a loss-number and yards	0-0	Kicking Made-Attempts	4-4
NET YARDS PASSING 175	191	: Passing Made-Attempts	0-0
Times thrown - yards lost att. to pass	1-0	FIELD GOALS Made-Attempts1-1	2-2
Gross yards passing 189		RED-ZONE EFFICIENCY 2-3-67%	3-5-60%
1	28-19-0	GOAL-TO-GO EFFICIENCY2-3-67%	2-3-67%
Average gain per pass play		SAFETIES 0	
KICKOFFS Number-In EZ-Touchbacks 5-4-2	7-7-3	: FINAL SCORE	36
PUNTS Number and Average 4-38.3	2-33.0	TIME OF POSSESSION	33:20
Had Blocked 0	0	•	

GREEN BAY, Wis. — Aaron Rodgers threw for three scores, including an 80-yard strike to Jordy Nelson in the third quarter, and the Packers roared Back from an 18-point deficit to win their home opener 31-24 over the New York Jets.

After blowing a 21-21 lead early in the second quarter, cache Rex Pyan's team had a chance to tie late. It looked as though that had happened with 5 minutes left on a 37-yard touchdown catch by Jeremy Kerley on fourth down — but the score was negated because the Jets (1-1) called a timeout from the sideline just before the snap.

Ryan's team had a chance to tie late. It looked as though that had happened with 5 minutes left on a 37-yard touchdown catch by Jeremy Kerley on fourth down — but the score was negated because the Jets (1-1) called a timeout from the sideline just before the snap.

Ryan's team had a chance to tie late. It looked as though that had happened with the score was negated because the Jets (1-1) called a timeout from the sideline just before the snap on the first of the score was negated because the Jets (1-1) called a timeout from the safety compiler and the packers held the ball from there.

Smith first of 32 for 17 with 346 yards. Nelson had nine catches and Cobb finished with five catches for 39 yards. Cobb caught two short scoring frist a couple of hours earlier, it looked as if the home crowd was going to withess a surprising loss.

The Jackers' complex with 13 carries and 43 yards.

The Jackers' complex with 346 yards.

The Jackers' complex with 346 yards.

The Jackers' complex with 347 yards with one touchdown and one interception. Deker had for catches for 83 yards by Masson Crosby. J. Quint in the Packers got the defense with 31-2-point flurry in the final 5-43 of the first half, including field goals from 20 and 55 yards by Masson Crosby. J. Quint in the Packers got the defense with 31-3-point flurry in the final 5-43 of the first half, including field goals from 20 and 55 yards by Masson Crosby. J. Quint in the packers record at home.

The Jackers' compl

OFFICIALS — Referee: Walt Anderson (66); Umpire: Jeff RIce (44); Head Linesman: Steve Stelljes (22); Line Judge: Byron Boston (18); Side Judge: Greg Meyer (78); Field Judge: Eugene Hall (103); Back Judge: Terrence Miles (111); Replay Official: Billy Smith

				STARTI	TARTING LINEUPS					
	New York Jets	k Jets					Gree	Green Bay Packers	ers	
	Offense	_	Defense	nse			Offense		Ď	Defense
	11 J.Kerley	DE	96	96 M.Wilkerson	WR	87	J.Nelson		56	J.Peppers
	60 D.Ferguson	Z	94	D.Harrison		69	D.Bakhtiari		98	L.Guion
	67 B.Winters	-	9	S.Richardson	LG	71	J.Sitton		76	M.Daniels
	74 N.Mangold		98	Q.Coples	C	63	C.Linsley		96	M.Neal
	66 W.Colon		56	D.Davis	RG	_	T.Lang		57	J.Lattimore
	68 B.Giacomini		52	D.Harris	RT	78	D.Sherrod		50	A.Hawk
	85 J.Cumberland		97	C.Pace	표	_	R.Rodgers		52	C.Matthews
	87 E.Decker		39	A.Allen	WR		R.Cobb		38	T.Williams
₩R	86 D.Nelson	СВ	30	D.Walls	WR	⇉	J.Boykin	RCB	37	S.Shields
	7 G.Smith	S	25	C.Pryor	QB	12	A.Rodgers		42	M.Burnett
	21 C.Johnson	S	26	D.Landry	RB	27	E.Lacy		ဒ္ဌ	33 M.Hyde
200	N BAY SHBSTITHT	ON O	5	COSEN BAY SIDSTITUTIONS - K 2 M Crosely D 8 T Masshay MB 17 D Adams S 21 H Climton-Div CB 24 I Blish DB 26 D Harris S 28	WB 17 D Adams & 21	2	inton-Div CB o	A I Buich DE	36	Harric C 98

GREEN BAY SUBSTITUTIONS — K 2 M.Crosby, P 8 T.Masthay, WR 17 D.Adams, S 21 H.Clinton-Dix, CB 24 J.Bush, RB 26 D.Harris, S 28 S.Richardson, CB 29 C.Hayward, FB 30 J.Kuhn, CB 31 D.House, RB 44 J.Starks, LB 53 N.Perry, LB 55 A.Mulumba, LB 58 S.Barrington, LS 61 B.Goode, G 65 L.Taylor, TE 81 A.Quarless, TE 82 R.Taylor, TE 86 B.Bostick, DT 93 J.Boyd, DE 95 D.Jones, DID MOT PLAY — QB 10 M.Fynn, DT 64 M.Fennel, C 72 G.Gerhart. INACTIVES — QB 16 S.Tolzien, CB 39 D.Goodson, LB 54 C.Bradford, LB 59 B.Jones, T 75 B.Bulaga, WR 83 J.Janis, LB 91 J.Elliott.

_												0	9	0	0	0	<u></u>	ω	0	0	ω	M.Hyde
PU	00	-0	0	0	12	2-10	73	4	25	48	Totals	0	9	0	0	0	<u></u>	4	0	2	2	J.Boyd
2	0		0	0	0	9	_	0	_	0	H.Clinton-Dix	0	9	0	0	0	0-0	S	0	ω	2	L.Guion
5	_		0	0	0	9		0	0	_	S.Shields	_	0-0	0	0	_	ا	G	_	_	4	C.Matthews
> :	0		0	0	0	9		0	0	2	N.Perry	_	-	0	0	2	0-0	6	0	2	4	T.Williams
PAS	2		0	0	2	0-0		0	_	2	J.Peppers	0	0-0	0	0	ω	1-7	6	2	_	5	M.Daniels
	0	0-0	0	0	2	0-0	ω	_	_	2	M.Neal	0	0-0	0	0	_	0-0	9	0	σı	4	A.Hawk
_	0		0	0	_	9		0	_	2	D.Jones	0	9	0	0	0	0-0	9	0	4	5	J.Lattimore
N	2		0	0	0	9		0	_	2	D.House	_	9	0	0	0	0-0	10	0	2	00	M.Burnett
_	B		H	Ħ	QBH		Ħ	Ħ	Þ	S		В		H	H	QBH		Ħ	뒫	Þ	Ľ	
. 7-								-	cial)	(offic	GREEN BAY DEFENSIVE STATISTICS (official	NSIVE	H	D	BA	EEN	GR					
_ N	==:	w	24							13) :	M.Crosby kick) (1-80, 0:13)		J.Nelson 80 yd. pass from A.Rodgers	n A.R	s from	d. pas	1 80 y	Velso	<u>⊆</u> ≥	2:08	30 22.1	Packers
Þ	44	0 N	22	-	:	:	:		3:40).	3-67,	jers-R.Cobb pass) (8-67, 3:40)	A.Rodge	lgers (Rod	ass from A.Ro	pass 1	R.Cobb 1 yd. pass from A.R	Cobb	2.70	3.5	့ မ	Packers
_	О (_	27			21				4 :	ov kick) (10-97, 1:44)	M.Crost	(5-17, 1: odaers (.Rod	yd. Held Goal pass from A.I	/a. Fie	M.Crosby 55 yd. Heid Goal (5 R.Cobb 6 vd. pass from A.Roo	M.Crosby 55 R.Cobb 6 vd.	₽≥	87	2 Z	Packers
707	0		22		-	-	:			:		1:55)	3-62, 4	_	eld Go		ν 20	.Crosby 20	:=:	3	101	Packers
FO	ωι		27									0, 8:28)	(17-8	<u>S</u>	V.Folk kic		Clyory 4 vd. run (.lvorv 4 vd	Ω౾	င္တင္တင္တ	2 - 10	Jets
로	ω C		14		-	:	:	1	-	1	tick) (6-84, 2:33)	N.Folk kic	mith (n G.S	ass from G.Sm	d. pas	r 29 y	Decke	z m	24		Jets
В	0		. 7			:	:					5, 1:49).) (5-16	S.	N.Fol	III (G.Smith 1 yd. run (N.Folk kick	Smith	9	9	긔	Jets
В	Ф	Home	ġ	Visitor							Info)	(Drive Info	oint)	a P	(E x	ption	lay Description (Extra Point	av D	₽	me	요 -	Team
в 7	222	(2.02)	00		00			σω		137	34							kers	New York Jets Green Bay Packers	York en Ba	New Gree	VISITOR: HOME:
	<u>a</u>	Tot	ĭ	_	-	_		ω		N	_											
				(55)	(20)	(31)					M.Crosby							(52)	_			N.Folk
٦											FIELD GOALS (made () & missed)	S (mad	Ä	<u>-</u>	표							
Total		;	3												;						1 J.Elliott.	J.Janis, LB 91 J.Elliott.
J.Sau		Wnn,	70 M	B. 1	.; < - 	nes T	R O	R 50	ones.	5 D.J.	B.Goode, G 65 L. Iaylor, Te 81 A.Quarless, Te 82 R.Taylor, TE 86 B.Bostick, DT 93 J.Boyd, DE 95 D.Jones. DID NOT PLAY — QB 10 M.Flym, DT 64 M.Pennel C 72 G.Gerhart INACTIVES — QB 16 S.To <i>l</i> rien CB 39 D.Goodson TB 54 C.Bradford TB 59 B.Jones T.75 B.Bulana WR 83	Sostick, I CR 39 D	86 B.E	S To	Tayloi DR 16	2 82 R.	¥S, F		1 A.O	Gerh	5 L. laylor, nel. C. 72 G	B.Goode, G 6 DT 64 M.Pen
FUM		61	n, LS	ingto	3.Barr	B 58 S	ba, L	ulum	ā A.M	LB 55	S.Richardson, CB 29 C.Hayward, FB 30 J.Kuhn, CB 31 D.House, RB 44 J.Starks, LB 53 N.Perry, LB 55 A.Mulumba, LB 58 S.Barrington, LS 61	44 J.Sta	e, RB	Snot	34 D.	1, CB	J.Kuh	B 30	ard, F	layw	, CB 29 C.F	S.Richardson

S d	Packers	Jets	2						ackers :	-	Jets						
ă D	5		≥) A		Visitor						
0		0	0	0			ω	Total	0 0			0 0	0	1	1 0		Total
0	0 0	0	0	0	0	0 0	_	C.Linsley	0	0	_	0 0	0	0	0 0	on	S.Richardson
0		0	0	0			2	A.Rodgers	0		0	0 0	0		1 0		J.Saunders
			FF R	ď	: Yds	FumLost Rec Yds	mLo	S				Ŧ	/ds TI	t Rec \	FumLost Rec Yds		FUMBLES
Out		Opp	0		_	Own			o t		Opp			Own			
0	41	0		29.0	õ	58	2	Returns	0	21	0	7	9.	29	ω		Returns
									0	0	0	0	0.	0	4		(ťback)
0	0	0		0.0	0		ω	(t'back)	0	œ	0	0	8.0	∞	_		G.Salas
0	41	0		29.0	œί	C)1	2	D.Harris	0	21	0	5	10.5	21	2		S.Hakim
7	LG	O	FC	AVG		YDS	ö	KICK RETURNS	₽	LG	FC		AVG	YDS	ŏ	TURNS	KICK RETURNS
О	00	_		5.0	G	_	c	Returns	c	10	С	. /	c	=	c		Returns
0	0	0		0.0	0			(downed)	,	;	,		,	:	,		
0	0	0		0.0	0		_	H.Clinton-Dix									
0	`	. –		2.0			_	R.Cobb	0	C	С		0	0	_	unds)	(out of bounds)
0	1 00	0		0.0	1 00		_	M.Hyde		10	0		, ω	, =	· co	-	J.Saunders
₽.	LG	()	ا	AVG		YDS	S	PUNT RETURNS NO	4	โด	FC		AVG	YDS	NO	ETURNS	PUNT RETURNS NO
56	0	0	6.5		49.3	197		Total	56	_		43.6	46.6				lotal
56	0	0	6.5		49.3	197		T.Masthay	56	_	0	43.6	46.6	233	1 (7)		R. Quigley
LG	IN20		NET		AVG	YDS	8	,	ا ا	N20	_	NET	AVG			,42	PUNTING
0	0		0.0	0		_		Total	0	0	0.0	0	0	0			Total
0	0		0.0	0		_		T.Williams									
Ā	LG LG		AVG	YDS	≾	ŏ		INTERCEPTIONS	₽	LG	ດັ	AVG	YDS	Ö	S	PTION	INTERCEPTIONS
ω	80t		13.8	346	ω	25		Total	_	29t	.0	=	176	16			Total
c	c			c		-		0.1701111	0	00	0.0	0 (00			_	C.Johnson
00	лσ		л о	лσ		<u>.</u>		J.BOYKIN	-	_သ ဝ	o c	ωg	ಎರ				C Ivory
0	000		0.0	000				A.Quarless	0	၈၈	Ö	. 6	ာတ				J.Amaro
0	⇉		11.0	=		_		D.Harris	0	14	0	14	14	_		and	J.Cumberland
01	= :		9.0	180		20		E.Lacv	0	16	0	15	30	21		_	T.Bohanon
v c	14		7.0	300		ט נט		D.Adams B.Cohh	00	20 -	16.3 16.0	16 /	38	<i>ى</i> د			B Powell
· 	801		23.2	209	2	19		J.Nelson	o <u> </u>	29t	000	12	863	4.0			E.Decker
₫			AVG	ഗ്	~	S O	7)	SRECEIVIN	7		ß	_	~	O	ฉิ	CEIVIN	PASS RECEIVING
0 109.8	0 1	80	ယ	4/36	346	25	42	Total	64.1	_ (29t			16 176	32 (Total
	•	9	c	9			ř		0 -	o -	0 25	~ o -		0 0			M Vick
109 8	o :	2 C	۰ 5	4/36			5 6	,	64:				6 017			,	G Smith
Ψ,	z Z	ე _	d 5	SK/YD	YDS S	CMP Y	٦ ٥	PASSING A	Ξ,		Č	_	'n.		TT CMP		PASSING
0	=		3. 6	80		22		Total	2	37	ω <u>.</u>	ω i	147	37			Total
									0	ω:	30	ω.	ယ	<u>.</u>		_	T.Bohanon
									0	=	4.0	4	16	4			B.Powell
0	ω		3.0	ω		_		J.Kuhn	0	œ	<u>1</u> .8	_	21	12		_	C.Johnson
0	4		3.0	၈ ်		2		R.Cobb	_	ဖ ်	3.7	ω	26	7			G.Smith
0 0	≐ ;		4.7	2 .		ກ ເ		A Rodgers	o .	37	1 6		37	0 :			J.Kerlev
- i	<u> </u>		ر د د د د			: :		Flacy	_ ;	ا ه	ۇ دى		4.6			9	Clyory
3	อ	_	۵ ۵	YDS	ي د ۲	ATT I	9	RIISHING	-	<u>.</u>	D.	٥	YDS			3)	RUSHING
			ő	Ray Packers	2010	500	ລ					õ	7 LD	Now Y			

Visitor	Home	: Visitor	Home
<u>Jets</u>	Packers	<u>Jets</u>	Packers
TOTAL FIRST DOWNS19	25	: FGs - PATs had blocked0-0	0-0
By Rushing	S)	Net Punting Average	46.5
By Passing11	17	TOTAL RETURN YARDS (not inc. kickoffs) 11	15
By Penalty1	ω	No. and Yards Punt Returns	3-15
THIRD-DOWN EFFICIENCY 8-17-47% 7-14-50%	7-14-50%	No. and Yards Kickoff Returns	2-58
FOURTH-DOWN EFFICIENCY2-3-67%	0-0-0%	No. and Yards Interception Returns	1-0
TOTAL NET YARDS	390	PENALTIES Number and Yards	3-36
Total Offensive Plays71	68	: FUMBLES Number and Lost	3-1
Average gain per offensive play4.4	5.7	TOUCHDOWNS 3	ω
NET YARDS RUSHING146	80	Rushing	0
Total Rushing Plays	22	Passing	ω
Average gain per rushing play3.9	3.6	EXTRA POINTS Made-Attempts	3-3
Tackles for a loss-number and yards	1	Kicking Made-Attempts	2-2
NET YARDS PASSING 166	310	: Passing Made-Attempts	<u> </u>
Times thrown - yards lost att. to pass 2-10	4-36	FIELD GOALS Made-Attempts1-1	3-3
Gross yards passing 176	346	RED-ZONE EFFICIENCY 2-2-100%	2-4-50%
PASS ATT-COMP-INT32-16-1	42-25-0	GOAL-TO-GO EFFICIENCY2-2-100%	2-3-67%
Average gain per pass play	6.7	SAFETIES 0	0
KICKOFFS Number-In EZ-Touchbacks 5-4-3	7-4-4	FINAL SCORE	31
PUNTS Number and Average 5-46.6	4-49.3	: TIME OF POSSESSION	29:34
Had Blocked	0		

Green Bay Packers

15 17

。。。**甘**

T.Riddick
M.Stafford
J.Collins
J.Ross

61 33 16 8 8 2 2 115

5.1 2.2 5.3 1.3 2.0 -5.0 3.0

26t 26t 5 5 5 5 5 26t 26t

Total

Detroit Lions ATT YDS



DETROIT -- Even one of Matthew Stafford's interceptions quickly turned into two points for Detroit

That was just part of a strong performance from the Lions' defensive front in a 19-7 victory over the Green Bay Packers.

Ndamukong Suh and the Lions pressured Aaron Rodgers throughout, and Detroit's injury-plagued secondary was never a problem Sunday. Don

E.Lacy D.Harris

RUSHING J.Starks

Carey returned a fumble 40 yards for a touchdown, and the Lions held Green Bay to 223 yards of offense.

Detroit (2-1) came in with a secondary decimated by injuries, but Rodgers couldn't take advantage. He was sacked twice and threw for only 162 yards, and Green Bay (1-2) wasn't any better when running the ball.

was initially ruled a touchback, a review gave Green Bay the ball at its own 1-yard line. actually worked out in his team's favor. His deep pass for Calvin Johnson was picked off near the goal line by Davon House, and although the play Stafford was 22 of 34 for 246 yards with two interceptions. The Detroit quarterback's second interception - on third-and-long in the second quarter

The Packers tried a run with Eddie Lacy, and linebacker DeAndre Levy caught him in the end zone for a safety that put Detroit ahead 9-7.

Detroit's offense finally scored a touchdown in the fourth quarter on a 26-yard run by Reggie Bush.

Safety James Ihedigbo (neck) and cornerback Cassius Vaughn (ankle) were inactive for Detroit, which has also lost defensive backs Bill Bentley.

of Rodgers. and Nevin Lawson to season-ending injuries. Linebacker Stephen Tulloch left in the first quarter after hurting his left knee while celebrating a sack

The Packers lost despite forcing three turnovers. They tried to establish the run a bit early, and that backfired when Lacy's fumble was scooped

PASS RECEIVING
J.Nelson
A.Quarless
R.Cobb
D.Adams
J.Boykin
E.Lacy
Total

YDS 59 43 29 11 11 11 162

11.8 10.8 9.7 5.5 11.0 10.1

ವ_ಿದ್ದವಪ್ಪದ್ಧ

-0000-0**T**

PASS RECEIVING
C.Johnson
R.Bush
G.Tate
J.Ross
C.Fuller
J.Fauria
Total

22 22 22 3 5 5 6 8

YDS 82 38 51 20 52 52 34 246

52 52 52 52 52

A.Rodgers Total

ATT27
27
27

162 162

~ ~ I

o o **Z**

PASSING M.Stafford Total

¥ 34 34

T CMP YDS SK/YD TD 4 22 246 2/8 0 4 22 246 2/8 0

CMP

PASSING

up by Carey. The defensive back went all the way to the end zone for a 7-0 lead.

Carey hadn't played in Detroit's first two games this season because of a hamstring problem, and he left this game after aggravating that same

Injury.

Green Bay had won 15 of the past 17 meetings with Detroit, and the Packers were 9-1 with Rodgers playing. The one loss he took part in came in 2010, when he left the game in the first half with a concussion. Green Bay lost that game 7-3 - until Sunday, that was the only time since Rodgers became the starting quarterback in 2008 that the Packers were held to seven points or fewer.

Last season, Rodgers was out with a fractured collarbone when Green Bay lost to the Lions 40-10 on Thanksgiving. Rodgers threw a 10-yard touchdown pass to Andrew Quarless in the first quarter Sunday to tie it at 7, but the Packers never scored again.

OFFICIALS — Referee: Carl Cheffers (51); Umpire: Undrey Wash (96); Head Linesman: Kent Payne (79); Line Judge: Jeff Seeman (45); Side Judge: Laird Hayes (125); Field Judge: Brad Freeman (88); Back Judge: Todd Prukop (30); Replay Official: Charles Stewart STARTING LINEUPS

PUNTING T.Masthay

5 5 **8**

39.8 39.8

。。**届 IN20**2
2
2

PUNTING S.Martin Total

2 2 **8**

104 104

AVG 52.0 52.0

40.5 40.5

1N20

2 0 PC

12 0 12

55 55 0 0

آ ٥٥٥٥

34 34 34

o o o d

Total

INTERCEPTIONS

Total

D.House H.Clinton-Dix INTERCEPTIONS

מס וס סווסנוסוו, סי בי מיסיוומור וואסטוועדט אס וס סווסנוסוו, סי סי סימסטיסיוו,	T 78 D.Sherrod, TE 81 A.Quarless, TE 82 R.Taylor, TE 86 B.Bostick, LB 91 J.Elliott, DT 93 J.Boyd, LB/DE 96 M.Neal DID NOT PLAY — QB 10 M.Fran C 79 G.Gerbert INACTIVES — OR 16 T.Taylor CR 39 D.Geodson B.F./J C.Bradford B.F.O.B. Jones DT 6/4 M. Bennel WB 83 Jones DT 6/4 M. Bennel WB 83	S.Richardson, CB 29 C.Hayward, FB 30 J.Kuhn, CB 31 D.House, RB 44 J.Starks, LB 53 N.Perry, LB 58 S.Barrington, LS 61 B.Goode, G 65 L.Taylor	GREEN BAY SUBSTITUTIONS — K 2 M.Crosby, P 8 T.Masthay, WR 17 D.Adams, S 21 H.Clinton-Dix, CB 24 J.Bush, RB 26 D.Harris, S 28		RB 27 E.Lacy SS 42 M.Burnett	12 A.Rodgers	18 R.Cobb	89 R.Rodgers ROLB 56	75 B.Bulaga	RG 70 T.Lang BLB 50 A.Hawk	63 C.Linsley	71 J.Sitton RDE 76	LT 69 D.Bakhtiari NT 98 L.Guion	87 J.Nelson LDE 95	Offense Defense	Green Bay Packers
בם כד כים ממוסומ, בם כפ מימסומים, טו סד אונו פווופו, או	iott, DT 93 J.Boyd, LB/DE 96 M.Neal DID NOT PLAY	s, LB 53 N.Perry, LB 58 S.Barrington, LS 61 B.Goode, G	D.Adams, S 21 H.Clinton-Dix, CB 24 J.Bush, RB 26 D.H	FB 45 J.Collins S 26 D.Carey	FS	9 M.Stafford SS 42	81 C.Johnson CB 23	87 B.Pettigrew CB	70 G.Reynolds OLB	RG 75 L.Warford MLB 55 S.Tulloch	51 D.Raiola DE	67 R.Sims DT 90	71 R.Reiff DT 98	t 15 G.Tate DE 94	se De	Detroit Lions
1000.001113	— QB 10	3 65 L.Tavlor	arris, S 28	.Carey	.Quin	I.Abdul-Quddu	D.Slay	.Mathis	.Levy	.Tulloch	Jones	.Suh	N.Fairley	E.Ansah	nse	
IOIAI	H ::	. J Penners	E.Lacy	FUMBLES		S	Returns	(t'back)	D.Harris	KICK RETUR		Returns		R.Cobb	PUNT RETUR	
_	. (. I Penners 0 0				8	2	2	2	KICK RETURNS NO YD		2		2	PUNT RETURNS NO YD:	
_	. (0 0 0 0	1 1 0 0 0	Fum Lost Rec Yds TD	Own	8	2 51	2 0	2	NO YDS		Returns 2 23 11.5		R.Cobb 2 23 11.5	NO YDS	
10121	. (0 0 0 0 0 1 1	1 1 0 0 0 0 0	FumLost Rec Yds TD FF Rec		8	2 51 25.5	2 0 0.0	2 51	NO YDS AVG		2 23		2 23	NO YDS AVG	
_	. (0 0 0 0 0 1 1 0	1 1 0 0 0 0 0 0	FumLost Rec Yds TD FF Rec Yds	Own Opp	8	2 51 25.5 0 26	2 0 0.0 0 0	2 51 25.5 0 26	NO YDS AVG FC LG		2 23		2 23 11.5	NO YDS AVG FC	
			1 1 0 0 0 0 0 0 0 0	FumLost Rec Yds TD FF Rec Yds TDBds	Own	8	2 51 25.5 0 26 0	2 0 0.0 0 0 0	2 51 25.5 0 26 0	NO YDS AVG FC LG TD		2 23 11.5 0 22 0		2 23 11.5 0 22 0	NO YDS AVG FC LG TD	
	. (1 1 0 0 0 0 0 0 0 0 M.Stafford	FumLost Rec Yds TD FF Rec Yds TDBds FUMBLES	Own Opp	8	2 51 25.5 0 26 0	2 0 0.0 0 0 0	2 51 25.5 0 26 0 J.Ross	NO YDS AVG FC LG TD KICK RETURNS		2 23 11.5 0		2 23 11.5 0 22 0 J.Ross	NO YDS AVG FC LG TD PUNT RETURNS	
			1 1 0 0 0 0 0 0 0 0 M.Stafford 1 1	FumLost Rec Yds TD FF Rec Yds TDBds FUMBLES FumLos	Own Opp Out	5	2 51 25.5 0 26 0 Returns 2	2 0 0.0 0 0 0 (t'back) 1	2 51 25.5 0 26 0 J.Ross 2	NO YDS AVG FC LG TD KICK RETURNS NO		2 23 11.5 0 22 0 Returns 2	(out of bounds)	2 23 11.5 0 22 0 J.Ross 2	NO YDS AVG FC LG TD PUNT RETURNS NO	
			1 1 0 0 0 0 0 0 0 0 M.Stafford 1 1	FumLost Rec Yds TD FF Rec Yds TDBds FUMBLES FumLost	Own Opp	5	2 51 25.5 0 26 0 Returns 2 56	2 0 0.0 0 0 0 (t'back) 1 0	2 51 25.5 0 26 0 J.Ross	NO YDS AVG FC LG TD KICK RETURNS NO YDS		2 23 11.5 0 22 0	(out of bounds) 1 0	2 23 11.5 0 22 0 J.Ross 2 16	NO YDS AVG FC LG TD PUNT RETURNS NO YDS	

2-56 0-0-0 6-40 1-1 2 2 1 1 1 1 1 2-2 2-2 2-2 2-2 1-2 0-2-0% 1 1 1 1 1 1 1 1 1 1 1 1 1 1 1 1 1 1 1	No. and Yards Nokom Hetums. 2-5 No. and Yards Interception Returns. 2-5 No. and Yards Interception Returns. 5-30 FUMBLES Number and Yards. 1-1 TOUCHDOWNS. 1-1 Rushing. 0 Passing. 1-1 Fumbles. 0 EXTRA POINTS Made-Attempts. 1-1 Kicking Made-Attempts. 1-1 FIELD GOALS Made-Attempts. 1-7 FIELD GOALS MADE-Attempts. 0-0-0% SAFETIES. 0-0-0% SAFETIES. 0-0-0% FINAL SCORE. 7 TIME OF POSSESSION. 21:47	0.0-01% 0.0-00% 0.353 353 115 115 115 38 3.10 3.10 3.20 2.38 2.48 2.48 2.46 6.6 6.6 6.6	ITHIN-DOWN EFFICIENCY	D TFL TI Sck QBH FE FR Int PD 0 4 0-0 0 0 0-0 0 1 4 0-0 0 0 0 0-0 0 1 4 0-0 0 0 0 0-0 0 1 2 0-0 0 0 1-0 1 1 2 1-6 3 1 1 0-0 0 1 2 0-0 1 0 0 0-0 0 1 4 84 2-8 6 1 1 2-9 6	STATISTICS (officia STATISTICS (officia UT A M.Burnett 3 1 C. Matthews 3 1 N.Perry 2 2 D.House 3 0 H.Clindon-Dix 1 1 D.Jones 1 1 C.Hayward 1 0 Totals 61 23	ELacytackled in end zone by D.Lewy for a Safety. R.Busin 26 yd. run (N.Freese kick) (10-75, 5:53) GREEN BAY DEFENSIVE STATISTICS (official) FIFLIT Sck QBH FF FR Int PD 0 11 00 0 0 0 0 0 0 0 0 0 0 0 0 0 0 0 0
2-16 2-16	No. and Yards Punt Returns	13		Visitor Home 7 7 7	Info)) Crosby kick) (9-59, 3:07)	Play Description (Extra Point) (Drive Info) D.Carey 40 yd. fumble return (N.Freese kick)
Home Lions 0-0 40.5	Visitor Packers FGs - PATs had blocked0-0 Net Punting Average39.8	Home Lions 21 6	Visitor Packers TOTAL FIRST DOWNS	(30) 41WL 3	de() & missed) N.Freese 1 7 0 5	FIELD GOALS (made () & missed) N.Freese ay Packers 7 7 7 7

J.Lattimore T.Williams A.Hawk S.Shields M.Hyde J.Boyd L.Guion M.Neal M.Daniels

Otr Time 1 1 12:02 1 1 0:39 / 2 13:21 1 2 6:16 1 4 10:40 1

Green Bay Packers Detroit Lions

- Aaron Rodgers urged Packers fans to relax. Maybe they will after this one.

w for 302 yards and four touchdowns, and Green Bay shook off one of its worst offensive performances in years with a 38-17 victory over the Chicago

Bears on Sunday aftermoon.

The Packers (2-2) scored on their first six possessions to build a 38-17 lead. They racked up 358 yards after being held to 223, their lowest total since 2008, a week earlier in a 19-7 loss at Defroit.

They intercapted Jay Cutler twice in the third quarter to pull away from the Bears (2-2). That gave Green Bay five straight wins at Soldier Field, including the NFC title game four years ago and a playoffs-or-bust finale for both teams last season.

Roogers capted of Packers faints to take a deep breath during the week, and he gave them reason to exhale with this performance.

He Intal all the answers in this one.

Roogers posted a 151.2 rating for the game, completing 22 of 28 passes, and had all the time he needed with five-time Pro Bowl defensive end Jared Allen sitting out because of an illness.

He Inter two touchdown passes each to Randall Cobb and Jordy Nelson, and a fifth got called back by a penalty. That happened early in the third when a scrambling Roogers got hit by at least one defender while unleashing an awward, wobbly 34-yard pass that somebow connected with Davante Adams in the end zone.

Cobb had seven catches for 113 yards. Nelson had 10 receptions for 108 yards, and the Packers came away with the win despite allowing 496 yards.

years ago.

The Bears basically matched Green Bay score for score before Cutler threw those interceptions. He wound up passing for 256 yards and two TDs but fell to 1-10 lifetime

against Green Bay, counting the postseason.

Matt Forte ran' for 122 yards on 23 carries. Martellus Bennett had nine catches for a career-high 134 yards, but Chicago came up short after back-to-back wins at San Francisco and the New York Jest.

Mason Crosby kicked a 63-yard field goal on the opening possession of the second half to extend the Packers' lead to 24-17, and things unraweled for the Bears after that. Chicago had the ball on the Green Bay 24 when Outler hit cornerback Tramon Williams in the cheet with a pass. The ball ricocheted to Clay Matthews, who returned it 45 yards. That led to an 11-yard scoring pass from Rodgers to Nelson, making it 31-17.

Another interception set up another 10 for the Packers. This time, Brandon Marshall went long when Cutler expected him to cut back toward the quarterback. The pass went right to San Shelds, who crossed the field on a 62-yard return to put the ball at the 1.1 Chicago's Jonathan Bostic got called for a hold, negating a field goal by Coasty to start the fourth quarter, and Rodgers the Coab from the 31 to make it 38-17.

The Packers took a 21-17 lead to the locker room after the two teams combined for 508 yards. Chicago missed a touchdown by inches when Bennett got stopped just short of the end zone on an 8-yard end catch. Cutler thought Bennett reached across the goal line before getting taken down, but the call was upheld after a review.

Then, in the third quarter, Green Bay created some breathing room.

OFFICIALS **<u>ll S</u> —** Referee: Terry McAulay (77); Umpire: Bryan Neale (92); Head Linesman: Greg Bradley (98); Line Judge: Tom Stephar Judge: James Coleman (95); Field Judge: Dyrol Prioleau (109); Back Judge: Gregory Steed (12); Replay Official: Earnie Frantz Tom Stephan (68); Side

STARTING LINEUPS

						•					
	Green Bay	Bay Packers	G)					Chica	hicago Bears	•	
			Defe	nse				Offense		De	Defense
₩R	87 J.Nelson		98	L.Guion	_	Æ	5	B.Marshall	유	99	L.Houston
5	69 D.Bakhtiari		76	M.Daniels	_	Ή.	74	J.Bushrod	밐	93	W.Sutton
LG	71 J.Sitton		56	J.Peppers	_	G.	70	M.Ola	믜	92	S.Paea
С	63 C.Linsley		50	A.Hawk	0			B.de la Puente	유	97	W.Young
RG	70 T.Lang		57	J.Lattimore	-		75	K.Long	Б	55	L.Briggs
RT	75 B.Bulaga		52	C.Matthews	-	~	67	J.Mills	Б	57	J.Bostic
H	89 R.Rodgers		38	T.Williams	_	mi	æ	M.Bennett	Б	58	D.Williams
¥R	18 R.Cobb		37	S.Shields	~	YR .	17	A.Jeffery	RCB	23	K.Fuller
QB	12 A.Rodgers		42	M.Burnett	0	æ	6	J.Cutler	LCB	26	T.Jennings
RB	27 E.Lacy		ဒ္ဌ	M.Hyde	T.	æ	22	M.Forte	S	21	R.Mundy
Ħ	81 A.Quarless	NB	<u> </u>	31 D.House	<	WR	19	J.Morgan	S	47	47 C.Conte
										,	-

GREEU BAY SUBSTITUTIONS — K 2 M.Crosby, P 8 T.Masthay, WR 17 D.Adanns, S 21 H.Climon-Dix, CB 24 J.Bush, RB 26 D.Harris, S 28 S.Richardson, CB 29 C.Hayward, FB 30 J.Kuhin, RB 44 J.Starks, LB 53 N.Perry, LB 58 S.Barrington, LS 61 B.Goode, DT 64 M.Pennel, G 65 L.Taylor, T 78 D.Sherrod, TH 82 R.Taylor, WR 83 J.Janis, TE 68 B.Bostick, LB 91 J.Elliott, DT 93 J.Boyd, D 95 D.Jones, LBDE 96 M.Neal, DID NOT PLAY — QB 10 M.Flynn. INACTIVES — WR 11 J.Boykin, QB 16 S.Tokien, CB 39 D.Goodson, LB 54 C.Bradford, LB 59 B.Jones, C 72 G.Gerhart.

Team
Bears
Packers
Bears
Packers
Packers
Packers
Packers
Packers
Packers
Packers VISITOR: M.Crosby Ott Time
1 6:30
1 4:08
2 13:58
2 10:11
2 3:50
2 1:03
3 10:57
3 4:28
4 14:52 Green Bay Packers Chicago Bears
 Play Description (Extra Point) (Drive Info)
 Visit

 B. Marshall 6 vit. pass from J. Cuttler (R. Gould kick)
 (15-80, 8:30)

 E. Lacy 2 vit. run (M.Crosby kick) (6:91 2:2)
 (16-80, 8:30)

 E. Rould 23 yd. Field Goal (13-75, 5:10)
 (10-78, 3:47)

 J. Neison 3 yd. pass from A. Rodgers (M.Crosby kick) (10-80, 6:21)
 (10-78, 3:47)

 A. Jeffery 8 yd. pass from A. Florigers (M.Crosby kick) (7-61, 2:47)
 (10-80, 6:21)

 M.Crosby 53 yd. Field Goal (8-35, 4/03)
 (10-80, 6:21, 3:47)

 J. Neison 11 yd. pass from A. Rodgers (M.Crosby kick) (6-35, 3:01)
 J. Neison 11 yd. pass from A. Rodgers (M.Crosby kick) (6-35, 3:01)
 (53) 38B FIELD GOALS (made () & missed)
R.Gould **4**45 0 7 4 337274

Home 7

111111007

Had Blocked .	2 4	N	0	_			68	2	1 14	54	Totals	0	0-0	0	0	_	0-0	2	0	2	
PUNTS Numbe	_		0	0				1	ی	_	C.Matthews	0	0-0	0	0	_	1-4	2	0	2	
NICKOTTO NU	0	0-0	0	0		P	_	0	_		S.Richardson	0	0-0	0	0		0-0	ω	0	2	
Average gam k	0	9	0	0		P	_	0	_		N.Perry	ω	1-62	0		0	0-0	ω	0	ω	
Average gain r	0		0	_			_	0	_		D.House	0	0-0	0			0-0	51	2 0	ω	
PASS ATT-CO	0		0	0			_	0	_	_	L.Guion		0-0	0	0		0-0	51	0	5	
Gross vards pa	0		0	0		o		0	_		J.Elliott	0	0-0	0	0		0-0	σı	0	5	
Times thrown	0		0	0		P	_	0	_		J.Bush	0	0-0	0	0		0-0	6	4 0	2	
NET YARDS P.	0	0-0	0	0	0	0-0	2	1 (_		J.Peppers	0	0-0	0	0	0	0-0	13	3	0	10
Tackles for a lo	0		0	0			2	1 0	_		M.Pennel	0			0		0-0	13	_	2	_
Average gain p	PD							₽ ∏	_	<u> </u>		В		3	_	QB P	Sck		Ħ	_	<u>_</u>
I Olai Kusiiiig								X	55	Co (pres	E SIA IISIIC	ú			GUEEN DA		GDE				

M.Hyde S.Shields C.Hayward D.Jones M.Neal

A.Hawk
J.Lattimore
H.Clinton-Dix
T.Williams

M.Burnett

0 C	00	00	00	00			A.Jeffery Total	0	0	1 0	0 0	0 0	0	Total
Out TDBds	Yds T	FF Rec		yds 0	Own St Rec	Own Fum Lost Rec	ES	Out TDBds	Yds 0	Opp FF Rec	Yds TD	Own st Rec \	Own FumLost Rec	FUMBLES D.House
0 0 0 0 0 0 0 0 0 0 0 0 0 0 0 0 0 0 0	22 0 22 22	000 7	AVG 21.5 0.0 21.5		YDS 43 0 43	N 51 N O	KICK RETURNS R.Ross (t'back) Returns	6 0 0 d	LG 25 20 25	000 7	AVG 23.5 20.0 22.3	YDS 47 20 67	RNS NO 2 1 3 3	KICK RETURNS M.Hyde D.Harris Returns
0 T D	٥ و	0 FC	AVG 0.0	Þ	YDS 0	0 N	PUNT RETURNS Returns	٥ ط	0 دو	0 0	AVG 0.0	YDS 0	RNS NO	PUNT RETURNS Returns
LG 0	N20	T TB	NET	AVG		NO YDS	PUNTING Total	္ မ	IN20	NET TB	AVG N	YDS A	0 N	PUNTING Total
0 T	٥ ل	AVG 0.0		YDS	o 8	เร	INTERCEPTIONS Total	I	62 62 62	AVG 62.0 40.0 51.0	YDS 62 40 102	2 N	SNOI	INTERCEPTIONS S.Shields C.Matthews Total
7D	27 27 25 13 9 13 27	14.9 9.8 9.8 11.5		YDS 134 49 39 24 19 265	0 0 0 0 0 0 0 0	NG.	PASS RECEIVING M. Bennett M. Forte A. Jeffery J. Morgan B. Marshall Total	T 00022 D	23 46 47 47 48 48	AVG 10.8 16.1 26.0 9.0 11.0 13.7	YDS 108 113 52 18 11 302	NO 10 7 2 2 1	IVING	PASS RECEIVING LINelson R.Cobb R.Rodgers D.Adams E.Lacy Total
83.6		2 27	1/4	265	1 23 2	35	J.Clausen Total	151.2	0	4 46	1/0	22 302	28	Total
RT	2 Z	_	Ď		_	ATT CMP 34 22	മ	RT	o Z	TD LG 4 46	SK/YD	CMP YDS 22 302	ATT C 1 28	PASSING A.Rodgers
0 0	12 19	12.0		12 235	4 _		A.Jeffery Total	_	10	3.1	56	18		Total
G 000	19 13	AVG 5.3 5.1 9.7	_ "	go Bea YDS 122 72 29	Chicago Bears ATT YDS 23 122 14 72 3 29		RUSHING M.Forte K.Carey J.Cutler	0 1 T	၂၀ 8	2.8 8.0	y Packe YDS 48 8	Green Bay Packers ATT YDS A 17 48 1 8	ດ	RUSHING E.Lacy A.Rodgers

		•	
Visitor	Home	: Visitor	Home
Packers	Bears	Packers	Bears
TOTAL FIRST DOWNS 21	33	FGs - PATs had blocked1-0	0-0
By Rushing	16	Net Punting Average	0.0
By Passing	14	TOTAL RETURN YARDS (not inc. kickoffs). 102	0
By Penalty	ω	No. and Yards Punt Returns	0-0
THIRD-DOWN EFFICIENCY 4-8-50%	7-11-64%	No. and Yards Kickoff Returns	2-43
FOURTH-DOWN EFFICIENCY 0-0-0-0%	2-3-67%	No. and Yards Interception Returns	0-0
TOTAL NET YARDS	496	PENALTIES Number and Yards9-70	6-46
Total Offensive Plays47	77	FUMBLES Number and Lost0-0	3-0
Average gain per offensive play7.6	6.4	TOUCHDOWNS 5	2
NET YARDS RUSHING 56	235	Rushing1	0
Total Rushing Plays18	41	Passing	2
Average gain per rushing play3.1	5.7	EXTRA POINTS Made-Attempts5-5	2-2
Tackles for a loss-number and yards	1-3	Kicking Made-Attempts5-5	2-2
NET YARDS PASSING 302	261	FIELD GOALS Made-Attempts1-2	<u>;</u>
Times thrown - yards lost att. to pass1-0	1-4	RED-ZONE EFFICIENCY 4-5-80%	2-4-50%
Gross yards passing	265	GOAL-TO-GO EFFICIENCY3-4-75%	1-3-33%
PASS ATT-COMP-INT 28-22-0	35-23-2	SAFETIES	0
Average gain per pass play	7.3	FINAL SCORE 38	17
KICKOFFS Number-In EZ-Touchbacks 7-7-5	4-1-0	TIME OF POSSESSION23:38	36:22
PUNTS Number and Average0-0.0	0-0.0	•••	
	0		

GRERU BAY, Wis. — Julius Peppers crossed the goal line and caught his breath.
But his work wasn't done after returning an interception 49 yards for a touchdown. Teammate Morgan Burnett pointed to the stands - time for Peppers'.

One of many for the Packers on Thursday night. Aaron Rodgers thew for three scores, and Edule Lacy ran for a season-high 105 yards and two touchdowns in the 42-10 rout of the Minnesota Vikings, Jordy Meison hauled in a 66-yard douchdown catch. Things were going so well in Green Bay that even Peppers found his way to the end zone through the

The Vikings had it much worse.

The Packers led 25-0 after the first half played in a light rain.

The Vikings had it much worse.

The Packers led 25-0 after the first half played in a light rain.

The Vikings had the highlight-reel play in the second quarter after picking off a pass over the middle from Christian Ponder, who was hit by tackle Luther Packers led 25-0 after the first half played in the Second quarter.

Packers led 25-0 after the first player in MFL history with 100 sacks and 10 interceptions.

Ponder struggled in getting the start at quarterback with rooke Teddy Bridgewater out with a sprained left ankle.

Jamari Lattimore intercepted Ponder's pass over the middle on Minesota's drive after the Pappers' touchdown, setting up Rodgers' 11-yard scoring pass.

Packers the player in MFL history with 100 sacks and 10 interceptions.

Ponder struggled in getting the start at quarterback with rooke Teddy Bridgewater out with a sprained left ankle.

Jamari Lattimore intercepted Ponder's pass over the middle on Minesota's drive after the Pappers' touchdown, setting up Rodgers' 11-yard scoring pass.

Packers truggled in getting the start at quarterback with rooke Teddy Bridgewater out with a sprained left ankle.

Jennings finished with two catches for 31 yards. Rodgers was 12 of 17 or 156 yards.

The Packers struggled pumping garne also got back on track, with Lazy running for touchdowns on back-to-back drives in the third quarter. He barreled over safety Robert Barton into the end zone on its second score; from 10 yards out.

In contrast, Minnesota rarely advanced past middled List sonly venture across the 50 in the first half ended with Burnett forcing Matt Asiata to furmble after Jean's 1-yard run, and Casey Hayward recovered the Vikings' third consecutive turnover.

Under pressure much of the night, Minnesota could rarely get anything going through the air until late with the game well in hand. Ponder was 22 of 44 (6.2en the struggled parts to the struggled parts of the first play of the fourth quarter. PASS A.Thiele

OFFICIALS — Referee: Brad Allen (122); Umpire: Butch Hannah (40); Head Linesman: Jim Mello (48); Line Judge: Thomas Symonette (100); Side Judge: Tom Hill (97); Field Judge: Doug Rosenbaum (67); Back Judge: Perry Paganelli (46); Replay Official: Jim Lapetina

STARTING LINEUPS

	Minnesota	Vikings	0,				Green B	Green Bay Packers	STE	
	Offense		Defense	nse			Offense		D	fense
	84 C.Patterson	H	96	B.Robison	WR	87	J.Nelson		95	D.Jones
	75 M.Kalil	믜	73	S.Floyd	디	69	D.Bakhtiari		98	L.Guion
	74 Charlie.Johnson	4	98	L.Joseph	LG	71	J.Sitton		76	M.Daniels
	65 J.Sullivan	쮸	97	E.Griffen	C	63	C.Linsley		52	C.Matthews
	62 V.Ducasse	WLB	50	G.Hodges	RG	70	T.Lang		50	A.Hawk
	71 P.Loadholt	SLB	55	A.Barr	RT	75	B.Bulaga		57	J.Lattimore
	85 R.Ellison	LCB	24	C.Munnerlyn	Ή	8	A.Quarless	-	56	J.Peppers
	15 G.Jennings	RCB	29	X.Rhodes	WR	18	R.Cobb		38	T.Williams
VR	17 J.Wright	СВ	2	J.Robinson	WR	17	D.Adams	RCB	37	S.Shields
	7 C.Ponder	SS	36	R.Blanton	QB	12	A.Rodgers		42	M.Burnett
	44 M.Asiata	FS	22	22 H.Smith	RB	27	E.Lacy		33	33 M.Hyde

GREEN BAY SUBSTITUTIONS — K 2 M.Crosby, P 8 T.Masthay, OB 10 M.Flynn, S 21 H.Clinton-Dix, CB 24 J.Bush, RB 26 D.Harris, S 28 S.Richardson, CB 29 C.Hayward, FB 0.J.Kulin, CB 31 D.House, RB 44 J.Starks, LB 53 N.Perry, LB 59 B.Jones, LS 61 B.Goode, DT 64 M.Pennel, G 65 L.Taylor, T 7.8 D.Sherrod, TE 82 R.Taylor, WR 83 J.Janis, TE 88 B.Bostok, TE 89 R.Rodgers, LB 91 J.Elliott, LB/DE 96 M.Naal, DT 97 L.Robinson, INACTIVES — WR 11 J.Boykin, OB 16 S.Tolzien, CB 39 D.Goodson, LB 54 C.Bradford, LB 58 S.Barrington, C 72 G.Gerhart, DT 93 J.Boyd.

FIELD GOALS (made () & missed)

B.Walsh

(26)

Team Otr Time Packers 1 939 Packers 1 5.18 Packers 6.51 Packers 2 6.51 Packers 2 4.51 Packers 3 10:33 Packers 3 3.42 Vikings 4 10:07	VISITOR: Minnesot HOME: Green Ba
Play Description (Extra Point) (Drive Info) R.Cobb 8 yd. pass from A.Rodgers (M.Crosby kid. J.Nelson 65 yd. pass from A.Rodgers (M.Crosby kid. J.Nelson 65 yd. pass from A.Rodgers (M.Crosby kid. J.Peppers 49 yd. interception return (M.Crosby kid. D.Adams 11 yd. pass from A.Rodgers (M.Crosby kid. D.Adams 11 yd. pass from A.Rodgers (M.Crosby kid. D.Adams 11 yd. pass from A.Rodgers (M.Crosby kid. E.Laey 11 yd. run (M.Crosby kid.) (7-52, 449) E.Laey 10 yd. run (B.Walsh kid.) (7-52, 3-13) B. Walsh 26 yd. Field Goal (7-22, 3-13)	Minnesota Vikings Green Bay Packers
k) (4-61, 2 (ick) (4-81, 2 ck) (3-20 kick) (3-20	1 ₀ 0
Info) Visitor	1 0 №
<u>Visito</u>	ω 0 4
	0 1 4
Visitor 0 0 0 0 0 10	00 2
Home 7 14 21 28 35 42 42 42	Total 10 42

GREEN BAY DEFENSIVE STATISTICS (official)

NET YARDS RUSHING

.4.0 25

320 52 6.2 156 28

TOUCHDOWNS

FUMBLES Number and Lost1-1 PENALTIES Number and Yards9-91

. 75

Average gain per offensive play.....

NET YARDS PASSING

Tackles for a loss-number and yards Average gain per rushing play. Total Rushing Plays... FOURTH-DOWN EFFICIENCY

.... 1-2-50% 5-15-33%

0-0-0%

No. and Yards Interception Returns No. and Yards Kickoff Returns No. and Yards Punt Returns

.5-134

45.8 77 4-18 0-0 2-59 5-30 0-0 6 2

4-11-36%

299

By Penalty By Passing..... By Rushing

TOTAL NET YARDS. THIRD-DOWN EFFICIENCY

Total Offensive Plays

TOTAL FIRST DOWNS

Vikings

Packers

. 20

FGs - PATs had blocked

Net Punting Average

.40.9

TOTAL RETURN YARDS (not inc. kickoffs).. 14

PUNTS Number and Average

KICKOFFS Number-In EZ-Touchbacks ... PASS ATT-COMP-INT

Average gain per pass play

44-22-2 .6-34

22-15-1 6.8

SAFETIES

FINAL SCORE

TIME OF POSSESSION

. 32:09

10 0 **GOAL-TO-GO EFFICIENCY** RED-ZONE EFFICIENCY FIELD GOALS Made-Attempts **EXTRA POINTS Made-Attempts**

1-3-33% 1-3-33% 4-4-100%

0-0-0%

222

188

164 5.6

Kicking Made-Attempts.

6-6 0-0

Interceptions Passing . . . Rushing....

Times thrown - yards lost att. to pass.

M.H.C. A.H.

Ф	Home	Visitor							Home	H	Visitor	≤					
0	0 0	<u>-</u>	0	0	0 0		0	Total	0 0	0	0	0	0	0		_	Total
0	0 0	0 .	0	0	0		0	C.Hayward	,								
0	0	_ 0	0	0	0	_	0	M.Burnett	0	0	0	0	0	0	_	_	M.Asiata
D Bds	ds TDE	FF Rec Y	₹	Yds	Own umLost Rec	Log	Fum	FUMBLES	Out	ds TI	Rec ≺	두 Opp	7	n CYds	Own st Rec	Own FumLost Rec	FUMBLES
. 0	0	0	0.0	٥		0		Returns	. 0	46	0)	26.8	134	۰ _	5	Returns
									0	0	0		0.0	0		2	(t'back)
									0	46	0		37.5	75		2	M.Sherels
0	0	0	0.0	ی		ω		(t'back)	0	27	0		19.7	59		ω	C.Patterson
₽	LG	77	AVG		ž	ō	RNS	KICK RETURNS	ď	ဌ	0	FC	AVG	Ö	YDS	NO SI	KICK RETURNS
0	⇉	_	4.5	w		4		Returns	0	7	2		4.5	9		2	Returns
0	0	0	0.0	J	0	_	ت	(out of bounds)									
0	0	0	0.0	٦	_	_		(downed)	0	0	0		0.0	0		_	(t'back)
0	0	0	0.0	٦	_	_		M.Hyde	0	0	0		0.0	0		_	(downed)
0	⇉	_	6.0		18	ω		R.Cobb	0	7	2		4.5			2	M.Sherels
ā	LG	Ъ	AVG		YDS	ō	RNS N	PUNT RETURNS NO	ď	LG	ဂ	IJ	AVG		YDS	ON SN	PUNT RETURNS
58	5	5.8		50.7	304		6	Total	56	_	0	40.9		43.4	304	7	Total
58	5	45.8 1		50.7			6	T.Masthay	56	_	0	40.9		43.4	304	7	J.Locke
G	IN20	В		ΑVG	YDS		NO	PUNTING	LG	IN20	IB	NET		AVG	YDS	S	PUNTING
_	49t	.51	59		10			Total									
0	10	10.0	10		_			J.Lattimore	0	G		5.0	Ŋ		_		Total
_	49t				_			J.Peppers	0	5		5.0	Ŋ		_		H.Smith
ď	LG			≾	Ö		SNOL	ÿ	₽	LG		AVG	YDS	~	S	SNC	INTERCEPTIONS
ω	66t			_	15				0	18		10.1	222		22		Total
•	2		1		i				0	7		7.0	7		: _		Charles.Johnson
•	•		•						0	12		12.0	12		_		R.Ellison
0-	ယ -		ω-					J.Kuhn	00	6		16.0	<u></u>		<u> </u>		M.Grav
	111		166					J.Welson	00	n =		∆ 0.5	_∞ =		0 N		J.Banyard
0	နိယ		82		- 12			J.Starks	00	17		15.5	<u> </u>) N		G.Jennings
0	9		16		2			J.Janis	0	i∞		7.3	22		ယ		J.McKinnon
00	10		19		N 0			A.Quarless	00	₫ ⊼		9.0	27		ယပ		J.Wright
- - -	228	-1 2 2 3 3 3 3 3 3 3 3 3 3 3 3 3 3 3 3 3	2 2 4 1 1	:	. ω ζ			R.Cobb	00	; ; ; ; ;	_	14.3	575		340	Š	A.Thielen
3 8		6	1	۔ ک	5 3	r		PASS BECEIVING	3 8	ָ ה	_ =	۵ ر م	מ פ	≤	5) (1)	PASS RECEIVING
ມ ດ	1 112 2	ى د 6 9	27.6		, .	J 0	ນ ນັບ	Total	A 20	s	2	0	6/2/	333	3	44	Total
0.0	0 13		2/14	156		. `	, -	A. Rodgers	45.8	2	8	C	6/34	222	22	44	C.Ponder
곡	Ξ	٠	D		CMP YDS	. □	Ā	PASSING	RT	₹	rg LG	_	SK/YD		-	ATT 0	PASSING
2	29	5.6	156	_	28			lotal	_	=		4.4	11		25		lotal
0	: <u>-</u>		¦		-			M.Flynn)		!
0	ω		6		2			J.Kuhn	_	00		5.0	5		ω		C.Ponder
0	17		46		12			J.Starks	0	10		3.4	24		7		J.McKinnon
2	29		05	_	13			E.Lacy	0	⇉		4.8	72		15		M.Asiata
ď	LG	Ğ	DS /	լ,	Ŧ			RUSHING	₽	ច		ΑVG	YDS	~	Ä		RUSHING
		(n	Bay Packers	ã∨P	ત્રેreen E	ਹ						S	linnesota Vikings	sota	Vlinne	_	

MIAMI GARDENS, Fla. -- Aaron Rodgers stood facemask to facemask with a teammate, screaming in jubilation at the end of a hot, harrowing

Rodgers had the last word Sunday, throwing a 4-yard touchdown pass to Andrew Quarless with three seconds left to help the Green Bay Packers rally past the Miami Dolphins 27-24.

Green Bay twice gave up leads and trailed 24-17 before Rodgers directed consecutive drives of 68 and 60 yards for the victory. He overcame a fumble and a fourth-and-10 on the Packers' final possession, and taked an intentional spike before throwing a completion that set up the touchdown. Rodgers finished with three touchdown passes and 264 yards while committing no turnovers. The Packers (4-2) earned their third consecutive victory, won in Miami for only the second time ever and remained tied with the Detroit Lions atop the NFC North.

The Dolphins (2-3) lost despite the return of six starters who had missed playing time. They overcame deficits of 10-3 and 17-10 to take a 24-17 lead with nine minutes left when Ryan Tannehill hit Mike Wallace for a 5-yard score.

At that point the Packers appeared to be wilting on a typical fall day in the subtropics -- sunny, humid and 85 degrees.

The Packers kicked a field goal with 4:09 to go, making it 24-20, then forced a punt to start at their 40 with 2:04 left.

Rodgers fumbled when sacked, and teammate T.J. Lang recovered. That set up a fourth-and-10, but Rodgers threw to Jordy Nelson for 18 yards, then hit James Starks on third-and-10 for 10 yards.

With the clock running following another completion, Rodgers taked a spike before throwing to Davante Adams, who gained 12 yards before going

out of bounds with six seconds remaining.

Following a Dolphins timeout, Quarless easily outmaneuvered linebacker Philip Wheeler for the winning catch. Wheeler wasn't thrilled with the defensive scheme, which left him alone on the flank. Playing in his 100th regular-season game, Rodgers also threw for scores of 9 yards to Nelson and 5 yards to Randall Cobb. He has 15 touchdowns

passes and only one interception this season.

With the Packers' secondary depleted, Tannehill threw for two scores and 143 yards in the second half, but he was unable to run out the clock with a 24-20 lead. The Dolphins tried forupasses and ran only three times on their final possession.

Green Bay made a goal-line stand in the first quarter, stopping Miami three consecutive times at the 1, including on fourth down when Morgan Burnett tackled Knowshon Moreno for a loss. Casey Hayward intercepted Tannehill to set up a field goal.

The Packers enjoyed a 14-and-a-half-minute advantage in time of possession, a big change from other games this season. Their run defense was

ranked as the NFL's worst, but Miami's running backs totaled only 63 yards on 20 carries

OFFICIALS 2 — Referee: Bill Vinovich (52); Umpire: Paul King (121); Head Linesman: Phil McKinnely (10); Line Judge: Rusty Baynes (59); Side Judge: Jimmy DeBell (58); Field Judge: John Jenkins (117); Back Judge: Jim Quirk (63); Replay Official: Dale Hamer

STARTING LINEUPS

FIELD GOALS (made () & missed)	PLAY — QB 10 M.Flynn. INACTIVES — WR 11 J.Boykin, QB 16 S.Tolzien, CB 39 D.Goodson, LB 54 C.Bradford, LB 58 S.Barrington, C 72 G.Gerhart, DE 95 D.Jones.	78 D.Sherrod, WR 83 J.Janis, TE 86 B.Bostick, TE 89 R.Rodgers, LB 91 J.Elliott, DT 93 J.Boyd, LB/DE 96 M.Neal, DT 97 L.Robinson. DID NOT	S.Richardson, CB 29 C.Hayward, FB 30 J.Kuhn, RB 44 J.Starks, LB 53 N.Perry, LB 59 B.	GREEN BAY SUBSTITUTIONS — K 2 M.Crosby, P 8 T.Masthay, WR 13 K.Dorsey, S 21 H.Clinton-Dix, CB 24 J.Bush, RB 26 D.Harris, S 28	WR 18 R.Cobb FS 33 M.Hyde WF	27 E.Lacy SS 42 M.Burnett	12 A.Rodgers CB 31 D.House	17 D.Adams RCB 37 S.Shields	TE 81 A.Quarless LCB 38 T.Williams TE	75 B.Bulaga ROLB 52 C.Matthews	70 T.Lang MLB 57 J.Lattimore	63 C.Linsley BLB 50 A.Hawk	71 J.Sitton LOLB 56 J.Peppers	LT 69 D.Bakhtiari RDE 76 M.Daniels LT	WR 87 J.Nelson NT 98 L.Guion WF	Offense Defense	Green Bay Fackers
issed)	Goodson, LB 54 C.Bradford, LB 58 S.Barrington, C 72	J.Boyd, LB/DE 96 M.Neal, DT 97 L.Robinson. DID NOT	l.Jones, LS 61 B.Goode, DT 64 M.Pennel, G 65 L.Taylor, T	, S 21 H.Clinton-Dix, CB 24 J.Bush, RB 26 D.Harris, S 28	R 14 J.Landry S 27 J.Wilson	B 26 L.Miller S 20 R.Jones	17 R.Tannehill S 25	11 M.Wallace CB	E 42 C.Clay CB 21 B.Grimes	70 J.James	51 M.Pouncey	64 S.Satele	67 D.Colledge	71	R 82 B.Hartline LE 91 C.Wake	Offense Defense	Miami Dolphins
	Total 1	J.Peppers 0			FUMBLES FumL		Returns 1		(t'backs) 4	D.Harris 1	KICK RETURNS NO	netulio	D 0+	(L Dave)	(thack)		PUNT RETURNS NO
	0 1	0	0	1 0 0	ost Rec	Own	33		0	33	YDS	1	_		-		Ϊ.
			0	0 0	g								20 10				
۷is	_	_	_	0 0	IJ				0				>				
/isitor	2	2	0	0	Sp		33		0	33	LG	42	2	c	1 0	94	LG
Home	0 0	0	0	0 0	DBds	Out t	0		0	0	đ	_	>	c	> 0	0	₹
	_	_	_	_	_		_	_	_	_	_	_	-	_			_

			l
Visitor	Home	: Visitor	Home
Packers	Dolphins	Packers Dolphins	Olphin
TOTAL FIRST DOWNS	19	: FGs - PATs had blocked	o o
By Rushing	ഗ	Net Punting Average	22.
By Passing	12	TOTAL RETURN YARDS (not inc. kickoffs) . 51	
By Penalty	2	No. and Yards Punt Returns	0-0
THIRD-DOWN EFFICIENCY 8-17-47% 4-10-40%	4-10-40%	No. and Yards Kickoff Returns	
FOURTH-DOWN EFFICIENCY 1-1-100%	0-1-0%	No. and Yards Interception Returns	
TOTAL NET YARDS	349	PENALTIES Number and Yards	
Total Offensive Plays79	55	FUMBLES Number and Lost1-0	
Average gain per offensive play4.7	6.3	: TOUCHDOWNS 3	ω
NET YARDS RUSHING 121	112	Rushing0	
Total Rushing Plays34	23	: Passing 3	
Average gain per rushing play3.6	4.9	EXTRA POINTS Made-Attempts	3-3
Tackles for a loss-number and yards	3-12	Kicking Made-Attempts3-3	3-3
-		FIELD GOALS Made-Attempts2-2	<u>-</u>
!! ::		. 111 10:11:0:1	0

VISITOR: HOME:

Green Bay Packers Miami Dolphins

ω√|-C.Sturgis

~ ~ I**ω**

4104

M.Crosby

(43) (30)

			+3 10	-	Cilaywald
••	0	Had Blocked	0 0 1 3-10	0 0 0 1-10 1	C Hawward
••	0-42.0	er and Average	1 0 0 0-0	0 0 0 0-0 0	J.Bush
	٥ م م		1 0 0 0-0	1 0 0 0-0 0	A.Hawk
TIME OF POSSESSION	5-5-4	KICKOFFS Number-In EZ-Touchbacks 6-5-3	1 0-0 1 0 0 0-0	1 0 0 0-0 0	M.Daniels
: FINAL SCORE	7.4	Average gain per pass play	0 0 0 0-0	1 0 4 0-0 0 0 0 0-0 0	T.Williams
SAFETIES	31-20-2	_	1 0-0 1 0 0 0-0	2 0 5 0-0 1 0 1 0-0 0	J.Peppers
GOAL-TO-GO EFFICIENCY	244	Gross yards passing 264	0 0 0 0-0	1 1 5 0-0 0 0 0 0-0 0	M.Burnett
RED-ZONE EFFICIENCY	1-7	Times thrown - yards lost att. to pass	0 0 0 1-0	0 0 6 0-0 0 0 0	M.Hyde
: FIELD GOALS Made-Attempts	237	NET YARDS PASSING 248	0 0 2 0-0 0 0 0 0-0	3 0 7 0-0 1 0 0 0-0 0	L.Guion
Kicking Made-Attempts	3-12	4	2 0 0 2 0-0 1 0 0 0-0 1	0 0 0 0-0 1	H.Clinton-Dix
: EXTRA POINTS Made-Attempts	4.9	р	A TFLTT Sck QBH FF FR Int	A TELTT SCK QBH FF FR	
Passing	23	- 1	(official)	GREEN BAY DEFENSIVE STATISTICS	
Rushing	112	NET YARDS RUSHING 121	11-60, 2:01)	A.Quarless 4 yd. pass from A.Rodgers (M.Crosby kick) (Packers 4
: TOUCHDOWNS	6.3	Average gain per offensive play4.7	20 24	M.Crosby 30 yd. Field Goal (11-68, 5:04)	Packers 4
FUMBLES Number and Lost	55	Total Offensive Plays79	3:21) 17 24		
: PENALTIES Number and Yards .	349	TOTAL NET YARDS	.04)	3:44 R.Cobb 5 yd. pass from A.Rodgers	
No. and Yards Interception Returns	0-1-0%	FOURTH-DOWN EFFICIENCY1-1-100%	3:12)	11:48 J.Landry 11 yd. pass from R.Tai	
No. and Yards Kickoff Returns	4-10-40%		ω ω		
No. and Yards Punt Returns	2	By Penalty	.51)	1 10:09 J.Nelson 9 yd. pass from A.Rodgers (M.Crosby kick) (9-80, 4:51)	Packers
TOTAL RETURN YARDS (not inc	12	By Passing	Visitor Home	_	

NCY....

3-3-100% 3-5-60%

.37:12

27

3-4-75% 1-2-50% 0 24 22:48

0	1 0	0	0 0	_	_	Total	00	2 2	0 0	0 0	10	- 0	J.Peppers Total
	100	00	00	0 1	0 1	C.Willer O.Vernon	000	000				0 -	A.Rodgers T.Lang
≾ .	Opp FF Rec	4	n c Yds	Own	Own FumLost Rec	FUMBLES	Out	Yds 1	FF Rec	ds TD	₽₽	FumLos	FUMBLES
54	<u> </u>	45.5	91		Ν ω	(Tback) Returns	0	33	0	33.0	33	_	Returns
	, <u> </u>	0.0	0		0	D.Williams	0	0	0	0.0	0	4	(t'backs)
54	0	45.5	91	'		J.Landry	0	33	0	33.0	33		D.Harris
LG	FC	ΑVG	S	YDS	NS NO	KICK RETURNS	7	LG	FC	AVG	YDS	NS NO	KICK RETURNS
	2	0.0	0		0	Returns	0	24	0	20.5	41	2	Returns
	0	0.0	0			(t'back)							
	0 1	0.0	0 0		<u> </u>	(out of bounds)	0 0	0	0 0	0.0	0 -	→ r	(t'back)
ุด	್ಪನ	AVG		YDS	NS NO	PUNT RETURNS NO	⋼₫	ខ្ម	- FC	۵ ۸۷	YDS	NS NO	PUNT RETURNS
	22.0 1		42.3	127	ω	Total	53		30.4	34.4		Δ 1 ·	Total
0 0 0	2.0	22.0	42.3	127	ω ζ	B.Fields	53 0		30.4 1 0.0 0	43.0	172 A	A C	T.Masthay (blocked)
		0				lotal) c			0	K		lotal
				•		1	000	000	0.0	0 5	o <u> </u>		S.Shields
LG	AVG	YDS	∠	N O	SNC	INTERCEPTIONS	∍ T	ភ្នំ ភ្ន	AVG	YDS	- O	SNC	INTERCEPTIONS
2	5.0 12.2	5 244	N2	20		D.Sims Total	ω	28	11.0	264	24		Total
	14.0 8.0	± 4 €		<u> </u>		Da.Williams K.Moreno		7	5.5	=======================================	21		A.Quarless
- N N	135	348		ມເມເ		L.Miller	o c	10 28 10	51.6 5.6	58 11	ათი		R.Cobb
្ត 21 ៤	AVG	33 6	≾	, o o	VING	PASS RECEIVING J.Landry	∃	22 6	11.9 11.9	107 107	ο <mark>δ</mark>	VING	PASS RECEIVING J.Nelson
25	22 1	1/7	244	20	<u>م</u> م	Total	99.7	28 0	ω ω	3/16	24 264	42	Total
ص ت	∘ ⊒	SK/YD				PASSING		_	⋼∄	m	_		PASSING
40	4.9	112	_	23		Total	0	12	3.6	121	34		Total
							00	<u>ب</u> در	- 3. ○ 8	<u> </u>	4 4		J.Kuhn B.Cohh
51	1.7			6		K.Moreno	0	12	3.9	31	00		J.Starks
Δ.	16.3			ω:		R.Tannehill	0	9 :	4.9	34	7		A.Rodgers
14	ω :			14		LMiller	0	10	2.9	40	14		E.Lacv
_	AVG	VDS VDS	ATT YDS	ATT		RUSHING	5	<u>-</u>	AVG	ATT YDS A	YTT	<u> </u>	RUSHING

% 2-2-100% 0 0 17 38 11 29:49	EFFICIENCY	GOAL-TO-GO SAFETIES FINAL SCORE TIME OF POSS	255 24-19-0 9.3 7-7-5 5-55.2	248 39-22-1 5.3 3-2-2 7-53.9	ouchbacks	Gross yards passing	SS yards pass ATT-COMI Trage gain per OFFS Numl TS Number		0 0 0 0 0 0 0 0 0 0 0 0 0 0 0 0 0 0 0	5 00000	2 0-0 2 0-0 1 1-12 1 0-0 3-25	48 23 4	าร	D.House T.Williams N.Perry J.Boyd M.Neal		102000	ουυ44ωω 5: .:	0 0 1 1 0 0 0 0 0 0 0 0 0 0 0 0 0 0 0 0	J. Barrington M. Hyde J. Peppers S. Richardson C. Matthews J. Lattimore M. Pennel	S. Barring M. Hyde J. Pepper S. Richar C. Mattha J. Lattim M. Penna	
% - 2 2 2 2	Passing 2 EXTRA POINTS Made-Attempts 2-2 Kicking Made-Attempts 2-2 FIELD GOALS Made-Attempts 1-1 RED-ZONE EFFICIENCY 2-3-67%	Passing EXTRA POIN Kicking Mac FIELD GOAL RED-ZONE E	30 4.1 4-10 241 2-14	25 4.3 4-6 223 3-25	yards	Total Rushing Plays	ial Rushing Plarage gain per skles for a lost YARDS PAST res thrown - y	Z	1-21 0-0 0-0	OBH FF	3 2 0 0 0 0 0 0 0 0 0 0 0 0 0 0 0 0 0 0	I	iSTICS (و الا ard son sls	C.Hayward L.Robinson M.Daniels		GEN BAY COBH FF FR	7 6 7 9 E	o >	H.Clinton-Dix M.Burnett A.Hawk	H.Clinto M.Burna A.Hawk	
0 20 0	FUMBLES Number and Lost	FUMBLES N TOUCHDOW Rushing	56 6.5 122	67	Ÿ .	Total Offensive Plays Average gain per offensive play NET YARDS RUSHING	tal Offensive Perage gain per	Z 7				9) 4)	() (11-80, 5:2 (7-44, 2:57)	M.Crosby kic (G.Gano kick .Gano kick)	A.Rodgers (1 1 (5-33, 2:10) m C.Newton Anderson (G	d. pass from yd. Field Goa 3 yd. pass fro E. pass from E	D.Adams 21 v M.Crosby 34 K.Benjamin 1 B.Bersin 1 yd	3 10:20 3 0:08 4 9:39 4 1:24	Packers Packers Panthers Panthers	Pack Pack Pant Pant	
> 0 0 g	σ	No. and Yar No. and Yar No. and Yar	4-11-36% 0-0-0%		¥	By PenaltyTHIRD-DOWN EFFICIENCY FOURTH-DOWN EFFICIENCY TOTAL NET VARDS	By Penalty		0 14 0 21 0 28 3 28				(9-94, 5:57)	4:10)	E.Lacy 5 yd. run (M.Crosby kick) (9-56, 4-10) J.Starks 13 yd. run (M.Crosby kick) (5-62, 2:08) R.Cobb 3vd. pass from A Rodgers (M.Crosby kick) (9-94, 5:57) G.Gano 33 yd. Field Goal (8-65, 1:51)	un (M.Crosby d. run (M.Cro pass from A. Field Goal (i	E.Lacy 5 yd. I J.Starks 13 y R.Cobb 3 yd. G.Gano 33 yd	5:53 2:07 0:00	Packers Packers Packers Packers Panthers	Pack Pack Pack Pant	
6 7	ot inc. kick	Net Punting TOTAL RET	9 10	6			By Rushing By Passing		0 38 or Home 0 7	<u>.</u>		; ;	21 7 k) (6-80, 3:09	2 rive Info) M.Crosby kick	a Point) (Dr A.Rodaers (N	ption (Extr d. pass from	ackers Play Descr i J.Nelson 59 v	Green Bay Packers Otr Time Play C 1 11:51 J.Nelso		HOME: Team Packers	
o wi	Visitor Gs - PATs had blocked0-0	FGs - PATs	Home Packers	Visitor Panthers I		OWNS	TOTAL FIRST DO		Тo	(34) O 14 O 0		ာ မ	M.Crosby <u>2</u>	5	9		(33) thers	Carolina Pan	Ino TOR:	G.Gano VISITOF	
≾	Own Opp FumLost Rec Yds TD FF Rec 1 0 0 0 0 0 0 1 0 0 0 1 0 1 0 0 0 1 0 1 0	FUMBLES E.Lacy B.Bulaga Total	Out Out	Opp F Rec Yd	Yds TD I	Own mLost Rec 0 0 0	S Fu	FUMBLES C.Johnson Total	n, KB 26 9 B.Jones, 9T 97 DE 95	CB 24 J.Busl timore, LB 59 96 M.Neal, I 83 J.Janis,	3 K.Dorsey, LB 57 J.Latt :Iliott, LB/DE Gerhart, WR	oykin, WK 1; 53 N.Perry, rs, LB 91 J.E ord, C 72 G.	n, WK 11 J.Br I J.Starks, LB I S9 R.Rodge LB 54 C.Bradf	Made () &	FIELD GOALS (made () & missed)	d, FB 30 J.Ku or, T 78 D.Sh or, CB 37 S.Sh	NS — K 2 W 29 C.Haywar G 65 L.Taylı 16 S.Tolzier	GREEN BAY SUBSTITUTIONS — K. z. M. Crossy, P. 8. I. Mastriay, U.B.10 M.:Hynn, WK. 11. J. Boywn, WK. 13. K. Dorsey, CB 24. J. Bush., H. B. 26. D. Harris, S. 28. S. Richardston, C. B. 28. C. Hayward, F. B. 30. J. K. M. Hyde, R. B. 44. J. Bastris, I.B. 53. M. Perry, L. B. 57. J. Lattimore, L. B. 59. B. Jones, L. S. 61. B. Goode, D. T. 64. M. Pennel, G. 65. L. Taylor, T. 78. D. Sherrod, T. E. 86. B. Bostick, T. E. 89. R. Rodgers, L. B. 91. J. Elliott, L. B./DE. 96. M. Neal, D. T. 97. L. Robinson. INACTIVES. — Q. B. 16. S. Tolzien, C. B. 37. S. Shields, C. B. 39. D. Goodson, L. B. 54. C. Bradford, C. 72. G. Gerhart, WR. 83. J. Janis, DE. 95. D. Jones. FIFILD GOAL S. (made () & misseed)	arris, S 28 S. 31 B.Goode, I bbinson. INA	D.Harris, LS 61 B. LRobins D.Jones	
	3 38 12.7 NO YDS AVG 1 9 9.0 2 0 0.0 1 9 9.0	Returns KICK RETURNS D.Harris (t'back) Returns	12 0 G TD 31 0 31 0	000 .	9.0 AVG 27.5 0.0 27.5	4 36 NO YDS 2 55 5 0 2 55	RETURNS	Returns KICK R C.Brown (t'back) Returns	J.Peppers T.Williams D.House M.Burnett H.Clinton-Dix	B 31 D.H B 31 D.H B 21 H.C	ROLL LCB RCB SS FS	B.Bulaga A.Quarless R.Cobb A.Rodgers E.Lacy	TE 81 WR 18 QB 12 RB 27			A.Cason M.White R.Harper T.DeCoud C.Godfrey	RCB 23 RCB 23 SS 41 FS 21 CB 30	G.Olsen K.Benjamin C.Newton E.Dickson J.Stewart	88 G.Ulsen 13 K.Benjan 1 C.Newto 84 E.Dickso 28 J.Stewar	RB TE BB	
	2 38 19.0 0 1 0 0.0 0 2 0 0.0 0 2 0 0.0 0	R.Cobb M.Hyde (downed) (t'back)	111 0 12 0 0 0	000	0.055	2 19 2 17 1 0	Ī	B.Bersin C.Brown (t'back)	M.Daniels C.Matthews A.Hawk S.Barrington	50 58 58	RDE LOLI BLB MLB	D.Bakhtiari J.Sitton C.Linsley T.Lang	170379			S.Lotulelei W.Horton L.Kuechly T.Davis	58968	co er idler	75 F.Velas 67 R.Kalil 70 T.Turne 78 N.Chan	RT RG	
N20	5 276 55.2 44.0 5 276 55.2 44.0	T.Masthay Total	2 67 2 67	TB = 7 2 .7 2 .7 2 .7 2	AVG NE 53.9 42 53.9 42	NO YDS		B.Nortman Total	fense J.Boyd I Guion	e.	Green Bay Packers ie DE 93	Grense J.Nelson D Adams	87 17			nse C.Johnson	95 95	arolina Par nery	Offens 82 J.Cc	WR.	
21 21	NO YDS 1 21 1 21	INTERCEPTIONS C. Hayward Total	0 G	AVG LG 0.0 0	O SGA	0 N	PTION		nan (32); Side	e: Jeff Bergn ike Wimmer); Line Judgı y Official: M	McGrath (5) (133); Repla	nesman: John eve Freeman i PS	ch Hannah (40); Head Linesn mp (55); Back Judge: Steve STARTING LINEUPS	emp (55); Bai	; Umpire: But Judge: Alex K	Triplette (42) k (41); Field ,	S — Referee: Jeff Triplette (42); Umpire: Butch Hannah (40); Head Linesman: John McGrath (5); Line Judge: Jeff Bergman (32); Side Judge: Boris Cheek (41); Field Judge: Alex Kemp (55); Back Judge: Steve Freeman (133); Replay Official: Mike Wimmer STARTING LINEUPS	OFFICIALS — Judg	<u> </u>	
5 9 - 2 4 7 9	10 255 13.0	A. Quariess J. Starks K. Dorsey B. Bostick R. Rodgers	o 000			° 12 ×	ī ms		ated as he wa	all the way into luarter. seemed agito	t in the first c	with 5:53 lef With 5:53 lef Year swung l ackers.	nd a 14-0 lead nd a 14-0 lead Player of the wered by the P	I touchdown all touchdown all on's Defensive a fumble reco	ay for a 5-yard ay for a 5-yard er. Last seaso a scramble for	stepping his warew. The third quart	ith Lacy high- ith Lacy high- as the deficit g sjected late in ge Steve Freen	ext drive ended waxt drive waxt function mounted a known waxt function wax	Areen Bay's nu Green Bay's nu Carolina's frus Linebacker Lu Tained from be	restr	
59t 21t	121 10 10 10 10	R.Cobb J.Nelson E.Lacy D.Adams	0 0-0	7.0 7.0 3.1 3.2 7.0 3.2 3.3	32265	, , , , , , ,	G.Olsen K.Benjamin J.Cotchery B.Bersin		alties. Rodger	a 13-yard scc k-to-back pen	Benjamin for listled for bac	ceiver Kelvin e Panthers. thers were wh	ewton found re	uarter after Ne verything wen the first drive down pass.	when nearly evackers' 28 on the long toucho	with 9:39 left in the first half, and the first half and the first half.	st touchdown the Packers i back to third- 2 before findi	inally got their fir ing went right for ushed Green Bay irds on third-and	The Panthers in the Panthers i	scra	
_ ≍o≍ឆ	T CMP YDS SK/YD 2 19 255 2/14 2 0 0 0/0 2 0 0 0/0 4 19 255 2/14 NO YDS	PASSING A.Rodgers M.Flynn Total PASS RECEI	IN RT 1 72.6 0 116.1 1 82.0 G TD	TD LG 1 32 1 12 2 32 VG 16	DS SK/YD . 205 3/25 205 3/25 43 0/0 248 3/25 YDS A	CMP YI 17 2 5 22 2	NG ATT on 31 rson 8 rson 39		150 or more ir e than enough vin their fourth	th a rating of livera saw mon ked back to v	UFL history wi a coach Ron F ind never loo	et in 1964. nd player in N more. Carolina oring strike a	chise record so s just the seco ht he could do o r a 59-yard so	rr for the francers said he was said he was sit in 2007. It in 2007. Rodgers though rdy Nelson for first quarter.	tying Bart Star and the Packe and also did Brady also did seasons ago. R sected with Jor	n interception, ating of 154.5, ating of 154.5, ingland's Tom there than three Rodgers conr	ame without a quarterback r season. New I season be ers is much be st series after rks each adder	It was Rodgers sixth straight game without an interception, tying Bart Start for the franchise record set in 1864. Rodgers finished Sunday with a quarterback rating of 154.5, and the Packers said he was just the second player in NFL history with a rating of 150 or more in two of the first seven games of the season. New England's Tom Brady also did it in 2007. Coach Mike McCarthy said Rodgers is much befter than three seasons ago, Rodgers thought he could do more. Carolina coach Ron Rivera saw more than enough. The Packers scored on their first series after Rodgers connected with Jurdy Nelson for a 59-yard scoring strike and never looked back to win their fourth straight. Eddle Lacy and James Starks each added rushing touchdowns in the first quarter.	t was Rodger Rodgers finish of the first sev Coach Mike Mo The Packers s	two strai	
	1 2 2.0 2 -1 -0.5 3 -3 -1.0 30 122 4.1	R.Cobb D.Harris M.Flynn Total	0	4.3	108	25			touchdown fo th quarter witl	ourth-quarter ırly in the four	yards and a f ore leaving ea	ssed for 205 y	tempts. He pas s 19 of 22 for 2	e season. g on seven att	formance of the large of the la	complete peri t week, had 4: t the Carolina	e team's mos 17 carries las asterful agains	Cobb said it might have been the team's most complete performance of the season. Newton, who had a career-high 17 carries last week, had 41 yards rushing on seven attempts. He passed for 205 yards and a fourth-quarter touchdown for Carolina (3-3-1). Carolina (3-3-1). His Packers counterpart was masterful against the Carolina defense. The 2011 MVP was 19 of 22 for 255 yards before leaving early in the fourth quarter with the game well in hand.	Cobb said it m Vewton, who I Ilina (3-3-1). His Packers or Jame well in h	Caro	
	7 36 5.1 3 21 7.0 2 4 2.0	J.Starks A.Rodgers	9 0		41 17	5	on innaya	e C.Ogbonnaya	eliminated the	ad at halftime	le 25-point le	series, and th	its first three	Bay scored on	wton. Green B	erback Cam Ne	limited quart	d at halftime. ing Packers (5-2) ers' ground gam	ling a 28-3 lea The sure-tackl at of the Panth	builc	
	Green Bay Packers ATT YDS AVG 12 63 5.3	RUSHING E.Lacy		8 AVG LG 3.8 18	Carolina Panthers ATT YDS /	Carolin ATT	ing.		rolina Panthers lominated afte	day overthe Ca d Green Bav c	8-17 win Suno ix catches an	i Green Bay's 3 d a score on s	cond quarter of	ration in the se ers. secondary for	au Leap. uchdown celeb f for the Packe d the Carolina :	on his Lambed ring his post-to wless first halt Cobb torche	bb got messy er's uniform du n otherwise fla chdown passes	GREEN BAY, Wis Randall Cobb got messy on his Lambeau Leap. A fan spilled ketchup on the receiver's uniform during his post-buchdown celebration in the second quarter of Green Bay's 38-17 win Sunday over the Carolina Panthers. It was about the only stain on an otherwise flawless first half for the Packers. Aaron Rodgers threw three touchdown passes. Cobb torched the Carolina secondary for 121 vards and a score on six catches and Green Bay dominated after	GREEN BAY, V A fan spilled ke' t was about tl Aaron Rodgers		

J.Lattimore M.Pennel

Totals

Had Blocked

0

J.Bush

23334133568

NEW ORLEANS - The Saints were deflated in Detroit one week. Sublime in the Superdome the next.

And just like that, Drew Brees and the suddenly resurgent New Orleans Saints have first place in the NFC South division within their immediate grasp.

Brees completed 27 of 22 passes for 311 yards and three touchdowns. New Orleans defense produced big plays in the clutch and the Saints ended the Green Bay Parkers' four-game winning streak. 44-23 on Sunday right.

Rookie receiver Brandin Cooks had a 50-yard touchdown ratch and a 4-yard scoring run, and tight end Jimmy Graham caught a touchdown pass. The Saints (3-4) pulled even in victories with Carolina (54-41), settling up a Thursday night.

Rodgers, who also complained of a sore hanstring, called the Packers grands, was picked off twice on tipped passes and sacked three times. He still passed for 418 yards, including a Cyvard touchdown pass to Randal Coob, but it was not hearly enough to prevent the Packers (5-3) from falling a game behind WFC North leader Defroit.

Rodgers, who also complained of a sore hanstring, called the Packers grands, was picked off twice on tipped passes and sacked three times. He still passed for 418 yards, including exposure to further injury. McCarthy also dismissed the lides that the raucous environment in the Superdome, where the Saints are unbeaten since 2012, was an over-riding factor.

Saints coach Shan Payton wasn't complaining about the 491 net yards this defense gave up, given the big plays the unit produced.

Except perhaps in the puniting game - because there were no punit by either team, marking only the third time that's happened in NFL history. It has now happened believe to the packers starting of the Packers starting on the packers of the pack

OFFICIALS — Referee: Ed Hochuli (85); Umpire: Richard Hall (49); Head Linesman: Patrick Turner (13); Line Judge: John Hussey (35); Side Judge: Keith Washington (7); Field Judge: Adrian Hill (29); Back Judge: Scott Helverson (93); Replay Official: Tom Sifferman

. 궁랑도록할	æ	≘ ⊼	2 7	٦ ٦	To	7	\tau	≽⊱₽¤	0 m 10	אַ אַ	ס ⊲ ∶	≓	Ę.		Þ	im 2	_
FUMBLES M.Flynn L.Guion T.Williams Total	Returns	KICK R (t'backs)	PUNT Returns	PUNTING Total	Total	ATE:	Total	R.Cobb R.Rodgers J.Nelson A.Quarless	PASS R E.Lacy D.Adams	M.Hynn Total	PASSING A.Rodgers	Total	D.Harris	J.Starks	A.Rodgers	E.Lacy	2
ims ims	S	S)	S REI	ING.		ÇEF		jers jn less	ns REC	_	ers ING		S	S	jers	9	5
		KICK RETURNS (t'backs)	PUNT RETURNS NO Returns 0			INTERCEPTIONS			PASS RECEIVING E.Lacy D.Adams								
Fum 0 1			Ś	0 N		SN			ING	40	. 39 A						
	00	_∞ N	o ō														ត
Own Lost Rec 1 0 0 0 0 0 1 0		YDS	YDS	YDS	0	Ö	29	0480	. √ ∞ ŏ	29	28 418	19	2	N	2	<u>ا</u> ع	een
o c Yd	0	o ග	୦ ଊ	AVG 0.0		~			~	426						_	Вау
0 0 0 1	0.0	AVG 0.0	AVG		0	YDS	426	126 58 25	123 123	1/5 4/24	3/19	89	4	. _{(J1}	21	59	Green Bay Packers
1010 5	0	O 11/	ر⊿ ⊖	0.0		AVG	14.7	(0 8 ¹ 2	AVG 15.4		. − G G – c	_			1	4.5	(ers
Opp Rec 0 1 0 1 1	0	o Ö	o FC	о Т В	0.0	<u>ه</u>	1.7	5355	15.4 10.7	-1		4.7	2.0	2.5	10.5	4.5	5
		_	_			_	71	4 N N	o-	70t	70t 0	_			<u>.</u>		-
0000 #	0	₀	៰៰	IN20	0	LG	70t	70t 22 13	. 6 51 ©	20	~ ₹	19	4	. ω	14t	19	ס
DBds 0 0	_	。 ដ	о Т	ု ပ		급			.	94.4	93.8					_	4
	0	0	00	o Ω	0	D	_	000-	000	+> C	. w -1	_	0	0	_	0	,
																	_
F.L. E.L. K.E. P.H. Tota	Ret	(a) (a)	Retu	Tota	C.V	23	J.H. Tot		J.G.C. P	Tot	D.B	A.J. Tot	E C	D.B	T.C	≥ 2	<u> </u>
FUMBL E.Lorig K.Edebali P.Haralso Total	Returns	(out of bu	PUNT R Returns	PUNTIN Total	C.White Total	INTERC	A.Johnso J.Hill Total	K.Stills M.Colsto T.Cadet E.Lorig	B.Cooks J.Grahan	Total	D.Brees	A.Johnsc Total	B.Cooks E.Loria	D.Brees	T.Cadet	M.Ingran	
FUMBLES E.Lorig K.Edebali P.Haralson Total	Returns	(out of bounds	PUNT RETU Returns	PUNTING Total	C.White Total	INTERCEPT	A.Johnson J.Hill Total	K.Stills M.Colston T.Cadet E.Lorig	PASS RECE B.Cooks J.Graham	Total	PASSING D.Brees	A.Johnson Total	B.Cooks E.Loria	D.Brees	T.Cadet	M.Ingram	BIIGUINO
FUMBLES FUELLOTIS E.Loris K.Edebali P.Haralson Total	Returns	KICK RETURNS (out of bounds)	PUNT RETURNS Returns	TING	C.White Total	INTERCEPTION	M.Higram A.Johnson J.Hill Total	K.Stills M.Colston T.Cadet E.Lorig M.Ingram	PASS RECEIVIN B.Cooks J.Graham	Total	NG	A.Johnson Total	B.Cooks E.Loria	D.Brees	T.Cadet	M.Ingram	BIISTING
L ES Fum 1 1 1 1 1 1 300 0	Returns 0	KICK RETURNS NO (out of bounds) 1	PUNT RETURNS NO Returns 0	TING NO	C.White Total	INTERCEPTIONS	J.Hill Total	K.Stills M.Colston T.Cadet E.Lorig M Ingram	PASS RECEIVING B.Cooks J.Graham	Total 32	NG ATT 32	A.Johnson Total	E.Loria	D.Brees	T.Cadet	M.Ingram	
L ES Fum 1 1 1 1 1 1 300 0	Returns 0	RETURNS NO	RETURNS NO	TING NO	C.White Total		A.Johnson J.Hill Total	K.Stills M.Colston T.Cadet E.Lorig	RECEIVING	32	NG ATT 32	son .	E.Loria	D.Brees	T.Cadet	٥	
LES FumLos 1 1 1 1 0 500 1	Returns 0 0	RETURNS Dounds)	PUNT RETURNS NO YDS Returns 0 0	TING NO YDS	C.White 1 Total 2	INTERCEPTIONS NO	A.Johnson 1 J.Hill 27 Total 27	K.Stills 4 M.Colston 4 T.Cadet 4 E.Lorig 1	PASS RECEIVING NO B.Cooks J.Graham 5	32 27	NG ATT CMP 32 27	A.Johnson 2 Total 31	E.Loria 2	D.Brees 1	T.Cadet 1	M.Ingram 24	
L ES Fum 1 1 1 1 1 1 300 0	0 1	RETURNS NO YDS A	RETURNS NO YDS	TING NO	ite 1	NO YI	A.Johnson 1 J.Hill 1 Total 27 31	9 9 9 9 9 9 9 9 9 9 9 9 9 9 9 9 9 9 9	RECEIVING NO	32 27 311	NG ATT CMP YDS 32 27 311	son 2 31	~			24	
Own LES FumLost Rec Yds TD 1 1 0 0 0 0 0 0 0 0 0 0 0 0 0 0 0 0 0	Returns 0 0 0.0	RETURNS NO	RETURNS NO	1TING NO YDS AVG	C.White 1 0 Total 2 10	NO YDS	A.Johnson 1 2 3 J.Hill 2 2 311	K.Stills 4 47 49 M.Colston 4 49 1.Cadet 4 40 E.Long 1 3 5 M.Longon 1 3 5	RECEIVING NO YDS 3 6 94 5 59	32 27	NG ATT CMP 32 27	son .	B.Cooks 1 4 E.Loria 2 3	D.Brees 1 6		24 172	New Orleans Sain
Own Own TD FF 1 0 0 0 0 III III 0 0 0 0 0 Son 1 1 0 0 0 0 1 1 1 0 0 0 0	0.0	TETURNS NO YDS AVG Dounds) 1 0 0.0	RETURNS NO YDS AVG	1TING NO YDS AVG NET 0 0.0 0.0 0.0	ite 1 0	NO YDS	nson 1 2 2 1 2 2 3 11	on 4 57 4 49 4 40 1 5	RECEIVING NO YDS / 3 6 94 3 5 59	32 27 311	NG ATT CMP YDS 32 27 311	son 2 1 31 193	- c 4 &	. 1	1 7	24 172	New Orleans Sain
Own LES FumLost Rec Yds TD 1 1 0 0 0 0 0 0 0 0 0 0 0 0 0 0 0 0 0	0 1	THE TURNS NO YDS AVG FOOD 1 0 0.0	RETURNS NO YDS	1TING NO YDS AVG	ite 1	NO YDS	nson 1 2 1 2 1 2 1 2 1 2 1 2 1 2 1 2 1 1 2 1 2 1 1 2 1 1 2 1 2 1	on 4 57 4 49 4 40 1 5	RECEIVING NO YDS A	32 27 311 2/9 3	NG ATT CMP YDS SK/YD TD 32 27 311 2/9 3	son 2 1 31 193	~	. 1	1 7	24	New Orleans Sain
Own Own TD FF 1 0 0 0 0 III III 0 0 0 0 0 Son 1 1 0 0 0 0 1 1 1 0 0 0 0	0.0	Parturns NO YDS AVG FC Dounds) 1 0 0.0 0	RETURNS NO YDS AVG FC	TING NO YDS AVG NET TB	ite 1 0	NO YDS AVG I	nson 1 2 2.0 1 2 2.0 27 311 11.5	on 4 49 712.3 on 4 49 712.3 1 40 10.0 1 3 3.0	RECEIVING NO YDS AVG I 8 6 94 15.7 1 m 5 59 11.8	32 27 311 2/9	NG ATT CMP YDS SK/YD TD LG 32 27 311 2/9 3 50t	son 2 1 31 193	2 4 4.0	1 6 6.0	1 7 7.0	24 172	New Orleans Saints
Own Opp Own Opp The Control of the C	0.0	TETURNS NO YDS AVG Dounds) 1 0 0.0	RETURNS NO YDS AVG FC L	TING NO YDS AVG NET TB IN20	ite 1 0 10.0 2 10 5.0	NO YDS AVG I	nson 1 2 2.0 1 2 2.0 27 311 11.5	on 4 49 712.3 on 4 49 712.3 1 40 10.0 1 3 3.0	RECEIVING NO YDS AVG 8 6 94 15.7 m 5 59 11.8	32 27 311 2/9 3 50t 0	NG ATT CMP YDS SK/YD TD LG 32 27 311 2/9 3 50t	son 2 1 0.5 31 193 6.2	2 4 4.0	1 6 6.0	1 7 7.0	24 172 7.2	New Orleans Saints
Own Opp Opp Opp Opp Opp Opp Opp Opp Opp Op	0.0	Parturns NO YDS AVG FC Dounds) 1 0 0.0 0	RETURNS NO YDS AVG FC	TING NO YDS AVG NET TB	ite 1 0 10.0 2 10 5.0	NO YDS AVG I	nson 1 2 2.0 1 2 2.0 27 311 11.5	on 4 49 712.3 on 4 49 712.3 1 40 10.0 1 3 3.0	RECEIVING NO YDS AVG 8 6 94 15.7 m 5 59 11.8	32 27 311 2/9 3 50t	NG ATT CMP YDS SK/YD TD 32 27 311 2/9 3	son 2 1 0.5 31 193 6.2	2 4 4.0	1 6 6.0	1 7 7.0	24 172 7.2	New Orleans Saints

_	0	0	0	0	0	0	→ [Ħ				-			1			-		Visitor		Ю	(37)
_	0	0	0	0	0	0	0	3		23	23 -	: 5 6	16	6	2 2	<u>α</u>	5	5 V	7	Q (00	o∣∓	
2	9	0-0	0-0	0-0	0-0	0-0	2	n +												Home		Tota	
ω	0	0	0	0	0	0	0	5		44	37	370	23	62	3 2	10	-	77	0	ne :	440	3 <u>s</u>	
	Had Blocked	PUNTS Number and Average 0-0.1	KICKOFFS Number-In EZ-Touchbacks 6-4-	Average gain per pass play		Gross yards passing	Times thrown - yards lost att. to pass	NET YARDS PASSING 402	Tackles for a loss-number and yards	Average gain per rushing play4.	Total Rushing Plays	NET YARDS RUSHING 81	Average gain per offensive play	Total Offensive Plays	TOTAL NET YARDS491	FOURTH-DOWN EFFICIENCY1-2-50%	THIRD-DOWN EFFICIENCY 1-7-14%	By Penalty	By Passing11	By Rushing	TOTAL FIRST DOWNS 2:	Packers	Visitor
	0	0	4			6	4	22	4	.7	9	39	· 00	డ	7	%	% 6-	2	6	Οī	ŭ	Ś	٦
	0	0-0.0	8-8-8	8.9	32-27-0	311	2-9	302	3- 3-	6.2	<u>3</u>	193	7.6	65	495	0-1-0%	6-10-60%	2	15	⇉	28	Saints	Home
		••	TIME OF POSSESSION28:21	FINAL SCORE	SAFETIES	: GOAL-TO-GO EFFICIENCY0-2-0% 2-2-100%	RED-ZONE EFFICIENCY 1-4-25% 2-	: FIELD GOALS Made-Attempts3-3	Kicking Made-Attempts	EXTRA POINTS Made-Attempts2-2	: Passing	Rushing1	TOUCHDOWNS 2	FUMBLES Number and Lost1-1	PENALTIES Number and Yards8-84	No. and Yards Interception Returns	No. and Yards Kickoff Returns	No. and Yards Punt Returns	TOTAL RETURN YARDS (not inc. kickoffs) 0	Net Punting Average	FGs - PATs had blocked0-0	Packers	Visitor
			31:39	44	0	?-100%	2-6-33%	ა ა	5-5	5-5	ω	2	5	<u>-</u> 1	4-35	2-10	0-0	0-0	10	0.0	0-0	Saints	Home

S.Barrington M.Daniels H.Clinton-Dix M.Hyde A.Hawk T.Williams C.Hayward D.House

404-2200

0000000

L.Guion
C.Matthews
S.Richardson
M.Pennel
J.Lattimore

51 10 10 13 4 F 0213221

Sck 0-0 0-0 0-0 0-0 0-0 0-0 0-0

M.Neal J.Peppers

GREEN BAY DEFENSIVE STATISTICS (official)



SREEN BAY, Wis. -- Aaron Rodgers had a record-setting night for the Green Bay Packers. The Chicago Bears' season is quickly turning into a nightmare. Rodgers threw six touchdown passes to tie the franchise game record and match the NFL record for a half, and the Packers routed the reeling Bears 55-14

on Sunday night.

A contribution peaces was 18 of 27 for 315 yards, throwing touchdown passes of 73 and 40 yards to Jordy Nelson to help the Packers (6-3) open a 42-0 halftime lead.

Rodgers was 18 of 27 for 315 yards, throwing touchdown passes of 73 and 40 yards to Jordy Nelson to help the Packers (6-3) open a 42-0 halftime lead.

Rodgers was 18 of 27 for 315 yards, throwing touchdown passes of 72 with Matt Flynn and matched the NRL mark for a half set by Galkand's Daryle Lamonica in 1965. The 190th meeting of the NRL soldest indiry turned into an old-fashlonder blowout, and Rodgers watched most of the second half from the sideline in a kint app. A night full of mileschose included Rodgers' Rodgers have fire the second half throm the sideline in a kint app. A night full of mileschose in Julia Rodgers watched most of the second half throm the sideline in a kint app. A night full of mileschose in Julia Rodgers watched most of the second half started with Denver's Peyton Manning and Rodgers' Rodgers or Predecessor in Green Bay. Brett Favre. Rodgers looked just fine two weeks after tweaking his left hamstring in a loss to New Orleans.

Both teams were comming of the Spoints in the first half in a 51-23 loss to the Patriots, the Bears set a dublous franchise record by living up 42 points in a half. Embatted quarefack, kay outlier was on his way to having another night to forget at Lambeau Field with two first-half turnovers. He has thrown 12 interceptions in four career games in Titletown.

Cutlet was 22 of 37 for 272 yards. His performance surely worn ease the withering criticism the quarterback has faced back home in Chicago. Licius the misery was only just beginning for the Chicago secondary.

Rodgers found Nelson for 43-94 conceited with 1991 end Andrew Quarters. A screen pass to Eddie Lacy on Green Bay's next possession turned into another catch-and-run for a 56-yard score and a five-touchdown lead.

A Jeff Markers was only with the proceits was wither Cobb hald roughles on a 4-yard socing strike with 3:39 lef

OFFICIALS — Referee: Craig Wrolstad (4); Umpire: Roy Ellison (81); Head Linesman: Mark Hittner (28); Line Judge: Tony Michalek (115); Side Judge: Tim Podraza (47); Field Judge: Steve Zimmer (33); Back Judge: Lee Dyer (27); Replay Official: AI Hynes

STARTING LINEUPS

Mathews Mathematical Registration Mathematical Regis	VISITOR: Chicago Bears Team Packers 1 353 A.Quartess 4 vt. pass from A.Rodgers (M.Crosby kick) (12-71, 5-44) Packers Packers Packers 1 353 A.Quartess 4 vt. pass from A.Rodgers (M.Crosby kick) (12-71, 5-44) Packers Packers Packers 2 14-48 Packers 2 14-79 Packers 2 12-99 J.Nelson 73 vt. pass from A.Rodgers (M.Crosby kick) (4-54, 1-30) Packers Packers 2 4-48 Packers 3 10-48 Packers 4 10-41 R.Crosb 18 vt. pass from A.Rodgers (M.Crosby kick) (3-72, 03-4) Packers 4 10-41 C.Halward 82 vt. interception returm (M.Crosby kick) (3-75, 3-04) Packers 4 10-41 Packers 4 10-41 C.Halward 82 vt. interception returm (M.Crosby kick) (0-0, 0-14)	GREEN BAY SUBSTITUTIONS — K 2 M.Crosby, P 8 T.Masthay, 0B 10 M.Flynn, WR 11 J.Boykin, WR 17 D.Adams, CB 24 J.Bush, RB 26 D.Harris, S 28 S.Ricihardson, CB 29 C.Hayward, FB 30 J.Kinhn, CB 31 D.House, RB 44 J.Starks, LB 86 S.Barrington, LB 59 B.Jones, LS 61 B.Goode DT 64 M.Pennel, G 65 L.Taylor, C 72 G.Gerhart, C/G 73 J.Tretter, TF 86 B.Bostick, LB 91 J.Elliott, DT 93 J.Boyd, DE 95 D.Jones, LB/DE 96 M.Neal. INACTIVES — 0B 16 S.Tolzien, CB 39 D.Goodson, LB 54 C.Bradford, LB 57 J.Lattimore, T77 J.Meredith, WR 83 J.Janis, DT 97 L.Robinson. FIELD GOALS (made () & missed)	17 A.Jeffery 19 J.Morgan 6 J.Cutter 22 M.Forte	M.Ola DT 92 R.Garza DE 69 K.Long LB 55 J.Mills LB 58	Chicago B Offense 15 B.Marshall 74 J.Bushrod
(Official) UI A TELTI Sck OBH FF FR Int PD 2 0 0 2 0-0 0 0 0-0 0 1 1 0 2 0-0 0 0 0-0 0 0 2 0 2 0-0 0 0 0-0 0 0 2 0 2 0-0 1 0 0 0-0 0 1 0 0 1 0-0 0 0 0-0 0 1 0 0 1 0-0 0 0 0-0 0 1 0 0 1 0-0 0 0 0-0 0 1 0 0 1 0-0 0 0 0 0-0 0 1 0 0 1 0-0 0 0 0-0 0 1 0 0 1 0-0 0 0 0-0 0 1 0 0 1 0-0 0 0 0-0 0 1 0 0 1 0-0 0 0 0-0 0 1 0 0 1 0-0 0 0 0-0 0 0 1 0 1 0-0 0 0 0-0 0 0 1 0 1 0-0 0 0 0-0 0 0 1 0 1 0-0 0 0 0-0 0 0 1 0 1 0-0 0 0 0-0 0 0 1 0 1 0-0 0 0 0-0 0 0 1 0 1 0-0 0 0 0-0 0 0 1 0 1 0-0 0 0 0 0-0 0 0 1 0 1 0 0 0 0 0-0 0 0 1 0 1 0 0 0 0 0 0-0 0 0 1 0 1 0 0 0 0 0 0-0 0 0 1 0 0 0 0 0 0 0-0 0 0 1 0 0 0 0 0 0 0-0 0 0 1 0 0 0 0 0 0 0-0 0 0 1 0 0 0 0 0 0 0-0 0 0 1 0 0 0 0 0 0 0-0 0 0 1 0 0 0 0 0 0 0 0 0 0 1 0 0 0 0 0	(20) (52) 3 4 OT Total 7 0 55 Visitor Home 0 14 0 28 0 28 0 45 0 45 7 45 7 7 45 7 85		81 A.Quarless RCB 37 S.Shields 18 R.Cobb CB 33 M.Hyde 12 A.Rodgers SS 42 M.Burnett 27 E.Lacy FS 21 H.Clinton-Dix	ri LOLB 56 J.Peppers BLB 50 A.Hawk MLB 52 C.Matthews ROLB 53 N.Perry LCB 28 T.William	Green Bay Packers Offense Defense 87 J.Nelson NT 98 L.Guion 89 R.Rodgers RDE 76 M.Daniels
Total Rushing Plays	By Rushing	nel d	•	ns SETURNS NO	PUNTING NO P.O'Donnell 4 Total 4 PUNT RETURNS NO
ay	Visitor Home Bears Packers 21 21 21 21 21 21 21 21 31 42 21 21 42 21 21 43 42 21 21 43 42 21 21 43 451 451 68 64 64 61 68 7.0	FumLost Hec Yds ID HF Hec Yds ID Bds 1 1 0 1 0 0 0 0 0 0 1 1 0 0 0 0 0 0 0 0	28.8 0 101t	- 10	YDS AVG 171 42.8 171 42.8 YDS A

36.0 107 2-16 1-20 2-91 5-50 1-1 7 7 0 6 6 1 1 1 1 7 7-7

1-3-33% 3-6-50%

									• • •	Home		\ \ \ \ \ \ \ \ \ \ \ \ \ \ \ \ \ \ \	_					
0	0	_	0 2	0	0	-	_	Total	<u> </u>	0	0		_ ,	0			2	Total
0	0	0	_	0	0	C	0	J.BOYKIN		00	o c	ے د	o -	00	0 0	o c	00	E.Briggs B.Miindv
0	0	, <u> </u>		0	0	0	0	J.Peppers		0	0	0	. 0	0	0	_	, <u> </u>	J.Cutler
0	0	0	0	0	0	_ :	_	R.Cobb	_	0		0	0	0	_ ;	0	_	P.O'Donnell
TDB C	Yds	FF CPP Rec	Ŧ	s H	ec Yd Yn	Own umLost Rec	i E	FUMBLES F	_	Out DBds	Yds T	R Cpp	7	is TD	Rec Yo	ost Rec	FumL	FUMBLES
,	20		0	20.	20)	_	Returns	_	.	101t	0		28.8	288)	10	Returns
_		0	0	0	0		_	(t'back)	_									
_	0	_	0	0.	0		. 0	R.Rodgers	_									
_	20	0	0	20.0	20		_	D.Harris	_		101t	0	J	28.8	288	0	1	C.Williams
	ا ا	C		AVG	YDS		N N	KICK RETURNS	_	. 🗖	LG	, F		AVG	YDS		ON SNE	KICK RETURNS
`	. 7	0			6			Keturns	_	۔ ا	13	_		6	13	-		Returns
	, .	0			, c) N	(out of bounds)				· C	1 C			-		S.Holmes
	5	o		0.0	ō) N	A.Copp	_		- -		<i>-</i>	0.0	5	٠-		C.WIIIdilis
	֓֞֓֞֜֝֓֓֓֓֓֓֓֓֓֓֓֓֓֓֓֓֓֓֓֓֓֓֓֓֓֓֡֓֓֓֓֓֓֓֡֓֜֓֡֓֡֓֡֓֡֓֜֓֡֓֡֡֡֡֓֜֡֡֡֓֜֡֡֡֓֜֜֡֡֡֡֡֡			,	5 6				_		5 5	٠ .	2 ر		5 6			
		5	ċ	۶ ز د	א מ	-	n S	PINT RETURNS NO	_	5 5	- a	5	, .	2	֓֞֞֝֟֝֟֝֟֝֟֝֟֝֟֝		BNS N	PINT RETURNS NO
1 47		> 0	ລຸດ ດີດີດ		40.3	1 2	<i>ى</i> د	Total		л с	-	-	بر م م			171	4	Total
47 5	1		36.		40.0	÷ 5	ء و	T Maethay				- .	28.		45,8	17.	۵ م	P O'Donnell
		ċ	Ž į	-	· }	١ ١	5	DINTING	_		500	1	Ĭ,	0	•	50	5	DINTING
	82,	י וכ	45.5	٩,	-	.		Total			0	0	0	0	0			Total
	9 2	0 6	0.6	9 6		<u>.</u> .		M. Hvde										
	8 F 2 C	2 د	2 C C C C C C C C C C C C C C C C C C C	e 5		_ ;	ć	C Havward	_	-	9	2	2	5	•	4	3	
	- :	ה ה	2 2	לא מ		5 5	ō	INTEDCEDTION	_	넑.	5	י ק	2 :	לא מ		2 1		
	73 1	00	16.8	3 9		19		Total	_		4 <u>5</u> 0	ω ⊂	10.0	28.3 33.0	ω –	9		Total
	≓	.0		_		_		B.Bostick		. –	3 🗖	0	<u>.</u>	<u>:</u>				(.Carey
	10	0		10		_		D.Adams		_	=	0	11.0	⇉	_			3.Holmes
	0 4	0.0		ກວ		~ N		B.Bodgers			<u> </u>	00	11.0	± ±	→ ∧			I.Morgan
	56t	> <u>`</u>		68		3 C-1		E.Lacy			375	лС	၁ ၁ ဇ	45	၁ င			VI.Forte
	29	000	18.0	72		24.		R.Cobb			225	010	10.5	202	000			A.Jeffery
	₂ รูด	ο Ω		S S	_	S C	S	PASS RECEIVING	_	٦đ	ฐิด	(2 €	Š	÷S		∞S ∞	IVING	PASS RECEIVING
0 132.7		73t		0/0	319	19	32	Total	_	67.0	2	45t		4/27	283	23	40	Total
0 39.6			0	0/0	4	_	51	M.Flynn			0	=	0	1/9	=	_	ω	J.Clausen
0 145.8	¥	73t		0/0	315	8	27	A.Rodgers	_			45t	_	3/18	272	22	37	J.Cutler
N RT	_ 0		9 19	SK/YD	YDS	₽	Ä	PASSING	_	_ 꼭	Z		ᆸ	SK/YD	CMP YDS	CMP	ATT	PASSING
	16		4	132		32		Total	0		13	ω	2.3	55	.24	N2		Total
									0		-12	0	-12.0	-12	_			P.O'Donnell
									0		⊹	0	-8.0	- ∞	_			C.Williams
	6	0	2.0	10		5		J.Starks	0		_	0	0.0	0	2			J.Cutler
	7	0	4	20		ر ت		J.Kuhn	0		œ	0	00	œ	_			A.Jeffery
	16	6	3.6	50		14		E.Lacy	0 E		œ	ĊΊ	6.5	ವ	2			K.Carey
	12	ĊΊ	6	52		<u></u>		D.Harris	0		3	Ń	ω	54	7	_		M.Forte
_	LG	മ	AVG	YDS	_	Α		RUSHING	_	⊒	LG	Ω	AVG	YDS	-	Ą		RUSHING
			(ers	Bay Packers		Green	_						s	Bear	Chicago Bears	오		

GREEN BAY, Wis. -- Aaron Rodgers handed off to Eddie Lacy, turned and started jogging to the sideline before his running back had crossed the goal line for a 1-yard buchdown. It was as if the Green Bay quarterback knew what was going to happen, Just another first-half score and big early lead for the Packers set at Lambeau Field.

Rodgers passed for 341 yards and three buchdowns, Lacy accounted for two scores, and the Packer scores and big early lead for the Packers set and the Indi-oceane Philadelphia Eagles for a 53-20 win Sunday.

The Packers (7-3) blew out another opponent in the cold comfort of home after a fast start.

The matchup of MFC contenders quickly turned lopsided after Green Bay took a 30-6 halftime lead. Rodgers threw for two buchdowns in the first half, while Micah Hyde scored on a 75-yard punt return.

Julius Peppers finished off the Eagles by returning Mark Sanchez's pass 52 yards for a 33-6 lead in the third quarter, the second interception return for a score this season for the veteral return.

Philadelphia (7-3) was held to 11 points below its NFC-leading scoring average by a Packers defense rejuvenated since Matthews started getting more time at inside lineback. Matthews finished with five backes and a sack after rushing from his traditional outside spot unabated to Sanchez.

Green Bay's others was in good thands sagin with Rodgers, who hove from Bardy's NH, record of 288 straight passes at home without an interception. Rodgers finished 22 of 36.

For the Packers set another record by putting up at least 28 points in a first half for the fourth straight home game. They've outscored opponents 128-9 before halftime human that strains.

Auring that stretch.

Paying with big leads allows the Packers defense to focus on the pass and hone in on opposing quarterbacks.

Sanchez flopped in his second start since taking over for the injured Wick Foles. He was 26 of 44 for 345 yards with two touchdowns and two interceptions.

To make things worse, Sanchez couldn't corral a high snap out of the shortin an empty backfield in the fourth quarter. Comerback Casey Hayward scooped up loose ball and jogged 49 yards into the end zone with an escort of two blockers to make it 53-13.

The Packers also got to Sanchez early with sacks on Philadelphia's first three drives.

It was the Eagles worst loss under second-year coach Chip Kelly. The previous low was a 52-20 thrashing at Derver in Week 4 last season, and Kelly is now the o coach in team history to allow 50 points twice.

The Eagles insuly reached the end zone after Sanchez hit receiver Jordan Matthews for a 10-yard touchdown pass to make it 39-13 with 2-21 left in the third quarter. The Packers lad no such problems.

Rodgers found Jordy Nelson streaking down the right sideline for a 64-yard completion on the game's third play from scrimmage - the pass attempt that allowed Rod to brack Brady's record.

Rodgers in Dawnie Adams for a 6-yard touchdown catch late in the first quarter. Nelson hauled in a 27-yard scoring pass with 10:39 left in the second, making the while delicately navigating the sideline near the pylon to make it 24-3.

OFFICIALS — Referee: Carl Cheffers (51); Umpire: Undrey Wash (96); Head Linesman: Kent Payne (79); Line Judge: Jeff Seeman (45); Sic Judge: Laird Hayes (125); Field Judge: Brad Freeman (88); Back Judge: Todd Prukop (30); Replay Official: Charles Stewart

STARTING LINEUPS

C LG WR	Philadelphia Eagles Offense D 14 R.Cooper DE 71 J.Peters NT 69 E.Mathis DE 62 J.Kelce 01 R	lia Eagle DE NT DE OIR	Defense 91 F.Fc 96 B.L. 72 C.Tl	ogan hornton	WR WR LT	87 17 69	Green Bay Packers Offense D J.Nelson NT 98 D.Adams RDE 76 D.Bakhtiari LOLB 56 J. Sithon RI R 50	Ay Pack	56 76 De	Defense 98 L.Guion 76 M.Daniels 56 J.Peppers 50 A Hawk	Tota PU D.S
	71 J.Peters		96	B.Logan	WR	17	D.Adams		76	M.Daniels	J 6
	69 E.Mathis		72	C.Thornton	디	69	D.Bakhtiari		56	J.Peppers	
	62 J.Kelce		98	C.Barwin	LG	71	J.Sitton		50	A.Hawk	
	64 M.Tobin		50	C.Matthews	C	63	C.Linsley		52	C.Matthews	
	65 L.Johnson		95	M.Kendricks	RG	0	T.Lang		53	N.Perry	0
	87 B.Celek		58	T.Cole	RT	75	B.Bulaga		<u>&</u>	T.Williams	2 2
	18 J.Maclin		24	B.Fletcher	Ħ	8	A.Quarless		37	S.Shields	2
	81 J.Matthews		26	C.Williams	WR	18	R.Cobb		ၽ	M.Hyde	C. T
	3 M.Sanchez	S	29	N.Allen	QB	12	A.Rodgers		42	M.Burnett	(100
	25 L.McCoy	S	27	M.Jenkins	RB	27	E.Lacy		21	H.Clinton-Dix	Keti
1			5			,			-		

GREEN BAY SUBSTITUTIONS — K 2 M Crosby, P 8 T.Masthay, OB 10 M.Flym, WR 11 J.Boykin, CB 24 J.Bush, RB 26 D.Harris, S 28 S.Richardson, CB 29 C.Hayward, FB 30 J.Khuin, CB 31 D.House, RB 41 J.Starks, LB 57 J.Lattimore, LB 58 S.Barrington, LB 59 B.Jones, LS 61 B.Goode, DT 64 M.Pennel, G 56 E.Taylor, C 72 G.Gerhart, C/G 73 J.Tretter, TE 80 J.Penilor, TE 89 A.Dendogers, DT 39 J.Boydd, DE 95 D.Jones, LB DE 96 M.Neal, INACTIVES — OB 16 S.Tolzien, CB 39 D.Goodson, LB 54 C.Bradford, WR 83 J.Janis, TE 86 B.Bostick, LB 91 J.Elliott, DT 97

CK 0 0 1 4 7 7 9 9 9 9 9 9 9 9 9 9 9 9 9 9 9 9 9	Visitor 000 000 000 000 000 000 000 000 000 0
	O O O

THIRD-DOWN EFFICIENCY 5-15-33% 8-14-57% **FOURTH-DOWN EFFICIENCY** 2-3-67% 0-0-0%

By Penalty.

TOTAL NET YARDS 429

Total Offensive Plays

TOUCHDOWNS

FUMBLES Number and Lost4-2

PENALTIES Number and Yards 6-53

No. and Yards Interception Returns

No. and Yards Kickoff Returns No. and Yards Punt Returns

M.Hyde M.Neal J.Boyd

ωωω

0-0 0-0 000 000

200 002

N.Perry M.Pennel **Totals**

0-0 0-0 **3-26**

N 0 -0-0 0-0 **2-54 5**100

PUNTS Number and Average 4-39.8

KICKOFFS Number-In EZ-Touchbacks ... 4-1-1 PASS ATT-COMP-INT44-26-2

Average gain per pass play

38-24-0 9.4

FIELD GOALS Made-Attempts

.... 1-4-25%0-0

... 0-1-0% 20

2-3-67% 0 53 32:42 2-4-50% Rusing Made-Attempts

Punt Returns.

Fumbles...... 0 Rushing.....

10-7-6 2-20.0

> GOAL-TO-GO EFFICIENCY.... RED-ZONE EFFICIENCY

FINAL SCORE SAFETIES

TIME OF POSSESSION

NET YARDS PASSING

 Average gain per rushing play.
 3.5

 Tackles for a loss-number and yards
 3-4

 ET YARDS PASSING
 320

 Times thrown - yards lost att. to pass.
 3-26

 NET YARDS RUSHING
 109

 Total Rushing Plays
 31

0-0-0% 475 64 7.4 110 25 4.4 2-5 365 1-2 367

Average gain per offensive play......5.5

FGs - PATs had blocked

Had Blocked

۵۵	me	55 1	3 2							5	₹.					-								GE	5	gran	5	dgers		,	only	•	up the			of 36.	anisine		e this	nyue	-	ındav.	i-yard
By Rushing .	TOTAL FIRST DOWNS			Total	V.Curry	B.Smith	C.Polk	M.Sanchez	FUMBLES		Returns	(t'back)	C.Polk	KICK RETURNS	Returns			D. opi oles	D Sprokes	1012	Total	D.Jones	PUNTING	Total		INIENCETIONS	INTERCEPTION	B.Celek	L.McCoy	D.Sproles	Z.Ertz	J.Matthews	PASS RECEIVING	Total	MI Odliciiez	PASSING M Sanchez	Total		C.Polk	M.Sanchez	D.Sproles	HUSHING	
:	T DOW			4	0	0	_	ω	FumLo		4	6	4	NO SN	_			_	NS		_	4	NO			Ö							/ING	44	‡	ATT							
	\S			2 2	0	0	0		st Rec	Own	89	0	89	YDS	6			c	אָטאַ	5		159		0		ð	5 5	36 J		4 0	4.	വര	o O	26 346		CMP YDS	ಆ		ω	ωı	۵ د	A .	hiladelp
:				-19 0	0 0	6 0	0	-25 0	/ds TD		22.3	0.0	22.3	AVG	6.0			0.0	AVG	39.0	80 00	39.8		0		100	ב ה ה	3/6	1 78	23	55	107	SG.	6 3/26	0 0/20	"			0	0!	2 8	SUZ	hiladelphia Eagles
		Eagles	Visitor	1 0	_	0	0	0	FF Rec	opp	0	0		F	0				- č	0.0	16.0	16.0	NET TB	0.0		AVG	3 5	13.0	18.0	14.5	13.8	21.4	AVG	2	1	∘∄	3.5		0.0	0.0	10.5	AVG	les
, O				0	0	0	0		: Yds 1		27	0	27	LG	6			c	, G	-	_	1	B IN20	0		5	- 5 d	3 1	1 78	1 1 1 1 1 1	22	40	ខ្ព	40 2	7	ิ โ	3		ω	0 .	1 5	ָב בּ	
6 6	25	Packers	Home	0 0	0	0	0	0 0	DBds	Out	0	0	0	Ŧ	0			c	- E	;	n O	50	LG	0		5	! .	o ر	0	00	0	<u> </u>	. đ	80.3	0.0	20 2	0		0	0 (> c	. E	
TOTAL RETURN YARDS (not inc. kickoffs)6	Net Punting Average	•••	•••	Total	C.Hayward	J.Boykin	R.Rodgers	A.Rodgers	FUMBLES		Returns	(t'back)	D.Harris	KICK RETURNS	Returns	(t'back)	(downed)	R Cohh	M HAND	Total	(blocked)	T.Masthay	PUNTING	Total	T.Williams	Pannars	INTEDCEDT	K.Rodgers	D.Adams	J.Starks	E.Lacy	J.Nelson	PASS RECEIVING	Total	M Flynn	A Bodgars	Total	M.Flynn	J.Kuhn	J.Starks	A Rodgers	RUSHING	
JRN YAI	Average			20	0	0	0	2	FumLo		ω	_	ω	NS NO	_			o -	NO.	5 ~	ა —		N O			Ö	200						VING	38 1	ر د د								
RDS (not				0 0	0	0	0	0 1	ost Rec	Own	42	0	42	YDS	75	0 0	> 0	o ?	7D'S	5 5	à c		YDS A	2	<u>.</u>	_	5 :	94	2	NN	ω	40	8	24 367	9 22	CMP YDS	25	ω	_	∞ (ω -	ATT	Green Ba
inc. kic				-14 0	0	0	0	-14 0	ds TD		14.0	0.0	14.0	AVG	75.0	0.0	0.0	0.0	75 O	20.0				54	2 6	z i	בי מ	367 19	33	17 17	25	109	SQY		0/0	S	110	ယ်	ω	9 1	3 8	SOY	Bay Packers
koffs)	16.0	Eagles	Visitor	1 0	0	1 0	0	0 0	FF Rec	Opp	0	0	0	FC	_	0 0	o -	ے ب	٠ ٦	3	0.0	17.0	NET TB	27.0	2.0	50 C	3 5	19.0	6.5		15.0	27.3	AVG	3 64	0 14	⊸ ∃	4.4	-1.0	3.0		10.7	AVG	Š
		s Packers		49	49	0	0		Yds TI		18	0	18	LG	75t	0 0	-	ے د	7 G			0	IN20	52t	2	Σ Σ	5 5	64	7	14	32t	22	ا د				37	<u>.</u>	ω .	7	16 16	្តជ	
129	17.0	ers	Home	00	, _	0	0	0 0	D Bds	Out	0	0	0	Ŧ	_	0 0	> 0	> -	- E	1	ò c	40	LG	_	0 -	_ - =	3 .	ω C	<u> </u>	00	· -		ď	0 121.3	1188	130 R	_	0	0	0 0	o –	. 5	



MINNEAPOLIS -- The ground game with Eddie Lacy was working so well for Green Bay that even Aaron Rodgers wanted a running play to try to put Minnesota away.

Lacy and the offensive line delivered a 4-yard run on third-and-2 to take the clock to the two-minute warning, and one more first down sealed a 24-21 victory for the Packers over the Vikings on Sunday.

Rodgers gave Green Bay his usual confident, accurate, productive game, but the biggest lift came from Lacy in the form of 125 yards on 25 powerful carries. Rodgers threw two truchdown passes and again avoided a turnover while the Packers (8-3) moved into sole possession of first place in the NFC North.

Lacy scored twice, on a run in the first quarter and a catch in the fourth underter. The Vikings (4-7) cut the lead to three with 3:23 remaining on Teddy Bridgewater's second touchdown pass of the afternoon.

Vikings coach Mike Zimmer said he should've called for an onside kick from the 50-yard line, after a roughing-the-passer penalty on the Packers during the

PAS

Three of Lacy's six 100-yard games have come against the Vikings, and none of his carries were more demoralizing than those gains of 3, 5, 4, 5 and 10 yards when the Packers got the ball back late in this game.

He did all that sick, too, Lacy left the locker room without speaking to reporters because he was ill, the Packers said.

He did all that sick, too, Lacy left the locker room without speaking to reporters because he was ill, the Packers said.

Fackers cach with the McCarthy passed Vince Lombard for second place on Green Bay's all-time regular season wins list. He raised his record to 90-48-1, including 1-44-1 with the season seeps against the Vikings since arriving in 2006. The Packers are 91-1 against their border-state rival in the last 11 games.

Bridgewater finished 21 for 37 for 210 yards and an interception. He ran for 32 yards on five attempts, too, but far too many of his passes were off the mark.

Bridgewater hid Grey Lemnings on a storic crossing pattern and Charles, Johnson on the same play for the two-point conversion that pulled the Vikings within three at 24-21, and he found Johnson from 22 yards out in the second quarter to te the game at 7.

Packers are the first plannings on a story of 200 yards and an interception. He ran for 32 yards on five attempts, too, but far too many of his passes were off the mark.

E. Lac and the found Johnson from 22 yards out in the second quarter to te the game at 7.

Packers are 14-21, and he found Johnson from 22 yards out in the second quarter to te the game at 7.

Packers are the first plannings on a story of yards and interception hear of yards on the same play for the two-point conversion that pulled the Vikings within three at 24-21, and he found you plays to put the Packers back in the earlier with a 14-10 deficit and the fall of sant his planning with the second planning with the fall of sant his planning

Stopping the run has been a problem, too. For all the success the Vikings had covering Randall Cobb and Jordy Nelson, holding them each under 100 for only the fourth time this season, Lacy was simply too much for them to handle.

OFFICIALS — Referee: Clete Blakeman (34); Umpire: Ruben Fowler (71); Head Linesman: Tony Veteri (36); Line Judge: Ron Marinucci (107); Side Judge: Rick Patterson (15); Field Judge: David Meslow (118); Back Judge: Steve Patrick (17); Replay Official: Richard Reels

Offense 87 J.Nelsc 89 D.Bakh 69 D.Bakh 71 J.Sitto 63 C.Lins 70 T.Lany 75 B.Buly 18 R.Co 17 D.Ad 12 A.Rc 27 E.La 30 J.Ki 7 J.Nelson 9 D.Bakhtiari 1 J.Sitton 3 C.Linsley 0 T.Lang 5 B.Bulaga 8 R.Cobb 7 D.Adams 2 A.Rodgers 7 E.Lacy 0 J.Kuhn Green Bay **Packers** NT RDE LOLB BLB BLB ROLB ROCB SS Defense 93 98 96 96 50 52 52 53 38 37 21 6 M.Daniels 6 M.Neal 6 M.Neal 7 C.Matthews 8 J.Peppers 8 T.Williams 8 T.Williams 8 T.Williams 7 S.Shields 9 M.Burnett 1 H.Clinton-Dix J.Boyd STARTING LINEUPS HE RESERVED OF THE 12 75 74 65 61 71 71 71 85 85 31 J.Sullivan J.Berger P.Loadholt R.Ellison G.Jennings T.Bridgewater Offense Ch.Johnson M.Kalil C.Johnson J.McKinnon K.Rudolph Minnesota Vikings DT NT RE WLB SLB CB RCB SS 96 B.Robie 97 E.Grif 87 S.Step 98 L.Josy 97 E.Grif 8 52 C.Gr 8 54 C.A 10 CB 29 X.I 10 JB 21 J. 10 JB 21 JB 21 J. 10 JB 21 JB 2 B.Robison S.Stephen L.Joseph E.Griffen C.Greenway A.Barr A.Munnerlyn X.Rhodes J.Robinson B.Blanton B.Blanton H.Smith J.Nelson Total FUMBL PUNT R M.Hyde Returns J.Starks Total

GREEN BAY SUBSTITUTIONS — K 2 M.Crosby, P 8 T.Masthay, WR 11 J.Boykin, RB 26 D.Harris, S 28 S.Richardson, CB 29 C.Hayward, CB 31 D.House, DB 33 M.Hyde, CB 39 D.Goodson, RB 44 J.Starks, LB 57 J.Lattimore, LB 58 S.Barrington, LB 59 B.Jones, LS 61 B.Goode, DT 64 M.Pennel, G 65 L.Taylor, C/G 73 J.Tretter, TE 80 J.Perillo, TE 81 A.Quarless, TE 89 R.Rodgers, LB 91 J.Elliott, DE 95 D.Jones, DT 97 L.Robinson. DID NOT PLAY — OB 10 M.Flynn, INACTIVES — QB 16 S.Tolzien, CB 24 J.Bush, LB 53 N.Perry, LB 54 C.Bradford, C 72 G.Gerhart, WR 83 J.Janis, TE 86 B.Bostick. WR RB WR RB

213	24	5:11))ass) (13-79,	(11-87, 6:18)	k) (11-87, i jewater-Ch	E.Lacy 10 yd. pass from A.Rodgers (M.Crosty kick) (11-87, 6:18)	E.Lacy 10 : G.Jennings	3:23 3:23	44	Packers Vikings
ಕವವಾ	2747		1)			d. Field Goal (11-42, 3:0) d. Field Goal (7-17, 1:53) yd. Field Goal (9-50, 4:0)	B.Walsh 51 y M.Crosby 48	2:41 2:41	ωωΝ	Vikings Vikings Packers
	11.		8)	14-74, 5:28 , 1:59)	ilsh kick) (kick) (4-53)	2 yd. pass fror yd. pass fror	Ch.Johnso R.Rodgers	5:23 5:23	N N	Vikings Packers
Home 0	Visitor	Visito				Play Description (Extra Point) (Drive Info) ELacy 1 yd. run (M.Crosby kick) (6-54, 3:10)	Play Des		_ફિ	Team Packers
Total 24 21	00 2	8 ~ 4	ယ ယ (ယ	10 7 R	0 7 1		y Packers a Vikings	Green Bay Packers Minnesota Vikings		VISITOR: HOME:
	_	(39) (51)		- 15	& missed B.Walsh	FIELD GOALS (made () & missed B.Walsh	(48)			M.Crosby

	w
	ш
	ш
	₩
	_
	В
	ã
	~
	_
	D
	Ħ
	П
	Ш
	ISIVE
	¥
	<
	Е
	'n
	ĭ
	7
	۳.
	Ī
	S
	ä
	=
	Ω
	S
,	
	O.
	ੜ
	Ξ.
	∺ .
	<u> </u>
1	$\overline{}$

					GR	ÊE	B	7)EFE	ISN	/E STATISTIC:	S (official	ja)								
	5	⊳	뒫	Ħ	Sck	QB		H		В		Ę				Sck	QBH	뀨	F	D.	ŏ
M.Burnett	œ	_	0	9	0-0	_		0		0	L.Guion		2			9	0	0	0		0
H.Clinton-Dix	œ	0	0	œ	0-0	0	0	0	0-0	2	S.Shields			0	2	9	0	0	0	0-0	_
A.Hawk	4	ω	0	7	0-0	0	0	0		_	M.Daniels	_	_			1-7	ω	0	0		0
J.Boyd	ω	_	2	4	0-0	0	0	0		0	S.Barrington	_	0		_	9	0	0	0		0
C.Matthews	2	2	0	4	0-0	2	0	0		_	J.Elliott	_	0			9	0	0	0		0
J.Peppers	2	2	0	4	0-0	_	0	0	0-0	0	C.Hayward	_	0	0	_	9	0	0	0	9	0
M.Hyde	ω	0	0	ω	1-7	0	0	0	1-0	_	B.Jones	_	0	0	_	9	0	0	0	0-0	0
T.Williams	ω	0	0	ω	0-0	0	0	0	0-0	2	D.Jones	0	_			9	0	0	0	9	0
M.Neal	2	_	0	ω	0-0	_	0	0	0-0	0	Totals	43	14	ω	57	2-14	00	0	0	1-0	8

3 1 3 4 0 4 7 7 3

l										
	J.Nelson Total	FUMBLES J.Starks	Returns	KICK RETURNS (t'backs)	PUNT RETURNS NO M.Hyde 2 R.Cobb 1 Returns 3	PUNTING T.Masthay Total	INTERCEPTIONS M.Hyde Total	PASS RECEIVING J.Nelson R.Cobb A.Quarless E.Lacy D.Adams J.Kuhn R.Rodgers Total	PASSING A.Rodgers Total	RUSHING E.Lacy A.Rodgers J.Starks Total
	1 0	Fum Lo	ن ت	z	JRNS NO 2 1	N 0 4 4	SNOI	EIVING	ATT C 29 29	2
	0 0	Own FumLost Rec Yds	0	O Sd.	Y DS 20 3	YDS / 169 169	8	0 0 0 0 0 0 0	CMP YDS 19 209 19 209	25 6 32 32
	0 0	Yds TD	0.0	>	AVG 10.0 3.0 3.7.7	AVG 42.3 42.3	YDS	YDS 58 58 10 10 10 209	YDS SK/YD 209 1/2 209 1/2	Green Bay Packers ATT YDS A 25 125 6 34 1 -4 1 155
	00	П	0	င်္ဂ ()		NET . 41.0 41.0	AVG 0.0 0.0	AVG 8.5 14.5 25.0 6.5 10.0 11.0	7 0 TD 2	kers AVG 5.0 5.7 -4.0 4.8
	0 0	Ճ		_	c LG 17 17 17	TB IN20 0 2 0 2	្	14.6 299 100 100 111 34	ა 34 34	၂၉ 16 18 -4
	00	Ⅎ	0 0	_	S TD 3 0 0 0 0 0 0 0 0 0 0 0 0 0 0 0 0 0 0	20 LG 2 47 2 47 2 47	0 0 T	7 D	IN RT 0 109.7 0 109.7	1 0 1 0 1 0 0 0 0 0 0 0 0 0 0 0 0 0 0 0
_										
	Total	FUMBLES A.Barr	A. I hielen M.Sherels C.Ford Returns	KICK RETURNS C.Patterson	PUNT RI M.Sherels (downed) Returns	PUNTING J.Locke Total	INTERC Total	PASS REC G.Jennings Ch.Johnson K.Rudolph J.Banyard J.McKinnon C.Patterson C.Ford Total	PASSING T.Bridgewa Total	RUSHING J.McKinnon T.Bridgewat J.Banyard Total
				" TUR	ETURI	മ	CEPTIC	RECEN ings nson Iph ard nnon rson in	PASSING T.Bridgewater Total	RUSHING J.McKinnon T.Bridgewater J.Banyard Total
	0	FumLo	5 -1	TURNS NO	PUNT RETURNS NO M.Sherels 1 (downed) 2 Returns 1	0 0 4 4	INTERCEPTIONS Total	PASS RECEIVING GLJennings Ch.Johnson K.Rudolph J.Banyard J.McKinnon C.Patterson R.Ellison C.Ford	ATT ter 37 37	IING nnon pewater ard
	0	Owr FumLost Rec	1 1 1 1 5 5 12	URNS NO	- 2 - 8	NO YDS 4 179 4 179	CEPTIONS NO	RECEIVING NO 4 4 1 1 1 1 1 1 1 1 1 1 1 1 1 1 1 1 1	ATT CMP ter 37 21 37 21	·
		۲	1 21 1 18 1 12 5 126	URNS NO YDS .	NO YDS 1	0 0 4 4	0 N O	BECEIVING NO	ATT CMP YDS ter 37 21 210 37 21 210	·
	0	о Т	1 21 21.0 1 18 18.0 1 12 12.0 5 126 25.2	URNS NO YDS /	- 2 - 8	NO YDS AVG 4 179 44.8 4 179 44.8	NO YDS	BECEIVING NO YDS 3 4 38 4 38 50 6 3 55 7 1 3 9 7 1 11 7 1 11 7 2 11 7 2 10	ATT CMP ter 37 21 37 21	Minnesota Viking ATT YDS 15 54 5 32 5 26 25 112
	0	0 FF		URNS NO YDS AVG F	NO YDS 1	NO YDS AVG NET 4 179 44.8 39.0 4 179 44.8 39.0	0 N O	BECEIVING NO	ATT CMP VDS SKYD TD ter 37 21 210 2/14 2 37 21 210 2/14 2	Minnesot ATT 15 5 5 25
	0	Opp TD FF Rec 0 1 0	21.0 18.0 0 12.0 0 25.2	URNS NO YDS AVG FC 2 75 37.5 0	NO YDS AVG FC 1 5 5.0 1 2 0 0.0 0 1 5 5.0 1	NO YDS AVG NET TB 4 179 44.8 39.0 0 4 179 44.8 39.0 0 0 0 0 0	NO YDS AVG L	ECEIVING NO YDS AVG 3 4 38 9.5 3 52 17.3 6 3 50 16.7 6 3 9 6.3 7 19 6.3 7 19 6.3 7 19 5.5 7 19 5.5 7 19 10.0	ATT CMP VDS SK/YD TD LG ler 37 21 210 2/14 2 23 37 21 210 2/14 2 23	Minnesota Vikings ATT YDS AVG 15 54 3.6 5 32 6.4 5 26 5.2 25 112 4.5
	0 0 0 0 1 0	Opp TD FF Rec Yd	21.0 18.0 12.0 25.2	TURNS NO YDS AVG FC 1	NO YDS AVG 1 5 5.0 2 0 0.0 1 5 5.0	NO YDS AVG NET 4 179 44.8 39.0 4 179 44.8 39.0	NO YDS	BECEIVING NO YDS AVG 1 3 9.5 3 52 17.3 5 16.7 6 3 19 6.3 6 3 19 6.3 6 3 19 6.3 7 19	ATT CMP VDS SKYD TD ter 37 21 210 2/14 2 37 21 210 2/14 2	Minnesota Vikings ATT YDS AVG 15 54 3.6 5 32 6.4 5 26 5.2 25 112 4.5

Visitor	Home	Visitor	Home
Packers	Vikings	Packers	Vikings
TOTAL FIRST DOWNS 24	20	: FGs - PATs had blocked	
By Rushing	7	Net Punting Average	39.0
By Passing	±	TOTAL RETURN YARDS (not inc. kickoffs) 23	51
	2	: No. and Yards Punt Returns	1-5
EFFICIENCY 6-11-55%	5-13-38%	No. and Yards Kickoff Returns	
FOURTH-DOWN EFFICIENCY0-0-0%	1-1-100%	ns	0-0
TOTAL NET YARDS 362	308		7-77
Total Offensive Plays62		FUMBLES Number and Lost1-0	0-0
		TOUCHDOWNS 3	2
NET YARDS RUSHING 155	112	Rushing1	0
		: Passing	2
Average gain per rushing play4.8		EXTRA POINTS Made-Attempts	2-2
Tackles for a loss-number and yards		Kicking Made-Attempts	<u>-</u>
NET YARDS PASSING 207	196	: Passing Made-Attempts0-0	<u>-</u> 1
Times thrown - yards lost att. to pass	2-14	FIELD GOALS Made-Attempts1-1	2-2
Gross yards passing 209	210	: RED-ZONE EFFICIENCY	1-1-100%
PASS ATT-COMP-INT29-19-0	37-21-1	GOAL-TO-GO EFFICIENCY 2-2-100% 1-1-100%	1-1-100%
Average gain per pass play 6.9	5.0	SAFETIES 0	0
KICKOFFS Number-In EZ-Touchbacks 5-2-0	5-5-5	FINAL SCORE 24	21
PUNTS Number and Average 4-42.3	4-44.8	TIME OF POSSESSION	28:15
Had Blocked	0	•	

BAY, Wis. -- In a quiet locker room, Tom Brady sat alone and stewed about missed opportunities. This was one tough night for the New

GREEN BAY 26, NEW ENGLAND 21

Eligative tembors 245 yards and two touchdowns, but got sacked on third down in a late four-quarter drive to help the Green Bay Packers preserve a 26-21 win Sunday night over New England in a matchup of Super Bowl contenders.

Alke Daniels and Mike Neal combined to sack Brady on third down for a 9-yard loss, and Stephen Gostkowski pushed a 47-yard field-goal attempt wide right with 2:40 left.

The Packers sealed it after Aaron Rodgers converted to Randall Cobb on third-and-4 with the Patriots out of timeoutis. Rodgers threw for 366 yards and two touchdowns in the flist meeting between the star quarterbacks as starters. He connected with Richard Rodgers and Jordy Nelson for long touchdowns for Green Bay 9-3.

Brady finished 22 of 35, connecting with Brandon LaFell for the two scores for New England (9-3), which had its seven-game winning streak snapped. The second touchdown came from 15 yards early in the fourth quarter to get within 23-21.

The deficit could have been wider for the Packers if not for some hickcips in the red zone.

Green Bay settled for four field goals from Mason Crosby of 35 yards or less, including a 28-yarder to make it a five-point lead with 8:41 left. That Total But he was celebrating at the end. Green Bay has won four in a row and eight of nine.

Rodgers ininsted 24 of 38, while Lacy had 98 yards on 2 carries, including 26 on the ground in the fourth-quarter drive that led to Crosby's field goal. Adams had a career-best 121 yards on receptions.

Rodgers standed his NFL-record streaks to 360 consecutive passes at home and 31 touchdown passes in a row at home without an interception. Leding particles. But this game had the led of a championship light down to the final animutes.

Syer Packers had been blowing past opponents at home with big early leads, turning the final 30 minutes of games at Lambeau Field into glorified. Minor Rodger his way to the middle for a 6-ard scriptor to the first in the second quarter for at New England on the heard to the heard of the heard scriptor to the secon

Brandon Bolden twisted his way up the middle for a 6-yard scoring run early in the second quarter to get New England on the board. LaFell's 2-yard catch with 1:09 left in the quarter drew New England within 16-14.

But the quick-strike Packers were at their best late in the first half. Rodgers found Nelson in stride over the middle, and the receiver beat standout cornerback Darrelle Revis for a 45-yard touchdown, outracing safety Devin McCourty and tagging the front pylon before falling out of bounds.

OFFICIALS — Referee: Ed Hochuli (85); Umpire: Richard Hall (49); Head Linesman: Patrick Turner (13); Line Judge: John Hussey (35); Side Judge: Keith Washington (7); Field Judge: Adrian Hill (29); Back Judge: Scott Helverson (93); Replay Official: Tom Sifferman

STARTING LINEUPS

	New England	d Patriots	ŝ					Green Ba	Bay Packers	er's	
	Offense		Defense	nse				Offense		De	Defense
WR	19 B.LaFell	H	50	R.Ninkovich		WR	87	J.Nelson	Z	98	L.Guion
Ξ	77 N.Solder	믜	75	V.Wilfork		WR	17	D.Adams	RDE	76	M.Daniels
LG	63 D.Connolly	믜	94	Chr.Jones		5	69	D.Bakhtiari	LOLB	56	J.Peppers
C	66 B.Stork	Б	91	J.Collins		LG	71	J.Sitton	BLB	58	S.Barrington
RG	62 R.Wendell	Б	55	A.Ayers		C	63	C.Linsley	MLB	52	C.Matthews
P	76 S.Vollmer	В	54	D.Hightower		RG	70	T.Lang	ROLB	96	M.Neal
H	87 R.Gronkowski	LCB	39	B.Browner		콥	75	B.Bulaga	LCB	38	T.Williams
WR	11 J.Edelman	RCB	24	D.Revis		류	8	A.Quarless	RCB	37	S.Shields
QB	12 T.Brady	S	23	P.Chung		WR	18	R.Cobb	3CB	ၓ	M.Hyde
RB	38 B.Bolden	S	32	D.McCourty		QB	12	A.Rodgers	SS	42	M.Burnett
RB	34 S.Vereen	PD	26	26 L.Ryan		RB	27	E.Lacy	FS	21	21 H.Clinton-Dix
GREE	GREEN BAY SUBSTITUTIONS K 2 M Crosby P 8 T Masthay WR 11 . I Boykin CR 24 . I Bush RR 26 D Harris S 28 S Richardson CR 29	SNS 	× > 1	I Croshy P 8 T Ma	sthav WR 11 .I F	Rovkin CR	24 F	lish RR 26 D Harris	2 86 5	Rich	ardson CB 29

<u>ARTICEN BAT SUBSTITIUTIONS</u>— N. 2 MIJOUSSIY, F. 0 I. MASHING, WHI, LI J. DOLYMII, LIB 24 J. DUSII, N. 2 O J. TICHIRIUSSII, L. 6 C. B. CHAWARI R. 3 O. J. KIMIN, G. 8 J. D. HOUSE, R. 8 L. 4 J. STAKE, L. B. 5 O. A. HAWIK, L. B. 5 N. PENTY, L. B. 7 J. L. ALTHIMTORE, L. B. 5 B. J. DORES, L. 5 G. B. GOODE, D. C. H. A. WANNING, C. G. 73 J. Tretter, T. E. 8 B. Bostick, T. E. 89. R. Rodgers, L. B. 91 J. Elliott, DT. 93 J. Boyd, DE 95 D. Jones. **DID NOT PLAY**— 0B. 10 M. Flynn. **INACTIVES** — 0B. 16 S. Tolzien, C. B. 39. D. Goodson, L. B. 54 C. Bradford, C. 72 G. Gerhart, T. E. 80 J. Perillo, WR. 83 J. Janis, DT. 97

Team Packers Packers Packers Packers Patriots Packers Patriots Packers Patriots Patriots Patriots Patriots Packers	VISITOR: HOME:	S.Gostkowski
Qtr Time 1 11:14 1 3:27 1 0:08 2 12:59 2 5:54 2 1:09 2 0:14 4 13:51 4 8:41	New England Patriot Green Bay Packers	
Play Description (Extra Point) (Drive Info) Visitor M.Crosby 35 vd. Field Goal (19-58, 3-46) 0 M.Crosby 35 vd. Field Goal (11-66, 5-49) 0 M.Crosby 35 vd. Field Goal (11-66, 5-49) 0 R. Rodgers 32 vd. pass from A Rodgers (M.Crosby kick) (4-85, 1-45) 7 B. Bolden 6 vd. run (S.Gostkowski kick) (5-73, 2-09) 7 M.Crosby 33 vd. Field Goal (13-57, 7-05) 7 B. Lareli 2 vd. pass from T. Brady (S. Gostkowski kick) (12-80, 4-45) 14 J.Nelson 45 vd. pass from T. Brady (S. Gostkowski kick) (17-80, 4-45) 14 J. Nelson 45 vd. pass from T. Brady (S. Gostkowski kick) (9-78, 3-30) 21 M.Crosby 28 vd. Field Goal (11-65, 5-10) 21	nd Patriots Packers	FIELD GOALS (made () 47WR
kick) (4-85, 1:45))); ck) (12-80, 4:45) ick) (5-81, 0:55) ick) (9-78, 3:30)	130 □) & missed M.Crosb
, 1:45) 4:45) 0:55) 3:30)	111 n	~ ~
	00 \	(32) (
Visitor 0 0 0 0 7 14 14 12 21 21 21 21	3 √l 4	(32) (35) (33) 40WL (28
Visitor0077141421	. P)WL (28)
Home 3 13 13 16 16 22 23 223	Total 21 26	

GREEN BAY DEFENSIVE STATISTICS (official)

													,								
	S	Þ			Sck	_			Ħ	ö		5	Þ		Ħ	Sck			H		ŏ
filliams	œ	_	0	9	0-0	0	0	0	0-0	0	J.Boyd	_	_	0	2	2 0-0	0	0		0-0	0
arrington	σı	2			0-0				9	_	J.Peppers	_	_		2	9		0	0		2
linton-Dix	ر ت	2	0		0-0	0	0	0	9	ω	M.Neal	0	2		2	5-4.5	0	0	0		0
urnett	4	ω	0		0-0	0	0	0	0-0	0	M.Hyde	_	0		_	9	0	0	0		0
latthews	IJ.	_	_		0-0	_	0	0	9	0	D.House	0	_		_	9	0	0	0		0
aniels	2	2		4	5-4.5	4	0	0	0-0	0	S.Shields	0	_		_	9	0	0	0	0-0	_
awk	_	2	0		0-0	0	0	0	9	0	Totals	34	20	ω	54	1-9	6	0	0	0	7
uion	_	_	0		0-0	0	0	0	0-0	0											

Had Blocked

T.Wi S.Ba H.Cli M.Bu C.Ma M.Da A.Ha L.Gu

BIIGHING	New England Patriots	d Patrio	a is	- -	₫	BIIGHING	Gre	en Bay	ê	8	5	Ⅎ
Blount		, ē	л 2 200	<u> </u>	- T	Flacy	3	2 -		47	2 5	- T
B.Bolden	ω .	17	5.7	12	<u> </u>	A.Rodgers		ω <u>:</u>	22	4.4	17	0
S.Vereen	ω	. 6	2.0	. ω	0	R.Cobb		2	00	4.0	6	0
J.Gray T Brady		4 4	4.0	4 4	00	J.Starks		_	2	2.0	2	0
Total	18 -	84	4.7	13 -	<u> </u>	Total		29	130	4.5	24	0
NG ATT	YDS	D	U	∍ Ξ	RT	y' >	Ω	y DS	10	TD LG		119 R
Total 35	22 245 22 245	1/9	2 29 29	00	102.7	A.Rodgers 38 Total 38	8 24 8 24	4 368	3/20	2 45t 2 45t		0 112.6
PASS RECEIVING R.Gronkowski	7 V		14.0	29 29	₀ ਰ	PASS RECEIVING R.Cobb	_	√ō	გ ბ	AVG 12.1	ಜ ದ	ь°
J.Edelman B.LaFell S.Vereen	57	26888	7.6 7.6	15t 26	0000	D.Adams J.Nelson R.Rodgers		0000	28822	20.2 17.5	32t 32t 32t	0
T.Wright			12.0	12	000	J.Starks E.Lacy A.Quarless J.Boykin		2000	0 0 17 17		6 9 12 6	0000
INTERCEPTIONS Total	0 N S	° Say	AVG	0 دو	0 T :	INTERCEPTIONS Total	_	o ŏ !	YDS 0	AVG	٥ م	0 T 0
PUNTING NO R.Allen 4	YDS AVG 148 37.0	G NET		IN20 2	₂ ក្	PUNTING NO T.Masthay 1	≾	38 AVG		NET TB 35.0 0	3 IN20	ვ ნ
Total 4	148 37.0	.0 37.0	.0 0	2	41	Total				35.0 0	0	38
PUNT RETURNS NO D.Amendola 1	O YDS	AVG 3.0	0 F	ွှ ြ	о Т	PUNT RETURNS M.Hyde	⊸ 0	YDS	AVG	→ FC	₀	о Т
						(downed) (out of bounds)		00	0.0	0 0	00	00
	_	3.0	0	ω	0	Returns	_	0	0.0	_	0	0
D.Amendola 4	4 YDS	19.0	о Г	28	₀ಕ	D.Harris	0 4	90 90	AVG 22.5	о Г	ւ ն	o ਰ
ds)	00	0.0	00	00	00							
	4 76	19.0	0	28	0	Returns	4	90	22.5	0	27	0
FUMBLES FumL	Own FumLost Rec Yds	₫	FF Opp	Yds TI	Out	FUMBLES Fur	Own FumLost Rec	Own	ds TD	FF Rec	Yds	Out TDBds
	0 0	0	1 0		0	ers	1 0			0 0	0	0 0
Total 0	0	0	1 0	0	0	M.Hyde Total	2 0	- 0	00	00	00	0 0
												i l

Visitor	Home	: Visitor	Home
Patriots Patriots	Packers	Patriots	Packers
TOTAL FIRST DOWNS	24	: FGs - PATs had blocked	0-0
By Rushing5	6	Net Punting Average37.0	35.0
By Passing14	16	TOTAL RETURN YARDS (not inc. kickoffs) 3	0
By Penalty1	2	No. and Yards Punt Returns	1-0
THIRD-DOWN EFFICIENCY 4-10-40% 10-17-59%	0-17-59%	No. and Yards Kickoff Returns	4-90
FOURTH-DOWN EFFICIENCY 1-1-100%	0-0-0%	No. and Yards Interception Returns	0-0
TOTAL NET YARDS320	478	PENALTIES Number and Yards	4-22
		FUMBLES Number and Lost0-0	2-0
Average gain per offensive play		TOUCHDOWNS 3	2
NET YARDS RUSHING 84	130	Rushing1	0
Total Rushing Plays18	29	Passing	2
Average gain per rushing play4.7	4.5	EXTRA POINTS Made-Attempts	2-2
Tackles for a loss-number and yards	2-4	Kicking Made-Attempts	2-2
NET YARDS PASSING	348	: FIELD GOALS Made-Attempts0-1	4-5
Times thrown - yards lost att. to pass	3-20	RED-ZONE EFFICIENCY 3-3-100%	0-4-0%
Gross yards passing 245	368	GOAL-TO-GO EFFICIENCY2-2-100%	0-1-0%
PASS ATT-COMP-INT	38-24-0	: SAFETIES	0
Average gain per pass play 6.6	8.5	FINAL SCORE	26
KICKOFFS Number-In EZ-Touchbacks 4-2-0	7-3-2	TIME OF POSSESSION23:25	36:35
PUNTS Number and Average 4-37.0	1-38.0	•	
Had Blocked	0	•	

GREEN BAY, Wis. — Eddie Lacy and Aaron Rodgers powered the Green Bay Packers to another big first half in a home victory. But the Atlanta Falcons' furious late rally provided the Packers' potential playoff foes some hope.

Lacy ran for a touchdown and caught one of Rodgers' three TD passes, and Green Bay built a 24-point halftime lead before holding on for a 43-37 victory Monday night.

The Packers (10-3) earned their fifth consecutive victory to stay a game up on Detroit in the NFC North. They remained tied with Arizona for the NFC's best record.

Rodgers acknowledged there may have been a "slight relaxation" at halftime up 24.

Rodgers acknowledged there may have been a "slight relaxation" at halftime up 24.

What matters most in the end to Green Bay is that it held on for a victory, even though this win didn't go quite according to the script the Packers What matters most in the end to Green Bay is that it held on for a victory, even though this win didn't go quite according to the script the Packers take with a first-place tie with New Orleans in the woeful NFC South.

Julio Jones had a career-best 259 yards receiving for the Falcons before leaving with a hip injury. Jones had a 22-yard touchdown catch in a Julio Jones had a career-best 259 yards receiving for the Falcons before leaving with a hip injury. Jones had a 22-yard touchdown catch in a Marsh Tyards 2-yard touchdown pass to Harry Douglas with 2-15 left got Atlanta within six.

But the Packers recovered the ensuing onside kick, and backup running back James Starks effectively ended Atlanta's upset hopes with a 41-yard run to the Falcons that won three of four coming into the game. They haven't lost hope that they can still make the playoffs.

Coach Mike Smith said it was difficult to lose Jones late. But the Falcons did damage even with their No. 1 receiver hobbling on the sideline.

Ryan threw for 375 yards and four scores, including a 1-yard touchdown catch by Roddy White with 6.20 left that trimmed Green Bay's lead to 40-30. Jones didn't come out for Atlanta's field two-point conversion attempt.

Mason Crosby kicked a 33-yard field goal with 4.37 left, helping the Packers withstand Atlanta's final punch.

Rodgers insihed 24 of 36 for 327 yards. Lacy had 73 yards on 13 carries, and 33 yards on five catches.

The tough running back wiggled from side to side to celebrate his 1-yard touchdown reception with 4.20 left in the second quarter. The score was Publik.

Later, Rodgers sidestepped his way out of a late blitz by Falcons defensive end Kroy Biermann and found Jordy Nelson in the back of th

OFFICIALS — Referee: Peter Morelli (135); Umpire: Darrell Jenkins (76); Head Linesman: Dana McKenzie (8); Line Judge: Carl Johnson (101); Side Judge: Rob Vernatchi (75); Field Judge: Buddy Horton (82); Back Judge: Dale Shaw (104); Replay Official: Tommy Moore

KICK RED. Lessens (t'back) Returns FUMBLE: D.Lowery Total By Ru By Ru By Pau By	53 N. Perry 54 N. Burnett 21 H. Climton-Dix Richardson, CB 29 91, G 65 L. Taylor, 71 N. N. Wasi. DiD NOT. 71 N. M. Wasi. Div Notal 77 N. M. Wasi. Div Notal 77 N. M. M. Wasi. Div Notal 78 N. Wisitor Home 79 N. M. M. Wasi. Div Notal 79 N. M.	75 B.Bulay 75 B.Bulay 77 B.Bulay 17 D.Adams 18 R.Cobb 18 R.Cobb 12 A.Rodgers 30 J.Kulin 30 J.Ferillo, WR 83 J. 31 J.Boyd, DE 95 D.Jones, LB/DE 96 M.Neal. Dib 40 J. 50 J. 60 J. 70 J. 71 J. 72 J. 73 J. 74 J. 75 J. 75 J. 77 J. 77 J. 78 J. 79 J. 70 J. 70 J. 71 J. 71 J. 72 J. 73 J. 74 J. 74 J. 75 J. 76 J. 77 J. 77 J. 78 J. 79 J. 70 J. 70 J. 71 J. 71 J. 72 J. 73 J. 74 J. 74 J. 75 J. 76 J. 77 J. 77 J. 78 J. 79 J. 70 J. 70 J. 71 J. 72 J. 73 J. 74 J. 74 J. 75 J. 76 J. 77 J. 77 J. 78 J. 79 J. 70 J. 70 J. 71 J. 71 J. 72 J. 73 J. 74 J. 74 J. 75 J. 76 J. 77 J. 77 J. 78 J. 79 J. 70 J. 70 J. 71 J. 72 J. 73 J. 74 J. 75 J. 76 J. 77 J. 77 J. 78 J. 79 J. 70 J. 70 J. 71 J. 72 J. 73 J. 74 J. 75 J. 76 J. 77 J. 77 J. 78 J. 79 J. 70 J. 70 J. 70 J. 71 J. 72 J. 73 J. 74 J. 75 J. 76 J. 77 J. 77 J. 78	5 B.Builgy 5 B.Builgy 7 D.Adams 8 R.Cobb 2 A.Rodgers 7 E.Lacy 0 J.Kuhn 1.Bush, RB 26 D.J. Seyd, DE 95 D.J. Dre, C 72 G.Gerth 3 10 3	RT 75 RT 75 RB 12 RB 27 RB 27 Lattimor	RTI	LB 59 J.Bartu CB 27 R.McClain CB 26 J.Wilson S 25 W.Moore S 20 D.Lowery CB 21 D.Trufant S 20 D.Cowery CB 21 D.Trufant FIELD GOA FIELD GOA FIELD GOA FIELD GOA SB (50) FIELD GOA SB (50) FIELD GOA M.Crosby McCrosby McCro SJackers Ave. run (M.Crosby McCr) SJackson 4 vt. run (M.Crosby McCr) SJackson 4 vt. run (M.Eryant McCr) SJackson 4 vt. run (M.Eryant McCr) SJackson 5 vt. Field Goal (12-63, ELacy 1 vt. pass from A.Rodger E.Weens 5 vt. Field Goal (6-72, 2 J.Jones 22 vt. pass from M.Ryant J.Nelson 60 vt. pass from M.Ryan H.Douglas 2 vt. pass from M.Ryan H.Douglas 2 vt. pass from M.Ryan	J.Asamoah J.Asamoah LB J.Asamoah LB LToilolo CB J.Jones S.Jackson CB S.Jackson CB S.Jackson CB B 10 M.Flynn. INACTIVE B 10 M.Flynn. INACTIVE Ston. 538 (5) Atlanta Falcons Green Bay Packers Green Bay Packers 1 11:3 J.Stark 1 7:00 2 14:55 2 14:55 2 14:55 CLavy 2 14:55 CLavy 2 14:55 CLavy 2 14:55 CLavy 3 12:35 CLavy 4 12:33 J.Meiss 4 12:33 J.Jones 4 10:38 J.Weiss 4 10:38 J.Weiss 4 10:38 J.Weiss J.Meiss J	RG 75 J.N. RG 2 M. RB 39 S. GREEN BAY C.Hayward, CB 8 C/G 73 J.Tretter PLAY — 0B 1 DT 99 B.Gaston M.Bryant VISITOR: HOME: HOME: Tackers Packers
Returns		BLB MLB	C.Linsley T.Lang	63 70	2	55 55	J.Blalock J.Stone	C 63
KICK B		MLB	T.Lang	70		55	J.Stone	C 62
Returns		MI B	C.Linsley	70 50	_	л 93	J.Blalock	. LG
(downed)		LOLB	J.Sitton	57	re re	95	J.Matthews	LT 70
PUNT R		RDE	D.Bakhtiari	74 69		99	H.Douglas	WR 83
1012	98 L.Guion		J.Nelson	8 87	n WR	DE 71 K.Biermann	84 R.White	
Total	æ	i	Offense	2		Defense	Offense	
M Bosher	ers	Green Bay Packers	Gre			. •	Atlanta Falcons)
-		 	,		STARTING LINEUPS			
Total	iny woore	lay Official: Toff.	aw (104), nep.	Dale oil	Side Judge: Nob verifacili (/3), Freid Judge: budge: back Judge: Date Silaw (104), Replay Difficial: Toffinity Moore	latelli (75); Field Judge:	ide Judge: Kob veri	

FUM D.Lov Total	Ret	(† E.V	무	<u> </u>	B (유 및	ح ≥ ₀	Total	Total	LEPLDHSRU T	M.Ry Total	To. D.F. M.S. 72
FUMBLES D.Lowery Total	Returns	E.Weems (ťback)	D.Hester		downed	PUNTING M.Bosher Total	tal		J.Jones J.Jones R.White S.Jackson H.Douglas D.Freeman J.Rodgers P.DiMarco E.Weems	PASSING M.Ryan Total	RUSHING S.Jackson M.Ryan J.Rodgers D.Hester D.Freeman Total
· B				CK BETURNS	PUNT RETURNS NO (downed) 1	ិ តិ	Total	ń	PASS RECEIVING LJones R.White S.Jackson H.Douglas J.Freeman J.Rodgers J.DilMarco Weens L.Weens	ត្	20 m
Fun					RNS	2 2 0		200	VING	ATT 39 39	
Own FumLost Rec	00	- 2	ი მ	5 _	8	_<			_	S	* b
Rec 0	192	0 34	158	YDS (YDS		0 6	5 2	111122231 0	IP YDS 24 375 24 375	16 2 3 1 1 2 2 2 2 2 2 2 2
Yds		_		Þ.	>	AVG 48.5 48.5	0	375	YDS 259 42 26 11 10 14 14 5		Atlanta Falcons ATT YDS 16 50 2 23 3 20 1 0 2 -2 24 91
。。 昔	24.0	0.0	26.3	A 6	20.0 0.0 0.0	38.5 38.5				SKYD 1	
Opp FF Rec 1 0 1 0	0	00			៰៰៰៓	-	0.0	15.6	23.5 14.0 13.0 14.0 14.0 14.0 14.0	5 ⁴ ⁴	AVG 3.1 11.5 6.7 0.0 -1.0 3.8
c Yds			٠, ١	_	_	- B	۰ [79	79 79 29 29 17 14 -14	កែ 79 79	LG 10 15 14 14 15
	38	0	i & !	ົ ດ	៰៰៰	IN20 	0 0) (0	₽ ₺₺₽₽₽₽₽₽₽₽₽₽₽₽₽₽₽₽₽₽₽₽₽₽₽₽₽₽₽₽₽₽₽₽₽₽	Ξ	10 10 15 14 14 15
Out TDBds	0	00	, o i	∄ .	T	៤ ធ 50	0 5	4 5	0-000-0	RT 116.9 116.9	1 0 0 0 1 TD
FUM A.Ro	(ťback) Returns	J.Boykin J.Nelson	D.Harris	KICK I	M.Hyde	T.Ma Total	M.Bu Total	Total	J.Nelson E.Lacy R.Cobb A.Quarle J.Starks D.Adams J.Kuhn	PAS A.Roo Total	J.Starks E.Lacy A.Rodge J.Kuhn R.Cobb
FUMBLES A.Rodgers Total	rns K	lson	ırris	K RE	/de /de	PUNTING T.Masthay Total	M.Burnett Total		PASS RE J.Nelson E.Lacy R.Cobb A.Quarless J.Starks D.Adams J.Kuhn	PASSING A.Rodgers Total	RUSHING J.Starks E.Lacy A.Rodgers J.Kuhn R.Cobb
				KICK RETURNS	PUNT RETURNS M.Hyde Returns	2,	M.Burnett Total	H .	J.Nelson J.Nelson E.Lacy R.Cobb R.Quarless J.Starks D.Adams J.Kuhn		ν,
Own FumLost Rec Yds 1 0 1 0 1 0 1 0	6 1			S NO N	z	8	d	ō	ING.	A 36 36	_
Own ost Rec						31 31	Z	5 24	Σ 0∞04ωα	CMP 24 24	Green 10 13 5 13 30
⊸ ⊢ ec Yd	88 0	0 ω	8 8	SO S	20 20	AVG 31.0 31.0				YDS 327 327	Bay
	0.0 14.7	0.0	21.3	AVG.	10.0		32 32	327	146 146 552 66	SK/YD 1/4 1/4	Bay Packers A 75 73 28 4 -1 179
。	, ,					31.0 31.0	32.0 32.0	13.6	18.3 14.5 17.3 6.0 6.0	3 J	AVG 7.5 5.6 5.6 4.0 -1.0 6.0
	00	00	00		o 0	0 0 0	202	, 01	, 555moioid y	60t 60t	2 2 0 0 0 0 0 d
o o	0 24	o ω	24	<u>ត</u> គ	16 C	IN20	32 S	5 60	601 601 66 66	0 0 Z	41 41 22 12 12 4
											
Out TD Bds	00			-	.	<u> </u>	00	4	5 2400000	23.3 23.3	7 TD

Visitor	Home	Visitor	Home
Falcons	Packers	Falcons I	Packers
TOTAL FIRST DOWNS	28	: FGs - PATs had blocked	0-1
By Rushing8	10	Net Punting Average	31.0
By Passing17	17	TOTAL RETURN YARDS (not inc. kickoffs)0	52
By Penalty	_	No. and Yards Punt Returns	2-20
THIRD-DOWN EFFICIENCY 5-11-45% 7-12-58%	7-12-58%	No. and Yards Kickoff Returns 8-192	6-88
FOURTH-DOWN EFFICIENCY 3-3-100%	0-1-0%	No. and Yards Interception Returns	1-32
TOTAL NET YARDS465	502	PENALTIES Number and Yards3-11	5-40
Total Offensive Plays64		FUMBLES Number and Lost0-0	1-0
y	7.5	TOUCHDOWNS 5	51
NET YARDS RUSHING		Rushing1	2
Total Rushing Plays24		Passing	ω
		EXTRA POINTS Made-Attempts 4-5	4-5
Tackles for a loss-number and yards		Kicking Made-Attempts4-4	4-5
NET YARDS PASSING 374		: Rushing Made-Attempts	0-0
Times thrown - yards lost att. to pass	1-4	FIELD GOALS Made-Attempts1-2	3-3 3
Gross yards passing	327	RED-ZONE EFFICIENCY 5-5-100%	4-6-67%
	ယ	: GOAL-TO-GO EFFICIENCY4-4-100%	4-5-80%
Average gain per pass play		SAFETIES	0
KICKOFFS Number-In EZ-Touchbacks 7-3-1		FINAL SCORE	43
PUNTS Number and Average 2-48.5	1-31.0	: TIME OF POSSESSION	33:01
Had Blocked	0	• • •	

T.Williams C.Matthews M.Hyde C.Hayward J.Peppers

S.Barrington H.Clinton-Dix

D.Jones D.House M.Neal A.Hawk S.Shields B.Jones

Sck 0-0 0-0 0-0 0-0 0-0

• • • • • • • • • • • •

<u>7</u> 7 1 0 0 0 0 0

M.Daniels L.Guion

80004180

M.Burnett

GREEN BAY DEFENSIVE STATISTICS (press box)



17 Davante Adams, WR, Rookie, Fresno State

- Led the nation in receptions (131) and receptions per game (10.1), while ranking second in the country in receiving yards (1,718) and receiving yards per game (132.2) as a sophomore in 2013.
- Caught 24 TD passes in '13, eight more than any player in the country and the most in school and Mountain West Conference history.
- Set Fresno State career records for receptions (233) and TD catches (38), despite playing just two seasons for the Bulldogs.
- **2014 Season:** Has played in all 13 games with eight starts (as the third WR), and has 35 catches for 423 yards (12.1 avg.) and three TDs.
- ▶at Seattle Seahawks (9/4): Saw time on offense and special teams, appearing on nine offensive snaps and nine plays on special teams.
- ▶vs. N.Y. Jets (9/14): Appeared on 36 snaps on offense and posted five catches for 50 yards (10.0 avg.)...Late in the first half, caught a 24-yard pass down to the Jets' 6-yard line to convert a third-and-10, helping to set up a Randall Cobb 6-yard TD catch two plays later.
- ►at Detroit Lions (9/21): Played 34 snaps and caught two passes for 11 yards (5.5 avg.).
- ►at Chicago Bears (9/28): Appeared on 37 snaps and caught two passes for 18 yards (9.0 avg.), including a 15-yard grab in the second quarter.
- ▶vs. Minnesota Vikings (10/2): Made his first pro start as the Packers opened up with three wide receivers, and appeared on 44 snaps...Scored his first career TD, beating CB Josh Robinson on a slant on third down as QB Aaron Rodgers found him over the middle for an 11-yard score to put Green Bay up 28-0 with just under five minutes remaining in the first half. ▶at Miami Dolphins (10/12): Started for the second straight week as the Packers opened with three WRs, and posted a career-high six receptions for a career-best 77 yards (12.8 avg.) on a career-high 62 snaps, with five of his six grabs going for first downs...Posted a career-long 24-yard reception in the third quarter...Caught a pass from Rodgers at the Miami 37, eluded a tackle attempt by CB Cortland Finnegan, and took it 19 more yards down to the Miami 18, helping set up Rodgers' 5-yard TD pass to WR Randall Cobb...On the Packers' game-winning TD drive with the clock ticking down caught a quick pass off the line from Rodgers after the QB did a fake spike with 12 seconds remaining, and made a move on Finnegan on the sideline to pick up 12 yards down to the Miami 4 with six seconds remaining...The catch set up Rodgers' game-winning 4-yard TD pass to TE Andrew Quarless on the next play.
- ▶vs. Carolina Panthers (10/19): Started as the third wide receiver for the third straight week and caught a 21-yard TD pass over the middle from Rodgers early in the third quarter to give Green Bay a 35-3 lead...Found an opening in the middle of the field near the Carolina 10-yard line, where he caught the pass before taking it in for the score.
- ►at New Orleans Saints (10/26): Opened the game as the third wide receiver and posted a career-high seven receptions for 75 yards (10.7 avg.), with four of his seven grabs on the night going for first downs.
- ►vs. Chicago Bears (11/9): Started and played 38 snaps, catching one pass for 10 yards.
- ▶vs. Philadelphia Eagles (11/16): Started as the third wideout and caught two passes for 13 yards (6.5 avg.), highlighted by a 6-yard TD catch in the first quarter...Split out wide right and matched up with CB Bradley Fletcher, ran a slant for the TD, absorbing a hit from S Malcolm Jenkins after he made the catch...Blocked S Chris Maragos to help clear a lane for DB Micah Hyde on his 75-yard punt return for a TD in the second quarter.
- ▶at Minnesota Vikings (11/23): Started for the sixth straight game and played 46 snaps...Caught one pass for 10 yards.
- ▶vs. New England Patriots (11/30): Started and appeared on 59 snaps...Finished with a career-high 121 yards receiving on six catches (20.2 avg.), the best receiving-yardage total posted by a Green Bay rookie since Sterling Sharpe's 124-yard effort vs. Detroit on Nov. 20, 1988... Had a career-long 45-yard grab near the end of the first quarter on a

third-and-2...On the catch, used an out-and-up move on CB Logan Ryan and then caught a perfectly thrown pass from Rodgers down the sideline for the big gain...The reception set up Rodgers' 32-yard TD pass to TE Richard Rodgers on the next play to put Green Bay up 13-0...Earlier in the first quarter, broke his route up the field to free himself from Ryan as a scrambling Rodgers found him for a 33-yard gain down the left sideline.

►vs. Atlanta Falcons (12/8): Started and played 49 snaps...Caught one pass for 6 yards.

69 David Bakhtiari, T, 2nd Year, Colorado

- Started every game at left tackle for the Packers in 2013, becoming the first rookie to do so for Green Bay since the league went to a 16-game schedule in 1978.
- By starting at San Francisco last season in Week 1, he became just the fourth Green Bay rookie to start the season opener at LT since the 1970 AFL-NFL merger and the first since Ken Ruettgers in 1985.
- Was the only NFL rookie to start all 16 games at left tackle in 2013.
- **2014 Season:** Has started all 13 games at LT...Part of an offense that ranks No. 1 in the NFL in points per game (32.5) and No. 6 in the league in yards per game (387.5).
- ▶at Seattle Seahawks (9/4): Opened at LT and played all 62 snaps.
- ▶vs. N.Y. Jets (9/14): Played all 71 snaps and protected QB Aaron Rodgers as he threw for 346 yards, the most posted by a QB against the Jets since Saints QB Drew Brees threw for 382 last season in Week 9.
- ▶at Detroit Lions (9/21): Started and played all 53 snaps.
- ▶at Chicago Bears (9/28): Appeared on all 52 snaps and helped protect Rodgers as he threw for 302 yards and four TDs on 22-of-28 passing for a 151.2 passer rating, the third-best single-game mark of Rodgers' career (min. 20 attempts) and the fifth-best rating in franchise history... Part of a line that allowed just one sack for 0 yards on the afternoon and helped the offense score on six of seven possessions.
- ▶vs. Minnesota Vikings (10/2): Helped the offense rack up 42 points and a season-high 156 rushing yards on 28 attempts (5.6 avg.), including RB Eddie Lacy's season-best 105 yards and two TDs on 13 carries (8.1 avg.)...Lacy's average of 8.1 yards per carry was a career high (min. 10 attempts) and was the best average by a Green Bay RB in a 100-yard game since Brandon Jackson rushed for 115 yards on 10 attempts (11.5 avg.) at Washington on Oct. 10, 2010...Sealed DE Everson Griffen to help create a lane for Lacy on his season-long 28-yard run in the first quarter...Played 44 of 54 offensive snaps, departing with just over 10 minutes remaining (coach's decision) and the Packers leading 42-10.
- ▶at Miami Dolphins (10/12): Appeared on all 80 snaps and was part of a line that helped the Green Bay offense rack up a season-high 27 first downs, 369 total yards and a 37:12 time of possession, the best mark posted by the Packers since Week 8 last season at Minnesota (40:54).
- ▶vs. Carolina Panthers (10/19): Started and helped the offense score TDs on four of its first five possessions as Green Bay got out to a 28-0 lead...Blocked for Rodgers as he completed 19 of 22 passes for 255 yards and three TDs, a career-high completion percentage of 86.4 and a passer rating of 154.5 that was the second best of his career (min. 20 attempts)... Played 49 of 58 offensive snaps, departing after the Packers' final drive of the third quarter (coach's decision).
- ▶at New Orleans Saints (10/26): Played all 68 snaps and helped protect Rodgers on his way to 418 yards on 28-of-39 passing, the second-best yardage output of the QB's career and tied for the third-best total in franchise history...Helped Lacy (123) and WR Randall Cobb (126) become the first Green Bay RB/WR duo to both post 100 yards receiving in the same game since RB Eddie Lee Ivery (128) and WR Aundra Thompson (102) did so at Tampa Bay on Oct. 12, 1980.
- ▶vs. Chicago Bears (11/9): Started and played 54 snaps, helping the offense rack up 55 points, which is tied for the third most in franchise history, and 451 total yards...Part of a line that didn't allow a sack and helped Rodgers throw for six TDs, which tied the single-game franchise

record, with all of them coming in the first half as he tied Raiders QB Daryle Lamonica (1969) for the most in a first half in NFL history...Helped the offense score TDs on each of its first five possessions on the way to a 42-0 halftime lead, which tied the second-biggest halftime lead in league history.

▶vs. Philadelphia Eagles (11/16): Started and played 57 snaps, departing in the fourth quarter (coach's decision) with the Packers holding a 53-20 lead...Helped the offense register 475 total yards, its second-highest output of the season, and 53 points as the Packers posted back-to-back 50-point games for the first time in franchise history...Protected Rodgers as he was sacked just once and as he threw for 341 yards and three TDs with no INTs, his seventh game on the season with three-plus TDs/zero INTs (tied for second in NFL history behind only Tom Brady's eight in 2007).

▶at Minnesota Vikings (11/23): Started and played all 65 snaps as part of a line that allowed just one sack, bringing Green Bay's total to two sacks given up in the last three games...Helped clear the way for Lacy's season-high 125 rushing yards on 25 carries (5.0 avg.), with 55 of those coming in the fourth quarter, a career high for Lacy...With the Packers leading 24-21, cleared holes for Lacy to rush for 27 yards on five carries as Green Bay ran out the final 3:23 on the clock to clinch the win.

▶vs. New England Patriots (11/30): Started and played all 73 snaps as the offense racked up 478 total yards, the most given up by New England on the season...Protected Rodgers as he threw for 368 yards (a season high at home) and two TDs on 24-of-38 passing, highlighted by 282 yards passing in the first half alone, Rodgers' fourth 275-yard first half in the last five games...Also helped clear the way for Lacy's 98 rushing yards on 21 carries (4.7 avg.), including four runs of 10-plus yards... Delivered a block on LB Akeem Ayers to help create a gaping hole for Lacy on his game-long 24-yard run on Green Bay's opening drive.

▶vs. Atlanta Falcons (12/8): Started and appeared on all 68 snaps, helping the offense rack up season highs for total yards (502) and first downs (28)...Helped clear the way for a season-best 179 rushing yards on 30 attempts (6.0 avg), highlighted by a pair of 70-yard rushers in RBs James Starks (75 yards on 10 carries) and Lacy (73 yards on 13 carries)... Protected Rodgers as the line allowed just one sack and helped the QB throw for 327 yards and three TDs with no INTs on 24-of-36 passing (123.3 rating).

58 Sam Barrington, LB, 2nd Year, South Florida

- Appeared in seven games as a rookie in 2013, seeing time exclusively on special teams, before sustaining a season-ending hamstring injury vs. Chicago in Week 9.
- Registered three tackles on special teams last season.

2014 Season: Has appeared in 11 games with four starts (two at MLB, two at BLB), seeing action on defense and special teams...Has registered 38 tackles (26 solo), a sack, two QB hits, two pressures and a pass defensed...Has added two tackles on special teams...Was inactive for two games.

- ▶at Seattle Seahawks (9/4): Saw 18 snaps on special teams.
- ▶vs. N.Y. Jets (9/14): Appeared on 16 plays on special teams.
- ▶at Detroit Lions (9/21): Saw the most extensive action of his career on defense, appearing on 18 snaps in the second half with LB Jamari Lattimore sidelined (cramps)...Recorded the first statistics of his career on defense, racking up four tackles (three solo).
- ▶at Chicago Bears (9/28): Saw limited time on defense and special teams
- ►vs. Minnesota Vikings (10/2): Inactive due to a hamstring injury sustained in the previous game at Chicago.
- ▶at Miami Dolphins (10/12): Inactive (hamstring).
- ►vs. Carolina Panthers (10/19): Made his first career start, opening at MLB, and played 29 snaps...Registered a career-high five tackles (three solo).
- ▶at New Orleans Saints (10/26): Started at MLB for the second straight week, leading the team with a career-high 10 tackles (six solo)...

Added a QB hit and a pressure.

- ►vs. Chicago Bears (11/9): Played 18 snaps, recording three tackles (two solo) and the first sack of his career...Came free up the middle in the fourth quarter to bring down QB Jimmy Clausen for a 9-yard sack on fourth down.
- ►vs. Philadelphia Eagles (11/16): Appeared on 19 plays on defense and recorded a solo tackle...The stop came on Philadelphia's final possession as he brought down RB Chris Polk for a 1-yard loss on a fourth-down run...Added a tackle on special teams.
- ►at Minnesota Vikings (11/23): Played 12 snaps on special teams and three on defense...Registered a solo tackle on defense and a stop on special teams.
- ▶vs. New England Patriots (11/30): Started at BLB and played 47 snaps, leading the linebackers with seven tackles (five solo), a QB hit, a pressure and a pass defensed...On New England's opening drive of the game, came up the middle to bring down RB Shane Vereen on a run up the middle after a 2-yard gain on second-and-4...On the next play, stopped RB LeGarrette Blount for no gain on third-and-2 at the New England 46 to force a punt...Posted his first career pass defensed when he got a hand on QB Tom Brady's pass over the middle intended for TE Rob Gronkowski on the Patriots' opening drive of the second half.
- ▶vs. Atlanta Falcons (12/8): Started at BLB for the second straight game, appearing on 44 snaps, and was tied for second on the team with seven tackles (five solo)...Helped limit the Falcons to 91 rushing yards on 24 carries (3.8 avg.).

86 Brandon Bostick, TE, 2nd Year, Newberry

- Appeared in 11 games in 2013 and posted a 17.1-yard receiving average on his seven receptions.
- Was tied for No. 4 on the team last season with seven tackles on special teams.
- Participated in the Packers' rookie orientation camp on a tryout basis in May 2012 before he was signed by the club later that month. Spent the entire '12 season on Green Bay's practice squad.
- **2014 Season:** Has played in nine games, seeing the majority of his time on special teams with two tackles in the third phase...Has two catches for 3 yards (1.5 avg.) and a TD.
- ►at Seattle Seahawks (9/4): Inactive due to a fibula injury sustained at St. Louis (Aug. 16) during the preseason.
- ►vs. N.Y. Jets (9/14): Made his season debut, appearing on nine plays on special teams.
- ▶at Detroit Lions (9/21): Played 15 snaps on special teams.
- ▶at Chicago Bears (9/28): Played seven snaps on special teams.
- ►vs. Minnesota Vikings (10/2): Appeared on 23 plays on special teams and saw his first action from scrimmage on the season (seven offensive snaps).
- ▶at Miami Dolphins (10/12): Played 18 snaps on special teams.
- ▶vs. Carolina Panthers (10/19): Played 22 snaps on special teams and eight on offense, posting his first reception of the season with a 2-yard grab late in the third quarter...Added a tackle on special teams.
- ►at New Orleans Saints (10/26): Appeared on 14 plays on special teams and three on offense.
- ▶vs. Chicago Bears (11/9): Saw time on special teams and limited action on offense, but caught the second TD pass of his career when he caught a 1-yard TD pass over the middle from QB Aaron Rodgers on fourth-and-goal on Green Bay's opening drive...Lined up on the right side and came across the middle to make the grab with CB Kyle Fuller covering him.
- ►vs. Philadelphia Eagles (11/16) at Minnesota Vikings (11/23): Inactive due to a hip injury sustained in Week 10 vs. Chicago.
- ►vs. New England Patriots (11/30): Returned to action after missing two games due to injury, appearing on nine plays on special teams.
- ▶vs. Atlanta Falcons (12/8): Played three snaps on offense and 17 on special teams, registering a tackle in kickoff coverage as he brought down WR Eric Weems following a 17-yard return in the third quarter.

93 Josh Boyd, DT, 2nd Year, Mississippi State

- Appeared in nine games as a rookie in 2013, seeing increased playing time down the stretch as he was active for the final seven contests.
- Posted eight tackles (four solo) on the season, with an additional two tackles (one solo) in the NFC Wild Card game vs. San Francisco.
- **2014 Season:** Has played in 12 games with two starts, recording 28 tackles (15 solo), four QB hits and four pressures.
- ►at Seattle Seahawks (9/4): Posted an assisted tackle, a QB hit and a pressure.
- ►vs. N.Y. Jets (9/14): Played 25 snaps and registered four tackles (two solo)
- ▶at Detroit Lions (9/21): Appeared on 22 plays and led the defensive line with a career-high six tackles (two solo) and a QB hit...Helped limit the Lions to an average of 3.0 yards per carry (115 yards on 38 attempts).
- ▶at Chicago Bears (9/28): Registered two solo tackles on 24 defensive snaps...Sustained a knee injury in the first quarter but did return.
- ►vs. Minnesota Vikings (10/2): Inactive (knee), his first NFL game missed due to injury.
- ▶at Miami Dolphins (10/12): Played 22 snaps on defense and 10 on special teams, recording an assisted tackle, a QB hit and a pressure...Part of a line that helped limit Miami's running backs to just 63 yards on 20 carries (3.2 avg.).
- ▶vs. Carolina Panthers (10/19): Started his first NFL game, opening up at LDE in place of an injured Datone Jones (ankle)...Part of a line that helped limit Carolina's running backs to 67 yards rushing on 18 carries (3.7 avg.)...Posted an assisted tackle, a QB hit and a pressure.
- ►at New Orleans Saints (10/26): Appeared on 30 snaps on defense. ►vs. Chicago Bears (11/9): Played 33 snaps and registered four solo tackles and a pressure...Part of a line that limited the Bears to a season-low average of 2.3 yards per carry as they ran for just 55 yards on 24 attempts. ►vs. Philadelphia Eagles (11/16): Appeared on 25 plays and registered three tackles (all solo), including a stop of RB Chris Polk for a 2-yard
- loss late in the fourth quarter...Helped limit the Eagles to an average of 3.5 yards per carry on 31 rushing attempts, Philadelphia's lowest average in five games this season with 30-plus attempts.
- ▶at Minnesota Vikings (11/23): Started at LDE as Green Bay opened in its base defense, appearing on 26 plays...Posted four tackles (three solo).
- **▶vs. New England Patriots (11/30):** Played 30 snaps on defense, recording two tackles (one solo).
- ▶vs. Atlanta Falcons (12/8): Appeared on 23 snaps on defense and 15 on special teams...Part of a line that helped limit the Falcons to 91 rushing yards on 24 attempts (3.8 avg.).

11 Jarrett Boykin, WR, 3rd Year, Virginia Tech

- Played in all 16 games with eight starts in 2013 and registered career highs in receptions (49), receiving yards (681) and receiving TDs (three).
- Ranked No. 2 on the team in all three receiving categories over the final
- 11 games in '13 with 48 catches for 638 yards (13.3 avg.) and three TDs.
 Signed by Green Bay on May 14, 2012, after participating in the team's
- rookie orientation camp on a tryout basis. Had signed with Jacksonville earlier in the month as a non-drafted free agent before being released on May 8.
- **2014 Season:** Has played in 10 games with three starts (as the third WR) and has three catches for 23 yards (7.7 avg.)...Has added four tackles and a team-high two forced fumbles on special teams.
- ►at Seattle Seahawks (9/4): Started as the Packers opened the game with three wideouts...Appeared on 49 offensive plays and seven on special teams.
- ►vs. N.Y. Jets (9/14): Started and played 34 snaps, hauling in one catch for 6 yards.
- ►at Detroit Lions (9/21): Started and appeared on 36 offensive plays, catching an 11-yard pass.
- ▶at Chicago Bears (9/28): Missed his first NFL game due to injury as he was sidelined due to knee/groin injuries, sustaining the groin injury

- during the practice week.
- ►vs. Minnesota Vikings (10/2) at Miami Dolphins (10/12): Inactive (groin).
- ▶vs. Carolina Panthers (10/19): Returned to action after missing three games with a groin injury, appearing on 12 offensive snaps and eight snaps on special teams.
- ▶at New Orleans Saints (10/26): Played eight snaps on offense.
- ▶vs. Chicago Bears (11/9): Appeared on 22 offensive snaps, but made an impact play on special teams...With Chicago punting early in the third quarter, came off the left end and made an inside move to get past S Danny McCray on his way to P Patrick O'Donnell...Jumped to block the punt, but instead kicked the ball out with his right foot as he was leaping through the air, a fumble that O'Donnell recovered at the Chicago 8 to give Green Bay possession...Added two tackles on special teams.
- ▶vs. Philadelphia Eagles (11/16): Played 13 snaps on offense and 18 on special teams, recording a tackle...Forced a fumble on special teams for the second straight week, forcing one by RB Chris Polk on a first-quarter kickoff return that was recovered by the Eagles.
- ▶at Minnesota Vikings (11/23): Appeared on 13 plays on special teams and four on offense...Registered a tackle on special teams.
- ►vs. New England Patriots (11/30): Played 13 snaps on offense and 12 on special teams, and had a 6-yard reception.
- ▶vs. Atlanta Falcons (12/8): Played 18 snaps on special teams...With the Packers leading 40-30 midway through the fourth quarter, recovered a Matt Bosher onside kick and returned it 3 yards to the Atlanta 41.

54 Carl Bradford, LB, Rookie, Arizona State

- Earned first-team All-Pacific-12 honors at defensive end as a junior in 2013 after recording 61 tackles (45 solo), including 19 tackles for a loss, 8½ sacks, three forced fumbles, an interception that he returned for a TD and five passes defensed.
- Won the Curley Culp Outstanding Defensive Lineman Award at the Sun Devils' team banquet in 2013.
- Posted 40.5 tackles for a loss over his final two seasons at Arizona State (2012-13), which was tied for fourth in the country over that span.

2014 Season: Inactive for all 12 games.

►at Seattle Seahawks (9/4) – vs. Atlanta Falcons (12/8): Inactive (healthy scratch).

75 Bryan Bulaga, T, 5th Year, Iowa

- Started 33 contests at right tackle in his first three seasons as a pro (2010-12).
- Was sidelined for the entire 2013 campaign after sustaining a seasonending knee injury in the team's annual Family Night scrimmage on Aug. 3.
- Opened the final 12 games of 2010 and the entire postseason at RT after taking over for injured veteran Mark Tauscher, the most regular-season starts at the time by a Packers rookie tackle since Tauscher's 14 in 2000.
- Named to the Pro Football Weekly/PFWA All-Rookie team in 2010.
- **2014 Season:** Has started 12 of 13 games at RT, missing the Week 2 contest due to a knee injury...Part of an offense that ranks No. 1 in the NFL in points per game (32.5) and No. 6 in the league in yards per game (387.5).
- ▶at Seattle Seahawks (9/4): Started at RT, his first regular-season game action since Week 10 of 2012 (vs. Arizona)...Left the game early in the second quarter after spraining his knee, and did not return.
- ▶vs. N.Y. Jets (9/14): Practiced on a limited basis during the week, but was inactive (knee).
- ►at Detroit Lions (9/21): Returned to action after missing one game due to a knee injury...Started at RT and played all 53 offensive snaps.
- ▶at Chicago Bears (9/28): Appeared on all 52 snaps and helped protect QB Aaron Rodgers as he threw for 302 yards and four TDs on 22-of-28 passing for a 151.2 passer rating, the third-best single-game mark of Rodgers' career (min. 20 attempts) and the fifth-best rating in franchise history...Part of a line that allowed just one sack for 0 yards on the afternoon and helped the offense score on six of seven possessions.

- ▶vs. Minnesota Vikings (10/2): Appeared on all 54 offensive plays and helped the offense register 42 points and a season-high 156 rushing yards on 28 attempts (5.6 avg.), including RB Eddie Lacy's season-best 105 yards and two TDs on 13 carries (8.1 avg.)...Lacy's average of 8.1 yards per carry was a career high (min. 10 attempts) and was the best average by a Green Bay RB in a 100-yard game since Brandon Jackson rushed for 115 yards on 10 attempts (11.5 avg.) at Washington on Oct. 10, 2010.
- ▶at Miami Dolphins (10/12): Appeared on all 80 snaps and was part of a line that helped the Green Bay offense register a season-high 27 first downs, 369 total yards and a 37:12 time of possession, the best mark posted by the Packers since Week 8 last season at Minnesota (40:54).
- ▶vs. Carolina Panthers (10/19): Started and appeared on all 58 offensive snaps, helping the offense score TDs on four of its first five possessions as Green Bay got out to a 28-0 lead...Blocked for Rodgers as he completed 19 of 22 passes for 255 yards and three TDs, a career-high completion percentage of 86.4 and a passer rating of 154.5 that was the second best of his career (min. 20 attempts).
- ▶at New Orleans Saints (10/26): Played all 68 snaps and helped protect Rodgers on his way to 418 yards on 28-of-39 passing, the second-best yardage output of the QB's career and tied for the third-best total in franchise history...Helped Lacy (123) and WR Randall Cobb (126) become the first Green Bay RB/WR duo to both post 100 yards receiving in the same game since RB Eddie Lee Ivery (128) and WR Aundra Thompson (102) did so at Tampa Bay on Oct. 12, 1980.
- ▶vs. Chicago Bears (11/9): Started and played all 67 snaps, helping the offense rack up 55 points, which is tied for the third most in franchise history, and 451 total yards...Part of a line that didn't allow a sack and helped Rodgers throw for six TDs, which tied the single-game franchise record, with all of them coming in the first half as he tied Raiders QB Daryle Lamonica (1969) for the most in a first half in NFL history...Helped the offense score TDs on each of its first five possessions on the way to a 42-0 halftime lead, which tied the second-biggest halftime lead in league history.
- ▶vs. Philadelphia Eagles (11/16): Started and played all 68 snaps, one of only two offensive players (C Corey Linsley) to do so...Helped the offense register 475 total yards, its second-highest output of the season, and 53 points as the Packers posted back-to-back 50-point games for the first time in franchise history...Protected Rodgers as he was sacked just once and as he threw for 341 yards and three TDs with no INTs, his seventh game on the season with three-plus TDs/zero INTs (tied for second in NFL history behind only Tom Brady's eight in 2007).
- ▶at Minnesota Vikings (11/23): Started and played all 65 snaps as part of a line that allowed just one sack, bringing Green Bay's total to two sacks given up in the last three games...Helped clear the way for Lacy's season-high 125 rushing yards on 25 carries (5.0 avg.), with 55 of those coming in the fourth quarter, a career high for Lacy...With the Packers leading 24-21, cleared holes for Lacy to rush for 27 yards on five carries as Green Bay ran out the final 3:23 on the clock to clinch the win.
- ▶vs. New England Patriots (11/30): Started and played all 73 snaps as the offense racked up 478 total yards, the most given up by New England on the season...Protected Rodgers as he threw for 368 yards (a season high at home) and two TDs on 24-of-38 passing, highlighted by 282 yards passing in the first half alone, Rodgers' fourth 275-yard first half in the last five games...Also helped clear the way for Lacy's 98 rushing yards on 21 carries (4.7 avg.), including four runs of 10-plus yards...Slid down the line to deliver a block on DT Vince Wilfork as the line created a gaping hole for Lacy on his game-long 24-yard run on Green Bay's opening drive.
- ▶vs. Atlanta Falcons (12/8): Started and appeared on all 68 snaps, helping the offense rack up season highs for total yards (502) and first downs (28)...Helped clear the way for a season-best 179 rushing yards on 30 attempts (6.0 avg), highlighted by a pair of 70-yard rushers in RBs James Starks (75 yards on 10 carries) and Lacy (73 yards on 13 carries)... Protected Rodgers as the line allowed just one sack and helped the QB

throw for 327 yards and three TDs with no INTs on 24-of-36 passing (123.3 rating).

42 Morgan Burnett, S, 5th Year, Georgia Tech

- Started each of the final 13 games in 2013, posting 106 tackles (77 solo), nine passes defensed and a career-high and team-leading three fumble recoveries, one of which he returned for his first career TD.
- Has started 57 games between the two safety positions since the start of 2011.
- In 2010, joined Tom Flynn (1984) and Nick Collins (2005) as the only Green Bay rookies to open the season as a starter at safety since the 1970 AFL-NFL merger.
- **2014 Season:** Has started 12 of 13 games at SS, missing one due to injury, and leads the team with 98 tackles (79 solo)...Also has recorded a sack, an interception, three passes defensed, a forced fumble and a QB hit, and has added a career-best eight tackles on special teams (tied for No. 4 on the team)...Part of a secondary that has helped Green Bay rank No. 9 in opponent passer rating (84.9) this season.
- ►at Seattle Seahawks (9/4): Appeared on all 70 defensive snaps and tied for the team lead with eight tackles (six solo).
- ▶vs. N.Y. Jets (9/14): One of two defensive players to play all 71 snaps (A.J. Hawk)...Led the team with 10 tackles (eight solo) and added a pass defensed and a tackle on special teams...Helped limit the Jets to 166 net passing yards.
- ►at Detroit Lions (9/21): Played all 75 defensive snaps and registered four tackles (three solo).
- ▶at Chicago Bears (9/28): Led the secondary with 14 tackles (12 solo), a tackle total that matched his career high (vs. New Orleans, Sept. 8, 2011)...Added a tackle on special teams.
- ▶vs. Minnesota Vikings (10/2): Posted a team-high 11 tackles (10 solo) and a forced fumble, his first since forcing one at Chicago on Dec. 16, 2012...With just over two minutes remaining in the first half, punched the ball out on a RB Matt Asiata run, a fumble that was recovered by CB Casey Hayward at the Green Bay 34.
- ▶at Miami Dolphins (10/12): One of two defensive players (Hawk) to play all 58 snaps, he registered five tackles (four solo), including a tackle for a loss...The TFL came on a fourth-and-goal from the 1 in the first quarter when he knifed through the line to stop RB Knowshon Moreno for a 2-yard loss...The stop came after Miami took over at the Green Bay 16 following a blocked punt.
- ▶vs. Carolina Panthers (10/19): Registered seven tackles (six solo). Left in the fourth guarter with a calf injury and did not return.
- ▶at New Orleans Saints (10/26): Inactive due to a calf injury.
- ▶vs. Chicago Bears (11/9): Returned to action and registered six tackles (four solo), a sack and a pass defensed...Came off the left side on a fourth-and-10 late in the first half and brought QB Jay Cutler down for an 8-yard loss, eluding a block attempt by RB Matt Forte to get to Cutler... Marked his first sack since Oct. 28, 2012, vs. Jacksonville.
- ▶vs. Philadelphia Eagles (11/16): Led the team with nine tackles (eight solo) and helped the defense limit the Eagles to an average of 3.5 yards per carry on 31 rushing attempts, with no gains of 15-plus yards.
- ▶at Minnesota Vikings (11/23): Played all 68 snaps and led the team with nine tackles (eight solo) and a QB hit...In the first quarter, came around the right end to put a hit on QB Teddy Bridgewater as he threw the ball away, forcing an intentional-grounding penalty...Also paced the club with a career-high three tackles on special teams.
- ▶vs. New England Patriots (11/30): Played all 56 snaps and registered seven tackles (four solo)...Was part of a secondary that helped limit QB Tom Brady to 245 yards passing, his lowest yardage output since Week 4...Added a tackle on special teams, bringing down WR Danny Amendola on a first-guarter kickoff after a 17-yard return.
- ▶vs. Atlanta Falcons (12/8): Played 66 of 67 snaps and led the defense with eight tackles (six solo) and an interception...On the INT, stayed with WR Devin Hester as he first went to the flat before heading down the sideline to make a leaping interception of QB Matt Ryan's pass

intended for Hester...Took the return across the field for a 32-yard pickup to the Atlanta 15, setting up a 1-yard TD pass from QB Aaron Rodgers to RB Eddie Lacy four plays later.

24 Jarrett Bush, CB, 9th Year, Utah State

- Tallied a double-digit tackle total on special teams for seven consecutive seasons (2006-12), becoming the first Packer to accomplish that feat since the statistic began being recorded by the team in 1976. Has posted at least 10 tackles on special teams in eight of his nine seasons with Green Bay.
- Played in all 16 games for five straight seasons (2008-12), and saw a streak of 92 consecutive games played (including playoffs) snapped when he suffered a hamstring injury in Week 2 last season.
- Has been voted by teammates as a playoff captain each of the last four postseasons, earning selection each time as one of the two representatives for the special teams units.
- **2014 Season:** Has played in 12 of 13 games, seeing time on defense and special teams...Ranks second on the team with 10 special teams tackles, and has added seven tackles (six solo) and a pass defensed on defense.
- ▶at Seattle Seahawks (9/4): Saw 19 snaps on special teams, which was tied for the second most on the team...Recorded two tackles on special teams.
- ▶vs. N.Y. Jets (9/14): Played a team-high 23 snaps on special teams and also five snaps as the dime back.
- ▶at Detroit Lions (9/21): Recorded a tackle on special teams, bringing down WR Jeremy Ross at the Detroit 17 on the opening kickoff of the game...Appeared on a team-high 19 plays on special teams.
- ▶at Chicago Bears (9/28): Posted two solo tackles on defense and a tackle on special teams, bringing down WR Rashad Ross down at the Chicago 14 on a fourth-quarter kickoff return.
- ►vs. Minnesota Vikings (10/2): Appeared on a team-high 25 snaps on special teams.
- ▶at Miami Dolphins (10/12): Played a team-high 21 snaps on special teams and also saw time as the third corner in the second half with Sam Shields (knee) and Tramon Williams (ankle) both sidelined with injuries... Registered two solo tackles on defense.
- ▶vs. Carolina Panthers (10/19): Appeared on a team-high 26 snaps on special teams and also saw some action on defense (12 snaps)...Led the team with a season-high three special teams tackles and added three tackles (two solo) and a pass defensed on defense.
- ►at New Orleans Saints (10/26): Played 22 snaps on special teams, tied with S Sean Richardson for the team lead, and appeared on one defensive play.
- ►vs. Chicago Bears (11/9): Matched his season high with three tackles on special teams, tying Sean Richardson for the team lead.
- ▶vs. Philadelphia Eagles (11/16): Played 19 snaps on special teams. ▶at Minnesota Vikings (11/23): Was inactive due to a groin injury sustained in Week 11 vs. Philadelphia, just his seventh game missed due to injury in his eight-plus seasons in the league.
- ►vs. New England Patriots (11/30): Returned to action, appearing on a team-high 20 plays on special teams.
- ►vs. Atlanta Falcons (12/8): Played 24 snaps on special teams, tied for the second most on the team.

21 Ha Ha Clinton-Dix, S, Rookie, Alabama

- Was a consensus All-America selection in 2013 as a junior, earning first-team recognition from *The Associated Press*, the Football Writers Association of America and *Sporting News*.
- Played in 38 games with 20 starts in his three seasons at Alabama and registered 100 tackles (58 solo), including four tackles for a loss, seven interceptions, a forced fumble and 17 passes defensed.
- Led the Southeastern Conference with a career-high five INTs as a sophomore in 2012.
- **2014 Season:** Has played in all 13 games with seven starts (six at FS, one at SS), and ranks No. 3 on the team with 81 tackles (63 solo)... Has added a sack, an interception, 10 passes defensed (tied for No. 3 on the team), two QB hits and three pressures...Also has posted a fumble

- recovery and three tackles on special teams...Part of a secondary that has helped Green Bay rank No. 9 in the NFL in opponent passer rating (84.9) this season.
- ▶at Seattle Seahawks (9/4): Saw 40 snaps on defense and 19 on special teams in his pro debut, and made an impact in both phases...Became the first Packer (since 1982) to register a sack and a fumble recovery in his NFL debut...Chased down QB Russell Wilson for a zero-yard sack on Seattle's opening drive...Later in the quarter, recovered a fumble at the Seattle 34 after Seahawks S Earl Thomas muffed the catch on a Tim Masthay punt, a turnover that helped set up FB John Kuhn's 2-yard TD run...Finished the game with six tackles (four solo) and a pass defensed.
- ►vs. N.Y. Jets (9/14): Appeared on 56 snaps, seeing even more significant action in the second half after FS Micah Hyde departed with a knee injury in the third quarter...Registered a solo tackle and helped limit the Jets to 166 net passing yards...Added a tackle on punt coverage.
- ▶at Detroit Lions (9/21): Posted the first interception of his NFL career, picking off a Matthew Stafford pass late in the first quarter at the Green Bay 17...Picked off the deep pass down the left sideline intended for WR Corey Fuller, one that deflected off of Fuller and CB Davon House, and then returned it 9 yards to the Green Bay 26 with a 15-yard penalty tacked on for a low block by RB Joique Bell...The takeaway would result in seven points as the offense drove 59 yards in nine plays and capped off the drive with a 10-yard pass from QB Aaron Rodgers to TE Andrew Quarless...With the INT, he became the first Green Bay rookie defensive back to register an interception, a sack and a fumble recovery (since 1982) in his first three NFL games...Added two tackles (one solo) and an additional pass defensed.
- ▶at Chicago Bears (9/28): Played 58 snaps and registered six solo tackles and a pressure...Made a tackle of TE Martellus Bennett after an 8-yard reception at the Green Bay 1 on the final play of the first half as time expired.
- ▶vs. Minnesota Vikings (10/2): Appeared on 68 defensive snaps and recorded six tackles (five solo), a QB hit and a pressure.
- ▶at Miami Dolphins (10/12): Played 37 snaps and led the team with a career-high nine tackles (eight solo), including a tackle for a loss...The TFL came early in the second quarter when RB Lamar Miller went up the middle and got knocked back by LB Nick Perry and LB/DE Mike Neal before Clinton-Dix came up and brought him down for a 9-yard loss...Also added a pressure and a pass defensed.
- ▶vs. Carolina Panthers (10/19): Started his first NFL game, opening up at FS...Was one of only two defensive players (LB A.J. Hawk) to play all 69 snaps...Led the team for the second straight game with nine tackles (eight solo), matching his career high...Added a tackle on special teams.
- ▶at New Orleans Saints (10/26): Started for the second straight week, opening at SS in place of an injured Morgan Burnett (calf)...Led the secondary with eight tackles (four solo).
- ►vs. Chicago Bears (11/9): Got the start for the third straight week, opening at FS, and registered four tackles (two solo) and a pass defensed. ►vs. Philadelphia Eagles (11/16): Started his fourth straight contest and finished second on the team with eight tackles (seven solo)...Added a stop on special teams.
- ▶at Minnesota Vikings (11/23): Started at FS for the fifth straight game and finished second on the team with eight tackles (all solo)... Jumped over WR Greg Jennings to knock away a QB Teddy Bridgewater pass in the fourth quarter, one of his two passes defensed on the afternoon (tied for the team lead).
- ▶vs. New England Patriots (11/30): Started at FS for the sixth straight game and registered seven tackles (five solo)...Posted a team-leading and career-high three passes defensed, highlighted by a diving breakup of QB Tom Brady's second-down pass intended for TE Rob Gronkowski in the end zone on New England's final possession with Green Bay leading 26-21...Was part of a secondary that helped limit Brady to 245 yards passing, his lowest yardage output since Week 4.
- ▶vs. Atlanta Falcons (12/8): Started and played all 67 snaps, finishing tied for second on the team with seven tackles (five solo).

18 Randall Cobb, WR, 4th Year, Kentucky

- Was limited to just six games in 2013 due to a knee injury. Through Week 6, led the team in receptions with 29 and ranked No. 2 in receiving vards with 378.
- Set a franchise single-season record with a league-high 2,342 combined net yards in 2012, topping the previous team mark of 2,250 yards by RB Ahman Green in 2003.
- With 954 receiving yards and 964 kickoff return yards in 2012, became the first player in NFL history to post 900-plus yards in each category in the same season.
- Ranked No. 2 in the NFL in kickoff return average (27.7) in 2011, setting a franchise rookie record with 941 kickoff return yards on the season.
- **2014 Season:** Has started all 13 games and has 69 catches for a careerhigh 980 yards (14.2 avg.) and a career-best 10 TDs...Is tied for No. 4 in the league in TD catches...Five of his 10 TD catches have come on third down, which is tied with three other players for the league lead...Has eight TD grabs in the red zone, which is tied for No. 2 in the league behind only Broncos TE Julius Thomas (nine)...Of his 69 receptions, 54 have gone for first downs, a 78.3 percentage that leads the team and ranks No. 6 in the NFL...Has returned 11 punts for 105 yards (9.5 avg.).
- ▶at Seattle Seahawks (9/4): Finished with six receptions for 58 yards (9.7 avg), including a 3-yard TD grab in the fourth quarter...Handled puntreturn duties, but did not have any returns (two fair catches).
- ▶vs. N.Y. Jets (9/14): Caught two TD passes, his third straight regularseason game with a TD catch and his second two-TD game over that span...The first score came with six seconds remaining in the first half when he hauled in a 6-yard pass from Rodgers...The second, which came with just under six minutes remaining in the third quarter, was a 1-yard grab that put the Packers up 22-21...Caught a pass from Rodgers on the next play for the two-point conversion, Green Bay's first since Sept. 9, 2012, vs. San Francisco (Rodgers-Jordy Nelson pass).
- ▶at Detroit Lions (9/21): Appeared on 44 plays and caught three passes for 29 yards (9.7 avg.)...Posted a season-long 22-yard punt return early in the first quarter.
- ▶at Chicago Bears (9/28): Played all 52 offensive snaps and caught seven passes for 113 yards (16.1 avg.) and two TDs, his third game with two TD catches in the last five contests...Had a game-long 46-yard grab down to the Chicago 2 in the fourth guarter... Made the catch over the middle at the Chicago 33 before evading CB Kyle Fuller with a fake and taking it down the sideline to the 2-yard line...Went over the 2,000-yard receiving mark for his career on the 46-yarder...Hauled in a 22-yard TD grab over CB Isaiah Frey in the end zone late in the first half to give Green Bay a 21-17 edge, a lead they would never relinquish...Also caught a 3-yard TD pass early in the fourth quarter, bringing his season total to five TD catches, the first Packer to catch five TD passes in the first four games of a season since Billy Howton and Gary Knafelc both did so in 1956...Joined Jordy Nelson as they became the first Green Bay players to both register 100 receiving yards and two TD catches in the same game since Carroll Dale and Boyd Dowler hit those marks vs. the St. Louis Cardinals on Dec. 21, 1969.
- ▶vs. Minnesota Vikings (10/2): Tied for the team lead with three receptions for 34 yards (11.3 avg.), highlighted by his 8-yard TD catch in the first quarter that started the Green Bay scoring...Lined up in the slot, made a move in the end zone to shed CB Captain Munnerlyn for the 8-yard scoring grab...The TD was his sixth of the season as he became the first Green Bay player since Howton (seven) in 1956 to post six or more receiving TDs in the first five games of a season.
- ▶at Miami Dolphins (10/12): Caught five passes for 58 yards (11.6 avg.), including a 5-yard TD catch late in the third quarter that put Green Bay up 17-10...Working against S Louis Delmas in the end zone on third down, cut to the right and then back to the left to free himself as Rodgers scrambled and found him for the score.
- ▶vs. Carolina Panthers (10/19): Led the team in both catches (six) and receiving yards (121)...The 121 yards receiving was the second-best total of his career, trailing only his 128-yard output vs. Washington (Sept.

- 15, 2013)...His average of 20.2 yards per catch was a career high in games with five or more receptions...Had a season-long 47-yard grab in the second quarter, lining up in the slot and running to the flat before moving back to find a hole in the Carolina defense...Caught the pass near midfield, made a nifty cutback move to evade CB Antoine Cason and LB Luke Kuechly, and cut across the field and down the sideline to the Carolina 17...Capped that drive off with a 3-yard TD catch from Rodgers, matching his single-season career high set in 2012 (eight)...With the eight TD grabs, has recorded the most by a Packer through the first seven games of the season since Howton had nine in 1956...Marked his fourth consecutive game with a TD catch, matching his career high set in 2012...Also posted a season-long 24-yard punt return in the second quarter.
- ▶at New Orleans Saints (10/26): Led the team with 126 receiving yards on five grabs (25.2 avg.), highlighted by a career-long 70-yard TD reception on Green Bay's first possession of the game...On third-and-10 at the Green Bay 30, adjusted his route and headed up field as Rodgers scrambled, getting behind CB Keenan Lewis near the sideline and making the catch at the New Orleans 35...Outran Lewis and S Rafael Bush the rest of the way for his career-high ninth TD of the season, surpassing his previous season high (eight in 2012) in just the eighth game of the season...It marked his fifth consecutive game with a TD catch, the first Packer to do so since WR Greg Jennings in 2007...Finished the first quarter with 101 yards receiving on three receptions, the best receiving-yardage total by a Packer in a first quarter since WR Donald Driver registered 111 yards on three grabs (37.0 avg.) at Chicago on Oct. 7, 2002.
- ▶vs. Chicago Bears (11/9): Caught four passes for 72 yards (18.0 avg.), including a leaping left-handed 18-yard TD catch from Rodgers with CB Demontre Hurst covering him near the end of the first half that put Green Bay up 42-0 at the break...It marked his sixth consecutive game with a TD catch, which is tied for the third-longest streak in franchise history, and he became the first Green Bay player to accomplish the feat since WR Sterling Sharpe did so in six straight in 1994.
- ▶vs. Philadelphia Eagles (11/16): Posted career highs in both receptions (10) and receiving yards (129), eclipsing his previous highs of nine catches (three times) and 128 yards (vs. Washington, 9/15/13)...Nine of his 10 catches went for first downs, the most by a Packer since WR Javon Walker registered the same number vs. Jacksonville on Dec. 19, 2004... Had three receptions of 20-plus yards (22, 22, 20), with the first 22-yarder converting a third-and-9 in the first quarter...With Rodgers scrambling to the right, made a move to free himself from CB Bradley Fletcher and made a leaping grab near the sideline to pick up the first down...Finished with three receptions for 47 yards (15.7 avg.) on third down on the afternoon, with all three grabs picking up first downs.
- ▶at Minnesota Vikings (11/23): Caught four passes for 58 yards (14.5 avg.), his sixth straight game with 50-plus receiving yards...Caught a 29-yard pass over the middle from Rodgers late in the first quarter to convert a third-and-10 with CB Captain Munnerlyn covering him closely.
- ▶vs. New England Patriots (11/30): Led the team with seven receptions for 85 yards (12.1 avg.), with five of the catches going for first downs...Had five grabs for 71 yards (14.2 avg.) on third down, highlighted by his game-clinching 7-yard grab on third-and-4 that allowed the Packers to run out the clock for the win...On the play, lined up in the backfield before the snap before moving into the slot...Beat CB Logan Ryan off the line and continued to move across the field to the left as Rodgers found him for the reception between Ryan and CB Devin McCourty...Lined up in the backfield and beat DE Rob Ninkovich on a wheel route down the right sideline for a 33-yard catch on a third-and-5 early in the second quarter... Added 8 rushing vards on two carries (4.0 avg.).
- ▶vs. Atlanta Falcons (12/8): Caught four passes for 58 yards (14.5 avg.), with all four of his receptions going for first downs...Had three catches for 40 yards (13.3 avg.) on third down, including a 13-yard reception that converted a third-and-9 from the Green Bay 27 with the Packers holding a 34-24 lead in the fourth quarter...On the next play, Rodgers found WR Jordy Nelson for a 60-yard TD pass.

2 Mason Crosby, K, 8th Year, Colorado

- Set an NFL record with 903 points in his first seven seasons (2007-13), topping the previous league record held by Indianapolis K Mike Vanderjagt (874, 1998-2004).
- With 1,018 career points, ranks No. 2 on the all-time franchise scoring list behind only K Ryan Longwell (1,054).
- Is one of only three players in NFL history to register three or more 140-point seasons (Stephen Gostkowski, David Akers).
- Has kicked the six longest field goals in franchise history (58-yarder in 2011, two 57-yarders in 2013, 56-yarders in 2010 and 2011, 55-yarder in 2014).
- Ranks No. 1 in team annals with 23 field goals of 50-plus yards. Has made nine field goals of 50-plus yards since 2013, which is tied for No. 3 in the NFL over that span.
- Set a franchise record with 23 consecutive field goals made (Week 13, 2010-Week 12, 2011), topping Chris Jacke's mark of 17 straight in 1993. **2014 Season:** Has connected on 23 of 26 field-goal attempts and 42 of 44 extra points (two blocks) for 115 points on the season...Ranks No. 5 in the league in scoring...Has connected on four of five attempts from 50-plus yards (55, 53, 52, 53). Is tied for No. 6 in the league with the four FGs of
- the league in scoring...Has connected on four of five attempts from 50-plus yards (55, 53, 52, 53)...Is tied for No. 6 in the league with the four FGs of 50-plus yards...Has recorded 35 touchbacks on 85 kickoffs (41.2 percent) and has made two tackles on special teams.
- ▶at Seattle Seahawks (9/4): Connected on his lone field-goal attempt of the evening, a 23-yarder in the second quarter, to bring his streak of consecutive regular-season field goals made to 15 (ties Chris Jacke, 1989-90, for the third-longest streak in franchise history)...Also marked his franchise-record 16th straight regular-season game with at least one field goal, surpassing Longwell's record of 15 (2004-05)...Added two touchbacks on four kickoffs.
- ▶vs. N.Y. Jets (9/14): Made all three of his field-goal attempts, bringing his streak of consecutive FGs made in the regular season to 18, the second-longest streak in franchise history behind only his own streak of 23 straight from 2010-11...Drilled a 55-yard FG in the second quarter, the longest by a Green Bay player ever at Lambeau Field...It was his 20th FG of 50-plus yards, further extending his team record...Also extended his franchise record by making at least one FG in his 17th consecutive game.
- ▶at Detroit Lions (9/21): Saw his team-record streak of 17 consecutive games with a field goal come to an end as his only points came on a first-quarter extra point...Did not have any field-goal attempts for the first time since Week 1 of 2013...Registered one touchback on two kickoffs.
- ▶at Chicago Bears (9/28): Scored eight points, drilling a 53-yard field goal early in the third quarter and all five of his extra points...Saw his streak of consecutive field goal made come to an end at 19 straight, the second-longest streak in team history, when his 38-yard attempt in the fourth quarter was blocked by DE Willie Young...Posted a season-high five touchbacks on seven kickoffs.
- ▶vs. Minnesota Vikings (10/2): Did not have any field-goal attempts for the second time in three games, but connected on all six of his extra points...Registered two touchbacks on the evening.
- ▶at Miami Dolphins (10/12): Connected on both of his field-goal attempts, including a 30-yarder with 4:09 remaining to cut Miami's lead to 24-20...Recorded touchbacks on three of his six kickoffs...Posted his first tackle of the season on special teams, bringing down WR Jarvis Landry at the Green Bay 49 on Miami's first kickoff return.
- ▶vs. Carolina Panthers (10/19): Made his lone field-goal attempt of the afternoon, a 34-yarder late in the third quarter, and all five extra points...Matched his season high with five touchbacks on seven kickoffs.
- ▶at New Orleans Saints (10/26): Posted 11 points, connecting on all three of his field-goal attempts (31, 49, 27) and both extra points...Posted touchbacks on each of his four kickoffs.
- ▶vs. Chicago Bears (11/9): Registered 13 points, connecting on both of his field-goal attempts and all seven of his extra points...Drilled a 52-yarder in the third quarter, his sixth consecutive make from 50 yards or more, the longest streak in franchise history.
- ▶vs. Philadelphia Eagles (11/16): Posted 11 points, connecting on

- field goals from 27 and 33 yards out and five extra points (one blocked)... Recorded a season-high six touchbacks on 10 kickoffs.
- ►at Minnesota Vikings (11/23): Connected on his lone field-goal attempt of the afternoon, a 48-yarder late in the third quarter, to extend Green Bay's lead to 17-13...Added three extra points.
- ▶vs. New England Patriots (11/30): Made four of his five field-goal attempts and both extra points for a season-high 14 points...Went over the 1,000-point mark for his career, joining Longwell as the only player in team history to eclipse that plateau...Also cleared the 100-point mark on the season for the eighth time in his career, tying Longwell (1997-2004) for the franchise record.
- ▶vs. Atlanta Falcons (12/8): Connected on all three of his field-goal attempts, highlighted by a 53-yarder with 4:33 remaining in the game that extended Green Bay's lead to 43-30...The 53-yarder was the longest ever by a Green Bay kicker at Lambeau Field in the regular season in December/ January...Finished with 13 points on the evening and added a tackle on special teams, knocking WR Devin Hester out of bounds at the Atlanta 34 on a fourth-quarter kickoff.

76 Mike Daniels, DT, 3rd Year, Iowa

- Emerged as a force in his second season in 2013, tying for sixth in the NFL among DTs with 6.5 sacks, the most in a season by a Green Bay defensive lineman since DT B.J. Raii posted the same total in 2010.
- Appeared in 14 games as a rookie in 2012 and finished with 19 tackles (11 solo), two sacks, a team-high two fumble recoveries (one for a TD) and a pass defensed.
- **2014 Season:** Has started all 13 games and leads the defensive line with 52 tackles (31 solo)...Leads the defensive line and ranks No. 3 on the team with four sacks...Leads the team in both QB hits (16) and pressures (18).
- ►at Seattle Seahawks (9/4): Started at RDE and registered a careerhigh eight tackles (five solo), which was tied for the team lead.
- ▶vs. N.Y. Jets (9/14): Started at DT and led the defensive line with six tackles (five solo) and a sack...Added a team-high three QB hits and two pressures...Brought down RB Chris Johnson for a 6-yard loss on a carry at the end of the first quarter...Posted a QB hit on Geno Smith as his pass intended for TE Zach Sudfeld came up short and was intercepted by CB Tramon Williams at the Green Bay 3 late in the first half, a turnover that led to seven points as the Packers cut the Jets' lead to 21-16 at the half... Registered his first sack of the season on New York's final drive as he beat LG Brian Winters with an inside move and brought Smith down for a 7-yard loss despite being held by Winters on the play.
- ▶at Detroit Lions (9/21): Started at RDE and registered five tackles (two solo) and a pressure...Appeared on 47 plays, helping limit the Lions to an average of 3.0 yards per carry (115 yards on 38 attempts).
- ►at Chicago Bears (9/28): Started at RDE and appeared on 38 snaps... Recorded three tackles (one solo) and a pressure.
- ▶vs. Minnesota Vikings (10/2): Registered four tackles (three solo), 1.5 sacks, four QB hits and four pressures...Pushed G Charlie Johnson aside and then fought off C John Sullivan on his 8-yard sack of QB Christian Ponder in the second quarter...Fought off a double-team by Sullivan and Johnson on his shared 10-yard sack of Ponder with DT Letroy Guion on the final play of the first half.
- ▶at Miami Dolphins (10/12): Recorded four tackles (two solo), a QB hit and a pressure...Part of a line that helped limit Miami's running backs to just 63 yards on 20 carries (3.2 avg.).
- ▶vs. Carolina Panthers (10/19): Posted two tackles (one solo) and two pressures...Part of a line that limited Carolina's running backs to 67 yards on 18 carries (3.7 avg.).
- ►at New Orleans Saints (10/26): Matched his career high with eight tackles (all solo)...The eight solo tackles were a career high...Added a QB hit.
- ▶vs. Chicago Bears (11/9): Played 39 snaps, recording two assisted tackles and a pressure...Part of a line that limited the Bears to a season-low average of 2.3 yards per carry as they ran for just 55 yards on 24 attempts.
- ▶vs. Philadelphia Eagles (11/16): Appeared on 41 plays, the most

among defensive linemen, and registered three tackles (two solo)... Helped limit the Eagles to an average of 3.5 yards per carry on 31 rushing attempts, Philadelphia's lowest average in five games this season with 30-plus attempts.

- ▶at Minnesota Vikings (11/23): Played 54 snaps, most among the defensive linemen, and posted two tackles (one solo), a sack, a team-high three QB hits and two pressures...On Minnesota's opening drive of the second half, walked back RG Joe Berger and brought down QB Teddy Bridgewater for a 7-yard sack on third down to force a punt.
- ▶vs. New England Patriots (11/30): Played 50 snaps, tops among the defensive linemen, and registered four tackles (two solo) and a half-sack...Led the team with four QB hits and four pressures...With the Packers leading 26-21 late in the fourth quarter and New England facing a third-and-9 at the Green Bay 20, fought off a block by G Dan Connolly to bring down QB Tom Brady with DE/LB Mike Neal for a 9-yard sack, forcing the Patriots to settle for a field-goal attempt, a 47-yarder that was missed by K Stephen Gostkowski.
- ►vs. Atlanta Falcons (12/8): Played 34 snaps and registered an assisted tackle...Helped the defense limit the Falcons to 91 rushing yards on 24 attempts (3.8 avg.).

13 Kevin Dorsey, WR, 2nd Year, Maryland

- Was drafted by Green Bay with the second of three seventh-round picks in the 2013 NFL Draft (No. 224 overall).
- Spent the entire 2013 season on injured reserve due to a toe injury sustained during the preseason.
- Was on the Packers' practice squad for the first five games this season before being signed to the 53-man roster on Oct. 6.
- **2014 Season:** Played in three games, seeing time on offense and special teams...Registered two tackles on special teams and has one catch for 4 yards...Sustained a foot injury in practice on Nov. 6 and was placed on injured reserve on Nov. 8.
- ►at Miami Dolphins (10/12): Made his NFL debut, appearing on 16 plays on special teams.
- ▶vs. Carolina Panthers (10/19): Played 23 snaps on special teams and also saw the first action of his career on offense (nine snaps)...Caught his first career pass, hauling in a 4-yarder from QB Aaron Rodgers on the final play of the first quarter...Posted a career-high two special teams tackles.
- ►at New Orleans Saints (10/26): Appeared on 14 plays on special teams and three on offense.

91 Jayrone Elliott, LB, Rookie, Toledo

- Led the NFL with five sacks in the preseason, highlighted by a three-sack effort at St. Louis (Aug. 16).
- Earned first-team All-Mid-American Conference honors as a senior in 2013 after recording 70 tackles (43 solo) and team highs in tackles for a loss (14), sacks (nine) and forced fumbles (five).
- **2014 Season:** Has played in 10 games and has been inactive for three others...Has posted three solo tackles on defense and nine tackles on special teams, tops among Green Bay rookies and No. 3 on the team.
- ►at Seattle Seahawks (9/4) vs. N.Y. Jets (9/14): Inactive (healthy scratch).
- ▶at Detroit Lions (9/21): Made his NFL debut, appearing on 15 plays on special teams.
- ▶at Chicago Bears (9/28): Played on defense and special teams, seeing the first action of his career on defense...Appeared on 14 defensive snaps and posted a solo tackle...Registered a career-high two tackles on special teams.
- ►vs. Minnesota Vikings (10/2): Appeared on 23 plays on special teams.
- ▶at Miami Dolphins (10/12): Played 17 snaps on special teams...Left the game briefly with an ankle injury, but did return.
- ►vs. Carolina Panthers (10/19): Appeared on 22 plays on special teams and registered two tackles.

►at New Orleans Saints (10/26): Played 14 snaps on special teams. ►vs. Chicago Bears (11/9): Appeared on four plays on defense,

recording a solo tackle, and added a tackle on special teams.

- ►vs. Philadelphia Eagles (11/16): Inactive due to a hamstring injury sustained in Week 10 vs. Chicago.
- ▶at Minnesota Vikings (11/23): With LB Nick Perry sidelined due to a shoulder injury, saw the most significant action of his career on defense (19 snaps)...Posted a solo tackle and a pressure on defense and added a tackle on special teams.
- ▶vs. New England Patriots (11/30): Saw limited action on defense (four snaps), but made an impact on special teams by leading the team with a career-high three tackles.
- ▶vs. Atlanta Falcons (12/8): Played 18 snaps on special teams.

10 Matt Flynn, QB, 7th Year, Louisiana State

- Played for the Packers and the Raiders in 2013, starting a career-high five games on the season, with four of those starts coming with Green Bay (Weeks 13-16).
- Led the Packers to a 37-36 win last season at Dallas in Week 15 after trailing 26-3 at the half, matching the largest comeback in franchise history (23 points vs. Los Angeles Rams, Sept. 12, 1982).
- Served as the No. 2 quarterback for Green Bay behind Aaron Rodgers from 2008-11.
- Threw for 480 yards and six TDs for Green Bay in the 2011 season finale vs. Detroit, franchise records at the time that were later matched by Rodgers.
- **2014 Season:** Has served as the No. 2 quarterback for all 13 games, seeing action in five contests...Has completed 7 of 15 passes for 60 yards with an interception.
- ▶at Seattle Seahawks (9/4) at Chicago Bears (9/28): Dressed as the No. 2 QB, but did not play.
- ▶vs. Minnesota Vikings (10/2): Entered the game at QB on the Packers' first series in the fourth quarter and directed the offense on its final three possessions...Completed 3 of 5 passes for 22 yards with one interception.
- ►at Miami Dolphins (10/12): Dressed as the No. 2 QB, but did not play.
- ▶vs. Carolina Panthers (10/19): Took over at QB with just under 10 minutes remaining and the Packers leading 38-10...Had two passing attempts.
- ▶at New Orleans Saints (10/26): Entered the game with just over three minutes remaining and took the final four offensive snaps... Completed an 8-yard pass to WR Davante Adams.
- ▶vs. Chicago Bears (11/9): Came on in relief of Rodgers midway through the third quarter (coach's decision) and completed 1 of 5 passes for 4 yards.
- ▶vs. Philadelphia Eagles (11/16): Entered the game in relief of Rodgers midway through the fourth quarter (coach's decision) with the Packers leading 53-20...Completed 2 of 2 passes for 26 yards, a 12-yard pass to WR Randall Cobb and a 14-yarder to RB James Starks.
- ►at Minnesota Vikings (11/23) vs. Atlanta Falcons (12/8): Dressed as the No. 2 QB, but did not see any action.

72 Garth Gerhart, C, 1st Year, Arizona State

- Was on Green Bay's practice squad for the final 12 weeks of the regular season and the team's playoff game in 2013.
- Spent one week on the Packers' practice squad during the 2012 postseason after spending the entire regular season on the practice squad of the Cleveland Browns.
- Played in 39 games with 35 starts at Arizona State, opening games at center and both guard positions.
- **2014 Season:** Signed to the 53-man roster from the practice squad the day before the season opener at Seattle (9/4)...Has played in two games, dressed but did not play in three others and has been inactive for eight contests.

- ►at Seattle Seahawks (9/4) at Detroit Lions (9/21): Dressed but did not play.
- ►at Chicago Bears (9/28) at New Orleans Saints (10/26): Inactive (healthy scratch).
- ▶vs. Chicago Bears (11/9): Made his NFL debut, seeing time on both offense and special teams...Entered the game with just over 10 minutes remaining and played 14 snaps at left guard for Josh Sitton with the Packers leading 55-7.
- ▶vs. Philadelphia Eagles (11/16): Came in for Sitton midway through the fourth quarter and played 12 snaps...Also appeared on 10 plays on special teams.
- ►at Minnesota Vikings (11/23) vs. Atlanta Falcons (12/8): Inactive (healthy scratch).

61 Brett Goode, LS, 7th Year, Arkansas

- One of only two Packers (K Mason Crosby) to appear in all 109 regularseason games since 2008.
- Has snapped for all six of the longest field goals in franchise history (all by Crosby).
- Has registered 12 tackles on special teams and a fumble recovery during his career.
- Was originally signed as injury replacement for rookie LS J.J. Jansen following the 2008 preseason finale.
- 2014 Season: Has played in all 13 games, handling snapping duties for all punts and placements.
- ▶at Seattle Seahawks (9/4): Handled snapping duties for all punts and placements.
- ▶vs. N.Y. Jets (9/14): Handled snapping duties, including for Crosby's 55-yard field goal in the second quarter, the longest ever by a Green Bay player at Lambeau Field...Helped P Tim Masthay post a career-best (min. four punts) net punting average of 46.5, also the third-best mark in team history (since 1976).
- ►at Detroit Lions (9/21): Helped Masthay register a 43.0-yard gross average and a 39.8-yard net average on his five punts, including two placed inside the 20
- ▶at Chicago Bears (9/28): Snapped for Crosby's 53-yard FG in the third quarter and all five of his extra points.
- ▶vs. Minnesota Vikings (10/2): Snapped for Masthay as he set the franchise record (since 1976) for the most career punts inside the 20-yard line (108), surpassing Craig Hentrich (104) for the team mark... Helped Masthay place five of six punts inside the 20-yard line, which tied the single-game team record (Masthay, at N.Y. Jets, Oct. 31, 2010; David Beverly, vs. Chicago, Oct. 28, 1978).
- ▶at Miami Dolphins (10/12): Snapped for Crosby's two field goals (43, 30) and for Masthay's five punts (43.0-yard gross avg.).
- ▶vs. Carolina Panthers (10/19): Snapped for Masthay's five punts (55.2-yard gross, 44.0-yard net) and Crosby's 34-yard FG and five extra points.
- ▶at New Orleans Saints (10/26): Snapped for Crosby's three FGs and two extra points.
- ▶vs. Chicago Bears (11/9): Snapped for Crosby's two FGs and seven extra points, including his franchise-record sixth consective make from 50-plus (52 yards), as well as Masthay's three punts.
- ▶vs. Philadelphia Eagles (11/16): Snapped for Crosby's two made field goals (27 and 33) and five extra punts and Masthay's two punts.
- ▶at Minnesota Vikings (11/23): Snapped for Crosby's 48-yard FG in the third quarter and for Masthay as he posted a 41.0-yard net on four punts, including two placed inside the 20.
- ►vs. New England Patriots (11/30): Snapped for Crosby as he connected on four of five field goals and two extra points on his way to a season-high 14 points.
- ▶vs. Atlanta Falcons (12/8): Snapped for Crosby as he drilled all three of his field goals, including a 53-yarder in the fourth quarter that was the longest by a Green Bay kicker at Lambeau Field in the regular season in December/January.

39 Demetri Goodson, CB, Rookie, Baylor

- Earned honorable mention All-Big 12 recognition as a senior in 2013, appearing in 11 games with 10 starts and recording career highs in tackles (26), interceptions (three) and passes defensed (16).
- Played in just eight games during his first two seasons at Baylor (2011-12), sustaining season-ending injuries both of those years.
- Played basketball for three seasons (2008-11) at Gonzaga, starting 68 of 69 games in his final two years for the Zags.
- **2014 Season:** Has played in three games and was inactive for the other 10 contests...Has registered three tackles on special teams.
- ►at Seattle Seahawks (9/4): Inactive due to a concussion sustained in the preseason finale vs. Kansas City (Aug. 28).
- ►vs. N.Y. Jets (9/14): Returned to practice during the week, but was inactive (healthy scratch).
- ►at Detroit Lions (9/21) vs. Carolina Panthers (10/12): Inactive (healthy scratch).
- ►at New Orleans Saints (10/26): Made his NFL debut, appearing on two plays on kickoff coverage.
- ►vs. Chicago Bears (11/9) vs. Philadelphia Eagles (11/16): Inactive (healthy scratch).
- ▶at Minnesota Vikings (11/23): With veteran CB Jarrett Bush sidelined due to a groin injury, was active and played 14 snaps on special teams...Posted two tackles on special teams, with both coming on kickoff coverage.
- ▶vs. New England Patriots (11/30): Inactive (healthy scratch).
- ▶vs. Atlanta Falcons (12/8): Played 12 snaps on special teams and registered a tackle, bringing down WR Devin Hester at the Atlanta 12 after a 18-yard kickoff return in the second quarter.

98 Letroy Guion, DT, 7th Year, Florida State

- Signed with Green Bay as a free agent in March 2014 after spending his first six seasons in the league with the Minnesota Vikings, where he appeared in 68 games with 31 starts.
- Started all 28 games he appeared in for the Vikings over the past two seasons (2012-13), recording 72 tackles (32 solo) and three sacks over that span.
- Was the only Viking to block a field goal in both 2011 and 2012 (49-yard attempt vs. Oakland, Nov. 20, 2011; 43-yard attempt vs. San Francisco, Sept. 23, 2012).
- **2014 Season:** Has started all 13 games and has registered 47 tackles (24 solo), 2.5 sacks, seven QB hits and eight pressures...Ranks second on the defensive line in tackles behind only DT Mike Daniels (51)...Ranks fourth on the defense in QB hits and sixth in pressures.
- ▶at Seattle Seahawks (9/4): Started at NT in his Green Bay debut, appearing on 36 plays, and recorded three tackles (one solo).
- ▶vs. N.Y. Jets (9/14): Started at DT and registered five tackles (two solo), the second most on the defensive line.
- ▶at Detroit Lions (9/21): Started at NT and matched his season high with five tackles (three solo), including a tackle for a loss...Helped limit the Lions to an average of 3.0 yards per carry (115 yards on 38 attempts).
- ▶at Chicago Bears (9/28): Started at NT and appeared on 28 plays... Brought RB Matt Forte down for a 3-yard loss on a first-quarter run on a first-and-goal from the Green Bay 3...Finished with two solo tackles and a pressure.
- ▶vs. Minnesota Vikings (10/2): Started at NT and had his most productive game as a Packer, posting six tackles (four solo), 1.5 sacks, three QB hits and three pressures against his former team...Walked back G Vladimir Ducasse into QB Christian Ponder on his shared 10-yard sack of Ponder with DT Mike Daniels on the final play of the first half...Utilized a spin move on Ducasse to get to Ponder for a 6-yard sack in the fourth quarter.
- ▶at Miami Dolphins (10/12): Started at NT and led the line with a season-high seven tackles (four solo)...Added a QB hit and a pressure... Helped limit Miami's running backs to just 63 yards on 20 carries (3.2 avg.).
- ▶vs. Carolina Panthers (10/19): Started at NT and posted two tackles

(one solo), a QB hit and two pressures...Part of a line that limited Carolina's running backs to 67 yards on 18 carries (3.7 avg.).

▶at New Orleans Saints (10/26): Started at NT and registered five tackles (four solo), a QB hit, a pressure, and a forced fumble...On a third-and-2 with just over a minute remaining in the game, forced a fumble on FB Erik Lorig's run, one that was recovered by CB Tramon Williams at the Green Bay 16...On the Saints' opening drive of the second half, fought off a block by C Tim Lelito to bring down FB Austin Johnson for a 1-yard loss on third-and-1...The defense would force a turnover on downs the next play when RB Mark Ingram was stopped for no gain.

▶vs. Chicago Bears (11/9): Played 21 snaps, recording an assisted tackle...Part of a line that limited the Bears to a season-low average of 2.3 yards per carry as they ran for just 55 yards on 24 attempts.

▶vs. Philadelphia Eagles (11/16): Appeared on 39 plays and led the defensive line with five tackles (three solo), a sack and a QB hit...On the sack, pushed aside RG Matt Tobin as he came up the middle to bring QB Mark Sanchez down for a 7-yard loss...Helped limit the Eagles to an average of 3.5 yards per carry on 31 rushing attempts, Philadelphia's lowest average in five games this season with 30-plus attempts.

►at Minnesota Vikings (11/23): Played 40 snaps and registered three tackles (one solo).

►vs. New England Patriots (11/30): Saw action on 39 plays and registered two tackles (one solo).

▶vs. Atlanta Falcons (12/8): Played 28 snaps and registered an assisted tackle and a pass defensed...Deflected a QB Matt Ryan pass at the line of scrimmage and nearly made a diving interception of the batted pass...Helped the defense limit the Falcons to 91 rushing yards on 24 attempts (3.8 avg.).

26 DuJuan Harris, RB, 2nd Year, Troy

- Spent the 2013 season on injured reserve after reinjuring his knee in a preseason game vs. Seattle on Aug. 23.
- Played in the final four regular-season games and both playoff contests for Green Bay in 2012 after originally joining the team as a member of the practice squad on Oct. 24.
- In six games in 2012 (including playoffs), rushed for 257 yards and four TDs on 62 carries (4.1 avg.), with nine catches for 81 yards (9.0 avg.). Posted rushing TDs in both of Green Bay's playoff games that season, tying a team record for most consecutive playoff games with a rushing TD. **2014 Season:** Has played in all 13 games, returning 21 kickoffs for 448 yards (21.3 avg.)...Also has carried 16 times for 64 yards (4.0 avg.) and has one reception for 11 yards...Has two tackles on special teams.
- ►at Seattle Seahawks (9/4): Returned two kickoffs for 40 yards (20.0 avg.) and had one carry for 7 yards.
- ▶vs. N.Y. Jets (9/14): Returned two kickoffs for 58 yards (29.0 avg.), highlighted by a career-long 41-yard return in the second quarter...Also had an 11-yard reception.
- ►at Detroit Lions (9/21): Returned two kickoffs for 51 yards (25.5 avg.) and had a season-high three carries for 2 yards (0.7 avg.).
- ►at Chicago Bears (9/28): Had two kickoff returns for 47 yards (23.5 avg.).
- ►vs. Minnesota Vikings (10/2): Lined up as the returner on all three kickoffs, but did not have any returns (all touchbacks).
- ►at Miami Dolphins (10/12): Had one kickoff return on the afternoon, taking it back for 33 yards early in the fourth quarter.
- ▶vs. Carolina Panthers (10/19): Had one kickoff return, a 9-yarder in the fourth quarter, and also carried twice for a loss of 1 yard (0.5 avg.).
- ▶at New Orleans Saints (10/26): Had two carries for 4 yards (2.0 avg.)...Lined up as the returner for all of the kickoffs, but did not have any returns (all touchbacks).
- ▶vs. Chicago Bears (11/9): Led the team with 52 rushing yards on eight carries (6.5 avg.), with all of his attempts coming in the fourth quarter...The 52-yard output on the ground was the second-best total of his career, trailing only his 70-yard performance at Minnesota on Dec. 30, 2012...Added one kickoff return for 20 yards.

- ▶vs. Philadelphia Eagles (11/16): Returned three kickoffs for 42 yards (14.0 avg.) and made a tackle on special teams.
- ►at Minnesota Vikings (11/23): Lined up as the returner on all five kickoffs, but did not have any returns (all touchbacks).
- ►vs. New England Patriots (11/30): Returned four kickoffs for 90 yards (22.5 avg.).
- ►vs. Atlanta Falcons (12/8): Returned four kickoffs for 85 yards (21.3 avg.).

50 A.J. Hawk, LB, 9th Year, Ohio State

- Ranks No. 1 in franchise history (since 1975) with 1,109 tackles, having surpassed John Anderson (1,020 from 1978-89) for the team mark in the 2013 regular-season finale.
- Has posted 100-plus tackles in four consecutive seasons (2010-13) and in seven of his eight years in the NFL (2006-08, 2010-13).
- Has led the team in tackles five times during his career (2006, 2008, 2010, 2012-13), which ties LB Nick Barnett for the franchise record (since 1975).
- Has appeared in 139 of a possible 141 regular-season games in his eightplus seasons (2006-14), starting 134 of them.
- **2014 Season:** Has played in all 13 games with 11 starts and ranks second on the team with 83 tackles (58 solo)...Has added four QB hits, six pressures and four passes defensed.
- ▶at Seattle Seahawks (9/4): Started at BLB and led the linebackers with seven tackles (five solo)...Added a QB hit and a pressure.
- ▶vs. N.Y. Jets (9/14): Started at MLB as the defense opened in a 4-3 alignment and tied for the lead among linebackers with nine tackles (four solo)...Added a QB hit and a pressure.
- ▶at Detroit Lions (9/21): Started at BLB and posted six tackles (all solo)
- ►at Chicago Bears (9/28): Started at BLB and played all 78 defensive snaps...Led the team with a season-high 15 tackles (12 solo).
- ▶vs. Minnesota Vikings (10/2): Started at BLB and recorded eight tackles (six solo), a half-sack, two pressures and a pass defensed...Came up the middle and fought off G Charlie Johnson on his shared zero-yard sack of QB Christian Ponder with LB Julius Peppers early in the third quarter.
- ▶at Miami Dolphins (10/12): One of only two defensive players to appear on all 58 snaps (S Morgan Burnett), he registered three tackles (two solo), a QB hit and a pressure.
- ▶vs. Carolina Panthers (10/19): Appeared on all 69 defensive snaps, one of only two Packers (S Ha Ha Clinton-Dix) to do so...Led the linebackers with six tackles (five solo) and a pass defensed.
- ►at New Orleans Saints (10/26): Started and appeared on 57 plays, recording six tackles (four solo).
- ▶vs. Chicago Bears (11/9): One of two defensive players (Clinton-Dix) to appear on all 70 plays, he finished with five tackles (three solo) and a pass defensed...Helped limit the Bears to a season-low average of 2.3 yards per carry as they ran for just 55 yards on 24 attempts.
- ▶vs. Philadelphia Eagles (11/16): Was the only Green Bay defensive player to play all 78 snaps and led the linebackers with six tackles (five solo), a QB hit and a pressure...Helped limit the Eagles to an average of 3.5 yards per carry on 31 rushing attempts, Philadelphia's lowest average in five games this season with 30-plus attempts.
- ▶at Minnesota Vikings (11/23): Started and played 55 snaps, leading the linebackers with seven tackles (four solo) and a pass defensed.
- ▶vs. New England Patriots (11/30): Did not start for the first time since the 2010 season opener at Philadelphia (Sept. 12), but came on for the second play of the game and played 26 snaps...Registered three tackles (one solo)
- ▶vs. Atlanta Falcons (12/8): Appeared on eight snaps in Green Bay's base defense and recorded two tackles (one solo).

29 Casey Hayward, CB, 3rd Year, Vanderbilt

- Burst onto the scene in 2012, leading all NFL rookies with his team-high six INTs and finishing third in the voting for Defensive Rookie of the Year by The Associated Press.
- Became the first Green Bay CB ever to be named to the *Pro Football Weekly*/PFWA All-Rookie team (est. 1974) and was chosen as the league's Defensive Rookie of the Year by ProFootballFocus.com.
- Battled a nagging hamstring injury that limited him to just three games in 2013.
- **2014 Season:** Has played in all 13 games with one start, seeing time on defense and special teams...Has recorded 28 tackles (23 solo), two fumble recoveries, three interceptions and five passes defensed...Leads the team with three interceptions, highlighted by his 82-yard INT return for a TD vs. Chicago in Week 10...Ranks No. 2 on the team with two fumble recoveries, including a 49-yard return for a TD vs. Philadelphia in Week 11...Is tied for the team lead with Julius Peppers for total takeaways with five (three INTs, two fumble recoveries)...Ranks No. 6 in the NFL with 113 interception return yards...Has added five tackles on special teams...Part of a secondary that has helped Green Bay rank No. 9 in the NFL in opponent passer rating (84.9) this season.
- ►at Seattle Seahawks (9/4): Registered two solo tackles on defense. ►vs. N.Y. Jets (9/14): Played 11 snaps on special teams.
- ▶at Detroit Lions (9/21): Appeared on 17 defensive snaps, seeing increased time in the second half as the nickel back with CB Davon House sidelined (cramps), and made a solo tackle...Came from the slot to bring down RB Joique Bell for a 1-yard loss on a run near the end of the third quarter.
- ►at Chicago Bears (9/28): Played 26 defensive snaps and recorded a season-best three tackles (all solo).
- ▶vs. Minnesota Vikings (10/2): Appeared on a season-high 37 defensive snaps and matched his season high with three tackles (one solo)... Recorded the first fumble recovery of his career when he scooped up RB Matt Asiata's fumble at the Green Bay 34 (forced by S Morgan Burnett) in the second quarter...Added a season-high two passes defensed and a season-best two tackles on special teams.
- ▶at Miami Dolphins (10/12): Played 34 snaps and registered two solo tackles, an interception and a pass defensed...The interception came on a third down early in the second quarter when he was lined up in the slot, dropped into coverage and then came over to pick off QB Ryan Tannehill's pass intended for WR Mike Wallace at the Miami 46...Returned the pick 10 yards to the Miami 36 to help set up K Mason Crosby's 43-yard FG.
- ▶vs. Carolina Panthers (10/19): Posted an INT for the second straight game, picking off QB Cam Newton's pass intended for TE Greg Olsen that was overthrown late in the third quarter...Picked off the pass at the Green Bay 30 and returned it 21 yards to the Carolina 49, taking it down the right sideline before cutting it back and fighting off a tackle attempt by Olsen...It marked only the second time in his career (2012, three straight, Weeks 5-7) that he posted an INT in back-to-back games...Finished with three tackles (two solo).
- ►at New Orleans Saints (10/26): Started his first game of the season, opening as the third CB in Green Bay's nickel defense...Posted five tackles (all solo).
- ▶vs. Chicago Bears (11/9): Posted his third interception of the season when he picked off QB Jay Cutler with just under 11 minutes remaining in the fourth quarter...Cutler's pass deflected off the helmet of G Kyle Long and over the head of RB Matt Forte, with Hayward coming in to intercept the pass and take it 82 yards down the sideline for a TD, the longest INT return by a Packer since S Aaron Rouse's 99-yarder for a TD vs. Indianapolis on Oct. 19. 2008...Added two solo tackles on defense and a stop on special teams.
- ▶vs. Philadelphia Eagles (11/16): Scored a TD for the second straight week, becoming the first Green Bay defensive player to do so since LB Keith McKenzie did so in 1999 (Weeks 13-14)...Early in the fourth quarter, scooped up a fumble after C Jason Kelce's snap went over the head of QB Mark Sanchez...Picked up the ball at the Philadelphia 49

- and jogged in the rest of the way down the middle of the field for the TD... Added two solo tackles on defense and put a block on LB Casey Matthews to help clear a lane for DB Micah Hyde on his 75-yard punt return for a TD in the second guarter.
- ►at Minnesota Vikings (11/23): Played 22 snaps on defense, recording one solo tackle, and appeared on four plays on special teams.
- ►vs. New England Patriots (11/30): Appeared on nine plays on defense and five on special teams.
- ▶vs. Atlanta Falcons (12/8): Played 39 snaps and registered four tackles (two solo)...Added two tackles on special teams, which was tied for the team lead, with both stops coming in kickoff coverage.

31 Davon House, CB, 4th Year, New Mexico State

- Appeared in all 16 games in 2013 and posted career highs in every statistical category, posting personal bests in tackles (32) and solo tackles (26).
- Recorded his first career INT and tied previous career highs with 13 passes defensed and a sack.
- Also emerged as a more consistent contributor on special teams in 2013, leading the club with a career-high 12 tackles on the coverage units.
- **2014 Season:** Has played in all 13 games with four starts, seeing time on defense and special teams...Has recorded 26 tackles (19 solo), an interception, a forced fumble and 11 passes defensed...Is tied for second on the team in passes defensed...Has added four tackles on special teams... Part of a secondary that has helped Green Bay rank No. 9 in the NFL in opponent passer rating (84.9) this season.
- ▶at Seattle Seahawks (9/4): Played 18 snaps on special teams... Charged down the field to cover a Tim Masthay punt in the first quarter and was blocked into the returner, S Earl Thomas, as Thomas muffed the catch and S Ha Ha Clinton-Dix recovered the fumble at the Seattle 34.
- ▶vs. N.Y. Jets (9/14): Saw significant action on defense as the third CB, appearing on 30 snaps, and registered three tackles (two solo) and two passes defensed...With the Packers leading 24-21 in the third quarter, broke up a Geno Smith pass intended for WR Jeremy Kerley on third-and-6 at the Green Bay 34, forcing the Jets to settle for a field goal.
- ▶at Detroit Lions (9/21): Registered his first interception of the season and the second of his career when he picked off QB Matthew Stafford early in the second quarter...Ran with WR Calvin Johnson down the right sideline and extended to make a diving grab of Stafford's pass near the goal line as his momentum carried him into the end zone...The play was originally ruled a touchback before it was overturned on replay review and House was ruled down at the Green Bay 1...Added three solo tackles on defense and a season-high two tackles on special teams...Left the game in the third quarter due to cramping but later returned.
- ▶at Chicago Bears (9/28): Got the start as the defense opened up in its nickel package...Posted his first career forced fumble when he punched the ball loose from WR Alshon Jeffery on an end-around in the third quarter, but the ball went out of bounds at the Chicago 32...Added a solo tackle.
- ▶vs. Minnesota Vikings (10/2): Played 25 snaps on defense and posted two tackles (one solo)...Added a tackle on special teams.
- ▶at Miami Dolphins (10/12): Started as the third CB as the defense opened up in nickel, appearing on a season-high 49 defensive snaps... Recorded two solo tackles, a pass defensed and a QB hit.
- ▶vs. Carolina Panthers (10/19): Started at RCB in place of an injured Sam Shields (knee)...Appeared on 50 plays, departing in the fourth quarter with an injured finger...Posted two tackles (one solo) and a pass defensed.
- ▶at New Orleans Saints (10/26): Started at RCB for the second straight week in place of an injured Shields...Recorded five tackles (all solo) and a team-high two passes defensed.
- ▶vs. Chicago Bears (11/9): Played 21 snaps, tying for the team lead with two passes defensed and adding three tackles (two solo).
- ►vs. Philadelphia Eagles (11/16): Appeared on 24 plays, recording two tackles (one solo)...Also saw 14 snaps on special teams.
- ►at Minnesota Vikings (11/23): Played 19 snaps on special teams and one on defense.
- ▶vs. New England Patriots (11/30): Played 44 snaps on defense

and 10 on special teams, seeing significant time at RCB after starter Sam Shields departed the game early in the second quarter due to a concussion...Finished with an assisted tackle and was part of a secondary that helped limit QB Tom Brady to 245 yards passing, his lowest yardage output since Week 4...Added a tackle on special teams, bringing down WR Danny Amendola after just a 3-yard return on a third-quarter punt.

▶vs. Atlanta Falcons (12/8): Played 22 snaps and registered two solo tackles and two passes defensed...Ran stride for stride with WR Julio Jones to make a leaping breakup of QB Matt Ryan's deep pass down the left sideline in the fourth quarter...Later on the same drive, made a jumping two-handed deflection of a Ryan pass intended for Jones in the end zone, nearly making the interception.

33 Micah Hyde, DB, 2nd Year, Iowa

- Appeared in all 16 games with three starts as a rookie in 2013 and posted 54 tackles (38 solo), four passes defensed, a sack and a forced fumble.
- Led all of the club's rookies in tackles, solo tackles, passes defensed and forced fumbles.
- Posted a 12.3-yard punt return average in 2013 (No. 5 in the NFL), and a 93-yard TD return at Minnesota in Week 8 that is tied for the fourth-longest in team history.
- Is tied for No. 3 in franchise history with two punt returns for TDs.
- **2014 Season:** Has played in all 13 games with 11 starts (seven at FS, four at nickel CB) and has registered 47 tackles (39 solo), a sack, two interceptions and 11 passes defensed...Is tied for second on the team in passes defensed...Has returned four kickoffs for 96 yards (24.0 avg.) and 10 punts for 164 yards (16.4 avg.) and a TD...Has recorded two tackles on special teams...Part of a secondary that has helped Green Bay rank No. 9 in the NFL in opponent passer rating (84.9) this season.
- ►at Seattle Seahawks (9/4): Started at FS, his first pro start at safety, and posted four tackles (two solo).
- ►vs. N.Y. Jets (9/14): Started for the second straight game, but departed in the third quarter due to a knee injury sustained on his punt return... Recorded three solo tackles on defense and had an 8-yard punt return.
- ▶at Detroit Lions (9/21): Started at FS and led the safeties with six tackles (five solo)...Added a pass defensed.
- ▶at Chicago Bears (9/28): Started and appeared on 34 defensive snaps, registering four tackles (all solo) and a career-high two passes defensed...Returned two kickoffs for 47 yards (23.5 avg.).
- ▶vs. Minnesota Vikings (10/2): Started and appeared on 42 plays, recording four tackles (three solo) and a pass defensed...Added a tackle on special teams.
- ▶at Miami Dolphins (10/12): Started and played 34 snaps, racking up six tackles (all solo)...Also returned two punts for 41 yards (20.5 avg.), including a 24-yarder in the second quarter and a 17-yard return late in the fourth quarter to the Packers' 40 that helped set up Green Bay' game-winning TD drive...On the 24-yard return, his longest of the season, appeared to be bottled up at the Green Bay 22 before ducking through a couple of Miami defenders on his way to the 40-yard line...Added a tackle on special teams, bringing down WR Jarvis Landry on a second-quarter kickoff return.
- ▶vs. Carolina Panthers (10/19): Didn't start for the first time on the season, but appeared on 45 defensive snaps...Finished with five tackles (three solo)...With CB Sam Shields (knee) sidelined, saw more work in the slot.
- ▶at New Orleans Saints (10/26): Started at FS and was the only defensive player to appear on all 68 snaps...Finished with six tackles (five solo) and a pass defensed...Fought off a block by WR Marques Colston to get to RB Mark Ingram as he led a swarm of defenders that stopped him for no gain on fourth-and-1 at the Green Bay 43 on the Saints' opening drive of the second half.
- ▶vs. Chicago Bears (11/9): Posted the first interception of his career, undercutting TE Martellus Bennett to pick off QB Jay Cutler's pass at the Chicago 32 in the first quarter, one that was tipped at the line by LB Julius Peppers...Started as the nickel CB and finished with a solo tackle and two

passes defensed.

- ▶vs. Philadelphia Eagles (11/16): Posted a punt return for a TD for the second straight season, moving him into a tie for No. 3 in franchise history for the most punt return TDs with two...Fielded P Donnie Jones' at the Green Bay 25 late in the first quarter, made WR Josh Huff miss when he caught it, and then took it up the middle of the field and down the right sideline for the score, outrunning Jones on his way to the end zone... Joined Falcons WR Devin Hester as the only NFL players to register a punt return TD each of the last two seasons...Started for the second straight week at nickel CB and registered four tackles (three solo) and two passes defensed.
- ▶at Minnesota Vikings (11/23): Played 50 snaps, lining up primarily as the nickel CB, and finished with three tackles (all solo), a sack and an interception...Made a leaping interception of a QB Teddy Bridgewater pass deep down the left sideline intended for WR Greg Jennings midway through the second quarter...The INT, his second in the last three games, gave Green Bay the ball at its 47 and led to seven points (Aaron Rodgers TD pass to TE Richard Rodgers)...On the sack, which came late in the third quarter, blitzed off the left end and avoided a block attempt by RB Jerick McKinnon to get to Bridgewater and bring him down for a 7-yard loss.
- ►vs. New England Patriots (11/30): Started at nickel back and registered a solo tackle...Was part of a secondary that helped limit QB Tom Brady to 245 yards passing, his lowest yardage output since Week 4.
- ▶vs. Atlanta Falcons (12/8): Started at nickel back, appearing on 42 plays, and posted four tackles (three solo) and a pass defensed...Also returned two punts for 20 yards (10.0 avg.), including a 16-yard return late in the first half out to the Green Bay 47 that helped set up QB Aaron Rodgers' 10-yard TD pass to WR Jordy Nelson.

83 Jeff Janis, WR, Rookie, Saginaw Valley State

- Finished his career at Saginaw Valley State as the school's all-time leader in receptions (241), receiving yards (4,274) and receiving TDs (46).
- Was twice named the Great Lakes Intercollegiate Athletic Conference's Offensive Back of the Year, earning the award as a junior and senior.
- As a senior in 2013, caught 83 passes for 1,572 yards (18.9 avg.) and 14 TDs, including a career-high eight 100-yard receiving games.
- **2014 Season:** Has played in three games and was inactive for the other nine contests...Has caught two passes for 16 yards (8.0 avg.).
- ►at Seattle Seahawks (9/4) at Detroit Lions (9/21): Inactive (healthy scratch).
- ►at Chicago Bears (9/28): Made his NFL debut, seeing time on one offensive play and five special teams plays.
- ▶vs. Minnesota Vikings (10/2): Registered the first receptions of his career, finishing with two catches for 16 yards (8.0 avg.)...His first career reception came on a third-and-5 from the Green Bay 25 when he hauled in a 9-yard pass from QB Matt Flynn on a slant with CB Xavier Rhodes covering him.
- ►at Miami Dolphins (10/12): Saw limited action, appearing on three offensive plays and four snaps on special teams.
- ▶vs. Carolina Panthers (10/19) vs. Atlanta Falcons (12/8): Inactive (healthy scratch).

59 Brad Jones, LB, 6th Year, Colorado

- Started 22 games over the past two seasons (2012-13) at ILB after making the transition from OLB prior to the start of the 2012 campaign.
- In 2013, entered the season as a starter for the first time since 2010 and opened a career-high 12 games at "Mack" LB.
- Finished the season third on the team with 98 tackles (73 solo), three sacks, two passes defensed, a forced fumble and the first fumble recovery of his career.
- **2014 Season:** Has played in 10 games with one start and has recorded nine tackles (seven solo), a QB hit, two pressures and a pass defensed... Is tied for No. 4 on the team with eight tackles on special teams and has added a blocked FG.
- ▶at Seattle Seahawks (9/4): Started at MLB and registered six tackles

(four solo).

- ►vs. N.Y. Jets (9/14): Did not practice during the week and was inactive due to a quadriceps injury.
- ►at Detroit Lions (9/21): Inactive for the second straight game due to the quadriceps injury.
- ►at Chicago Bears (9/28): Inactive for the third straight contest (quadriceps).
- ►vs. Minnesota Vikings (10/2): Returned to action after being sidelined for three games and posted a tackle on special teams...Saw limited action on defense, appearing on seven snaps.
- ▶at Miami Dolphins (10/12): Saw significant action at MLB with Jamari Lattimore (neck) sidelined for part of the second quarter and the entire second half...Appearing on 34 plays, he registered a solo tackle, a QB hit, two pressures and a pass defensed.
- ►vs. Carolina Panthers (10/19): Played 22 snaps on special teams. ►at New Orleans Saints (10/26): Appeared on 14 plays on special teams.
- ►vs. Chicago Bears (11/9): Appeared on 23 plays on special teams, recording a season-high two tackles.
- ►vs. Philadelphia Eagles (11/16): Played 24 snaps on special teams, tied for the team high, and paced the club with a career-high four tackles, including a stop of RB Darren Sproles after just a 6-yard return on a third-quarter punt.
- ▶at Minnesota Vikings (11/23): Played 20 snaps on special teams, tied for the team high, and 13 on defense...Posted a solo tackle on defense.
- ►vs. New England Patriots (11/30): Played 17 snaps on special teams and one on defense.
- ▶vs. Atlanta Falcons (12/8): Blocked K Matt Bosher's 53-yard field goal attempt in the closing seconds of the first half, becoming the first Packer to block a field goal in the regular season since DT Johnny Jolly did so at St. Louis on Sept. 27, 2009...Added a solo tackle on defense and a stop on special teams...Played a team-high 25 snaps on special teams and 23 on defense.

95 Datone Jones, DE, 2nd Year, UCLA

- One of four Packers rookies to appear in all 16 games as a rookie in 2013, joining T David Bakhtiari, S Chris Banjo and CB Micah Hyde.
- Finished with 19 tackles (10 solo), 3.5 sacks and a fumble recovery. Also blocked an extra-point attempt on special teams.
- His sack total led all Packers rookies and he was one of only two Green Bay rookies to recover a fumble.
- **2014 Season:** Has played in 10 games, starting three of them, and has posted 22 tackles (13 solo), a sack, a pass defensed, five QB hits and nine pressures...Is tied for No. 4 in the team in pressures...Was inactive for three games due to an ankle injury.
- ►at Seattle Seahawks (9/4): Opened at LDE, his first career NFL start, and recorded a career-high five tackles (four solo).
- ►vs. N.Y. Jets (9/14): Played 25 snaps on defense and registered three tackles (two solo), a QB hit and a pressure.
- ►at Detroit Lions (9/21): Started at LDE and recorded two tackles (one solo), a QB hit and a pressure...Helped limit the Lions to an average of 3.0 yards per carry (115 yards on 38 attempts).
- ►at Chicago Bears (9/28): Appeared on 32 defensive plays and posted two tackles (one solo) and a sack, bringing QB Jay Cutler down for a 4-yard loss on a third-and-1 in the fourth quarter...Came up the middle and beat C Brian de la Puente for the sack...Added a QB hit and a pressure.
- ▶vs. Minnesota Vikings (10/2): Started at LDE, but was limited to 17 snaps due to an ankle injury sustained in the second quarter that ended his night...Posted two solo tackles, a QB hit and two pressures.
- ▶at Miami Dolphins (10/12): Inactive due to the ankle injury, his first game missed as a pro.
- ▶vs. Carolina Panthers (10/19): Inactive (ankle).
- ▶at New Orleans Saints (10/26): Inactive (ankle).
- ▶vs. Chicago Bears (11/9): Returned to action following the bye week and played 14 snaps on defense...Posted a solo tackle and was part of a

- line that limited the Bears to a season-low average of 2.3 yards per carry as they ran for just 55 yards on 24 attempts.
- ▶vs. Philadelphia Eagles (11/16): Played 27 snaps and registered three tackles (two solo), a QB hit and two pressures (tied for the team lead)...Helped limit the Eagles to an average of 3.5 yards per carry on 31 rushing attempts, Philadelphia's lowest average in five games this season with 30-plus attempts.
- ►at Minnesota Vikings (11/23): Saw limited action on defense (12 snaps) after reaggravating his ankle injury at practice during the week... Recorded a solo tackle.
- ►vs. New England Patriots (11/30): Played 16 snaps on defense and registered two QB pressures.
- ▶vs. Atlanta Falcons (12/8): Appeared on 32 plays and recorded three tackles (two solo) and a pass defensed...Knocked down a short QB Matt Ryan pass over the middle in the fourth quarter that was intended for WR Roddy White.

30 John Kuhn, FB, 9th Year, Shippensburg

- Has played in 120 games with the Packers since 2007, the most by an offensive player on the team over that span.
- Selected to the Pro Bowl in 2011, he became the first Green Bay fullback to be honored since William Henderson in 2004.
- Also earned second-team All-Pro recognition from *The Associated Press* in '11.
- Has played in 120 of 125 games (131 of 136 including playoffs) during his seven-plus seasons in Green Bay.
- Has scored a touchdown each of the last five postseasons (2009-13), the only player in the NFL to accomplish the feat over that span.
- **2014 Season:** Has played in all 13 games with two starts, rushing 17 times for 57 yards (3.4 avg.) and a TD...Also has four receptions for 23 yards (5.8 avg.)...Has recorded a tackle on special teams.
- ►at Seattle Seahawks (9/4): Saw eight plays on offense and eight on special teams, scoring on a 2-yard run up the middle late in the first quarter to put the Packers up 7-3.
- ▶vs. N.Y. Jets (9/14): Had a 3-yard carry, a 5-yard reception and added a tackle on punt coverage.
- ►at Detroit Lions (9/21): Saw limited action on offense and special teams.
- ►at Chicago Bears (9/28): Saw limited time on offense and special teams.
- ►vs. Minnesota Vikings (10/2): Had two carries for 6 yards (3.0 avg.) and added a 3-yard reception.
- ►at Miami Dolphins (10/12): Appeared on 11 offensive plays and carried the ball four times for 15 yards (3.8 avg.), his highest attempt total since he had four vs. Minnesota on Dec. 2, 2012...Also played nine snaps on special teams.
- ►vs. Carolina Panthers (10/19): Rushed for 4 yards on two carries (2.0 avg.).
- ►at New Orleans Saints (10/26): Played eight snaps on special teams and two on offense.
- ►vs. Chicago Bears (11/9): Posted a season-high 20 rushing yards on five attempts (4.0 avg.), his best yardage output since a 46-yard effort vs. Oakland on Dec. 11, 2011.
- ▶vs. Philadelphia Eagles (11/16): Played 11 snaps on offense and six on special teams, rushing once for 3 yards.
- ▶at Minnesota Vikings (11/23): Started his first game of the season and played 18 snaps on offense...Caught a 9-yard pass on the opening play of the game...Helped clear the way for RB Eddie Lacy's season-high 125 rushing yards on 25 carries (5.0 avg.), with 55 of those coming in the fourth quarter, a career high for Lacy...With the Packers leading 24-21, cleared holes for Lacy to rush for 27 yards on five carries as Green Bay ran out the final 3:23 on the clock to clinch the win.
- ►vs. New England Patriots (11/30): Played eight snaps on offense and five on special teams.
- ▶vs. Atlanta Falcons (12/8): Played 15 snaps on offense and had a

4-yard carry and a 6-yard reception...Delivered a block on LB Joplo Bartu to help seal a lane for Lacy on his 1-yard TD run in the second quarter... Helped block for a pair of 70-yard rushers in Lacy (73) and RB James Starks (75).

27 Eddie Lacy, RB, 2nd Year, Alabama

- Set franchise rookie records in 2013 for rushing yards (1,178), rushing TDs (11) and rushing attempts (284), and tied the team rookie mark for 100-yard rushing games (four).
- Was named the NFL Offensive Rookie of the Year by *The Associated Press*, joining RB John Brockington (1971) as the only Packers to win the award since its inception in 1957.
- Was selected to the Pro Bowl as an injury replacement for Vikings RB Adrian Peterson, the first Green Bay rookie RB to be named to the all-star game since Brockington in '71.
- His 22 career TDs (18 rushing, four receiving) are the most by a Green Bay player in his first two seasons in the NFL.
- **2014 Season:** Has started all 13 games and leads the team with 843 yards and seven TDs on 188 carries (4.5 avg.)...Ranks No. 10 in the league in rushing yards and tied for No. 7 in rushing TDs...Also has 36 receptions for 385 yards (10.7 avg.) and four TDs...Ranks No. 7 among NFL running backs in receiving yards and No. 3 among the league's RBs in yards per catch.
- ▶at Seattle Seahawks (9/4): Started in the season opener for the second straight year and rushed for 34 yards on 12 carries (2.8 avg.)...Added three receptions for 11 yards (3.7 avg.)...Left the game early in the fourth quarter due to a concussion.
- ▶vs. N.Y. Jets (9/14): Was back in the starting lineup after sustaining a concussion in Week 1, and paced the team with 43 rushing yards on 13 carries (3.3 avg.)...Added two receptions for 18 yards (9.0 avg.).
- ►at Detroit Lions (9/21): Rushed for 36 yards on 11 carries (3.3 avg.), highlighted by a 17-yarder up the middle in the fourth quarter...Added a 9-yard reception.
- ▶at Chicago Bears (9/28): Picked up 48 yards on 17 carries (2.8 avg.) and scored his first TD of the season, opening up the scoring for Green Bay with a 2-yard plunge in the first quarter...Played 50 of 52 offensive snaps and added an 11-yard reception.
- ▶vs. Minnesota Vikings (10/2): Rushed for a season-best 105 yards and two TDs on 13 carries (8.1 avg.), matching his career high with the two rushing TDs (Week 16 in 2013 vs. Pittsburgh)...His average of 8.1 yards per carry was a career high (min. 10 attempts) and was the best average by a Green Bay RB in a 100-yard game since Brandon Jackson rushed for 115 yards on 10 attempts (11.5 avg.) at Washington on Oct. 10, 2010...His first TD run, an 11-yarder early in the third quarter, came when he took the ball to the left, bounced off DE Everson Griffen and then eluded DE Brian Robison before cutting it back across the field and into the end zone...Capped off Green Bay's next possession with a 10-yard TD run, lowering his shoulder to run through a tackle attempt by S Robert Blanton as the safety's helmet popped off at the 1-yard line...Posted a season-long 28-yard run in the first quarter, running through a lane between T David Bakhtiari and G Josh Sitton on the left side...Delivered a punishing blow to Blanton as he ran over him at the Minnesota 25 before going 11 more vards to the Vikings' 14...Rushed for a season-high five first downs and a season-best five runs of 10-plus yards.
- ▶at Miami Dolphins (10/12): Rushed for 40 yards on 14 carries (2.9 avg.), picking up three first downs on the afternoon.
- ▶vs. Carolina Panthers (10/19): Led the team with 63 rushing yards on 12 carries (5.3 avg.), including a 5-yard TD run in the first quarter that gave Green Bay a 14-0 lead...Out of the shotgun, took a handoff from Rodgers and bounced it out to the right side before going untouched into the end zone...Matched his season high by rushing for five first downs.
- ▶at New Orleans Saints (10/26): Posted career highs in receptions (eight) and receiving yards (123), becoming the first Green Bay RB to register a 100-yard receiving game since Edgar Bennett (101) did so vs. Atlanta on Dec. 18, 1994...His 123 receiving yards were also the second most by a Green Bay RB since the 1970 AFL-NFL merger, trailing only

- Eddie Lee Ivery's 128-yard output at Tampa Bay on Oct. 12, 1980...His eight receptions were the most by a Packers RB since Ahman Green had eight at Detroit on Sept. 24, 2006...On Green Bay's second series, posted a career-long 67-yard catch on a screen pass from Rodgers, avoiding a tackle attempt from Saints LB Curtis Lofton at the New Orleans 45 and then fighting off a tackle attempt by S Rafael Bush at the end of the play to pick up extra yardage all the way down to the New Orleans 3...The 67-yard grab was the longest reception by a Green Bay RB since Ryan Grant's 80-yard TD grab vs. Detroit on Jan. 1, 2012...Also led the team with 59 yards rushing on 13 attempts (4.5 avg.), giving him a career-best 182 yards from scrimmage on the evening, the most by a Green Bay RB since Najeh Davenport racked up 186 vs. St. Louis on Nov. 29, 2004...Marked his first career 50-yard rushing/50-yard receiving game.
- ▶vs. Chicago Bears (11/9): Posted his second consecutive 50-yard rushing/50-yard receiving day, picking up 50 yards on 14 carries (3.6 avg.) and 68 receiving yards and a TD on three catches (22.7 avg.)...Scored on a 56-yard screen pass in the second quarter to put Green Bay up 35-0, becoming the first RB in franchise hstory to register a 55-yard reception in back-to-back games...Caught the pass near the Green Bay 42 and took it down the right sideline before cutting across the field near the Chicago 40 and down the left sideline to the end zone.
- ▶vs. Philadelphia Eagles (11/16): Led the team with 69 yards and a TD on just 10 carries (6.9 avg.)...His average of 6.9 yards per carry was the second highest of his career in a game with 10-plus carries...Had a season-long 37-yard run late in the third quarter, breaking a tackle attempt by LB Mychal Kendricks and S Malcolm Jenkins at the Green Bay 37, spinning out of it and running down the left sideline before being pushed out at the Philadelphia 32...Added three receptions for 45 yards, highlighted by a 32-yard TD grab early in the fourth quarter...On the play, dropped into the flat to catch a dump-off pass from Rodgers at the Green Bay 27 and then spun out of a tackle attempt by DE Vinny Curry at the Philadelphia 10... Ran through tackle attempts by Jenkins and CB Nolan Carroll II near the goal line, getting a push from TE Andrew Quarless at the 1-yard line as he plunged into the end zone.
- ▶at Minnesota Vikings (11/23): Rushed for a season-high 125 yards and a TD on 25 carries (5.0 avg.), with 55 of those coming in the fourth quarter, a career high for him...Added two receptions for 13 yards (6.5 avg.) and a TD, becoming the first RB in team history to post 100-plus yards from scrimmage and a receiving TD in three consecutive games... Joined Barry Sanders, Walter Payton, Billy Sims and Gale Sayers as the only NFL players to register two 100-yard rushing games against the Vikings in a season...Posted four runs of 10-plus yards, his second most on the season behind only his five vs. Minnesota in Week 5...Scored on a 1-yard TD run late in the first quarter as he dove over the top of the pile into the end zone...His receiving TD, a 10-yarder on a shovel pass midway through the fourth quarter, put Green Bay up 24-14...With the Packers leading 24-21, rushed for 27 yards and two first downs on five carries as Green Bay ran out the final 3:23 on the clock to clinch the win... Earned NFC Offensive Player of the Week honors for his performance, the second time in his career (Week 15, 2013) that he won the weekly award...Joined Ahman Green as the only Green Bay running backs to be named Offensive Player of the Week multiple times.
- ▶vs. New England Patriots (11/30): Posted 98 yards rushing on 21 carries (4.7 avg.), including four runs of 10-plus yards...On the Packers' third play from scrimmage, found a big hole on the left side on his gamelong 24-yard run...Accounted for 51 of Green Bay's 58 yards on the opening drive (39 rushing, 12 receiving)...Added two receptions for 17 yards (8.5 avg.).
- ▶vs. Atlanta Falcons (12/8): Rushed for 73 yards and a TD on 13 carries (5.6 avg.) and added 33 yards and a score on five receptions (6.6 avg.), the third time in the last four games that he registered a rushing TD and a receiving TD in the same game...Accounted for 40 yards on Green Bay's opening drive (34 rushing, 6 receiving), highlighted by a 22-yard run on the second play from scrimmage...Left the game late in the fourth quarter due to a hip bruise.

70 T.J. Lang, G, 6th Year, Eastern Michigan

- Has started 59 games since 2011, which is tied for No. 1 on the team over that span (CB Tramon Williams).
- In his first three seasons as a starter (2011-13), helped the Packers rank No. 3 in the NFL in scoring (29.4 ppg), No. 6 in total offense (388.2 ypg) and No. 4 in passing offense (275.9 ypg) over that span.
- Has started 63 games as a pro, opening contests at four different positions (29 at RG, 27 at LG, five at RT, two at LT).
- Saw the first action of his career at center in 2013 and has now played all five positions in a game during his NFL career.
- **2014 Season:** Has started all 13 games at RG...Part of an offense that ranks No. 1 in the NFL in points per game (32.5) and No. 6 in the league in yards per game (387.5).
- ►at Seattle Seahawks (9/4): Started at RG and played all 62 snaps. ►vs. N.Y. Jets (9/14): Played all 71 snaps and protected QB Aaron Rodgers as he threw for 346 yards, the most registered by a QB against the Jets since Saints QB Drew Brees threw for 382 last season in Week 9. ►at Detroit Lions (9/21): Started at RG and appeared on all 53 offensive snaps.
- ▶at Chicago Bears (9/28): Appeared on all 52 snaps and helped protect Rodgers as he threw for 302 yards and four TDs on 22-of-28 passing for a 151.2 passer rating, the third-best single-game mark of Rodgers' career (min. 20 attempts) and the fifth-best rating in franchise history... Part of a line that allowed just one sack for 0 yards on the afternoon and helped the offense score on six of seven possessions.
- ▶vs. Minnesota Vikings (10/2): Helped the offense rack up 42 points and a season-high 156 rushing yards on 28 attempts (5.6 avg.), including RB Eddie Lacy's season-best 105 yards and two TDs on 13 carries (8.1 avg.)...Lacy's average of 8.1 yards per carry was a career high (min. 10 attempts) and was the best average by a Green Bay RB in a 100-yard game since Brandon Jackson rushed for 115 yards on 10 attempts (11.5 avg.) at Washington on Oct. 10, 2010...Cleared out DT Sharrif Floyd on Lacy's 17-yard run in the first guarter...Appeared on all 54 offensive snaps.
- ▶at Miami Dolphins (10/12): Appeared on all 80 snaps and was part of a line that helped the Green Bay offense rack up a season-high 27 first downs, 369 total yards and a 37:12 time of possession, the best mark by the Packers since Week 8 last season at Minnesota (40:54)...On Green Bay's game-winning TD drive, fell on a Rodgers fumble after the QB was sacked by DEs Cameron Wake and Olivier Vernon on third down, a critical play that kept the drive alive as Rodgers connected with WR Jordy Nelson on the next play for an 18-yard gain on fourth-and-10.
- ▶vs. Carolina Panthers (10/19): Started and played all 58 snaps, helping the offense score TDs on four of its first five possessions as Green Bay got out to a 28-0 lead...Blocked for Rodgers as he completed 19 of 22 passes for 255 yards and three TDs, a career-high completion percentage of 86.4 and a passer rating of 154.5 that was the second best of his career (min. 20 attempts).
- ▶at New Orleans Saints (10/26): Started his 24th consecutive game at RG, but sustained an ankle injury on the extra point following Randall Cobb's 70-yard TD catch on Green Bay's opening possession, and did not return.
- ▶vs. Chicago Bears (11/9): Was in the starting lineup despite missing practice time during the week due to the ankle injury sustained at New Orleans in Week 8...Played 44 snaps, helping the offense rack up 55 points, which is tied for the third most in franchise history, and 451 total yards...Part of a line that didn't allow a sack and helped Rodgers throw for six TDs, which tied the single-game franchise record, with all of them coming in the first half as he tied Raiders QB Daryle Lamonica (1969) for the most in a first half in NFL history...Helped the offense score TDs on each of its first five possessions on the way to a 42-0 halftime lead, which tied the second-biggest halftime lead in league history...Got up the field to block S Ryan Mundy and help spring Lacy on a second-quarter screen pass that he took 56 yards for a touchdown.
- ▶vs. Philadelphia Eagles (11/16): Started and played 57 snaps, departing in the fourth quarter (coach's decision) with the Packers holding

- a 53-20 lead...Helped the offense register 475 total yards, its second-highest output of the season, and 53 points as the Packers posted back-to-back 50-point games for the first time in franchise history...Protected Rodgers as he was sacked just once and as he threw for 341 yards and three TDs with no INTs, his seventh game on the season with three-plus TDs/zero INTs (tied for second in NFL history behind only Tom Brady's eight in 2007).
- ▶at Minnesota Vikings (11/23): Started and played 59 snaps as part of a line that allowed just one sack, bringing Green Bay's total to two sacks given up in the last three games...Helped clear the way for Lacy's seasonhigh 125 rushing yards on 25 carries (5.0 avg.), with 55 of those coming in the fourth quarter, a career high for Lacy...With the Packers leading 24-21, cleared holes for Lacy to rush for 27 yards on five carries as Green Bay ran out the final 3:23 on the clock to clinch the win...Departed for six plays in the first quarter after injuring his ankle with just under 11 minutes remaining, but returned on the next series and played the remainder of the game. ▶vs. New England Patriots (11/30): Started and played all 73 snaps as the offense racked up 478 total yards, the most given up by New England on the season...Protected Rodgers as he threw for 368 yards (a season high at home) and two TDs on 24-of-38 passing, highlighted by 282 yards passing in the first half alone, Rodgers' fourth 275-yard first half in the last five games...Also helped clear the way for Lacy's 98 rushing yards on 21 carries (4.7 avg.), including four runs of 10-plus yards... Got up the field to block LB Dont'a Hightower as the line created a gaping hole for Lacy on his game-long 24-yard run on Green Bay's opening drive. ▶vs. Atlanta Falcons (12/8): Started and appeared on all 68 snaps, helping the offense rack up season highs for total yards (502) and first downs (28)...Helped clear the way for a season-best 179 rushing vards on 30 attempts (6.0 avg), highlighted by a pair of 70-yard rushers in RBs James Starks (75 yards on 10 carries) and Lacy (73 yards on 13 carries)... Protected Rodgers as the line allowed just one sack and helped the QB throw for 327 yards and three TDs with no INTs on 24-of-36 passing (123.3 rating).

57 Jamari Lattimore, LB, 4th Year, Middle Tenn. State

- Has evolved into one of the club's core players on special teams, having played in 29 games over the past two seasons (2012-13) and posted 15 coverage tackles, two onside kick recoveries and a blocked punt over that span.
- Was voted as one of six postseason captains by his teammates on the eve of the 2012 playoffs, joining CB Jarrett Bush as the two representatives for the special-teams units.
- Made the transition from outside linebacker as a rookie in 2011 to the inside in 2012 and continues to provide depth at both positions.
- **2014 Season:** Has played in 11 games with five starts...Has registered 43 tackles (26 solo), an interception and two passes defensed...Has added four tackles on special teams...Has been inactive for two games.
- ►at Seattle Seahawks (9/4): Appeared on a team-high 25 plays on special teams.
- ▶vs. N.Y. Jets (9/14): Started at LOLB as the Packers opened in a 4-3 alignment, his second start in the last three regular-season games (Week 17 at Chicago last season)...Tied for the lead among linebackers with nine tackles (five solo).
- ►at Detroit Lions (9/21): Started at MLB and led the team with a season-high 11 tackles (eight solo)...Left the game in the third quarter (cramps) but did return.
- ▶at Chicago Bears (9/28): Started for the third straight week and finished third on the team with nine tackles (five solo)...Played 64 defensive snaps and added a pass defensed.
- ▶vs. Minnesota Vikings (10/2): Started his fourth straight game and posted the first interception of his career, picking off QB Christian Ponder with just over six minutes remaining in the second quarter to set up an Aaron Rodgers TD pass to WR Davante Adams three plays later... Picked off the pass over the middle intended for RB Jerick McKinnon at the Minnesota 30 and returned the interception 10 yards...Added seven tackles

(four solo) and a pressure.

- ▶at Miami Dolphins (10/12): Started, but appeared on just 11 defensive plays before departing the game early in the second quarter due to a neck injury and did not return...Posted two assisted tackles on defense and a tackle on special teams in limited action.
- ▶vs. Carolina Panthers (10/19): Returned to action after departing early the previous game due to a neck injury, appearing on 26 snaps on defense and 16 on special teams...Posted three solo tackles on defense and an additional tackle on special teams.
- ►at New Orleans Saints (10/26): Appeared on 23 defensive snaps and 12 on special teams, recording two tackles (one solo) on defense.
- ▶vs. Chicago Bears (11/9): Inactive (healthy scratch).
- ►vs. Philadelphia Eagles (11/16): Played 24 snaps on special teams, tied for the team lead, and registered a tackle...Blocked LS Jon Dorenbos down the field to help spring DB Micah Hyde on his 75-yard punt return for a TD in the second quarter.
- ►at Minnesota Vikings (11/23): Tied for the team lead by playing 20 snaps on special teams and recorded a tackle.
- ►vs. New England Patriots (11/30): Injured his ankle blocking on a kickoff return late in the second quarter and did not return...Played 11 snaps on special teams before departing the game.
- ▶vs. Atlanta Falcons (12/8): Inactive (ankle).

63 Corey Linsley, C, Rookie, Ohio State

- Was named first-team All-Big Ten by both the coaches and the media as a senior in 2013, helping the Buckeyes rank No. 5 in the nation in rushing (308.6 yards per game).
- One of five team captains, he was part of an Ohio State line that helped the team set school records for points scored (637), yards per carry (6.8), touchdowns (87) and TD passes (38) in '13.
- **2014 Season:** Has started all 13 games at center...Part of an offense that ranks No. 1 in the NFL in points per game (32.5) and No. 6 in the league in yards per game (387.5).
- ▶at Seattle Seahawks (9/4): Became the first Green Bay rookie to open at C in Week 1 since the 1970 AFL-NFL merger...Became the first NFL rookie drafted in the fifth round or later to start at center in the season opener since Philadelphia's Jason Kelce in 2011...Appeared on all 62 offensive snaps.
- ▶vs. N.Y. Jets (9/14): Played all 71 snaps and protected QB Aaron Rodgers as he threw for 346 yards, the most posted by a QB against the Jets since Saints QB Drew Brees threw for 382 last season in Week 9.
- ►at Detroit Lions (9/21): Started at C and appeared on all 53 offensive snaps.
- ▶at Chicago Bears (9/28): Appeared on all 52 snaps and helped protect Rodgers as he threw for 302 yards and four TDs on 22-of-28 passing for a 151.2 passer rating, the third-best single-game mark of Rodgers' career (min. 20 attempts) and the fifth-best rating in franchise history... Part of a line that allowed just one sack for 0 yards on the afternoon and helped the offense score on six of seven possessions.
- ▶vs. Minnesota Vikings (10/2): Helped the offense register 42 points and a season-high 156 rushing yards on 28 attempts (5.6 avg.), including RB Eddie Lacy's season-best 105 yards and two TDs on 13 carries (8.1 avg.)...Lacy's average of 8.1 yards per carry was a career high (min. 10 attempts) and was the best average by a Green Bay RB in a 100-yard game since Brandon Jackson rushed for 115 yards on 10 attempts (11.5 avg.) at Washington on Oct. 10, 2010...Quickly got to the second level to block LB Anthony Barr and help spring Lacy for a 17-yard gain in the first quarter.
- ▶at Miami Dolphins (10/12): Appeared on all 80 snaps and was part of a line that helped the Green Bay offense rack up a season-high 27 first downs, 369 total yards and a 37:12 time of possession, the best mark posted by the Packers since Week 8 last season at Minnesota (40:54).
- ▶vs. Carolina Panthers (10/19): Started and played all 58 snaps, helping the offense score TDs on four of its first five possessions as Green Bay got out to a 28-0 lead...Blocked for Rodgers as he completed 19 of 22 passes for 255 yards and three TDs, a career-high completion percentage

- of 86.4 and a passer rating of 154.5 that was the second best of his career (min. 20 attempts).
- ▶at New Orleans Saints (10/26): Played all 68 snaps and helped protect Rodgers on his way to 418 yards on 28-of-39 passing, the second-best yardage output of the QB's career and tied for the third-best total in franchise history...Helped Lacy (123) and WR Randall Cobb (126) become the first Green Bay RB/WR duo to both post 100 yards receiving in the same game since RB Eddie Lee Ivery (128) and WR Aundra Thompson (102) did so at Tampa Bay on Oct. 12, 1980.
- ▶vs. Chicago Bears (11/9): Started and played all 67 snaps, helping the offense rack up 55 points, which is tied for the third most in franchise history, and 451 total yards...Part of a line that didn't allow a sack and helped Rodgers throw for six TDs, which tied the single-game franchise record, with all of them coming in the first half as he tied Raiders QB Daryle Lamonica (1969) for the most in a first half in NFL history...Helped the offense score TDs on each of its first five possessions on the way to a 42-0 halftime lead, which tied the second-biggest halftime lead in league history...Delivered a key block on LB Lance Briggs to help spring Lacy on a second-quarter screen pass that he took 56 yards for a touchdown.
- ▶vs. Philadelphia Eagles (11/16): Started and played all 68 snaps, one of only two offensive players (T Bryan Bulaga) to do so...Helped the offense register 475 total yards, its second-highest output of the season, and 53 points as the Packers posted back-to-back 50-point games for the first time in franchise history...Protected Rodgers as he was sacked just once and as he threw for 341 yards and three TDs with no INTs, his seventh game on the season with three-plus TDs/zero INTs (tied for second in NFL history behind only Tom Brady's eight in 2007).
- ▶at Minnesota Vikings (11/23): Started and played all 65 snaps as part of a line that allowed just one sack, bringing Green Bay's total to two sacks given up in the last three games...Helped clear the way for Lacy's season-high 125 rushing yards on 25 carries (5.0 avg.), with 55 of those coming in the fourth quarter, a career high for Lacy...With the Packers leading 24-21, cleared holes for Lacy to rush for 27 yards on five carries as Green Bay ran out the final 3:23 on the clock to clinch the win.
- ▶vs. New England Patriots (11/30): Started and played all 73 snaps as the offense racked up 478 total yards, the most given up by New England on the season...Protected Rodgers as he threw for 368 yards (a season high at home) and two TDs on 24-of-38 passing, highlighted by 282 yards passing in the first half alone, Rodgers' fourth 275-yard first half in the last five games...Also helped clear the way for Lacy's 98 rushing yards on 21 carries (4.7 avg.), including four runs of 10-plus yards...Got up the field to block LB Jamie Collins as the line created a gaping hole for Lacy on his game-long 24-yard run on Green Bay's opening drive.
- ▶vs. Atlanta Falcons (12/8): Started and appeared on all 68 snaps, helping the offense rack up season highs for total yards (502) and first downs (28)...Helped clear the way for a season-best 179 rushing yards on 30 attempts (6.0 avg), highlighted by a pair of 70-yard rushers in RBs James Starks (75 yards on 10 carries) and Lacy (73 yards on 13 carries)... Protected Rodgers as the line allowed just one sack and helped the QB throw for 327 yards and three TDs with no INTs on 24-of-36 passing (123.3 rating).

8 Tim Masthay, P, 5th Year, Kentucky

- Ranks No. 1 in team history (min. 150 attempts) in both career gross punting average (44.4) and career net punting average (38.6).
- Set a franchise record (since 1976) with a 38.95-yard net punting average in 2013, and now holds the top four single-season marks (2010-13) in team annals.
- Holds two of the top four single-season gross punting averages in team history (44.6 in 2013).
- Ranks No. 1 in team annals (since 1976) for the most career punts placed inside the 20 with 112, having surpassed Craig Hentrich's mark (104) in Week 5 vs. Minnesota.
- **2014 Season:** Has registered a 45.2-yard gross average and a net average of 38.9 yards on 38 punts this season...Has placed 12 punts inside the

- 20 on the season...His 38 punts on the season are the fewest by any punter in the league that has played in 10 or more games...Has also served as the holder in all 13 games.
- ▶at Seattle Seahawks (9/4): Punted four times on the evening and posted a 38.3-yard gross average and a net average of 37.5...Booted a 57-yarder in the fourth quarter and placed one punt inside the 20...Also kicked off once on the evening.
- ▶vs. N.Y. Jets (9/14): Posted a career-best (min. four punts) net punting average of 46.5 yards, topping his previous high of 46.2 yards at Kansas City on Dec. 18, 2011...The 46.5-yard net average was also the third-best mark in team history (since 1976)...Had a 49.3-yard gross average on his four punts.
- ▶at Detroit Lions (9/21): Punted five times and recorded a gross average of 43.0 and a net average of 39.8...Placed two punts inside the 20.
- ►at Chicago Bears (9/28): Did not have any punts on the afternoon, the second straight season he has had a game with zero punts (at Minnesota, Oct. 27, 2013).
- ▶vs. Minnesota Vikings (10/2): Tied a franchise record (since 1976) with five punts placed inside the 20, matching his mark set at the N.Y. Jets (Oct. 31, 2010) and David Beverly's set vs. Chicago (Oct. 28, 1978)...With the five punts inside the 20, brought his career total to 108 as he surpassed Hentrich (104) for the franchise record...Posted three 58-yard punts, with all of them coming in the first half...Finished with a 45.8-yard net average on the night, his career high for a game with six-plus punts.
- ►at Miami Dolphins (10/12): Posted a 43.0-yard gross average on his four punts with one inside the 20, but saw his net average (30.4) affected by a blocked punt in the second quarter, his first since Oct. 14, 2012, at Houston.
- ▶vs. Carolina Panthers (10/19): Registered a season-high gross average of 55.2 yards on five punts and a 44.0-yard net average, his third game this season with a net average of 44.0 yards or better.
- ▶at New Orleans Saints (10/26): For the second time in five games, did not have any punts...It marked the first time in the Super Bowl era that the Packers posted two zero-punt games in a single season.
- ►vs. Chicago Bears (11/9): Posted a 40.3-yard gross average and a 36.0-yard net average on his three punts, including one placed inside the
- ►vs. Philadelphia Eagles (11/16): Punted once for 40 yards...Had a punt blocked in the fourth quarter.
- ▶at Minnesota Vikings (11/23): Recorded a 42.3-yard gross average and a net average of 41.0 yards on four punts, highlighted by two punts placed inside the 20-yard line...Had a 41-yarder downed at the Vikings' 10-yard line in the first quarter and a 40-yarder downed at the Minnesota 12 in the second quarter.
- ►vs. New England Patriots (11/30): Punted once for 38 yards (35.0-vard net).
- ▶vs. Atlanta Falcons (12/8): Punted once for 31 yards (31.0-yard net), the fourth time in the last six games that he either did not punt or only punted once...Did not punt in the first half for the fourth consecutive home game.

52 Clay Matthews, LB, 6th Year, Southern California

- Ranks third in franchise history with 55.5 career sacks.
- Became the first player in franchise history to earn Pro Bowl recognition in each of his first four seasons in the league (2009-12).
- Ranks No. 8 in the league in sacks since entering the league in 2009 with 55.5.
- Is the only player in franchise history to score a defensive TD (interception or fumble return) in each of his first three seasons in the league.
- Named first-team All-Pro by *The Associated Press* in 2010, the first Green Bay LB to earn that honor since Tim Harris in 1989. Finished second to Pittsburgh safety Troy Polamalu in the *AP's* Defensive Player of the Year voting in 2010.
- 2014 Season: Has started all 13 games, opening four at LOLB, four at ROLB and five at MLB, and has recorded 57 tackles (39 solo), a team-best

- 5.5 sacks, an interception, two forced fumbles (tied for the team lead), six passes defensed, 15 QB hits and 14 pressures...Ranks No. 5 on the team in tackles and No. 2 in QB hits and pressures.
- ▶at Seattle Seahawks (9/4): Brought down WR Percy Harvin for a 2-yard loss on a short pass early in the second quarter, also forcing a fumble on the play, one that Harvin recovered...Finished the game with five tackles (three solo) and a pressure.
- ▶vs. N.Y. Jets (9/14): Started at ROLB as the Packers opened in a 4-3 alignment and registered five tackles (four solo), a sack, a pass defensed, a QB hit and two pressures...Came free from the right side early in the fourth quarter and batted down a Geno Smith pass...On the Jets' next series, chased down QB Michael Vick for a 3-yard sack.
- ►at Detroit Lions (9/21): Started at LOLB and posted four tackles (three solo), a QB hit, two pressures and a pass defensed...Left the game in the fourth quarter due to a groin injury and did not return.
- ▶at Chicago Bears (9/28): Registered his first interception since Dec. 25, 2011 (vs. Chicago), picking off a Jay Cutler pass in the third quarter that was deflected by CB Tramon Williams...The pass, intended for WR Josh Morgan near the 20-yard line, bounced back to Matthews at the Green Bay 25 and was returned 40 yards by him down the left sideline to the Chicago 35...The turnover resulted in seven points for Green Bay as QB Aaron Rodgers connected with WR Jordy Nelson on an 11-yard TD pass six plays later...Added two tackles (one solo).
- ▶vs. Minnesota Vikings (10/2): Played 56 snaps and registered two tackles (one solo), three QB hits and a pressure.
- ▶at Miami Dolphins (10/12): Appeared on 49 snaps and recorded a forced fumble, a QB hit and a pass defensed...Batted a QB Ryan Tannehill pass at the line intended for WR Mike Wallace late in the fourth quarter... Later on the series, put a hit on Tannehill as he flushed him from the pocket and forced the QB to throw the ball out of bounds, helping to preserve time on the clock for an offense that would need it on its game-winning drive... On the final play of the game, forced a fumble by RB Lamar Miller as he attempted a lateral to C Samson Satele, a fumble that was recovered by LB Julius Peppers at the Miami 47.
- ▶vs. Carolina Panthers (10/19): Shared a 7-yard sack of QB Cam Newton in the fourth quarter with LB Julius Peppers, walking back LT David Foucalt to get to Newton...Posted four tackles (three solo), two QB hits and a team-high three pressures.
- ▶at New Orleans Saints (10/26): Started at ROLB and recorded five tackles (three solo) and a sack...On the sack, came off the right side to beat T Terron Armstead before chasing down QB Drew Brees and tripping him up for a 5-yard loss on first down late in the first half as the Saints were forced to settle for a field goal.
- ▶vs. Chicago Bears (11/9): Started on the inside for the first time in his career, opening at MLB next to BLB A.J. Hawk...Recorded 10 tackles (nine solo), a sack, a QB hit and two pressures...Lined up at ROLB late in the first quarter, beat T Jermon Bushrod to get to QB Jay Cutler and bring him down for a 5-yard loss on third down to force a Chicago punt...From his spot on the inside, came around the right side of the line untouched on an end-around to WR Chris Williams, perfectly diagnosing the run and delivering a punishing tackle for an 8-yard loss on the play...Helped limit the Bears to a season-low average of 2.3 yards per carry as they ran for just 55 yards on 24 attempts.
- ▶vs. Philadelphia Eagles (11/16): Started at MLB for the second straight week, registering five tackles (four solo), a sack, a QB hit and a pass defensed...On third-and-2 at the Green Bay 5 early in the second quarter, came free off the left side to sack QB Mark Sanchez for a 10-yard loss as the Eagles were forced to settle for a field goal...The sack gave him 54.5 for his career as he moved past DE Aaron Kampman (54.0) for the No. 4 spot on the all-time franchise list (since 1982)...Helped limit the Eagles to an average of 3.5 yards per carry on 31 rushing attempts, Philadelphia's lowest average in five games this season with 30-plus attempts.
- ▶at Minnesota Vikings (11/23): Opened at MLB for the third straight game and posted four tackles (two solo), two QB hits, two pressures and a pass defensed.

- ▶vs. New England Patriots (11/30): Started at MLB for the fourth straight contest and registered six tackles (five solo), a QB hit and a pressure...In the second quarter, came from the ROLB spot to beat T Marcus Cannon on his way to QB Tom Brady, getting a piece of the ball as it came out of Brady's arm and forcing it to fall well short of his intended target, WR Julian Edelman...In the fourth quarter, fought off a block by G Ryan Wendell to stop RB Brandon Bolden for a 1-yard loss.
- ▶vs. Atlanta Falcons (12/8): Started at MLB for the fifth straight game, appearing on all 67 snaps, and posted five tackles (one solo), a sack and two QB hits...On a third-and-10 in the third quarter, sacked QB Matt Ryan for a 1-yard loss at the Green Bay 32 to force an Atlanta field goal... Came from ROLB on the play, where he was matched up with his cousin, LT Jake Matthews, fighting off a block and continuing to pursue Ryan in the pocket to make the sack.

55 Andy Mulumba, LB, 2nd Year, Eastern Michigan

- Appeared in 14 games with three starts as a rookie in 2013, recording 34 tackles (17 solo), a sack and a fumble recovery.
- One of three rookie free agents to make the opening-day roster last season, he was tied with CB Micah Hyde for the most starts by a Green Bay rookie on the defensive side of the ball with three.
- Was tied for No. 6 on the team with five tackles on special teams in 2013. **2014 Season:** Appeared in the first two games on special teams and registered one tackle...Was placed on season-ending injured reserve on Sept. 19 due to a knee injury.
- ▶at Seattle Seahawks (9/4): Saw seven snaps on special teams.
- ▶vs. N.Y. Jets (9/14): Appeared on 21 plays on special teams...Brought WR Jalen Saunders down for no gain at the New York 36 on a fourth-quarter punt...Sustained a significant knee injury, one that would end his season, in the fourth quarter covering the next Tim Masthay punt.

96 Mike Neal, LB/DE, 5th Year, Purdue

- Made the move from DE to a hybrid OLB/DE role in 2013 and established personal bests for games played (16), starts (10), tackles (61), solo tackles (39), sacks (five) and INTs (one).
- Appeared in 11 games in 2012, finishing with 18 tackles (10 solo) and ranking second on the team behind LB Clay Matthews with 4½ sacks.
- **2014 Season:** Has played in all 13 games with three starts and has registered 34 tackles (21 solo), 3.5 sacks, seven QB hits and nine pressures...Ranks No. 4 on the team in sacks and tied for No. 4 in in QB hits and pressures.
- ►at Seattle Seahawks (9/4): Registered five tackles (three solo) and two pressures.
- **▶vs. N.Y. Jets (9/14):** Started at RDE as the defense opened in a 4-3 alignment...Posted three tackles (two solo), two QB hits and a pressure.
- ▶at Detroit Lions (9/21): Posted his first sack of the season, bringing down QB Matthew Stafford for a 2-yard loss on a third down in the second quarter to force the Lions to settle for a field goal...On the play, ran a stunt with LB Clay Matthews and beat LT Riley Reiff before chasing Stafford down from behind at the Green Bay 12...Finished with five tackles (three solo) and a pressure.
- ▶at Chicago Bears (9/28): Appeared on 39 defensive snaps and posted two solo tackles.
- ►vs. Minnesota Vikings (10/2): Played 47 snaps on defense and registered two solo tackles and two QB hits.
- ▶at Miami Dolphins (10/12): Posted his second sack of the season, coming off the right side to beat LT Branden Albert and fight off a block by RB Knowshon Moreno on his way to dropping QB Ryan Tannehill for a 7-yard loss late in the first half.
- ►vs. Carolina Panthers (10/19): Played 32 snaps, recording a solo tackle and two pressures.
- ▶at New Orleans Saints (10/26): Appeared on 33 plays and registered two assisted tackles.
- ►vs. Chicago Bears (11/9): Played 47 snaps and recorded four tackles (three solo) and a team-high three pressures.

- ▶vs. Philadelphia Eagles (11/16): Appeared on 46 plays and posted four tackles (three solo) and a sack...On third-and-6 at the Philadelphia 34 late in the first quarter, came up the middle to beat C Jason Kelce on his way to bringing down QB Mark Sanchez for a 9-yard loss.
- ▶at Minnesota Vikings (11/23): Started his second game of the season, opening up at LOLB in Green Bay's base defense in place of an injured Nick Perry (shoulder)...Played a season-high 55 snaps and registered three tackles (two solo) and a QB hit.
- ▶vs. New England Patriots (11/30): Played 19 snaps on defense, finishing with two assisted tackles, but had a hand in one of the key plays of the game....With the Packers leading 26-21 late in the fourth quarter and New England facing a third-and-9 at the Green Bay 20, came from the ROLB spot and beat T Nate Solder on his way to Brady, grabbing a hold of the QB's jersey as he combined with DT Mike Daniels for a 9-yard sack, one that forced the Patriots to settle for a field-goal attempt, a 47-yarder that was missed by K Stephen Gostkowski.
- ▶vs. Atlanta Falcons (12/8): Played 46 snaps and registered two solo tackles and a QB hit...Brought down RB Steven Jackson for a 1-yard loss on a third-quarter run.

87 Jordy Nelson, WR, 7th Year, Kansas State

- Posted a career-high 85 catches for a career-best 1,314 yards (15.5 avg.) last season, becoming just the fourth player in franchise history to register 85-plus receptions and 1,300-plus receiving yards in the same season.
- Led the NFL with 19 catches of 25-plus yards in 2013, the most by a Green Bay player since STATS LLC began recording the statistic in 1994.
- Ranks No. 4 in the league and No. 2 among wide receivers (Dez Bryant, 44) with 40 TD catches since 2011.
- Ranks No. 8 in franchise history in receptions (380), No. 9 in receiving yards (5,855) and No. 8 in TD catches (48).
- 2014 Season: Has started all 13 games and leads the team in receptions (78) and receiving yards (1,265)...Ranks No. 5 in the league in receiving yards and tied for No. 8 in the NFL in receptions...Has caught 12 TD passes, which is tied for No 1 in the league with Broncos TE Julius Thomas...Has a career-high six 100-yard receiving games on the season... Has caught at least one TD pass in all seven home games this season...Has recorded four games with nine-plus receptions, which ties the single-season franchise record...Is tied for No. 5 in the league with 55 receiving first downs this season...Has three TD receptions of 65-plus yards, the most by a Packer since Freeman had four in 1998...Ranks No. 1 in the league with seven TD catches of 40-plus yards this season, which is also tied for No. 1 in franchise history, matching Billy Howton's mark of seven in 1952. ▶at Seattle Seahawks (9/4): Led the team with nine receptions for 83 yards (9.2 avg.), the most catches he has ever posted in a season opener...
- yards (9.2 avg.), the most catches he has ever posted in a season opener... It marked his second straight game with nine or more receptions (a careerhigh 10 at Chicago in Week 17 in 2013), the first Green Bay player to accomplish that feat since WR Donald Driver in 2004.
- ▶vs. N.Y. Jets (9/14): Posted a career-best 209 yards on nine receptions (23.2 avg.), only the 11th 200-yard receiving game in the history of the franchise and the highest total since Don Beebe's 220-yard output vs. San Francisco on Oct. 14, 1996...Marked his third straight game with nine or more catches as he joined Don Hutson (three straight in 1942) as the only players in franchise history to accomplish that feat...With the game tied at 24 late in the third quarter, caught a game-winning 80-yard TD pass from Aaron Rodgers on the opening play of the drive...It marked his fourth TD catch of 80-plus yards during his career, which ties WR Greg Jennings for the franchise record...On the play, ran an out-and-up move at the Green Bay 30 to beat CB Dee Milliner, caught the ball near midfield and then made a cutback move on S Calvin Pryor as he took it the rest of the way for the score...Set a team record for the most receptions in the first two games of a season with 18, topping Ken Payne's mark of 17 in 1975, and his 292 receiving yards are the second most in franchise annals through two games behind only James Lofton's 323-yard total in 1983.
- ▶at Detroit Lions (9/21): Led the team in receptions for the third straight game this season the fourth straight game dating back to last

season, hauling in five passes for a team-high 59 yards (11.8 avg.)...With the five catches, brought his three-game total to 23, a franchise record for the most catches by a Green Bay player through the first three contests (previous high was 21 by three players).

▶at Chicago Bears (9/28): Matched his career high with 10 receptions for 108 yards (10.8 avg.) and two TDs, his second 10-catch game in the last five contests (at Chicago, Dec. 29, 2013)...Brought his four-game total to 33 receptions, a franchise record for the most catches in the first four games of a season (RB Edgar Bennett, 29 in 1994)...Caught a 3-yard TD pass in the second quarter, beating CB Kyle Fuller on a fade in the left corner of the end zone...Made a leaping grab for an 11-yard score in the third quarter, absorbing a hit from CB Tim Jennings on the catch near the back of the end zone...Joined Randall Cobb as they became the first Green Bay players to both post 100 receiving yards and two TD catches in the same game since Carroll Dale and Boyd Dowler hit those marks vs. the St. Louis Cardinals on Dec. 21, 1969...Went over the 5,000-yard mark for his career on a 15-yard reception on a third-and-8 in the second quarter...Appeared on all 52 offensive snaps.

▶vs. Minnesota Vikings (10/2): His lone reception of the evening was an impactful one, catching a 66-yard TD pass from Rodgers in the first quarter to put Green Bay up 14-0...Sped past CB Captain Munnerlyn, who passed him off to S Harrison Smith, before making an out-and-up move on Smith to get open and catch Rodgers' deep pass perfectly in stride at the Minnesota 20 before taking it the rest of the way for the score.

▶at Miami Dolphins (10/12): Led the team in receptions (nine) and receiving yards (107), his fourth game with nine-plus receptions on the season and his third 100-yard game...Tied the single-season franchise record with his fourth nine-catch game on the season (six other times in team history)...Brought his season receiving total to 43 receptions, which is tied with WR Sterling Sharpe (1993) for the most catches through six games in team history...Caught a 9-yard TD pass over the middle on Green Bay's opening drive, his third straight game with a TD grab as he tied his career high for consecutive games with a TD catch...On the Packers' game-winning TD drive late in the fourth quarter, made an 18-yard grab down the right sideline on fourth-and-10 with just over a minute remaining to keep the drive alive...Seven of his nine receptions on the day went for first downs.

▶vs. Carolina Panthers (10/19): Started off Green Bay's scoring with a 59-yard catch-and-run for a TD on the opening drive...On the play, beat CB Antoine Cason off the line with an inside move, caught the pass from Rodgers near the Carolina 40 and then made a cutback move on S Roman Harper at the 30 before taking it the rest of the way for the score...Marked his fourth consecutive game with a TD catch, a career high and the longest streak since Cobb's four-gamer in 2012...Finished with four receptions for 80 yards (20.0 avg.) as he brought his career catch total to 349, surpassing Max McGee (345) for No. 9 on the all-time franchise list...Brought his season reception total to 47, the second most by a Packer through seven games behind only Sterling Sharpe's 50 catches in 1994.

▶at New Orleans Saints (10/26): Caught three passes for 25 yards (8.3 avg.)...With the three receptions, brought his career total to 352 and moved past RB Ahman Green (350) for No. 8 on the all-time franchise list. ▶vs. Chicago Bears (11/9): Led the team with six receptions for a team-high 152 yards (25.3 avg.) and two TDs...All of his yardage came in the first half, his career high for any half, and was tied for the secondmost by a Packer in a first half (James Jones, vs. Washington, Sept. 15, 2013) since WR Antonio Freeman posted 169 yards in the first half vs. Tennessee on Dec. 20, 1998...Posted TD catches of 73 and 40 yards, both early in the second quarter, the first time in his career that he had posted two TD grabs of 40-plus yards in a game...On the 73-yarder, came free off the line against CB Tim Jennings on third-and-11, who passed him off in coverage, before running wide open down the sideline and catching the ball at the Chicago 40...Made a cutback move on S Brock Vereen near the Chicago 30 before taking it down the middle of the field to the end zone... On the next series, was again matched up with Jennings, who passed him off in coverage with S Ryan Mundy arriving late to help...Utilized good

footwork to keep both feet in bounds on the side of the end zone as he caught the pass from Rodgers, who rolled to his right on the play...On RB Eddie Lacy's 56-yard TD catch, sprinted down the sideline to Lacy's left and delivered a key block of CB Kyle Fuller at the Chicago 5 to clear the way for Lacy to the end zone.

▶vs. Philadelphia Eagles (11/16): Caught four passes for 109 yards (27.3 avg.) and a TD, giving him at least one TD grab in all five games at Lambeau Field this season...It marked his fifth 100-yard receiving game of the season, tying his career high set in both 2011 and 2013...On Green Bay's third play of the game, got behind CB Bradley Fletcher to catch a deep pass from Rodgers near the Philadelphia 40, taking it down to the 9 before being tripped up as he picked up 64 yards on the play...With just under 11 minutes remaining in the second quarter, caught a 27-yard TD pass from Rodgers down the right sideline, tip-toeing to keep his feet in bounds inside the pylon.

▶at Minnesota Vikings (11/23): Led the team with eight catches for 68 yards (8.5 avg.)...Went over the 1,000-yard receiving mark for the second straight season and the third time in the last four years...Became the first Packer to reach the 1,000-yard receiving mark in 11 or fewer games since WR Antonio Freeman (11 games) did so in 1998...Recovered a RB James Starks fumble in the first quarter at the Green Bay 42, maintaining possession for the Packers on a drive that was eventually capped off with Lacy's 1-yard TD run to put Green Bay up 7-0.

▶vs. New England Patriots (11/30): Caught two passes for 53 yards (26.5 avg.), highlighted by a 45-yard TD grab late in the first half, giving him a TD catch in six straight regular-season games at Lambeau Field... With 23 seconds remaining in the half and the Packers leading 16-14, was split out wide to the right and matched up with CB Darrelle Revis...Ran a slant and caught the pass from Rodgers near the New England 35 before taking it across the field and down the left sideline for the score, outrunning CB Devin McCourty on his way to hitting the pylon with the ball before falling out of bounds.

▶vs. Atlanta Falcons (12/8): Led the team with eight receptions for 146 yards (18.3 avg.) and two TDs...It marked his sixth 100-yard receiving game on the season, a career high and tied for the third most in a season in franchise history...Seven of his eight catches on the evening went for first downs...His first TD catch, a 10-yard grab with 24 seconds remaining in the first half, came when he came across the middle before working back to his left to free himself from S Dezmen Southward as a scrambling Rodgers found him in the back of the end zone...With Green Bay leading 34-24 in the fourth quarter, made an out-and-up move to beat S Kemal Ishmael down the middle of the field as Rodgers found him for a 60-yard bomb on a play-action pass...The TD grab was his seventh of 40-plus yards on the season as he tied Howton's single-season franchise record set in 1952.

64 Mike Pennel, DT, Rookie, Colorado State-Pueblo

- Finished his collegiate career at Colorado State-Pueblo after spending a year at Arizona State (2012) and two years at Scottsdale Community College (2010-11).
- Played in all 12 games with 10 starts at CSU-Pueblo as a senior in 2013 and recorded 36 tackles (15 solo), including six for a loss, three sacks, three forced fumbles, two fumble recoveries and four passes defensed.

2014 Season: Has played in 10 games, was inactive for two contests and dressed but did not play in the other...Has registered 15 tackles (six solo), three QB hits and three pressures.

▶at Seattle Seahawks (9/4): Inactive (healthy scratch).

▶vs. N.Y. Jets (9/14): Was on the 46-man gameday roster for the first time as a pro, but did not see any action.

▶at Detroit Lions (9/21): Inactive (healthy scratch).

▶at Chicago Bears (9/28): Made his NFL debut, seeing time on 22 defensive plays and recording two tackles (one solo).

▶vs. Minnesota Vikings (10/2): Played a career-high 26 snaps and posted a career-best three tackles (two solo).

▶at Miami Dolphins (10/12): Played nine snaps on defense and five on

special teams, posting an assisted tackle and a QB hit on defense.

- ►vs. Carolina Panthers (10/19): Played 23 snaps and matched his career high with three tackles (all solo)...Added a QB hit and a pressure.
- ►at New Orleans Saints (10/26): Appeared on 21 plays and posted three assisted tackles.
- ▶vs. Chicago Bears (11/9): Played 25 snaps, posting two assisted tackles, a QB hit and two preessures...Helped limit the Bears to a season-low average of 2.3 yards per carry as they ran for just 55 yards on 24 attempts.
- ▶vs. Philadelphia Eagles (11/16): Appeared on 16 plays and recorded an assisted tackle...Helped limit the Eagles to an average of 3.5 yards per carry on 31 rushing attempts, Philadelphia's lowest average in five games this season with 30-plus attempts.
- ▶at Minnesota Vikings (11/23): Played seven snaps on defense and four on special teams...Fought off a block by RG Joe Berger to pressure QB Teddy Bridgewater on his deep pass to WR Greg Jennings that was picked off by DB Micah Hyde at the Green Bay 47 midway through the second quarter.
- ►vs. New England Patriots (11/30): Played four snaps on defense and seven on special teams.
- ►vs. Atlanta Falcons (12/8): Appeared on three plays on defense and eight on special teams.

56 Julius Peppers, LB, 13th Year, North Carolina

- Has been selected to the Pro Bowl eight times during his career (2004-06, 2008-12) and has been named first-team All-Pro by *The Associated Press* three times (2004, 2006, 2010).
- Was named to the NFL's All-Decade Team for the 2000s.
- Since entering the NFL in 2002, ranks No. 3 in the league in sacks (123.5) and is tied for No. 3 in forced fumbles (41).
- Is the only player in NFL history (since 1982) to register 100 sacks (123.5) and 10 interceptions (11). Is also the only NFL player to record 100 sacks and four INT returns for TDs.
- Has posted eight double-digit sack seasons since 2002, which is tied with Bears DE Jared Allen for No. 1 in the league over that span.
- **2014 Season:** Has started all 13 games and has posted 39 tackles (28 solo), five sacks, two interceptions (both returned for TDs), 11 QB hits, 13 pressures, eight passes defensed, two forced fumbles and a team-high three fumble recoveries...Is tied for the NFL lead with the two INT TDs (four others)...Ranks No. 7 in the NFL among all players and No. 1 among linebackers/defensive linemen with 101 interception return yards...Leads the team in fumble recoveries, is tied for the team lead in forced fumbles and ranks No. 3 in both QB hits and pressures...Is also tied with CB Casey Hayward for the team lead with five takeaways (three fumble recoveries, two INTs)...Joins Texans DE J.J. Watt as the only players in the NFL this season to have a sack, a forced fumble, a fumble recovery, an interception and a defensive TD.
- ►at Seattle Seahawks (9/4): Started at ROLB in his Green Bay debut, recording four tackles (all solo), a QB hit and a pressure.
- ▶vs. N.Y. Jets (9/14): Started at LDE as the defense opened in a 4-3 alingment...Registered three tackles (two solo), two QB hits, two pressures and matched his career high with two passes defensed...His passes defensed came on back-to-back plays in the fourth quarter, with the first one a near-interception as he dropped back into coverage to make a leaping breakup of a pass intended for RB Chris Johnson down the sideline... Early in the third quarter, rushed from his LDE spot, avoided a cut-block by RT Breno Giacomini and hit QB Geno Smith on a play that was initially ruled a sack/fumble before it was reversed and ruled a forward pass.
- ▶at Detroit Lions (9/21): Started at ROLB and registered his first sack in a Green Bay uniform, one that came with the Lions in position to extend their 12-7 lead in the third quarter...On a second-and-goal at the Green Bay 7, came off the left side and blew past RT Garrett Reynolds to sack QB Matthew Stafford and rip the ball out, a fumble that Peppers recovered at the Green Bay 13...Also came untouched off the left side midway through the second quarter to stop RB Reggie Bush for a 4-yard loss...Added a

team-high three QB hits on the afternoon.

- ▶at Chicago Bears (9/28): Started at LOLB as the team opened up in its nickel package and posted two tackles (one solo) against his former team...Played in his 100th consecutive game, appearing on 52 defensive snaps.
- ▶vs. Minnesota Vikings (10/2): Started at ROLB and posted two tackles, a half-sack, an interception, a pass defensed and two pressures... Lined up on the right side and dropped back into coverage, picking off QB Christian Ponder's pass intended for WR Cordarrelle Patterson at the Minnesota 49 before taking it across the field and down the left sideline for the score...The INT was the 10th of his career as he became the first player in NFL history (since 1982) to post 10-plus career INTs and 100-plus career sacks...It was his first score since a 13-yard INT return for a TD at Arizona on Nov. 1, 2009, when he was with the Carolina Panthers... Came off the left end and evaded RT Phil Loadholt on his shared 0-yard sack of Ponder with LB A.J. Hawk early in the third quarter...Added two tackles (one solo) and two pressures...Earned NFC Defensive Player of the Week honors for his performance, the fifth time in his career that he has earned the weekly honor...Joined DE Chris Doleman as the only players to win NFC Defensive Player of the Week with three different teams.
- ►at Miami Dolphins (10/12): Posted his second fumble recovery of the season on the final play of the game when he dove on a fumble by RB Lamar Miller at the Miami 47 as the Dolphins attempted a series of laterals...Finished with a season-high five tackles (three solo) and a QB hit.

 ►vs. Carolina Panthers (10/19): Registered five tackles (one solo), 1.5 sacks and a pressure...Standing up at ROLB, fought off a block from LT Byron Bell and then brought QB Cam Newton down for a 6-yard sack in the third quarter as Newton stepped up in the pocket...Added a half-sack in the fourth quarter (with LB Clay Matthews) when he beat RT Nate Chandler to quickly get to Newton for a 7-yard sack.
- ▶at New Orleans Saints (10/26): Started at LOLB and posted a sack and a QB hit...On third-and-8 at the Green Bay 9 late in the first quarter, blew past T Zach Strief to bring QB Drew Brees down for a 5-yard sack that forced New Orleans to settle for a 31-yard Shayne Graham FG...Saw his first action on offense as a Packer on Green Bay's second drive near the goal line...Lined up in the backfield behind FB John Kuhn on second-and-goal from the 3, then split out wide to the left...Matched up with S Rafael Bush, ran a slant and got the pass from QB Aaron Rodgers, but was unable to hold onto the ball in the end zone.
- ▶vs. Chicago Bears (11/9): Was involved in two turnover plays on the evening against his former team, with both setting up Green Bay touchdowns...Came off the left side in the first quarter to tip Jay Cutler's pass intended for TE Martellus Bennett, one that was picked off by DB Micah Hyde at the Chicago 32...Late in the first half, came off the left side and blew by T Jordan Mills on the outside as he got to Cutler for a 9-yard sack, punching the ball out and diving on it at the Chicago 32...It marked his third consecutive game with a sack...Delivered one of his finest all-around performances of the season, finishing with four solo tackles, a sack, a QB hit, a pressure, a forced fumble, a fumble recovery and two passes defensed.
- ▶vs. Philadelphia Eagles (11/16): Started at LOLB and posted two tackles (both solo), two pressures and an INT for a TD...On the interception, dropped back into coverage from his LOLB spot and picked off QB Mark Sanchez's pass intended for TE Brent Celek at the Green Bay 48... Took it the rest of the way for the TD, fighting off a tackle attempt by WR Jordan Matthews near the Philadelphia 10...With the TD, became the first linebacker in franchise history to post two TD returns on interceptions in the same season...Marked his fourth INT return for a TD in his career as he became the first player in NFL history with 100 sacks and four INT returns for TDs.
- ▶at Minnesota Vikings (11/23): Started at ROLB and led the team with four QB pressures, also recording four tackles (two solo) and a QB hit. ▶vs. New England Patriots (11/30): Started at LOLB and played 53 snaps, recording two tackles (one solo) and two passes defensed...Both of his pass breakups came in the fourth quarter, the first a leaping deflection of a QB Tom Brady pass at the line with his left hand...The second

came when he beat RT Sebastian Vollmer and got a piece of Brady's pass intended for RB Shane Vereen in the flat.

►vs. Atlanta Falcons (12/8): Started at LOLB, appearing on 58 snaps, and registered three tackles (all solo) and a QB hit.

80 Justin Perillo, TE, Rookie, Maine

- Signed by Green Bay as a non-drafted free agent on May 12, 2014.
- A four-year letterman at Maine, he played in 44 games with 35 starts and caught 128 passes for 1,318 yards (10.3 avg.) and 15 TDs.
- **2014 Season:** Has played in two games and was inactive for one contest...Spent the first nine games on Green Bay's practice squad before being signed to the 53-man roster on Nov. 15.
- ►vs. Philadelphia Eagles (11/16): Made his NFL debut, playing nine snaps on offense in the fourth quarter...Also appeared on eight plays on special teams.
- ►at Minnesota Vikings (11/23): Played eight snaps on special teams and two on offense.
- ▶vs. New England Patriots (11/30): Inactive (healthy scratch).
- ▶vs. Atlanta Falcons (12/8): Inactive (healthy scratch).

53 Nick Perry, LB, 3rd Year, Southern California

- Battled injuries in each of his first two seasons, but has been productive when healthy, tallying nine sacks and three forced fumbles in 29 professional contests.
- Posted career highs in every statistical category in 2013, including games played (11), starts (six), tackles (42), solo tackles (22), sacks (four), forced fumbles (three) and passes defensed (one).
- **2014 Season:** Has played in 12 games with three starts and has registered 18 tackles (15 solo), three sacks, a fumble recovery, a QB hit and five pressures...Ranks No. 5 on the team in sacks.
- ►at Seattle Seahawks (9/4): Posted two solo tackles and a pass defensed.
- ▶vs. N.Y. Jets (9/14): Appeared on 21 plays and recorded two solo
- ►at Detroit Lions (9/21): Played 24 snaps and registered a season-high four tackles (two solo).
- ►at Chicago Bears (9/28): Appeared on 26 plays and posted a solo tackle...Also saw time on special teams.
- ▶vs. Minnesota Vikings (10/2): Posted three tackles (all solo) and matched his career high with two sacks (vs. Detroit, Oct. 6, 2013)...Bull-rushed RT Phil Loadholt on his 9-yard sack of QB Christian Ponder on a third-and-7 from the Minnesota 16...Came off the right end and eluded LT Matt Kalil before pushing aside G Charlie Johnson to make his second sack on Ponder, a 1-yard loss late in the fourth quarter.
- ►at Miami Dolphins (10/12): Saw limited action on defense and registered two solo tackles.
- ▶vs. Carolina Panthers (10/19): Posted a sack, a QB hit and two pressures...On a third-and-5 in the first quarter, beat RT Nate Chandler and then wrapped up QB Cam Newton for a 12-yard sack.
- ▶at New Orleans Saints (10/26): Played 28 snaps on defense.
- ▶vs. Chicago Bears (11/9): Started his first game of the season, opening at ROLB opposite Julius Peppers with Clay Matthews starting on the inside for the first time in his career...Appeared on 37 snaps and finished with two tackles (one solo) and a pressure.
- ▶vs. Philadelphia Eagles (11/16): Started at ROLB for the second straight week and posted the first fumble recovery of his career...On the Eagles' opening drive of the second half, dove on the fumble by QB Mark Sanchez at the Green Bay 45 after Sanchez wasn't able to make a clean handoff to RB LeSean McCov.
- ▶at Minnesota Vikings (11/23): Inactive due to a shoulder injury sustained vs. Philadelphia in Week 11.
- ►vs. New England Patriots (11/30): Saw limited action in his return after missing the previous game due to a shoulder injury, appearing on 10 snaps on defense.
- ▶vs. Atlanta Falcons (12/8): Started at ROLB, appearing on 22 snaps.

81 Andrew Quarless, TE, 5th Year, Penn State

- Moved into a starting role in 2013 in Week 8 following TE Jermichael Finley's season-ending neck injury and responded with career highs in every category, catching 32 passes for 312 yards (9.8 avg.) and two TDs.
- Was sidelined for the entire 2012 campaign as he continued his rehabilitation from a significant knee injury sustained at the N.Y. Giants in Week 13 of the 2011 season.
- Played in 23 games with five starts in his first two seasons (2010-11).
- **2014 Season:** Has played in all 13 games with eight starts and leads Green Bay's tight ends with 26 catches for 299 yards (11.5 avg.) and a career-high three TDs.
- ▶at Seattle Seahawks (9/4): Didn't start, but saw action on 46 plays, the most by a Green Bay tight end...Caught three passes for 26 yards (8.7 avg.), highlighted by an 18-yard grab over the middle in the second quarter.
- ▶vs. N.Y. Jets (9/14): Played 37 snaps and had an 8-yard reception.
- ▶at Detroit Lions (9/21): Posted a season-high four catches for a season-best 43 yards (10.8 avg.) and a TD...The TD grab came near the end of the first quarter with Green Bay facing a third-and-1 at the Detroit 10...Made a diving grab over the middle with S Isa Abdul-Quddus draped all over him for the 10-yard score.
- ▶at Chicago Bears (9/28): Got his first start of the season as the team opened up with two tight ends, but did not record any statistics...Appeared on 43 offensive plays, the most among the tight ends.
- ▶vs. Minnesota Vikings (10/2): Started as the lone TE and caught two passes for 19 yards (9.5 avg.).
- ▶at Miami Dolphins (10/12): Started for the third straight week and had a hand in the game-winning play...With six seconds remaining and the Packers trailing 24-20, was split out wide right against LB Philip Wheeler... Caught a back-shoulder throw from QB Aaron Rodgers on the right side of the end zone for a 4-yard TD with three seconds remaining, giving the Packers the 27-24 victory...It marked the first time the Packers won a game on a TD with three seconds or less remaining in the fourth quarter since they beat the Bears, 20-19, on a 3-yard TD run by QB Bart Starr with three seconds left on Nov. 15, 1970...Finished the game with two receptions for 11 yards (5.5 avg.) and the TD.
- ►vs. Carolina Panthers (10/19): Started his fourth straight game and had a 9-yard reception...Also helped block for Green Bay's 122 rushing yards on 30 carries (4.1 avg.).
- ►at New Orleans Saints (10/26): Started and caught two passes for 19 yards (9.5 avg.).
- ▶vs. Chicago Bears (11/9): Started as the Packers opened up in a two-tight end set with him and Richard Rodgers...Caught two passes for 10 yards (5.0 avg.), highlighted by his 4-yard TD catch near the end of the first quarter that put Green Bay up 14-0...Lined up on the left side, came across the field to catch a pass from Rodgers as he rolled to his right, absorbing a hit from S Chris Conte to make the catch.
- ▶vs. Philadelphia Eagles (11/16): Started and caught two passes for 35 yards (17.5 avg.), highlighted by a 24-yard grab over the middle to convert a third-and-18 in the first quarter on a drive that was capped off with Rodgers' 6-yard TD pass to WR Davante Adams...On the play, was lined up in the slot on the right and found a seam behind LB Mychal Kendricks and made the catch, absorbing a hit from S Nate Allen...His other reception came earlier on the drive, an 11-yard grab over the middle that picked up a first down.
- ▶at Minnesota Vikings (11/23): Caught two passes for 50 yards (25.0 avg.), highlighted by a career-long 34-yard grab in the second quarter...On the play, found an opening near the Minnesota sideline to catch the pass at the Vikings' 17 before making S Harrison Smith miss on his way to taking it down to the 1-yard line and setting up fellow TE Richard Rodgers' TD catch on the next play...His average of 25.0 yards per catch was a career high
- ▶vs. New England Patriots (11/30): Started and played 54 snaps, hauling in two passes for 17 yards (8.5 avg.)...Both of his passes went for first downs, including his 9-yard grab against S Eugene Chung on a

third-and-6 early in the fourth quarter on a drive that was capped off with a 28-yard Mason Crosby field goal to extend Green Bay's lead to 26-21.

▶vs. Atlanta Falcons (12/8): Posted a season-high 52 yards receiving on three catches (17.3 avg.), with all three of his receptions coming on one series in the first quarter...On third-and-17 from the Green Bay 13, worked his way past LB Paul Worrilow to catch a 30-yard pass over the middle, the longest reception of his career...Added a 13-yard grab over the middle and a 9-yarder over the middle later on the drive to help set up RB Eddie Lacy's 1-yard TD run.

28 Sean Richardson, S, 3rd Year, Vanderbilt

- Spent the entire 2013 offseason recovering from a neck surgery that followed a late-season injury suffered in November 2012.
- Opened the 2013 campaign on the reserve/physically unable to perform list, but was activated and appeared in the final six games of the regular season and the playoff game.
- Posted 12 tackles (10 solo) and a pass defensed from scrimmage in 2013, in addition to four coverage tackles on special teams.
- **2014 Season:** Has played in all 13 games and leads the team with 15 tackles on special teams...Has posted 12 tackles (10 solo) and a pass defensed on defense.
- ►at Seattle Seahawks (9/4): Played 18 snaps on special teams and posted a career-high three tackles.
- ▶vs. N.Y. Jets (9/14): Appeared on 21 plays on special teams and registered a tackle on kickoff coverage.
- ►at Detroit Lions (9/21): Played 15 snaps on special teams and also saw his first action of the season on defense, appearing on four snaps.
- ▶at Chicago Bears (9/28): Appeared on three snaps on defense and registered a solo tackle...Recovered an onside-kick attempt by Bears K Robbie Gould at the Green Bay 39 with just under four minutes remaining in the first half...The offense would drive 61 yards in seven plays and cap the drive off with a 22-yard TD pass from QB Aaron Rodgers to WR Randall Cobb to give the Packers a 21-17 edge, a lead they would never relinquish.
- ►vs. Minnesota Vikings (10/2): Matched his career high with a teambest three tackles on special teams...Also played 10 snaps on defense, registering a pass defensed.
- ▶at Miami Dolphins (10/12): Appeared on 18 plays on special teams. ▶vs. Carolina Panthers (10/19): Played 18 snaps on defense and 25 on special teams...Registered a season-high four tackles (all solo) on defense...Stopped RB Chris Ogbonnaya for a 1-yard loss on a fourth-quarter run.
- ▶at New Orleans Saints (10/26): Tied with CB Jarrett Bush for the team high in special teams snaps with 22, also appearing on 15 plays on defense...Finished with three tackles (one solo).
- ►vs. Chicago Bears (11/9): Tied his career high with a team-leading three tackles on special teams...Also played 21 snaps on defense, posting a solo tackle.
- ▶vs. Philadelphia Eagles (11/16): Played 24 snaps on special teams, tied for the team lead, and 20 on defense...Registered two tackles on special teams and three solo tackles on defense, including a stop of RB LeSean McCoy for a 1-yard loss on a fourth-quarter run.
- ▶at Minnesota Vikings (11/23): Tied for the team lead by playing 20 snaps on special teams and also appeared on four plays on defense.
- ►vs. New England Patriots (11/30): Registered a tackle on special teams, bringing down WR Danny Amendola on a kickoff return late in the first half at the New England 25.
- ▶vs. Atlanta Falcons (12/8): Tied for the team lead with two tackles on special teams, with both tackles coming in kickoff coverage...Was tied for second on the team with 24 snaps on special teams.

97 Luther Robinson, DT, Rookie, Miami

- Spent the first four games of the season on Green Bay's practice squad before being signed to the 53-man roster on Oct. 2.
- Was signed by the Packers as a non-drafted free agent on May 19, 2014, after participating in the team's rookie orientation camp on a tryout basis.

- Was a three-year letterman at Miami, where he played in 33 games with three starts and registered 40 tackles (16 solo), including two for a loss, and two fumble recoveries.
- **2014 Season:** Played in five games and recorded four assisted tackles, a QB hit, three pressures and a pass defensed...Was placed on injured reserve on Dec. 8 due to a calf injury...Was inactive for three contests (healthy scratch)...Spent the first four games on Green Bay's practice squad.
- ▶vs. Minnesota Vikings (10/2): Signed to the 53-man roster the afternoon of the game, had a hand in one of the key plays in the game on his third snap as a pro...Lined up at LDE, he fought off blocks by G Vladimir Ducasse and T Phil Loadholt to get in QB Christian Ponder's face and get a piece of the ball that was intercepted by LB Julius Peppers, an INT that Peppers took 49 yards for a TD and a 21-0 Green Bay lead with 6:51 remaining in the second quarter...Appeared on 35 snaps in his NFL debut, finishing with an assisted tackle, a QB hit, three pressures and the pass defensed.
- ►at Miami Dolphins (10/12): Saw limited action on defense, appearing on two plays.
- ►vs. Carolina Panthers (10/19): Played 21 snaps on defense, recording a season-high three tackles (all assisted).
- ►at New Orleans Saints (10/26): Saw limited action on defense and special teams.
- ▶vs. Chicago Bears (11/9) vs. Philadelphia Eagles (11/16): Inactive (healthy scratch).
- ▶at Minnesota Vikings (11/23): Played two snaps on defense.
- ▶vs. New England Patriots (11/30): Inactive (healthy scratch).
- ►vs. Atlanta Falcons (12/8): Was placed on injured reserve the day of the game after sustaining a calf injury in practice during the week.

12 Aaron Rodgers, QB, 10th Year, California

- His career passer rating of 106.7 ranks No. 1 in NFL history (min. 1,500 attempts), nine points ahead of No. 2 Peyton Manning (97.7).
- Ranks No. 1 in league history in career INT percentage (1.63) and TD/INT ratio (4.05, 223/55) and ranks No. 3 in completion percentage (65.9) and yards per attempt (8.26).
- Is the only quarterback in league history to record a 100-plus passer rating in five consecutive seasons (2009-13).
- In 100 career regular-season starts (68-32 record), has posted 38 games with 300-plus passing yards, 58 without an interception (min. 15 attempts) and 60 with a 100-plus passer rating.
- In the franchise record books, holds four of the top five single-season marks for passer rating (2009, 2011-13), two of the top three for passing TDs (2011-12), four of the top five for completion percentage (2010-13) and two of the top three for passing yards (2009, 2011). Also holds five of the top seven streaks in team history for most consecutive passing attempts without an interception.
- Was named NFC Offensive Player of the Month for November, his seventh Player of the Month award. He is tied with Patriots QB Tom Brady for the second most since the award was created in 1986 (Manning, eight).
- **2014 Season:** Has completed 276 of 416 passes (66.3 percent) for 3,652 yards and 35 TDs with three INTs for a 119.0 passer rating...Ranks No. 1 in the NFL this season in passer rating, yards/attempt (8.78), and TD/INT ratio (11.67, 35/3), and No. 3 in TD passes...Has thrown three TD passes of 70-plus yards this season (No. 1 in the league), and ranks No. 1 in NFL history with 16 TD passes of 70-plus yards...Has posted eight games with three-plus TDs and zero INTs, which is tied for No. 1 in NFL single-season history behind only Patriots QB Tom Brady's eight games in 2007...Has posted a league-high 11 zero-INT games this season (min. 15 attempts)...Has registered a league-best 131.1 passer rating on third down, connecting on 66 of 106 passes for 1,055 yards and 13 TDs with one INT.
- ▶at Seattle Seahawks (9/4): Connected on 23 of 33 passes (69.7 percent) for 189 yards and a TD with one INT for an 81.5 passer rating.
- ▶vs. N.Y. Jets (9/14): Threw for 346 yards and three TDs with no INTs

on 25-of-42 passing for a 109.8 passer rating, the fourth straight year that he posted a 100-plus passer rating in the home opener...Became just the third QB in franchise history to eclipse 3,000 career passing attempts, joining Brett Favre (8,754) and Bart Starr (3,149)...Set an NFL record with 53 INTs at the time of his 3,000th career attempt, besting the previous mark of 59 INTs by Neil O'Donnell...With his 346 passing yards, it brought his career total to 24,732 as he moved past Starr (24,718) for No. 2 on the all-time franchise list...Connected with WR Jordy Nelson on a game-winning 80-yard TD pass late in the third quarter, Rodgers' 14th career TD pass of 70-plus yards, one shy of the franchise record (Favre, 15)...Led the team back from an 18-point deficit (21-3), the biggest comeback of his career as a starter and tied for the fourth-largest comeback in franchise history.

▶at Detroit Lions (9/21): Completed 16 of 27 passes for 162 yards and a TD for a passer rating of 88.8...His TD pass came late in the first quarter when he threw a 10-yard bullet to TE Andrew Quarless over the middle for the score on third-and-1.

▶at Chicago Bears (9/28): Completed 22 of 28 passes for 302 yards and four TDs with no INTs for a 151.2 passer rating, the second-best rating of his career and the fourth best in team history...Went over the 25,000-yard mark for his career on his 15-yard completion to Nelson on a third-and-8 in the second quarter...The pass was the 3,065th attempt of his career as he set the NFL record for the fewest attempts needed to reach 25,000 passing yards, topping Kurt Warner's mark of 3,076...Became the first QB in team history to throw for 300-plus yards and four-plus TDs and register a 150-plus passer rating in the same game...Threw a pair of TD passes to both Nelson and WR Randall Cobb as they became the first Green Bay players to both post 100 receiving yards and two TD catches in the same game since Carroll Dale and Boyd Dowler hit those marks vs. the St. Louis Cardinals on Dec. 21, 1969...Led the offense to six scores (five TDs, one FG) on seven possessions...Connected on 7 of 7 passes on third down for 79 yards and two TDs for a 153.3 passer rating... Was named NFC Offensive Player of the Week for his performance, the ninth time in his career that he had earned the weekly honor.

▶vs. Minnesota Vikings (10/2): Completed 12 of 17 passes for 156 yards and three TDs with no INTs for a 138.7 passer rating, his sixth 130-plus rating game in his last seven starts against Minnesota...His 11-yard TD pass to WR Davante Adams in the second quarter was the 200th of his career as he reached that mark in his 99th career game, the second fastest in NFL history behind only Dolphins QB Dan Marino (89 games)...Set an NFL record for the fewest INTs by a quarterback at the time of his 200th career TD pass with 53, topping the previous mark held by Patriots QB Tom Brady (88) by 35 INTs...Connected with Nelson on a 66-yard TD pass in the second quarter, Rodgers' 21st of 60-plus yards since 2008, No. 1 in the NFL over that span...Posted his fourth straight zero-INT game, his longest streak since a four-gamer in 2012 (Weeks 14-17)...His 17 attempts on the evening tied his career low (vs. Detroit, Oct. 3, 2010) for a game he did not depart early due to injury...Exited the game after a seven-play, 52-yard TD drive that put Green Bay up 42-0 late in the third quarter.

▶at Miami Dolphins (10/12): Appearing in his 100th career regularseason game, led the Packers on an 11-play, 60-yard game-winning drive that was capped off with his 4-yard TD pass to TE Andrew Quarless with three seconds remaining in the 27-24 win...It marked the first time the Packers won a game on a TD with three seconds or less remaining in the fourth quarter since they beat the Bears, 20-19, on a 3-yard TD run by QB Bart Starr with three seconds left on Nov. 15, 1970...Completed 24 of 42 passes on the day for 264 yards and three TDs with zero INTs, his fifth consecutive start with no interceptions as he matched his career high set in 2010...The three TD passes brought his career total to 203, the second most in NFL history through 100 games behind only Dolphins QB Dan Marino (217)...On his 5-yard TD pass to Cobb in the third quarter, moved up in the pocket to avoid DE Cameron Wake, scrambled to his right to elude DE Olivier Vernon and LB Koa Misi, and then threw across his body to find Cobb in the end zone...On the game-winning TD drive, found Nelson for an 18-yard gain down the right sideline to convert a fourth-and-10... After finding Cobb four plays later for a 4-yard gain to the Miami 16, raced

up to the line to down the ball and stop the clock, but instead faked a spike with 12 seconds left before throwing to WR Davante Adams on the right sideline for a 12-yard pickup to the Miami 4...On the next play, went to Quarless, who was split out wide to the right and matched up with LB Philip Wheeler, on a back-shoulder throw in the end zone for the winning score...Added 34 rushing yards on the afternoon on seven attempts (4.9 avg.), his best rushing-yardage total since a 57-yard day at Indianapolis on Oct. 7, 2012.

▶vs. Carolina Panthers (10/19): Threw for 255 yards and three TDs on 19-of-22 passing for a 154.5 passer rating, the second-highest rating of his career (min. 20 attempts) and the third best in team annals...His 86.4 completion percentage was a career high and the third-best mark in team history...Posted his fourth straight three-TD/zero-INT game, joining Brady (2007) as the only QBs in NFL history to accomplish the feat in a single season...Posted his sixth straight zero-INT game, tying Bart Starr's franchise record (min. 15 attempts per game) set in 1964...With 22 attempts and no interceptions, brought his streak of consecutive attempts without an interception to 192, his career high and the second-best mark in franchise history (Starr, 294, 1964-65)...His three TD passes gave him 18 for the season as he became the first QB in NFL history to throw for 18 TD passes in the first seven games of the season with one or zero interceptions...Joined Brady (2007) as the only QBs in NFL history to register two 150-rating outings in the first seven games of the season...Completed three passes of 30-plus yards on the afternoon, highlighted by a 59-yard TD pass to Nelson on the opening drive...Also found Cobb for gains of 47 and 33 yards...Did not play in the fourth quarter (coach's decision), departing with a 38-3 lead...Was named NFC Offensive Player of the Week for his performance, the second time on the season he earned the weekly award and the 10th time he has received the honor in his career.

▶at New Orleans Saints (10/26): Threw for 418 yards and a TD on 28-of-39 passing with two INTs, the second-highest yardage output of his career...Marked the fourth 400-yard passing game of his career, with no other QB in franchise annals having more than one 400-yard game...Saw his streak of passing attempts without an interception come to an end at 212, the second-longest streak in franchise history...Found WR Randall Cobb for a 70-yard TD pass on the opening drive of the game, his 15th career TD pass of 70-plus yards as he matched QB Brett Favre for the franchise record...Also tied Favre and QB Peyton Manning for the most 70-yard TD passes in NFL history...Connected with RB Eddie Lacy on a 65-yard screen pass on Green Bay's second series, becoming the first NFL guarterback since Warner (vs. Miami, Sept. 14, 2008) to complete a 65-yard pass on both of the first two series...Posted 203 passing yards in the first quarter alone, his career high for any quarter, topping his previous best of 197 yards in the second quarter vs. Washington on Sept. 15, 2013... His 278 yards passing in the first half were his second most in either half behind only his 335-vard output in the first half against the Redskins in 2013...With Lacy (123) and Cobb (126) both recording 100-yard days, it marked the first time Green Bay had a RB/WR duo each register 100 yards receiving in the same game since RB Eddie Lee Ivery (128) and WR Aundra Thompson (102) accomplished the feat on Oct. 12, 1980, at Tampa Bay... Sustained a hamstring injury on a 7-yard scramble that picked up a first down with about nine minutes left in the third quarter, but remained in the game...Scored on a 14-yard run with 5:07 left in the contest, his first rushing TD since Dec. 23, 2012, vs. Tennessee.

▶vs. Chicago Bears (11/9): Tied the franchise single-game record with six TD passes (Rodgers, Matt Flynn), with all of them coming in the first half as he tied the NFL record (Raiders QB Daryle Lamonica, first half, 1969) for the most in a half...Completed TD passes to five different players, a franchise record...Threw TD passes of 73, 40 and 56 yards, becoming the first Green Bay QB to throw three or more TD passes of 40-plus yards since Cecil Isbell had four vs. the Chicago Cardinals on Nov. 1, 1942... The 73-yard TD pass to Nelson early in the second quarter was his 16th career TD pass of 70-plus yards, the most in NFL history as he surpassed Manning and Favre (15 each)...With his six TD passes, he brought his season total to 10 TDs and zero INTs against the Bears, the first QB in NFL

history to throw 10 TDs and no INTs against an opponent in a single season...Racked up 315 passing yards in the first half, the second-best total of his career for either half behind only his 335-yard output vs. Washington in the first half on Sept. 15, 2013...Departed the game with just under 11 minutes remaining in the third quarter (coach's decision), finishing the evening with 315 yards and six TDs on 18-of-27 passing for a 145.8 passer rating...Despite injuring his hamstring in the Week 8 game at New Orleans, showed no effects as he utilized his scrambling ability to elude DE Willie Young on his 4-yard TD pass to Quarless in the first quarter and as he rolled to his right to make a throw on the run on his 40-vard strike to Nelson in the second guarter...Posted his 10th straight zero-INT game at Lambeau Field as he brought his streak to 286 attempts without an INT at the stadium...Completed 5 of 7 passes for 108 yards and three TDs on third down (153.3 rating), which combined with his outing at Chicago earlier in the season, gave him a perfect 158.3 rating against the Bears on third down this season (12 of 14, 187 yards, five TDs)...Was named NFC Offensive Player of the Week for his performance, the third time on the season he earned the weekly award and the 11th time he has received the honor in his career.

▶vs. Philadelphia Eagles (11/16): Completed 22 of 36 passes for 341 yards and three TDs with no INTs for a 120.3 passer rating...It marked his seventh game with three-plus TDs/zero INTs on the season, tving him for second in NFL history behind only Brady's eight games in 2007...With 36 attempts and no interceptions, brought his streak of passes at home without an interception to 322, an NFL record as he surpassed Brady's mark of 288 attempts at home from 2002-04...Also further extended his NFL record for TD passes at home without an INT to 29...Threw for 279 yards in the first half, making him the only QB in the last 25 seasons (1990-2014) to throw for 275-plus yards in the first half of three games in a season (he has done it in three straight)...Threw a 6-yard TD pass to Adams in the first quarter, a 27-yarder to Nelson in the second quarter and a 32-yarder to Lacy in the fourth quarter...Found Nelson for a 64-yard gain down the right sideline on the third play of the game to help set up a Mason Crosby FG as the Packers scored on their opening drive for the fifth straight game... Added 32 rushing yards on three carries (10.7 avg.), picking up a pair of first downs...Matched his season-long with a 16-yard scramble in the second quarter...Departed the game early in the fourth quarter (coach's decision) with the Packers leading 53-20.

▶at Minnesota Vikings (11/23): Connected on 19 of 29 passes for 209 yards and two TDs with no INTs for a 109.7 passer rating...It marked the seventh 100-plus passer-rating game in his last eight regular-season starts vs. Minnesota...Also marked his fourth consecutive zero-INT game against the Vikings...His first TD pass came with just over five minutes remaining in the first half when he rolled out to his right and lofted a pass to wide-open TE Richard Rodgers in the back-left corner of the end zone for a 1-vard TD...Connected with Lacv on a shovel pass that went for a 10-yard TD to put Green Bay up 24-14 midway through the fourth guarter. ▶vs. New England Patriots (11/30): Threw for 368 yards, a season high at home this season, and two TDs with zero INTs on 24-of-38 passing for a 112.6 passer rating...Reached the 3,000-yard passing mark for the season, the sixth time he has done so in his career (2008-12, 2014)... Posted a 100-plus passer rating for the fourth straight game and registered his fourth consecutive zero-INT game...Threw for 282 yards in the first half alone, the fourth time in the last five games that he had thrown for 275-plus yards in the first half...No other NFL quarterback has posted more than two 275-yard first halves in the last 25 seasons (1990-2014)... On third down, completed 10 of 13 passes for 184 yards and a TD for a 143.9 passer rating...Threw a 32-vard TD pass to Rodgers late in the first guarter and a 45-yarder to Nelson late in the first half...The TD gave Nelson 10 TD catches on the season as he joined Cobb as the first duo in franchise history both post 10 TD grabs in the same season...Completed passes of 25-plus yards to five different players, the first Green Bay QB to do so since Lynn Dickey on Dec. 4, 1983, vs. Chicago.

▶vs. Atlanta Falcons (12/8): In his 100th career regular-season start, he completed 24 of 36 passes for 327 yards and three TDs with

no INTs, his eighth game on the season with three-plus TD passes/zero INTs as he tied Brady's single-season NFL record...Marked his 30th career three-TD/zero-INT effort, tying Brett Favre's franchise record...Posted his fifth straight zero-INT game, bringing his streak of attempts without an INT to 175...Set NFL marks for the most TD passes (222), passing yards (27,520), zero-INT games (58), 100-plus rating games (60), passer rating (107.3) and TD/INT ratio (4.11, 222/54) by a QB in his first 100 career starts...Added 28 rushing yards on five carries (5.6 avg.), with two of the runs picking up first downs...On his 10-yard TD pass to Nelson with 24 seconds remaining in the first half, moved to his left to avoid blitzing DE Kroy Biermann before scrambling to his right as Nelson freed himself from coverage in the back of the end zone...Found Nelson for another score in the fourth quarter when he connected with him on a 60-yard throw down the middle of the field on a play-action pass, his NFL-leading fifth TD pass of 60-plus yards this season, which also matched his career high (2009, 2011).

89 Richard Rodgers, TE, Rookie, California

- Played tight end for his first two seasons at California before moving to inside receiver as a junior in 2013, where he caught a career-high 39 passes for a career-best 608 yards (15.6 avg.) and a TD.
- Led the Golden Bears with 11 receptions of 20-plus yards in 2013.
- Appeared in 35 games with 11 starts during his three seasons at Cal and finished with 59 receptions for 896 yards (15.2 avg.) and two TDs.
- **2014 Season:** Has played in all 13 games with five starts and has 13 catches for 172 yards (12.5 avg.) and two TDs.
- ▶at Seattle Seahawks (9/4): Became the first Green Bay rookie TE to start a season opener since Jackie Harris opened in a two-tight-end set in 1990...Left the game due to a neck injury sustained in the second quarter, but did return to action...Saw 20 snaps on offense.
- ▶vs. N.Y. Jets (9/14): Started, appearing on 34 plays, and helped protect QB Aaron Rodgers as he threw for 346 yards and three TDs with no INTs
- ▶at Detroit Lions (9/21): Started and appeared on 11 offensive snaps. ▶at Chicago Bears (9/28): Started and posted the first two receptions of his career, with both coming on Green Bay's opening drive...Hauled in a 9-yarder on the Packers' first offensive play and then caught a deep pass that went for 43 yards on the next snap, the longest reception by a rookie tight end in franchise history.
- ►vs. Minnesota Vikings (10/2): Appeared on 19 offensive plays but did not record any statistics.
- ▶at Miami Dolphins (10/12): Played 34 snaps on offense.
- ▶vs. Carolina Panthers (10/19): Playing against his father, Richard Sr. (special teams coordinator for the Panthers), appeared on 32 plays and caught a 1-yard pass...Also helped the offense rush for 122 yards on 30 carries (4.1 avg.)...Delivered a punishing block on S Roman Harper to help spring WR Randall Cobb for extra yardage on his season-long 47-yard reception in the second guarter.
- ▶at New Orleans Saints (10/26): Played 34 snaps and registered a career-high four catches for a career-best 58 yards (14.5 avg.)...Lined up in the slot, found an opening down the left sideline for a 22-yard gain to the New Orleans 40 in the second quarter...Added a 14-yard grab over the middle at the end of the drive on third-and-20 to help set up Mason Crosby's 27-yard field goal.
- ▶vs. Chicago Bears (11/9): Started as the Packers opened up with two tight ends (Andrew Quarless)...Played a season-high 51 snaps and caught two passes for 6 yards (3.0 avg.).
- ▶vs. Philadelphia Eagles (11/16): Played 43 snaps and caught a 19-yard pass in the first quarter to convert a third-and-10 on a drive that was later capped off with Rodgers' 6-yard TD pass to WR Davante Adams...On the play, came out of the slot on the right side with S Malcolm Jenkins covering him as Rodgers found him moving to his left for the 19-yard gain to the Philadelphia 16.
- ▶at Minnesota Vikings (11/23): Scored his first pro TD when he caught a 1-yard pass from Rodgers with just over five minutes remaining

in the first half...Even though it was just a 1-yard grab, the ball traveled much farther than that as the QB rolled out to his right before looking back to find the wide-open TE in the back-left corner of the end zone for the score.

▶vs. New England Patriots (11/30): Played 29 snaps and caught a TD pass for the second straight game, hauling in a 32-yarder from Rodgers at the end of the first quarter to put Green Bay up 13-0...Went down the seam and made an over-the-shoulder grab in the end zone with S Eugene Chung covering him...Finished with two receptions for 35 yards (17.5 avg.).

▶vs. Atlanta Falcons (12/8): Played 34 snaps, helping clear holes for a pair of 70-yard rushers in RBs James Starks (75) and Eddie Lacy (73).

37 Sam Shields, CB, 5th Year, Miami

- Had his finest statistical season in 2013, setting new career highs for starts (14), tackles (64), solo tackles (57) and passes defensed (a teamhigh 25), and tied his previous career best with four INTs.
- Entered the NFL as a non-drafted free agent and earned the nickel cornerback job in 2010 as a rookie despite playing defense for just one season in college.
- Has 19 interceptions since 2010 (including playoffs), which ranks No. 3 in the NFL among active players behind only Seahawks CB Richard Sherman (23) and teammate Tramon Williams (21).
- **2014 Season:** Has started all 11 games he has played in at RCB and has posted 37 tackles (28 solo), two interceptions and 11 passes defensed (tied for second on the team)...Part of a secondary that has helped Green Bay rank No. 9 in opponent passer rating (84.9) this season.
- ►at Seattle Seahawks (9/4): Appeared on all 70 defensive plays, recording three tackles (one solo) and a team-high two passes defensed. ►vs. N.Y. Jets (9/14): Played 70 of 71 defensive snaps and registered a solo tackle and a pass defensed...Part of a secondary that helped limit the Jets to 166 net passing yards.
- ►at Detroit Lions (9/21): Appeared on 74 of 75 defensive snaps and helped limit WR Calvin Johnson to 82 yards on six receptions, his lowest yardage total of the season...Posted a season-high six tackles (all solo).
- ▶at Chicago Bears (9/28): Recorded five tackles (three solo) and tied his career high with four passes defensed, appearing on all 78 defensive plays...Helped limit WR Brandon Marshall to two receptions for 19 yards (9.5 avg.), Marshall's lowest yardage output in seven career games against Green Bay...Picked off QB Jay Cutler's pass intended for Marshall at the Green Bay 27 late in the third quarter, cutting across the field and returning the pick 62 yards down the right sideline to the Chicago 11, a turnover that set up QB Aaron Rodgers' 3-yard TD pass to WR Randall Cobb...The 62-yard INT return was the longest of Shields' career.
- ▶vs. Minnesota Vikings (10/2): Played all 79 defensive snaps and posted a solo tackle...Helped limit the Vikings' top trio of receivers (Greg Jennings, Cordarrelle Patterson and Jarius Wright) to a combined 66 yards on seven receptions (9.4 avg.).
- ▶at Miami Dolphins (10/12): Posted two tackles (one solo) and his second interception of the season...Late in the second quarter, ran stride for stride with WR Brian Hartline and made a leaping interception of QB Ryan Tannehill's deep pass intended for Hartline at the Green Bay 32...Left the game with just under four minutes remaining in the third quarter due to a knee injury and did not return.
- ►vs. Carolina Panthers (10/19): Inactive due to the knee injury.

 ►at New Orleans Saints (10/26): Inactive (knee) for the second straight game.
- ▶vs. Chicago Bears (11/9): Returned to action after missing two games due to a knee injury, sliding back into his customary starting spot at RCB...Led the secondary with seven tackles (six solo) and added a pass defensed on 60 snaps...The pass defensed came when he nearly intercepted Cutler's pass intended for WR Alshon Jeffery near the goal line on fourth-and-goal from the 6 with just under eight minutes remaining in the first quarter
- ▶vs. Philadelphia Eagles (11/16): Started and played 72 snaps, tied

for second most on the team...Registered seven tackles (all solo), including a stop of WR Jeremy Maclin for a 1-yard loss on a fourth-quarter pass. **at Minnesota Vikings (11/23):** Started and played 67 of 68 snaps, recording two solo tackles and a pass defensed.

- ▶vs. New England Patriots (11/30): Started, but departed early in the second quarter after sustaining a concussion as he tried to make a tackle of RB Brandon Bolden on a run...Posted an assisted tackle and a pass defensed on 10 snaps.
- ▶vs. Atlanta Falcons (12/8): Returned to action, appearing on 45 snaps and recording two assisted tackles...On S Morgan Burnett's 32-yard INT return in the second quarter, came from well behind Burnett on the sideline and ran across the field to deliver a punishing block on TE Levine Toilolo near the end of the return to spring Burnett for more yardage.

71 Josh Sitton, G, 7th Year, Central Florida

- Was named second-team All-Pro by *The Associated Press* last season, the first Green Bay offensive lineman to be honored by *AP* since G Marco Rivera (second team) in 2003.
- Made the transition to left guard in 2013, starting all 16 games there after spending his first five seasons at right guard for the Packers.
- Has started 91 of a possible 93 games since 2009, the most by a Packers offensive lineman over that span.
- Was named to his first career Pro Bowl in 2012, becoming the first Green Bay guard to be selected since Rivera in 2004.
- **2014 Season:** Has started all 13 games at LG...Part of an offense that ranks No. 1 in the NFL in points per game (32.5) and No. 6 in the league in yards per game (387.5).
- ►at Seattle Seahawks (9/4): Started at LG and appeared on all 62 offensive plays.
- ▶vs. N.Y. Jets (9/14): Played all 71 snaps and protected QB Aaron Rodgers as he threw for 346 yards, the most posted by a QB against the Jets since Saints QB Drew Brees threw for 382 last season in Week 9.
- ▶at Detroit Lions (9/21): Started at LG and played all 53 offensive
- ▶at Chicago Bears (9/28): Appeared on all 52 snaps and helped protect Rodgers as he threw for 302 yards and four TDs on 22-of-28 passing for a 151.2 passer rating, the third-best single-game mark of Rodgers' career (min. 20 attempts) and the fifth-best rating in franchise history... Part of a line that allowed just one sack for 0 yards on the afternoon and helped the offense score on six of seven possessions.
- ▶vs. Minnesota Vikings (10/2): Helped the offense record 42 points and a season-high 156 rushing yards on 28 attempts (5.6 avg.), including RB Eddie Lacy's season-best 105 yards and two TDs on 13 carries (8.1 avg.)...Lacy's average of 8.1 yards per carry was a career high (min. 10 attempts) and was the best average by a Green Bay RB in a 100-yard game since Brandon Jackson rushed for 115 yards on 10 attempts (11.5 avg.) at Washington on Oct. 10, 2010...Delivered a cut block on DT Linval Joseph to help spring Lacy for a 17-yard run in the first quarter...Sealed off DT Sharrif Floyd on Lacy's season-long 28-yard run in the first quarter...Played 44 of 54 offensive snaps, departing with just over 10 minutes remaining (coach's decision) and the Packers leading 42-10.
- ▶at Miami Dolphins (10/12): Appeared on all 80 snaps and was part of a line that helped the Green Bay offense rack up a season-high 27 first downs, 369 total yards and a 37:12 time of possession, the best mark by the Packers since Week 8 last season at Minnesota (40:54).
- ▶vs. Carolina Panthers (10/19): Started and helped the offense score TDs on four of its first five possessions as Green Bay got out to a 28-0 lead...Blocked for Rodgers as he completed 19 of 22 passes for 255 yards and three TDs, a career-high completion percentage of 86.4 and a passer rating of 154.5 that was the second best of his career (min. 20 attempts)... Played 49 of 58 offensive snaps, departing after Green Bay's final drive of the third quarter (coach's decision).
- ▶at New Orleans Saints (10/26): Started and played 66 of 68 snaps, helping protect Rodgers on his way to 418 yards on 28-of-39 passing, the second-best yardage output of the QB's career and tied for the third-best

total in franchise history...Helped Lacy (123) and WR Randall Cobb (126) become the first Green Bay RB/WR duo to both post 100 yards receiving in the same game since RB Eddie Lee Ivery (128) and WR Aundra Thompson (102) did so at Tampa Bay on Oct. 12, 1980...Did not play on Green Bay's final series (two snaps) due to a toe injury.

▶vs. Chicago Bears (11/9): Was in the starting lineup despite missing practice time during the week due to the toe injury sustained at New Orleans in Week 8...Played 44 snaps, helping the offense rack up 55 points, which is tied for the third most in franchise history, and 451 total yards...Part of a line that didn't allow a sack and helped Rodgers throw for six TDs, which tied the single-game franchise record, with all of them coming in the first half as he tied Raiders QB Daryle Lamonica (1969) for the most in a first half in NFL history...Helped the offense score TDs on each of its first five possessions on the way to a 42-0 halftime lead, which tied the second-biggest halftime lead in league history...Got up the field to block LB Jonathan Bostic and help spring Lacy on a second-quarter screen pass that he took 56 yards for a touchdown.

▶vs. Philadelphia Eagles (11/16): Started and played 57 snaps, departing in the fourth quarter (coach's decision) with the Packers holding a 53-20 lead...Helped the offense register 475 total yards, its second-highest output of the season, and 53 points as the Packers posted back-to-back 50-point games for the first time in franchise history...Protected Rodgers as he was sacked just once and as he threw for 341 yards and three TDs with no INTs, his seventh game on the season with three-plus TDs/zero INTs (tied for second in NFL history behind only Tom Brady's eight in 2007).

▶at Minnesota Vikings (11/23): Started and played all 65 snaps as part of a line that allowed just one sack, bringing Green Bay's total to two sacks given up in the last three games...Helped clear the way for Lacy's season-high 125 rushing yards on 25 carries (5.0 avg.), with 55 of those coming in the fourth quarter, a career high for Lacy...With the Packers leading 24-21, cleared holes for Lacy to rush for 27 yards on five carries as Green Bay ran out the final 3:23 on the clock to clinch the win.

▶vs. New England Patriots (11/30): Started and played all 73 snaps as the offense racked up 478 total yards, the most given up by New England on the season...Protected Rodgers as he threw for 368 yards (a season high at home) and two TDs on 24-of-38 passing, highlighted by 282 yards passing in the first half alone, Rodgers' fourth 275-yard first half in the last five games...Also helped clear the way for Lacy's 98 rushing yards on 21 carries (4.7 avg.), including four runs of 10-plus yards... Delivered a block on DT Chris Jones to help create a gaping hole for Lacy on his game-long 24-yard run on Green Bay's opening drive.

▶vs. Atlanta Falcons (12/8): Started and appeared on all 68 snaps, helping the offense rack up season highs for total yards (502) and first downs (28)...Helped clear the way for a season-best 179 rushing yards on 30 attempts (6.0 avg), highlighted by a pair of 70-yard rushers in RBs James Starks (75 yards on 10 carries) and Lacy (73 yards on 13 carries)... Protected Rodgers as the line allowed just one sack and helped the QB throw for 327 yards and three TDs with no INTs on 24-of-36 passing (123.3 rating).

44 James Starks, RB, 5th Year, Buffalo

- Rushed for 493 yards and a career-high three TDs on 89 carries in 2013, an average of 5.54 yards per carry that ranked No. 1 in the NFL among players with 80-plus attempts.
- Was tied for No. 2 in the NFL last season with three TD runs of 20-plus yards, trailing only Eagles RB LeSean McCoy (four).
- Rushed for a team-high 1,326 yards over the past three seasons (2011-13), highlighted by his club-high 578 rushing yards in 2011.
- Posted a league-leading 315 rushing yards in the 2010 postseason, third most ever by a rookie RB in the postseason behind only Washington's Timmy Smith (342 in 1987) and Baltimore's Jamal Lewis (338 in 2000).

2014 Season: Has played in all 13 games and has 285 rushing yards and two TDs on 69 attempts (4.1 avg.) and 13 catches for 108 yards (8.3 avg.)...Has led the team in rushing in three games this season.

►at Seattle Seahawks (9/4): Led the team with 37 yards on just seven carries (5.3 avg), adding two receptions for 11 yards (5.5 avg.).

►vs. N.Y. Jets (9/14): Saw limited action on offense, but did not record any statistics.

►at Detroit Lions (9/21): Led the team with 38 rushing yards on eight attempts (4.8 avg.), including a 15-yard run off right tackle in the second quarter.

▶at Chicago Bears (9/28): Saw limited action on offense and special teams

▶vs. Minnesota Vikings (10/2): Posted season highs for rushing attempts (12) and rushing yards (46), and added two receptions for 2 yards (1.0 avg.).

▶at Miami Dolphins (10/12): Rushed for 31 yards on eight carries (3.9 avg.) and added two receptions for 11 yards (5.5 avg.)...Posted two key plays on Green Bay's game-winning 60-yard TD drive, picking up 12 yards on a carry on the first play of the series and then later catching a pass over the middle at the 28 and fighting his way to the Miami 20 for a 10-vard gain to convert a third-and-10.

▶vs. Carolina Panthers (10/19): Rushed for 36 yards on seven carries (5.1 avg.), highlighted by his first TD of the season, a 13-yard TD run late in the first quarter...Took the handoff from Rodgers, bounced it out to the left and then ran through tackle attempts by S Thomas DeCoud and CB Melvin White to get into the end zone...Also had a 7-yard reception... Departed the game midway through the third quarter with an ankle injury and did not return.

▶at New Orleans Saints (10/26): Played 14 snaps and rushed for 5 yards on two carries (2.5 avg.).

►vs. Chicago Bears (11/9): Saw action on 10 plays, carrying five times for 10 yards (2.0 avg.) on the evening.

▶vs. Philadelphia Eagles (11/16): Rushed for 9 yards on eight carries (1.1 avg.) and caught two passes for 17 yards (8.5 avg.), including a season-long 14-varder from QB Matt Flynn in the fourth guarter.

▶at Minnesota Vikings (11/23): Saw limited action, playing four snaps on offense...Had one carry that he fumbled (loss of 4 yards), one that was recovered by WR Jordy Nelson at the Green Bay 42.

▶vs. New England Patriots (11/30): Rushed one time for 2 yards and caught two passes for 34 yards (17.0), highlighted by a career-long 28-yard grab late in the first half that helped set up QB Aaron Rodgers' 45-yard TD pass to Nelson that put Green Bay up 23-14 at the half...Lined up in the backfield, he made an out-and-up move on DE Rob Ninkovich in the flat as Rodgers scrambled to his right and found him down the right sideline for a big gain out to the Green Bay 47.

▶vs. Atlanta Falcons (12/8): Led the team with a season-high 75 rushing yards and a TD on 10 carries (7.5 avg.)...His average of 7.5 yards per carry was the second best in his career in games with 10 or more attempts...Matched his career-long run with a 41-yarder on Green Bay's final drive that clinched the win...With Green Bay leading 43-37, took the handoff from Rodgers off the left side before finding a hole as he took it down the sideline to the Atlanta 6.

65 Lane Taylor, G, 2nd Year, Oklahoma State

- One of three non-drafted rookie free agents to make Green Bay's opening-day roster in 2013, he went on to appear in 10 games last season.
- Played primarily on special teams but also saw limited action at right guard in his first season.

2014 Season: Has played in all 13 games, seeing action on offense and special teams.

▶at Seattle Seahawks (9/4): Saw limited action on special teams.

▶vs. N.Y. Jets (9/14): Appeared on 10 plays on special teams.

▶at Detroit Lions (9/21): Played six snaps on special teams.

▶at Chicago Bears (9/28): Appeared on 13 plays on special teams.

▶vs. Minnesota Vikings (10/2): Saw the most significant action of his career on offense, appearing on 10 snaps at LG for Josh Sitton (coach's decision) in the fourth quarter...Entered the game with just over 10 minutes remaining.

► at Miami Dolphins (10/12): Appeared on 10 snaps on special teams. ► vs. Carolina Panthers (10/19): Played nine snaps at LG for Sitton (coach's decision) in the fourth quarter after the veteran departed following Green Bay's final drive of the third quarter.

▶at New Orleans Saints (10/26): Saw the most extensive action of his career, taking over at right guard for an injured T.J. Lang (ankle) following the first series of the game...Played 63 of 68 offensive snaps, helping protect QB Aaron Rodgers on his way to 418 yards on 28-of-39 passing, the second-best yardage output of the QB's career and tied for the third-best total in franchise history...Helped RB Eddie Lacy (123) and WR Randall Cobb (126) become the first Green Bay RB/WR duo to both post 100 yards receiving in the same game since RB Eddie Lee Ivery (128) and WR Aundra Thompson (102) did so at Tampa Bay on Oct. 12, 1980.

►vs. Chicago Bears (11/9): Saw time on offense and special teams, playing 23 snaps at RG in the second half in place of Lang (coach's decision)...Helped the Packers rush for 66 yards on 12 carries (5.5 avg.) in the fourth quarter.

►vs. Philadelphia Eagles (11/16): Came in for RG T.J. Lang midway through the fourth quarter and played 12 snaps...Also appeared on 10 plays on special teams.

►at Minnesota Vikings (11/23): Entered the game for Lang (ankle) for the final six snaps of Green Bay's second drive of the day...Also played four snaps on special teams.

▶vs. New England Patriots (11/30): Played seven snaps on special teams

►vs. Atlanta Falcons (12/8): Came in as an extra tackle on RB Eddie Lacy's 1-yard TD run in the second quarter, lining up on the far right side of the line...Also played nine snaps on special teams.

16 Scott Tolzien, QB, 4th Year, Wisconsin

- Was on Green Bay's practice squad for the first eight games in 2013 before being signed to the active roster, appearing in three games with two starts on the season.
- Threw for 339 yards in his first career start (at N.Y. Giants, Week 11), the most by a Green Bay QB in his first start with the team in franchise history. Posted 619 passing yards in his first two NFL games, the most in franchise history and the fourth most in NFL history.
- Was on San Francisco's 53-man roster for the 2011-12 seasons, but did not appear in a game for the 49ers.

2014 Season: Inactive as the third QB for all 12 games.

►at Seattle Seahawks (9/4) – vs. Atlanta Falcons (12/8): Inactive (healthy scratch).

73 JC Tretter, C/G, 2nd Year, Cornell

- Spent the majority of his rookie campaign on reserve/physically unable to perform after sustaining a significant ankle injury during the first practice of Organized Team Activities in the spring.
- Returned to practice on Nov. 19 and was activated to the 53-man roster on Dec. 10. Was a gameday inactive for the final three regular-season games and the Packers' playoff contest.

2014 Season: Was activated to the 53-man roster from injured reserve/designated for return on Nov. 3...Has played in five games.

▶at Seattle Seahawks (9/4): Was placed on injured reserve/designated for return the day before the game.

▶vs. Chicago Bears (11/9): Made his NFL debut, playing 23 snaps on offense and nine on special teams...Entered the game at LG in the third quarter in place of Josh Sitton (coach's decision) and then kicked out to LT in the fourth quarter for David Bakhtiari (coach's decision) with Garth Gerhart at LG...Helped the Packers rush for 66 yards on 12 carries (5.5 avg.) in the fourth quarter.

►vs. Philadelphia Eagles (11/16): Came in for LT David Bakhtiari midway through the fourth quarter and played 12 snaps...Also appeared on 10 plays on special teams.

▶at Minnesota Vikings (11/23): Appeared on four plays on special teams.

▶vs. New England Patriots (11/30): Played seven snaps on special teams

►vs. Atlanta Falcons (12/8): Came in as an extra tackle on RB Eddie Lacy's 1-yard TD run in the second quarter, blocking DE Malliciah Goodman to help create a lane for Lacy...Also played eight snaps on special teams.

38 Tramon Williams, CB, 8th Year, Louisiana Tech

- Has 21 interceptions since 2010 (including playoffs), which ranks No. 2 in the NFL over that span among active players (Seahawks CB Richard Sherman, 23).
- Has started 59 consecutive regular-season games for the Packers, the longest active streak with Green Bay among players on the defensive side of the ball.
- Ranked No. 1 in the NFL with a combined nine interceptions in 2010 (six in regular season, three in postseason).
- Posted 63 tackles, six interceptions and 23 passes defensed on his way to being selected to his first Pro Bowl in 2010 as an injury replacement.
- **2014 Season:** Has started all 13 games at LCB and has registered 71 tackles (55 solo), two interceptions and a team-high 13 passes defensed... Part of a secondary that has helped Green Bay rank No. 9 in the NFL in opponent passer rating (84.9) this season.

▶at Seattle Seahawks (9/4): Played all 70 defensive snaps and registered three tackles (all solo) and a pass defensed.

▶vs. N.Y. Jets (9/14): Appeared on 70 of 71 defensive plays and recorded six tackles (four solo), two QB hits, an interception and two passes defensed...His interception proved to be a momentum-turning play, one that came with the Jets driving late in the first half with a 21-9 lead... Jumped in front of TE Zach Sudfeld to pick off QB Geno Smith's pass at the Green Bay 3...The turnover would turn into seven points as the Packers drove 97 yards in 10 plays to cut the Jets' halftime lead to 21-16.

▶at Detroit Lions (9/21): Played all 75 defensive snaps and and helped limit WR Calvin Johnson to 82 yards on six receptions, his lowest yardage total of the season...Led the secondary with eight tackles (seven solo) and added a pass defensed.

▶at Chicago Bears (9/28): Appeared on all 78 defensive snaps and registered eight tackles (four solo) and two passes defensed...Helped limit WR Brandon Marshall to two receptions for 19 yards (9.5 avg.), Marshall's lowest yardage output in seven career games against Green Bay...Jumped a route to deflect QB Jay Cutler's pass intended for WR Josh Morgan near the Green Bay 20 in the third quarter, a deflection that went into the hands of LB Clay Matthews at the 25 and was returned 40 yards to the Chicago 35.

►vs. Minnesota Vikings (10/2): Played all 79 defensive snaps and posted a season-high nine tackles (eight solo) and two passes defensed... Helped limit the Vikings' top trio of receivers (Greg Jennings, Cordarrelle Patterson and Jarius Wright) to a combined 66 yards on seven receptions (9.4 avg.).

▶at Miami Dolphins (10/12): Appeared on 35 snaps, recording four tackles (three solo), before departing the game with just over three minutes remaining in the third quarter (ankle) and did not return.

►vs. Carolina Panthers (10/19): Despite not practicing two days and being limited in the other practice due to an ankle injury, started his 53rd consecutive regular-season game...Recorded two tackles (one solo) and a pass defensed.

▶at New Orleans Saints (10/26): Started and played 67 of 68 snaps, recording six tackles (four solo) and a fumble recovery...Recovered a FB Erik Lorig fumble at the Green Bay 16 on a third-and-2, one that was forced by DT Letroy Guion, with just over a minute remaining in the contest.

▶vs. Chicago Bears (11/9): Appeared on 52 plays and registered two solo tackles.

▶vs. Philadelphia Eagles (11/16): Played 60 snaps, recording six tackles (four solo) and an interception...Matched up against WR Jeremy Maclin in the fourth quarter, got in front of him as Maclin slipped to pick off QB Mark Sanchez's pass near the sideline.

- ►at Minnesota Vikings (11/23): Appeared on 64 plays, tying for the team lead with two passes defensed while adding three solo tackles.
- ▶vs. New England Patriots (11/30): Played all 56 snaps and matched his season high with a team-best nine tackles (eight solo)...Brought down WR Julian Edelman on a short pass over the middle late in the first quarter after he picked up 4 yards on third-and-5 to force a three-and-out.
- ▶vs. Atlanta Falcons (12/8): Played all 67 snaps, registering five tackles (four solo) and a pass defensed...Made a leaping breakup of a QB Matt Ryan pass early in the second quarter, nearly picking off the pass intended for WR Roddy White down the right sideline.

National Football League Game Summary

NFL Copyright © 2014 by The National Football League. All rights reserved. This summary and play-by-play is for the express purpose of assisting media in their coverage of the game; any other use of this material is prohibited without the written permission of the National Football League.

Updated: 12/8/2014

Date: Monday, 12/8/2014 Atlanta Falcons at Green Bay Packers Start Time: 7:30 PM CST

at Lambeau Field, Green Bay, WI

Game Weather: Flurries

Played Outdoor on Turf: DD GrassMaster

Temp: 33° F (0.6° C) Humidity: 96%, Wind: 0 mph

- Officials -

Referee: Morelli, Peter (135) Umpire: Jenkins, Darrell (76) Head Linesman: McKenzie, Dana (8) Line Judge: Johnson, Carl (101) Side Judge: Vernatchi, Rob (75) Field Judge: Horton, Buddy (82)

Back Judge: Shaw, Dale (104) Replay Official: Moore, Tommy ()

- Lineups

		Atlanta Falcons			Green Bay Packers						
	Offense		Def	fense			Offense			Defense	
WR	84 R.White	DE	71 K.Bi	iermann	WR	87	J.Nelson	NT	98	L.Guion	
WR	83 H.Douglas	DT	99 T.Ja	ackson	LT	69	D.Bakhtiari	RDE	76	M.Daniels	
LT	70 J.Matthews	DT	95 J.Ba	abineaux	LG	71	J.Sitton	LOLB	56	J.Peppers	
LG	63 J.Blalock	DE	93 M.G	Goodman	С	63	C.Linsley	BLB	58	S.Barrington	
С	62 J.Stone	LB	55 P.W	/orrilow	RG	70	T.Lang	MLB	52	C.Matthews	
RG	75 J.Asamoah	LB	59 J.Ba	artu	RT	75	B.Bulaga	ROLB	53	N.Perry	
RT	73 R.Schraeder	СВ	27 R.M	1cClain	TE	17	D.Adams	LCB	38	T.Williams	
TE	80 L.Toilolo	CB	26 J.W	/ilson	WR	18	R.Cobb	RCB	37	S.Shields	
WR	11 J.Jones	S	25 W.M	Moore	QB	12	A.Rodgers	3CB	33	M.Hyde	
QB	2 M.Ryan	S	20 D.Ld	owery	RB	27	E.Lacy	SS	42	M.Burnett	
RB	39 S.Jackson	СВ	21 D.Ti	rufant	FB	30	J.Kuhn	FS	21	H.Clinton-Dix	

Substitutions — Substitutions

K 3 M.Bryant, P 5 M.Bosher, WR 14 E.Weems, WR 17 D.Hester, WR 19 D.Davis, RB 24 D.Freeman, CB 28 J.Arenas, RB 32 J.Rodgers, S 36 K.Ishmael, S 41 D.Southward, FB 42 P.DiMarco, LS 47 J.Harris, DE 50 O.Umenyiora, LB 52 N.Stupar, LB 53 P.Shembo, OL 68 G.Carimi, G 69 H.Gunn, DE 77 R.Hageman, TE 86 B.Pascoe, DT 91 C.Peters, DE 94 J.Massaquoi, DT 96 P.Soliai, DE 98 C.Matthews

K 2 M.Crosby, P 8 T.Masthay, WR 11 J.Boykin, CB 24 J.Bush, RB 26 D.Harris, S 28 S.Richardson, CB 29 C.Hayward, CB 31 D.House, CB 39 D.Goodson, RB 44 J.Starks, LB 50 A.Hawk, LB 59 B.Jones, LS 61 B.Goode, DT 64 M.Pennel, G 65 L.Taylor, C/G 73 J.Tretter, TE 81 A.Quarless, TE 86 B.Bostick, TE 89 R.Rodgers, LB 91 J.Elliott, DT 93 J.Boyd, DE 95 D.Jones, LB/DE 96 M.Neal

_____ Did Not Play _____ Did Not Play ____

QB 13 T.Yates QB 10 M.Flynn

Not Active Not Active

QB 12 S.Renfree, CB 23 R.Alford, S 30 C.Godfrey, LB 54 T.Starr, T 64 J.Scott, DE 90 S.Maponga, LB 97 J.Anderson

QB 16 S.Tolzien, LB 54 C.Bradford, LB 57 J.Lattimore, C 72 G.Gerhart, TE 80 J.Perillo, WR 83 J.Janis, DT 99 B.Gaston

_ Field Goals (made () & missed) _

M.Bryant	53B (50)	M.Crosby			(38) (33) (53)	
		1	2	3	4	ОТ	Total
VISITOR:	Atlanta Falcons	7	0	10	20	0	37
HOME:	Green Bay Packers	7	24	3	9	0	43

Scoring Plays -

Team	Qtr	Time	Play Description (Extra Point) (Drive Info)	Visitor	Home
Packers	1	11:13	J.Starks 3 yd. run (M.Crosby kick) (7-81, 3:47)	0	7
Falcons	1	7:00	S.Jackson 4 yd. run (M.Bryant kick) (9-72, 4:13)	7	7
Packers	2	14:55	E.Lacy 1 yd. run (M.Crosby kick) (13-80, 7:05)	7	14
Packers	2	7:17	M.Crosby 38 yd. Field Goal (12-63, 5:56)	7	17
Packers	2	4:20	E.Lacy 1 yd. pass from A.Rodgers (M.Crosby kick) (4-15, 2:07)	7	24
Packers	2	0:24	J.Nelson 10 yd. pass from A.Rodgers (M.Crosby kick) (8-53, 2:11)	7	31
Falcons	3	12:35	E.Weems 5 yd. pass from M.Ryan (M.Bryant kick) (5-82, 2:25)	14	31
Falcons	3	8:20	M.Bryant 50 yd. Field Goal (6-22, 2:31)	17	31
Packers	3	3:57	M.Crosby 33 yd. Field Goal (8-62, 4:23)	17	34

National Football League Game Summary

NFL Copyright © 2014 by The National Football League. All rights reserved. This summary and play-by-play is for the express purpose of assisting media in their coverage of the game; any other use of this material is prohibited without the written permission of the National Football League.

Updated: 12/8/2014

Falcons	4	12:33	J.Jones 22 yd. pass from M.Ryan (M.Bryant kick) (11-73, 6:24)	24	34
Packers	4	10:38	J.Nelson 60 yd. pass from A.Rodgers (kick blocked) (4-74, 1:55)	24	40
Falcons	4	6:15	R.White 1 yd. pass from M.Ryan (run failed) (12-71, 4:23)	30	40
Packers	4	4:33	M.Crosby 53 yd. Field Goal (4-6, 1:42)	30	43
Falcons	4	2:11	H.Douglas 2 yd. pass from M.Ryan (M.Bryant kick) (9-66, 2:22)	37	43
Paid Attenda	nce: 77.51	2		Ti	me: 3:16

Final Individual Statistics

	ns		Green Bay Packers														
RUSHING			ATT	YDS	AVG	LG	TD	RUSH	ING				ATT	YDS	AVG	LG	TD
S.Jackson			16	50	3.1	10	1	J.Starl	KS				10	75	7.5	41	1
M.Ryan			2	23	11.5	15	0	E.Lacy	,				13	73	5.6	22	1
J.Rodgers			3	20	6.7	14	0	A.Rod	gers				5	28	5.6	12	0
D.Hester			1	0	0.0	0	0	J.Kuhr	ı				1	4	4.0	4	0
D.Freeman			2	-2	-1.0	0	0	R.Cob	b				1	-1	-1.0	-1	0
Total			24	91	3.8	15	1	Total					30	179	6.0	41	2
PASSING	ATT	СМР	YDS	SK/YD	TD L	.G IN	RT	PASS	ING		ATT	СМР	YDS	SK/YD	TD L	G IN	RT
M.Ryan	39	24	375	1/1	4	79 1	116.9	A.Rod	gers		36	24	327	1/4	3 6	0 0	123.3
Total	39	24	375	1/1	4	79 1	116.9	Total			36	24	327	1/4	3 6	0 0	123.3
PASS RECEIVING		TAR	REC	YDS	AVG	LG	TD	PASS	RECE	IVING		TAR	REC	YDS	AVG	LG	TD
J.Jones		17	11	259	23.5	79	1	J.Nels	on			10	8	146	18.3	60	2
R.White		5	3	42	14.0	29	1	E.Lacy	,			9	5	33	6.6	13	1
S.Jackson		2	2	26	13.0	17	0	R.Cob	b			5	4	58	14.5	23	0
H.Douglas		3	2	11	5.5	9	1	A.Qua	rless			4	3	52	17.3	30	0
D.Freeman		2	2	10	5.0	6	0	J.Starl				2	2	26	13.0	14	0
J.Rodgers		3	1	14	14.0	14	0	D.Ada	ms			4	1	6	6.0	6	0
P.DiMarco		1	1	9	9.0	9	0	J.Kuhr	1			1	1	6	6.0	6	0
E.Weems		1	1	5	5.0	5	1	R.Rod	gers			1	0	0	0.0	0	0
L.Toilolo		3	1	-1	-1.0	-1	0										
D.Hester		2	0	0	0.0	0	0										
Total		39	24	375	15.6	79	4	Total				36	24	327	13.6	60	3
INTERCEPTIONS			NO	YDS	AVG	LG	TD	INTE	RCEP1	TIONS			NO	YDS	AVG	LG	TD
								M.Bur	nett				1	32	32.0	32	0
Total			0	0	0	0	0	Total					1	32	32.0	32	0
PUNTING	NO	YDS	AVG	NET	ТВ	IN20	LG	PUNT	ING		NO	YDS	AVG	NET	ТВ	IN20	LG
M.Bosher	2	97	48.5	38.5	0	1	50	T.Mas	thay		1	31	31.0	31.0	0	0	31
Total	2	97	48.5	38.5	0	1	50	Total			1	31	31.0	31.0	0	0	31
PUNT RETURNS		NO	YDS	AVG	FC	LG	TD	PUNT	RETU	JRNS		NO	YDS	AVG	FC	LG	TD
[DOWNED]		1	0	0.0	0	0	0	M.Hyd	le			2	20	10.0	0	16	0
Total		0	0	0.0	0	0	0	Total				2	20	10.0	0	16	0
KICKOFF RETURNS		NO	YDS	AVG	FC	LG	TD	KICK	OFF R	ETURNS		NO	YDS	AVG	FC	LG	TD
D.Hester		6	158	26.3	0	38		D.Har				4	85	21.3	0	24	0
E.Weems		2	34	17.0	0	17	0	J.Boyk				1	3	3.0	0	3	0
[TOUCHBACK]		1	0	0.0	0	0	0	J.Nels				1	0	0.0	0	0	0
Total		8	192	24.0	0	38	0	[TOUC	CHBAC	KJ		1 6	0 88	0.0 14.7	0 0	0 24	0 0
		Ü	132	2 110	ŭ	50	Ü	· otai				Ū	00	2,	Ü		· ·
Atlanta Falco FUMBLES	ns			FUM	LOS	г о	WN-REC	YDS	TD	FORCED	OPP	-REC	YDS	TD	OUT-I	BDS	
D.Lowery				C) ()	0	0	0	1		0	0	0		0	
Total				C)	0		0	1		0	0	0		0	
Green Bay Pa	ckers																
FUMBLES				FUM	LOS	Γ Ο	WN-REC	YDS	TD	FORCED	OPP	-REC	YDS	TD	OUT-I	BDS	
A.Rodgers				1)	1	0	0	0		0	0	0		0	
Total				1	. (0	1	0	0	0		0	0	0		0	

Final Team Statistics

	Visitor Falcons	Home Packers
TOTAL FIRST DOWNS	26	28
By Rushing	8	10
By Passing	17	17
By Penalty	1	1
THIRD DOWN EFFICIENCY	5-11-45%	7-12-58%
FOURTH DOWN EFFICIENCY	3-3-100%	0-1-0%
TOTAL NET YARDS	465	502
Total Offensive Plays (inc. times thrown passing)	64	67
Average gain per offensive play	7.3	7.5
NET YARDS RUSHING	91	179
Total Rushing Plays	24	30
Average gain per rushing play	3.8	6.0
Tackles for a loss-number and yards	3-5	4-5
NET YARDS PASSING	374	323
Times thrown - yards lost attempting to pass	1-1	1-4
Gross yards passing	375	327
PASS ATTEMPTS-COMPLETIONS-HAD INTERCEPTED	39-24-1	36-24-0
Avg gain per pass play (inc.# thrown passing)	9.4	8.7
KICKOFFS Number-In End Zone-Touchbacks	7-3-1	9-6-1
PUNTS Number and Average	2-48.5	1-31.0
Had Blocked	0	0
FGs - PATs Had Blocked	1-0	0-1
Net Punting Average	38.5	31.0
TOTAL RETURN YARDAGE (Not Including Kickoffs)	0	52
No. and Yards Punt Returns	0-0	2-20
No. and Yards Kickoff Returns	8-192	6-88
No. and Yards Interception Returns	0-0	1-32
PENALTIES Number and Yards	3-11	5-40
FUMBLES Number and Lost	0-0	1-0
TOUCHDOWNS	5	5
Rushing	1	2
Passing	4	3
EXTRA POINTS Made-Attempts	4-5	4-5
Kicking Made-Attempts	4-4	4-5
Rushing Made-Attempts	0-1	0-0
FIELD GOALS Made-Attempts	1-2	3-3
RED ZONE EFFICIENCY	5-5-100%	4-6-67%
GOAL TO GO EFFICIENCY	4-4-100%	4-5-80%
SAFETIES	0	0
FINAL SCORE	37	43
TIME OF POSSESSION	26:59	33:01

Ball Possession And Drive Chart

	ıta		

#	Time Recd	Time Lost		How Ball Obtained	Drive Began	# Play	Yds Gain	Yds Pen	Net Yds	1st Down	Last Scrm	How Given Up
1	11:13	7:00		Kickoff	ATL 28	9	77	-5	72	5	* GB 4	Touchdown
2	14:55	13:13		Kickoff	ATL 29	3	4	5	9	0	ATL 38	Punt
3	7:17	6:27	0:50	Kickoff	ATL 20	2	25	0	25	1	ATL 45	Interception
4	4:20	2:35	1:45	Kickoff	ATL 12	5	10	0	10	1	ATL 22	Punt
5	0:24	0:00	0:24	Kickoff	ATL 20	4	45	0	45	2	GB 35	Missed FG
6	15:00	12:35	2:25	Kickoff	ATL 18	5	82	0	82	2	* GB 5	Touchdown
7	10:51	8:20	2:31	Punt	ATL 46	6	7	15	22	1	GB 32	Field Goal
8	3:57	12:33	6:24	Kickoff	ATL 27	11	78	-5	73	5	* GB 22	Touchdown
9	10:38	6:15	4:23	Kickoff	ATL 29	12	71	0	71	5	* GB 1	Touchdown
10	4:33	2:11	2:22	Kickoff	ATL 34	9	66	0	66	4	* GB 2	Touchdown

(263) Average ATL 26

Green	Bay	Packers
-------	-----	----------------

#	Time Recd	Time Lost		How Ball Obtained	Drive Began	# Play	Yds Gain	Yds Pen	Net Yds	1st Down	Last Scrm	How Given Up
1	15:00	11:13	3:47	Kickoff	GB 19	7	81	0	81	5	* ATL 3	Touchdown
2	7:00	14:55	7:05	Kickoff	GB 20	13	84	-4	80	7	* ATL 1	Touchdown
3	13:13	7:17	5:56	Punt	GB 16	12	63	0	63	4	ATL 21	Field Goal
4	6:27	4:20	2:07	Interception	ATL 15	4	15	0	15	2	* ATL 1	Touchdown
5	2:35	0:24	2:11	Punt	GB 47	8	53	0	53	4	* ATL 10	Touchdown
6	12:35	10:51	1:44	Kickoff	GB 20	3	13	-10	3	0	GB 23	Punt
7	8:20	3:57	4:23	Kickoff	GB 23	8	62	0	62	2	* ATL 15	Field Goal
8	12:33	10:38	1:55	Kickoff	GB 26	4	74	0	74	2	GB 40	Touchdown
9	6:15	4:33	1:42	Kickoff	ATL 41	4	6	0	6	0	ATL 35	Field Goal
10	2:11	0:00	2:11	Kickoff	GB 39	7	51	-5	46	2	* ATL 11	Downs

(354) Average GB 35

^{*} inside opponent's 20

Time of	Possession by Quarter	1st	2nd	3rd	4th	ОТ	Total
Visitor	Atlanta Falcons	4:13	4:41	8:53	9:12		26:59
Home	Green Bay Packers	10:47	10:19	6:07	5:48		33:01

Kickoff Drive No.-Start Average Falcons: 9 - ATL 24 Packers: 6 - GB 24

Final Defensive Statistics

Atlanta Falcons			Re	egular	Defens	ive Pl	lays	5				Special Teams							Misc		
	TKL	AST	СОМВ	SK	/ YDS	TFL	Q	IN	PD	FF	FR	TKL	AST	FF	FR	BL	TKL	AST	FF	FR	
D.Lowery	11	2	13	0	0	0	(0 0	0	1	0	0	0	0	0	0	0	0	0	0	
K.Ishmael	5	2	7	0	0	1	(0	1	0	0	0	0	0	0	0	0	0	0	0	
R.McClain	5	1	6	0	0	0	(0 0	0	0	0	1	0	0	0	0	0	0	0	0	
D.Trufant	5	0	5	0	0	1	(0 0	1	0	0	0	0	0	0	0	0	0	0	0	
P.Worrilow	3	2	5	0	0	1	1	L 0	1	0	0	0	0	0	0	0	0	0	0	0	
P.Shembo	2	3	5	0	0	0	(0	0	0	0	2	0	0	0	0	0	0	0	0	
J.Babineaux	2	3	5	0	0	0	(0	0	0	0	0	0	0	0	0	0	0	0	0	
K.Biermann	2	2	4	1	4	1	1	L 0	0	0	0	0	0	0	0	0	0	0	0	0	
J.Bartu	2	2	4	0	0	0	(0 0	0	0	0	0	0	0	0	0	0	0	0	0	
W.Moore	1	2	3	0	0	0	(0	0	0	0	0	0	0	0	0	0	0	0	0	
J.Wilson	2	0	2	0	0	0	(0	0	0	0	0	0	0	0	0	0	0	0	0	
J.Massaquoi	1	0	1	0	0	0	(0	0	0	0	0	0	0	0	0	0	0	0	0	
C.Matthews	1	0	1	0	0	0	(0	0	0	0	0	0	0	0	0	0	0	0	0	
P.Soliai	1	0	1	0	0	1	(0	0	0	0	0	0	0	0	0	0	0	0	0	
C.Peters	0	1	1	0	0	0	(0	0	0	0	0	0	0	0	0	0	0	0	0	
M.Goodman	0	1	1	0	0	0	(0	0	0	0	0	0	0	0	0	0	0	0	0	
O.Umenyiora	0	0	0	0	0	0	1	L 0	0	0	0	0	0	0	0	0	0	0	0	0	
D.Freeman	0	0	0	0	0	0	(0	0	0	0	1	0	0	0	0	0	0	0	0	
J.Harris	0	0	0	0	0	0	(0	0	0	0	1	0	0	0	0	0	0	0	0	
J.Arenas	0	0	0	0	0	0	(0	0	0	0	1	0	0	0	0	0	0	0	0	
M.Bosher	0	0	0	0	0	0	(0 0	0	0	0	1	0	0	0	0	0	0	0	0	
N.Stupar	0	0	0	0	0	0	(0	0	0	0	0	1	0	0	0	0	0	0	0	
D.Southward	0	0	0	0	0	0	(0 0	0	0	0	0	1	0	0	0	0	0	0	0	
R.Hageman	0	0	0	0	0	0	(0	0	0	0	0	0	0	0	1	0	0	0	0	
J.Rodgers	0	0	0	0	0	0	(0	0	0	0	0	0	0	0	0	1	0	0	0	
Total	43	21	64	1	4	5	3	3 0	3	1	0	7	2	0	0	1	1	0	0	0	

TKL = Tackle AST = Assist COMB = Combined QH=QB Hit IN = Interception PD = Pass Defense FF = Forced Fumble FR = Fumble Recovery

Final Defensive Statistics

Green Bay Packers			R	egular	Defens	ive Pla	ays				Special Teams						Misc			
	TKL	AST	СОМВ	SK	/ YDS	TFL	QН	IN	PD	FF	FR	TKL	AST	FF	FR	BL	TKL	AST	FF	FR
M.Burnett	6	2	8	0	0	1	0	1	1	0	0	0	0	0	0	0	0	0	0	0
H.Clinton-Dix	5	2	7	0	0	0	0	0	0	0	0	0	0	0	0	0	0	0	0	0
S.Barrington	5	2	7	0	0	1	0	0	0	0	0	0	0	0	0	0	0	0	0	0
T.Williams	4	1	5	0	0	0	0	0	1	0	0	0	0	0	0	0	0	0	0	0
C.Matthews	1	4	5	1	1	1	2	0	0	0	0	0	0	0	0	0	0	0	0	0
M.Hyde	3	1	4	0	0	1	0	0	1	0	0	0	0	0	0	0	0	0	0	0
C.Hayward	2	2	4	0	0	0	0	0	0	0	0	2	0	0	0	0	0	0	0	0
J.Peppers	3	0	3	0	0	0	1	0	0	0	0	0	0	0	0	0	0	0	0	0
D.Jones	2	1	3	0	0	0	0	0	1	0	0	0	0	0	0	0	0	0	0	0
M.Neal	2	0	2	0	0	1	1	0	0	0	0	0	0	0	0	0	0	0	0	0
D.House	2	0	2	0	0	0	0	0	2	0	0	0	0	0	0	0	0	0	0	0
A.Hawk	1	1	2	0	0	0	0	0	0	0	0	0	0	0	0	0	0	0	0	0
S.Shields	0	2	2	0	0	0	0	0	0	0	0	0	0	0	0	0	0	0	0	0
B.Jones	1	0	1	0	0	0	0	0	0	0	0	1	0	0	0	1	0	0	0	0
L.Guion	0	1	1	0	0	0	0	0	1	0	0	0	0	0	0	0	0	0	0	0
M.Daniels	0	1	1	0	0	0	0	0	0	0	0	0	0	0	0	0	0	0	0	0
S.Richardson	0	0	0	0	0	0	0	0	0	0	0	2	0	0	0	0	0	0	0	0
D.Goodson	0	0	0	0	0	0	0	0	0	0	0	1	0	0	0	0	0	0	0	0
B.Bostick	0	0	0	0	0	0	0	0	0	0	0	1	0	0	0	0	0	0	0	0
M.Crosby	0	0	0	0	0	0	0	0	0	0	0	1	0	0	0	0	0	0	0	0
A.Rodgers	0	0	0	0	0	0	0	0	0	0	0	0	0	0	0	0	0	0	0	1
Total	37	20	57	1	1	5	4	1	7	0	0	8	0	0	0	1	0	0	0	1

First Half Summary

Atlanta Falcons

		P	ERIOD S	CORES						TIMI	E OF POSSESS	SION						
Falcons				0 = 7				ı	Falcons		8:54							
Packers			7	24 = 3	1			1	Packers		21:06							
									Scorin	ng Plays ———								
Team	Qtr	Time	Play D	escript	ion (Ext	ra Poi	nt)	(Driv	e Info)						\	/isito	r H	lome
Packers	1	11:13	J.Starks	3 yd. r	run (M.Cro	osby ki	ick) ((7-81,	3:47)								0	7
Falcons	1	7:00	S.Jacks	on 4 yd	. run (M.	Bryant	kick)) (9-7	2, 4:13)							7	7
Packers	2	14:55	E.Lacy :	1 yd. ru	ın (M.Cros	by kic	k) (1	3-80,	7:05)								7	14
Packers	2	7:17	M.Crost	оу 38 ус	d. Field G	oal (12	2-63,	5:56)								7	17
Packers	2	4:20	E.Lacy	1 yd. pa	ass from A	A.Rodg	ers ((M.Cro	osby kic	k) (4-15, 2:07)							7	24
Packers	2	0:24	J.Nelsor	n 10 yd	. pass fro	m A.Ro	odge	rs (M	.Crosby	kick) (8-53, 2:11)							7	31
											Atlant	a Falcon	s		Greer	n Bay	Pack	ers
TOTAL FIRS	T DOWNS	3											9					22
First Do	owns Rush	ing-Pass	ing-by P	enalty								4 - 5 -	0			8	- 13	- 1
THIRD DOW	N EFFICIE	ENCY										2-4-509	6			5	6-6-83	3%
TOTAL NET	YARDS											16	1				2	96
Total O	ffensive Pl	ays										2	2					43
NET YARDS	RUSHING	}										4	9				1	10
NET YARDS	PASSING	;										11	2				1	86
Gross \	Yards Pass	sing										11	2				1	90
	thrown-yar											0-					•	1-4
Pass Attemp	_		lad Inter	cepted	l							13 - 6 -				25	- 18	
Punts-Numb		•										2 - 48.					-	- 0
Penalties-Nu												2 -					2 -	-
Fumbles-Nu		Lost										0 -	_					- 0
Red Zone Ef	_										•	1-1-1009				4-	4-100	
Average Dri	ve Start											ATL 2	2				GB	37
		ı	Atlanta	Falcon	IS						Gre	en Bay	Packe	rs				
RUSHING				ATT	YDS	AVG	ì	LG	TD	RUSHING			ATT	YDS	AV	G	LG	TD
S.Jackson				8	34	4.3	}	10	1	E.Lacy			8	56	7.	0	22	1
M.Ryan				1	15	15.0)	15	0	J.Starks			4	31	7.	8	21	1
										A.Rodgers			3	20	6.	7	9	0
										J.Kuhn			1	4	4.	0	4	0
										R.Cobb			1	-1	-1.	0	-1	0
Total				9	49	5.4	ŀ	15	1	Total			17	110	6.	5	22	2
PASSING		ATT	СМР	YDS	SK/YD	TD	LG	IN	RT	PASSING	ATT	СМР	YDS	SK/YD	TD	LG	IN	RT
M.Ryan		13	6	112	0/0	0	30	1	44.4	A.Rodgers	25	18	190	1/4	2	30	0	120.4
Total		13	6	112	0/0	0	30	1	44.4	Total	25	18	190	1/4	2	30	0	120.4
PASS RECE	IVING		TAR	REC	YDS	AVG	ì	LG	TD	PASS RECEIVING	G	TAR	REC	YDS	AV	G	LG	TD
J.Jones			7	5	100	20.0)	30	0	J.Nelson		7	6	58	9.	7	22	1
R.White			2	1	12	12.0)	12	0	A.Quarless		4	3	52	17.	3	30	0
J.Rodgers			2	0	0	0.0)	0	0	E.Lacy		5	3	20	6.	7	13	1
L.Toilolo			1	0	0	0.0)	0	0	J.Starks		2	2	26	13.	0	14	0
D.Hester			1	0	0	0.0)	0	0	R.Cobb		3	2	22	11.	0	18	0
										D.Adams		2	1	6	6.	0	6	0
										J.Kuhn		1	1	6	6.	0	6	0
										R.Rodgers		1	0	0	0.	0	0	0
Total			13	6	112	18.7	,	30	0	Total		25	18	190	10.	6	30	2

Regular Defensive Plays

Special Teams

Misc

First Half Summary

	TKL	AST	COMB	SK	/ YDS	TFL	Q	IN	PD	FF	FR	TKL	AST	FF	FR	BL	TKL	AST	FF	FR
D.Lowery	8	0	8	0	0	0	0	0	0	1	0	0	0	0	0	0	0	0	0	0
K.Ishmael	4	0	4	0	0	0	0	0	1	0	0	0	0	0	0	0	0	0	0	0
D.Trufant	4	0	4	0	0	1	0	0	0	0	0	0	0	0	0	0	0	0	0	0
R.McClain	3	1	4	0	0	0	0	0	0	0	0	0	0	0	0	0	0	0	0	0
Total	19	1	20	0	0	1	0	0	1	1	0	0	0	0	0	0	0	0	0	0

Green Bay Packers		Regular Defensive Plays									Special Teams						Misc			
	TKL	AST	СОМВ	SK	/ YDS	TFL	QH	IN	PD	FF	FR	TKL	AST	FF	FR	BL	TKL	AST	FF	FR
H.Clinton-Dix	4	0	4	0	0	0	0	0	0	0	0	0	0	0	0	0	0	0	0	0
M.Burnett	2	0	2	0	0	0	0	1	1	0	0	0	0	0	0	0	0	0	0	0
J.Peppers	2	0	2	0	0	0	1	0	0	0	0	0	0	0	0	0	0	0	0	0
T.Williams	2	0	2	0	0	0	0	0	1	0	0	0	0	0	0	0	0	0	0	0
Total	10	0	10	0	0	0	1	1	2	0	0	0	0	0	0	0	0	0	0	0

Atlanta Falcons vs Green Bay Packers at Lambeau Field First Quarter **Play By Play** 12/8/2014 GB wins toss, elects to Receive, and ATL elects to defend the North goal. M.Bosher kicks 70 yards from ATL 35 to GB -5. D.Harris to GB 19 for 24 yards (D.Freeman). Green Bay Packers at 15:00, (1st play from scrimmage 14:54) 1-10-GB 19 (14:54) (Shotgun) A.Rodgers pass short left to J.Kuhn to GB 25 for 6 yards (J.Bartu; K.Biermann). 2-4-GB 25 (14:24) (No Huddle) E.Lacy left end to GB 47 for 22 yards (D.Lowery). R1 1-10-GB 47 (13:38) (No Huddle, Shotgun) E.Lacy left end to ATL 41 for 12 yards (W.Moore, R.McClain). R2 1-10-ATL 41 (12:57) (No Huddle, Shotgun) A.Rodgers pass short left to E.Lacy to ATL 35 for 6 yards (D.Lowery). (12:24) (No Huddle) A.Rodgers pass short left to J.Nelson pushed ob at ATL 25 for 10 yards (R.McClain). 2-4-ATL 35 P3 1-10-ATL 25 (11:58) (No Huddle) A.Rodgers pass deep middle to J.Nelson to ATL 3 for 22 yards (D.Lowery). P4 1-3-ATL 3 (11:18) (No Huddle, Shotgun) J.Starks right end for 3 yards, TOUCHDOWN. R5 M.Crosby extra point is GOOD, Center-B.Goode, Holder-T.Masthay. ATL 0 GB 7, 7 plays, 81 yards, 3:47 drive, 3:47 elapsed M.Crosby kicks 54 yards from GB 35 to ATL 11. E.Weems to ATL 28 for 17 yards (S.Richardson). Atlanta Falcons at 11:13, (1st play from scrimmage 11:08) 1-10-ATL 28 (11:08) S.Jackson up the middle to ATL 38 for 10 yards (H.Clinton-Dix). R1 1-10-ATL 38 (10:38) (No Huddle) S.Jackson right tackle to ATL 42 for 4 yards (J.Peppers, M.Hyde). 2-6-ATL 42 (10:00) (No Huddle) S.Jackson right end to ATL 44 for 2 yards (S.Barrington; L.Guion). P2 3-4-ATL 44 (9:23) (No Huddle, Shotgun) M.Ryan pass short middle to R.White to GB 44 for 12 yards (M.Burnett). 1-10-GB 44 (8:45) (No Huddle) M.Ryan pass deep left to J.Jones pushed ob at GB 25 for 19 yards (M.Hyde). Р3 1-10-GB 25 (8:22) (No Huddle) M.Ryan pass incomplete short left to J.Rodgers [J.Peppers]. 2-10-GB 25 (8:22) (No Huddle) PENALTY on ATL-M.Ryan, Delay of Game, 5 yards, enforced at GB 25 - No Play. 2-15-GB 30 (8:15) (Shotgun) M.Ryan pass short left to J.Jones to GB 22 for 8 yards (M.Burnett, S.Shields). 3-7-GB 22 (7:33) (Shotgun) M.Ryan pass short middle to J.Jones to GB 4 for 18 yards (H.Clinton-Dix). P4 1-4-GB 4 (7:05) (No Huddle) S.Jackson left guard for 4 yards, TOUCHDOWN. R5 M.Bryant extra point is GOOD, Center-J.Harris, Holder-M.Bosher. ATL 7 GB 7, 9 plays, 72 yards, 4:13 drive, 8:00 elapsed M.Bosher kicks 65 yards from ATL 35 to end zone, Touchback. Green Bay Packers at 7:00 1-10-GB 20 (7:00) (Shotgun) A.Rodgers sacked at GB 16 for -4 yards (K.Biermann). 2-14-GB 16 (6:22) (No Huddle, Shotgun) E.Lacy right tackle to GB 18 for 2 yards (P.Worrilow). 3-12-GB 18 (5:49) (No Huddle, Shotgun) PENALTY on GB-A. Quarless, False Start, 5 yards, enforced at GB 18 - No Play. 3-17-GB 13 (5:12) (Shotgun) A.Rodgers pass deep middle to A.Quarless to GB 43 for 30 yards (K.Ishmael, W.Moore). P6 1-10-GB 43 (4:43) (No Huddle, Shotgun) A.Rodgers pass short left to J.Nelson pushed ob at ATL 46 for 11 yards (D.Trufant). P7 1-10-ATL 46 (4:11) (No Huddle) E.Lacy left end to ATL 42 for 4 yards (C.Peters; K.Biermann). 2-6-ATL 42 (3:39) (No Huddle, Shotgun) E.Lacy left end to ATL 32 for 10 yards (W.Moore; P.Shembo). R8 (3:02) (No Huddle) A.Rodgers pass short middle to A.Quarless to ATL 19 for 13 yards (P.Shembo). 1-10-ATL 32 **P9** 1-10-ATL 19 (2:24) (No Huddle, Shotgun) A.Rodgers pass short middle to A.Quarless to ATL 10 for 9 yards (K.Ishmael, P.Shembo). 2-1-ATL 10 (1:58) (No Huddle, Shotgun) A.Rodgers pass short left to J.Nelson to ATL 11 for -1 yards (D.Trufant). 3-2-ATL 11 (1:12) (No Huddle, Shotgun) A.Rodgers pass short middle to R.Cobb to ATL 7 for 4 yards (D.Trufant). P10 1-7-ATL 7 (:32) (No Huddle, Shotgun) A.Rodgers pass incomplete short right to A.Quarless (K.Ishmael) [P.Worrilow]. (:27) (No Huddle, Shotgun) A.Rodgers left end to ATL 2 for 5 yards (D.Lowery). FUMBLES (D.Lowery), and recovers at ATL 2. A.Rodgers to 2-7-ATL 7

n

X11

END OF QUARTER		Time	F	irst D	owns		Efficiencies			
	Score	Poss	R	P	X	T	3 Down	4 Down		
Atlanta Falcons	7	4:13	2	3	0	5	2/2	0/0		
Green Bay Packers	7	10:47	4	6	1	11	2/2	0/0		

PENALTY on ATL-T.Jackson, Unnecessary Roughness, 1 yard, enforced at ATL 2.

ATL 2 for no gain (D.Lowery).

Play By Play Second Quarter

Green Bay Packers continued.

1-1-ATL 1 (15:00) J.Tretter and L.Taylor reported in as eligible. E.Lacy left end for 1 yard, TOUCHDOWN.

R12

R13

R15

P16

Р6

R17

P18

R7

12/8/2014

M.Crosby extra point is GOOD, Center-B.Goode, Holder-T.Masthay.

ATL 7 GB 14,	13 plays, 80 yards, 1	penalty, 7:05 drive	0:05 elapsed

M.Crosby kicks 68 yards from GB 35 to ATL -3. D.Hester to ATL 29 for 32 yards (B.Jones).

Atlanta Falcons at 14:55, (1st play from scrimmage 14:50)

1-10-ATL 29	14:50) D.Freeman right tackle to ATL 32 for 3 yards (J.Boyd).

PENALTY on GB-L.Guion, Defensive Offside, 5 yards, enforced at ATL 29 - No Play.

1-5-ATL 34 (14:37) (No Huddle) S.Jackson up the middle to ATL 37 for 3 yards (C.Matthews; S.Barrington).

2-2-ATL 37 (14:14) (No Huddle) S.Jackson right end to ATL 38 for 1 yard (J.Peppers, C.Matthews).

3-1-ATL 38 (13:30) (No Huddle, Shotgun) M.Ryan pass incomplete short right to R.White (T.Williams).

Penalty on ATL-L.Toilolo, Offensive Pass Interference, declined.

4-1-ATL 38 (13:25) M.Bosher punts 50 yards to GB 12, Center-J.Harris. M.Hyde to GB 16 for 4 yards (J.Harris).

Green Bay Packers at 13:13

1-10-GB 16	(13:13)	J.Starks left tackle to GB 37 for 21 yards (D.Trufant).

1-10-GB 37 (12:37) (No Huddle) J.Starks left end to GB 41 for 4 yards (J.Wilson).

2-6-GB 41 (11:57) (No Huddle) A.Rodgers pass short middle to J.Starks to ATL 47 for 12 yards (K.Ishmael).

1-10-ATL 47 (11:12) (No Huddle, Shotgun) A.Rodgers scrambles up the middle to ATL 41 for 6 yards (J.Massaquoi).

2-4-ATL 41 (10:37) (No Huddle, Shotgun) J.Starks right end to ATL 38 for 3 yards (R.McClain, J.Bartu).

3-1-ATL 38 (9:55) (No Huddle) J.Kuhn up the middle to ATL 34 for 4 yards (J.Bartu).

1-10-ATL 34 (9:10) (No Huddle, Shotgun) A.Rodgers pass incomplete short left to D.Adams.

2-10-ATL 34 (9:03) (No Huddle, Shotgun) A.Rodgers pass short left to E.Lacy to ATL 21 for 13 yards (D.Lowery).

1-10-ATL 21 (8:21) E.Lacy right end pushed ob at ATL 21 for no gain (K.Biermann).

2-10-ATL 21 (7:36) (No Huddle, Shotgun) A.Rodgers pass incomplete short middle to E.Lacy.

3-10-ATL 21 (7:31) (No Huddle, Shotgun) A.Rodgers pass incomplete deep left to R.Cobb.

4-10-ATL 21 (7:22) M.Crosby 38 yard field goal is GOOD, Center-B.Goode, Holder-T.Masthay.

ATL 7 GB 17, 12 plays, 63 yards, 5:56 drive, 7:43 elapsed

M.Crosby kicks 63 yards from GB 35 to ATL 2. D.Hester to ATL 20 for 18 yards (S.Richardson).

Atlanta Falcons at 7:17, (1st play from scrimmage 7:12)

1-10-ATL 20 (7:12) M.Ryan pass deep middle to J.Jones to ATL 45 for 25 yards (T.Williams).

1-10-ATL 45 (6:45) (No Huddle) M.Ryan pass short right intended for D.Hester INTERCEPTED by M.Burnett at ATL 47. M.Burnett to ATL 15 for 32 yards

(J.Rodgers).

Green Bay Packers at 6:27

1-10-ATL 15 (6:27) R.Cobb left end to ATL 16 for -1 yards (P.Worrilow; J.Babineaux).

2-11-ATL 16 (5:48) (No Huddle, Shotgun) A.Rodgers pass short left to D.Adams to ATL 10 for 6 yards (D.Lowery).

3-5-ATL 10 (5:11) (No Huddle, Shotgun) A.Rodgers scrambles right end to ATL 1 for 9 yards (D.Lowery).

Timeout #1 by GB at 04:24.

1-1-ATL 1 (4:24) (Shotgun) A.Rodgers pass short middle to E.Lacy for 1 yard, TOUCHDOWN.

M.Crosby extra point is GOOD, Center-B.Goode, Holder-T.Masthay.

ATL 7 GB 24, 4 plays, 15 yards, 2:07 drive, 10:40 elapsed

M.Crosby kicks 71 yards from GB 35 to ATL -6. D.Hester to ATL 12 for 18 yards (D.Goodson).

Atlanta Falcons at 4:20, (1st play from scrimmage 4:17)

1-10-ATL 12	(4:17) G.Carimi reported in as eligible	S.Jackson right end to ATL 19 to	for 7 yards (T.Williams).
-------------	---	----------------------------------	---------------------------

2-3-ATL 19 (3:39) S.Jackson right end to ATL 22 for 3 yards (D.Jones).

1-10-ATL 22 (3:01) M.Ryan pass short middle intended for J.Jones INTERCEPTED by L.Guion (L.Guion) at ATL 23. L.Guion to ATL 23 for no gain

(J.Blalock).

The Replay Official challenged the incomplete pass ruling, and the play was REVERSED.

M.Ryan pass incomplete short middle to J.Jones (L.Guion).

2-10-ATL 22 (2:56) (Shotgun) M.Ryan pass incomplete short right to J.Rodgers.

3-10-ATL 22 (2:52) (Shotgun) M.Ryan pass incomplete deep left to J.Jones.

4-10-ATL 22 (2:47) M.Bosher punts 47 yards to GB 31, Center-J.Harris. M.Hyde to GB 47 for 16 yards (P.Shembo).

Green Bay Packers at 2:35

	Atlanta Falcons vs Green Bay Packers at Lambeau Field	
1-10-GB 47	(2:35) (Shotgun) A.Rodgers pass incomplete short middle to J.Nelson.	
2-10-GB 47	(2:30) (No Huddle, Shotgun) A.Rodgers pass short left to J.Starks to ATL 39 for 14 yards (K.Ishmael).	P19
1-10-ATL 39	(2:05) (No Huddle, Shotgun) A.Rodgers pass short right to R.Cobb to ATL 21 for 18 yards (P.Worrilow).	P20
Two-Minute Warnin	ng	
<u>1-10-ATL 21</u>	(1:56) (Shotgun) E.Lacy right end to ATL 16 for 5 yards (C.Matthews).	
2-5-ATL 16	(1:20) (No Huddle, Shotgun) A.Rodgers pass short right to J.Nelson to ATL 10 for 6 yards (R.McClain).	P21
<u>1-10-ATL 10</u>	(:40) (No Huddle, Shotgun) A.Rodgers pass incomplete short right to E.Lacy.	
2-10-ATL 10	(:34) (Shotgun) A.Rodgers pass incomplete short right to R.Rodgers.	
3-10-ATL 10	(:31) (No Huddle, Shotgun) A.Rodgers pass short right to J.Nelson for 10 yards, TOUCHDOWN.	P22
	M.Crosby extra point is GOOD, Center-B.Goode, Holder-T.Masthay.	
	ATL 7 GB 31, 8 plays, 53 yards, 2:11 drive, 14:36 elapsed	
M.Crosby kicks 65	yards from GB 35 to end zone, Touchback.	
Atlanta Falcons at	0:24	
1 10 15 20	(24) (51 c) M.D	DO.

Atlanta	Fa	lcons	at	():24
---------	----	-------	----	---	------

1-10-ATL 20 (:24) (Shotgun) M.Ryan pass short middle to J.Jones to 50 for 30 yards (H.Clinton-Dix, C.Hayward). P8 Timeout #1 by ATL at 00:15. (:15) (Shotgun) M.Ryan pass incomplete short left to L.Toilolo. <u>1-10-50</u> (:10) (Shotgun) M.Ryan scrambles up the middle to GB 35 for 15 yards (H.Clinton-Dix). 2-10-50 R9 Timeout #2 by ATL at 00:03.

(:02) M.Bryant 53 yard field goal is BLOCKED (B.Jones), Center-J.Harris, Holder-M.Bosher. <u>1-10-GB 35</u>

END OF QUARTER		Time	F	irst D	owns		Efficiencies			
	Score	Poss	R	P	\mathbf{X}	T	3 Down	4 Down		
Atlanta Falcons	7	4:41	2	2	0	4	0/2	0/0		
Green Bay Packers	31	10:19	4	7	0	11	3/4	0/0		

Play By Play Third Quarter 12/8/2014

ATL elects to Receive, and GB elects to defend the South goal.

M.Crosby kicks 70 yards from GB 35 to ATL -5. D.Hester pushed ob at ATL 18 for 23 yards (C.Hayward).

Atlanta Falcons a	t 15:00.	(1st play)	from scrimmage	14:53)

1-10-ATL 18	(14:53) M.Ryan pass deep right to J.Jones to GB 3 for 79 yards (T.Williams).	P10
<u>1-3-GB 3</u>	(14:02) D.Hester left end to GB 3 for no gain (M.Burnett).	
2-3-GB 3	(13:25) S.Jackson right tackle to GB 5 for -2 yards (M.Burnett).	
3-5-GB 5	(12:44) (Shotgun) M.Ryan pass incomplete short left to J.Jones (M.Hyde).	
4-5-GB 5	(12:39) (Shotgun) M.Ryan pass short middle to E.Weems for 5 yards, TOUCHDOWN.	P11
	M.Bryant extra point is GOOD, Center-J.Harris, Holder-M.Bosher.	

ATL 14 GB 31, 5 plays, 82 yards, 2:25 drive, 2:25 elapsed

M.Bosher kicks 62 yards from ATL 35 to GB 3. D.Harris to GB 20 for 17 yards (J.Arenas).

Green Bay Packers at 12:35, (1st play from scrimmage 12:30)

1-10-GB 20	(12:30) A.Rodgers sacked at GB 20 for 0 yards (K.Biermann).
	PENALTY on GB-T.Lang, Offensive Holding, 10 yards, enforced at GB 20 - No Play.
1-20-GB 10	(11:59) (Shotgun) A.Rodgers pass incomplete short middle to E.Lacy.
2-20-GB 10	(11:54) (No Huddle, Shotgun) A.Rodgers pass short middle to E.Lacy to GB 23 for 13 yards (J.Babineaux; D.Lowery) [O.Umenyiora].
3-7-GB 23	(11:07) (No Huddle, Shotgun) A.Rodgers pass incomplete deep right to D.Adams.
4-7-GB 23	(10:59) T.Masthay punts 31 yards to ATL 46, Center-B.Goode, downed by GB-D.Goodson.

Atlanta Falcons at 10:51

1-10-ATL 46	(10:51) S.Jackson right end to ATL 45 for -1 yards (M.Neal).	
2-11-ATL 45	(10:14) (Shotgun) M.Ryan pass short left to H.Douglas to GB 46 for 9 yards (M.Hyde).	
	PENALTY on GB-M.Hyde, Face Mask (15 Yards), 15 yards, enforced at GB 46.	X12
<u>1-10-GB 31</u>	(10:02) M.Ryan pass incomplete deep left to J.Jones.	
2-10-GB 31	(9:55) D.Freeman left guard to GB 31 for no gain (C.Matthews; M.Daniels).	
3-10-GB 31	(9:11) (Shotgun) M.Ryan sacked at GB 32 for -1 yards (C.Matthews).	
4-11-GB 32	(8:25) M.Bryant 50 yard field goal is GOOD, Center-J.Harris, Holder-M.Bosher.	
	Penalty on GB-D.House, Defensive Offside, declined.	_

ATL 17 GB 31, 6 plays, 22 yards, 1 penalty, 2:31 drive, 6:40 elapsed

M.Bosher kicks 65 yards from ATL 35 to GB 0. D.Harris to GB 23 for 23 yards (N.Stupar; D.Southward).

Green Bay Packers at 8:20, (1st play from scrimmage 8:15)

1-10-GB 23	(8:15) E.Lacy left end to GB 30 for 7 yards (J.Babineaux, K.Ishmael).	
2-3-GB 30	(7:36) E.Lacy right end to GB 30 for no gain (K.Ishmael; J.Babineaux).	
3-3-GB 30	(6:52) (Shotgun) A.Rodgers pass deep middle to R.Cobb to ATL 47 for 23 yards (J.Wilson). ATL-K.Ishmael was injured during the play.	P23
<u>1-10-ATL 47</u>	(6:16) A.Rodgers pass deep left to J.Nelson to ATL 19 for 28 yards (D.Lowery).	P24
<u>1-10-ATL 19</u>	(5:30) (Shotgun) A.Rodgers pass short left to E.Lacy to ATL 19 for no gain (R.McClain).	
2-10-ATL 19	(4:50) E.Lacy right tackle to ATL 15 for 4 yards (J.Babineaux, M.Goodman).	
3-6-ATL 15	(4:06) (Shotgun) A.Rodgers pass incomplete short right to E.Lacy (P.Worrilow).	
4-6-ATL 15	(4:00) M.Crosby 33 yard field goal is GOOD, Center-B.Goode, Holder-T.Masthay.	

ATL 17 GB 34, 8 plays, 62 yards, 4:23 drive, 11:03 elapsed

M.Crosby kicks 55 yards from GB 35 to ATL 10. E.Weems to ATL 27 for 17 yards (B.Bostick). GB-B.Jones was injured during the play.

Atlanta Falcons at 3:57, (1st play from scrimmage 3:52)

1-10-ATL 27	(3:52) M.Ryan pass short left to P.DiMarco to ATL 36 for 9 yards (S.Shields; A.Hawk).	
2-1-ATL 36	(3:12) G.Carimi reported in as eligible. J.Rodgers right guard to ATL 42 for 6 yards (S.Barrington, C.Hayward).	R13
<u>1-10-ATL 42</u>	(2:38) J.Rodgers left end to ATL 42 for no gain (M.Neal).	
2-10-ATL 42	(1:57) (Shotgun) M.Ryan pass short right to J.Rodgers ran ob at GB 44 for 14 yards (T.Williams).	P14
<u>1-10-GB 44</u>	(1:27) M.Ryan pass short middle to S.Jackson to GB 35 for 9 yards (S.Barrington).	
2-1-GB 35	(:48) S.Jackson up the middle to GB 35 for no gain (C.Matthews; D.Jones).	
3-1-GB 35	(:10) S.Jackson up the middle to GB 33 for 2 yards (A.Hawk).	R15

END OF QUARTER		Time	First Downs				Efficiencies		
	Score	Poss	R	P	\mathbf{X}	T	3 Down	4 Down	
Atlanta Falcons	17	8:53	2	3	1	6	1/3	1/1	
Green Bay Packers	34	6:07	0	2	0	2	1/3	0/0	

	Atlanta Falcons vs Green Bay Packers at Lambeau Field	
Play By Play	Fourth Quarter	12/8/2014
Atlanta Falcons con		12/0/2011
1-10-GB 33	(15:00) D.Freeman left end to GB 35 for -2 yards (S.Barrington).	
2-12-GB 35	(14:19) (Shotgun) M.Ryan pass short middle to D.Freeman to GB 29 for 6 yards (C.Hayward).	
3-6-GB 29	(13:36) (Shotgun) M.Ryan pass short right to J.Jones pushed ob at GB 17 for 12 yards (C.Hayward).	P16
1-10-GB 17	(13:04) S.Jackson left end to GB 8 for 9 yards (C.Hayward; C.Matthews).	
	PENALTY on ATL-R. White, Illegal Shift, 5 yards, enforced at GB 17 - No Play.	
1-15-GB 22	(12:39) M.Ryan pass deep left to J.Jones for 22 yards, TOUCHDOWN.	P17
	M.Bryant extra point is GOOD, Center-J.Harris, Holder-M.Bosher.	
	ATL 24 GB 34, 11 plays, 73 yards, 6:24 drive, 2:27 elapsed	
M.Bosher kicks 60	yards from ATL 35 to GB 5. D.Harris pushed ob at GB 26 for 21 yards (M.Bosher).	
	s at 12:33, (1st play from scrimmage 12:25)	
1-10-GB 26	(12:25) J.Starks left end to GB 27 for 1 yard (R.McClain).	
2-9-GB 27	(11:42) A.Rodgers pass incomplete deep middle to J.Nelson (D.Trufant).	
3-9-GB 27	(11:34) (Shotgun) A.Rodgers pass short right to R.Cobb to GB 40 for 13 yards (D.Trufant).	P25
1-10-GB 40	(10:38) A.Rodgers pass deep middle to J.Nelson for 60 yards, TOUCHDOWN.	P26
<u>1-10-GB 40</u>	M.Crosby extra point is Blocked (R.Hageman), Center-B.Goode, Holder-T.Masthay.	120
	ATL 24 GB 40, 4 plays, 74 yards, 1:55 drive, 4:22 elapsed	
M Crosby kicks 65	yards from GB 35 to ATL 0. D.Hester to ATL 29 for 29 yards (C.Hayward).	
•	10:38, (1st play from scrimmage 10:31)	
1-10-ATL 29	(10:31) M.Ryan pass deep left to J.Jones pushed ob at ATL 47 for 18 yards (D.House).	P18
1-10-ATL 47	(10:08) (No Huddle) S.Jackson right guard to GB 47 for 6 yards (S.Barrington, M.Burnett).	110
2-4-GB 47	(9:42) (No Huddle) M.Ryan pass incomplete deep left to J.Jones (D.House).	
3-4-GB 47	(9:37) (Shotgun) M.Ryan pass incomplete short middle to R.White (D.Jones).	
4-4-GB 47		P19
1-10-GB 28	(9:32) (No Huddle, Shotgun) M.Ryan pass short middle to J.Jones to GB 28 for 19 yards (H.Clinton-Dix). (9:07) (No Huddle) S.Jackson up the middle to GB 24 for 4 yards (J.Peppers).	F19
		D20
2-6-GB 24	(8:38) (No Huddle) M.Ryan scrambles left end ran ob at GB 16 for 8 yards (D.House).	R20
1-10-GB 16	(8:03) (No Huddle, Shotgun) M.Ryan pass short left to D.Freeman to GB 12 for 4 yards (S.Barrington) [C.Matthews].	
2-6-GB 12	(7:25) (No Huddle, Shotgun) M.Ryan pass incomplete short left to J.Jones (D.House). Timeout #1 by GB at 07:20.	
3-6-GB 12	(7:19) (Shotgun) M.Ryan pass short middle to J.Jones to GB 3 for 9 yards (D.Jones).	P21
1-3-GB 3	(6:53) (No Huddle) S.Jackson up the middle to GB 1 for 2 yards (M.Burnett; H.Clinton-Dix).	
	Timeout #2 by GB at 06:20.	
2-1-GB 1	(6:20) (Shotgun) M.Ryan pass short left to R.White for 1 yard, TOUCHDOWN.	P22
	TWO-POINT CONVERSION ATTEMPT. J.Rodgers rushes up the middle. ATTEMPT FAILS.	
	ATL 30 GB 40, 12 plays, 71 yards, 4:23 drive, 8:45 elapsed	
M.Bosher kicks ons	side 9 yards from ATL 35 to ATL 44. J.Boykin to ATL 41 for 3 yards (R.McClain).	
	s at 6:15, (1st play from scrimmage 6:13)	
1-10-ATL 41	(6:13) E.Lacy up the middle to ATL 34 for 7 yards (D.Lowery; P.Worrilow).	
2-3-ATL 34	(5:28) E.Lacy left tackle to ATL 35 for -1 yards (P.Worrilow, P.Shembo).	
3-4-ATL 35	(4:41) (Shotgun) A.Rodgers pass incomplete short left to D.Adams.	
4-4-ATL 35	(4:37) M.Crosby 53 yard field goal is GOOD, Center-B.Goode, Holder-T.Masthay.	
	ATL 30 GB 43, 4 plays, 6 yards, 1:42 drive, 10:27 elapsed	
M Crosby kicks 69	yards from GB 35 to ATL -4. D.Hester pushed ob at ATL 34 for 38 yards (M.Crosby).	
•	4:33, (1st play from scrimmage 4:26)	
1-10-ATL 34	(4:26) (Shotgun) M.Ryan pass incomplete short left to L.Toilolo.	
2-10-ATL 34	(4:20) (Shotgun) M.Ryan pass the online test to E. Foliofo. (4:20) (Shotgun) M.Ryan pass deep middle to R.White to GB 37 for 29 yards (T.Williams; H.Clinton-Dix).	P23
1-10-GB 37	(3:55) (No Huddle, Shotgun) M.Ryan pass short middle to S.Jackson to GB 20 for 17 yards (B.Jones).	P24
1-10-OD 3/	(5.35) (No Fuddle, Shotgun) M.Ryan pass short initidie to S.Jackson to GB 2010i 17 yards (B.Jones). Timeout #3 by GB at 03:31.	F 24
1 10 CP 20		
1-10-GB 20	(3:31) (Shotgun) M.Ryan pass short right to L.Toilolo pushed ob at GB 21 for -1 yards (M.Hyde) [M.Neal].	D25
2-11-GB 21	(3:24) (Shotgun) J.Rodgers up the middle to GB 7 for 14 yards (M.Burnett).	R25

	Atlanta Falcons vs Green Bay Packers at Lambeau Field	
1-7-GB 7	(3:04) (No Huddle) M.Ryan pass incomplete short left to H.Douglas.	
2-7-GB 7	(3:01) (Shotgun) S.Jackson up the middle to GB 2 for 5 yards (M.Burnett).	
3-2-GB 2	(2:20) (Shotgun) M.Ryan pass incomplete short right to D.Hester.	
4-2-GB 2	(2:15) (Shotgun) M.Ryan pass short left to H.Douglas for 2 yards, TOUCHDOWN.	P26
	M.Bryant extra point is GOOD, Center-J.Harris, Holder-M.Bosher.	
	ATL 37 GB 43, 9 plays, 66 yards, 2:22 drive, 12:49 elapsed	
M.Bosher kicks 26	yards from ATL 35 to GB 39. J.Nelson (didn't try to advance) to GB 39 for no gain (P.Shembo).	
Green Bay Packer	rs at 2:11, (1st play from scrimmage 2:09)	
1-10-GB 39	(2:09) J.Starks right end to GB 41 for 2 yards (J.Bartu).	
Two-Minute Warni	ing	
2-8-GB 41	(2:00) A.Rodgers right end to ATL 47 for 12 yards (D.Lowery).	R27
	Timeout #1 by ATL at 01:51.	
1-10-ATL 47	(1:51) J.Starks left end to ATL 6 for 41 yards (D.Lowery).	R28
	Timeout #2 by ATL at 01:37.	
<u>1-6-ATL 6</u>	(1:37) J.Starks right end to ATL 7 for -1 yards (K.Ishmael).	
	Timeout #3 by ATL at 01:31.	
2-7-ATL 7	(1:31) J.Starks left tackle to ATL 9 for -2 yards (P.Soliai).	
3-9-ATL 9	(:47) J.Starks right end to ATL 6 for 3 yards (P.Shembo).	
4-6-ATL 6	(:47) (Run formation) PENALTY on GB-A.Rodgers, Delay of Game, 5 yards, enforced at ATL 6 - No Play.	

END OF QUARTER		Time First Downs				Efficiencie		
	Score	Poss	R	P	\mathbf{X}	T	3 Down	4 Down
Atlanta Falcons	37	9:12	2	9	0	11	2/4	2/2
Green Bay Packers	43	5:48	2	2	0	4	1/3	0/1

(:01) A.Rodgers kneels to ATL 15 for -4 yards.

4-11-ATL 11

Miscellaneous Statistics Report

Atlanta Falcons vs Green Bay Packers 12/8/2014 at Lambeau Field

Ten Longest Plays for Atlanta Falcons

Yards	Qtr	Play Start	Play Description
79	3	1-10-ATL 18	(14:53) M.Ryan pass deep right to J.Jones to GB 3 for 79 yards (T.Williams).
30	2	1-10-ATL 20	(:24) (Shotgun) M.Ryan pass short middle to J.Jones to 50 for 30 yards (H.Clinton-Dix, C.Hayward).
29	4	2-10-ATL 34	(4:20) (Shotgun) M.Ryan pass deep middle to R.White to GB 37 for 29 yards (T.Williams; H.Clinton-Dix).
25	2	1-10-ATL 20	(7:12) M.Ryan pass deep middle to J.Jones to ATL 45 for 25 yards (T.Williams).
24	3	2-11-ATL 45	(10:14) (Shotgun) M.Ryan pass short left to H.Douglas to GB 46 for 9 yards (M.Hyde). PENALTY on GB-M.Hyde, Face Mask (15 Yards), 15 yards, enforced at GB 46.
22	4	1-15-GB 22	(12:39) M.Ryan pass deep left to J.Jones for 22 yards, TOUCHDOWN.
19	1	1-10-GB 44	(8:45) (No Huddle) M.Ryan pass deep left to J.Jones pushed ob at GB 25 for 19 yards (M.Hyde).
19	4	4-4-GB 47	(9:32) (No Huddle, Shotgun) M.Ryan pass short middle to J.Jones to GB 28 for 19 yards (H.Clinton-Dix).
18	1	3-7-GB 22	(7:33) (Shotgun) M.Ryan pass short middle to J.Jones to GB 4 for 18 yards (H.Clinton-Dix).
18	4	1-10-ATL 29	(10:31) M.Ryan pass deep left to J.Jones pushed ob at ATL 47 for 18 yards (D.House).

Ten Longest Plays for Green Bay Packers

Yards	Qtr	Play Start	Play Description
60	4	1-10-GB 40	(10:38) A.Rodgers pass deep middle to J.Nelson for 60 yards, TOUCHDOWN.
41	4	1-10-ATL 47	(1:51) J.Starks left end to ATL 6 for 41 yards (D.Lowery).
30	1	3-17-GB 13	(5:12) (Shotgun) A.Rodgers pass deep middle to A.Quarless to GB 43 for 30 yards (K.Ishmael, W.Moore).
28	3	1-10-ATL 47	(6:16) A.Rodgers pass deep left to J.Nelson to ATL 19 for 28 yards (D.Lowery).
23	3	3-3-GB 30	(6:52) (Shotgun) A.Rodgers pass deep middle to R.Cobb to ATL 47 for 23 yards (J.Wilson). ATL-K.Ishmael was injured during
22	1	1-10-ATL 25	(11:58) (No Huddle) A.Rodgers pass deep middle to J.Nelson to ATL 3 for 22 yards (D.Lowery).
22	1	2-4-GB 25	(14:24) (No Huddle) E.Lacy left end to GB 47 for 22 yards (D.Lowery).
21	2	1-10-GB 16	(13:13) J.Starks left tackle to GB 37 for 21 yards (D.Trufant).
18	2	1-10-ATL 39	(2:05) (No Huddle, Shotgun) A.Rodgers pass short right to R.Cobb to ATL 21 for 18 yards (P.Worrilow).
14	2	2-10-GB 47	(2:30) (No Huddle, Shotgun) A.Rodgers pass short left to J.Starks to ATL 39 for 14 yards (K.Ishmael).

Touchdown Sco	oring Information	Offense	Defense	Special Teams
VISITOR	Atlanta Falcons	5	0	0
HOME	Green Bay Packers	5	0	0

Player Scoring Information

Club	Player	TD	Rush TD	Rec K	O TD	Punt Ir TD	nt TD	Fum TD	Misc TD	FG	ХP	2Pt Rush	2Pt Rec	Sfty	Points
ATL	M.Bryant	0	0	0	0	0	0	0	0	1	4	0	0	0	7
ATL	S.Jackson	0	1	0	0	0	0	0	0	0	0	0	0	0	6
ATL	J.Jones	0	0	1	0	0	0	0	0	0	0	0	0	0	6
ATL	R.White	0	0	1	0	0	0	0	0	0	0	0	0	0	6
ATL	H.Douglas	0	0	1	0	0	0	0	0	0	0	0	0	0	6
ATL	E.Weems	0	0	1	0	0	0	0	0	0	0	0	0	0	6
GB	M.Crosby	0	0	0	0	0	0	0	0	3	4	0	0	0	13
GB	E.Lacy	0	1	1	0	0	0	0	0	0	0	0	0	0	12
GB	J.Nelson	0	0	2	0	0	0	0	0	0	0	0	0	0	12
GB	J.Starks	0	1	0	0	0	0	0	0	0	0	0	0	0	6

Possession Detail	First H	alf	Second I	Half	Game		
	Visitor	Home	Visitor	Home	Visitor	Home	
Largest Lead	0	24	0	17	0	24	
Drives Leading	0	3	0	5	0	8	
Time of Possession Leading	0:00	10:14	0:00	11:55	0:00	22:09	
Largest Deficit	-24	0	-17	0	-24	0	
Drives Trailing	5	0	5	0	10	0	
Time of Possession Trailing	8:54	0:00	18:05	0:00	26:59	0:00	
Times Score Tied Up		1		0		1	
Lead Changes		2		0		2	

Playtime Percentage

Percent of playtime per player on offense, defense and special teams

Atlanta Falcons Green Bay Packers

Offense Defense Special Teams Offense Defense Special Teams